Charge asymmetry for electron (positron)-proton elastic scattering at large angle

E. A. Kuraev, V. V. Bytev, S. Bakmaev

JINR-BLTP, 141980 Dubna, Moscow region, Russian Federation

E. Tomasi-Gustafsson

DAPNIA/SPhN, CEA/Saclay, 91191 Gif-sur-Yvette Cedex, France

(Dated: September 3, 2021)

Abstract

Charge asymmetry in electron (positron) scattering arises from the interference of the Born amplitude and the box-type amplitude corresponding to two virtual photons exchange. It can be extracted from electron proton and positron proton scattering experiments, in the same kinematical conditions. Considering the virtual photon Compton scattering tensor, which contributes to the box-type amplitude, we separate proton and inelastic contributions in the intermediate state and parametrize the proton form-factors as the sum of a pure QED term and a strong interaction term. Arguments based on analyticity are given in favor of cancellation of contributions from proton strong interaction form factors and of inelastic intermediate states in the box type amplitudes. In frame of this model, with a realistic expression for nucleon form-factors, numerical estimations are given for moderately high energies.

PACS numbers:

I. INTRODUCTION

The nucleon structure is traditionally investigated using electromagnetic probes, and assuming that the interaction occurs through the exchange of a virtual photon, which carries the momentum transfer, q, from the incident to the scattered lepton. Recently, large attention was devoted to 2γ exchange amplitude both in scattering and annihilation channels [1, 2, 3, 4], in connection with experimental data on electromagnetic proton form factors (FFs) [5].

The extraction of box type (two photon exchange amplitude (TPE)) contribution to the elastic electron-proton scattering amplitude is one of long standing problems of experimental physics. It can be obtained from electron proton and positron proton scattering at the same kinematical conditions. A similar information about TPE amplitude in the annihilation channel can be obtained from the measurement of the forward-backward asymmetry in proton-antiproton production in electron-positron annihilation (and from the time-reversal process).

The theoretical description of TPE amplitude is strongly model dependent. Two reasons should be mentioned: the experimental knowledge of nucleon FFs is restricted in a small kinematical region, and the contribution of the intermediate hadronic states can be only calculated with large uncertainty, the precision of the data being insufficient to constrain the models.

A general approximation for proton electromagnetic form-factors follows the dipole approximation:

$$G_E(q^2) = \frac{G_M(q^2)}{\mu} = G_D(Q^2) = (1 + Q^2/0.71 \text{ GeV}^2)^{-2}, Q^2 = -q^2 = -t,$$
 (1)

where μ is the anomalous magnetic moment of proton. However, recent experiments [5] showed a deviation of the proton electric FF from this prescription, when measured following the recoil polarization method [6], which is more precise than the traditional Rosenbluth separation [7]. Such deviation was tentatively explained, advocating the presence of two photon exchange contribution.

The motivation of this paper is to perform the calculation of charge odd correlation

$$A^{odd} = \frac{\mathrm{d}\sigma^{e^-p} - \mathrm{d}\sigma^{e^+p}}{2d\sigma_B^{ep}},\tag{2}$$

in the process of electron-proton scattering in frame of an analytical model (AM), free from uncertainties connected with inelastic hadronic state in intermediate state of the TPE amplitude. In frame of this model it is possible to show that there is a compensation between the effects due to strong interaction FFs and those due to the inelastic intermediate states, within an accuracy discussed below.

Our paper is organized as follows. In part II, we introduce a new decomposition of proton FFs, separating QED and strong interaction contributions. In section III we formulate the analytical model and calculate the contribution of the QED part of FFs. In Section IV the resulting expression for the asymmetry is obtained. In Section V we present the results of numerical integration for asymmetries and in the Conclusions we estimate the accuracy of the obtained results. The Appendix contains some details of the calculation.

II. NEW FORM OF PROTON FORM FACTORS

The cross-section of elastic ep scattering

$$e(p_1) + p(p) \to e(p'_1) + p(p')$$
 (3)

in Born approximation, in laboratory (Lab) frame $(p = (M, 0, 0, 0), p_1 = E(1, 1, 0, 0))$ has the form:

$$\frac{d\sigma_B}{d\Omega} = \frac{\sigma_M \sigma_{red}}{\varepsilon (1+\tau)}, \quad \sigma_M = \frac{\alpha^2 \cos^2 \frac{\theta}{2}}{4E^2 \sin^4 \frac{\theta}{2}} \frac{1}{\rho}, \quad \rho = 1 + \frac{2E}{M} \sin^2 \frac{\theta}{2}, \quad \tau = \frac{Q^2}{4M^2}, \qquad (4)$$

$$t = \frac{s(1-\rho)}{\rho}, \quad Q^2 = -t = 2p_1 p_1', \quad s = 2ME, \quad u = -\frac{s}{\rho} = -2pp_1', \quad s + t + u = 0, \quad \varepsilon^{-1} = 1 + 2(1+\tau) \tan^2 \frac{\theta}{2},$$

with

$$\sigma_{red} = \tau G_M^2 + \varepsilon G_E^2, \quad G_M = F_1 + F_2, \quad G_E = F_1 - \tau F_2.$$
 (5)

Here θ - is the Lab electron scattering angle.

In the analysis of the TPE amplitude we consider the electromagnetic interactions in the lowest order of perturbation theory. Hadron electromagnetic FFs in the space-like region, which parametrize the interaction with the external electromagnetic vertex as

$$\bar{u}(p')[\Gamma_1(q^2)\gamma_\mu + \frac{1}{2M}\hat{q}\gamma_\mu\Gamma_2(q^2)]u(p), q = p' - p, p^2 = p'^2 = M^2,$$
(6)

are functions of one kinematical variable, q^2 . The static value of the Dirac FF of the proton (for $Q^2=0$) is unity due to 'QED' origin, i.e. interaction with a point-like quark. Therefore we decompose the Dirac FF in two terms, corresponding to different effective internal momenta:

$$F_1(q^2) = F_{1Q}(q^2) + F_{1s}(q^2), \quad F_2(q^2) = F_{2s}(q^2), \text{ with } F_{1s}(0) = 0, \text{ and } F_{2s}(0) = \mu,$$
 (7)

where the subscript 's' stands for strong interaction and F_{1Q} corresponds to the 'QED' contribution. $F_{1Q}(q^2)$ is relevant at very small momenta compared to the typical hadronic mass and describes the exchange of gluons with virtuality $m_q^2 \ll k_g^2 \ll Q^2$, where m_q is the mass of current quarks. F_{1Q} is a fast decreasing function of Q^2 , and may be represented by an expression of Sudakov type FF: [8]:

$$F_{1Q}(q^2) = exp\left(-\frac{\alpha_s C_F}{4\pi} \ln^2 \frac{Q^2}{m_q^2}\right). \tag{8}$$

Contrary to the charged lepton Dirac form-factor, which can be considered constant and equal to unity, independently on Q^2 , the Sudakov parametrization gives a negligible contribution as Q^2 deviates from zero. Although the Sudakov parametrization can not, in principle, be applied for $Q^2 \gg m_q^2$, taking $m_q \sim 3$ -5 MeV, the parametrization from (8) applies starting from the quark mass value. This justifies the following parametrization to the hadronic electromagnetic FFs that will be used later on for practical purposes:

$$F_{1Q}(Q^2) = 1, Q^2 < m_0^2 \sim m_\pi^2;$$

 $F_{1Q}(Q^2) = 0, Q^2 > m_0^2.$ (9)

In most of the kinematical domain, one can safely neglect the interference between F_{1Q} and F_{1s} , as they act in different regions of transferred momenta: $F_1^2 = F_{1Q}^2 + F_{1s}^2$. However, the derivative at $Q^2 \to 0$, which is connected to the charge radius, r_p , is sensitive to the interference term:

$$\frac{d}{dQ^2} F_1^2(Q^2)\big|_{Q^2=0} = 2F_{1s}'(0).$$

Parametrization of space-like form factors in terms of fractional polynomials have already been suggested in literature [9, 10]. The present choice of the strong interaction FF is consistent with the following parametrization:

$$F_{1s}(Q^2) = \frac{Q^2 r_p^2 \left[1 + \sum_{1}^{n} c_k \left(\frac{Q^2}{Q_0^2} \right)^k \right]}{6 \left[1 + \sum_{1}^{n+3} d_k \left(\frac{Q^2}{Q_0^2} \right)^k \right]}, \quad F_{2s}(Q^2) = \frac{\mu \left[1 + \sum_{1}^{n} e_k \left(\frac{Q^2}{Q_0^2} \right)^k \right]}{1 + \sum_{1}^{n+3} f_k \left(\frac{Q^2}{Q_0^2} \right)^k}. \tag{10}$$

where c, d, e, f can be considered as fitting parameters. The last coefficients of the series c_n , d_{n+3} , e_n , f_{n+3} are constrained by the high Q^2 asymptotic limit. The low Q^2 properties: $F_{1s}(O) = 0$, $F'_{1s}(0) = \frac{1}{6}r_p^2$ and $F_{2s}(0) = \mu$, where μ is the magnetic moment, are explicitly taken into account.

III. FORMULATION OF THE ANALYTICAL MODEL

Let us discuss now the arguments in favor of mutual cancellation of the terms of order of F_s^2 with the contribution of the inelastic hadronic intermediate states, in TPE amplitude.

The TPE amplitude contains the virtual photon Compton scattering tensor. It can be split in two terms, when only strong interaction contributions to Compton amplitude are taken into account. One term (the elastic term) is the generalization of the Born term with the strong-interaction FFs at the vertexes of the interaction of the virtual photons with the hadron. We suppose that the hadron before and after the interaction with the photons remains unchanged. The second term (inelastic) corresponds to inelastic channels formed by pions and nucleons or the excited states of the nucleon such as the Δ resonance.

Denoting the loop momenta in TPE amplitude as k, the loop momenta phase volume can be written as:

$$d^4k = \frac{1}{2s}d^2k_{\perp}ds_eds_p,$$

where $s_e = (p_- - k)^2$ and $s_p = (p + k)^2$ are the invariant mass squared of the electron and proton blocks, and k_{\perp} is a two-dimensional euclidean vector orthogonal to the momenta of the initial particles $:k_{\perp}p_- = k_{\perp}p = 0$. Considering both Feynman diagrams, the box and the crossed diagram (Fig. 1), the integration over s_e ($-\infty < s_e < \infty$) can be done calculating the residue by s_e in the electron Green function (omitting higher QED corrections). The contour for the s_p integration has a Feynman contour form: $-\infty - i0 < s_p < \infty + i0$ (see Fig. 2).

Let now consider the analytic properties of the Compton scattering amplitude with both photons off-mass shell as a function of the complex variable s_p . The singularities on the physical sheet are a pole, located at $s_p = M^2$, which corresponds to a proton in the intermediate state and a series of cuts corresponding to inelastic states of a nucleon accompanied by pions, and nucleon-antinucleon pairs. The first cut lies at $s_{\pi p} = (M + m_{\pi})^2$. The left cut lies at $s_2 < -(3M_N)^2$ and corresponds to a $p\bar{p}p$ state in u-channel. Its contribution, for

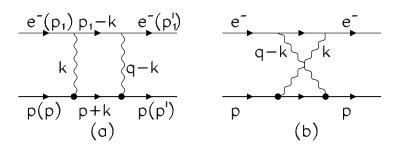


FIG. 1: Feynman diagrams for two-photon exchange in elastic *ep* scattering: box diagram (a) and crossed box diagram (b).

the case $Q^2 \sim s \gg M^2$ is suppressed by powers of $(M^2/Q^2)^n$, compared with contributions corresponding to singularities of the right cut, since the operator of higher twist become relevant [11]. Neglecting the contribution of the left cut the s_p integration contour can be closed to the pole and the $s_p > s_{\pi p}$ cuts, insuring their mutual cancellation. Similar considerations were developed in frame of QED [12]. The application of this result to forward elastic ep scattering amplitude in the high energy limit allows to derive sum rules for the strong interaction contribution to the proton FF. The contribution of the left cut, in this case, has to be precisely calculated. This will be published elsewhere.

Based on this hypothesis (which was proved rigorously in frame of QED and here taken as an assumption) we consider only the QED part of the amplitude corresponding to one nucleon (non-excited) state in the hadronic block and omit the pure strong interaction contributions.

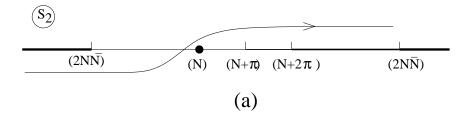
Proton FFs enter in the box amplitude in a form which can be schematically written as

$$\int \frac{d^4k}{i\pi^2(e)(p)} \frac{F_{1Q}(k^2) + F_s(k^2)}{(k)} \frac{F_{1Q}(\bar{k}^2) + F_s(\bar{k}^2)}{(\bar{k})},\tag{11}$$

$$(k) = k^2 - \lambda^2$$
, $(\bar{k}) = (k - q)^2 - \lambda^2$, $(e) = (k - p_1)^2 - m_e^2$, $(p) = (k + p)^2 - M^2$,

where we extract the 'QED' part and do not distinguish Dirac and Pauli form factors. This integrand expression can be rearranged as

$$\frac{F_{1Q}(k^2)F_{1Q}(\bar{k}^2)}{(k)(\bar{k})} + \frac{F_s(k^2)F_s(\bar{k}^2)}{(k)(\bar{k})} + \frac{F_{1Q}(k^2)F_s(\bar{k}^2)}{(k)(\bar{k})} + \frac{F_s(k^2)F_{1Q}(\bar{k}^2)}{(k)(\bar{k})}.$$
 (12)



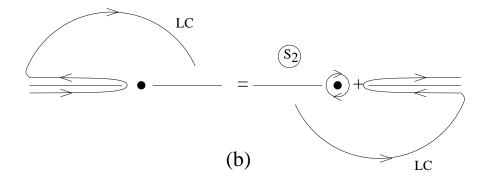


FIG. 2: Illustration of singularities along the s_2 real axis with the open contour C (a), and with the contour C closed (b). LC stays for large circle contribution.

The first term cancels due to the assumption about the 'QED' contribution to the Dirac form-factor (9). The second one can be omitted due to the hypothesis of cancellation in strong interaction. The last two terms coincide and can be written as:

$$2\frac{F_s(q^2)}{q^2} \int \frac{d^4k}{i\pi^2(e)(p)} \frac{1}{(k)} \theta(m_0^2 - |k^2|). \tag{13}$$

The relevant integral is calculated in the Appendix.

The virtual photon emission contribution to the cross section has a form (according to Eq. (12)):

$$\frac{\mathrm{d}\sigma_v}{\mathrm{d}\Omega} = \frac{\alpha^3}{2\pi t^2 M^2 \rho^2} a,\tag{14}$$

with:

$$a = \int \frac{d^4k}{i\pi^2} \frac{1}{(k)} \frac{S_T}{(p)} \left[\frac{S_e}{(e)} + \frac{S_{\bar{e}}}{(\bar{e})} \right] \theta(m_0^2 - |k^2|), \tag{15}$$

and

$$(\bar{e}) = (k + p_1')^2 - m_e^2,$$

$$S_e = \frac{1}{4} Tr \hat{p}_1' \gamma_{\mu} (\hat{p}_1 - \hat{k}) \gamma_{\nu} \hat{p}_1 \gamma_{\eta},$$

$$S_{\bar{e}} = \frac{1}{4} Tr \hat{p}_1' \gamma_{\nu} (\hat{p}_1' + \hat{k}) \gamma_{\mu} \hat{p}_1 \gamma_{\eta},$$

$$S_T = \frac{1}{4} Tr (\hat{p} + M) \Gamma_{\eta} (-q) (\hat{p}' + M) \Gamma_{\nu} (k) (\hat{p} + \hat{k} + M) \Gamma_{\mu} (q - k),$$

$$\Gamma_{\mu}(q) = \left[F_1(q^2) + \frac{\hat{q}}{2M} F_2(q^2) \right] \gamma_{\mu}.$$
(16)

Using the formulas given in Appendix, the virtual photon contribution to the differential cross section with two photon exchange, $d\sigma_v$, can be written as:

$$d\sigma_v^{odd} = \frac{2\alpha}{\pi} \ln \rho \left(\ln \frac{2EM}{\lambda^2} - \frac{1}{2} \ln \rho \right) d\sigma_{Born}. \tag{17}$$

The IR divergence from virtual photon emission contribution is, as usually, canceled when summing the contribution from emission of soft real photons:

$$\frac{\mathrm{d}\sigma^{soft}}{\mathrm{d}\Omega} = \left[\frac{\mathrm{d}\sigma_{Bt}}{\mathrm{d}\Omega} + \frac{\mathrm{d}\sigma_{Bbox}}{\mathrm{d}\Omega}\right]\delta^{odd}_{soft} = \frac{\mathrm{d}\sigma^{soft}_{Bt}}{\mathrm{d}\Omega} + \frac{\mathrm{d}\sigma^{soft}_{Bbox}}{\mathrm{d}\Omega}.$$
 (18)

The quantity δ_{soft}^{odd} was considered in [2, 14]:

$$\delta_{soft}^{odd} = -2 \frac{4\pi\alpha}{16\pi^3} \int \frac{d^3k}{\omega} \left(\frac{p_1'}{p_1'k} - \frac{p_1}{p_1k} \right) \left(\frac{p'}{p'k} - \frac{p}{pk} \right) \Big|_{S_0, \omega \le \Delta E}$$

$$= \frac{2\alpha}{\pi} \left[\ln \frac{1}{\rho} \ln \frac{2\rho\Delta E}{\lambda} + \ln x \ln \rho + \text{Li}_2 \left(1 - \frac{1}{\rho x} \right) - \text{Li}_2 \left(1 - \frac{\rho}{x} \right) \right],$$

$$x = \frac{\sqrt{1+\tau} + \sqrt{\tau}}{\sqrt{1+\tau} - \sqrt{\tau}},$$
(19)

with λ , and ΔE respectively the mass and the maximal energy of the soft photon.

IV. RESULTS AND DISCUSSION

The final result for the asymmetry A^{odd} (2) is:

$$A^{odd} = \frac{2\alpha}{\pi} \left[\ln \frac{1}{\rho} \ln \frac{(2\Delta E)^2}{ME} - \frac{5}{2} \ln^2 \rho + \ln x \ln \rho + \text{Li}_2 \left(1 - \frac{1}{\rho x} \right) - \text{Li}_2 \left(1 - \frac{\rho}{x} \right) \right],$$

$$\rho = \left(1 - \frac{Q^2}{s} \right)^{-1}.$$
(20)

The finite part of the asymmetry is calculated for different values of Q^2 and θ . The results are plotted in Fig. 3, as a function of θ . The asymmetry vanishes for $\theta = 0$ and reaches the largest values for $\theta = \pi$. It is measurable, of the order of 5 %. The largest contribution to the asymmetry is given by the first term in Eq. (20), which depends on the soft photon energy. The calculation is done for $\Delta E = 0.01E$.

In Ref. [14], the approach used to calculate TPE has to be considered as a model: one of the exchanged photon is quasi real. The contribution of inelastic intermediate states is also ignored. The comparison with the results from Ref. [14], A_{MT}^{odd} , is shown in Fig. 4, where the absolute difference

$$\Delta A = A_{MT}^{odd} - A^{odd} = \frac{2\alpha}{\pi} \left(\ln \frac{1}{\rho} \ln \frac{s}{Q^2} + \frac{1}{2} \ln^2 \rho \right)$$
 (21)

between the two calculation is shown. The present results are in general smaller, except at small angles, where they are comparable. The main difference is due to the term related to $\ln(Q^2/s)$ which gives a different ΔE dependent contribution.

V. CONCLUSIONS

.

Charge asymmetry in electron proton elastic scattering contains essential information on the contribution of the real part of the 2γ exchange to the reaction amplitude. This amplitude can shed light on Compton scattering of virtual photons on proton. It contains a part corresponding to proton intermediate state, which carries the information on proton FFs. Another term corresponds to excited nucleon states and inelastic states such as $N\pi$, $N2\pi$, $N\bar{N}N$. Their theoretical investigation is strongly model dependent.

Similar effects of charge and angular asymmetries can also be due to Z-boson exchange, but such contribution is small for moderate-high energy colliders. The ratio of corresponding contributions can be evaluated as: $\sim (\pi g_V g_A s)/(\alpha M_Z^2) < 5 \cdot 10^{-3}$ for s < 10 GeV² (g_V (g_A) is the vector (axial) coupling constant of the Z boson to fermion).

The analytical calculation of 2γ amplitude with FFs encounters mathematical difficulties. In Ref. [15] the results for the box amplitude with arbitrary FFs was investigated. Other works use different approaches to include FFs, and the results are quantitatively different [3, 14].

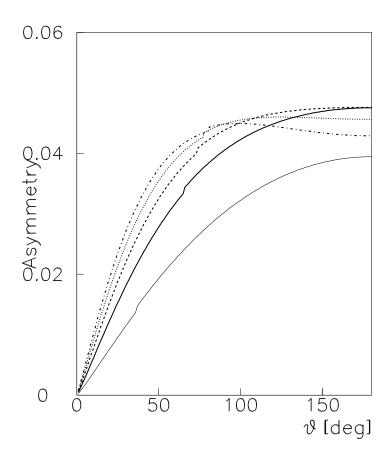


FIG. 3: Charge odd correlation in electron-positron scattering as a function of the scattering angle θ , for $Q^2 = 1 \text{ GeV}^2$ (thin solid line), 3 GeV^2 (thick solid line), 5 GeV^2 (dashed line), 7 GeV^2 (dotted line), 9 GeV^2 (dash-dotted line). The calculation corresponds to $\Delta E = 0.01 E$ (see Eq. 20).

The analytical model presented in this paper is based on two main assumptions: - the separation of the nucleon FFs in two terms, one of which corresponds to the QED contribution, which contributes explicitly to a narrow region of transferred momenta, close to zero. - the mutual compensation of the strong interaction contributions to the TPE amplitude, arising from nucleon form factors and from inelastic states. The last assumption, which has been proved in QED and which holds for zero scattering angle amplitude, has to be considered as an approximation when applied to the high energy limit of large angle scattering. The tendency of cancellation of elastic proton state and the Δ resonance in the real part of the TPE amplitude was previously noted in literature ([4, 16]).

The numerical results obtained here are in agreement with our previous calculation [2, 4] and confirm our previous conclusion that two photon contribution can not be responsible for

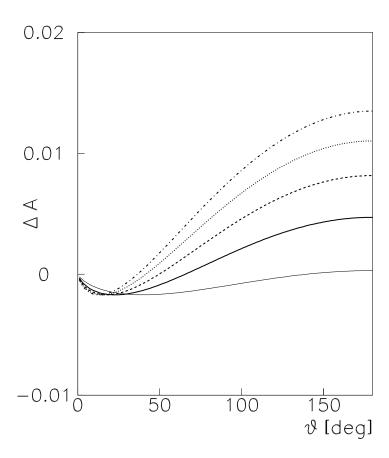


FIG. 4: Difference between the present asymmetry and the calculation [14], ΔA , Eq. 21. Notations as in Fig. 3.

the discrepancy in recent FFs measurements. A more plausible explanation is that higher order radiative corrections should be taken into account in the leptonic vertex [4].

Other works [16] devote attention to the excited intermediate states as Δ and N^* resonances, introducing additional uncertainties. In our approach, excited states should not be included, as they correspond to poles in the second physical sheet. Only contribute $n\pi N$ states, with any number of pions.

Our main assumption about the compensation of pure strong interaction induced contributions to FFs and inelastic channels allows us to avoid additional uncertainty connected with inelastic channels. Experiments measuring charge-odd observables in *ep* scattering will be critical for the verification of the validity of our model.

The numerical results show that charge-odd correlations are of the order of few percent, in the kinematical region considered here. Such value is expected to be larger at larger Q^2

values and could be measured in very precise experiments, at present facilities.

VI. ACKNOWLEDGMENTS

Two of us (E.A.K. and V.V.B.) acknowledge the kind hospitality of Saclay, where part of this work was done. This work was partly supported by INTAS grant 05-1000-008-8323 and grant MK-2952.2006.2.

VII. APPENDIX

The calculation of the integral

$$I = \int \frac{\mathrm{d}^4 k}{i\pi^2} \frac{1}{(k)(e)(p)} \theta(m_0^2 - |k^2|)$$
 (22)

is performed using the Sudakov's momentum parametrization. For this aim we build two (almost) light-like vectors

$$\tilde{p}_1 = p_1 - p \frac{m^2}{s}, \tilde{p} = p - p_1 \frac{M^2}{s}, s = 2pp_1, \tilde{p}_1^2 = 0; \tilde{p}^2 = 0,$$

$$2\tilde{p}p = M^2; 2\tilde{p}_1 p_1 = m^2.$$
(23)

The integration is done over the momentum variables:

$$k = \alpha \tilde{p} + \beta \tilde{p}_1 + k_{\perp}, k_{\perp} p = k_{\perp} p_1 = 0, k^2 = s \alpha \beta - \vec{k}^2,$$

and the phase volume is:

$$d^4k = \frac{s}{2}d\alpha d\beta d^2\vec{k}.$$

The analysis of the location of the poles of the denominators in α and β planes:

$$(k) = k^{2} - \lambda^{2} = s\alpha\beta - \vec{k}^{2} - \lambda^{2} + i0;$$

$$(e) = k - p_{1})^{2} - m^{2} + i0 = s\alpha\beta - \vec{k}^{2} - s\alpha - m^{2}\beta + i0;$$

$$(p) = (k + p)^{2} - M^{2} + i0 = s\alpha\beta - \vec{k}^{2} + s\beta + M^{2}\alpha + i0,$$

$$(24)$$

leads to two regions of non zero contribution $0<\alpha,\beta<1;-1<\alpha,\beta<0,$ with equal contributions. We obtain

$$I = 2 \int_{0}^{1} d\alpha \int_{0}^{1} d\beta \frac{d\vec{k}^{2}}{i\pi} \frac{1}{s\alpha\beta - \vec{k}^{2} - \lambda^{2} + i0} \frac{1}{-s\alpha - m^{2}\beta} \frac{1}{s\beta + M^{2}\alpha} \theta(m_{0}^{2} - |k^{2}|).$$
 (25)

the real part of I (which is relevant for us) can be extracted using the identity $1/(x+i0) = \mathcal{P}(1/x) - i\pi\delta(x)$, and performing the integration on \vec{k}^2 :

$$\int_{0}^{m_0^2} dz \delta(z - a) = \theta(a), a = s\alpha\beta - \lambda^2, m_0^2 > a > 0.$$

The final answer is

$$ReI = 2\left[\frac{1}{2}\ln^2\frac{s}{mM} + \ln\frac{s}{mM}\ln\frac{mM}{\lambda^2} - \frac{1}{2}\ln^2\frac{M}{m} - \frac{\pi^2}{2}\right].$$
 (26)

It is interesting to compare this result with the same integral without cut on $|k^2|$:

$$J = Re \int \frac{d^4k}{i\pi^2} \frac{1}{(k)(e)(p)} = \ln^2 \frac{s}{mM} - \ln^2 \frac{M}{m} + 2\ln \frac{s}{mM} \ln \frac{mM}{\lambda^2} - \frac{4\pi^2}{3}.$$
 (27)

Using similar expressions for another integral of this type, it is straightforward to recover Eq. (20).

- M. P. Rekalo and E. Tomasi-Gustafsson, Eur. Phys. J. A 22, 331 (2004); M. P. Rekalo and E. Tomasi-Gustafsson, Nucl. Phys. A 740, 271 (2004); M. P. Rekalo and E. Tomasi-Gustafsson, Nucl. Phys. A 742, 322 (2004).
- [2] E. A. Kuraev, V. V. Bytev, Y. M. Bystritskiy and E. Tomasi-Gustafsson, Phys. Rev. D 74, 013003 (2006).
- P. G. Blunden, W. Melnitchouk and J. A. Tjon, Phys. Rev. Lett. 91, 142304 (2003); Y.-C.
 Chen, A. Afanasev, S. J. Brodsky, C. E. Carlson, and M. Vanderhaeghen, Phys. Rev. Lett. 93 (2004) 122301; P. A. M. Guichon and M. Vanderhaeghen, Phys. Rev. Lett. 91, 142303 (2003).
- [4] Yu. M. Bystritskiy, E. A. Kuraev and E. Tomasi-Gustafsson, Phys. Rev. C 75, 015207 (2007).
- [5] M. K. Jones et al., Phys. Rev. Lett. 84 (2000) 1398; O. Gayou et al., Phys. Rev. Lett. 88 (2002) 092301; V. Punjabi et al., Phys. Rev. C 71 (2005) 055202 [Erratum-ibid. C 71 (2005) 069902].
- [6] A. I. Akhiezer and M. P. Rekalo, Sov. Phys. Dokl. 13 (1968) 572 [Dokl. Akad. Nauk Ser. Fiz. 180 (1968) 1081]; A. I. Akhiezer and M. P. Rekalo, Sov. J. Part. Nucl. 4 (1974) 277 [Fiz. Elem. Chast. Atom. Yadra 4 (1973) 662].
- [7] M. N. Rosenbluth, Phys. Rev. **79**, 615 (1950).

- [8] E. A. Kuraev and V. S. Fadin Sov. J. Nucl. Phys. **27(4)** 587 (1978) [Yad. Fiz. **27** 1107 (1978)].
- [9] J. J. Kelly, Phys. Rev. C **70**, 068202 (2004).
- [10] E. J. Brash, A. Kozlov, S. Li and G. M. Huber, Phys. Rev. C 65, 051001 (2002).
- [11] L. Lipatov, private communication.
- [12] V. N. Baier, E. A. Kuraev, V. S. Fadin and V. A. Khoze, Phys. Rept. 78 (1981) 293; , see Appendix "Sum rules",
 - E. Kuraev, M. Secansky and E. Tomasi-Gustafsson, Phys. Rev. D 73, 125016 (2006).
- [13] E. A. Kuraev and G. Meledin, Preprint 76-91 (1976), INP Novosibirsk Report N. 76-91 (1976) (unpublished).
- [14] L. C. Maximon and J. A. Tjon, Phys. Rev. C 62, 054320 (2000).
- [15] D. Borisyuk and A. Kobushkin, Phys. Rev. C 74, 065203 (2006).
- [16] S. Kondratyuk, P. G. Blunden, W. Melnitchouk and J. A. Tjon, Phys. Rev. Lett. 95, 172503 (2005).