### LINKING BURST-ONLY X-RAY BINARY SOURCES TO FAINT X-RAY TRANSIENTS

S. CAMPANA<sup>1</sup>

Draft version October 27, 2018

#### ABSTRACT

Burst-only sources are X-ray sources showing up only during short bursts but with no persistent emission (at least with the monitoring instrument which led to their discovery). These bursts have spectral characteristics consistent with thermonuclear (type I) burst from the neutron star surface, linking burst-only sources to neutron star X-ray binary transients. We have carried out a series of snapshot observations of the entire sample of burst-only sources with the Swift satellite. We found a few sources in outburst and detect faint candidates likely representing their quiescent counterparts. In addition, we observed three quasi-persistent faint X-ray binary transients. Finally we discuss burst-only sources and quasi-persistent sources in the framework of neutron star transients.

Subject headings: binaries: close — star: individual SAX J1324.5–6313, SAXJ1818.7+1424, SAXJ1828.5–1038, SAXJ2224.9+5422, SAXJ1753.5–2349, SAXJ1806.5–2215, Swift J1749.4–2807, 1RXSJ170854.4–321857, 1RXSJ171824.2-402934, XMM J174716.1–281048 — stars: neutron — X–rays: bursts

### 1. INTRODUCTION

Type I X-ray bursts are observationally characterized by a rapid rise of the X-ray flux (of the order of a few seconds) and an exponential decay (usually lasting a few minutes) together with a black body spectrum which softens as the burst decays. These bursts are interpreted as thermonuclear flashes on the surface of a neutron star, thus definitely identifying the source as a neutron star binary. In the last few years thanks to the long monitoring of the Galactic center region with the Wide-Field Cameras onboard BeppoSAX, a number of sources showing only type I bursts without persistent emission were discovered (Cocchi et al. 2001; Cornelisse et al. 2002a, C02a hereafter), Upper limits on the quiescent emission were relatively high in the  $10^{35} - 10^{36}$  erg s<sup>-1</sup> range (C02a). This level is significantly lower than the outburst peak luminosity observed in bright X-ray binary transients (e.g. Aql X-1, for a review see Campana et al. 1998), thus justifying their name: burst-only sources. A follow-up of these burst-only sources with short Chandra exposures led to the detection of possible quiescent counterparts at a level consistent with other X-ray transients in quiescence, i.e.  $10^{32}-10^{33}$  erg s<sup>-1</sup> (Cornelisse et al. 2002b, C02b hereafter).

In addition to classical X–ray binary transients, the increased sensitivity level of monitoring instruments led to the discovery of faint X–ray transients with peak outburst luminosity in the  $\sim 10^{36}-10^{37}~\rm erg~s^{-1}$  (Heise et al. 1999; in't Zand 2001). The most famous example is the accreting X–ray millisecond pulsars (AMXPs) SAX J1808.4–3658 (as well as many other AMXPs; see Wijnands 2005a for a review). Furthermore, Galactic plane X–ray surveys with XMM-Newton and Chandra (e.g. Sakano et al. 2005; Muno et al. 2005; Wijnands et al. 2006) revealed the existence of a class of very faint X–ray transients (VFXTs) with peak outburst luminosities in the  $10^{34}-10^{36}~\rm erg~s^{-1}$  range. A large number of them were found close to the Galactic center (Muno et al. 2005, 2008).

Electronic address: sergio.campana@brera.inaf.it

Close to VFXTs are quasi-persistent sources like 1RXS J170854.4–321857, 1RXS J171824.2–4029 34 (in't Zand et al. 2005) and XMMU J174716.1–281048 (Del Santo et al. 2007a). These sources are type I bursters, with the only difference with burst-only sources that they have been detected in a low-level active ( $L \sim 10^{34} - 10^{35}$  erg s<sup>-1</sup>) state (at least) quite frequently.

In this paper we exploit Swift X–ray Telescope (XRT) observations of six burst-only sources (C02a) as well as of three quasi-persistent VFXTs (in't Zand et al. 2005; Del Santo et al. 2007a). In Section 2 we describe the general treatment of the data. In Section 3 we analyze burst-only Swift XRT data and in Section 4 data of quasi-persistent sources. In Section 5 we discuss our results.

### 2. SWIFT XRT OBSERVATIONS

The Swift satellite (Gehrels et al. 2004) easily offers the possibility of short snapshot observations thanks to its fast repointing capabilities and its low Earth orbit. Burst-only sources are therefore ideal targets to look for signs of activity and at the same time collect photons to identify their counterparts in quiescence. In Table 1 (burst-only sources) and 2 (quasi-persistent VFXTs) we report the log of our observations. We concentrate on XRT data (Burrows et al. 2005), being our sources too faint for a detection with the Burst Alert Telescope and too absorbed (and faint) for a detection with the UltraViolet/Optical Telescope. Given the faintness of our sources all the data were collected in Photon Counting mode (PC, providing 2D imaging and full spectroscopic resolution).

All data were processed with the standard XRT pipeline within HEASOFT 6.5.1 (xrtpipeline v.0.12.0) in order to produce screened event files. PC data were extracted in the 0.3–10 keV energy range with standard grade filtering (0–12). Extraction regions were selected depending on source strength. Concentric background regions were used to extract background spectra. Appropriate ancillary response files were generated with the task xrtmkarf, accounting for Point Spread Function losses and CCD defects. We used v.010 response matrices. Data collected after 2007, August 30 were taken with a 6V CCD substrate voltage and require different filtering criteria and (slightly) different response matrices

<sup>&</sup>lt;sup>1</sup> INAF-Osservatorio Astronomico di Brera, Via Bianchi 46, I–23807 Merate (Lc), Italy

TABLE 1 SWIFT XRT OBSERVATION LOG OF BURST-ONLY SOURCES.

Obs. ID.	Date* (yy-mm-dd)	Expos. time <sup>+</sup> (ks)
SAX J1324.5-6313		
00035708002	2006-09-30	5.2
00035708003	2007-03-21	9.4
00035708004	2007-03-22	14.2
SAX J1752.3-3128		
00035712001	2007-03-19	0.5
SAX J1753.5-2349		
00035713001	2008-02-18	7.6
00035713002	2008-10-23	1.0
SAX J 1806.5-2215		
00035714001	2006-10-21	3.9
00035714002	2007-02-11	3.9
SAX J1818.7+1424		
00035709001	2006-09-01	5.9
00035709002	2006-09-02	6.4
00035709003	2007-02-14	0.7
00035709004	2007-02-25	10.2
SAX J1828.5-1038		
00035710001	2007-02-12	1.4
00035710002	2007-02-27	1.3
00035710003	2007-04-04	9.5
00035710004	2007-11-11	8.5
00035710005	2008-10-31	3.6
00035710006	2008-11-05	0.9
00035710007	2008-11-12	2.6
SAX J 2224.9+5422		
00035711001	2006-09-24	5.0
00035711002	2006-10-28	10.9
00035711004	2007-05-20	5.0
00035711005	2008-03-26	1.9
Swift J1749.4-2807		
00213190000	2006-06-02	16.7
00213190001	2006-06-04	1.1
00213190002	2006-06-06	6.1
00213190003	2006-06-07	9.7
00213190004	2006-06-08	10.4
00213190005	2006-06-09	6.2
00213190006	2006-06-10	5.3

 $<sup>^{\</sup>ast}$  All observations were taken in Photon Counting mode. Observations after 2007, Aug. 30 were collected with a different CCD substrate voltage.

(Godet et al. 2009).

# 3. BURST-ONLY SOURCES

#### 3.1. SAX J1324.5-6313

SAX J1324.5–6313 (hereafter SAXJ1324) was discovered by the BeppoSAX WFC through the detection of one type I burst over 18.5 ks of monitoring. The 99% error circle is 1.8′. The upper limit on the quiescent emission is  $1\times 10^{-12}~\rm erg~s^{-1}~cm^{-2}$  (0.5–7 keV). From the burst strength an upper limit on the distance of 6.2 kpc can be set (C02a). This limit on distance (here and in the following) was derived by C02a assuming that the burst peak flux is equal or less than the Eddington limit of  $2\times 10^{38}~\rm erg~s^{-1}$ . Given the uncertainties in the companion composition (e.g. Kuulkers et al. 2003) as well as on the source peak flux this distance has to be considered as indicative. Follow-up observations were carried out with Chandra for 5.1 ks. Five sources were detected within the error circle (C02b). No firm counterparts were established however.

TABLE 2 SWIFT XRT OBSERVATION LOG OF QUASI-PERSISTENT SOURCES.

Obs. ID.	Date*	Expos. time
	(yy-mm-dd)	(ks)
1RXS J170854.4-321857		
00035715001	2007-02-28	7.2
00035715001	2008-04-29	8.6
1RXS J171824.2-402934		
00035716001	2006-09-25	2.4
00035716002	2007-01-28	3.2
00090056001	2008-04-02	3.3
00090056002	2008-04-09	2.9
00090056003	2008-04-16	2.1
00090056004	2008-04-23	1.5
00090056005	2008-04-30	1.6
00090056006	2008-05-07	2.1
00090056007	2008-05-14	2.3
00090056008	2008-05-26	1.4
00090056009	2008-04-28	2.1
00090056010	2008-06-04	0.7
00090056011	2008-06-07	0.5
00090056012	2008-06-11	1.9
00090056013	2008-06-14	1.4
00090056014	2008-06-21	2.1
00090056015	2008-06-25	2.4
00090056016	2008-06-28	1.7
00090056017	2008-07-02	2.1
00090056018	2008-07-05	2.1
00090056019	2008-07-09	1.3
00090056020	2008-07-12	1.9
00090056021	2008-07-19	2.4
00090056022	2008-07-23	2.1
00090056023	2008-07-26	2.3
00090056024	2008-07-30	2.0
00090056025	2008-08-02	2.4
00090056026	2008-08-06	2.0
00090056027	2008-08-13	2.3
00090056028	2008-08-20	2.2
00090056029	2008-08-27	2.2
00090056030	2008-09-03	3.3
00090056031	2008-09-10	1.8
00090056032	2008-09-17	2.0
00090056033	2008-09-24	2.2
00090056034	2008-10-01	1.0
00090056035	2008-10-08	2.2
00090056036	2008-10-15	0.8
00090056037	2008-10-22	1.7
00090056038	2008-10-29	0.5
XMMU J174716.1–281048		
00030938001	2007-05-13	4.5
00030938002	2007-05-17	1.3
00030938003	2007-07-03	1.1
00030938004	2007-08-08	2.0
00030938005	2008-04-28	2.0

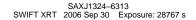
<sup>\*</sup> All observations were taken in Photon Counting mode. Observations after 2007, Aug. 30 were collected with a different CCD substrate voltage.

We observed SAXJ1324 for a total exposure of 29 ks (splitted into three observations, see Table 1) with the Swift XRT. Within the BeppoSAX error circle we detect only one source (SAXJ1324-1) coincident with Chandra's source B (error circle 3.7" arcsec) in CO2b (see Fig. 1). Other two sources are detected outside the BeppoSAX WFC error circle. Searching at the known positions of Chandra sources we detect one more

TABLE 3 SAX J1324.5–6313 FIELD SOURCE DETECTIONS.

Source name	RA (J2000)	Dec. (J2000)	Count rate $(c s^{-1})$
SAXJ1324-1 (B)	13 24 30.6	-63 13 45.4	$(9.8 \pm 0.8) \times 10^{-3}$
SAXJ1324-2	13 24 37.9	-63 17 18.2	$(5.9 \pm 2.4) \times 10^{-4}$
SAXJ1324-3	13 24 40.3	-63 08 55.3	$(7.1 \pm 2.6) \times 10^{-4}$
SAXJ1324-A*	13 24 30.2	-63 12 41	$< 7.3 \times 10^{-4} \ 3 \ \sigma$
SAXJ1324-C*	13 24 38.0	-63 12 26	$< 1.2 \times 10^{-3} \; 3 \; \sigma$
SAXJ1324-D*	13 24 38.3	-63 13 28	$< 1.2 \times 10^{-3} \ 3 \ \sigma$
SAXJ1324-E*	13 24 39.4	-63 13 34	$(4.8 \pm 2.3) \times 10^{-4}$

<sup>\*</sup> Chandra sources with fixed position search in XRT images. (weak) source (see Table 3).



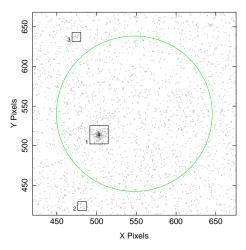


FIG. 1.— SAX J1324.5-6313 field observed by Swift XRT.

We concentrate here on SAXJ1324-1 being the only one detected source within the BeppoSAX WFC error circle. SAXJ1324-1 was observed to vary among the three Swift XRT exposures at a  $\sim 4.6\,\sigma$  level (observed count rate are  $(6.0\pm1.4)\times10^{-3}$  c s $^{-1}$ ,  $(6.0\pm1.0)\times10^{-3}$  c s $^{-1}$  and  $(13.3\pm1.2)\times10^{-3}$  c s $^{-1}$ , respectively, 1  $\sigma$  errors here). The third observation shows a count rate larger by a factor of two with respect to the previous two. In addition, within this last observation signs of flaring activity can be observed (see Fig. 2). No similar variability was observed during the first two observations.

For spectral analysis we extracted separated spectra for observations 1+2 and 3 separately. We extracted the spectrum of SAXJ1324-1 from a 15 pixel circle centered on source (background was extracted from an annulus centered on source with 50 and 70 inner and outer radii, respectively). We first check if the two spectra are consistent. We fit the two spectra with the same model and free normalizations finding good reduced  $\chi^2_{\rm red}$  values (in the range 0.8–1). This prompted us to merge the three sets of data to increase statistics. We then binned the total 266 photons to 10 photons per spectral bin and applied Churazov's weighting within XSPEC. A power law fit provides good results with a reduced  $\chi^2_{\rm red} = 0.7$  (with 23 degrees of freedom, dof). The column density is

TABLE 4 SAX J1324–6313: SPECTRAL MODELS FOR SAXJ1324-1.

	Model	Column density	$\Gamma / kT$	$\chi^2_{\rm red}$	Flux*
		$(10^{21} \text{ cm}^{-2})$	-/(keV)	(dof)	(cgs)
	Power law	$9.5^{+7.0}_{-4.5}$	$0.8^{+0.4}_{-0.4}$	0.7 (23)	$1.4 \times 10^{-12}$
]	Black body	$3.1^{+3.9}_{-2.4}$	$1.7^{+0.4}_{-0.3}$	0.9 (23)	$1.0\times10^{-12}$
	Bremsstr.	$14.9^{+5.8}_{-3.9}$	> 32	0.9(23)	$1.4 \times 10^{-12}$
	NSA	$4.7^{+4.1}_{-3.1}$	$1.2^{+0.2}_{-0.1}$	0.9 (23)	$1.0 \times 10^{-12}$

<sup>\*</sup> Unabsorbed flux in the 0.5-10 keV energy band.

 $9.7^{+6.8}_{-4.7} \times 10^{21}$  cm<sup>-2</sup> (90% confidence level throughout the paper). This value is consistent with the Galactic column density value of  $(1.2-1.5)\times 10^{22}$  cm<sup>-2</sup> (Kalberla et al. 2005; Dickey & Lockman 1990, respectively). The power law photon index is  $\Gamma=0.8\pm0.4$ . A fit with other simple models provide equally good fit (see Table 4). Given this spectral model the source count rate is larger by a factor of  $\sim 3$  with respect to the Chandra observation (C02b).

Chandra's source B was discarded by C02b as a possible counterpart due to its spectral hardness. We confirm that the spectrum of SAXJ1324-1 is rather hard. Usually the quiescent spectrum of neutron star transients is made by a soft component and (often) a hard power law tail. The photon index of this tail is in the 1.5–2 range. The soft component is always present apart from a few exceptions: accreting millisecond X– ray pulsars (AMXPs, Campana et al. 2004a, 2005; Wijnands et al. 2005a; Heinke et al. 2007), EXO 1745-248 in Terzan 5 (Wijnands et al. 2005b), as well as for 1H1905+000 for which only very tight upper limits exist (Jonker et al. 2007). AMXPs quiescent luminosities are lower with respect to classical transients (e.g. SAX J1808.4-3658 has an unabsorbed 0.5–10 keV luminosity of  $5 \times 10^{31}$  erg s<sup>-1</sup>). To have this luminosity SAXJ1324 should lie at 0.5 kpc. EXO1745-248 has instead a larger quiescent luminosity  $(2 \times 10^{33} \text{ erg s}^{-1})$ . To reach a comparable level SAXJ1324 should lie at 3.4 kpc. In conclusion, despite the hardness of the spectrum we cannot exclude that SAX1324-1 is the quiescent counterpart of SAXJ1324. In addition, fast variability (on timescale  $\stackrel{<}{\sim} 1000$ s) has also been observed in X-ray transients in quiescence (Campana et al. 2004b).

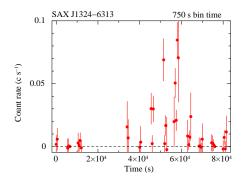


FIG. 2.— Swift XRT light curve of SAX J1324.5-6313.

## 3.2. SAX J1752.3-3128

SAX J1752.3–3128 (hereafter SAXJ1752) was discovered by the BeppoSAX WFC through the detection of one type I

burst over 6 Ms (Cocchi et al. 2001). Photospheric radius expansion led to a source of 9.2 kpc. Chandra observed this field for 4.7 ks, two sources were detected within the error circle plus a brighter one just outside (C02b).

Swift XRT observed SAXJ1752 just once for 0.5 ks (see Table 1). No sources were detected. Upper limits  $(3 \sigma)$  of  $3 \times 10^{-2}$  c s<sup>-1</sup> at the location of the Chandra sources can be set (corresponding, using a Crab-like spectrum and the Galactic absorption, to a Chandra ACIS-S rate of  $\sim 0.1$  c s<sup>-1</sup>). This indicates that the Chandra observation was much deeper than the Swift one.

#### 3.3. SAX J1753.5-2349

SAX J1753.5–2349 (hereafter SAXJ1754) was discovered by the BeppoSAX WFC through the detection of one type I burst over 1 Ms of monitoring (in't Zand et al. 1998). The 99% error circle is 2.5′. From the burst strength an upper limit on the distance of 8.8 kpc can be set. The upper limit on the quiescent flux from the BeppoSAX WFC is  $1.6 \times 10^{-12}$  erg s<sup>-1</sup> cm<sup>-2</sup> (0.5–7 keV, in't Zand et al. 1998; C02b). Follow-up observations were carried out with Chandra for 5.2 ks. No sources were detected.

SAXJ1754 was observed twice by Swift (see Table 1). During the first observation (7.6 ks) no sources were detected within the BeppoSAX WFC error circle with an upper limit of  $\sim 1.5 \times 10^{-3}$  c s<sup>-1</sup> (3  $\sigma$ ). Following the detection of an outburst by Swift BAT and RXTE PCA (Markwardt, Krimm & Swank 2008) and INTEGRAL (Cadolle Bel et al. 2008), Swift XRT observed the field for 1 ks. One source is well visible at the edge of the WFC error circle (see Fig. 3; Degenaar & Wijnands 2008a; Starling & Evans 2008). This source (SAXJ1754-1) is bright at a level of  $0.54 \pm 0.03$  c s<sup>-1</sup>, i.e.  $\sim 350$  times brighter than in the previous observation. The source is constant within the observation.

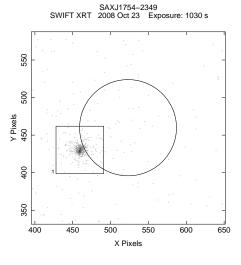


FIG. 3.— SAX J1753.5-2349 field observed by Swift XRT.

Due to a small trim (3 pixels) across the three orbits comprising the second observation, we extracted photons on an orbit by orbit basis. For each orbit we used a 30 pixel circular region for the source and an annular region with inner and outer radii of 60 and 80 pixels, respectively, for the background. Photons were binned to 20 counts per spectral bin.

TABLE 5 SAX J1753.5–2349: SPECTRAL MODELS FOR SAXJ1754-1.

Model	Column density (10 <sup>21</sup> cm <sup>-2</sup> )	$\Gamma / kT$ -/(keV)	$\chi^2_{\rm red}$ (dof)	Flux* (cgs)
Power law	18.9+5.0	$2.0^{+0.4}_{-0.4}$	1.0 (26)	$8.3 \times 10^{-11}$
Power law	8.6 (fix)	$1.2^{+0.1}_{-0.1}$	1.5 (27)	$5.9 \times 10^{-11}$
Black body	$5.7^{+2.9}_{-2.2}$	$1.1^{+0.1}_{-0.1}$	1.6 (26)	$3.8\times10^{-11}$
Bremsstr.	$15.0_{-3.2}^{+4.3}$	$8.1^{+10.6}_{-3.5}$	1.0 (26)	$6.5 \times 10^{-11}$
Bremsstr.	8.6 (fix)	> 25	1.5 (26)	$5.8 \times 10^{-11}$
NSA	$22.6^{+3.3}_{-2.8}$	$0.5^{+0.1}_{-0.1}$	2.9 (26)	$4.3 \times 10^{-11}$

<sup>\*</sup> Unabsorbed flux in the 0.5-10 keV energy band.

We then generated single arf files and sum them together. The spectrum is rather hard. Good fit with a single component spectral model can be obtained only with a power law or a bremsstrahlung with an absorption higher than the Galactic value ( $8.6 \times 10^{21} \, \mathrm{cm}^{-2}$ , see Table 5). Fixing the column density to the Galactic value double component models encounter problems too. A black body plus power law model can fit the data only for negative values of  $\Gamma$ . A black body plus a Comptonization model (COMPTT) provides instead good results, with even too much freedom: if we fix the plasma optical depth  $\tau = 10$  we cannot constrain the plasma temperature. The fit is good ( $\chi^2_{\mathrm{red}} = 0.9$ , 25 dof). The 0.5–10 keV unabsorbed flux is in line with single component models ( $5.4 \times 10^{-11} \, \mathrm{erg \ s^{-1} \ cm^{-2}}$ ), resulting in a peak luminosity  $5 \times 10^{35} \, \mathrm{erg \ s^{-1}}$  and a quiescent upper limit of  $10^{33} \, \mathrm{erg \ s^{-1}}$ .

## 3.4. SAX J1806.5-2215

SAX J1806.5-2215 (hereafter SAXJ1807) was discovered by the BeppoSAX WFC through the detection of two type I burst over 1 Ms of monitoring (in't Zand et al. 1998). The 99% error circle is 2.9'. From the burst strength an upper limit on the distance of 8.0 kpc can be set. The upper limit on the quiescent flux from the BeppoSAX WFC is  $1.5 \times 10^{-12} \text{ erg s}^{-1} \text{ cm}^{-2}$  (0.5–7 keV, in't Zand et al. 1998; C02b). The RXTE ASM light curve of SAX J1806.5-2215 showed a detection during the period of the occurrence of the X-ray bursts observed with the BeppoSAX WFC. The maximum persistent flux was  $2 \times 10^{-10}$  erg s<sup>-1</sup> cm<sup>-2</sup> (2–10 keV), and it slowly decreased over time. At a distance of 8 kpc, this corresponds to a peak luminosity of  $2 \times 10^{36}$  erg s<sup>-1</sup> (C02b). This implies that SAXJ1807 is a faint X-ray transient. Follow-up observations were carried out with Chandra for 4.8 ks. Nine sources were detected. Of these four are outside the BeppoSAX WFC error circle, one is hard and one has a too bright optical counterpart (C02b).

Swift XRT observed the field of SAXJ1807 twice for a total observing time of 7.9 ks. Two sources were detected, all outside the BeppoSAX WFC error circle. None of the Chandra sources were detected (see Table 6). Chandra's source B is the brightest one. Given its count rate and assuming a Crab like spectrum absorbed at the Galactic value ( $N_H = 1.2 \times 10^{22} \, \mathrm{cm}^{-2}$ ) we can predict a count rate of  $\sim 2 \times 10^{-3} \, \mathrm{c \ s}^{-1}$  for the Swift observation, consistent with our upper limit (Table 6). Sources SAXJ1807-1 and SAXJ1807-2 lie at 4.5' and 3.5' from the BeppoSAX position. SAXJ1807-1 was also detected by Chandra at a rate consistent with the Swift detection, on the contrary SAXJ1807-2 was not detected by Chandra. With the same spectral parameters as before we can estimate a flux increase by a factor of  $\sim$  7. Despite its large offset this large flux increase might be interesting. We extracted pho-

 $\begin{array}{c} TABLE\ 6\\ SAX\ J1806.5-2215\ \text{field}\ source\ \text{detections}. \end{array}$ 

Source name	RA (J2000)	Dec. (J2000)	Count rate $(c s^{-1})$
SAXJ1807-1	18 06 40.1	-22 19 25.6	$(3.3 \pm 0.8) \times 10^{-3}$
SAXJ1807-2	18 06 48.5	-22 14 00.8	$(2.0 \pm 0.7) \times 10^{-3}$
SAXJ1807-A*	18 06 18.1	-22 15 39	$< 1.8 \times 10^{-3} \ 3 \ \sigma$
SAXJ1807-B*	18 06 18.5	-22 17 24	$< 2.3 \times 10^{-3} \; 3  \sigma$
SAXJ1807-C*	18 06 19.9	-22 18 03	$< 1.5 \times 10^{-3} \; 3  \sigma$
SAXJ1807-D*	18 06 31.7	-22 13 19	$< 1.8 \times 10^{-3} \; 3  \sigma$
SAXJ1807-E*	18 06 35.8	-22 15 01	$< 2.3 \times 10^{-3} \; 3  \sigma$
SAXJ1807-F*	18 06 36.8	-22 15 26	$< 3.0 \times 10^{-3} \; 3  \sigma$
SAXJ1807-G*	18 06 37.4	-22 17 22	$< 2.6 \times 10^{-3} \ 3 \ \sigma$
SAXJ1807-H*	18 06 43.6	-22 16 06	$< 1.6 \times 10^{-3} \; 3  \sigma$
SAXJ1807-I*	18 06 43.8	-22 18 42	$< 1.4 \times 10^{-3} \; 3  \sigma$

<sup>\*</sup> Chandra sources with fixed position search in XRT images.

tons from a 8 pixel circular region totaling 14 counts (background is extracted from a concentric annular region of 40 and 60 inner and outer radii, respectively and accounts for 15% of the counts). Using Cash statistics we can estimate a power law photon index of  $\Gamma=3.5\pm1.1$  or a black body temperature  $T=0.6^{+0.3}_{-0.2}$  keV (fixing the column density to the Galactic value). The 0.5–10 keV unabsorbed flux is in the  $2-6\times10^{-13}$  erg s<sup>-1</sup> cm<sup>-2</sup>. At a distance of 8 kpc this corresponds to  $1-4\times10^{33}$  erg s<sup>-1</sup>.

#### 3.5. SAX J1818.7+1424

SAX J1819.7+1424 (hereafter SAXJ1819) was discovered by the BeppoSAX WFC through the detection of one type I burst over 1.6 Ms of monitoring (C02a). The 99% error circle is 2.9′. From the burst strength an upper limit on the distance of 9.4 kpc can be set. The upper limit on the quiescent flux from the BeppoSAX WFC is  $5.5 \times 10^{-12}$  erg s<sup>-1</sup> cm<sup>-2</sup> (C02b). Follow-up observations were carried out with Chandra for 4.8 ks. Eight sources were detected. Of these three are outside the BeppoSAX WFC error circle and two have a too bright optical counterpart (C02b).

Swift observed SAX1819 four times. We detected six sources, two within the BeppoSAX WFC error circle (SAX1819-1 and SAX1819-4, see Table 7 and Fig. 4). Source SAX1819-4 (source D in Chandra) is consistent with the bright star (V=7.6) HD168344 and was already discarded by C02b. The high source flux is also due to some optical flux leaking through the XRT filter.

We carry out spectral analysis for sources SAX1819-6 and SAX1819-F (see Table 7). We extracted photons from a circular region with 10 and 5 pixel radii, respectively (the small radius for source F was dictated by the closeness of source SAX1819-4). Background photons were extracted from an annular region of 40 (60) inner (outer) radius, centered on source. We extracted 78 and 27 counts, respectively. Given the low number of counts we grouped photons by 5 and use Churazov's weighting scheme within XSPEC.

For both sources the spectrum is soft and it cannot be fit with the full Galactic absorption  $(1.0 \times 10^{22} \text{ cm}^{-2})$ . The spectrum of SAX1819-6 spectrum is the softest among the two. It can be fit equally well by any of the considered single component models (see Table 8), even if the power law and the bremsstrahlung models describe better the high energy part of the data. This is also the case for SAX1819-F. In the case of a power law fit and at the maximum source distance the (up-

SAXJ1819+1424 SWIFT XRT 2006 Sep 1 Exposure: 23233 s

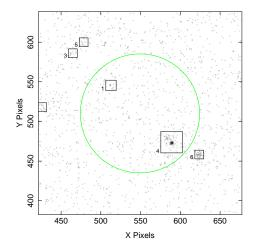


FIG. 4.— SAX J1819.7+1424 field observed by Swift XRT.

 $\begin{array}{c} \text{TABLE 7} \\ \text{SAX J1818.7+1422 field source detections.} \end{array}$ 

Source name	RA (J2000)	Dec. (J2000)	Count rate $(c s^{-1})$
SAX J1819-1	18 18 49.9	+14 25 35.3	$(1.01 \pm 0.28) \times 10^{-3}$
SAX J1819-2	18 19 03.9	+14 24 30.4	$(1.06 \pm 0.29) \times 10^{-3}$
SAX J1819-3	18 18 57.7	+14 27 10.7	$(7.86 \pm 2.54) \times 10^{-4}$
SAX J1819-4 (D)	18 18 37.5	+14 22 46.3	$(1.48 \pm 0.10) \times 10^{-2}$
SAX J1819-5 (H)	18 18 55.4	+14 27 43.5	$(7.64 \pm 2.21) \times 10^{-4}$
SAX J1819-6 (A)	18 18 31.9	+14 22 09.6	$(3.92 \pm 0.56) \times 10^{-3}$
SAX J1819-B*	18 18 34.3	+14 26 29	$< 9.2 \times 10^{-4} \ 3 \ \sigma$
SAX J1819-C*	18 18 35.6	+14 22 32	$< 1.4 \times 10^{-3} \; 3  \sigma$
SAX J1819-E*	18 18 37.8	+14 22 06	$(5.70 \pm 2.58) \times 10^{-4}$
SAX J1819-F*	18 18 38.6	+14 22 59	$(1.65 \pm 0.36) \times 10^{-3}$
SAX J1819-G*	18 18 48.3	+14 22 43	$(5.21 \pm 2.19) \times 10^{-4}$

<sup>\*</sup> Chandra sources with fixed position search in XRT images.

per limit) on source luminosities are  $< 1 \times 10^{32}$  erg s<sup>-1</sup> and  $< 7 \times 10^{32}$  erg s<sup>-1</sup>, respectively. Based on these spectral fit we cannot establish which is the true counterpart of SAXJ1819, if any.

### 3.6. SAX J1828.5–1037

SAX J1828.5–1037 (hereafter SAXJ1828) was discovered by the BeppoSAX WFC through the detection of one type I burst (C02a). The 99% error circle is 2.8′. From the burst strength an upper limit on the distance of 6.2 kpc can be set. SAXJ1828 was previously detected during a ROSAT observation with a 0.5–2.5 keV flux of  $2\times10^{-12}$  erg s<sup>-1</sup> cm<sup>-2</sup> (C02b). SAX J1828 was also detected by XMM-Newton during a scan of the Galactic plane (Hands et al. 2004). SAXJ1828 was found in a bright state with an unabsorbed 0.5–10 keV flux of  $10^{-11}$  erg s<sup>-1</sup> cm<sup>-2</sup>. At a distance of 6.2 kpc this implies a luminosity of  $5\times10^{34}$  erg s<sup>-1</sup>. The spectrum was fit with a thermal bremsstrahlung model with equivalent temperature of 7 keV and a column density of  $N_H = 5\times10^{22}$  cm<sup>-2</sup> (much larger than the Galactic value of  $N_H = 1.9\times10^{22}$  cm<sup>-2</sup>).

Swift XRT observed SAXJ1828 for 20.7 ks. Given the detection of a transient source by XMM-Newton we fo-

TABLE 8
SAX J1818.7+1424: SPECTRAL MODELS FOR SOURCES SAX1819-6
AND SAX1819-F.

SAXJ1819-6 Model	Column density (10 <sup>21</sup> cm <sup>-2</sup> )	$\Gamma / kT$ $-/(\text{keV})$	$\chi^2_{\rm red}$ (dof)	Flux* (cgs)
Power law	$2.2^{+2.6}_{-0.7}$	$3.2^{+1.7}_{-1.0}$	0.5 (13)	$1.5 \times 10^{-13}$
Black body	< 1.4	$0.3^{+0.1}_{-0.1}$	0.8 (13)	$6.2 \times 10^{-14}$
Bremsstr.	< 1.9	$1.0^{+1.0}_{-0.5}$	0.6 (13)	$8.9 \times 10^{-14}$
NSA	$1.3^{+1.2}_{-0.7}$	$0.11^{+0.01}_{-0.01}$	0.8 (13)	$9.2 \times 10^{-14}$
SAXJ1819-F	Column density	$\Gamma / kT$	$\chi^2_{\rm red}$	Flux*
Model	$(10^{21} \text{ cm}^{-2})$	-/(keV)	(dof)	(cgs)
Power law	< 3.7	$1.9^{+2.3}_{-0.8}$	1.2(2)	$6.9 \times 10^{-14}$
Black body	< 2.6	$0.4^{+0.2}_{-0.2}$	2.4(2)	$3.9 \times 10^{-14}$
Bremsstr.	< 2.2	> 0.8	1.2(2)	$5.6 \times 10^{-14}$
NSA	$1.1^{+21}_{-1.0}$	$0.09^{+0.03}_{-0.04}$	3.7 (2)	$4.0 \times 10^{-14}$

<sup>\*</sup> Unabsorbed flux in the 0.5-10 keV energy band.

cus on this much smaller error circle. A faint source is barely visible at the XMM-Newton position (there are other five sources in the close vicinity of the BeppoSAX WFC error circle). SAXJ1828 is detected with a count rate of  $(7.3 \pm 2.6) \times 10^{-4}$  c s<sup>-1</sup>. Assuming the same spectrum and absorption as in the XMM-Newton observation we estimate a 0.5–10 keV unabsorbed flux of  $1.5 \times 10^{-13}$  erg s<sup>-1</sup> cm<sup>-2</sup>  $(1.9 \times 10^{-13} \text{ erg s}^{-1} \text{ cm}^{-2})$  in the case of a power law with photon index  $\Gamma = 2$ ). This highlights a flux decrease by a factor of  $\sim 80$  confirming the transient nature of the counterpart. This flux correspond to a quiescent luminosity of  $\sim 7 \times 10^{32}$  erg s<sup>-1</sup>.

A new outburst from this source was detected at the end of Oct. 2008 (Degenaar & Wijnands 2008b). Three observations were carried out by Swift XRT (see Table 1). We extracted spectra from the same 15 pixel region and the background from an annular region 40 (60) pixel inner (outer) radius. We bin the spectra of the three observations containing 141, 40 and 261 photons, respectively, to 10 counts per spectral bin and applied Churazov's weighting scheme. We then fit the three spectra keeping the same column density. We find a heavily absorbed source with  $N_H = 4.1^{+1.5}_{-0.6} \times 10^{22}$  cm<sup>-2</sup>, consistent with the XMM-Newton value. The power law photon indeces are  $1.7^{+0.7}_{-0.6}$ ,  $1.4^{+1.0}_{-0.9}$  and  $1.7^{+0.6}_{-0.5}$ , respectively. The overall  $\chi^2_{\rm red} = 0.7$  with 36 dof. A fit with the same power law photon index provides similar results ( $\chi^2_{\rm red} = 0.7$  with 38 dof) and a photon index  $\Gamma = 1.6^{+0.6}_{-0.4}$ . The 0.5–10 keV unabsorbed fluxes for the three observations are 9.2, 9.7 and  $22.9 \times 10^{-11}$  erg s<sup>-1</sup> cm<sup>-2</sup>, resulting in luminosities of 4.5, 4.7 and  $1.1 \times 10^{36}$  erg s<sup>-1</sup>, respectively. Given the upper limit on the source distance, these luminosities are upper limits too.

## 3.7. SAX J2224.9+5421

SAX J2224.9+5421 (hereafter SAXJ2225) was discovered by the BeppoSAX WFC through the detection of one short (2.6 s) type I burst (C02a). The fact that the type I burst is short casts some doubts on the X-ray binary nature of the object. At the same time the goodness of the black body fit to the burst spectrum and the absence of such short X-ray flashes hints for a Galactic object. The 99% error circle is 3.2'. From the burst strength an upper limit on the distance of 7.1 kpc can be set. A strong upper limit on the flux was obtained a few hours after the burst with a repointing of the BeppoSAX satellite. The source was not detected with the MECS instrument with an upper limit on the 2–10 keV flux

TABLE 9
SAX J2224.9+5421 FIELD SOURCE DETECTIONS.

Source name	RA	Dec.	Count rate
	(J2000)	(J2000)	$(c s^{-1})$
SAXJ2225-1	22 24 53.1	+54 22 36.7	$(1.47 \pm 0.34) \times 10^{-3}$
SAXJ2225-2	22 24 41.4	+54 24 51.5	$(1.02 \pm 0.31) \times 10^{-3}$
SAXJ2225-3	22 24 25.3	+54 20 59.3	$(7.15 \pm 2.73) \times 10^{-4}$
SAXJ2225-4	22 24 18.8	+54 19 49.2	$(1.02 \pm 0.31) \times 10^{-3}$

 ${\small TABLE~10} \\ {\small SAX~J2224.9+5422: spectral~models~for~SAXJ2225-1.} \\$ 

Model	Column density	$\Gamma / kT$	$\chi^2_{\rm red}$	Flux*
	$(10^{21} \text{ cm}^{-2})$	-/(keV)	(dof)	(cgs)
Power law	0.5 (fix)	$1.1^{+0.8}_{-1.1}$	0.6(2)	$1.3 \times 10^{-13}$
Black body	0.5 (fix)	$1.1^{+0.8}_{-1.1}$ $0.9^{+1.2}_{-0.4}$	0.7(2)	$7.4 \times 10^{-14}$
Bremsstr.	0.5 (fix)	> 3.9	0.7(2)	$1.1 \times 10^{-13}$

<sup>\*</sup> Unabsorbed flux in the 0.5-10 keV energy band.

of  $1.3 \times 10^{-13}$  erg s<sup>-1</sup> cm<sup>-2</sup> (C02b), which translates to an upper limit in luminosity of  $\stackrel{<}{_{\sim}} 8 \times 10^{32}$  erg s<sup>-1</sup>. This source was not covered by Chandra observations.

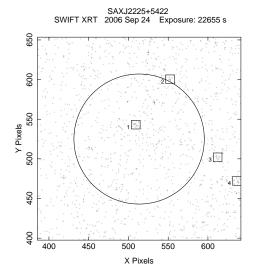


FIG. 5.— SAX J2224.9+5421 field observed by Swift XRT.

Swift XRT observed SAXJ2225 four times for a total exposure time of 22.7 ks. There is just one source within the BeppoSAX WFC error box and one close to it (see Fig. 5 and Table 9). For SAXJ2225-1 we collected just 24 photons in the 0.3–10 keV energy range. Data were rebinned to 6 photons per channel and Churazov's weighting scheme was used. The column density was fixed to the Galactic value of  $5 \times 10^{21}$  cm<sup>-2</sup> (leaving free the column density it will converge to a value higher than the Galactic value). The source spectrum is hard. At the maximum distance of 7.1 kpc the X-ray luminosity is  $8 \times 10^{32}$  erg s<sup>-1</sup>. In the 2–10 keV the upper limit in luminosity is  $7 \times 10^{32}$  erg s<sup>-1</sup>, i.e. comparable to the BeppoSAX MECS upper limit.

### 3.8. Swift J1749.4-2807

One additional burst-only source was detected by Swift in 2006. Swift J1749.4–2807 (Swift J1749 in the following) showed a soft burst detected only up to ~ 40 keV with the Burst Alert Telescope (Schady et al. 2006). A black body fit provided a temperature of 3 keV. An upper limit on distance of  $6.7 \pm 1.3$  kpc can be set. The source was then followed up from 83 s to  $\sim$  8 d by the XRT telescope (Wjinands et al. 2009). The source showed a monotonic decrease following a power law with index  $-0.99 \pm 0.05$ . Swift J1749 decreased in flux by three orders of magnitude. The unabsorbed 0.5–10 keV luminosity in outburst resulted in ~ 10<sup>36</sup> erg s<sup>-1</sup> making this source a likely faint X-ray transient (Wjinands et al. 2009). We reanalyzed the spectra from this source. We took three spectra in the three intervals described in Fig. 6, avoiding the first part during which the source rate was piled-up. The main aim was to derive a flux to count rate conversion in the lowest count rate part. We then fit together the three spectra keeping fixed the column density and allow a power law model to vary. We confirm that the first spectrum is soft with  $\Gamma = 2.7^{+1.5}_{-1.1}$  and highly absorbed ( $N_H = 4.0^{+3.1}_{-1.9} \times 10^{22} \text{ cm}^{-2}$ ). The second spectrum is harder with  $\Gamma = 2.2^{+1.4}_{-1.0}$  and the third even harder  $\Gamma = 0.5 \pm 1.3$  (the overall fit is good with  $\chi_{\rm red}^2 = 1.0$  with 15 dof). Based on this spectral parametrization, the latest point in the light curve presented by Wjinands et al. (2009) corresponds to a 0.5-10 keV unabsorbed flux of  $(5 \pm 4) \times 10^{-14}$  erg s<sup>-1</sup> cm<sup>-2</sup> (whereas the model extrapolation corresponds to  $2 \times 10^{-14}$  erg s<sup>-1</sup> cm<sup>-2</sup>) and in turn to a luminosity of  $(3 \pm 2) \times 10^{32}$  erg s<sup>-1</sup>  $(10^{32}$  erg s<sup>-1</sup>). This level coincides within the uncertainties with what observed during a serendipitous observation of the same field carried out by XMM-Newton 6 years before (Halpern 2006).

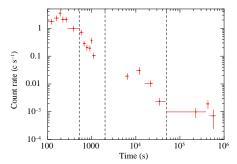


FIG. 6.— Light curve of Swift J1749.4–2807 as observed by Swift XRT. The three vertical dashed lines indicate the three time intervals in which spectra were extracted.

## 4. QUASI-PERSISTENT SOURCES

## 4.1. 1RXS J170854.4-321857

1RXS J170854.4–321857 (RXSJ1708 in the following) is a ROSAT all sky-survey source from which a type I burst was detected by the BeppoSAX WFC, without any associated persistent emission (in't Zand et al. 2005). The burst lasted about 10 min and showed signs of photospheric radius expansion, leading to a source distance estimate of  $13 \pm 2$  kpc. The 99% confidence error radius is 1.8′ containing the ROSAT source. RXSJ1708 has been continuously detected through the RXTE ASM and it has also been detected by INTEGRAL (in't Zand et al. 2005). Chandra observed the

source constraining the power law spectrum to  $\Gamma = 1.9 \pm 0.2$  and  $N_H = (4.0 \pm 1.0) \times 10^{21} \ \rm cm^{-2}$ . in't Zand et al. (2005) concluded that the source is variable but it remains in a low-activity state around  $(2-4) \times 10^{36} \ \rm erg \ s^{-1}$  (for a 13 kpc distance).

Swift observed twice the source. In the first observation the source is heavily piled-up and an annular region with 4 (40) pixels of inner (outer) radius was considered. In the second observation the source is much fainter and we extracted photons from a 25 pixel radius circular region. Background was extracted from an annular region with 60 and 80 inner and outer radii, respectively. We fit together the two spectra keeping the same column density. The first spectrum is consistent with the Chandra one with  $\Gamma = 1.98 \pm 0.05$  and the column density is consistent too  $N_H = (4.3 \pm 0.2) \times 10^{21}$  cm<sup>-2</sup> (90% confidence level). The source 0.5-10 keV luminosity during the first observation is  $3.3 \times 10^{36}$  erg s<sup>-1</sup>, at the high end of the observed range. The second observation found the source in a much fainter state  $(3.6 \times 10^{35} \text{ erg s}^{-1})$ . The spectral index is also softer  $\Gamma = 2.4 \pm 0.1$ . This is the faintest level ever attained by RXSJ1708.

## 4.2. 1RXS J171824.2-402934

1RXS J171824.2–402934 (RXSJ1718 in the following) was detected and identified during the ROSAT all sky survey (Sep. 1990), and it was later reobserved twice with the ROSAT HRI (Mar. and Sep. 1994; Kaptein et al. 2000). The BeppoSAX WFC never detected the persistent emission but a bright burst. An upper limit on distance is in the 6–8 kpc range (Kaptein et al. 2000). In the following we assume d=6. kpc. RXSJ1718 was observed by Chandra for 15 ks. The source is well detected with a power law spectrum  $\Gamma=2.1\pm0.2$  ( $N_H=1.3^{+0.2}_{-0.1}\times10^{22}$  cm<sup>-2</sup>). The observed 0.5–10 keV luminosity is  $5\times10^{34}$  erg s<sup>-1</sup> (in't Zand et al. 2005).

Swift observed RXSJ1718 for 78 ks. Two short observations were carried out in Sep. 2006 and Jan. 2007, whereas the bulk of the data comes from prolonged observation following a source flare (see Table 2 and Fig. 7). The source underwent a rebrightening by a factor of  $\sim 10$ , showing strong variability among different observations (Fig. 7). Given the large wealth of data we divided the entire set. Data before 2008 were grouped together. The flare data were then divided according to the source count rate into four intervals: > 0.2 c s $^{-1}$ ; 0.1 - 0.2 c s $^{-1}$ ; 0.05 - 0.1 c s $^{-1}$  and < 0.05 c s $^{-1}$ . Data were extracted from a circular region centered on source with radius 20, 25, 20, 20 and 15 pixels, respectively. Background was extracted from an annular region with 60 (80) inner (outer) radius.

An absorbed power law model can fit all the data. Spectral parameters and fluxes are reported in Table 11. The overall fit with variable  $\Gamma$  but the same column density ( $N_H = (1.2 \pm 0.1) \times 10^{22} \, \mathrm{cm}^{-2}$ ) is good with  $\chi^2_{\mathrm{red}} = 0.99$  for 248 dof. As can be seen from Table 11 there is a clear softening of the spectrum at decreasing luminosities. This is opposite to what is usually observed in X–ray binary transients where a spectral hardening is observed at lower X–ray luminosities. An equivalent fit can be obtained with a power law model (with the same  $\Gamma$  for all the spectral plus the same black body component for all the spectra leaving free only the normalization of the power law component across different observations. The fit is even better than the previous one with  $\chi^2_{\mathrm{red}} = 0.91$  for 250 dof). The best fit values are  $N_H = (1.3 \pm 0.1) \times 10^{22} \, \mathrm{cm}^{-2}$ ,  $kT = 0.27 \pm 0.04 \, \mathrm{keV}$ ,  $R = 2.2^{+1.5}_{-0.8} \, \mathrm{km}$  and  $\Gamma = 2.0 \pm 0.1$ .

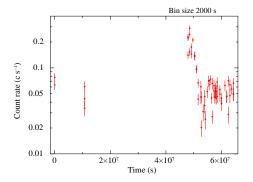


FIG. 7.— 1RXS J171824.2-402934 light curve observed by Swift XRT.

TABLE 11 1RXS J171824.2–402934: SPECTRAL FITS.

Interval	Exposure time	Γ	Luminosity*
	(ks)		(cgs)
Before 2008	5.6	$2.3^{+0.3}_{-0.3}$ $1.9^{+0.1}_{-0.1}$	$3.9 \times 10^{34}$
$> 0.2 \text{ c s}^{-1}$	6.0		$1.6 \times 10^{35}$
$0.1 - 0.2 \text{ c s}^{-1}$	7.0	$2.1^{+0.1}_{-0.1}$	$9.2 \times 10^{34}$
$0.05 - 0.1 \text{ c s}^{-1}$	32.1	$2.4^{+0.1}_{-0.1}$	$4.3 \times 10^{34}$
$< 0.05 \text{ c s}^{-1}$	27.2	$2.4^{+0.2}_{-0.2}$	$2.5 \times 10^{34}$

<sup>\*</sup> Unabsorbed flux in the 0.5-10 keV energy band.

The data are therefore consistent with a progressive decrease of the power law component only with luminosity.

# 4.3. XMMU J174716.1-281048

XMMU J174716.1–281048 (XMMJ1747 in the following) was discovered as a faint X–ray transient in 2003 with XMM-Newton (Sidoli & Mereghetti 2003). Exposure of the same region with XMM-Newton and Chandra did not reveal any source down to a limiting 2–10 keV flux of ~  $3\times10^{-14}$  erg s<sup>-1</sup> cm<sup>-2</sup> (Del Santo et al. 2007a). The 2–10 keV flux at the discover was  $7\times10^{-12}$  erg s<sup>-1</sup> cm<sup>-2</sup>. The spectrum was fit well by an absorbed power-law with  $\Gamma = 2.1\pm0.1$  and a high column density of  $N_H = (8.9\pm0.5)\times10^{22}$  cm<sup>-2</sup>. A further XMM-Newton observation in 2005 detected the source with a similar spectrum and a 2-10 keV flux of  $3\times10^{-12}$  erg s<sup>-1</sup> cm<sup>-2</sup> (Del Santo et al. 2007a).

INTEGRAL detected several type I bursts from this source, leading to a distance estimate of  $\sim 8$  kpc, consistent with lying close to the Galactic center (Del Santo et al. 2007a; Del Santo et al. 2007b). The source was always found in an active state, testifying for the long duration of the outburst.

Swift observed several times XMMJ1747 for a total time of 10.9 ks (see also Degenaar & Wijnands 2007; Sidoli et al. 2008a; Sidoli et al. 2008b). The source is highly variable by more than a factor of 10 (Fig. 8). We first divided the data into intensity bins (above and below a rate of 0.04 c s<sup>-1</sup>) but found no spectral differences (including errors) so we merge the entire dataset into a single spectrum. Data were rebin to 20 photons per energy channel. The (mean) spectrum can be well fit ( $\chi^2_{\rm red} = 0.8$  for 18 dof) with an absorbed  $N_H = (7.9 \pm 2.9) \times 10^{22}$  cm<sup>-2</sup> power law with photon index  $\Gamma = 1.8 \pm 0.8$ . Fixing the column density to the XMM-Newton value we have  $\Gamma = 1.9 \pm 0.3$ . The mean flux is  $8.8 \times 10^{-12}$  erg s<sup>-1</sup> cm<sup>-2</sup> (the conversion from observed rate to unabsorbed 2–10 keV

flux is  $2.8\times10^{-10}$  erg s<sup>-1</sup> cm<sup>-2</sup>). According to this spectrum XMMJ1747 spanned a 2–10 keV luminosity of  $2\times10^{34}-2\times10^{35}$  erg s<sup>-1</sup>.

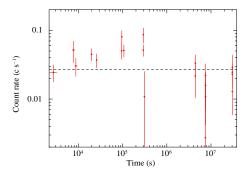


FIG. 8.— XMMU J174716.1-281048 light curve observed by Swift XRT.

#### 5. DISCUSSION

In the framework of low mass transients, burst-only sources stand as peculiar, firmly established, neutron star binary systems. The sources were discovered by long monitoring of the Galactic center region by the WFC onboard BeppoSAX, through type I burst activity but without the detection of persistent emission (C02a). This behavior has been recently interpreted in terms of sedimentation of CNO nuclei, leading to strong H/He flashes (Peng et al. 2007). The initial sample consisted of nine sources. Two of them are low persistent sources ending with seven burst-only sources (actually one was also detected during outburst by RXTE-ASM). C02b carried out a follow-up of five of these sources, having the remaining two a ROSAT and a BeppoSAX a detected counterpart (C02b). One new source was recently detected by the BAT onboard Swift and it was followed up down to the likely level of quiescence (Wijnands et al. 2009).

We observed the original set of seven sources with Swift XRT. We confirm and improve the detections in quiescence of SAX J1754 and SAX J2225, and discover the counterpart to SAX J1754. For SAX J1752 we have not enough data. For the other three sources we detect possible counterparts with different degrees of certainty. From this limited sample we can hint that a common characteristic seems to be a hardness of the X–ray spectrum in quiescence. This is at variance with classical neutron star transients in quiescence (Campana et al. 1998) but is more common in lower luminosity transient in quiescence as accreting millisecond X–ray pulsars group. We also infer the presence of some variability in many of the proposed counterparts in quiescence, which likely is a common characteristic of neutron star transients in quiescence (Campana et al. 2004b).

In addition to burst-only sources we observed also three faint persistent (or quasi-persistent) sources with Swift XRT. These sources are characterized by strong variability (and RXS J171724 showed an outburst). These sources have softer spectra and higher 'quiescent' fluxes with respect to burst-only sources.

The comparison between the two classes calls for an explanation. Faint persistent bursting sources are difficult to explain within disk instability models. In our sample RXS J170854 has the highest mean persistent luminosity (around

TABLE 12 Observational summary.

Source	Counterpart	Quiescent $L^+$ (erg s <sup>-1</sup> )	Outburst	Peak $L^+$ (erg s <sup>-1</sup> )
SAX J1324.5-6361	?	$< 7 \times 10^{33}$	N	_
SAX J1752.3-3138	N	_	N	
SAX J1753.5-2349	Y	$\stackrel{<}{\sim} 1 \times 10^{33}$	Y	$\stackrel{>}{_{\sim}} 5 \times 10^{35}$
SAX J1806.5-2215	?	$< 4 \times 10^{33}$	Y	$\stackrel{>}{_{\sim}} 2 \times 10^{36}$
SAX J1818.7+1424	?	$< 7 \times 10^{32}$	N	
SAX J1828.5-1037	Y	$\stackrel{<}{\sim} 6 \times 10^{32}$	Y	$\stackrel{>}{_{\sim}} 1 \times 10^{36}$
SAX J2224.9+5421	Y	$\stackrel{<}{\sim} 8 \times 10^{32}$	N	_
Swift J1749.4-2807	Y	$\stackrel{<}{_{\sim}} 3 \times 10^{32}$	Y	$\stackrel{>}{_{\sim}} 1 \times 10^{36}$
Source		Minimum L		Maximum $L$
		$(erg s^{-1})$		$(erg s^{-1})$
RXS J170854.4-321857		$4 \times 10^{35}$		$4 \times 10^{36}$
RXS J171724.2-402934		$3 \times 10^{34}$		$2 \times 10^{35}$
XMMU J174716.1-281048*		$2 \times 10^{34}$		$2 \times 10^{35}$

<sup>&</sup>lt;sup>+</sup> Unabsorbed luminosity in the 0.5–10 keV energy band. For quiescent luminosities we have upper limits since we have just an upper limit to the distance from Type I bursts.

 $10^{36}$  erg s<sup>-1</sup>) and can be accounted for by a  $\sim 60$  min binary system with a  $\sim 0.1~M_{\odot}$  companion. Such a system can provide the required mean accretion rate (e.g. Bildsten & Chakrabarty 2001; King 2000) and retain a stable accretion disk (e.g. Lasota et al. 2008). On the contrary RXS J171724 and XMMU J174716 have lower mean luminosities ( $\sim 5 \times 10^{34}$  erg s<sup>-1</sup>) and to maintain a stable system very short orbital periods ( $\lesssim 10$  min) and very low mass companions ( $\lesssim 0.01~M_{\odot}$ ) are needed. These constraints seem to be too demanding and we suggest that these systems are instead quasi-persistent systems (as suggested for XMMU J174716), i.e. with long outbursts like classical transients as KS1731–260 or EXO 0748–676 but they will likely turn down to quiescence in the next years.

For burst-only sources we have detected three out of seven sources in outburst, likely indicating that these sources are really transient in nature. Swift J1749, if typical, indicates that

outbursts are faint and very short (from outburst to quiescence in less than a week), providing a justification for the Peak luminosities and mean accretion rates (for typical  $\sim 10\%$  duty cycles) of burst-only sources are very low, hinting to VFXTs. King & Wijnands (2006) discussed several possibilities to explain the nature of VFXTs. The only one working with neutron star primaries concerns systems that formed with brown dwarfs (or even planetary systems) from the beginning or high inclination systems. We note here that the column densities we found for burst-only sources are consistent (or less) than the Galactic value thus constraining the presence of additional material.

I would like to thank R. Cornelisse for useful comments on an earlier version of the manuscript.

#### REFERENCES

Bildsten, L., Chakrabarty, D. 2001, ApJ, 557,292 Burrows, D.N., et al. 2005, Sp.Sci.Rev, 120, 165 Campana, S., et al., 1998, A&ARev., 8, 279 Campana, S., et al., 2004a, ApJ, 614, L49 Campana, S., et al., 2004b, ApJ, 601, 474 Campana, S., et al., 2005, A&A, 434, L9 Cadolle Bel, M., et al., 2008, ATel, 1810 Cocchi, M., et al. 2001, A&A, 378, L37 Cornelisse, R., et al. 2002, A&A, 392, 885 (C02a) Cornelisse, R., et al. 2002, A&A, 392, 931 (C02b) Degenaar, N., Wijnands, R. 2007, ATel, 1078 Degenaar, N., Wijnands, R. 2008a, ATel, 1810 Degenaar, N., Wijnands, R. 2008b, ATel, 1831 Del Santo, M. et al. 2007a, A&A, 468, L17 Del Santo, M. et al. 2007b, ATel, 1207 Dickey, J.M., Lockman, F.J. 1990, ARA&A, 28, 215 Gehrels, N., et al. 2004, ApJ, 611, 1005 Godet, O., et al. 2009, A&A, 494, 775 Halpern, J. 2006, GCN, 5210 Hands, A.D.P., et al. 2004, MNRAS, 351, 31 Heinke, C., et al. 2007, ApJ, 660, 1424 Heise, J., et al., 1999, Astrophys. Lett. Comm., 38, 301 in't Zand, J.J.M. 2001, ESASP, 459, 463 in't Zand, J.J.M., Cornelisse, R., Méndez, M. 2005, A&A, 440, 287 in't Zand, J.J.M., et al. 1998, Nucl. Phys. B (Proc. Suppl.), 69, 228

Jonker, P.G., et al. 2007, ApJ, 665, L147 Kalberla, P.M.W., et al. 2005, A&A, 440, 775 Kaptein, R.G., et al. 2000, A&A, 358, L71 King, A.R. 2000, MNRAS, 315, L33 King, A.R., Wijnands, R. 2006, MNRAS, 366, L31 Kuulkers, E., et al. 2003, A&A, 399, 663 Lasota, J.-P., Dubus, G., Kruk, K. 2008, A&A, 486, 523 Markwardt, C.B., Krimm, H.A., Swank, J.H. 2008, ATel, 1799 Muno, M.P., et al. 2005, ApJ, 622, L113 Muno, M.P., et al. 2008, ApJ in press (astro-ph/0809.1105) Peng, F., Brown, E.F., Truran, J.W. 2007, ApJ, 654, 1022 Sakano, M. 2005, MNRAS, 357, 1211 Schady, P., et al. 2006, GCN, 5200 Sidoli, L., Mereghetti, S. 2003, ATel, 147 Sidoli, L., et al. 2008a, ATel, 1174 Sidoli, L., et al. 2008b, ATel, 1496 Starling, R., Evans, P. 2008, ATel, 1814 Wijnands, R. 2005, astro-ph/0501264 Wijnands, R., et al. 2005a, ApJ, 619, 492 Wijnands, R., et al. 2005b, ApJ, 618, 883 Wijnands, R., et al. 2006, A&A, 449, 1117 Wijnands, R., et al. 2009, MNRAS, 393, 126

<sup>\*</sup> Given the very high absorption we quote the unabsorbed luminosity in the 2–10 keV energy band.