# Galaxy cluster searches by photometric redshifts in the CFHTLS

\*

C. Adami<sup>1</sup>, F. Durret<sup>2,3</sup>, C. Benoist<sup>4</sup>, J. Coupon<sup>2,3</sup>, A. Mazure<sup>1</sup>, B. Meneux<sup>5</sup>, O. Ilbert<sup>1</sup>, J. Blaizot<sup>6</sup>, S. Arnouts<sup>7</sup>, A. Cappi<sup>8</sup>, B. Garilli<sup>9</sup>, L. Guennou<sup>1</sup>, V. LeBrun<sup>1</sup>, O. LeFèvre<sup>1</sup>, S. Maurogordato<sup>4</sup>, H.J. McCracken<sup>2,3</sup>, Y. Mellier<sup>2,3</sup>, E. Slezak<sup>4</sup>, L. Tresse<sup>1</sup>, and M.P. Ulmer<sup>10</sup>

- <sup>1</sup> LAM, OAMP, Pôle de l'Etoile Site Château-Gombert 38, Rue Frédéric Juliot-Curie, 13388 Marseille, Cedex 13, France
- <sup>2</sup> UPMC Université Paris 06, UMR 7095, Institut d'Astrophysique de Paris, F-75014, Paris, France
- <sup>3</sup> CNRS, UMR 7095, Institut d'Astrophysique de Paris, F-75014, Paris, France
- <sup>4</sup> OCA, Cassiopée, Boulevard de l'Observatoire, B.P. 4229, F-06304 NICE Cedex 4
- <sup>5</sup> MPE, Giessenbachstrasse, 85748 Garching, Germany
- 5 CRAL (UMR 5574), Université Claude Bernard Lyon 1 (UCBL), Ecole Normale Supérieure de Lyon (ENS-L), and Centre National de la Recherche Scientifique (CNRS)
- <sup>7</sup> Canada-France-Hawaii Telescope Corporation, Kamuela, HI-96743, USA
- <sup>8</sup> INAF Osservatorio Astronomico di Bologna, via Ranzani 1, 40127 Bologna, Italy
- <sup>9</sup> INAF IASF Milano, via Bassini 15, 20133 Milano, Italy
- Department Physics & Astronomy, Northwestern University, Evanston, IL 60208-2900, USA

Accepted . Received ; Draft printed: October 31, 2021

#### **ABSTRACT**

Context. Counting clusters is one of the methods to constrain cosmological parameters, but has been up to now limited both by the redshift range and by the relatively small sizes of the homogeneously surveyed areas.

Aims. In order to enlarge publicly available optical cluster catalogs, in particular at high redshift, we have performed a systematic search for clusters of galaxies in the Canada France Hawaii Telescope Legacy Survey (CFHTLS).

Methods. We considered the deep 2, 3 and 4 CFHTLS Deep fields (each 1×1 deg²), as well as the wide 1, 3 and 4 CFHTLS Wide fields. We used the Le Phare photometric redshifts for the galaxies detected in these fields with magnitude limits of i'=25 and 23 for the Deep and Wide fields respectively. We then constructed galaxy density maps in photometric redshift bins of 0.1 based on an adaptive kernel technique and detected structures with SExtractor at various detection levels. In order to assess the validity of our cluster detection rates, we applied a similar procedure to galaxies in Millennium simulations. We measured the correlation function of our cluster candidates. We analyzed large scale properties and substructures, including filaments, by applying a minimal spanning tree algorithm both to our data and to the Millennium simulations.

Results. We have detected 1200 candidate clusters with various masses (minimal masses between 1.0  $10^{13}$  and 5.5  $10^{13}$  and mean masses between 1.3  $10^{14}$  and 12.6  $10^{14}$  M<sub> $\odot$ </sub>) in the CFHTLS Deep and Wide fields, thus notably increasing the number of known high redshift cluster candidates. We found a correlation function for these objects comparable to that obtained for high redshift cluster surveys. We also show that the CFHTLS deep survey is able to trace the large scale structure of the universe up to  $z \ge 1$ . Our detections are fully consistent with those made in various CFHTLS analyses with other methods. We now need accurate mass determinations of these structures to constrain cosmological parameters.

Conclusions. We have shown that a search for galaxy clusters based on density maps built from galaxy catalogs in photometric redshift bins is successful and gives results comparable to or better than those obtained with other methods. By applying this technique to the CFHTLS survey we have increased the number of known optical high redshift cluster candidates by a large factor, an important step towards using cluster counts to measure cosmological parameters.

Key words. Surveys; Galaxies: clusters: general; Cosmology: large-scale structure of Universe.

Send offprint requests to: C. Adami e-mail: christophe.adami@oamp.fr

\* Based on observations obtained with MegaPrime/MegaCam, a joint project of CFHT and CEA/DAPNIA, at the Canada-France-Hawaii Telescope (CFHT) which is operated by the National Research

Council (NRC) of Canada, the Institut National des Sciences de l'Univers of the Centre National de la Recherche Scientifique (CNRS) of France, and the University of Hawaii. This work is based in part on data products produced at TERAPIX and the Canadian Astronomy

#### 1. Introduction

The beginning of the 21st century is an exciting period for cosmological studies. Several methods now allow to put strong constraints on cosmological parameters. We can for example reconstruct Hubble diagrams (supernovae or tomography) or use directly the primordial fluctuation spectrum. In addition, the cluster count technique is probably the oldest one (see e.g. Gioia et al., 1990). Up to now this technique was penalized by the redshift range of detected clusters, which was too low to make the difference between flat and open universes. Distant cluster surveys have also been mainly conducted in areas too small or with inhomogeneous selection functions. Besides cluster mass knowledge, this technique requires indeed large fields of view of several dozen square degrees to provide large numbers of cluster detections at  $z \ge 1$  (e.g. Romer et al. 2001). Recent X-ray cluster surveys are beginning to produce cluster catalogs at high z (e.g. the XMM-LSS survey, Pierre et al., 2007) and it is the goal of the present paper to contribute to the production of similar large cluster catalogs based on optical Canada France Hawaii Telescope Legacy Survey data.

The Canada-France-Hawaii Telescope Legacy Deep and Wide Surveys (CFHTLS-D and CFHTLS-W) respectively explore solid angles of 4 deg<sup>2</sup> and 171 deg<sup>2</sup> of the deep Universe, each in 4 independent (http://www.cfht.hawaii.edu/Science/CFHLS/). For both surveys, observations are carried out in five filters (u\*, g', r', i') and z') providing catalogs of sources that are 80% complete up to  $i_{AB}$ =26.0 (CFHTLS-D) and  $i_{AB}$ =24.0 (CFHTLS-W) (Mellier et al 2008, http://terapix.iap.fr/cplt/oldSite/Descart/CFHTLS-T0005-Release The CFHTLS-W, in particular, encloses a sample of about 20  $10^6$  galaxies inside a volume size of  $\sim 1$  Gpc<sup>3</sup>, with a median redshift of z~ 0.92 (Coupon et al 2009). According to the standard cosmological model, the CFHTLS-W (W1, W2, W3, and W4 herafter) is then expected to contain 1000 to 5000 clusters of galaxies with accurate photometric redshifts, most of them in the 0.6 < z < 1.5 range. Likewise, the CFHTLS-D (D1, D2, D3, and D4 hereafter) should contain 50 to 200 clusters, with a significant fraction at higher redshift than the CFHTLS-W. The two surveys are therefore complementary data sets. They can produce together two homogeneous optically selected samples of clusters of galaxies that can be reliably compared and used jointly to explore the mass function, the abundance of clusters of galaxies and the evolution of cluster galaxy populations as a function of lookback time.

The construction of homogeneous catalogs of optically selected clusters of galaxies is not, a simple task. Early searches for clusters of galaxies in the CFHTLS were performed by Olsen et al. (2007) based on a matched filter detection algorithm applied to the Deep fields (see also the recent paper by Grove et al. 2009). Galaxy density maps combined with photometric redshift catalogs were considered by Mazure et al. (2007) in the D1 field. Lensing techniques were also employed to detect massive structures in the CFHTLS (e.g. Cabanac et al. 2007, Gavazzi & Soucail 2007, Bergé et al. 2008). Other

Data Centre as part of the Canada-France-Hawaii Telescope Legacy Survey, a collaborative project of NRC and CNRS.

cluster studies based on the CFHTLS data (e.g. the CFHTLS-CARS survey: Erben et al. 2009, Hildebrandt et al. 2009) and based for part of them on the red sequence in the color magnitude diagram are also in progress.

We present here a systematic search for galaxy clusters in the D2, D3 and D4 Deep fields (the D1 field was already analyzed by Mazure et al. 2007), as well as in the regions of the W1, W3 and W4 Wide fields available in the T0004 release. Our approach is based on photometric redshifts computed for all the galaxies extracted in each field (Coupon et al. 2009). In this way, we take into account the full color information and not only two bands as for example in red sequence searches. We divided the galaxy catalogs in slices of 0.1 in redshift, each slice overlapping the previous one by 0.05, and built density maps for each redshift slice. Structures in these density maps were then detected with the SExtractor software in the different redshift bins. We applied the same method to similar size mock samples built from the Millennium simulation, in order to estimate the reliability of our detections. We measured the clustering properties of our catalog. We then analyzed substructuring and filamentary large scale properties by applying a minimum spanning tree algorithm both to our data and to the Millennium simulation.

In this paper we assume  $H_0 = 70 \text{ km s}^{-1} \text{ Mpc}^{-1}$ ,  $\Omega_m = 0.3$ ,  $\Omega_{\Lambda} = 0.7$ . All coordinates are given at the J2000 equinox and magnitudes are in the AB system.

#### 2. Searching for clusters in the CFHTLS

A full description of the method applied to the D1 field is given in Mazure et al. (2007) and we adopt here the same method, which we briefly summarize below. We will not redo the D1 analysis because the D1 photometric redshifts in Mazure et al. (2007) have very similar quality compared to the present data. D1 cluster detections will only be considered for an internal crosscheck with the W1 detections of the present paper.

# 2.1. Photometric redshifts

We used the public photometric redshift catalogs from the CFHTLS data release T0004 (available at http://terapix.iap.fr/) in the D2, D3, D4, W1, W3 and W4 fields. The regions we selected inside the wide fields and covered by T0004 are mosaics of 19, 4 and 11 Megacam fields for W1, W3 and W4 respectively. In order to avoid incompleteness effects and strong systematic biases in photometric redshift computations, the catalogs were limited to i'=25 and 23 for the Deep and Wide fields respectively. This is slightly deeper than the recommended cuts of Coupon et al. (2009) but proved to not be a problem in our analysis.

Our approach is based on photometric redshifts, which can be estimated with good precision up to z~1.5 (Coupon et al. 2009) thanks to the optimal wavelength coverage achieved by the u\*g'r'i'z' CFHTLS data. Photometric redshifts were computed for all the objects in the CFHTLS galaxy catalogs with the Le Phare software developed by S. Arnouts and O. Ilbert (Ilbert et al. 2006; also see http://www.ifa.hawaii.edu/~ilbert/these.pdf.gz, pages 50 and

142). Details of this computation are given in Mellier et al. (2008). Briefly, these photometric redshifts were computed with a large set of templates, covering a broad domain in parameter space (see Coupon et al. 2009 for a full description of the method and sample). Spectroscopic redshifts from the VVDS (e.g. LeFèvre et al. 2004) were used to optimize the photometric redshift estimates. This step is extensively described by Coupon et al. (2009) and the process consists in shifting the magnitude zero points until the difference between photometric and spectroscopic redshifts is minimized. These shifts were all lower than 0.1 magnitude, see Table 2 of Coupon et al. (2009). The resulting statistical errors (including the 1+zdependence) on the photometric redshifts are also given in Coupon et al. (2009). For example in the W1 field, they continuously increase (between i'=20.5 and i'=24) from 0.025 to 0.053. At our limiting magnitude of i'=23, the redshift statistical error is 0.043. Deep fields have nearly constant redshift statistical errors of the order of 0.026 (maximum is 0.028) for i' magnitudes between 20.5 and 24.

We selected galaxies with photometric redshifts included in the range  $0 \le z \le 1.5$  for the Deep fields and  $0 \le z \le 1.2$  for the Wide fields.

For each CFHTLS field and subfield, we give in Table 1 the numbers of galaxies taken into account. This table will be useful for comparisons with future data releases.

#### 2.2. Density maps

In order to obtain results directly comparable with those previously obtained by Mazure et al. (2007), we applied the same procedure. For each field, galaxy catalogs were built in running slices of 0.1 in redshift (see also Mazure et al. 2007), displaced by 0.05 (i.e. the first slice covers redshifts 0.0 to 0.1, the second 0.05 to 0.15 etc.). We assumed the most likely photometric redshift for each object in order to assign it to a redshift slice. Density maps were then computed for each redshift slice, based on an adaptative kernel technique described in Mazure et al. (2007). The highest redshift slices were 1.30-1.40 and 1.35-1.50 for the Deep fields, and 1.05-1.15 for the Wide fields. An example of density map obtained is displayed in Fig. 1.

Fig. 1. Density maps for the D2 field for the z=0.65-0.75 redshift bin. Two clusters are detected at  $S/N \ge 6$ .

The SExtractor software (Bertin & Arnouts 1996) was then applied to the galaxy density maps to detect structures at predefined significance levels (called hereafter S/N) of  $2\sigma_S$ ,  $3\sigma_S$ ,  $4\sigma_S$ ,  $5\sigma_S$  and  $6\sigma_S$  (where  $\sigma_S$  is the SExtractor detection threshold).

The structures were then assembled in larger structures (called *detections* in the following) using a friends-of-friends algorithm, as in Mazure et al. (2007). We assigned to a *detection* the redshift of its highest S/N component.

We had made several experimentations for the Mazure et al. (2007) preliminary work, and found that the 0.1 redshift width of most of the studied slices was the best compromise between

**Table 1.** Number of galaxies in each CFHTLS field and subfield we studied. The considered magnitude limit is i'=23 for the wide fields and i'=25 for the deep fields.

Field	Subfield	Coordinates	Nb of galaxies
D2		100000+021220	376224
D3		141754+523031	500307
D4		221531-174405	458296
W1	1	021410-041200	221291
W1	2	021410-050800	216063
W1	3	021800-041200	218959
W1	4	021800-050800	237444
W1	5	021800-060400	221110
W1	6	022150-041200	224493
W1	7	022150-050800	205990
W1	8	022150-060400	218958
W1	9	022539-041200	228258
W1	10	022539-050800	195797
W1	11	022539-060400	177252
W1	12	022929-041200	181313
W1	13	022929-050800	201348
W1	14	022929-060400	183899
W1	15	022929-070000	195285
W1	16	023319-041200	220113
W1	17	023319-050800	198918
W1	18	023319-060400	200125
W1	19	023319-070000	190473
W3	1	135955+523831	241036
W3	2	140555+523831	226221
W3	3	141154+523831	208163
W3	4	141201+514231	204033
W4	1	220930+002300	231078
W4	2	220930-003100	204257
W4	3	221318+002300	235100
W4	4	221318-003100	230770
W4	5	221318+011900	210846
W4	6	221706+002300	207861
W4	7	221706-003100	171636
W4	8	221706+011900	213383
W4	9	222054+002300	197228
W4	10	222054-003100	215437
W4	11	222054+011900	221290

the redshift resolution and the possible dilution in the density signal due to photometric redshift uncertainties. We chose to keep the slice width larger than the maximal photometric redshift  $1\sigma$  uncertainty. For the wide fields, assuming the worse possible photometric redshift statistical error of  $0.043\times(1+z)$  (for i'=23, see Coupon et al. 2009) leads to a  $1\sigma$  error of 0.09 at z=1.15 (upper limit in redshift for the wide field analyses). For the deep fields, assuming a redshift statistical error lower than  $0.028\times(1+z)$  leads to a  $1\sigma$  error of 0.07 at z=1.5. Both values are lower than the 0.1 slice width we choose.

By definition of a Gaussian function,  $\sim 32\%$  of the objects will have a true redshift differing by more than  $1\sigma$  from the most likely photometric redshift. This means that in the worse case (at the limiting magnitude and for the higher allowed redshift bin), slightly less than 30% of the objects (the slice width is slightly lower than the  $1\sigma$  value) will be assigned to a wrong

redshift slice (mostly in the immediately higher or lower redshift slices). At lower redshifts and for brighter magnitudes, the percentage of such lost objects is low and is not a concern regarding our analysis. If we are close to the study limitations, it is then likely that the lost objects will be numerous enough to still be detected as part of a structure in the adjacent slices. The friends-of-friends algorithm described earlier will therefore associate these structures shifted in redshift to their true parent structure, therefore not significantly penalizing our analysis.

# 2.3. Modified Millennium catalogs

With this method, we obtained catalogs of galaxy cluster candidates in the various fields for a given significance level. In order to assess our detection levels we applied the same method to a modified version of the Millennium numerical simulation (e.g. Springel et al. 2005, http://www.mpa-garching.mpg.de/galform/virgo/millennium/), as follows:

- We started from semi-analytic galaxy catalogues obtained by applying the prescriptions of De Lucia & Blaizot (2007) to the dark-matter halo merging trees extracted from the Millennium simulation (Springel et al. 2005). The Millennium run distributes particles in a cubic box of size 500 h $^{-1}$  Mpc. The simulation was built with a  $\Lambda CDM$  cosmological model. For details on the semi-analytic model, we refer to De Lucia & Blaizot (2007) and reference therein. Note that this model uses the Bruzual & Charlot (2003) population synthesis model and a Chabrier (2003) Initial Mass Function (IMF) to assign luminosities to model galaxies. The  $1\times 1$  deg $^2$  light cones were generated with the code MoMaF (Blaizot et al. 2005) and are complete in apparent magnitude up to  $I_{AB}$ =24. We used the 4 cones that had the most massive structures, more adequate for investigating cluster search.
- For each simulated galaxy, magnitude errors were computed in order to reproduce the (magnitude, magnitude error) mean relation obtained from the CFHTLS catalogues in all photometric bands. Magnitudes were then recomputed in order to reproduce the spread of the (magnitude, magnitude error) diagram assuming a gaussian distribution.
- We took into account occultation effects of background galaxies by foreground galaxies. For a given galaxy, we searched for brighter galaxies located in the foreground and large enough to occult the given object (included within the disk size of the foreground galaxy as defined in the Millennium simulation). If such occulting objects were found, we removed the occulted objects from the simulation. This removed 8% of the objects of the Millennium simulation.
- We took into account possible lensing effects which could potentially re-include occulted galaxies. For this, we estimated the image displacement of a galaxy due to a foreground massive object. Assuming an isothermal gravitational potential for the lens galaxy, the deflexion of a background object is then given by:

 $(\sigma_v/186.5 \text{ km s}^{-1})^2 \times (D_{ls}/D_{os})$ 

in arcsec, where  $\sigma_v$  is the velocity dispersion of the lens,  $D_{ls}$  the lens-source distance, and  $D_{os}$  the observer-source distance.

We computed  $\sigma_{\nu}$  from the values of  $M_{200}$  and  $r_{200}$  given in the Millennium simulation.

Then, if the deflexion amplitude was larger than the occulting object disk radius, we re-included the lensed galaxy considered. This affected less than 1% of the Millennium simulation objects and the effect was therefore minor.

- We added noise to the true redshift values of the Millennium simulation in order to mimic the photometric redshift distribution computed in the CFHTLS Wide and Deep fields. This means that we produced one modified Millennium simulation in order to compare with the CFHTLS Deep fields and another one to compare with the CFHTLS Wide fields. The process was simply to compute the basic gaussian  $1\sigma$  error of the CFHTLS photometric redshifts as a function of redshift, as a function of magnitude, and as a function of magnitude uncertainty. This produced a cubic grid of  $\sigma$ 's with a resolution of 0.15 in redshift, 0.5 in magnitude, and 0.2 in magnitude uncertainty. This grid resolution is a good compromise between the computing time and the quality of the photometric redshifts. We then applied this grid to the true Millennium redshifts. These Millennium object redshifts were re-shuffled within a  $\sigma$  characterized gaussian function according to the object redshift, magnitude, and magnitude error. Fig. 2 shows the resulting relations between true and photometric-like redshifts in the Millennium simulation.

**Fig. 2.** True redshift values for the modified Millennium simulation versus photometric redshifts according to the CFHTLS criteria. Upper figure: Wide parameters, lower figure: Deep parameters.

- In order for the clusters detected in the Millennium simulations to be comparable to those in the Deep and Wide CFHTLS data, the catalogs of galaxies in the Millennium simulation were cut at R=25 and R=23 respectively. As previously described, galaxy catalogs were created in slices of photometric redshifts, density maps were computed, structures were identified with SExtractor, and the significance level was computed for each of them.

We note that several artificial galaxy concentrations in photometric redshifts appear in Fig. 2, mainly for the Wide survey characteristics. This is simply due to the characteristics of the CFHTLS data. We need to reproduce these biases in the Millenium simulations in order to properly quantify our false cluster detection rate in the CFHTLS data.

## 2.4. Detection rate assessments

We now need to estimate the *detection* rate of our cluster detection method in the CFHTLS. This is complicated by the fact that the Millennium simulation has a very high spatial resolution compared to our galaxy density maps. This results in a non negligible multiplicity of Millennium halos in a single *detection* made with our technique. For a given *detection*, we

can usually find more than one halo in the Millennium simulation. We must therefore investigate each of our *detections* in the Millennium simulation (152 for the Wide parameters and 179 for the Deep parameters respectively) to check how many Millennium halos can be associated.

For this purpose, and for a given detection:

- we computed the density of Millennium halos in the *detection* as a function of their mass.
- for a given minimal mass, we compared this density to the mean density of Millennium halos included in the redshift range spanned by the *detection* (and more massive than the given mass) but not spatially included in the *detection*.

If the ratio between these two densities was less than 0.1, we assumed that the density of halos present in a *detection* was significantly different from the mean density at the same redshift, and therefore we had a significant mass concentration in our *detection*, i.e. our *detection* was real. This means that we only keep *detections* located in the 10% highest Millenium halo density regions. We did this exercise for several minimal Millenium halo masses (5  $10^{12}$ , 8  $10^{12}$ ,  $10^{13}$ , 2  $10^{13}$ , 4  $10^{13}$ , and 6  $10^{13}$  M $_{\odot}$ ). For clarity, we choose to express this with a significance parameter

$$p = 100. \times (1. - densityratio)$$

. A p value lower than 90% means that a *detection* is fake. We considered a *detection* as real if none of the values of p (for various minimal masses) was lower than 90%.

We give in Fig. 3 examples of the mass histograms of the Millennium halos present in two of our *detections*, one considered as a real *detection*, and the other considered as false.

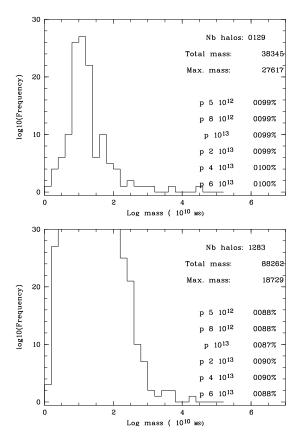
Fig. 4 gives the mean mass distributions of all the Millennium halos included in all our real *detections* (CFHTLS Wide characteristics) as a function of mass for various *detection* redshift bins.

Considering the criterion described above, we are able to give success rates in the detection process. Figs. 5 and 6 show the percentages of all Millennium halos identified with a real *detection* as a function of mass.

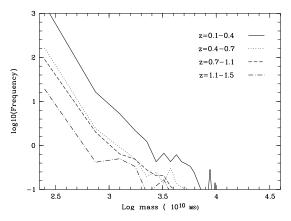
We see that for the Wide survey, we are only able to detect with a success rate greater than ~20% the Millennium halos more massive than 7.5  $10^{13}~M_{\odot}$ . The detection rates become quite low at z $\geq$ 0.6-0.7. For the Deep survey, we also detect halos more massive than 7.5  $10^{13}~M_{\odot}$  but up to z $\geq$ 0.9.

We give in Figs. 7 and 8 the percentages of fake *detections* (following the criterion previously exposed) as a function of S/N detection and redshift for the Wide and Deep surveys. For the Wide survey, false *detection* rates are basically null for  $S/N \ge 4$  and remain small for  $S/N \le 3$  and  $z \le 0.8$ . For the Deep survey, false *detection* rates are small whatever the S/N and for  $z \le 1$ . We note however an unexpected local increase of this rate at  $z \sim 0.5$  which is perhaps due to degeneracies in photometric redshift estimates producing artificial clustering signal for example because of the discreteness of the templates.

As a compromise between detection rate and false detection rate, we chose to not perform detections at S/N lower than 2. We could also have limited our catalogs to  $S/N \ge 3$  detections to have a more robust sample. However, only about 10% of the



**Fig. 3.** Mass histograms of the Millennium halos (Wide survey characteristics) present in a real *detection* (upper figure) and in a false *detection* (lower figure). Each figure gives the number of halos included in the *detection*, the total and maximal mass of these halos (in log  $10^{10}$  M<sub> $\odot$ </sub>), and 6 significance parameters p for 6 different minimal masses (see text).



**Fig. 4.** Mass distributions of all the Millennium halos (CFHTLS Wide survey characteristics) included in real *detections* as a function of mass for various *detection* redshift bins

S/N=[2;3[ detections are fake and this percentage decreases to 6% for the S/N=[3;4[ detections. At the same time, the number of detections is multiplied by  $\sim$ 2.8 between S/N=[3;4[ and S/N=[2;3[. The number of real detections therefore grows faster than the number of fake detections. Hence, considering

S/N=[2;3[ *detections* allows to include numerous real clusters as well as to keep fake *detections* to a level lower than 10%.

We now evaluate the coordinates and redshift precision of our detections. Using the Millennium simulation, we detected 97 candidate clusters at S/N=2, 27 at S/N=3, 16 at S/N=4, 4 at S/N=5, and 7 at S/N=6, which turned out to be massive halos in the Millennium simulation. With these detections, we estimated that the typical uncertainty on the candidate cluster coordinates was smaller than ~1 arcmin or ~0.5 kpc and smaller than 0.025 in redshift (see Figs. 9 and 10). We note that several massive Millennium halos can be identified with a single detection (see also next section). To compute the statistics given in Figs. 9 and 10, we considered the Millennium halo which is the closest to the considered detection. We can note that the error bars tend to increase with S/N. For the top figure, this can be explained by the fact that at high S/N we detect massive clusters, which are often heavily substructured and therefore the definition of their center is not straightforward.

We also give a mass estimate based on the photometry. Each candidate cluster is detected at a given S/N. This detection threshold is a rough estimate of the cluster richness, being simply the net flux of the source, i.e. the number of galaxies in the source diminished of the background level. The criterion is not precise enough (we only took detection thresholds in steps of 1) and luminosity function based richnesses would be better tracers of the total mass of the structures. However, this criterion allows to give a minimal mass for a detected structure. Table 2 therefore gives the relation between this detection threshold and the minimal cluster mass. We clearly see that when the detection threshold increases, the minimal mass also increases, both for the Deep and the Wide surveys.

# 2.5. Level of substructuring

We now ask the question of the substructure level of our detections. As already explained, for a single detection, we have most of the time several attached Millennium halos. Each of these halos can be considered as a potential substructure of the detection. The question is to know what is this level of substructure. We therefore chose to compute for a given detection the ratio of the total mass included in our detection to the mass of the most massive Millennium halo included in the detection. We plot in Fig. 11 the percentage of detections (S/N $\geq$ 2) for which the mass of the most massive included halo is at least 1/3 of the total mass (therefore with a low expected substructure level), as a function of the total mass. We see that in the Wide survey, halos with total mass lower than 5 10<sup>14</sup> M<sub>☉</sub> are not strongly substructured while more massive detections are strongly substructured. In the Deep survey, the general tendency is similar.

When we investigated the potential effect of the S/N threshold on the substructure level, we did not find any significant tendency for  $S/N \ge 3$ .

According to the hierarchical structure growth assumed in the Millennium simulation, we could also expect a higher level of substructures with increasing redshift. We do not detect a very clear tendency in the Millenium Wide-like catalog, but Fig. 12 (S/N $\geq$ 2) seems to show a reverse behaviour for the Millenium Deep-like survey: high redshift *detections* appear less substructured than nearby ones. However this is at least partially a selection effect explained by the fact that high redshift *detections* are preferentially low mass structures, less substructured than high mass *detections* by definition.

## 3. Spatial and redshift detection distributions

#### 3.1. Detection counts

Tables .1, .2, .3, .4, .5, and .6, give the *detections* with their coordinates, redshift, and S/N for the Deep and Wide fields.

We show in Figs. 13 and 14 the spatial distributions and in Figs. 15, 16, and 17 the redshift distributions of our detections.

We see in Fig. 16 a regular increase in the number of *detections* as a function of S/N, in good agreement with the expected behaviour of the detection method.

We see in Fig. 17 that the W4 field provides significantly fewer detections (S/N $\geq$ 2) than W1 and W3. This is not due to a galaxy catalog incompleteness (see Coupon et al. 2009). As seen in Table 1 the numbers of galaxies per deg<sup>2</sup> for the W1 (250292 gal/deg<sup>2</sup>), W3 (272147 gal/deg<sup>2</sup>), and W4 (263685 gal/deg<sup>2</sup>) fields are similar. Coupon et al. (2009) also find slightly higher uncertainties in the W4 photometric redshift estimates, with a level of catastrophic errors  $\sim$ 35% higher than in the W1 field. This could have an effect on the cluster detection level. However, this difference in cluster density probably means that the W4 field is intrinsically poor in terms of structures and that this field probably does not include many massive large-scale structures due to cosmic variance.

## 3.2. Angular correlation function

The goal of this subsection is to consider the angular correlation of the distribution of our cluster candidates as a test of consistency of the catalog. If real, *detections* should not be randomly distributed.

The spatial correlation function of clusters has been known for a long time to behave as a power-law (Bahcall & Soneira 1983, Nichol et al. 1992):

$$\xi_{cc}(r) = (r/R_0)^{-\gamma}$$

where the correlation length  $R_0$  depends on cluster richness and the slope is  $\gamma \sim 1.8$ . The angular correlation function is then also expected to show a power law behaviour:

$$\omega_{cc}(\theta) = (A_{\omega}(\theta))^{-\delta}$$

with  $\delta = \gamma - 1$ .

To estimate the angular correlation of the distribution of our cluster candidates, we limited our sample to the 0.4-0.8 redshift range inside the W1 CFHTLS field in order to both take advantage of the large contiguous coverage of this field and to avoid the redshift range where the W1 field did not provide a high enough detection rate.

The angular two-point correlation function  $\omega(\theta)$  represents the excess probability for an object (here a *detection*) to have a

**Table 2.** Relation between the SExtractor detection threshold and the minimal and mean (over all the associated Millennium halos) cluster masses.

SExtractor detection threshold	Minimal mass	Mean mass	Minimal mass	Mean mass
	Wide $(M_{\odot})$	Wide $(M_{\odot})$	Deep $(M_{\odot})$	Deep $(M_{\odot})$
2	$1.0 \ 10^{13}$	$1.3 \ 10^{14}$	$0.4 \ 10^{13}$	$1.4 \ 10^{14}$
3	$1.3 \ 10^{13}$	$1.8 \ 10^{14}$	$0.8 \ 10^{13}$	$2.1 \ 10^{14}$
4	$3.3 \ 10^{13}$	$1.8 \ 10^{14}$	$2.4 \ 10^{13}$	$1.9 \ 10^{14}$
5	$3.5 \ 10^{13}$	$1.3 \ 10^{14}$	$7.7 \ 10^{13}$	$3.5 \ 10^{14}$
6	$5.5 \ 10^{13}$	$12.6 \ 10^{14}$	$6.3 \ 10^{13}$	$10.3 \ 10^{14}$

neighbour located at an angular separation  $\theta$  with respect to a random distribution of points (Peebles 1980).

We compute the angular correlation using the estimator of Landy & Szalay (1993):

$$\omega(\theta) = \frac{DD(\theta) - 2DR(\theta) + RR(\theta)}{RR(\theta)}$$

where DD, RR and DR are respectively the normalised number of data-data, random-random and data-random pairs with an angular separation  $\theta$  and  $\theta_i \leq \theta \leq \theta_0 + i \times \Delta \theta$ . We generate a random catalog of 10000 points with the same geometry and masked as the data. Since the measurement is noisy, we consider several logarithmic binnings and zero points  $\theta_0$ . As a consequence, the measurement at a given angular scale is strongly correlated with the others but the combined measurement gives us at least a qualitative trend, to answer the question of whether or not our sample is randomly spatially distributed.

We do not correct our measurement for the integral constraint due to the finite size of the field (e.g. Cappi & Maurogordato 1995), as the scope of this work is not the clustering analysis itself, but the use of  $\omega(\theta)$  as a test of consistency. Our measurement is then a (moderate) underestimate of the real angular correlation function.

We estimate the uncertainty on each data point considering only Poisson errors on the data-data pairs. In the case of the Landy & Szalay estimator, they are given by:

$$\delta\omega = \frac{1 + \omega(\theta)}{\sqrt{(DD(\theta))}}$$

We show in Fig. 18 the combined angular 2-point correlation function in the W1 field for the S/N=3 *detection* sample. We compare our measurements to two power laws conventionally defined as:

$$\omega(\theta) = A_{\omega}(\theta/1^{\circ})^{-\delta}$$

The slope is fixed to  $\delta = 0.8$  (a reasonable approximation of the true slope) and the amplitude is arbitrarily chosen to guide the eye.

The sample of *detections* selected with S/N=3 shows a clear signal at large angular scales. A power law with amplitude  $A_{\omega} = 0.025$  appears to be a good approximation on scales [0.15 – 1] degrees.

At small angular scales, the signal is weaker, and results are not significant, since they are based only on a small number of *detections*, as shown by the large error bars.

This qualitative analysis shows that *detections* are dominated by structures showing a realistic clustering when com-

pared to other high redshift analyses. Similarly to our results, Papovich (2008) found for example an angular correlation function for his high redshift cluster sample consistent with a power-law fit over the interval [0.03,1.7]deg. The slope of this power law was found to be 1.1±0.1 in relatively good agreement with our slope of 0.8. Other works such as Bahcall et al. (2003 and references therein) or Brodwin et al. (2007) also show power-law angular correlation functions.

# 3.3. Tracing the large scale structure of the Universe.

The Millennium simulation, among others, put in evidence the increasing filament constrast (bridges joining massive clusters) with decreasing redshift. This is the well known hierarchical behaviour of the Universe and could ultimately be used as a cosmological test assuming that we are able to trace precisely this filamentary structure as a function of redshift. However, detecting large scale filaments is a very difficult task due to strong superposition effects and to the fact that they are only weak X-ray emitters (see e.g. the Abell 85 filament, Boué et al. 2008). We could in principle consider large scale galaxy surveys such as the CFHTLS combined with photometric redshift computations to try to detect these filaments. However, the galaxies populating these filaments can have very low masses and are therefore likely to be very faint. We must therefore assess the survey depth required to reach such a goal.

Rather than trying to detect individually the filaments present in the CFHTLS survey, we chose a statistical approach based on the Minimal Spanning Tree (*mst* hereafter) technique. The mst technique is a geometrical construction issued from the graph theory (e.g. Dussert 1988) which allows to characterize quantitatively a distribution of points (e.g. Adami & Mazure 1999). Very briefly, it is a tree joining all the points of a given set, without any loop and with a minimal length; each point is visited by the tree only once. The main aspect here is the unicity of such a construction. For a given set of points, there is more than one mst, but the histogram H of the length of the mst edges is unique. This is fundamental because it is then possible to characterize completely a set of points with H. The details of the procedure and of the normalisations are given in Adami & Mazure (1999); we took into account the first three momenta (mean, sigma, and skewness) of H to characterize this histogram.

We chose to compute the distance D in the (mean, sigma, skewness) space between a given distribution of points and a uniform distribution for which the mean, sigma, and skewness

values are well known (see Adami & Mazure 1999). The distance D is simply given by:

$$D = \sqrt{\sum_{i=1}^{n} (p_i - q_i)^2}$$

with  $p_i$  and  $q_i$  being successively the mean, dispersion and skewness of the uniform distribution and of the considered distribution.

We computed D as a function of redshift in the Millennium simulation. Figs. 19 and 20 show these variations for several halo classes: more massive than  $10^{10}~M_{\odot}$  (~galaxies), more massive than  $3~10^{13}~M_{\odot}$  (~groups of galaxies), more massive than  $5~10^{13}~M_{\odot}$  (~major groups of galaxies), and more massive than  $10^{14}~M_{\odot}$  (~clusters of galaxies). On these figures, a uniform distribution would be a horizontal line at minus infinity.

We first note that our curves all decrease, meaning that the more distant the sample we consider, the closer to a uniform distribution it is. This is not surprising as the main ingredient of the Millennium simulation is a hierarchical gravity dominated Universe.

Second, we plot on these figures the distance D computed with the CFHTLS galaxies in the W1 (Fig. 19) and D2 fields (Fig.20) assuming the i'=23 and i'=25 magnitude limitations and the computed photometric redshifts. If the CFHTLS fields are good tracers of the large scale structure of the Universe (and if the Millennium simulation assumed the correct cosmology), distances D computed with the CFHTLS data should be included in the Millennium curve for objects more massive than  $10^{10} \text{ M}_{\odot}$ . We show in Figs. 19 and 20 that the CFHTLS Wide data become different from the expected Millennium behaviour at z≥0.5. This means that the CFHTLS Wide survey is not able to recover properly the filamentary structure of the Universe above  $z\sim0.5$ . The resulting galaxy distribution (penalized by galaxy detection incompleteness) then becomes too close to a uniform distribution. This also shows that the deep CFHTLS fields are good datasets to achieve such a goal up to z=1.25.

Third, we add on these two figures the distances D computed for our cluster *detections* and for several values of the detection S/N. We first note that the variation of D with redshift is not significant. We therefore chose to show only the mean value of D over the spanned redshift range (z=[0.1;1.2] for the W1 and z=[0.1;1.5] for the D2). We also find that the higher the S/N (hence the more massive the cluster), the more different from a random distribution the cluster catalogs are. We finally note that the S/N≥4 CFHTLS cluster *detections* (so with masses greater than 3.3  $10^{13}~{\rm M}_{\odot}$ ) show a different behaviour from Millennium halos more massive than 3  $10^{13}~{\rm M}_{\odot}$ . The Millennium halos considered are more clustered than the corresponding real clusters (in terms of mass). We now investigate why we have such a difference.

Considering low mass Millennium halos implies that highly spatially correlated halos will be included in the *mst* calculation. This will therefore artificially increase the D value because part of these halos are in fact subhalos of more massive structures. Our *detections* do not include such objects by definition. A way to not include these highly spatially correlated sub-halos is to select only the less substructured Millennium

halos. Therefore, we redid the previous exercise selecting only halos more massive than 3  $10^{13}~M_{\odot}$  and with a substructure level lower than 20 subhalos included in the main halo. We generated Fig. 21 where we show the D value before and after considering low substructure level halos. We clearly see that removing halos with a high level of substructure makes the Millennium and CFHTLS D values compatible. This suggests that the Millennium simulation may exhibit higher than normal substructure levels in massive clusters.

#### 4. Literature assessments of our detections

We computed in previous sections statistical assessments of our detections based on simulations. We now try to compare our detections with literature data, i.e. known clusters in the surveyed areas.

#### 4.1. Internal assessment of our cluster detections.

Among the searched CFHTLS fields, the W1 and D1 fields overlap (see Mazure et al. 2007), allowing us to compare detections based on Deep and Wide CFHTLS data. Wide field data exhibit lower detection rates compared to Deep fields, so we do not expect to recover in the present paper all the D1 detections of Mazure et al. (2007). Assuming the success rates computed in the present paper via the Millennium simulations, we expect to detect  $2.7\pm1.4$  times more clusters in the Deep D1 than in the W1 data (uncertainty from Poisson estimates). Experimentally, we detect 23 clusters in the W1 data out of the 44 detected in the D1 data by Mazure et al. (2007) with exactly the same method. The ratio is 1.9, in agreement with the expectations.

We show in Fig. 22 the position and redshift differences between the present W1 and D1 *detections* of Mazure et al. (2007). The mean center shift is  $0.01\pm0.04$  deg (0.6 arcmin) and the mean redshift difference is  $-0.002\pm0.05$ . We also note that there is no significant variation in the center precision as a function of redshift. This demonstrates that we are limited by the pixel size used in the galaxy density map to define a cluster center.

#### 4.2. External assessment of our cluster detections.

As in Mazure et al. (2007), we compare our *detections* with the XMM-LSS X-ray clusters published for the W1 field by Pacaud et al. (2007), limiting our comparison to the 15 z≥0.1 clusters of Pacaud et al. (2007) included in the portion of the W1 field we analysed. Ten of our *detections* are identified with these clusters. The remaining ones (but one) are all affected by masked areas in the optical data and we can reasonably assume that this makes their detection impossible by the present method.

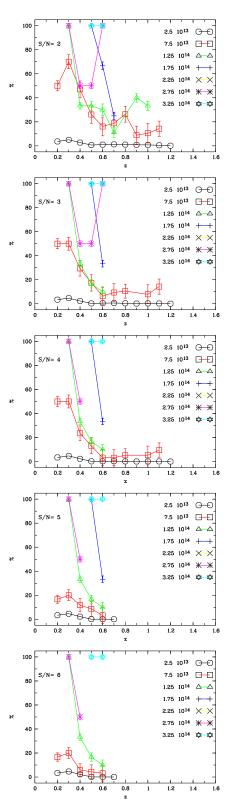
We also compare our *detections* with the lensing searches made in the CFHTLS areas. Limousin et al. (private communication) discovered a galaxy cluster at z~0.88 in the CFHTLS D3 field (SL2S2214-1730) based on a strong lensing analysis. This cluster is also detected with our method (D4-7, S/N=2) at z=0.90. A more complete list of group detections in the

SL2S survey is given in Limousin et al. (2009). Among the 13 group detections of this paper, a single one (SL2S2140-0532 at z=0.444) is included in our surveyed area (others are outside the area where photometric redshifts were computed) and we detect it at z=0.45 with S/N=6.

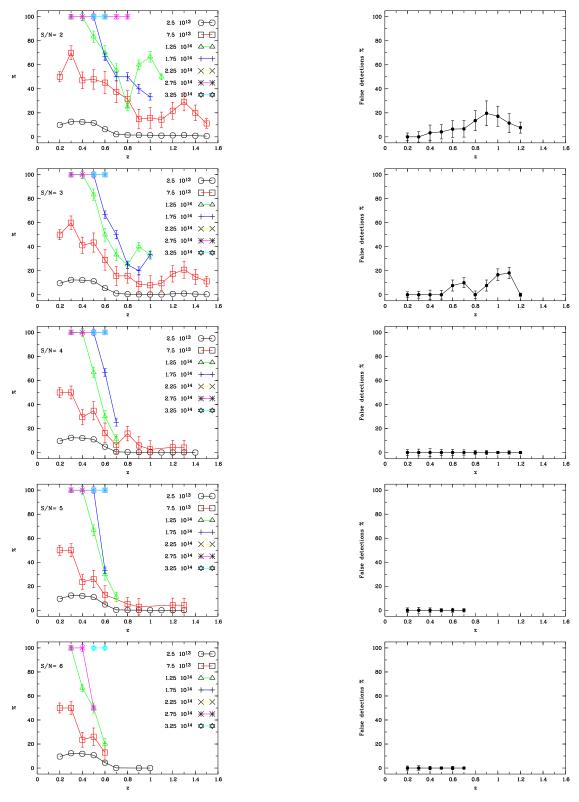
We compared our *detections* with the Gavazzi & Soucail (2007) cluster sample. If we limit our search to clusters with a photometric redshift in their paper (8 clusters), we redetect 7 of these clusters with the present method. The last one is partially located in a masked region in our data and this probably prevents its detection.

We finally compared our *detections* with the matched filter detections of Olsen et al. (2008). Still limiting the comparison to clusters included in our surveyed area and at  $z \ge 0.1$ , we detect 14 of the 16 Olsen et al. (2008) spectroscopically confirmed clusters.

These high recovery rates therefore put our detection method on a firm ground. We give in Fig. 23 the histograms of the center and redshift differences between our *detections* and the clusters previously quoted in the literature. The mean center shift is  $0.045\pm0.03$  deg (2.7 arcmin) and the mean redshift difference is  $-0.01\pm0.08$ .

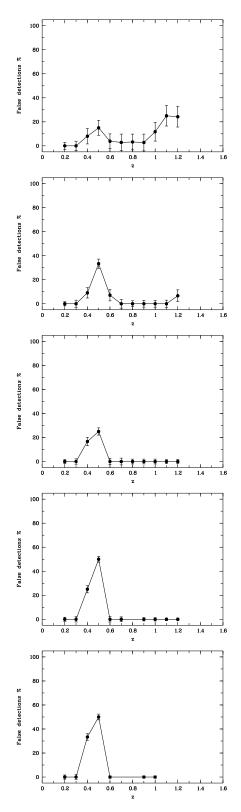


**Fig. 5.** Percentages of all Millennium halos included in real detections for the Wide survey characteristics as a function of redshift for different mass limits.

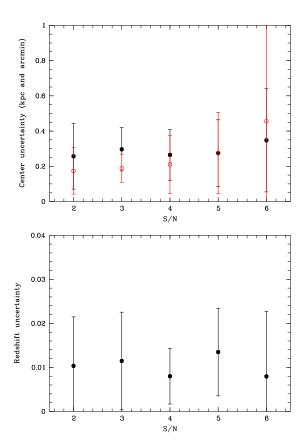


**Fig. 6.** Percentages of all Millennium halos included in real detections for the Deep survey characteristics as a function of redshift for different mass limits.

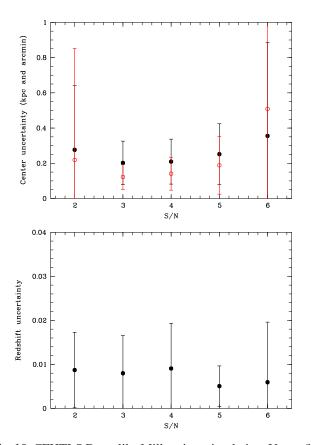
**Fig. 7.** Percentages of fake *detections* for the Wide survey characteristics as a function of redshift. From top to bottom: S/N of 2, 3, 4, 5, and 6.



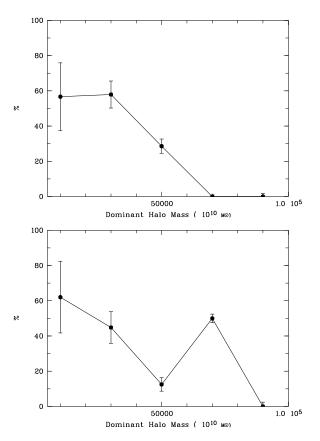
**Fig. 8.** Percentages of fake *detections* for the Deep survey characteristics as a function of redshift. From top to bottom: S/N of 2, 3, 4, 5, and 6.



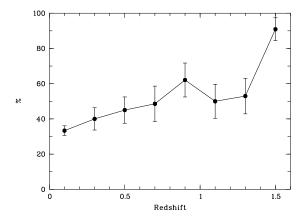
**Fig. 9.** CFHTLS Wide-like Millennium simulation. Upper figure: shifts between true and estimated centers of the massive structures in the Millennium simulation as a function of the detection S/N. Open red circles with error bars are the values given in kpc, and filled black circles with error bars are the values given in arcmin. Lower figure: shifts between true and estimated redshifts of the massive structures in the Millennium simulation as a function of detection S/N.



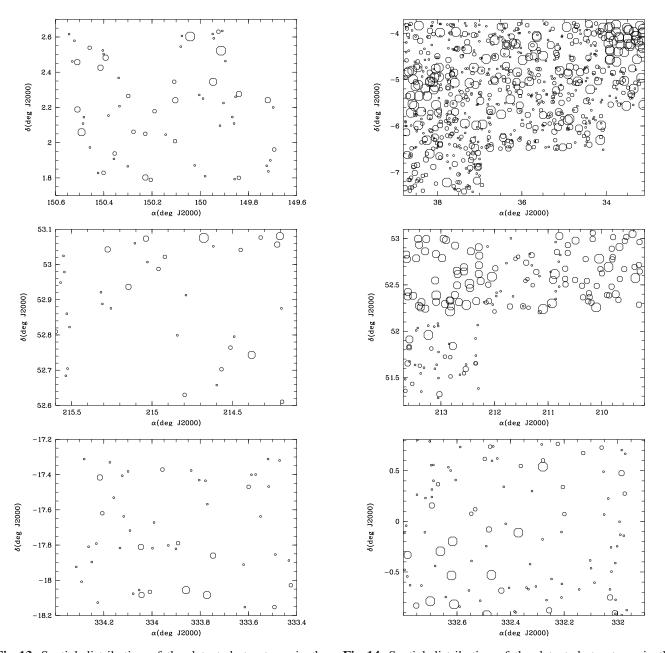
**Fig. 10.** CFHTLS Deep-like Millennium simulation. Upper figure: shifts between true and estimated centers of the massive structures in the Millennium simulation as a function of the detection S/N. Open red circles with error bars are the values given in kpc, and filled black circles with error bars are the values given in arcmin. Lower figure: shifts between true and estimated redshifts of the massive structures in the Millennium simulation as a function of detection S/N.



**Fig. 11.** Percentage of *detections* ( $S/N \ge 2$ ) with a ratio between the total included mass and the most massive halo mass lower than 3, as a function of total mass. Upper figure: Wide survey characteristics, lower figure: Deep survey characteristics.



**Fig. 12.** Percentage of *detections* ( $S/N \ge 2$ ) with a ratio between the total included mass and the most massive halo mass lower than 3, as a function of redshift for the Deep survey characteristics.



**Fig. 13.** Spatial distribution of the detected structures in the three searched CFHTLS Deep fields. From top to bottom: D2, D3, and D4. The symbol sizes increase with the S/N of the detection.

**Fig. 14.** Spatial distribution of the detected structures in the three searched CFHTLS Wide fields. From top to bottom: W1, W3, and W4. The symbol sizes increase with the S/N of the detection. Note the different sizes of the three fields, W1 being the largest one. Only W4 covers a full rectangle.

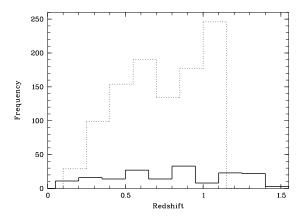
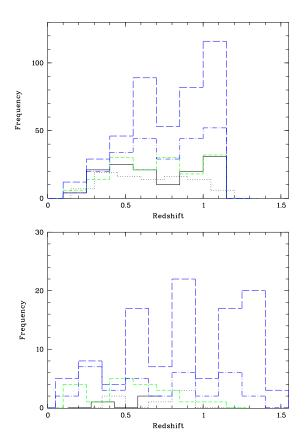


Fig. 15. Redshift distribution of the detected structures  $(S/N \ge 2)$  in the searched CFHTLS fields (thin dotted lines: Wide fields, thick continuous line: Deep fields). These histograms are not corrected for detection efficiency.



**Fig. 16.** Redshift distribution of the detected structures in the searched CFHTLS fields as a function of the detection S/N. Continuous black line: S/N=6, dotted black line: S/N=5, dashed green line: S/N=4, dot-dashed blue line: S/N=3, long-dashed blue line: S/N=2. Upper figure: wide fields, lower figure: deep fields. These histograms are not corrected for detection efficiency.

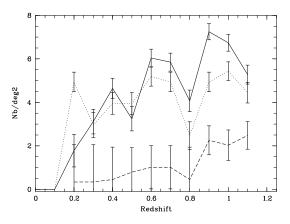
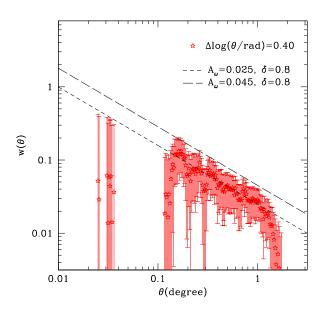
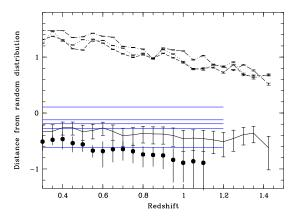


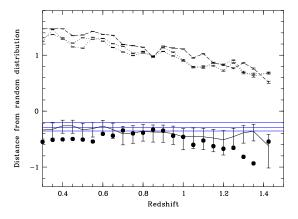
Fig. 17. Candidate cluster  $(S/N \ge 2)$  density (per deg<sup>2</sup>) as a function of redshift. Continuous line: W1 field (computed over 15.73 deg<sup>2</sup>), dotted line: W3 field (3.24 deg<sup>2</sup>), dashed line: W4 field (8.87 deg<sup>2</sup>). Error bars are Poissonian. These curves are not corrected for detection efficiency.



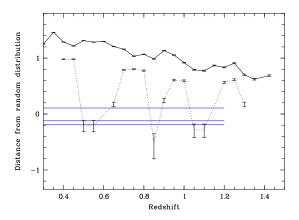
**Fig. 18.** Angular correlation function of our *detections* in the W1 CFHTLS field for z=[0.4,0.8] for S/N=3. Error bars are Poissonian. The two straight lines are two power laws (see text).



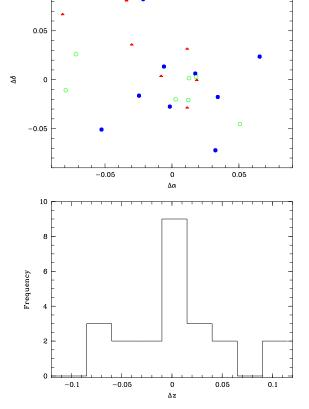
**Fig. 19.** Variation of D as function of redshift. The continuous, dashed, dotted, and dash-dotted lines with error bars are for Millennium halos more massive than  $10^{10}~M_{\odot}$ ,  $3~10^{13}~M_{\odot}$ ,  $5~10^{13}~M_{\odot}$ , and  $10^{14}~M_{\odot}$ . Unconnected filled circles with error bars show the CFHTLS W1 galaxies limited to i'=23. The five horizontal blue lines correspond to the mean D value for clusters detected in the W1 field (from top to bottom: S/N=6, 5, 4, 3, and 2).



**Fig. 20.** Variation of D as function of redshift. The continuous, dashed, dotted, and dash-dotted lines with error bars are for Millennium halos more massive than  $10^{10}~M_{\odot}$ , 3  $10^{13}~M_{\odot}$ , 5  $10^{13}~M_{\odot}$ , and  $10^{14}~M_{\odot}$ . Unconnected filled circles with error bars show the CFHTLS D2 galaxies limited to i'=25. The four horizontal blue lines correspond to the mean D value for clusters detected in the D2 field (from top to bottom: S/N=5, 4, 3, and 2). S/N=5 and 4 are overlapping.



**Fig. 21.** Variation of D as function of redshift. The continuous and dotted lines with error bars are for Millennium halos more massive than 3  $10^{13}$  M<sub> $\odot$ </sub> with high and low levels of substructures. The three horizontal blue lines are the mean D value for clusters detected in the W1 field (from top to bottom: S/N=6, 5, and 4).



**Fig. 22.** Upper figure: center shifts in deg (blue filled circles:  $z \le 0.5$ , green open circles: z = [0.5, 0.8], red triangles:  $z \ge 0.8$ ). Lower figure: histogram of redshift difference between our D1 and W1 *detections* (S/N $\ge 2$ ).

**Table 3.** Number and density of *detections* as a function of S/N.

SE	xtractor threshold	number of detections	density of detections
			$ m deg^{-2}$
	2	535	19.2
	3	262	9.4
	4	170	6.1
	5	98	3.4
	6	135	4.8

## 5. Discussion and Conclusions

We have detected 1200 candidate clusters in the CFHTLS Deep and Wide fields. Statistically, more than 80% are real structures at  $z \le 1$ . This is confirmed by internal and external comparisons with literature catalogs.

Table 3 gives the number and density of *detections* as a function of S/N. Over an effective area of ~28 deg² (see Coupon et al. 2009) this means that we detect 19.2 candidate clusters per deg² for mass  $\geq 1.0\ 10^{13} M_{\odot}$ , 9.4 candidate clusters per deg² for mass  $\geq 1.3\ 10^{13} M_{\odot}$ , 6.1 candidate clusters per deg² for mass  $\geq 3.3\ 10^{13} M_{\odot}$ , 3.4 candidate clusters per deg² for mass  $\geq 3.5\ 10^{13} M_{\odot}$ , and 4.8 candidate clusters per deg² for mass  $\geq 5.5\ 10^{13} M_{\odot}$ . Given the typical uncertainty on detection rates, the two last candidate cluster densities are compatible. We note that these numbers are not corrected for detection efficiency. These numbers are also fully compatible with recent X-ray estimates (e.g. Pacaud et al. 2007) showing detections of 5.8 clusters per deg² for masses greater than 4.1  $10^{13} M_{\odot}$  (number scaled to our cosmology).

If we compare our results to published optically based cluster catalogs, our survey represents a major step forward (see Table 4). We have one of the deepest and largest cluster catalogs in the CFHTLS area by a factor of  $\sim 10$  most of the time. We also basically provide the only cluster detections at  $z \ge 1$  using CFHTLS data. The comparison of our resuls to the well known MaxBCG SDSS catalog (Koester et al. 2007) provides similar numbers in terms of cluster spatial density. The present deep and wide surveys provides more than 13000 and 10500 detections per Gpc<sup>3</sup>. This is comparable to the 16735 clusters per Gpc<sup>3</sup> of Koester et al. (2007), assuming the values of Table 4.

These results illustrate the power of optical deep and wide field surveys to provide large samples of galaxy clusters. These samples could be used for pure cosmological applications (e.g. based on cluster counts, Romer et al. 2001) or more generally for the study of structures within a broad mass range. In particular, it is remarkable that our deep catalogs are among the first ones to provide numerous group detections at redshifts greater than 1.

In this picture, the perspectives of our work are:

- To perform a more homogeneous comparison with matched filter detections across the Wide fields, and this will be the subject of a future paper. A by-product of this future work will be the center refinement of our candidate clusters.

- To define a more precise optically-based mass estimator, via e.g. the galaxy luminosity functions. This requires however to have performed the previous match.
- To assess more precisely the detection rate for very massive clusters. The Millennium simulation as it is now does not provide a large enough number of very massive structures and this produces too large an uncertainty. This is prohibitive for any serious cosmological application based on cluster counts, since the most massive clusters are the most constraining for cosmology (e.g. Romer et al. 2001) and detection rates for these massive clusters need to be precisely evaluated. This aspect is currently under work and will also be developed in future papers.
- Finally, the spectroscopic confirmation of the z≥1 candidate clusters we have detected would be crucial for cosmology.

The cluster list will be available via the Cencos database at http://cencosw.oamp.fr/ in a near future.

Acknowledgements. The authors thank the referee for useful and constructive comments. Authors thank M. Limousin for useful discussions. We acknowledge support from the French Programme National Cosmologie, CNRS.

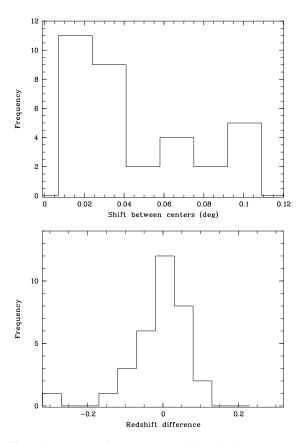


Fig. 23. Histograms of the center shifts in degrees (upper figure) and redshift differences (lower figure) between our *detections* ( $S/N \ge 2$ ) and the literature clusters quoted in the text.

#### References

Adami C. & Mazure A. 1999, A&AS 134, 393

**Table 4.** Comparison of our cluster detections with public CFHTLS optically based cluster catalogs and with the MaxBCG SDSS catalog.

Authors	Detection method	Covered area	Number of detections	Maximal redshift
		$deg^2$		
Present paper Deep	Photometric redshifts	2.5	171	1.5
Present paper Wide	Photometric redshifts	28	1029	1.2
Olsen et al. (2007)	Matched Filter	4	162	1.15
Mazure et al. (2007)	Photometric redshifts	1	44	1.5
Cabanac et al. (2007)	Strong lensing	28	40	1.
Limousin et al. (2009)	Strong lensing	102	13	0.85
Gavazzi & Soucail (2007)	Weak lensing	4	14	0.55
Bergé et al. (2008)	Weak lensing	4	7	0.5
Koester et al. (2007)	Max BCG	7500	13823	0.3

Bahcall N.A., Dong F., Hao L., et al., 2003, ApJ 599, 814 Bahcall N.A., Soneira R.M., 1983, ApJ 270, 20

Bergé J., Pacaud F., Réfrégier A., et al., 2008, MNRAS 385, 695

Bertin E., Arnouts S. 1996, A&AS 117, 393

Blaizot J., Wadadekar Y., Guiderdoni B., et al., 2005, MNRAS 360, 159

Boué G., Durret F., Adami C. et al. 2008, A&A 489, 11 Brodwin M., Gonzalez A.H., Moustakas L.A., et al., 2007, ApJ 671, L93

Bruzual G., Charlot S., 2003, MNRAS 344, 1000

Cabanac R.A., Alard C., Dantel-Fort M. et al. 2007, A&A 461, 813

Cappi A., Maurogordato S., 1995, ApJ 438, 507

Chabrier G., 2003, PASP 115, 763

Coupon J., Ilbert O., Kilbinger M. et al. 2009, A&A 500, 981

De Lucia G., Blaizot J., 2007, MNRAS 375, 2

Dussert C. 1988, PhD thesis, Université d'Aix-Marseille

Erben T., Hildebrandt H., Lerchster M. et al. 2009, A&A 493, 1197

Gavazzi R., Soucail G. 2007, A&A 462, 459

Gioia I.M., Henry J.P., Maccacaro T. et al. 1990, ApJL 356, L35

Grove L.F., Benoist C, Martel F. 2009, A&A 494, 845

Hildebrandt H., Pielorz J., Erben T. et al. 2009, A&A 498, 725

Ilbert O., Arnouts S., McCracken H.J. et al., 2006, A&A 457, 841

Koester B.P., McKay T.A., Annis J., et al., 2007, ApJ 660, 239

Landy S. D., Szalay A. S. 1993, ApJ 412, 64

LeFèvre O., Vettolani G., Paltani S. et al., 2004, A&A 428, 1043

Limousin M., Cabanac R., Gavazzi R. et al. 2009, A&A 502, 445

Mazure A., Adami C., Pierre M. et al. 2007, A&A 467, 49

Mellier, Y., Bertin, E., Hudelot, P., et al., 2008, *The CFHTLS T0005 Release*.

http://terapix.iap.fr/cplt/oldSite/Descart/CFHTLS-T0005-Release.pdf.

Nichol R.C., Collins C.A., Guzzo L., Lumsden S.L., 1992,

MNRAS 255, 21

Olsen L.F., Benoist C., Cappi A. et al. 2007, A&A 461, 81

Olsen L.F., Benoist C., Cappi A. et al. 2008, A&A 478, 93

Pacaud F., Pierre M., Adami C. et al. 2007, MNRAS 382, 1289

Papovich C., 2008, ApJ 676, 206

Peebles P. J. E. 1980, The Large Scale Structure of the Universe (Princeton: Princeton University Press)

Pierre M., Chiappetti L., Pacaud F. et al. 2007, MNRAS 382, 279

Romer A.K., Viana P.T.P., Liddle A.R., Mann R.G., 2001, ApJ 547, 594

Springel V., White S.D.M., Jenkins A., et al., 2005, Nature 435, 629

Table .1: Candidate clusters detected in the D2 CFHTLS field. The first column is the cluster Id, the second and third columns are the J2000 coordinates given in decimal degrees, the fourth column is the mean redshift, and the fifth column is the SExtractor detection level.

Id	α	δ	Z	$\sigma_{S}$
D2- 1	149.6931	1.9613	1.20	3.
D2- 2	149.6971	2.2002	0.60	2.
D2-3	149.7092	1.8994	0.35	2.
D2-4	149.7174	1.8370	0.63	2.
D2-5	149.7198	2.2413	1.00	4.
D2-6	149.7242	1.8689	1.42	2.
D2-7	149.8395	2.2761	0.40	4.
D2-8	149.8398	1.8005	0.15	3.
D2-9	149.8532	2.2603	1.23	2.
D2-10	149.8573	1.7931	0.57	2.
D2-11	149.8596	2.1089	1.35	2.
D2-12	149.8669	2.1456	0.15	2.
D2-13	149.8957	2.4630	0.47	2.
D2-14	149.9035	2.2253	0.80	2.
D2-15	149.9085	2.6340	1.20	2.
D2-16	149.9136	2.5222	0.70	6.
D2-17	149.9180	2.0965	0.68	2.
D2-18	149.9246	2.6301	0.90	3.
D2-19	149.9438	2.5923	0.28	2.
D2-20	149.9464	2.3455	0.95	5.
D2-21	149.9482	2.6171	1.35	2.
D2-22	149.9797	1.8096	0.35	2.
D2-23	149.9884	2.2502	0.45	2.
D2-24	150.0040	2.2709	0.45	2.
D2-25	150.0230	1.8711	1.35	2.
D2-26	150.0230	2.6028	0.68	6.
D2-20 D2-27	150.0759	2.6058	1.42	2.
D2-27 D2-28	150.0807	2.5452	0.88	2.
D2-29	150.1032	2.2406	0.75	4.
D2-29 D2-30	150.1032	2.0085	0.75	3.
D2-30 D2-31	150.1040	2.3459	0.30	3.
D2-31 D2-32	150.1434	2.0456	0.75	2.
D2-32 D2-33	150.1434	2.1784	0.73	3.
D2-33 D2-34	150.2051	1.7889	0.70	3.
D2-34 D2-35	150.2031	1.8023	0.30	3. 4.
D2-35 D2-36	150.2275	2.0504	1.20	3.
D2-30 D2-37	150.2260	2.0619	1.00	3.
D2-37 D2-38	150.2768	2.2650	1.10	3.
D2-38 D2-39	150.2985	1.8659	0.95	2.
D2-39 D2-40	150.3003	2.2070	0.40	2.
D2-41	150.3383	2.3676	0.70	2.
D2-42	150.3550	1.9385	1.15 1.39	3.
D2-43	150.3580	1.9077		2.
D2-44	150.3807	2.1539	1.10	2.
D2-45	150.3925	2.4827	0.45	4.
D2-46	150.4007	2.5031	1.35	2.
D2-47	150.4010	1.8290	0.90	3.
D2-48	150.4040	2.5237	1.10	2.
D2-49	150.4137	2.4257	0.15	4.
D2-50	150.4237	1.8279	1.00	2.
D2-51	150.4576	1.9729	0.88	2.
D2-52	150.4586	2.5387	0.90	3.

Table .1: continued.

Id	$\alpha$	$\delta$	Z	$\sigma_{S}$
D2-53	150.4826	2.1448	1.42	2.
D2-54	150.4861	2.1086	1.30	2.
D2-55	150.4923	2.0589	0.40	5.
D2-56	150.5093	2.1885	0.80	4.
D2-57	150.5099	2.4570	0.65	4.
D2-58	150.5220	2.5784	1.25	2.
D2-59	150.5306	2.4614	1.15	2.
D2-60	150.5440	2.6161	0.65	2.

Table .2: Same as Table .1 for the D3 CFHTLS field.

Id         α         δ         z         σ <sub>S</sub> D3-1         214.1574         52.4575         0.95         2.           D3-2         214.1697         52.4380         0.85         2.           D3-3         214.1903         52.6105         0.60         3.           D3-4         214.1948         52.8756         1.20         2.           D3-5         214.2042         53.0803         0.95         5.           D3-6         214.2207         53.0568         0.60         4.           D3-7         214.2221         52.3024         0.40         4.           D3-8         214.2871         52.2871         0.83         2.           D3-9         214.3238         53.0766         0.30         3.           D3-10         214.3800         52.7434         0.65         5.           D3-11         214.4252         52.4116         0.88         3.           D3-12         214.4484         53.0414         0.65         3.           D3-13         214.4691         52.5612         0.67         4.           D3-14         214.4888         52.7953         1.12         2.           D3-15
D3- 2         214.1697         52.4380         0.85         2.           D3- 3         214.1903         52.6105         0.60         3.           D3- 4         214.1948         52.8756         1.20         2.           D3- 5         214.2042         53.0803         0.95         5.           D3- 6         214.2207         53.0568         0.60         4.           D3- 7         214.2221         52.3024         0.40         4.           D3- 8         214.2871         52.2871         0.83         2.           D3- 9         214.3238         53.0766         0.30         3.           D3-10         214.3800         52.7434         0.65         5.           D3-11         214.4252         52.4116         0.88         3.           D3-12         214.4484         53.0414         0.65         3.           D3-13         214.4691         52.5612         0.67         4.           D3-14         214.4888         52.7953         1.12         2.           D3-15         214.5119         52.7642         1.35         3.           D3-17         214.5431         52.5718         1.10         2. <t< th=""></t<>
D3- 3         214.1903         52.6105         0.60         3.           D3- 4         214.1948         52.8756         1.20         2.           D3- 5         214.2042         53.0803         0.95         5.           D3- 6         214.2207         53.0568         0.60         4.           D3- 7         214.2221         52.3024         0.40         4.           D3- 8         214.2871         52.2871         0.83         2.           D3- 9         214.3238         53.0766         0.30         3.           D3-10         214.3800         52.7434         0.65         5.           D3-11         214.4252         52.4116         0.88         3.           D3-12         214.4484         53.0414         0.65         3.           D3-13         214.4691         52.5612         0.67         4.           D3-14         214.4888         52.7953         1.12         2.           D3-15         214.5119         52.7642         1.35         3.           D3-16         214.5431         52.5718         1.10         2.           D3-18         214.5678         52.7026         0.15         3. <t< td=""></t<>
D3-4         214.1948         52.8756         1.20         2.           D3-5         214.2042         53.0803         0.95         5.           D3-6         214.2207         53.0568         0.60         4.           D3-7         214.2221         52.3024         0.40         4.           D3-8         214.2871         52.2871         0.83         2.           D3-9         214.3238         53.0766         0.30         3.           D3-10         214.3800         52.7434         0.65         5.           D3-11         214.4252         52.4116         0.88         3.           D3-12         214.4484         53.0414         0.65         3.           D3-13         214.4691         52.5612         0.67         4.           D3-14         214.4888         52.7953         1.12         2.           D3-15         214.5119         52.7642         1.35         3.           D3-16         214.5431         52.5718         1.10         2.           D3-18         214.5678         52.7026         0.15         3.           D3-19         214.5971         52.6576         0.55         2.           D3-2
D3- 5         214.2042         53.0803         0.95         5.           D3- 6         214.2207         53.0568         0.60         4.           D3- 7         214.2221         52.3024         0.40         4.           D3- 8         214.2871         52.2871         0.83         2.           D3- 9         214.3238         53.0766         0.30         3.           D3-10         214.3800         52.7434         0.65         5.           D3-11         214.4252         52.4116         0.88         3.           D3-12         214.4484         53.0414         0.65         3.           D3-13         214.4691         52.5612         0.67         4.           D3-14         214.4888         52.7953         1.12         2.           D3-15         214.5119         52.7642         1.35         3.           D3-16         214.5431         52.5718         1.10         2.           D3-18         214.5678         52.7026         0.15         3.           D3-19         214.5971         52.6576         0.55         2.           D3-20         214.6184         53.0516         1.15         2. <t< td=""></t<>
D3- 6         214.2207         53.0568         0.60         4.           D3- 7         214.2221         52.3024         0.40         4.           D3- 8         214.2871         52.2871         0.83         2.           D3- 9         214.3238         53.0766         0.30         3.           D3-10         214.3800         52.7434         0.65         5.           D3-11         214.4252         52.4116         0.88         3.           D3-12         214.4484         53.0414         0.65         3.           D3-13         214.4691         52.5612         0.67         4.           D3-14         214.4888         52.7953         1.12         2.           D3-15         214.5119         52.7642         1.35         3.           D3-16         214.5431         52.2788         0.45         3.           D3-17         214.5431         52.5718         1.10         2.           D3-18         214.5678         52.7026         0.15         3.           D3-20         214.6184         53.0516         1.15         2.           D3-21         214.6647         52.3109         1.15         2. <t< td=""></t<>
D3- 7         214.2221         52.3024         0.40         4.           D3- 8         214.2871         52.2871         0.83         2.           D3- 9         214.3238         53.0766         0.30         3.           D3-10         214.3800         52.7434         0.65         5.           D3-11         214.4252         52.4116         0.88         3.           D3-12         214.4484         53.0414         0.65         3.           D3-13         214.4691         52.5612         0.67         4.           D3-14         214.4888         52.7953         1.12         2.           D3-15         214.5119         52.7642         1.35         3.           D3-16         214.5146         52.2788         0.45         3.           D3-17         214.5431         52.5718         1.10         2.           D3-18         214.5678         52.7026         0.15         3.           D3-19         214.5971         52.6576         0.55         2.           D3-20         214.6184         53.0516         1.15         2.           D3-21         214.6637         52.3109         1.15         2. <t< td=""></t<>
D3- 8         214.2871         52.2871         0.83         2.           D3- 9         214.3238         53.0766         0.30         3.           D3-10         214.3800         52.7434         0.65         5.           D3-11         214.4252         52.4116         0.88         3.           D3-12         214.4484         53.0414         0.65         3.           D3-13         214.4691         52.5612         0.67         4.           D3-14         214.4888         52.7953         1.12         2.           D3-15         214.5119         52.7642         1.35         3.           D3-16         214.5146         52.2788         0.45         3.           D3-17         214.5431         52.5718         1.10         2.           D3-18         214.5678         52.7026         0.15         3.           D3-19         214.5971         52.6576         0.55         2.           D3-20         214.6184         53.0516         1.15         2.           D3-21         214.6637         52.3109         1.15         2.           D3-22         214.6778         53.0756         0.35         6. <t< td=""></t<>
D3- 9         214.3238         53.0766         0.30         3.           D3-10         214.3800         52.7434         0.65         5.           D3-11         214.4252         52.4116         0.88         3.           D3-12         214.4484         53.0414         0.65         3.           D3-13         214.4691         52.5612         0.67         4.           D3-14         214.4888         52.7953         1.12         2.           D3-15         214.5119         52.7642         1.35         3.           D3-16         214.5146         52.2788         0.45         3.           D3-17         214.5431         52.5718         1.10         2.           D3-18         214.5678         52.7026         0.15         3.           D3-19         214.5971         52.6576         0.55         2.           D3-20         214.6184         53.0516         1.15         2.           D3-21         214.6637         52.3109         1.15         2.           D3-22         214.6778         53.0756         0.35         6.           D3-23         214.6778         53.0756         0.35         6. <t< td=""></t<>
D3-10         214.3800         52.7434         0.65         5.           D3-11         214.4252         52.4116         0.88         3.           D3-12         214.4484         53.0414         0.65         3.           D3-13         214.4691         52.5612         0.67         4.           D3-14         214.4888         52.7953         1.12         2.           D3-15         214.5119         52.7642         1.35         3.           D3-16         214.5146         52.2788         0.45         3.           D3-17         214.5431         52.5718         1.10         2.           D3-18         214.5678         52.7026         0.15         3.           D3-19         214.5971         52.6576         0.55         2.           D3-20         214.6184         53.0516         1.15         2.           D3-21         214.6637         52.3109         1.15         2.           D3-22         214.6642         52.4382         0.30         2.           D3-23         214.6778         53.0756         0.35         6.           D3-24         214.7920         52.6301         0.42         3. <t< td=""></t<>
D3-11         214.4252         52.4116         0.88         3.           D3-12         214.4484         53.0414         0.65         3.           D3-13         214.4691         52.5612         0.67         4.           D3-14         214.4888         52.7953         1.12         2.           D3-15         214.5119         52.7642         1.35         3.           D3-16         214.5146         52.2788         0.45         3.           D3-17         214.5431         52.5718         1.10         2.           D3-18         214.5678         52.7026         0.15         3.           D3-19         214.5971         52.6576         0.55         2.           D3-20         214.6184         53.0516         1.15         2.           D3-21         214.6637         52.3109         1.15         2.           D3-22         214.6642         52.4382         0.30         2.           D3-23         214.7780         52.2987         0.28         2.           D3-24         214.7972         52.6301         0.42         3.           D3-25         214.7889         52.9131         0.90         2. <t< td=""></t<>
D3-12         214.4484         53.0414         0.65         3.           D3-13         214.4691         52.5612         0.67         4.           D3-14         214.4888         52.7953         1.12         2.           D3-15         214.5119         52.7642         1.35         3.           D3-16         214.5146         52.2788         0.45         3.           D3-17         214.5431         52.5718         1.10         2.           D3-18         214.5678         52.7026         0.15         3.           D3-19         214.5971         52.6576         0.55         2.           D3-20         214.6184         53.0516         1.15         2.           D3-21         214.6637         52.3109         1.15         2.           D3-22         214.6642         52.4382         0.30         2.           D3-23         214.7780         52.2987         0.28         2.           D3-24         214.7980         52.2987         0.28         2.           D3-25         214.7889         52.9131         0.90         2.           D3-26         214.7972         52.6301         0.42         3. <t< td=""></t<>
D3-13         214.4691         52.5612         0.67         4.           D3-14         214.4888         52.7953         1.12         2.           D3-15         214.5119         52.7642         1.35         3.           D3-16         214.5146         52.2788         0.45         3.           D3-17         214.5431         52.5718         1.10         2.           D3-18         214.5678         52.7026         0.15         3.           D3-19         214.5971         52.6576         0.55         2.           D3-20         214.6184         53.0516         1.15         2.           D3-21         214.6637         52.3109         1.15         2.           D3-22         214.6642         52.4382         0.30         2.           D3-23         214.6778         53.0756         0.35         6.           D3-24         214.7280         52.2987         0.28         2.           D3-25         214.7889         52.9131         0.90         2.           D3-26         214.7972         52.6301         0.42         3.           D3-27         214.8425         52.7991         1.30         2. <t< td=""></t<>
D3-14         214.4888         52.7953         1.12         2.           D3-15         214.5119         52.7642         1.35         3.           D3-16         214.5146         52.2788         0.45         3.           D3-17         214.5431         52.5718         1.10         2.           D3-18         214.5678         52.7026         0.15         3.           D3-19         214.5971         52.6576         0.55         2.           D3-20         214.6184         53.0516         1.15         2.           D3-21         214.6637         52.3109         1.15         2.           D3-21         214.6642         52.4382         0.30         2.           D3-22         214.6642         52.4382         0.30         2.           D3-23         214.6778         53.0756         0.35         6.           D3-24         214.7280         52.2987         0.28         2.           D3-25         214.7889         52.9131         0.90         2.           D3-26         214.7972         52.6301         0.42         3.           D3-27         214.8425         52.7991         1.30         2. <t< td=""></t<>
D3-15         214.5119         52.7642         1.35         3.           D3-16         214.5146         52.2788         0.45         3.           D3-17         214.5431         52.5718         1.10         2.           D3-18         214.5678         52.7026         0.15         3.           D3-19         214.5971         52.6576         0.55         2.           D3-20         214.6184         53.0516         1.15         2.           D3-21         214.6637         52.3109         1.15         2.           D3-22         214.6642         52.4382         0.30         2.           D3-23         214.6778         53.0756         0.35         6.           D3-24         214.7280         52.2987         0.28         2.           D3-25         214.7889         52.9131         0.90         2.           D3-26         214.7972         52.6301         0.42         3.           D3-27         214.8425         52.7991         1.30         2.           D3-28         214.9966         52.5894         0.15         4.           D3-29         214.9196         52.5494         0.90         2. <t< td=""></t<>
D3-16         214.5146         52.2788         0.45         3.           D3-17         214.5431         52.5718         1.10         2.           D3-18         214.5678         52.7026         0.15         3.           D3-19         214.5971         52.6576         0.55         2.           D3-20         214.6184         53.0516         1.15         2.           D3-21         214.6637         52.3109         1.15         2.           D3-22         214.6642         52.4382         0.30         2.           D3-23         214.6778         53.0756         0.35         6.           D3-24         214.7280         52.2987         0.28         2.           D3-25         214.7889         52.9131         0.90         2.           D3-26         214.7972         52.6301         0.42         3.           D3-27         214.8425         52.7991         1.30         2.           D3-28         214.9196         52.5894         0.15         4.           D3-29         214.9196         52.5494         0.90         2.           D3-30         214.9200         53.0216         0.78         3. <t< td=""></t<>
D3-17         214.5431         52.5718         1.10         2.           D3-18         214.5678         52.7026         0.15         3.           D3-19         214.5971         52.6576         0.55         2.           D3-20         214.6184         53.0516         1.15         2.           D3-21         214.6637         52.3109         1.15         2.           D3-22         214.6642         52.4382         0.30         2.           D3-23         214.6778         53.0756         0.35         6.           D3-24         214.7280         52.2987         0.28         2.           D3-25         214.7889         52.9131         0.90         2.           D3-26         214.7972         52.6301         0.42         3.           D3-27         214.8425         52.7991         1.30         2.           D3-28         214.8969         52.5894         0.15         4.           D3-29         214.9196         52.5494         0.90         2.           D3-30         214.9200         53.0216         0.78         3.           D3-31         214.9650         52.5592         0.30         2. <t< td=""></t<>
D3-18         214.5678         52.7026         0.15         3           D3-19         214.5971         52.6576         0.55         2           D3-20         214.6184         53.0516         1.15         2           D3-21         214.6637         52.3109         1.15         2           D3-22         214.6642         52.4382         0.30         2           D3-23         214.6778         53.0756         0.35         6           D3-24         214.7280         52.2987         0.28         2           D3-25         214.7889         52.9131         0.90         2           D3-26         214.7972         52.6301         0.42         3           D3-27         214.8425         52.7991         1.30         2           D3-28         214.8869         52.5894         0.15         4           D3-29         214.9196         52.5494         0.90         2           D3-30         214.9200         53.0216         0.78         3           D3-31         214.9650         52.5592         0.30         2           D3-33         214.9922         52.2839         0.90         3           D3-34
D3-19         214.5971         52.6576         0.55         2.           D3-20         214.6184         53.0516         1.15         2.           D3-21         214.6637         52.3109         1.15         2.           D3-22         214.6642         52.4382         0.30         2.           D3-23         214.6778         53.0756         0.35         6.           D3-24         214.7280         52.2987         0.28         2.           D3-25         214.7889         52.9131         0.90         2.           D3-26         214.7972         52.6301         0.42         3.           D3-27         214.8425         52.7991         1.30         2.           D3-28         214.8869         52.5894         0.15         4.           D3-29         214.9196         52.5494         0.90         2.           D3-30         214.9200         53.0216         0.78         3.           D3-31         214.9596         52.9875         1.10         3.           D3-32         214.9650         52.5592         0.30         2.           D3-33         214.9922         52.2839         0.90         3. <t< td=""></t<>
D3-20         214.6184         53.0516         1.15         2.           D3-21         214.6637         52.3109         1.15         2.           D3-22         214.6642         52.4382         0.30         2.           D3-23         214.6778         53.0756         0.35         6.           D3-24         214.7280         52.2987         0.28         2.           D3-25         214.7889         52.9131         0.90         2.           D3-26         214.7972         52.6301         0.42         3.           D3-27         214.8425         52.7991         1.30         2.           D3-28         214.8869         52.5894         0.15         4.           D3-29         214.9196         52.5494         0.90         2.           D3-30         214.9200         53.0216         0.78         3.           D3-31         214.9596         52.9875         1.10         3.           D3-32         214.9650         52.5592         0.30         2.           D3-33         214.9922         52.2839         0.90         3.           D3-34         215.0275         52.3052         0.25         3. <t< td=""></t<>
D3-21         214.6637         52.3109         1.15         2.           D3-22         214.6642         52.4382         0.30         2.           D3-23         214.6778         53.0756         0.35         6.           D3-24         214.7280         52.2987         0.28         2.           D3-25         214.7889         52.9131         0.90         2.           D3-26         214.7972         52.6301         0.42         3.           D3-27         214.8425         52.7991         1.30         2.           D3-28         214.8869         52.5894         0.15         4.           D3-29         214.9196         52.5494         0.90         2.           D3-30         214.9200         53.0216         0.78         3.           D3-31         214.9596         52.9875         1.10         3.           D3-32         214.9650         52.5592         0.30         2.           D3-33         214.9922         52.2839         0.90         3.           D3-34         215.0275         52.3052         0.25         3.           D3-35         215.0287         53.0069         1.05         2. <t< td=""></t<>
D3-22         214.6642         52.4382         0.30         2.           D3-23         214.6778         53.0756         0.35         6.           D3-24         214.7280         52.2987         0.28         2.           D3-25         214.7889         52.9131         0.90         2.           D3-26         214.7972         52.6301         0.42         3.           D3-27         214.8425         52.7991         1.30         2.           D3-28         214.8869         52.5894         0.15         4.           D3-29         214.9196         52.5494         0.90         2.           D3-30         214.9200         53.0216         0.78         3.           D3-31         214.9596         52.9875         1.10         3.           D3-32         214.9650         52.5592         0.30         2.           D3-33         214.9922         52.2839         0.90         3.           D3-34         215.0275         52.3052         0.25         3.           D3-35         215.0379         53.0736         0.18         4.
D3-22         214.6642         52.4382         0.30         2.           D3-23         214.6778         53.0756         0.35         6.           D3-24         214.7280         52.2987         0.28         2.           D3-25         214.7889         52.9131         0.90         2.           D3-26         214.7972         52.6301         0.42         3.           D3-27         214.8425         52.7991         1.30         2.           D3-28         214.8869         52.5894         0.15         4.           D3-29         214.9196         52.5494         0.90         2.           D3-30         214.9200         53.0216         0.78         3.           D3-31         214.9596         52.9875         1.10         3.           D3-32         214.9650         52.5592         0.30         2.           D3-33         214.9922         52.2839         0.90         3.           D3-34         215.0275         52.3052         0.25         3.           D3-35         215.0379         53.0736         0.18         4.
D3-23         214.6778         53.0756         0.35         6.           D3-24         214.7280         52.2987         0.28         2.           D3-25         214.7889         52.9131         0.90         2.           D3-26         214.7972         52.6301         0.42         3.           D3-27         214.8425         52.7991         1.30         2.           D3-28         214.8869         52.5894         0.15         4.           D3-29         214.9196         52.5494         0.90         2.           D3-30         214.9200         53.0216         0.78         3.           D3-31         214.9596         52.9875         1.10         3.           D3-32         214.9650         52.5592         0.30         2.           D3-33         214.9922         52.2839         0.90         3.           D3-34         215.0275         52.3052         0.25         3.           D3-35         215.0287         53.0069         1.05         2.           D3-36         215.0379         53.0736         0.18         4.
D3-24         214.7280         52.2987         0.28         2.           D3-25         214.7889         52.9131         0.90         2.           D3-26         214.7972         52.6301         0.42         3.           D3-27         214.8425         52.7991         1.30         2.           D3-28         214.8869         52.5894         0.15         4.           D3-29         214.9196         52.5494         0.90         2.           D3-30         214.9200         53.0216         0.78         3.           D3-31         214.9596         52.9875         1.10         3.           D3-32         214.9650         52.5592         0.30         2.           D3-33         214.9922         52.2839         0.90         3.           D3-34         215.0275         52.3052         0.25         3.           D3-35         215.0287         53.0069         1.05         2.           D3-36         215.0379         53.0736         0.18         4.
D3-25         214.7889         52.9131         0.90         2.           D3-26         214.7972         52.6301         0.42         3.           D3-27         214.8425         52.7991         1.30         2.           D3-28         214.8869         52.5894         0.15         4.           D3-29         214.9196         52.5494         0.90         2.           D3-30         214.9200         53.0216         0.78         3.           D3-31         214.9596         52.9875         1.10         3.           D3-32         214.9650         52.5592         0.30         2.           D3-33         214.9922         52.2839         0.90         3.           D3-34         215.0275         52.3052         0.25         3.           D3-35         215.0287         53.0069         1.05         2.           D3-36         215.0379         53.0736         0.18         4.
D3-26       214.7972       52.6301       0.42       3.         D3-27       214.8425       52.7991       1.30       2.         D3-28       214.8869       52.5894       0.15       4.         D3-29       214.9196       52.5494       0.90       2.         D3-30       214.9200       53.0216       0.78       3.         D3-31       214.9596       52.9875       1.10       3.         D3-32       214.9650       52.5592       0.30       2.         D3-33       214.9922       52.2839       0.90       3.         D3-34       215.0275       52.3052       0.25       3.         D3-35       215.0287       53.0069       1.05       2.         D3-36       215.0379       53.0736       0.18       4.
D3-27       214.8425       52.7991       1.30       2.         D3-28       214.8869       52.5894       0.15       4.         D3-29       214.9196       52.5494       0.90       2.         D3-30       214.9200       53.0216       0.78       3.         D3-31       214.9596       52.9875       1.10       3.         D3-32       214.9650       52.5592       0.30       2.         D3-33       214.9922       52.2839       0.90       3.         D3-34       215.0275       52.3052       0.25       3.         D3-35       215.0287       53.0069       1.05       2.         D3-36       215.0379       53.0736       0.18       4.
D3-28       214.8869       52.5894       0.15       4.         D3-29       214.9196       52.5494       0.90       2.         D3-30       214.9200       53.0216       0.78       3.         D3-31       214.9596       52.9875       1.10       3.         D3-32       214.9650       52.5592       0.30       2.         D3-33       214.9922       52.2839       0.90       3.         D3-34       215.0275       52.3052       0.25       3.         D3-35       215.0287       53.0069       1.05       2.         D3-36       215.0379       53.0736       0.18       4.
D3-29       214.9196       52.5494       0.90       2.         D3-30       214.9200       53.0216       0.78       3.         D3-31       214.9596       52.9875       1.10       3.         D3-32       214.9650       52.5592       0.30       2.         D3-33       214.9922       52.2839       0.90       3.         D3-34       215.0275       52.3052       0.25       3.         D3-35       215.0287       53.0069       1.05       2.         D3-36       215.0379       53.0736       0.18       4.
D3-30       214.9200       53.0216       0.78       3.         D3-31       214.9596       52.9875       1.10       3.         D3-32       214.9650       52.5592       0.30       2.         D3-33       214.9922       52.2839       0.90       3.         D3-34       215.0275       52.3052       0.25       3.         D3-35       215.0287       53.0069       1.05       2.         D3-36       215.0379       53.0736       0.18       4.
D3-31       214.9596       52.9875       1.10       3.         D3-32       214.9650       52.5592       0.30       2.         D3-33       214.9922       52.2839       0.90       3.         D3-34       215.0275       52.3052       0.25       3.         D3-35       215.0287       53.0069       1.05       2.         D3-36       215.0379       53.0736       0.18       4.
D3-32       214.9650       52.5592       0.30       2.         D3-33       214.9922       52.2839       0.90       3.         D3-34       215.0275       52.3052       0.25       3.         D3-35       215.0287       53.0069       1.05       2.         D3-36       215.0379       53.0736       0.18       4.
D3-33       214.9922       52.2839       0.90       3.         D3-34       215.0275       52.3052       0.25       3.         D3-35       215.0287       53.0069       1.05       2.         D3-36       215.0379       53.0736       0.18       4.
D3-34       215.0275       52.3052       0.25       3.         D3-35       215.0287       53.0069       1.05       2.         D3-36       215.0379       53.0736       0.18       4.
D3-35 215.0287 53.0069 1.05 2. D3-36 215.0379 53.0736 0.18 4.
D3-36 215.0379 53.0736 0.18 4.
D3-37 215.0721 52.4805 1.15 2.
D3-38 215.1067 53.0602 0.90 2. D3-39 215.1351 52.3869 1.00 2.
D3-40 215.1465 52.9367 0.65 4.
D3-41 215.2249 52.3283 0.85 2.
D3-42 215.2558 52.8756 1.40 2.
D3-43 215.2761 53.0428 0.75 4.
D3-44 215.2781 52.2842 1.12 3.
D3-45 215.3089 52.8881 0.60 2.
D3-46 215.3179 52.9212 0.38 2.
D3-47 215.3751 52.3971 0.90 2.
D3-48 215.4052 52.3004 0.83 2.
D3-49 215.4089 52.4817 0.55 2.
D3-50 215.4286 52.4974 0.95 2.
D3-51 215.4299 52.4721 0.15 2.
D3-52 215.4688 52.4534 0.85 3.
D3-53 215.4730 52.2836 0.32 2.
D3-54 215.5046 52.2585 1.15 2.
D3-55 215.5086 52.2857 0.55 2.

Table .2: continued.

Id	$\alpha$	$\delta$	Z	$\sigma_{\scriptscriptstyle S}$
D3-56	215.5134	52.8225	0.92	2.
D3-57	215.5195	52.2631	1.30	2.
D3-58	215.5257	52.7045	0.35	2.
D3-59	215.5301	52.8603	0.75	2.
D3-60	215.5363	52.6843	1.00	2.
D3-61	215.5452	52.9787	1.38	2.
D3-62	215.5509	53.0244	1.15	2.
D3-63	215.5692	52.9487	0.70	2.
D3-64	215.5986	52.8094	0.50	3.

Table .3: Same as Table .1 for the D4 CFHTLS field.

Id	α	δ	Z	$\sigma_{S}$
D4- 1	333.4241	-18.0281	0.50	3.
D4- 2	333.4323	-17.8874	1.15	2.
D4- 3	333.4707	-17.3199	0.65	2.
D4- 4	333.4883	-17.8538	1.27	2.
D4- 5	333.4921	-18.1523	0.60	3.
D4- 6	333.5163	-17.4678	0.90	2.
D4- 7	333.5186	-17.3119	0.15	2.
D4- 8	333.5498	-17.6376	1.40	2.
D4- 9	333.5702	-17.3997	1.38	2.
D4-10	333.5875	-17.4011	1.20	2.
D4-10 D4-11	333.5992	-17.4611	0.32	3.
D4-12	333.6149	-18.1523	0.85	2.
D4-13	333.6202	-17.9111	1.30	2.
D4-14	333.7466	-17.8600	0.38	4.
D4-15	333.7705	-17.5679	0.85	2.
D4-16	333.7722	-18.0837	0.85	5.
D4-17	333.7782	-17.4350	1.18	2.
D4-18	333.8042	-17.4314	0.73	2.
D4-19	333.8376	-17.3768	1.07	2.
D4-20	333.8589	-18.0563	0.40	5.
D4-21	333.8920	-17.7892	0.42	3.
D4-22	333.9007	-17.8214	1.40	2.
D4-23	333.9324	-17.8020	1.25	2.
D4-24	333.9566	-17.3714	1.30	3.
D4-25	333.9917	-17.6720	0.95	2.
D4-26	333.9981	-17.8181	0.60	2.
D4-27	334.0089	-18.0658	0.30	3.
D4-28	334.0435	-18.0834	0.50	4.
D4-29	334.0461	-17.8109	0.88	4.
D4-30	334.0533	-18.0556	0.85	2.
D4-31	334.0782	-18.0761	0.65	2.
D4-32	334.0915	-17.7177	0.70	2.
D4-33	334.0994	-17.3820	1.40	2.
D4-34	334.1175	-17.6372	1.30	2.
D4-35	334.1234	-17.4064	0.50	2.
D4-36	334.1329	-17.8166	0.53	2.
D4-37	334.1588	-17.5309	0.65	2.
D4-38	334.1748	-17.3305	1.18	2.
D4-39	334.2061	-17.6196	1.05	3.
D4-39 D4-40	334.2001	-17.0190	0.20	3. 4.
D4-40 D4-41	334.2252	-17.4103	0.20	2.
D4-41 D4-42		-18.1200		
D4-42 D4-43	334.2310		0.83	2.
	334.2498	-17.8963	0.20	2.
D4-44	334.2632	-17.8097	0.58	2.
D4-45	334.2813	-17.3120	1.25	2.
D4-46	334.2922	-18.0082	0.65	2.
D4-47	334.3143	-17.9242	0.88	2.

Table .4: Same as Table .1 for the W1 CFHTLS field.

Id	α	δ	Z	$\sigma_c$
W1- 1	33.1280	-5.5454	0.32	$\frac{\sigma_S}{6}$
W1-2	33.1363	-3.9767	0.57	6.
W1-3	33.1392	-4.3235	0.75	6.
W1-4	33.1402	-3.9087	1.07	6.
W1-5	33.1512	-3.9950	0.90	6.
W1-6	33.1601	-4.1575	0.60	6.
W1-7	33.1720	-4.4264	1.00	6.
W1-8	33.1771	-4.9606	0.55	6.
W1-9	33.2018	-3.8355	0.42	6.
W1-10	33.2070	-4.2717	1.10	6.
W1- 11	33.2296	-5.0912	1.05	3.
W1- 12	33.2332	-5.0051	0.70	2.
W1- 13	33.2429	-4.1829	0.95	6.
W1- 14	33.2785	-4.5604	0.93	6.
W1- 14 W1- 15	33.2842	-4.0523	0.47	6.
W1- 15 W1- 16				
	33.3019	-4.7842	0.63	2.
W1- 17	33.3092	-4.1468	0.65	6.
W1- 18	33.3095	-4.0492	0.82	6.
W1- 19	33.3143	-5.0656	0.80	3.
W1- 20	33.3267	-5.1936	0.80	2.
W1-21	33.3535	-3.9739	1.10	6.
W1-22	33.3554	-5.1947	0.43	6.
W1-23	33.3564	-5.3128	1.10	2.
W1- 24	33.3664	-5.5470	0.75	2.
W1- 25	33.3897	-4.7585	1.00	5.
W1- 26	33.3915	-5.4001	0.60	2.
W1- 27	33.4111	-5.3142	0.72	5.
W1-28	33.4288	-4.2318	1.05	6.
W1- 28 W1- 29	33.4311			
		-5.4041	0.47	2.
W1- 30	33.4356	-5.3350	1.00	3.
W1- 31	33.4515	-4.2821	0.63	6.
W1- 32	33.4692	-3.9296	0.97	6.
W1-33	33.4866	-5.1748	0.82	3.
W1- 34	33.4884	-3.9321	0.45	6.
W1-35	33.4956	-4.1055	0.65	6.
W1-36	33.4997	-4.2366	1.10	6.
W1-37	33.5177	-3.8830	0.55	6.
W1-38	33.5280	-5.5659	0.45	6.
W1- 39	33.5766	-4.4028	0.43	6.
W1-40	33.5772	-5.0261	0.50	6.
W1-41	33.5847	-5.0190	1.05	3.
W1-41 W1-42	33.5935	-4.8753	1.05	2.
W1- 42 W1- 43			1.10	
	33.5993	-5.2857		3.
W1- 44	33.6025	-4.9443	0.28	2.
W1- 45	33.6058	-4.7919	1.00	4.
W1-46	33.6268	-4.8344	0.70	2.
W1- 47	33.6409	-5.0657	0.82	3.
W1-48	33.6529	-5.5203	1.00	2.
W1-49	33.6696	-4.2455	1.00	6.
	33.6713	-4.8259	0.85	2.
W1-50	55.0715			
W1- 50 W1- 51	33.6937	-4.1049	0.43	6.
W1-51	33.6937			
W1- 51 W1- 52	33.6937 33.7005	-4.0753	1.10	6.
W1-51	33.6937			

Table .4: continued.

MI					
W1- 57         33.7551         -5.4667         0.70         2.           W1- 58         33.7622         -4.6161         0.34         6.           W1- 59         33.7727         -3.8135         0.81         6.           W1- 60         33.7751         -5.3927         1.10         2.           W1- 61         33.7717         -3.9668         0.55         6.           W1- 63         33.8173         -5.1546         0.70         3.           W1- 63         33.8173         -5.1546         0.70         3.           W1- 64         33.8324         -4.1596         0.95         6.           W1- 65         33.8459         -4.8929         1.10         2.           W1- 67         33.8768         -4.8811         0.85         2.           W1- 68         33.9006         -5.5385         0.28         4.           W1- 70         33.9984         -4.3830         0.40         6.           W1- 73         33.9117         -4.5601         0.70         6.           W1- 73         33.9241         -4.3518         1.00         6.           W1- 73         33.9245         -4.7252         0.63         2. <t< th=""><th></th><th></th><th></th><th></th><th></th></t<>					
W1- 58         33.7622         -4.6161         0.34         6.           W1- 59         33.7727         -3.8135         0.81         6.           W1- 60         33.7751         -5.3927         1.10         2.           W1- 61         33.7774         -3.9668         0.55         6.           W1- 62         33.7817         -5.0682         0.80         4.           W1- 63         33.8173         -5.1546         0.70         3.           W1- 64         33.8324         -4.1596         0.95         6.           W1- 65         33.8559         -4.8538         0.60         4.           W1- 67         33.8768         -4.8811         0.85         2.           W1- 69         33.9006         -5.5385         0.28         4.           W1- 70         33.9998         -4.3830         0.40         6.           W1- 73         33.9117         -4.5601         0.70         6.           W1- 73         33.9210         -5.3524         0.85         2.           W1- 74         33.9335         -4.0793         1.07         6.           W1- 75         33.9445         -4.5742         0.88         6. <t< td=""><td></td><td></td><td></td><td></td><td></td></t<>					
W1- 59         33.7727         -3.8135         0.81         6.           W1- 60         33.7751         -5.3927         1.10         2.           W1- 61         33.7774         -3.9668         0.55         6.           W1- 62         33.7817         -5.0682         0.80         4.           W1- 63         33.8173         -5.1546         0.70         3.           W1- 64         33.8324         -4.1596         0.95         6.           W1- 65         33.8459         -4.8538         0.60         4.           W1- 66         33.8768         -4.8811         0.85         2.           W1- 67         33.8768         -4.8811         0.85         2.           W1- 69         33.9006         -5.5385         0.28         4.           W1- 70         33.9998         -4.3830         0.40         6.           W1- 71         33.9117         -4.5601         0.70         6.           W1- 72         33.9184         -3.8614         0.57         6.           W1- 73         33.9241         -4.3518         1.00         6.           W1- 75         33.9445         -4.7252         0.63         2. <t< td=""><td></td><td></td><td></td><td></td><td></td></t<>					
W1- 60         33.7751         -5.3927         1.10         2.           W1- 61         33.7774         -3.9668         0.55         6.           W1- 62         33.7817         -5.0682         0.80         4.           W1- 63         33.8173         -5.1546         0.70         3.           W1- 64         33.8324         -4.1596         0.95         6.           W1- 65         33.8459         -4.8538         0.60         4.           W1- 67         33.8768         -4.8811         0.85         2.           W1- 68         33.9006         -5.5385         0.28         4.           W1- 69         33.9009         -4.0381         0.40         6.           W1- 70         33.9098         -4.3830         0.40         6.           W1- 71         33.9117         -4.5601         0.70         6.           W1- 72         33.9184         -3.8614         0.57         6.           W1- 73         33.9210         -5.3524         0.85         2.           W1- 74         33.9335         -4.0793         1.07         6.           W1- 75         33.9445         -4.7252         0.63         2. <t< td=""><td></td><td></td><td></td><td></td><td></td></t<>					
W1- 61         33.7774         -3.9668         0.55         6.           W1- 62         33.7817         -5.0682         0.80         4.           W1- 63         33.8173         -5.1546         0.70         3.           W1- 64         33.8324         -4.1596         0.95         6.           W1- 65         33.8459         -4.8538         0.60         4.           W1- 66         33.8559         -4.8929         1.10         2.           W1- 67         33.8768         -4.8811         0.85         2.           W1- 68         33.9006         -5.5385         0.28         4.           W1- 69         33.9009         -4.0381         0.40         6.           W1- 70         33.998         -4.3830         0.40         6.           W1- 71         33.9117         -4.5601         0.70         6.           W1- 73         33.9210         -5.3524         0.85         2.           W1- 74         33.9924         -4.3518         1.00         6.           W1- 75         33.9335         -4.7722         0.63         2.           W1- 78         33.9539         -4.2146         0.34         6. <td< td=""><td></td><td></td><td></td><td></td><td></td></td<>					
W1- 62         33.7817         -5.0682         0.80         4.           W1- 63         33.8173         -5.1546         0.70         3.           W1- 64         33.8324         -4.1596         0.95         6.           W1- 65         33.8459         -4.8538         0.60         4.           W1- 66         33.8559         -4.8929         1.10         2.           W1- 67         33.8768         -4.8811         0.85         2.           W1- 68         33.9006         -5.5385         0.28         4.           W1- 69         33.9009         -4.0381         0.40         6.           W1- 70         33.998         -4.3830         0.40         6.           W1- 71         33.9117         -4.5601         0.70         6.           W1- 73         33.9210         -5.3524         0.85         2.           W1- 74         33.9241         -4.3518         1.00         6.           W1- 75         33.9445         -4.74252         0.63         2.           W1- 78         33.9533         -4.7252         0.63         2.           W1- 79         33.9539         -4.2146         0.34         6. <t< td=""><td></td><td></td><td></td><td></td><td></td></t<>					
W1- 63         33.8173         -5.1546         0.70         3.           W1- 64         33.8324         -4.1596         0.95         6.           W1- 65         33.8459         -4.8538         0.60         4.           W1- 67         33.8768         -4.8811         0.85         2.           W1- 68         33.9006         -5.5385         0.28         4.           W1- 69         33.9009         -4.0381         0.40         6.           W1- 70         33.9098         -4.3830         0.40         6.           W1- 71         33.9117         -4.5601         0.70         6.           W1- 72         33.9184         -3.8614         0.57         6.           W1- 73         33.9210         -5.3524         0.85         2.           W1- 74         33.9241         -4.3518         1.00         6.           W1- 75         33.9445         -4.7252         0.63         2.           W1- 78         33.9513         -3.8907         1.10         6.           W1- 79         33.9539         -4.2146         0.34         6.           W1- 83         34.0775         -3.8753         1.10         4. <t< td=""><td></td><td></td><td></td><td></td><td></td></t<>					
W1- 64         33.8324         -4.1596         0.95         6.           W1- 65         33.8459         -4.8538         0.60         4.           W1- 66         33.8559         -4.8929         1.10         2.           W1- 67         33.8768         -4.8811         0.85         2.           W1- 68         33.9006         -5.5385         0.28         4.           W1- 69         33.9009         -4.0381         0.40         6.           W1- 70         33.9098         -4.3830         0.40         6.           W1- 71         33.9117         -4.5601         0.70         6.           W1- 72         33.9184         -3.8614         0.57         6.           W1- 73         33.9210         -5.3524         0.85         2.           W1- 74         33.9241         -4.3518         1.00         6.           W1- 75         33.9355         -4.0793         1.07         6.           W1- 78         33.9513         -3.8907         1.10         6.           W1- 79         33.9539         -4.2146         0.34         6.           W1- 80         34.0575         -4.1053         1.10         4. <t< td=""><td></td><td></td><td></td><td></td><td></td></t<>					
W1- 65         33.8459         -4.8538         0.60         4.           W1- 66         33.8559         -4.8929         1.10         2.           W1- 67         33.8768         -4.8811         0.85         2.           W1- 68         33.9006         -5.5385         0.28         4.           W1- 69         33.9009         -4.0381         0.40         6.           W1- 70         33.9098         -4.3830         0.40         6.           W1- 71         33.9117         -4.5601         0.70         6.           W1- 72         33.9184         -3.8614         0.57         6.           W1- 73         33.9210         -5.3524         0.85         2.           W1- 74         33.9241         -4.3518         1.00         6.           W1- 75         33.9268         -4.5742         0.88         6.           W1- 77         33.9445         -4.7252         0.63         2.           W1- 78         33.9539         -4.2146         0.34         6.           W1- 80         34.0575         -4.1053         1.10         4.           W1- 81         34.0775         -6.5127         0.40         2. <t< td=""><td></td><td></td><td></td><td></td><td></td></t<>					
W1- 66         33.8559         -4.8929         1.10         2.           W1- 67         33.8768         -4.8811         0.85         2.           W1- 68         33.9006         -5.5385         0.28         4.           W1- 69         33.9009         -4.0381         0.40         6.           W1- 70         33.9098         -4.3830         0.40         6.           W1- 71         33.9117         -4.5601         0.70         6.           W1- 72         33.9184         -3.8614         0.57         6.           W1- 73         33.9210         -5.3524         0.85         2.           W1- 74         33.9241         -4.3518         1.00         6.           W1- 75         33.9268         -4.5742         0.88         6.           W1- 76         33.9335         -4.0793         1.07         6.           W1- 77         33.9445         -4.7252         0.63         2.           W1- 78         33.9539         -4.2146         0.34         6.           W1- 80         34.0775         -3.8753         1.10         4.           W1- 81         34.0775         -6.5127         0.40         2. <t< td=""><td></td><td></td><td></td><td></td><td></td></t<>					
W1- 67         33.8768         -4.8811         0.85         2.           W1- 68         33.9006         -5.5385         0.28         4.           W1- 69         33.9009         -4.0381         0.40         6.           W1- 70         33.9098         -4.3830         0.40         6.           W1- 71         33.9117         -4.5601         0.70         6.           W1- 72         33.9184         -3.8614         0.57         6.           W1- 73         33.9210         -5.3524         0.85         2.           W1- 74         33.9241         -4.3518         1.00         6.           W1- 75         33.9268         -4.5742         0.88         6.           W1- 76         33.9335         -4.0793         1.07         6.           W1- 77         33.9445         -4.7252         0.63         2.           W1- 78         33.9513         -3.8907         1.10         6.           W1- 79         33.9539         -4.2146         0.34         6.           W1- 80         34.0575         -4.1053         1.10         4.           W1- 81         34.0775         -3.8753         1.10         4. <t< td=""><td></td><td></td><td></td><td></td><td></td></t<>					
W1- 68         33.9006         -5.5385         0.28         4.           W1- 69         33.9009         -4.0381         0.40         6.           W1- 70         33.9098         -4.3830         0.40         6.           W1- 71         33.9117         -4.5601         0.70         6.           W1- 72         33.9184         -3.8614         0.57         6.           W1- 73         33.9210         -5.3524         0.85         2.           W1- 74         33.9241         -4.3518         1.00         6.           W1- 75         33.9268         -4.5742         0.88         6.           W1- 76         33.9335         -4.0793         1.07         6.           W1- 77         33.9445         -4.7252         0.63         2.           W1- 78         33.9513         -3.8907         1.10         6.           W1- 79         33.9539         -4.2146         0.34         6.           W1- 80         34.0575         -4.1053         1.10         4.           W1- 81         34.0775         -3.8753         1.10         6.           W1- 82         34.0775         -6.5127         0.40         2. <t< td=""><td></td><td></td><td></td><td></td><td></td></t<>					
W1- 69         33.9009         -4.0381         0.40         6.           W1- 70         33.9098         -4.3830         0.40         6.           W1- 71         33.9117         -4.5601         0.70         6.           W1- 72         33.9184         -3.8614         0.57         6.           W1- 73         33.9210         -5.3524         0.85         2.           W1- 74         33.9241         -4.3518         1.00         6.           W1- 75         33.9268         -4.5742         0.88         6.           W1- 76         33.9335         -4.0793         1.07         6.           W1- 77         33.9445         -4.7252         0.63         2.           W1- 78         33.9539         -4.2146         0.34         6.           W1- 80         34.0575         -4.1053         1.10         4.           W1- 81         34.0775         -3.8753         1.10         6.           W1- 82         34.0775         -6.5127         0.40         2.           W1- 83         34.0804         -4.8076         0.55         4.           W1- 84         34.0885         -6.0809         0.77         3. <t< td=""><td></td><td></td><td></td><td></td><td></td></t<>					
W1- 70       33.9098       -4.3830       0.40       6.         W1- 71       33.9117       -4.5601       0.70       6.         W1- 72       33.9184       -3.8614       0.57       6.         W1- 73       33.9210       -5.3524       0.85       2.         W1- 74       33.9241       -4.3518       1.00       6.         W1- 75       33.9268       -4.5742       0.88       6.         W1- 76       33.9335       -4.0793       1.07       6.         W1- 77       33.9445       -4.7252       0.63       2.         W1- 78       33.9539       -4.2146       0.34       6.         W1- 80       34.0575       -4.1053       1.10       4.         W1- 81       34.0775       -3.8753       1.10       6.         W1- 82       34.0775       -6.5127       0.40       2.         W1- 83       34.0804       -4.8076       0.55       4.         W1- 84       34.0885       -6.0809       0.77       3.         W1- 85       34.1056       -5.4381       0.30       2.         W1- 87       34.1228       -5.9869       0.47       6.         W1- 88					
W1- 71       33.9117       -4.5601       0.70       6.         W1- 72       33.9184       -3.8614       0.57       6.         W1- 73       33.9210       -5.3524       0.85       2.         W1- 74       33.9241       -4.3518       1.00       6.         W1- 75       33.9268       -4.5742       0.88       6.         W1- 76       33.9335       -4.0793       1.07       6.         W1- 77       33.9445       -4.7252       0.63       2.         W1- 78       33.9539       -4.2146       0.34       6.         W1- 80       34.0575       -4.1053       1.10       4.         W1- 81       34.0775       -3.8753       1.10       6.         W1- 82       34.0775       -6.5127       0.40       2.         W1- 83       34.0804       -4.8076       0.55       4.         W1- 84       34.0885       -6.0809       0.77       3.         W1- 85       34.1056       -5.4381       0.30       2.         W1- 87       34.1228       -5.9869       0.47       6.         W1- 89       34.1277       -5.7875       1.07       3.         W1- 90					
W1- 72       33.9184       -3.8614       0.57       6.         W1- 73       33.9210       -5.3524       0.85       2.         W1- 74       33.9241       -4.3518       1.00       6.         W1- 75       33.9268       -4.5742       0.88       6.         W1- 76       33.9335       -4.0793       1.07       6.         W1- 77       33.9445       -4.7252       0.63       2.         W1- 78       33.9539       -4.2146       0.34       6.         W1- 80       34.0575       -4.1053       1.10       4.         W1- 81       34.0775       -3.8753       1.10       6.         W1- 82       34.0775       -6.5127       0.40       2.         W1- 83       34.0804       -4.8076       0.55       4.         W1- 84       34.0885       -6.0809       0.77       3.         W1- 85       34.1056       -5.4381       0.30       2.         W1- 86       34.1228       -5.9869       0.47       6.         W1- 87       34.1229       -5.7875       1.07       3.         W1- 90       34.1290       -6.2357       0.90       3.         W1- 91					
W1- 73       33.9210       -5.3524       0.85       2.         W1- 74       33.9241       -4.3518       1.00       6.         W1- 75       33.9268       -4.5742       0.88       6.         W1- 76       33.9335       -4.0793       1.07       6.         W1- 77       33.9445       -4.7252       0.63       2.         W1- 78       33.9513       -3.8907       1.10       6.         W1- 80       34.0575       -4.1053       1.10       4.         W1- 81       34.0775       -3.8753       1.10       6.         W1- 82       34.0775       -6.5127       0.40       2.         W1- 83       34.0804       -4.8076       0.55       4.         W1- 84       34.0885       -6.0809       0.77       3.         W1- 85       34.1056       -5.4381       0.30       2.         W1- 87       34.1228       -5.9869       0.47       6.         W1- 88       34.1277       -5.7875       1.07       3.         W1- 90       34.1290       -6.2357       0.90       3.         W1- 91       34.1293       -5.4889       0.68       2.         W1- 92					
W1- 74       33.9241       -4.3518       1.00       6.         W1- 75       33.9268       -4.5742       0.88       6.         W1- 76       33.9335       -4.0793       1.07       6.         W1- 77       33.9445       -4.7252       0.63       2.         W1- 78       33.9513       -3.8907       1.10       6.         W1- 79       33.9539       -4.2146       0.34       6.         W1- 80       34.0575       -4.1053       1.10       4.         W1- 81       34.0775       -3.8753       1.10       6.         W1- 82       34.0775       -6.5127       0.40       2.         W1- 83       34.0804       -4.8076       0.55       4.         W1- 84       34.0885       -6.0809       0.77       3.         W1- 85       34.1069       -4.9949       0.85       2.         W1- 87       34.1228       -5.9869       0.47       6.         W1- 88       34.1277       -5.7875       1.07       3.         W1- 90       34.1290       -6.2357       0.90       3.         W1- 91       34.1293       -5.4889       0.68       2.         W1- 92					
W1- 75       33.9268       -4.5742       0.88       6.         W1- 76       33.9335       -4.0793       1.07       6.         W1- 77       33.9445       -4.7252       0.63       2.         W1- 78       33.9513       -3.8907       1.10       6.         W1- 79       33.9539       -4.2146       0.34       6.         W1- 80       34.0575       -4.1053       1.10       4.         W1- 81       34.0775       -3.8753       1.10       6.         W1- 82       34.0775       -6.5127       0.40       2.         W1- 83       34.0804       -4.8076       0.55       4.         W1- 84       34.0885       -6.0809       0.77       3.         W1- 85       34.1056       -5.4381       0.30       2.         W1- 86       34.1069       -4.9949       0.85       2.         W1- 87       34.1228       -5.9869       0.47       6.         W1- 88       34.1277       -5.7875       1.07       3.         W1- 90       34.1290       -6.2357       0.90       3.         W1- 91       34.1338       -3.9501       0.40       4.         W1- 93					
W1- 76       33.9335       -4.0793       1.07       6.         W1- 77       33.9445       -4.7252       0.63       2.         W1- 78       33.9513       -3.8907       1.10       6.         W1- 79       33.9539       -4.2146       0.34       6.         W1- 80       34.0575       -4.1053       1.10       4.         W1- 81       34.0775       -3.8753       1.10       6.         W1- 82       34.0775       -6.5127       0.40       2.         W1- 83       34.0804       -4.8076       0.55       4.         W1- 84       34.0885       -6.0809       0.77       3.         W1- 85       34.1056       -5.4381       0.30       2.         W1- 86       34.1069       -4.9949       0.85       2.         W1- 87       34.1228       -5.9869       0.47       6.         W1- 88       34.1277       -5.7875       1.07       3.         W1- 90       34.1290       -6.2357       0.90       3.         W1- 91       34.1338       -3.9501       0.40       4.         W1- 93       34.1451       -6.3026       0.50       6.         W1- 94					
W1- 77       33.9445       -4.7252       0.63       2.         W1- 78       33.9513       -3.8907       1.10       6.         W1- 79       33.9539       -4.2146       0.34       6.         W1- 80       34.0575       -4.1053       1.10       4.         W1- 81       34.0775       -3.8753       1.10       6.         W1- 82       34.0775       -6.5127       0.40       2.         W1- 83       34.0804       -4.8076       0.55       4.         W1- 84       34.0885       -6.0809       0.77       3.         W1- 85       34.1056       -5.4381       0.30       2.         W1- 86       34.1069       -4.9949       0.85       2.         W1- 87       34.1228       -5.9869       0.47       6.         W1- 88       34.1252       -5.9409       0.82       2.         W1- 89       34.1277       -5.7875       1.07       3.         W1- 91       34.1290       -6.2357       0.90       3.         W1- 92       34.1338       -3.9501       0.40       4.         W1- 93       34.1451       -4.0622       0.85       3.         W1- 94					
W1- 78       33.9513       -3.8907       1.10       6.         W1- 79       33.9539       -4.2146       0.34       6.         W1- 80       34.0575       -4.1053       1.10       4.         W1- 81       34.0775       -3.8753       1.10       6.         W1- 82       34.0775       -6.5127       0.40       2.         W1- 83       34.0804       -4.8076       0.55       4.         W1- 84       34.0885       -6.0809       0.77       3.         W1- 85       34.1056       -5.4381       0.30       2.         W1- 86       34.1069       -4.9949       0.85       2.         W1- 87       34.1228       -5.9869       0.47       6.         W1- 88       34.1252       -5.9409       0.82       2.         W1- 89       34.1277       -5.7875       1.07       3.         W1- 90       34.1290       -6.2357       0.90       3.         W1- 91       34.1233       -3.9501       0.40       4.         W1- 93       34.1431       -4.0622       0.85       3.         W1- 94       34.1454       -6.3026       0.50       6.         W1- 95					
W1- 79       33.9539       -4.2146       0.34       6.         W1- 80       34.0575       -4.1053       1.10       4.         W1- 81       34.0775       -3.8753       1.10       6.         W1- 82       34.0775       -6.5127       0.40       2.         W1- 83       34.0804       -4.8076       0.55       4.         W1- 84       34.0885       -6.0809       0.77       3.         W1- 85       34.1056       -5.4381       0.30       2.         W1- 86       34.1069       -4.9949       0.85       2.         W1- 87       34.1228       -5.9869       0.47       6.         W1- 88       34.1252       -5.9409       0.82       2.         W1- 89       34.1277       -5.7875       1.07       3.         W1- 90       34.1290       -6.2357       0.90       3.         W1- 91       34.1293       -5.4889       0.68       2.         W1- 92       34.1338       -3.9501       0.40       4.         W1- 93       34.1454       -6.3026       0.50       6.         W1- 95       34.1692       -4.7383       0.30       2.         W1- 96					
W1- 80       34.0575       -4.1053       1.10       4.         W1- 81       34.0775       -3.8753       1.10       6.         W1- 82       34.0775       -6.5127       0.40       2.         W1- 83       34.0804       -4.8076       0.55       4.         W1- 84       34.0885       -6.0809       0.77       3.         W1- 85       34.1056       -5.4381       0.30       2.         W1- 86       34.1069       -4.9949       0.85       2.         W1- 87       34.1228       -5.9869       0.47       6.         W1- 88       34.1252       -5.9409       0.82       2.         W1- 89       34.1277       -5.7875       1.07       3.         W1- 90       34.1290       -6.2357       0.90       3.         W1- 91       34.1293       -5.4889       0.68       2.         W1- 92       34.1338       -3.9501       0.40       4.         W1- 93       34.1454       -6.3026       0.50       6.         W1- 95       34.1692       -4.7383       0.30       2.         W1- 96       34.1707       -3.9844       0.65       3.         W1- 99					
W1- 81       34.0775       -3.8753       1.10       6.         W1- 82       34.0775       -6.5127       0.40       2.         W1- 83       34.0804       -4.8076       0.55       4.         W1- 84       34.0885       -6.0809       0.77       3.         W1- 85       34.1056       -5.4381       0.30       2.         W1- 86       34.1069       -4.9949       0.85       2.         W1- 87       34.1228       -5.9869       0.47       6.         W1- 88       34.1252       -5.9409       0.82       2.         W1- 89       34.1277       -5.7875       1.07       3.         W1- 90       34.1290       -6.2357       0.90       3.         W1- 91       34.1293       -5.4889       0.68       2.         W1- 92       34.1338       -3.9501       0.40       4.         W1- 93       34.1431       -4.0622       0.85       3.         W1- 94       34.1454       -6.3026       0.50       6.         W1- 95       34.1692       -4.7383       0.30       2.         W1- 96       34.1707       -3.9844       0.65       3.         W1- 99					
W1- 82       34.0775       -6.5127       0.40       2.         W1- 83       34.0804       -4.8076       0.55       4.         W1- 84       34.0885       -6.0809       0.77       3.         W1- 85       34.1056       -5.4381       0.30       2.         W1- 86       34.1069       -4.9949       0.85       2.         W1- 87       34.1228       -5.9869       0.47       6.         W1- 88       34.1277       -5.7875       1.07       3.         W1- 90       34.1290       -6.2357       0.90       3.         W1- 91       34.1293       -5.4889       0.68       2.         W1- 92       34.1338       -3.9501       0.40       4.         W1- 93       34.1431       -4.0622       0.85       3.         W1- 94       34.1454       -6.3026       0.50       6.         W1- 95       34.1692       -4.7383       0.30       2.         W1- 96       34.1707       -3.9844       0.65       3.         W1- 97       34.1882       -3.9599       0.95       4.         W1- 98       34.2174       -4.7230       0.15       3.         W1- 100					
W1- 83       34.0804       -4.8076       0.55       4.         W1- 84       34.0885       -6.0809       0.77       3.         W1- 85       34.1056       -5.4381       0.30       2.         W1- 86       34.1069       -4.9949       0.85       2.         W1- 87       34.1228       -5.9869       0.47       6.         W1- 88       34.1252       -5.9409       0.82       2.         W1- 89       34.1277       -5.7875       1.07       3.         W1- 90       34.1290       -6.2357       0.90       3.         W1- 91       34.1293       -5.4889       0.68       2.         W1- 92       34.1338       -3.9501       0.40       4.         W1- 93       34.1431       -4.0622       0.85       3.         W1- 94       34.1692       -4.7383       0.30       2.         W1- 95       34.1692       -4.7383       0.30       2.         W1- 96       34.1707       -3.9844       0.65       3.         W1- 97       34.1882       -3.9599       0.95       4.         W1- 98       34.2174       -4.7230       0.15       3.         W1- 10					
W1- 84       34.0885       -6.0809       0.77       3.         W1- 85       34.1056       -5.4381       0.30       2.         W1- 86       34.1069       -4.9949       0.85       2.         W1- 87       34.1228       -5.9869       0.47       6.         W1- 88       34.1252       -5.9409       0.82       2.         W1- 89       34.1277       -5.7875       1.07       3.         W1- 90       34.1290       -6.2357       0.90       3.         W1- 91       34.1293       -5.4889       0.68       2.         W1- 92       34.1338       -3.9501       0.40       4.         W1- 93       34.1431       -4.0622       0.85       3.         W1- 94       34.1454       -6.3026       0.50       6.         W1- 95       34.1692       -4.7383       0.30       2.         W1- 96       34.1707       -3.9844       0.65       3.         W1- 97       34.1882       -3.9599       0.95       4.         W1- 99       34.2174       -4.7230       0.15       3.         W1- 100       34.2296       -4.9823       0.98       3.         W1-101					
W1- 85       34.1056       -5.4381       0.30       2.         W1- 86       34.1069       -4.9949       0.85       2.         W1- 87       34.1228       -5.9869       0.47       6.         W1- 88       34.1252       -5.9409       0.82       2.         W1- 89       34.1277       -5.7875       1.07       3.         W1- 90       34.1290       -6.2357       0.90       3.         W1- 91       34.1293       -5.4889       0.68       2.         W1- 92       34.1338       -3.9501       0.40       4.         W1- 93       34.1431       -4.0622       0.85       3.         W1- 94       34.1454       -6.3026       0.50       6.         W1- 95       34.1692       -4.7383       0.30       2.         W1- 96       34.1707       -3.9844       0.65       3.         W1- 97       34.1882       -3.9599       0.95       4.         W1- 98       34.1994       -5.0378       0.40       5.         W1- 99       34.2174       -4.7230       0.15       3.         W1- 101       34.2345       -4.3798       1.02       2.         W1- 102					
W1- 86       34.1069       -4.9949       0.85       2.         W1- 87       34.1228       -5.9869       0.47       6.         W1- 88       34.1252       -5.9409       0.82       2.         W1- 89       34.1277       -5.7875       1.07       3.         W1- 90       34.1290       -6.2357       0.90       3.         W1- 91       34.1293       -5.4889       0.68       2.         W1- 92       34.1338       -3.9501       0.40       4.         W1- 93       34.1431       -4.0622       0.85       3.         W1- 94       34.1454       -6.3026       0.50       6.         W1- 95       34.1692       -4.7383       0.30       2.         W1- 96       34.1707       -3.9844       0.65       3.         W1- 97       34.1882       -3.9599       0.95       4.         W1- 98       34.1994       -5.0378       0.40       5.         W1- 99       34.2174       -4.7230       0.15       3.         W1- 101       34.2296       -4.9823       0.98       3.         W1-102       34.2445       -3.7907       0.55       3.         W1-103					
W1- 87       34.1228       -5.9869       0.47       6.         W1- 88       34.1252       -5.9409       0.82       2.         W1- 89       34.1277       -5.7875       1.07       3.         W1- 90       34.1290       -6.2357       0.90       3.         W1- 91       34.1293       -5.4889       0.68       2.         W1- 92       34.1338       -3.9501       0.40       4.         W1- 93       34.1431       -4.0622       0.85       3.         W1- 94       34.1454       -6.3026       0.50       6.         W1- 95       34.1692       -4.7383       0.30       2.         W1- 96       34.1707       -3.9844       0.65       3.         W1- 97       34.1882       -3.9599       0.95       4.         W1- 98       34.1994       -5.0378       0.40       5.         W1- 99       34.2174       -4.7230       0.15       3.         W1-101       34.2345       -4.3798       1.02       2.         W1-102       34.2441       -4.4784       0.77       2.         W1-103       34.2548       -5.1998       1.00       2.         W1-104					
W1- 88         34.1252         -5.9409         0.82         2.           W1- 89         34.1277         -5.7875         1.07         3.           W1- 90         34.1290         -6.2357         0.90         3.           W1- 91         34.1293         -5.4889         0.68         2.           W1- 92         34.1338         -3.9501         0.40         4.           W1- 93         34.1431         -4.0622         0.85         3.           W1- 94         34.1454         -6.3026         0.50         6.           W1- 95         34.1692         -4.7383         0.30         2.           W1- 96         34.1707         -3.9844         0.65         3.           W1- 97         34.1882         -3.9599         0.95         4.           W1- 98         34.1994         -5.0378         0.40         5.           W1- 99         34.2174         -4.7230         0.15         3.           W1-101         34.2345         -4.3798         1.02         2.           W1-102         34.2421         -4.4784         0.77         2.           W1-103         34.2548         -5.1998         1.00         2. <t< td=""><td></td><td></td><td></td><td></td><td></td></t<>					
W1- 89       34.1277       -5.7875       1.07       3.         W1- 90       34.1290       -6.2357       0.90       3.         W1- 91       34.1293       -5.4889       0.68       2.         W1- 92       34.1338       -3.9501       0.40       4.         W1- 93       34.1431       -4.0622       0.85       3.         W1- 94       34.1454       -6.3026       0.50       6.         W1- 95       34.1692       -4.7383       0.30       2.         W1- 96       34.1707       -3.9844       0.65       3.         W1- 97       34.1882       -3.9599       0.95       4.         W1- 98       34.1994       -5.0378       0.40       5.         W1- 99       34.2174       -4.7230       0.15       3.         W1-100       34.2345       -4.3798       1.02       2.         W1-102       34.2421       -4.4784       0.77       2.         W1-103       34.2445       -3.7907       0.55       3.         W1-104       34.2548       -5.1998       1.00       2.         W1-105       34.2595       -5.8731       0.40       2.         W1-106					
W1- 90       34.1290       -6.2357       0.90       3.         W1- 91       34.1293       -5.4889       0.68       2.         W1- 92       34.1338       -3.9501       0.40       4.         W1- 93       34.1431       -4.0622       0.85       3.         W1- 94       34.1454       -6.3026       0.50       6.         W1- 95       34.1692       -4.7383       0.30       2.         W1- 96       34.1707       -3.9844       0.65       3.         W1- 97       34.1882       -3.9599       0.95       4.         W1- 98       34.1994       -5.0378       0.40       5.         W1- 99       34.2174       -4.7230       0.15       3.         W1-100       34.2296       -4.9823       0.98       3.         W1-101       34.2345       -4.3798       1.02       2.         W1-102       34.2421       -4.4784       0.77       2.         W1-103       34.2545       -5.1998       1.00       2.         W1-104       34.2548       -5.1998       1.00       2.         W1-105       34.2640       -4.2716       1.10       2.         W1-107					
W1- 91       34.1293       -5.4889       0.68       2.         W1- 92       34.1338       -3.9501       0.40       4.         W1- 93       34.1431       -4.0622       0.85       3.         W1- 94       34.1454       -6.3026       0.50       6.         W1- 95       34.1692       -4.7383       0.30       2.         W1- 96       34.1707       -3.9844       0.65       3.         W1- 97       34.1882       -3.9599       0.95       4.         W1- 98       34.1994       -5.0378       0.40       5.         W1- 99       34.2174       -4.7230       0.15       3.         W1-100       34.2296       -4.9823       0.98       3.         W1-101       34.2345       -4.3798       1.02       2.         W1-102       34.2421       -4.4784       0.77       2.         W1-103       34.2548       -5.1998       1.00       2.         W1-104       34.2548       -5.1998       1.00       2.         W1-105       34.2640       -4.2716       1.10       2.         W1-107       34.2661       -4.4491       1.10       2.         W1-108					
W1- 92       34.1338       -3.9501       0.40       4.         W1- 93       34.1431       -4.0622       0.85       3.         W1- 94       34.1454       -6.3026       0.50       6.         W1- 95       34.1692       -4.7383       0.30       2.         W1- 96       34.1707       -3.9844       0.65       3.         W1- 97       34.1882       -3.9599       0.95       4.         W1- 98       34.1994       -5.0378       0.40       5.         W1- 99       34.2174       -4.7230       0.15       3.         W1-101       34.2296       -4.9823       0.98       3.         W1-102       34.2345       -4.3798       1.02       2.         W1-103       34.24421       -4.4784       0.77       2.         W1-103       34.2548       -5.1998       1.00       2.         W1-105       34.2548       -5.1998       1.00       2.         W1-106       34.2640       -4.2716       1.10       2.         W1-107       34.2661       -4.4491       1.10       2.         W1-108       34.2814       -4.2169       0.85       3.         W1-109					
W1- 93       34.1431       -4.0622       0.85       3.         W1- 94       34.1454       -6.3026       0.50       6.         W1- 95       34.1692       -4.7383       0.30       2.         W1- 96       34.1707       -3.9844       0.65       3.         W1- 97       34.1882       -3.9599       0.95       4.         W1- 98       34.1994       -5.0378       0.40       5.         W1- 99       34.2174       -4.7230       0.15       3.         W1-100       34.2296       -4.9823       0.98       3.         W1-101       34.2345       -4.3798       1.02       2.         W1-102       34.2421       -4.4784       0.77       2.         W1-103       34.2445       -3.7907       0.55       3.         W1-104       34.2548       -5.1998       1.00       2.         W1-105       34.2545       -5.8731       0.40       2.         W1-106       34.2640       -4.2716       1.10       2.         W1-107       34.2661       -4.4491       1.10       2.         W1-108       34.2814       -4.2169       0.85       3.         W1-109					
W1- 94       34.1454       -6.3026       0.50       6.         W1- 95       34.1692       -4.7383       0.30       2.         W1- 96       34.1707       -3.9844       0.65       3.         W1- 97       34.1882       -3.9599       0.95       4.         W1- 98       34.1994       -5.0378       0.40       5.         W1- 99       34.2174       -4.7230       0.15       3.         W1-100       34.2296       -4.9823       0.98       3.         W1-101       34.2345       -4.3798       1.02       2.         W1-102       34.2421       -4.4784       0.77       2.         W1-103       34.2445       -3.7907       0.55       3.         W1-104       34.2548       -5.1998       1.00       2.         W1-105       34.2595       -5.8731       0.40       2.         W1-106       34.2640       -4.2716       1.10       2.         W1-107       34.2661       -4.4491       1.10       2.         W1-108       34.2814       -4.2169       0.85       3.         W1-109       34.2882       -4.4518       0.90       2.					
W1- 95       34.1692       -4.7383       0.30       2.         W1- 96       34.1707       -3.9844       0.65       3.         W1- 97       34.1882       -3.9599       0.95       4.         W1- 98       34.1994       -5.0378       0.40       5.         W1- 99       34.2174       -4.7230       0.15       3.         W1-100       34.2296       -4.9823       0.98       3.         W1-101       34.2345       -4.3798       1.02       2.         W1-102       34.2421       -4.4784       0.77       2.         W1-103       34.2445       -3.7907       0.55       3.         W1-104       34.2548       -5.1998       1.00       2.         W1-105       34.2595       -5.8731       0.40       2.         W1-106       34.2640       -4.2716       1.10       2.         W1-107       34.2661       -4.4491       1.10       2.         W1-108       34.2814       -4.2169       0.85       3.         W1-109       34.2882       -4.4518       0.90       2.					
W1- 96       34.1707       -3.9844       0.65       3.         W1- 97       34.1882       -3.9599       0.95       4.         W1- 98       34.1994       -5.0378       0.40       5.         W1- 99       34.2174       -4.7230       0.15       3.         W1-100       34.2296       -4.9823       0.98       3.         W1-101       34.2345       -4.3798       1.02       2.         W1-102       34.2421       -4.4784       0.77       2.         W1-103       34.2445       -3.7907       0.55       3.         W1-104       34.2548       -5.1998       1.00       2.         W1-105       34.2595       -5.8731       0.40       2.         W1-106       34.2640       -4.2716       1.10       2.         W1-107       34.2661       -4.4491       1.10       2.         W1-108       34.2814       -4.2169       0.85       3.         W1-109       34.2882       -4.4518       0.90       2.					
W1- 97       34.1882       -3.9599       0.95       4.         W1- 98       34.1994       -5.0378       0.40       5.         W1- 99       34.2174       -4.7230       0.15       3.         W1-100       34.2296       -4.9823       0.98       3.         W1-101       34.2345       -4.3798       1.02       2.         W1-102       34.2421       -4.4784       0.77       2.         W1-103       34.2445       -3.7907       0.55       3.         W1-104       34.2548       -5.1998       1.00       2.         W1-105       34.2595       -5.8731       0.40       2.         W1-106       34.2640       -4.2716       1.10       2.         W1-107       34.2661       -4.4491       1.10       2.         W1-108       34.2814       -4.2169       0.85       3.         W1-109       34.2882       -4.4518       0.90       2.					
W1- 98       34.1994       -5.0378       0.40       5.         W1- 99       34.2174       -4.7230       0.15       3.         W1-100       34.2296       -4.9823       0.98       3.         W1-101       34.2345       -4.3798       1.02       2.         W1-102       34.2421       -4.4784       0.77       2.         W1-103       34.2445       -3.7907       0.55       3.         W1-104       34.2548       -5.1998       1.00       2.         W1-105       34.2595       -5.8731       0.40       2.         W1-106       34.2640       -4.2716       1.10       2.         W1-107       34.2661       -4.4491       1.10       2.         W1-108       34.2814       -4.2169       0.85       3.         W1-109       34.2882       -4.4518       0.90       2.					
W1- 99       34.2174       -4.7230       0.15       3         W1-100       34.2296       -4.9823       0.98       3         W1-101       34.2345       -4.3798       1.02       2         W1-102       34.2421       -4.4784       0.77       2         W1-103       34.2445       -3.7907       0.55       3         W1-104       34.2548       -5.1998       1.00       2         W1-105       34.2595       -5.8731       0.40       2         W1-106       34.2640       -4.2716       1.10       2         W1-107       34.2661       -4.4491       1.10       2         W1-108       34.2814       -4.2169       0.85       3         W1-109       34.2882       -4.4518       0.90       2					
W1-100       34.2296       -4.9823       0.98       3.         W1-101       34.2345       -4.3798       1.02       2.         W1-102       34.2421       -4.4784       0.77       2.         W1-103       34.2445       -3.7907       0.55       3.         W1-104       34.2548       -5.1998       1.00       2.         W1-105       34.2595       -5.8731       0.40       2.         W1-106       34.2640       -4.2716       1.10       2.         W1-107       34.2661       -4.4491       1.10       2.         W1-108       34.2814       -4.2169       0.85       3.         W1-109       34.2882       -4.4518       0.90       2.					
W1-102       34.2421       -4.4784       0.77       2.         W1-103       34.2445       -3.7907       0.55       3.         W1-104       34.2548       -5.1998       1.00       2.         W1-105       34.2595       -5.8731       0.40       2.         W1-106       34.2640       -4.2716       1.10       2.         W1-107       34.2661       -4.4491       1.10       2.         W1-108       34.2814       -4.2169       0.85       3.         W1-109       34.2882       -4.4518       0.90       2.	W1-100	34.2296	-4.9823		
W1-103       34.2445       -3.7907       0.55       3.         W1-104       34.2548       -5.1998       1.00       2.         W1-105       34.2595       -5.8731       0.40       2.         W1-106       34.2640       -4.2716       1.10       2.         W1-107       34.2661       -4.4491       1.10       2.         W1-108       34.2814       -4.2169       0.85       3.         W1-109       34.2882       -4.4518       0.90       2.	W1-101	34.2345	-4.3798		2.
W1-103       34.2445       -3.7907       0.55       3.         W1-104       34.2548       -5.1998       1.00       2.         W1-105       34.2595       -5.8731       0.40       2.         W1-106       34.2640       -4.2716       1.10       2.         W1-107       34.2661       -4.4491       1.10       2.         W1-108       34.2814       -4.2169       0.85       3.         W1-109       34.2882       -4.4518       0.90       2.	W1-102	34.2421	-4.4784	0.77	2.
W1-105     34.2595     -5.8731     0.40     2.       W1-106     34.2640     -4.2716     1.10     2.       W1-107     34.2661     -4.4491     1.10     2.       W1-108     34.2814     -4.2169     0.85     3.       W1-109     34.2882     -4.4518     0.90     2.	W1-103	34.2445	-3.7907		3.
W1-106     34.2640     -4.2716     1.10     2.       W1-107     34.2661     -4.4491     1.10     2.       W1-108     34.2814     -4.2169     0.85     3.       W1-109     34.2882     -4.4518     0.90     2.	W1-104	34.2548	-5.1998	1.00	
W1-107 34.2661 -4.4491 1.10 2. W1-108 34.2814 -4.2169 0.85 3. W1-109 34.2882 -4.4518 0.90 2.	W1-105	34.2595	-5.8731	0.40	
W1-108 34.2814 -4.2169 0.85 3. W1-109 34.2882 -4.4518 0.90 2.	W1-106	34.2640		1.10	
W1-109 34.2882 -4.4518 0.90 2.					
W1-110 34.2928 -4.0056 0.70 4.					
	W1-110	34.2928	-4.0056	0.70	4.

Table .4: continued.

Id	0/	δ	7	Œ::
W1-111	α 34.2933	-5.8127	0.50	$\frac{\sigma_S}{2}$
W1-111 W1-112	34.2966	-4.8562	1.10	3.
W1-112	34.3064	-4.8831	0.63	2.
W1-113 W1-114	34.3158	-5.8461	1.10	2.
W1-114 W1-115	34.3238	-5.4346	0.60	2.
W1-113 W1-116	34.3481	-3.8583	0.00	2.
W1-110 W1-117	34.3571	-5.6630	0.15	2.
W1-117 W1-118	34.3662	-4.2637	0.45	2.
W1-110 W1-119	34.3676	-4.4420	0.45	2.
W1-119 W1-120	34.3828	-5.2103	0.65	6.
W1-121	34.3921	-5.9389	0.50	2.
W1-121	34.4001	-5.5150	0.85	2.
W1-122 W1-123	34.4003	-4.5730	0.03	2.
W1-123 W1-124	34.4033	-6.4039	1.05	2. 4.
W1-124 W1-125	34.4056	-5.8900	0.85	2.
W1-125 W1-126	34.4161	-3.8944	0.85	5.
W1-120 W1-127			0.23	3. 4.
W1-127 W1-128	34.4249 34.4251	-4.5280 -4.5848	0.50	4. 2.
W1-128 W1-129			0.08	3.
	34.4366	-6.2746		
W1-130	34.4392	-4.1727 5.4226	0.38	3.
W1-131	34.4398	-5.4236	1.00	3.
W1-132	34.4467	-3.9897	0.68	5.
W1-133	34.4510	-6.1641	0.55	4.
W1-134	34.4528	-4.9648	1.05	2.
W1-135	34.4541	-4.7226	0.90	2.
W1-136	34.4594	-3.9263	0.80	2.
W1-137	34.4664	-6.3393	0.88	2.
W1-138	34.4694	-5.8299	0.80	2.
W1-139	34.4803	-4.8054	0.50	4.
W1-140	34.4804	-5.9505	0.65	2.
W1-141	34.4831	-5.4664	0.80	4.
W1-142	34.4850	-5.0315	1.00	2.
W1-143	34.4872	-4.1193	1.05	4.
W1-144	34.4914	-6.0300	0.98	2.
W1-145	34.5029	-4.7390	1.10	2.
W1-146	34.5068	-6.4222	0.68	2.
W1-147	34.5091	-4.7563	0.75	2.
W1-148	34.5226	-5.9188	0.40	3.
W1-149	34.5311	-6.2150	1.05	3.
W1-150	34.5370	-4.7876	0.33	2.
W1-151	34.5536	-5.7914	0.85	3.
W1-152	34.5806	-5.0485	1.10	2.
W1-153	34.6086	-4.2178	0.15	2.
W1-154	34.6115	-4.0119	0.33	2.
W1-155	34.6207	-4.8404	1.10	5.
W1-156	34.6284	-3.9344	0.60	2.
W1-157	34.6331	-5.0330	0.80	3.
W1-158	34.6435	-6.1477	0.70	3.
W1-159	34.6498	-6.0529	1.05	5.
W1-160	34.6756	-5.0365	0.50	6.
W1-161	34.6875	-5.0908	1.10	3.
W1-162	34.6880	-5.5716	0.70	2.
W1-163	34.7034	-3.8378	0.95	4.
W1-164	34.7065	-5.0305	0.93	2.
W1-165	34.7116	-3.8647	0.80	3.

Table .4: continued.

Id	0:	2	7	<b>(T</b> ::
W1-166	α 34.7188	$\frac{\delta}{-4.1670}$	0.50	$\frac{\sigma_S}{4}$
W1-160 W1-167	34.7186	-4.7386	0.30	4. 4.
W1-168	34.7236	-5.2310	0.33	2.
W1-169	34.7367	-5.6567	0.75	4.
W1-170	34.7384	-6.3570	0.95	2.
W1-171	34.7411	-3.9266	1.05	4.
W1-172	34.7668	-3.7838	0.90	3.
W1-173	34.7687	-5.0803	0.75	3.
W1-174	34.7800	-5.6568	0.85	2.
W1-175	34.8040	-4.5489	0.75	4.
W1-176	34.8107	-5.3332	0.85	3.
W1-177	34.8133	-4.2251	0.82	3.
W1-178	34.8196	-4.5380	0.95	3.
W1-179	34.8550	-6.0232	1.00	4.
W1-180	34.8619	-4.0631	0.80	4.
W1-181	34.8646	-4.4844	0.15	2.
W1-182	34.8660	-4.7243	0.85	5.
W1-183	34.8686	-5.0375	1.10	4.
W1-184	34.8719	-5.8459	0.65	6.
W1-185	34.8812	-6.4285	0.65	4.
W1-186	34.8950	-5.2962	0.60	2.
W1-187	34.8959	-5.4255	0.45	3.
W1-188	34.9089	-6.0626	0.80	3.
W1-189	34.9092	-4.8757	0.33	6.
W1-190	34.9107	-4.8460	0.85	5.
W1-191	34.9115	-6.0623	0.50	2.
W1-192	34.9129	-5.8745	0.36	6.
W1-193	34.9401	-3.8648	0.73	6.
W1-194	35.0326	-5.7321	0.70	2.
W1-195	35.0340	-6.4613	0.65	5.
W1-196	35.0386	-5.8267	1.05	3.
W1-197	35.0476	-4.0556	1.02	2.
W1-198	35.0557	-4.0770	0.68	2.
W1-199	35.0612	-5.4980	0.50	4.
W1-200	35.0729	-5.9385	0.80	4.
W1-201	35.0750	-4.9162	0.60	3.
W1-202	35.0760	-5.6944	1.10	2.
W1-203	35.0766	-5.1154	1.10	2.
W1-204	35.0780	-5.1710	0.73	4.
W1-205	35.0870	-5.3282	0.55	3.
W1-206	35.1000	-4.3303	1.00	2.
W1-207	35.1080	-4.8051	1.00	6.
W1-208	35.1285	-5.7007	0.40	5.
W1-209	35.1311	-4.7804	0.43	3.
W1-210	35.1337	-5.7307	0.88	3.
W1-211	35.1475	-6.0285	0.35	5.
W1-212	35.1537	-4.2327	0.52	2.
W1-213	35.1560	-4.3150	0.90	4.
W1-214	35.1602	-6.4158	1.10	2.
W1-215	35.1650	-4.4717	1.00	4.
W1-216	35.1693	-4.5216	0.88	3.
W1-217	35.1874	-6.4949	0.85	2.
W1-218	35.1877	-5.2307	1.10	5.
W1-219	35.1895	-6.4755	0.60	4.
W1-220	35.1897	-4.7486	0.70	2.

Table .4: continued.

T 1				
Id	α 25.1027	δ	Z	$\sigma_{S}$
W1-221	35.1937	-4.4259	0.80	4.
W1-222	35.2123	-6.3068	0.70	3.
W1-223	35.2225	-4.9736	0.65	2.
W1-224	35.2259	-5.2966	1.05	3.
W1-225	35.2293	-5.9614	1.02	2.
W1-226	35.2295	-6.1228	0.90	4.
W1-227	35.2300	-4.5738	0.80	2.
W1-228	35.2308	-5.2894	0.50	2.
W1-229	35.2320	-5.0772	1.00	3.
W1-230	35.2337	-5.8808	0.75	3.
W1-231	35.2542	-5.4759	1.10	2.
W1-232	35.2549	-5.3996	0.52	2.
W1-233	35.2646	-5.3783	0.95	3.
W1-234	35.2697	-3.9034	0.35	3.
W1-234 W1-235	35.2097	-5.4826	0.33	3.
W1-236	35.2783	-4.9794	1.05	2.
W1-237	35.2960	-4.9247	0.40	2.
W1-238	35.3186	-4.2550	0.90	5.
W1-239	35.3271	-5.7538	1.00	2.
W1-240	35.3300	-5.7545	0.85	4.
W1-241	35.3371	-3.9482	1.10	2.
W1-242	35.3422	-5.9477	0.45	3.
W1-243	35.3644	-6.4523	1.05	2.
W1-244	35.3740	-5.8053	0.60	3.
W1-245	35.3797	-4.1451	0.33	2.
W1-246	35.4139	-5.3278	0.88	2.
W1-247	35.4143	-5.3104	0.75	2.
W1-248	35.4219	-3.7920	0.47	3.
W1-249	35.4300	-4.5950	0.73	2.
W1-250	35.4375	-6.4620	0.95	2.
W1-251	35.4648	-5.9564	0.73	3.
W1-251	35.4681	-5.0476	0.75	2.
W1-252 W1-253	35.4687	-3.7963	0.75	2.
W1-254	35.4865	-5.2363	1.02	2.
W1-255	35.4894	-6.0005	1.10	2.
W1-256	35.4895	-5.4922	0.82	2.
W1-257	35.5001	-4.4844	0.28	6.
W1-258	35.5009	-5.7646	0.80	5.
W1-259	35.5090	-6.0885	0.55	2.
W1-260	35.5103	-5.9816	0.95	2.
W1-261	35.5281	-5.4679	1.00	2.
W1-262	35.5458	-5.6629	0.45	3.
W1-263	35.5811	-4.7759	0.50	3.
W1-264	35.5837	-5.5022	0.40	2.
W1-265	35.5918	-4.4020	0.45	3.
W1-266	35.5918	-5.0385	0.95	3.
W1-267	35.6043	-5.3711	0.45	4.
W1-268	35.6060	-4.9028	1.10	3.
W1-269	35.6078	-5.5335	0.75	2.
W1-209	35.6082	-4.3431	0.73	3.
W1-270 W1-271	35.6257	-4.7680	0.85	3.
W1-271 W1-272		-4.7680 -4.0344	0.83	3. 2.
	35.6329			
W1-273	35.6407	-4.5815	0.63	3.
W1-274	35.6422	-5.4630	0.30	2.
W1-275	35.6430	-6.3261	0.73	3.

Table .4: continued.

1.1		٥		
Id W1-276	α 35.6454	$\frac{\delta}{-4.0824}$	1.02	$\frac{\sigma_S}{6}$
W1-270 W1-277	35.6499	-4.0624 -4.5687	0.93	2.
W1-278	35.6526	-4.0547	0.70	6.
W1-279	35.6532	-5.2879	1.10	2.
W1-280	35.6774	-6.0418	0.30	4.
W1-281	35.6917	-6.3477	0.47	2.
W1-282	35.6929	-6.3159	1.07	2.
W1-283	35.6944	-6.1144	0.73	3.
W1-284	35.7094	-4.9587	0.80	3.
W1-285	35.7173	-6.4566	1.00	3.
W1-286	35.7229	-4.4986	0.80	5.
W1-287	35.7318	-5.6438	0.25	2.
W1-288	35.7403	-4.2774	0.43	6.
W1-289	35.7485	-4.2589	0.65	3.
W1-290	35.7580	-5.3276	0.88	2.
W1-291	35.7740	-4.8702	1.10	3.
W1-292	35.7763	-5.3629	0.75	2.
W1-293	35.7800	-4.3884	0.20	2.
W1-294	35.7840	-5.3481	0.50	2.
W1-295	35.7935	-5.9133	1.00	2.
W1-296	35.8145	-4.8518	0.65	3.
W1-297	35.8192	-4.9895	0.55	3.
W1-298	35.8232	-5.0362	0.40	6.
W1-299	35.8246	-3.9794	1.10	2.
W1-300	35.8333	-6.3542	0.40	3.
W1-301	35.8352	-5.9978	1.10	4.
W1-302	35.8356	-4.5168	1.00	5.
W1-303	35.8390	-6.4668	0.50	4.
W1-304	35.8396	-4.7796	0.30	2.
W1-305	35.8422	-5.3229	0.38	2.
W1-306	35.8610	-5.7614	0.33	4.
W1-307	35.8629	-6.3806	0.70	2.
W1-308	35.8693	-4.4874	0.47	2.
W1-309	35.8722	-3.8268	1.02	3.
W1-310	35.8827	-5.1001	0.90	2.
W1-311	35.9826	-4.5789	0.47	6.
W1-312	35.9881	-5.1078	0.90	4.
W1-313	35.9896	-5.8691	0.47	2.
W1-314	35.9901	-5.9752	1.07	3.
W1-315	36.0069	-3.7898	0.88	2.
W1-316	36.0201	-4.4246	0.82	2.
W1-317	36.0225	-4.3179	0.98	2.
W1-318	36.0316	-5.6827	1.00	2.
W1-319	36.0343	-6.2426	0.80	2.
W1-320	36.0407	-5.3537	0.80	3.
W1-321	36.0434	-5.2714	0.55	4.
W1-322	36.0474	-3.9963	0.48	2.
W1-323	36.0486	-6.2716	0.33	2.
W1-324	36.0510	-5.5572	0.50	5.
W1-325	36.0542	-5.6732	0.80	4.
W1-326	36.0565	-6.2946	0.60	3.
W1-327	36.0673	-3.8023	0.45	3.
W1-328	36.0739	-3.9983	0.30	2.
W1-329	36.0784	-4.4098	0.15	2.
W1-330	36.0812	-3.9137	0.95	2.

Table .4: continued.

Id		2		
W1-331	α 36.0837	$\frac{\delta}{-4.8820}$	1.05	$\frac{\sigma_S}{3}$
W1-331 W1-332	36.1075	-4.8427	0.55	5. 6.
W1-332 W1-333	36.1075	-5.1645	0.95	4.
W1-333	36.1138	-3.1043	1.05	3.
W1-335	36.1172	-4.2633	1.00	<i>4</i> .
W1-336	36.1172	-5.0493	0.52	5.
W1-337	36.1381	-4.1615	1.10	2.
W1-338	36.1412	-5.2609	1.10	2.
W1-339	36.1424	-4.2269	0.33	6.
W1-340	36.1737	-6.0957	0.38	2.
W1-341	36.1773	-3.9457	1.10	2.
W1-342	36.1818	-5.0775	0.77	3.
W1-343	36.1870	-5.1485	1.05	2.
W1-344	36.1979	-5.5325	0.80	2.
W1-345	36.2062	-4.1967	0.70	5.
W1-346	36.2307	-4.3084	0.95	3.
W1-347	36.2335	-6.3121	1.10	2.
W1-348	36.2422	-4.0705	0.80	4.
W1-349	36.2532	-6.3501	0.45	3.
W1-350	36.2610	-6.1840	0.73	2.
W1-351	36.2644	-4.8157	1.10	3.
W1-352	36.2713	-5.4248	0.47	6.
W1-353	36.2787	-4.5127	0.70	2.
W1-354	36.2890	-5.2774	0.70	3.
W1-355	36.2919	-6.4445	0.60	2.
W1-356	36.2921	-5.6544	0.40	3.
W1-357	36.2994	-6.3815	0.30	6.
W1-358	36.3016	-4.8240	0.40	2.
W1-359	36.3103	-4.0356	1.05	2.
W1-360	36.3162	-4.8910	0.77	2.
W1-361	36.3183	-6.4858	0.75	4.
W1-362	36.3283	-5.0214	0.40	4.
W1-363	36.3297	-5.1591	0.88	3.
W1-364	36.3305	-6.3173	0.95	3.
W1-365	36.3500	-4.2550	0.50	4.
W1-366	36.3535	-5.2266	0.45	2.
W1-367	36.3558	-4.7683	0.55	3.
W1-368	36.3615	-4.2487	0.15	6.
W1-369	36.3692	-4.7006	0.28	5.
W1-370	36.3694	-4.2367	1.02	4.
W1-371	36.3913	-5.5069	0.55	2.
W1-372	36.3963	-3.8370	0.80	4.
W1-373	36.4006	-4.4175	0.88	6.
W1-374	36.4008	-3.8957	1.10	2.
W1-375	36.4138	-4.4545	0.68	2.
W1-376	36.4164	-5.0157	0.60	3.
W1-377	36.4187	-6.3715	0.85	3.
W1-378	36.4288	-4.9489	0.98	3.
W1-379	36.4308	-4.1596	0.75	3.
W1-380	36.4428	-6.2565	0.60	5.
W1-381	36.4432	-6.2121	0.85	4.
W1-382	36.4448	-4.7661	1.10	2.
W1-383	36.4566	-3.9614	0.85	2.
W1-384	36.4634	-4.0848	0.70	2.
W1-385	36.4881	-5.7503	0.64	6.

Table .4: continued.

Id         α         δ         z $\sigma_S$ W1-386         36.4898         -4.7130         0.63         2.           W1-387         36.4999         -3.8040         0.70         2.           W1-388         36.5020         -3.8570         0.40         5.           W1-389         36.5055         -6.4890         0.60         3.           W1-390         36.5179         -4.0710         0.57         2.           W1-391         36.5198         -5.2201         0.50         3.           W1-392         36.5490         -5.5366         0.80         2.           W1-393         36.5549         -4.9141         1.05         4.           W1-394         36.5618         -4.1103         0.93         2.           W1-395         36.5823         -4.7695         0.85         2.           W1-396         36.5908         -5.5278         1.00         2.           W1-397         36.6316         -4.0126         0.65         2.           W1-398         36.6350         -4.5123         0.30         5.           W1-400         36.6404         -4.4789         0.93         2.           W1-401
W1-387       36.4999       -3.8040       0.70       2.         W1-388       36.5020       -3.8570       0.40       5.         W1-389       36.5055       -6.4890       0.60       3.         W1-390       36.5179       -4.0710       0.57       2.         W1-391       36.5198       -5.2201       0.50       3.         W1-392       36.5490       -5.5366       0.80       2.         W1-393       36.5549       -4.9141       1.05       4.         W1-394       36.5618       -4.1103       0.93       2.         W1-395       36.5823       -4.7695       0.85       2.         W1-396       36.5908       -5.5278       1.00       2.         W1-397       36.6316       -4.0126       0.65       2.         W1-398       36.6350       -4.5123       0.30       5.         W1-399       36.6389       -5.0308       0.85       5.         W1-400       36.6404       -4.4789       0.93       2.         W1-401       36.6530       -4.9993       0.52       5.         W1-403       36.6560       -4.5112       0.68       3.         W1-404
W1-388       36.5020       -3.8570       0.40       5.         W1-389       36.5055       -6.4890       0.60       3.         W1-390       36.5179       -4.0710       0.57       2.         W1-391       36.5198       -5.2201       0.50       3.         W1-392       36.5490       -5.5366       0.80       2.         W1-393       36.5549       -4.9141       1.05       4.         W1-394       36.5618       -4.1103       0.93       2.         W1-395       36.5823       -4.7695       0.85       2.         W1-396       36.5908       -5.5278       1.00       2.         W1-397       36.6316       -4.0126       0.65       2.         W1-398       36.6350       -4.5123       0.30       5.         W1-399       36.6389       -5.0308       0.85       5.         W1-401       36.6404       -4.4789       0.93       2.         W1-402       36.6530       -4.9993       0.52       5.         W1-403       36.6560       -4.5112       0.68       3.         W1-404       36.6799       -4.0261       1.10       2.         W1-405
W1-389       36.5055       -6.4890       0.60       3.         W1-390       36.5179       -4.0710       0.57       2.         W1-391       36.5198       -5.2201       0.50       3.         W1-392       36.5490       -5.5366       0.80       2.         W1-393       36.5549       -4.9141       1.05       4.         W1-394       36.5618       -4.1103       0.93       2.         W1-395       36.5823       -4.7695       0.85       2.         W1-396       36.5908       -5.5278       1.00       2.         W1-397       36.6316       -4.0126       0.65       2.         W1-398       36.6350       -4.5123       0.30       5.         W1-399       36.6389       -5.0308       0.85       5.         W1-400       36.6404       -4.4789       0.93       2.         W1-401       36.6430       -4.1512       0.30       6.         W1-402       36.6530       -4.9993       0.52       5.         W1-403       36.6560       -4.5112       0.68       3.         W1-405       36.6977       -4.2198       0.75       3.         W1-406
W1-390       36.5179       -4.0710       0.57       2.         W1-391       36.5198       -5.2201       0.50       3.         W1-392       36.5490       -5.5366       0.80       2.         W1-393       36.5549       -4.9141       1.05       4.         W1-394       36.5618       -4.1103       0.93       2.         W1-395       36.5823       -4.7695       0.85       2.         W1-396       36.5908       -5.5278       1.00       2.         W1-397       36.6316       -4.0126       0.65       2.         W1-398       36.6350       -4.5123       0.30       5.         W1-399       36.6389       -5.0308       0.85       5.         W1-400       36.6404       -4.4789       0.93       2.         W1-401       36.6430       -4.1512       0.30       6.         W1-402       36.6530       -4.9993       0.52       5.         W1-403       36.6560       -4.5112       0.68       3.         W1-404       36.6799       -4.0261       1.10       2.         W1-405       36.6977       -4.2198       0.75       3.         W1-406
W1-391       36.5198       -5.2201       0.50       3.         W1-392       36.5490       -5.5366       0.80       2.         W1-393       36.5549       -4.9141       1.05       4.         W1-394       36.5618       -4.1103       0.93       2.         W1-395       36.5823       -4.7695       0.85       2.         W1-396       36.5908       -5.5278       1.00       2.         W1-397       36.6316       -4.0126       0.65       2.         W1-398       36.6350       -4.5123       0.30       5.         W1-399       36.6389       -5.0308       0.85       5.         W1-400       36.6404       -4.4789       0.93       2.         W1-401       36.6430       -4.1512       0.30       6.         W1-402       36.6530       -4.9993       0.52       5.         W1-403       36.6560       -4.5112       0.68       3.         W1-404       36.6799       -4.0261       1.10       2.         W1-405       36.6977       -4.2198       0.75       3.         W1-406       36.7212       -6.3970       1.10       3.         W1-408
W1-392       36.5490       -5.5366       0.80       2.         W1-393       36.5549       -4.9141       1.05       4.         W1-394       36.5618       -4.1103       0.93       2.         W1-395       36.5823       -4.7695       0.85       2.         W1-396       36.5908       -5.5278       1.00       2.         W1-397       36.6316       -4.0126       0.65       2.         W1-398       36.6350       -4.5123       0.30       5.         W1-399       36.6389       -5.0308       0.85       5.         W1-400       36.6404       -4.4789       0.93       2.         W1-401       36.6430       -4.1512       0.30       6.         W1-402       36.6530       -4.9993       0.52       5.         W1-403       36.6560       -4.5112       0.68       3.         W1-404       36.6799       -4.0261       1.10       2.         W1-405       36.6977       -4.2198       0.75       3.         W1-407       36.7348       -5.6644       0.35       6.         W1-408       36.7383       -5.7071       1.00       2.
W1-393       36.5549       -4.9141       1.05       4.         W1-394       36.5618       -4.1103       0.93       2.         W1-395       36.5823       -4.7695       0.85       2.         W1-396       36.5908       -5.5278       1.00       2.         W1-397       36.6316       -4.0126       0.65       2.         W1-398       36.6350       -4.5123       0.30       5.         W1-399       36.6389       -5.0308       0.85       5.         W1-400       36.6404       -4.4789       0.93       2.         W1-401       36.6430       -4.1512       0.30       6.         W1-402       36.6530       -4.9993       0.52       5.         W1-403       36.6560       -4.5112       0.68       3.         W1-404       36.6799       -4.0261       1.10       2.         W1-405       36.6977       -4.2198       0.75       3.         W1-406       36.7212       -6.3970       1.10       3.         W1-407       36.7348       -5.6644       0.35       6.         W1-408       36.7383       -5.7071       1.00       2.
W1-394       36.5618       -4.1103       0.93       2.         W1-395       36.5823       -4.7695       0.85       2.         W1-396       36.5908       -5.5278       1.00       2.         W1-397       36.6316       -4.0126       0.65       2.         W1-398       36.6350       -4.5123       0.30       5.         W1-399       36.6389       -5.0308       0.85       5.         W1-400       36.6404       -4.4789       0.93       2.         W1-401       36.6430       -4.1512       0.30       6.         W1-402       36.6530       -4.9993       0.52       5.         W1-403       36.6560       -4.5112       0.68       3.         W1-404       36.6799       -4.0261       1.10       2.         W1-405       36.6977       -4.2198       0.75       3.         W1-406       36.7212       -6.3970       1.10       3.         W1-407       36.7348       -5.6644       0.35       6.         W1-408       36.7383       -5.7071       1.00       2.
W1-394       36.5618       -4.1103       0.93       2.         W1-395       36.5823       -4.7695       0.85       2.         W1-396       36.5908       -5.5278       1.00       2.         W1-397       36.6316       -4.0126       0.65       2.         W1-398       36.6350       -4.5123       0.30       5.         W1-399       36.6389       -5.0308       0.85       5.         W1-400       36.6404       -4.4789       0.93       2.         W1-401       36.6430       -4.1512       0.30       6.         W1-402       36.6530       -4.9993       0.52       5.         W1-403       36.6560       -4.5112       0.68       3.         W1-404       36.6799       -4.0261       1.10       2.         W1-405       36.6977       -4.2198       0.75       3.         W1-406       36.7212       -6.3970       1.10       3.         W1-407       36.7348       -5.6644       0.35       6.         W1-408       36.7383       -5.7071       1.00       2.
W1-395       36.5823       -4.7695       0.85       2.         W1-396       36.5908       -5.5278       1.00       2.         W1-397       36.6316       -4.0126       0.65       2.         W1-398       36.6350       -4.5123       0.30       5.         W1-399       36.6389       -5.0308       0.85       5.         W1-400       36.6404       -4.4789       0.93       2.         W1-401       36.6530       -4.9993       0.52       5.         W1-402       36.6530       -4.9993       0.52       5.         W1-403       36.6560       -4.5112       0.68       3.         W1-404       36.6799       -4.0261       1.10       2.         W1-405       36.6977       -4.2198       0.75       3.         W1-406       36.7212       -6.3970       1.10       3.         W1-407       36.7348       -5.6644       0.35       6.         W1-408       36.7383       -5.7071       1.00       2.
W1-396       36.5908       -5.5278       1.00       2.         W1-397       36.6316       -4.0126       0.65       2.         W1-398       36.6350       -4.5123       0.30       5.         W1-399       36.6389       -5.0308       0.85       5.         W1-400       36.6404       -4.4789       0.93       2.         W1-401       36.6430       -4.1512       0.30       6.         W1-402       36.6530       -4.9993       0.52       5.         W1-403       36.6560       -4.5112       0.68       3.         W1-404       36.6799       -4.0261       1.10       2.         W1-405       36.6977       -4.2198       0.75       3.         W1-406       36.7212       -6.3970       1.10       3.         W1-407       36.7348       -5.6644       0.35       6.         W1-408       36.7383       -5.7071       1.00       2.
W1-397       36.6316       -4.0126       0.65       2.         W1-398       36.6350       -4.5123       0.30       5.         W1-399       36.6389       -5.0308       0.85       5.         W1-400       36.6404       -4.4789       0.93       2.         W1-401       36.6430       -4.1512       0.30       6.         W1-402       36.6530       -4.9993       0.52       5.         W1-403       36.6560       -4.5112       0.68       3.         W1-404       36.6799       -4.0261       1.10       2.         W1-405       36.6977       -4.2198       0.75       3.         W1-406       36.7212       -6.3970       1.10       3.         W1-407       36.7348       -5.6644       0.35       6.         W1-408       36.7383       -5.7071       1.00       2.
W1-398       36.6350       -4.5123       0.30       5.         W1-399       36.6389       -5.0308       0.85       5.         W1-400       36.6404       -4.4789       0.93       2.         W1-401       36.6430       -4.1512       0.30       6.         W1-402       36.6530       -4.9993       0.52       5.         W1-403       36.6560       -4.5112       0.68       3.         W1-404       36.6799       -4.0261       1.10       2.         W1-405       36.6977       -4.2198       0.75       3.         W1-406       36.7212       -6.3970       1.10       3.         W1-407       36.7348       -5.6644       0.35       6.         W1-408       36.7383       -5.7071       1.00       2.
W1-399       36.6389       -5.0308       0.85       5.         W1-400       36.6404       -4.4789       0.93       2.         W1-401       36.6430       -4.1512       0.30       6.         W1-402       36.6530       -4.9993       0.52       5.         W1-403       36.6560       -4.5112       0.68       3.         W1-404       36.6799       -4.0261       1.10       2.         W1-405       36.6977       -4.2198       0.75       3.         W1-406       36.7212       -6.3970       1.10       3.         W1-407       36.7348       -5.6644       0.35       6.         W1-408       36.7383       -5.7071       1.00       2.
W1-400       36.6404       -4.4789       0.93       2.         W1-401       36.6430       -4.1512       0.30       6.         W1-402       36.6530       -4.9993       0.52       5.         W1-403       36.6560       -4.5112       0.68       3.         W1-404       36.6799       -4.0261       1.10       2.         W1-405       36.6977       -4.2198       0.75       3.         W1-406       36.7212       -6.3970       1.10       3.         W1-407       36.7348       -5.6644       0.35       6.         W1-408       36.7383       -5.7071       1.00       2.
W1-401       36.6430       -4.1512       0.30       6.         W1-402       36.6530       -4.9993       0.52       5.         W1-403       36.6560       -4.5112       0.68       3.         W1-404       36.6799       -4.0261       1.10       2.         W1-405       36.6977       -4.2198       0.75       3.         W1-406       36.7212       -6.3970       1.10       3.         W1-407       36.7348       -5.6644       0.35       6.         W1-408       36.7383       -5.7071       1.00       2.
W1-402       36.6530       -4.9993       0.52       5.         W1-403       36.6560       -4.5112       0.68       3.         W1-404       36.6799       -4.0261       1.10       2.         W1-405       36.6977       -4.2198       0.75       3.         W1-406       36.7212       -6.3970       1.10       3.         W1-407       36.7348       -5.6644       0.35       6.         W1-408       36.7383       -5.7071       1.00       2.
W1-403       36.6560       -4.5112       0.68       3.         W1-404       36.6799       -4.0261       1.10       2.         W1-405       36.6977       -4.2198       0.75       3.         W1-406       36.7212       -6.3970       1.10       3.         W1-407       36.7348       -5.6644       0.35       6.         W1-408       36.7383       -5.7071       1.00       2.
W1-404       36.6799       -4.0261       1.10       2.         W1-405       36.6977       -4.2198       0.75       3.         W1-406       36.7212       -6.3970       1.10       3.         W1-407       36.7348       -5.6644       0.35       6.         W1-408       36.7383       -5.7071       1.00       2.
W1-405       36.6977       -4.2198       0.75       3.         W1-406       36.7212       -6.3970       1.10       3.         W1-407       36.7348       -5.6644       0.35       6.         W1-408       36.7383       -5.7071       1.00       2.
W1-406 36.7212 -6.3970 1.10 3. W1-407 36.7348 -5.6644 0.35 6. W1-408 36.7383 -5.7071 1.00 2.
W1-407 36.7348 -5.6644 0.35 6. W1-408 36.7383 -5.7071 1.00 2.
W1-408 36.7383 -5.7071 1.00 2.
W1 400 26 7424 4 0545 0 75 2
W1-409 36.7424 -4.0545 0.75 3.
W1-410 36.7433 -5.9685 0.80 2.
W1-411 36.7483 -5.6945 0.80 4.
W1-412 36.7492 -5.0628 0.20 3.
W1-413 36.7518 -6.4715 0.68 5.
W1-414 36.7618 -5.3350 0.51 3.
W1-415 36.7627 -5.8241 0.60 2.
W1-416 36.7673 -5.9293 0.95 2.
W1-417 36.7703 -5.4247 1.10 2.
W1-418 36.7705 -6.1208 1.10 2.
W1-419 36.7736 -4.7760 0.95 2.
W1-420 36.7797 -6.2453 1.00 3.
W1-421 36.7860 -4.8942 1.10 2.
W1-422 36.7889 -6.4198 1.00 3.
W1-423 36.7953 -4.1606 0.88 3.
W1-424 36.7957 -5.8209 1.10 2.
W1-425 36.7998 -6.3121 0.57 2.
W1-427 36.8041 -4.8538 0.70 2.
W1-428 36.8291 -4.8915 0.28 2.
W1-429 36.8311 -6.4530 0.40 3.
W1-430 36.8407 -3.8492 0.95 2.
W1-431 36.8432 -4.5535 0.30 6.
W1-432 36.9290 -5.9664 0.25 6.
W1-433 36.9389 -4.8076 0.45 2.
W1-434 36.9435 -7.2736 0.30 3.
W1-435 36.9439 -4.5376 0.65 2.
W1-436 36.9456 -6.0701 1.00 2.
W1-437 36.9490 -6.4629 0.95 2.
W1-438 36.9588 -4.8037 1.00 5.
W1-439 36.9691 -5.3557 0.77 2.
W1-440 36.9744 -6.8204 1.10 2.

Table .4: continued.

Id	α	δ	Z	$\sigma_{S}$
W1-441	36.9786	-4.5418	1.05	2.
W1-442	36.9788	-5.0244	1.10	2.
W1-443	36.9812	-5.4562	0.50	5.
W1-444	36.9848	-5.2873	0.45	3.
W1-445	36.9959	-5.0908	0.43	2.
W1-446	36.9992	-7.0704	0.20	2.
W1-447	36.9999	-6.7123	0.75	2.
W1-448	37.0041	-4.1735	0.57	2.
W1-449	37.0055	-5.3031	0.33	2.
W1-450	37.0064	-3.8201	1.10	2.
W1-451	37.0090	-3.9693	0.85	2.
W1-452	37.0303	-6.8807	0.80	4.
W1-453	37.0306	-6.8460	0.90	3.
W1-454	37.0349	-6.3444	1.02	2.
W1-455	37.0363	-5.5297	0.90	2.
W1-456	37.0397	-6.5815	0.75	4.
W1-457	37.0405	-6.8843	0.50	5.
W1-458	37.0571	-6.0283	0.50	2.
W1-459	37.0575	-7.1788	0.35	5.
W1-460	37.0637	-5.5436	0.73	2.
W1-461	37.0657	-7.0267	0.93	2.
W1-462	37.0774	-4.0435	1.10	3.
W1-463	37.0781	-5.9869	0.75	6.
W1-464	37.0941	-3.8495	0.25	2.
W1-465	37.0971	-5.1123	0.80	5.
W1-466	37.0986	-3.7886	1.00	2.
W1-467	37.1050	-6.4686	0.75	5.
W1-468	37.1030	-6.8893	1.05	2.
W1-469	37.1124	-6.2391	0.43	2.
W1-470	37.1136	-4.4530	0.43	3.
W1-470 W1-471	37.1243	-4.3739	1.10	2.
W1-471	37.1357	-4.7416	0.63	6.
W1-472 W1-473	37.1333	-4.0400	0.03	4.
W1-473 W1-474	37.1371	-6.8180	0.33	2.
W1-474 W1-475	37.1574		0.82 $0.80$	
W1-475 W1-476	37.1504	-4.7448 -6.6569	0.48	2. 5.
			0.48	
W1-477	37.1587	-6.3042		4.
W1-478	37.1595	-6.5878	1.10	3.
W1-479	37.1622	-7.4206	0.45	2.
W1-480	37.1678	-4.8583	1.00	3.
W1-481	37.1849	-6.4266	0.45	4.
W1-482	37.1898	-5.2929	0.50	2.
W1-483	37.1926	-5.3230	1.00	2.
W1-484	37.2048	-5.0872	0.98	2.
W1-485	37.2060	-6.7342	1.10	4.
W1-486	37.2082	-6.3262	0.90	2.
W1-487	37.2203	-6.9630	0.68	2.
W1-488	37.2206	-6.9052	0.95	4.
W1-489	37.2395	-5.0742	0.25	6.
W1-490	37.2412	-5.8146	0.95	2.
W1-491	37.2428	-7.3016	0.15	2.
W1-492	37.2486	-7.3331	0.35	3.
W1-493	37.2528	-7.0063	0.22	2.
W1-494	37.2585	-4.0152	0.60	2.
W1-495	37.2671	-6.5949	0.40	3.

Table .4: continued.

Id	α	δ	Z	$\sigma_{S}$
W1-496	37.2769	-7.2820	0.85	2.
W1-497	37.2791	-5.4318	1.10	3.
W1-498	37.2821	-4.7591 5.2261	0.55	2.
W1-499	37.2880	-5.2261	0.65	3.
W1-500	37.2908	-4.3480	0.40	6.
W1-501	37.2918	-4.1940	0.83	4.
W1-502	37.3144	-3.8395	0.30	2.
W1-503	37.3167	-5.3743	0.37	3.
W1-504	37.3200	-6.9147	1.10	2.
W1-505	37.3209	-7.3220	1.07	2.
W1-506	37.3233	-6.0295	0.98	2.
W1-507	37.3284	-6.4839	0.65	3.
W1-508	37.3298	-4.7643	0.70	2.
W1-509	37.3307	-5.3091	0.80	2.
W1-510	37.3394	-6.1506	0.60	2.
W1-511	37.3428	-5.7267	1.07	2.
W1-512	37.3441	-3.7844	0.75	2.
W1-513	37.3473	-4.0156	0.45	4.
W1-514	37.3495	-5.9472	0.32	6.
W1-515	37.3681	-7.4121	0.47	4.
W1-516	37.3778	-5.4065	0.70	2.
W1-517	37.3826	-4.3358	0.70	3.
W1-518	37.3854	-6.7435	1.10	3.
W1-519	37.3931	-4.4746	1.10	2.
W1-520	37.3955	-4.3060 5.5353	0.50	2.
W1-521	37.4000	-5.5353	0.70	3.
W1-522	37.4120	-4.8414	1.10	2. 3.
W1-523	37.4211	-4.4953 5.2728	0.95	
W1-524 W1-525	37.4271	-5.2728	0.70	3. 3.
	37.4299	-6.2329 4.0658	0.85 0.30	3. 2.
W1-526 W1-527	37.4393 37.4506	-4.0658 -6.4770		2. 2.
	37.4506		0.73	2. 2.
W1-528	37.4571	-6.3016	0.47	2. 2.
W1-529 W1-530	37.4698 37.4738	-7.0419 -7.2186	0.70 0.70	2. 3.
W1-530 W1-531	37.4738	-7.2186 -5.2388	0.70	3. 2.
W1-531 W1-532	37.4762			
W1-532 W1-533	37.4782	-6.4208 -7.3830	0.38	2. 3.
W1-533 W1-534	37.4938	-7.3830 -5.4074	0.30	5. 5.
W1-534 W1-535	37.4973	-3.4074 -7.0444	0.43	3.
W1-535 W1-536	37.4998	-6.2601	1.05	2.
W1-530 W1-537	37.5182	-7.2122	1.00	3.
W1-537 W1-538	37.5182	-5.8551	0.60	2.
W1-539	37.5257	-4.3337	0.45	2. 4.
W1-539 W1-540	37.5237	-4.3337 -6.4470	0.43	2.
W1-541	37.5454	-6.1078	0.45	3.
W1-541 W1-542	37.5456	-4.3247	1.10	3.
W1-543	37.5535	-4.3422	0.77	3.
W1-543	37.5581	-4.9568	0.80	2.
W1-545	37.5604	-3.9713	0.68	6.
W1-546	37.5680	-6.0390	1.00	2.
W1-547	37.5749	-5.8747	0.35	4.
W1-548	37.5753	-7.3643	0.95	2.
W1-549		-5.6931	0.57	5.
W1-550	37.5790	-6.4178	1.05	3.
1 220	2	23.270		٠.

Table .4: continued.

Id	α	δ	Z	$\sigma_{S}$
W1-551	37.5875	-5.0661	1.10	6.
W1-552	37.5878	-6.8218	0.81	4.
W1-553	37.5955	-7.3624	0.73	2.
W1-554	37.5962	-4.8481	0.95	5.
W1-555	37.6070	-4.3592	1.05	2.
W1-556	37.6077	-5.8687	0.90	2.
W1-557	37.6108	-3.8121	0.82	2.
W1-558	37.6121	-7.3013	0.35	3.
W1-559	37.6136	-6.6373	0.98	2.
W1-560	37.6152	-5.5268	1.00	5.
W1-561	37.6281	-5.5159	0.60	2.
W1-562	37.6308	-5.1656	0.80	2.
W1-563	37.6337	-4.3422	0.90	2.
W1-564	37.6353	-3.8408	1.10	3.
W1-565	37.6434	-6.1662	0.85	3.
W1-566	37.6500	-4.8782	0.80	4.
W1-567	37.6508	-4.8904	1.05	4.
W1-568	37.6518	-4.7668	0.65	3.
W1-569	37.6644	-6.1780	0.03	3.
W1-509 W1-570		-3.8202	0.43	3.
	37.6697			
W1-571	37.6766	-5.8387	1.10	6.
W1-572	37.6775	-4.8071	0.90	2.
W1-573	37.6788	-3.9993	0.55	3.
W1-574	37.6863	-5.3178	0.95	3.
W1-575	37.6896	-6.2216	0.65	3.
W1-576	37.6916	-5.9735	0.45	2.
W1-577	37.6953	-6.9133	1.10	2.
W1-578	37.7087	-5.7084	0.80	3.
W1-579	37.7128	-3.9917	0.30	2.
W1-580	37.7138	-6.3949	1.05	2.
W1-581	37.7150	-5.8384	0.95	2.
W1-582	37.7200	-5.0448	0.63	3.
W1-583	37.7220	-4.1406	0.77	2.
W1-584	37.7281	-5.9349	0.85	3.
W1-585	37.7355	-4.5741	0.65	4.
W1-586	37.7368	-4.3238	0.73	2.
W1-587	37.7412	-5.1695	0.50	4.
W1-588	37.7492	-4.9297	0.95	4.
W1-589	37.7497	-5.1827	1.05	3.
W1-590	37.7515	-5.0040	1.05	2.
W1-591	37.7527	-4.7186	1.05	3.
W1-591 W1-592	37.7551	-6.7718	0.85	2.
W1-593 W1-594	37.7624	-3.8127	1.05	2. 3.
	37.7648	-6.2066	0.90	
W1-595	37.7651	-6.6340	1.10	2.
W1-596	37.7710	-5.4789	0.85	2.
W1-597	37.7726	-5.7504	0.65	2.
W1-598	37.7732	-7.2195	0.28	6.
W1-599	37.7751	-6.0533	0.70	3.
W1-600	37.7761	-5.4775	1.00	3.
W1-601	37.7876	-5.8943	0.55	3.
W1-602	37.7879	-5.5489	0.40	3.
W1-603	37.8955	-6.2486	0.65	3.
W1-604	37.9157	-5.1068	0.70	2.
W1-605	37.9175	-5.9106	0.85	3.

Table .4: continued.

Id	α	δ	Z	$\sigma_{S}$
W1-606	37.9196	-3.8003	0.93	2.
W1-607	37.9213	-5.2061	0.65	3.
W1-608	37.9275	-4.0593	1.00	2.
W1-609	37.9302	-6.6784	0.85	3.
W1-610	37.9315	-5.9839	0.70	4.
W1-611	37.9338	-6.3877	0.75	4.
W1-612	37.9364	-4.8895	0.75	2.
W1-613	37.9369	-6.4057	1.05	4.
W1-614	37.9372	-3.7971	0.60	2.
W1-615	37.9372	-3.9857	1.10	6.
W1-616	37.9492	-4.9230	0.63	2.
W1-617	37.9501	-6.6544	0.30	5.
W1-618	37.9522	-5.7906	0.73	3.
W1-619	37.9564	-5.6668	0.90	4.
W1-620	37.9598	-4.9418	0.98	6.
W1-621	37.9611	-5.3980	0.50	2.
W1-622	37.9642	-4.7386	1.05	6.
W1-623	37.9796	-6.4334	0.25	2.
W1-624	37.9799	-5.7154	0.40	5.
W1-625 W1-626	37.9823	-4.5252	0.45 0.70	2. 4.
W1-627	37.9979	-4.4967 -6.3694	0.70	4. 3.
W1-627 W1-628	38.0054 38.0096	-6.4742	0.85	3. 2.
W1-628 W1-629	38.0283	-5.5459	0.60	2. 6.
W1-629 W1-630	38.0290	-4.5217	0.00	2.
W1-631	38.0325	-4.3217 -7.2426	1.10	3.
W1-631	38.0323	-4.7646	0.98	5. 6.
W1-632	38.0426	-6.0490	0.40	4.
W1-634	38.0533	-5.1593	0.33	<del>т</del> . 6.
W1-635	38.0542	-6.3023	0.90	3.
W1-636	38.0596	-6.2475	0.30	5.
W1-637	38.0676	-4.9485	0.85	6.
W1-638	38.0754	-6.2613	1.05	2.
W1-639	38.0805	-4.8644	0.50	2.
W1-640	38.0816	-4.7717	0.55	2.
W1-641	38.0844	-5.2144	0.95	6.
W1-642	38.0893	-4.0189	0.17	3.
W1-643	38.0919	-6.8821	0.68	4.
W1-644	38.0960	-6.4897	0.65	3.
W1-645	38.0985	-5.0565	0.80	6.
W1-646	38.1112	-3.7643	0.75	2.
W1-647	38.1216	-6.2186	0.70	2.
W1-648	38.1263	-3.8400	1.05	2.
W1-649	38.1303	-4.2529	0.65	2.
W1-650	38.1405	-6.1111	0.80	3.
W1-651	38.1420	-3.8445	0.28	2.
W1-652	38.1611	-5.7143	0.40	4.
W1-653	38.1615	-6.0911	1.00	3.
W1-654	38.1629	-4.9969	0.60	4.
W1-655	38.1677	-5.0340	1.07	6.
W1-656	38.1686	-5.8455	1.07	2.
W1-657	38.1724	-3.9456	0.65	4.
W1-658	38.1739	-5.0561	0.90	6.
W1-659	38.1779	-5.8122	0.75	4.
W1-660	38.1783	-4.8501	0.70	4.

Table .4: continued.

W1-661   38.1793   -6.5976   0.37   6.	T.1				
W1-662         38.1982         -4.5651         0.43         2.           W1-663         38.2000         -4.0804         0.55         3.           W1-664         38.2153         -4.4277         1.10         3.           W1-665         38.2350         -4.0751         0.77         2.           W1-666         38.2401         -5.3502         1.10         6.           W1-667         38.2457         -6.976         1.00         3.           W1-668         38.2497         -6.3086         0.25         6.           W1-670         38.2669         -7.0556         0.25         3.           W1-671         38.2687         -6.7230         0.55         4.           W1-672         38.2823         -5.1902         1.05         6.           W1-673         38.2833         -6.3474         1.05         2.           W1-674         38.2960         -6.2892         0.90         4.           W1-675         38.2960         -5.6717         1.05         2.           W1-677         38.3363         -4.3355         0.65         2.           W1-679         38.3280         -6.1565         1.10         2. <td< th=""><th>Id</th><th>20.1702</th><th>δ</th><th>Z</th><th><math>\sigma_{S}</math></th></td<>	Id	20.1702	δ	Z	$\sigma_{S}$
W1-663         38.2000         -4.0804         0.55         3.           W1-664         38.2153         -4.4277         1.10         3.           W1-665         38.2350         -4.0751         0.77         2.           W1-666         38.2401         -5.3502         1.10         6.           W1-667         38.2455         -6.5976         1.00         3.           W1-668         38.2497         -6.3086         0.25         6.           W1-679         38.2669         -7.0556         0.25         3.           W1-670         38.2669         -7.0556         0.25         3.           W1-671         38.2823         -5.1902         1.05         6.           W1-672         38.2833         -6.3474         1.05         2.           W1-673         38.2960         -6.2892         0.90         4.           W1-673         38.2969         -5.6717         1.05         2.           W1-674         38.2969         -5.6717         1.05         2.           W1-675         38.3416         -5.3149         0.47         2.           W1-679         38.3280         -6.1565         1.10         2. <t< td=""><td></td><td></td><td></td><td></td><td></td></t<>					
W1-664         38.2153         -4.4277         1.10         3.           W1-665         38.2350         -4.0751         0.77         2.           W1-666         38.2401         -5.3502         1.10         6.           W1-667         38.2455         -6.5976         1.00         3.           W1-668         38.2497         -6.3086         0.25         6.           W1-670         38.2669         -7.0556         0.25         3.           W1-670         38.2669         -7.0556         0.25         3.           W1-671         38.2687         -6.7230         0.55         4.           W1-672         38.2823         -5.1902         1.05         6.           W1-673         38.2833         -6.3474         1.05         2.           W1-673         38.2960         -6.2892         0.90         4.           W1-673         38.2969         -5.6717         1.05         2.           W1-674         38.2969         -5.6717         1.05         2.           W1-677         38.3051         -4.3355         0.65         2.           W1-678         38.3163         -5.3149         0.47         2. <t< td=""><td></td><td></td><td></td><td></td><td></td></t<>					
W1-665         38.2350         -4.0751         0.77         2.           W1-666         38.2401         -5.3502         1.10         6.           W1-667         38.2455         -6.5976         1.00         3.           W1-668         38.2497         -6.3086         0.25         6.           W1-669         38.2598         -4.7407         0.68         2.           W1-670         38.2669         -7.0556         0.25         3.           W1-671         38.2823         -5.1902         1.05         6.           W1-672         38.2823         -5.1902         1.05         6.           W1-673         38.2933         -6.3474         1.05         2.           W1-674         38.2960         -6.2892         0.90         4.           W1-675         38.32960         -5.6717         1.05         2.           W1-677         38.3163         -5.3149         0.47         2.           W1-678         38.3163         -5.3149         0.47         2.           W1-679         38.3280         -6.1565         1.10         2.           W1-680         38.3330         -4.8216         0.50         2.           <					
W1-666         38.2401         -5.3502         1.10         6.           W1-667         38.2455         -6.5976         1.00         3.           W1-668         38.2497         -6.3086         0.25         6.           W1-669         38.2598         -4.7407         0.68         2.           W1-670         38.2669         -7.0556         0.25         3.           W1-671         38.2687         -6.7230         0.55         4.           W1-672         38.2823         -5.1902         1.05         6.           W1-673         38.2833         -6.3474         1.05         2.           W1-674         38.2960         -6.2892         0.90         4.           W1-675         38.2969         -5.6717         1.05         2.           W1-677         38.3051         -4.3355         0.65         2.           W1-678         38.3163         -5.3149         0.47         2.           W1-680         38.3330         -4.8216         0.50         2.           W1-681         38.3401         -7.3971         0.47         3.           W1-682         38.3753         -5.4849         0.65         3. <t< td=""><td></td><td></td><td></td><td></td><td></td></t<>					
W1-667         38.2455         -6.5976         1.00         3.           W1-668         38.2497         -6.3086         0.25         6.           W1-669         38.2598         -4.7407         0.68         2.           W1-670         38.2669         -7.0556         0.25         3.           W1-671         38.2687         -6.7230         0.55         4.           W1-672         38.2823         -5.1902         1.05         6.           W1-673         38.2833         -6.3474         1.05         2.           W1-674         38.2910         -4.5752         0.63         2.           W1-675         38.2960         -6.2892         0.90         4.           W1-676         38.3296         -5.6717         1.05         2.           W1-678         38.3163         -5.3149         0.47         2.           W1-679         38.3280         -6.1565         1.10         2.           W1-680         38.3330         -4.8216         0.50         2.           W1-681         38.3419         -7.0760         0.65         3.           W1-682         38.3720         -6.3544         0.65         3. <t< td=""><td>W1-665</td><td></td><td>-4.0751</td><td></td><td></td></t<>	W1-665		-4.0751		
W1-668         38.2497         -6.3086         0.25         6.           W1-669         38.2598         -4.7407         0.68         2.           W1-670         38.2669         -7.0556         0.25         3.           W1-671         38.2687         -6.7230         0.55         4.           W1-672         38.2823         -5.1902         1.05         6.           W1-673         38.2833         -6.3474         1.05         2.           W1-674         38.2910         -4.5752         0.63         2.           W1-675         38.2960         -6.2892         0.90         4.           W1-676         38.2969         -5.6717         1.05         2.           W1-678         38.3163         -5.3149         0.47         2.           W1-679         38.3280         -6.1565         1.10         2.           W1-679         38.3330         -4.8216         0.50         2.           W1-681         38.3419         -7.0760         0.65         3.           W1-682         38.3525         -5.9487         0.73         3.           W1-683         38.3753         -5.8489         1.00         2. <t< td=""><td>W1-666</td><td></td><td>-5.3502</td><td></td><td></td></t<>	W1-666		-5.3502		
W1-669         38.2598         -4.7407         0.68         2.           W1-670         38.2669         -7.0556         0.25         3.           W1-671         38.2687         -6.7230         0.55         4.           W1-672         38.2823         -5.1902         1.05         6.           W1-673         38.2833         -6.3474         1.05         2.           W1-674         38.2910         -4.5752         0.63         2.           W1-675         38.2960         -6.2892         0.90         4.           W1-676         38.2969         -5.6717         1.05         2.           W1-677         38.3051         -4.3355         0.65         2.           W1-678         38.3163         -5.3149         0.47         2.           W1-679         38.3280         -6.1565         1.10         2.           W1-680         38.3330         -4.8216         0.50         2.           W1-681         38.3419         -7.0760         0.65         3.           W1-682         38.3419         -7.0760         0.65         3.           W1-683         38.3720         -6.3544         0.65         3. <t< td=""><td>W1-667</td><td>38.2455</td><td>-6.5976</td><td>1.00</td><td>3.</td></t<>	W1-667	38.2455	-6.5976	1.00	3.
W1-670         38.2669         -7.0556         0.25         3.           W1-671         38.2687         -6.7230         0.55         4.           W1-672         38.2823         -5.1902         1.05         6.           W1-673         38.2833         -6.3474         1.05         2.           W1-674         38.2910         -4.5752         0.63         2.           W1-675         38.2960         -6.2892         0.90         4.           W1-676         38.2969         -5.6717         1.05         2.           W1-677         38.3051         -4.3355         0.65         2.           W1-678         38.3163         -5.3149         0.47         2.           W1-679         38.3280         -6.1565         1.10         2.           W1-680         38.3330         -4.8216         0.50         2.           W1-681         38.3401         -7.3971         0.47         3.           W1-682         38.3419         -7.0760         0.65         3.           W1-683         38.3525         -5.9487         0.73         3.           W1-684         38.3753         -5.8489         1.00         2. <t< td=""><td>W1-668</td><td>38.2497</td><td>-6.3086</td><td>0.25</td><td>6.</td></t<>	W1-668	38.2497	-6.3086	0.25	6.
W1-671         38.2687         -6.7230         0.55         4.           W1-672         38.2823         -5.1902         1.05         6.           W1-673         38.2833         -6.3474         1.05         2.           W1-674         38.2910         -4.5752         0.63         2.           W1-675         38.2960         -6.2892         0.90         4.           W1-676         38.2969         -5.6717         1.05         2.           W1-677         38.3051         -4.3355         0.65         2.           W1-679         38.3280         -6.1565         1.10         2.           W1-680         38.3330         -4.8216         0.50         2.           W1-681         38.3401         -7.3971         0.47         3.           W1-682         38.3419         -7.0760         0.65         3.           W1-683         38.3525         -5.9487         0.73         3.           W1-684         38.3585         -4.9334         0.65         2.           W1-685         38.3770         -5.6894         0.43         6.           W1-687         38.4015         -4.1625         0.25         4. <t< td=""><td>W1-669</td><td>38.2598</td><td>-4.7407</td><td>0.68</td><td>2.</td></t<>	W1-669	38.2598	-4.7407	0.68	2.
W1-672         38.2823         -5.1902         1.05         6.           W1-673         38.2833         -6.3474         1.05         2.           W1-674         38.2910         -4.5752         0.63         2.           W1-675         38.2960         -6.2892         0.90         4.           W1-676         38.2969         -5.6717         1.05         2.           W1-677         38.3051         -4.3355         0.65         2.           W1-679         38.3280         -6.1565         1.10         2.           W1-680         38.3330         -4.8216         0.50         2.           W1-681         38.3401         -7.3971         0.47         3.           W1-682         38.3419         -7.0760         0.65         3.           W1-683         38.3525         -5.9487         0.73         3.           W1-684         38.3585         -4.9334         0.65         2.           W1-685         38.3770         -5.6894         0.43         6.           W1-687         38.3808         -7.1818         0.43         3.           W1-689         38.4361         -4.1625         0.25         4. <t< td=""><td>W1-670</td><td>38.2669</td><td>-7.0556</td><td></td><td>3.</td></t<>	W1-670	38.2669	-7.0556		3.
W1-673         38.2833         -6.3474         1.05         2.           W1-674         38.2910         -4.5752         0.63         2.           W1-675         38.2960         -6.2892         0.90         4.           W1-676         38.2969         -5.6717         1.05         2.           W1-677         38.3051         -4.3355         0.65         2.           W1-679         38.3280         -6.1565         1.10         2.           W1-680         38.3330         -4.8216         0.50         2.           W1-681         38.3401         -7.3971         0.47         3.           W1-682         38.3419         -7.0760         0.65         3.           W1-683         38.3525         -5.9487         0.73         3.           W1-684         38.3525         -5.9487         0.73         3.           W1-685         38.3770         -6.3544         0.65         3.           W1-686         38.3773         -5.8489         1.00         2.           W1-687         38.3808         -7.1818         0.43         3.           W1-699         38.4015         -4.1625         0.25         4. <t< td=""><td>W1-671</td><td>38.2687</td><td>-6.7230</td><td>0.55</td><td>4.</td></t<>	W1-671	38.2687	-6.7230	0.55	4.
W1-674         38.2910         -4.5752         0.63         2.           W1-675         38.2960         -6.2892         0.90         4.           W1-676         38.2969         -5.6717         1.05         2.           W1-677         38.3051         -4.3355         0.65         2.           W1-679         38.3280         -6.1565         1.10         2.           W1-680         38.3330         -4.8216         0.50         2.           W1-681         38.3401         -7.3971         0.47         3.           W1-682         38.3419         -7.0760         0.65         3.           W1-683         38.3525         -5.9487         0.73         3.           W1-684         38.3585         -4.9334         0.65         2.           W1-685         38.3720         -6.3544         0.65         3.           W1-686         38.3776         -5.6894         0.43         6.           W1-687         38.3808         -7.1818         0.43         3.           W1-689         38.4015         -4.1625         0.25         4.           W1-691         38.4015         -4.1625         0.25         4. <t< td=""><td>W1-672</td><td>38.2823</td><td>-5.1902</td><td>1.05</td><td>6.</td></t<>	W1-672	38.2823	-5.1902	1.05	6.
W1-675         38.2960         -6.2892         0.90         4.           W1-676         38.2969         -5.6717         1.05         2.           W1-677         38.3051         -4.3355         0.65         2.           W1-678         38.3163         -5.3149         0.47         2.           W1-679         38.3280         -6.1565         1.10         2.           W1-680         38.3330         -4.8216         0.50         2.           W1-681         38.3401         -7.3971         0.47         3.           W1-682         38.3419         -7.0760         0.65         3.           W1-683         38.3525         -5.9487         0.73         3.           W1-684         38.3585         -4.9334         0.65         2.           W1-685         38.3720         -6.3544         0.65         3.           W1-687         38.3876         -5.6894         0.43         6.           W1-688         38.3808         -7.1818         0.43         3.           W1-690         38.4015         -4.1625         0.25         4.           W1-691         38.4361         -3.8352         0.74         6. <t< td=""><td>W1-673</td><td>38.2833</td><td>-6.3474</td><td>1.05</td><td>2.</td></t<>	W1-673	38.2833	-6.3474	1.05	2.
W1-676         38.2969         -5.6717         1.05         2.           W1-677         38.3051         -4.3355         0.65         2.           W1-678         38.3163         -5.3149         0.47         2.           W1-679         38.3280         -6.1565         1.10         2.           W1-680         38.3330         -4.8216         0.50         2.           W1-681         38.3401         -7.3971         0.47         3.           W1-682         38.3419         -7.0760         0.65         3.           W1-683         38.3525         -5.9487         0.73         3.           W1-684         38.3585         -4.9334         0.65         2.           W1-685         38.3720         -6.3544         0.65         3.           W1-687         38.3776         -5.6894         0.43         6.           W1-688         38.3808         -7.1818         0.43         3.           W1-690         38.4015         -4.1625         0.25         4.           W1-691         38.4361         -3.8352         0.74         6.           W1-692         38.4341         -5.3552         0.90         6. <t< td=""><td>W1-674</td><td>38.2910</td><td>-4.5752</td><td>0.63</td><td>2.</td></t<>	W1-674	38.2910	-4.5752	0.63	2.
W1-677         38.3051         -4.3355         0.65         2.           W1-678         38.3163         -5.3149         0.47         2.           W1-679         38.3280         -6.1565         1.10         2.           W1-680         38.3330         -4.8216         0.50         2.           W1-681         38.3401         -7.3971         0.47         3.           W1-682         38.3419         -7.0760         0.65         3.           W1-683         38.3525         -5.9487         0.73         3.           W1-684         38.3585         -4.9334         0.65         2.           W1-685         38.3720         -6.3544         0.65         3.           W1-686         38.3753         -5.8489         1.00         2.           W1-687         38.3808         -7.1818         0.43         6.           W1-688         38.3808         -7.1818         0.43         3.           W1-690         38.4015         -4.1625         0.25         4.           W1-691         38.4018         -4.7331         0.40         2.           W1-693         38.4361         -3.8352         0.74         6. <t< td=""><td>W1-675</td><td>38.2960</td><td>-6.2892</td><td>0.90</td><td>4.</td></t<>	W1-675	38.2960	-6.2892	0.90	4.
W1-677         38.3051         -4.3355         0.65         2.           W1-678         38.3163         -5.3149         0.47         2.           W1-679         38.3280         -6.1565         1.10         2.           W1-680         38.3330         -4.8216         0.50         2.           W1-681         38.3401         -7.3971         0.47         3.           W1-682         38.3419         -7.0760         0.65         3.           W1-683         38.3525         -5.9487         0.73         3.           W1-684         38.3585         -4.9334         0.65         2.           W1-685         38.3720         -6.3544         0.65         3.           W1-686         38.3753         -5.8489         1.00         2.           W1-687         38.3808         -7.1818         0.43         6.           W1-688         38.3808         -7.1818         0.43         3.           W1-690         38.4015         -4.1625         0.25         4.           W1-691         38.4018         -4.7331         0.40         2.           W1-693         38.4361         -3.8352         0.74         6. <t< td=""><td>W1-676</td><td>38.2969</td><td>-5.6717</td><td>1.05</td><td>2.</td></t<>	W1-676	38.2969	-5.6717	1.05	2.
W1-678         38.3163         -5.3149         0.47         2.           W1-679         38.3280         -6.1565         1.10         2.           W1-680         38.3330         -4.8216         0.50         2.           W1-681         38.3401         -7.3971         0.47         3.           W1-682         38.3419         -7.0760         0.65         3.           W1-683         38.3525         -5.9487         0.73         3.           W1-684         38.3585         -4.9334         0.65         2.           W1-685         38.3720         -6.3544         0.65         3.           W1-686         38.3753         -5.8489         1.00         2.           W1-687         38.3808         -7.1818         0.43         6.           W1-688         38.3808         -7.1818         0.43         3.           W1-690         38.4015         -4.1625         0.25         4.           W1-691         38.4018         -4.7331         0.40         2.           W1-692         38.4341         -5.3552         0.90         6.           W1-693         38.4351         -5.9873         1.10         6. <t< td=""><td></td><td></td><td></td><td></td><td></td></t<>					
W1-679       38.3280       -6.1565       1.10       2.         W1-680       38.3330       -4.8216       0.50       2.         W1-681       38.3401       -7.3971       0.47       3.         W1-682       38.3419       -7.0760       0.65       3.         W1-683       38.3525       -5.9487       0.73       3.         W1-684       38.3585       -4.9334       0.65       2.         W1-685       38.3720       -6.3544       0.65       3.         W1-686       38.3753       -5.8489       1.00       2.         W1-687       38.3876       -5.6894       0.43       6.         W1-688       38.3808       -7.1818       0.43       3.         W1-690       38.4015       -4.1625       0.25       4.         W1-691       38.4018       -4.7331       0.40       2.         W1-692       38.4344       -5.3552       0.90       6.         W1-693       38.4511       -5.9873       1.10       6.         W1-695       38.4511       -5.9873       1.10       6.         W1-697       38.4641       -4.7379       1.07       6.         W1-698					
W1-680         38.3330         -4.8216         0.50         2.           W1-681         38.3401         -7.3971         0.47         3.           W1-682         38.3419         -7.0760         0.65         3.           W1-683         38.3525         -5.9487         0.73         3.           W1-684         38.3585         -4.9334         0.65         2.           W1-685         38.3720         -6.3544         0.65         3.           W1-686         38.3776         -5.6894         0.43         6.           W1-687         38.3808         -7.1818         0.43         3.           W1-689         38.3854         -4.4121         0.38         3.           W1-690         38.4015         -4.1625         0.25         4.           W1-691         38.4018         -4.7331         0.40         2.           W1-692         38.4344         -5.3552         0.90         6.           W1-693         38.4511         -5.9873         1.10         6.           W1-694         38.4511         -5.9873         1.10         6.           W1-695         38.4511         -4.6068         0.38         3. <t< td=""><td></td><td></td><td></td><td></td><td></td></t<>					
W1-681       38.3401       -7.0760       0.65       3.         W1-682       38.3419       -7.0760       0.65       3.         W1-683       38.3525       -5.9487       0.73       3.         W1-684       38.3585       -4.9334       0.65       2.         W1-685       38.3720       -6.3544       0.65       3.         W1-686       38.3776       -5.6894       0.43       6.         W1-687       38.3808       -7.1818       0.43       3.         W1-689       38.3854       -4.4121       0.38       3.         W1-690       38.4015       -4.1625       0.25       4.         W1-691       38.4018       -4.7331       0.40       2.         W1-692       38.4344       -5.3552       0.90       6.         W1-693       38.4511       -5.9873       1.10       6.         W1-694       38.4511       -5.9873       1.10       6.         W1-695       38.4511       -5.9873       1.10       6.         W1-699       38.4748       -6.8443       0.70       4.         W1-700       38.4791       -4.7277       0.65       4.         W1-704					
W1-682         38.3419         -7.0760         0.65         3.           W1-683         38.3525         -5.9487         0.73         3.           W1-684         38.3525         -5.9487         0.65         2.           W1-685         38.3720         -6.3544         0.65         3.           W1-686         38.3776         -5.6894         0.43         6.           W1-687         38.3808         -7.1818         0.43         3.           W1-689         38.3854         -4.4121         0.38         3.           W1-690         38.4015         -4.1625         0.25         4.           W1-691         38.4018         -4.7331         0.40         2.           W1-692         38.4344         -5.3552         0.90         6.           W1-693         38.4511         -5.9873         1.10         6.           W1-694         38.4511         -5.9873         1.10         6.           W1-695         38.4511         -5.9873         1.10         6.           W1-699         38.4641         -4.7379         1.07         6.           W1-699         38.4748         -6.8443         0.70         4. <t< td=""><td></td><td></td><td></td><td></td><td></td></t<>					
W1-683         38.3525         -5.9487         0.73         3.           W1-684         38.3585         -4.9334         0.65         2.           W1-685         38.3720         -6.3544         0.65         3.           W1-686         38.3753         -5.8489         1.00         2.           W1-687         38.3776         -5.6894         0.43         6.           W1-688         38.3808         -7.1818         0.43         3.           W1-689         38.3854         -4.4121         0.38         3.           W1-690         38.4015         -4.1625         0.25         4.           W1-691         38.4018         -4.7331         0.40         2.           W1-692         38.4344         -5.3552         0.90         6.           W1-693         38.4361         -3.8352         0.74         6.           W1-694         38.4511         -5.9873         1.10         6.           W1-695         38.4511         -5.9873         1.10         6.           W1-697         38.4641         -4.7379         1.07         6.           W1-699         38.4748         -6.8443         0.70         4. <t< td=""><td></td><td></td><td></td><td></td><td></td></t<>					
W1-684         38.3585         -4.9334         0.65         2.           W1-685         38.3720         -6.3544         0.65         3.           W1-686         38.3753         -5.8489         1.00         2.           W1-687         38.3776         -5.6894         0.43         6.           W1-688         38.3808         -7.1818         0.43         3.           W1-689         38.3854         -4.4121         0.38         3.           W1-690         38.4015         -4.1625         0.25         4.           W1-691         38.4018         -4.7331         0.40         2.           W1-692         38.4344         -5.3552         0.90         6.           W1-693         38.4361         -3.8352         0.74         6.           W1-694         38.4511         -5.9873         1.10         6.           W1-695         38.4511         -5.9873         1.10         6.           W1-697         38.4611         -4.6068         0.38         3.           W1-698         38.4748         -6.8443         0.70         4.           W1-700         38.4791         -4.7277         0.65         4. <t< td=""><td></td><td></td><td></td><td></td><td></td></t<>					
W1-685         38.3720         -6.3544         0.65         3.           W1-686         38.3753         -5.8489         1.00         2.           W1-687         38.3776         -5.6894         0.43         6.           W1-688         38.3808         -7.1818         0.43         3.           W1-689         38.3854         -4.4121         0.38         3.           W1-690         38.4015         -4.1625         0.25         4.           W1-691         38.4018         -4.7331         0.40         2.           W1-692         38.4344         -5.3552         0.90         6.           W1-693         38.4361         -3.8352         0.74         6.           W1-693         38.4511         -5.9873         1.10         6.           W1-694         38.4511         -5.9873         1.10         6.           W1-695         38.4511         -5.9873         1.10         6.           W1-697         38.4611         -4.6068         0.38         3.           W1-699         38.4748         -6.8443         0.70         4.           W1-701         38.4815         -7.1905         0.80         3. <t< td=""><td></td><td></td><td></td><td></td><td></td></t<>					
W1-686         38.3753         -5.8489         1.00         2.           W1-687         38.3776         -5.6894         0.43         6.           W1-688         38.3808         -7.1818         0.43         3.           W1-689         38.3854         -4.4121         0.38         3.           W1-690         38.4015         -4.1625         0.25         4.           W1-691         38.4018         -4.7331         0.40         2.           W1-692         38.4344         -5.3552         0.90         6.           W1-693         38.4361         -3.8352         0.74         6.           W1-694         38.4471         -7.1549         1.05         3.           W1-695         38.4511         -5.9873         1.10         6.           W1-696         38.4512         -5.1120         0.75         6.           W1-697         38.4611         -4.6068         0.38         3.           W1-698         38.4748         -6.8443         0.70         4.           W1-700         38.4791         -4.7277         0.65         4.           W1-701         38.4841         -6.1151         0.85         2. <t< td=""><td></td><td></td><td></td><td></td><td></td></t<>					
W1-687         38.3776         -5.6894         0.43         6.           W1-688         38.3808         -7.1818         0.43         3.           W1-689         38.3854         -4.4121         0.38         3.           W1-690         38.4015         -4.1625         0.25         4.           W1-691         38.4018         -4.7331         0.40         2.           W1-692         38.4344         -5.3552         0.90         6.           W1-693         38.4361         -3.8352         0.74         6.           W1-694         38.4471         -7.1549         1.05         3.           W1-695         38.4511         -5.9873         1.10         6.           W1-696         38.4512         -5.1120         0.75         6.           W1-697         38.4611         -4.6068         0.38         3.           W1-698         38.4748         -6.8443         0.70         4.           W1-700         38.4791         -4.7277         0.65         4.           W1-701         38.4841         -6.1151         0.85         2.           W1-702         38.4841         -6.1151         0.85         2. <t< td=""><td></td><td></td><td></td><td></td><td></td></t<>					
W1-688         38.3808         -7.1818         0.43         3.           W1-689         38.3854         -4.4121         0.38         3.           W1-690         38.4015         -4.1625         0.25         4.           W1-691         38.4018         -4.7331         0.40         2.           W1-692         38.4344         -5.3552         0.90         6.           W1-693         38.4361         -3.8352         0.74         6.           W1-694         38.4471         -7.1549         1.05         3.           W1-695         38.4511         -5.9873         1.10         6.           W1-696         38.4512         -5.1120         0.75         6.           W1-697         38.4611         -4.6068         0.38         3.           W1-698         38.4541         -4.7379         1.07         6.           W1-709         38.4748         -6.8443         0.70         4.           W1-701         38.4815         -7.1905         0.80         3.           W1-702         38.4841         -6.1151         0.85         2.           W1-703         38.4955         -5.7586         0.80         2. <t< td=""><td></td><td></td><td></td><td></td><td></td></t<>					
W1-689       38.3854       -4.4121       0.38       3.         W1-690       38.4015       -4.1625       0.25       4.         W1-691       38.4018       -4.7331       0.40       2.         W1-692       38.4344       -5.3552       0.90       6.         W1-693       38.4361       -3.8352       0.74       6.         W1-694       38.4471       -7.1549       1.05       3.         W1-695       38.4511       -5.9873       1.10       6.         W1-696       38.4512       -5.1120       0.75       6.         W1-697       38.4611       -4.6068       0.38       3.         W1-698       38.4641       -4.7379       1.07       6.         W1-700       38.4748       -6.8443       0.70       4.         W1-701       38.4815       -7.1905       0.80       3.         W1-702       38.4841       -6.1151       0.85       2.         W1-703       38.4955       -5.7586       0.80       2.         W1-704       38.4965       -6.0483       0.98       3.         W1-705       38.5008       -6.4569       0.85       2.         W1-708					
W1-690         38.4015         -4.1625         0.25         4.           W1-691         38.4018         -4.7331         0.40         2.           W1-692         38.4344         -5.3552         0.90         6.           W1-693         38.4361         -3.8352         0.74         6.           W1-694         38.4471         -7.1549         1.05         3.           W1-695         38.4511         -5.9873         1.10         6.           W1-696         38.4512         -5.1120         0.75         6.           W1-697         38.4611         -4.6068         0.38         3.           W1-698         38.4641         -4.7379         1.07         6.           W1-699         38.4748         -6.8443         0.70         4.           W1-700         38.4791         -4.7277         0.65         4.           W1-701         38.4815         -7.1905         0.80         3.           W1-702         38.4841         -6.1151         0.85         2.           W1-703         38.4965         -5.7586         0.80         2.           W1-704         38.5008         -6.4569         0.85         2. <t< td=""><td></td><td></td><td></td><td></td><td></td></t<>					
W1-691         38.4018         -4.7331         0.40         2.           W1-692         38.4344         -5.3552         0.90         6.           W1-693         38.4361         -3.8352         0.74         6.           W1-694         38.4471         -7.1549         1.05         3.           W1-695         38.4511         -5.9873         1.10         6.           W1-696         38.4512         -5.1120         0.75         6.           W1-697         38.4611         -4.6068         0.38         3.           W1-698         38.4641         -4.7379         1.07         6.           W1-699         38.4748         -6.8443         0.70         4.           W1-700         38.4791         -4.7277         0.65         4.           W1-701         38.4815         -7.1905         0.80         3.           W1-702         38.4841         -6.1151         0.85         2.           W1-703         38.4955         -5.7586         0.80         2.           W1-704         38.5008         -6.4569         0.85         2.           W1-705         38.5064         -5.0564         0.47         4. <t< td=""><td></td><td></td><td></td><td></td><td></td></t<>					
W1-692       38.4344       -5.3552       0.90       6.         W1-693       38.4361       -3.8352       0.74       6.         W1-694       38.4471       -7.1549       1.05       3.         W1-695       38.4511       -5.9873       1.10       6.         W1-696       38.4512       -5.1120       0.75       6.         W1-697       38.4611       -4.6068       0.38       3.         W1-698       38.4641       -4.7379       1.07       6.         W1-699       38.4748       -6.8443       0.70       4.         W1-700       38.4791       -4.7277       0.65       4.         W1-701       38.4815       -7.1905       0.80       3.         W1-702       38.4841       -6.1151       0.85       2.         W1-703       38.4955       -5.7586       0.80       2.         W1-704       38.4965       -6.0483       0.98       3.         W1-705       38.5008       -6.4569       0.85       2.         W1-706       38.5100       -4.0682       0.70       2.         W1-708       38.5156       -5.7651       1.00       3.         W1-710					
W1-693       38.4361       -3.8352       0.74       6.         W1-694       38.4471       -7.1549       1.05       3.         W1-695       38.4511       -5.9873       1.10       6.         W1-696       38.4512       -5.1120       0.75       6.         W1-697       38.4611       -4.6068       0.38       3.         W1-698       38.4641       -4.7379       1.07       6.         W1-699       38.4748       -6.8443       0.70       4.         W1-700       38.4791       -4.7277       0.65       4.         W1-701       38.4815       -7.1905       0.80       3.         W1-702       38.4841       -6.1151       0.85       2.         W1-703       38.4955       -5.7586       0.80       2.         W1-704       38.4965       -6.0483       0.98       3.         W1-705       38.5008       -6.4569       0.85       2.         W1-706       38.5064       -5.0564       0.47       4.         W1-707       38.5100       -4.0682       0.70       2.         W1-708       38.5156       -5.7651       1.00       3.         W1-710					
W1-694       38.4471       -7.1549       1.05       3.         W1-695       38.4511       -5.9873       1.10       6.         W1-696       38.4512       -5.1120       0.75       6.         W1-697       38.4611       -4.6068       0.38       3.         W1-698       38.4641       -4.7379       1.07       6.         W1-699       38.4748       -6.8443       0.70       4.         W1-700       38.4791       -4.7277       0.65       4.         W1-701       38.4815       -7.1905       0.80       3.         W1-702       38.4841       -6.1151       0.85       2.         W1-703       38.4955       -5.7586       0.80       2.         W1-704       38.4965       -6.0483       0.98       3.         W1-705       38.5008       -6.4569       0.85       2.         W1-706       38.5064       -5.0564       0.47       4.         W1-707       38.5100       -4.0682       0.70       2.         W1-708       38.5156       -5.7651       1.00       3.         W1-710       38.5159       -5.1422       0.97       6.         W1-711					
W1-695       38.4511       -5.9873       1.10       6.         W1-696       38.4512       -5.1120       0.75       6.         W1-697       38.4611       -4.6068       0.38       3.         W1-698       38.4641       -4.7379       1.07       6.         W1-699       38.4748       -6.8443       0.70       4.         W1-700       38.4791       -4.7277       0.65       4.         W1-701       38.4815       -7.1905       0.80       3.         W1-702       38.4841       -6.1151       0.85       2.         W1-703       38.4955       -5.7586       0.80       2.         W1-704       38.4965       -6.0483       0.98       3.         W1-705       38.5008       -6.4569       0.85       2.         W1-706       38.5100       -4.0682       0.70       2.         W1-707       38.5110       -4.0834       1.10       4.         W1-709       38.5156       -5.7651       1.00       3.         W1-710       38.5159       -5.1422       0.97       6.         W1-711       38.5295       -4.6160       0.80       2.         W1-713					
W1-696       38.4512       -5.1120       0.75       6.         W1-697       38.4611       -4.6068       0.38       3.         W1-698       38.4641       -4.7379       1.07       6.         W1-699       38.4748       -6.8443       0.70       4.         W1-700       38.4791       -4.7277       0.65       4.         W1-701       38.4815       -7.1905       0.80       3.         W1-702       38.4841       -6.1151       0.85       2.         W1-703       38.4955       -5.7586       0.80       2.         W1-704       38.4965       -6.0483       0.98       3.         W1-705       38.5008       -6.4569       0.85       2.         W1-706       38.5064       -5.0564       0.47       4.         W1-707       38.5100       -4.0682       0.70       2.         W1-708       38.5110       -4.0834       1.10       4.         W1-710       38.5156       -5.7651       1.00       3.         W1-711       38.5199       -5.7181       1.10       3.         W1-712       38.5295       -4.6160       0.80       2.         W1-713					
W1-697       38.4611       -4.6068       0.38       3.         W1-698       38.4641       -4.7379       1.07       6.         W1-699       38.4748       -6.8443       0.70       4.         W1-700       38.4791       -4.7277       0.65       4.         W1-701       38.4815       -7.1905       0.80       3.         W1-702       38.4841       -6.1151       0.85       2.         W1-703       38.4955       -5.7586       0.80       2.         W1-704       38.4965       -6.0483       0.98       3.         W1-705       38.5008       -6.4569       0.85       2.         W1-706       38.5064       -5.0564       0.47       4.         W1-707       38.5100       -4.0682       0.70       2.         W1-708       38.5110       -4.0834       1.10       4.         W1-709       38.5156       -5.7651       1.00       3.         W1-711       38.5199       -5.7181       1.10       3.         W1-712       38.5295       -4.6160       0.80       2.         W1-713       38.5324       -7.2879       0.25       3.         W1-714					
W1-698       38.4641       -4.7379       1.07       6.         W1-699       38.4748       -6.8443       0.70       4.         W1-700       38.4791       -4.7277       0.65       4.         W1-701       38.4815       -7.1905       0.80       3.         W1-702       38.4841       -6.1151       0.85       2.         W1-703       38.4955       -5.7586       0.80       2.         W1-704       38.4965       -6.0483       0.98       3.         W1-705       38.5008       -6.4569       0.85       2.         W1-706       38.5064       -5.0564       0.47       4.         W1-707       38.5100       -4.0682       0.70       2.         W1-708       38.5110       -4.0834       1.10       4.         W1-709       38.5156       -5.7651       1.00       3.         W1-710       38.5159       -5.1422       0.97       6.         W1-711       38.5199       -5.7181       1.10       3.         W1-712       38.5295       -4.6160       0.80       2.         W1-713       38.5324       -7.2879       0.25       3.         W1-714					
W1-699       38.4748       -6.8443       0.70       4.         W1-700       38.4791       -4.7277       0.65       4.         W1-701       38.4815       -7.1905       0.80       3.         W1-702       38.4841       -6.1151       0.85       2.         W1-703       38.4955       -5.7586       0.80       2.         W1-704       38.4965       -6.0483       0.98       3.         W1-705       38.5008       -6.4569       0.85       2.         W1-706       38.5064       -5.0564       0.47       4.         W1-707       38.5100       -4.0682       0.70       2.         W1-708       38.5110       -4.0834       1.10       4.         W1-709       38.5156       -5.7651       1.00       3.         W1-710       38.5159       -5.1422       0.97       6.         W1-711       38.5199       -5.7181       1.10       3.         W1-712       38.5295       -4.6160       0.80       2.         W1-713       38.5324       -7.2879       0.25       3.         W1-714       38.5326       -7.0130       0.45       4.					
W1-700       38.4791       -4.7277       0.65       4.         W1-701       38.4815       -7.1905       0.80       3.         W1-702       38.4841       -6.1151       0.85       2.         W1-703       38.4955       -5.7586       0.80       2.         W1-704       38.4965       -6.0483       0.98       3.         W1-705       38.5008       -6.4569       0.85       2.         W1-706       38.5064       -5.0564       0.47       4.         W1-707       38.5100       -4.0682       0.70       2.         W1-708       38.5110       -4.0834       1.10       4.         W1-709       38.5156       -5.7651       1.00       3.         W1-710       38.5159       -5.1422       0.97       6.         W1-711       38.5199       -5.7181       1.10       3.         W1-712       38.5295       -4.6160       0.80       2.         W1-713       38.5324       -7.2879       0.25       3.         W1-714       38.5326       -7.0130       0.45       4.					
W1-701       38.4815       -7.1905       0.80       3.         W1-702       38.4841       -6.1151       0.85       2.         W1-703       38.4955       -5.7586       0.80       2.         W1-704       38.4965       -6.0483       0.98       3.         W1-705       38.5008       -6.4569       0.85       2.         W1-706       38.5064       -5.0564       0.47       4.         W1-707       38.5100       -4.0682       0.70       2.         W1-708       38.5110       -4.0834       1.10       4.         W1-709       38.5156       -5.7651       1.00       3.         W1-710       38.5159       -5.1422       0.97       6.         W1-711       38.5199       -5.7181       1.10       3.         W1-712       38.5295       -4.6160       0.80       2.         W1-713       38.5324       -7.2879       0.25       3.         W1-714       38.5326       -7.0130       0.45       4.					
W1-702       38.4841       -6.1151       0.85       2.         W1-703       38.4955       -5.7586       0.80       2.         W1-704       38.4965       -6.0483       0.98       3.         W1-705       38.5008       -6.4569       0.85       2.         W1-706       38.5064       -5.0564       0.47       4.         W1-707       38.5100       -4.0682       0.70       2.         W1-708       38.5110       -4.0834       1.10       4.         W1-709       38.5156       -5.7651       1.00       3.         W1-710       38.5159       -5.1422       0.97       6.         W1-711       38.5199       -5.7181       1.10       3.         W1-712       38.5295       -4.6160       0.80       2.         W1-713       38.5324       -7.2879       0.25       3.         W1-714       38.5326       -7.0130       0.45       4.					
W1-703       38.4955       -5.7586       0.80       2.         W1-704       38.4965       -6.0483       0.98       3.         W1-705       38.5008       -6.4569       0.85       2.         W1-706       38.5064       -5.0564       0.47       4.         W1-707       38.5100       -4.0682       0.70       2.         W1-708       38.5110       -4.0834       1.10       4.         W1-709       38.5156       -5.7651       1.00       3.         W1-710       38.5159       -5.1422       0.97       6.         W1-711       38.5199       -5.7181       1.10       3.         W1-712       38.5295       -4.6160       0.80       2.         W1-713       38.5324       -7.2879       0.25       3.         W1-714       38.5326       -7.0130       0.45       4.					
W1-704       38.4965       -6.0483       0.98       3.         W1-705       38.5008       -6.4569       0.85       2.         W1-706       38.5064       -5.0564       0.47       4.         W1-707       38.5100       -4.0682       0.70       2.         W1-708       38.5110       -4.0834       1.10       4.         W1-709       38.5156       -5.7651       1.00       3.         W1-710       38.5159       -5.1422       0.97       6.         W1-711       38.5199       -5.7181       1.10       3.         W1-712       38.5295       -4.6160       0.80       2.         W1-713       38.5324       -7.2879       0.25       3.         W1-714       38.5326       -7.0130       0.45       4.					
W1-705       38.5008       -6.4569       0.85       2.         W1-706       38.5064       -5.0564       0.47       4.         W1-707       38.5100       -4.0682       0.70       2.         W1-708       38.5110       -4.0834       1.10       4.         W1-709       38.5156       -5.7651       1.00       3.         W1-710       38.5159       -5.1422       0.97       6.         W1-711       38.5199       -5.7181       1.10       3.         W1-712       38.5295       -4.6160       0.80       2.         W1-713       38.5324       -7.2879       0.25       3.         W1-714       38.5326       -7.0130       0.45       4.					
W1-706       38.5064       -5.0564       0.47       4.         W1-707       38.5100       -4.0682       0.70       2.         W1-708       38.5110       -4.0834       1.10       4.         W1-709       38.5156       -5.7651       1.00       3.         W1-710       38.5159       -5.1422       0.97       6.         W1-711       38.5199       -5.7181       1.10       3.         W1-712       38.5295       -4.6160       0.80       2.         W1-713       38.5324       -7.2879       0.25       3.         W1-714       38.5326       -7.0130       0.45       4.					
W1-707       38.5100       -4.0682       0.70       2.         W1-708       38.5110       -4.0834       1.10       4.         W1-709       38.5156       -5.7651       1.00       3.         W1-710       38.5159       -5.1422       0.97       6.         W1-711       38.5199       -5.7181       1.10       3.         W1-712       38.5295       -4.6160       0.80       2.         W1-713       38.5324       -7.2879       0.25       3.         W1-714       38.5326       -7.0130       0.45       4.					
W1-708       38.5110       -4.0834       1.10       4.         W1-709       38.5156       -5.7651       1.00       3.         W1-710       38.5159       -5.1422       0.97       6.         W1-711       38.5199       -5.7181       1.10       3.         W1-712       38.5295       -4.6160       0.80       2.         W1-713       38.5324       -7.2879       0.25       3.         W1-714       38.5326       -7.0130       0.45       4.					
W1-709       38.5156       -5.7651       1.00       3.         W1-710       38.5159       -5.1422       0.97       6.         W1-711       38.5199       -5.7181       1.10       3.         W1-712       38.5295       -4.6160       0.80       2.         W1-713       38.5324       -7.2879       0.25       3.         W1-714       38.5326       -7.0130       0.45       4.					
W1-710       38.5159       -5.1422       0.97       6.         W1-711       38.5199       -5.7181       1.10       3.         W1-712       38.5295       -4.6160       0.80       2.         W1-713       38.5324       -7.2879       0.25       3.         W1-714       38.5326       -7.0130       0.45       4.					
W1-711 38.5199 -5.7181 1.10 3. W1-712 38.5295 -4.6160 0.80 2. W1-713 38.5324 -7.2879 0.25 3. W1-714 38.5326 -7.0130 0.45 4.					
W1-712 38.5295 -4.6160 0.80 2. W1-713 38.5324 -7.2879 0.25 3. W1-714 38.5326 -7.0130 0.45 4.					
W1-713 38.5324 -7.2879 0.25 3. W1-714 38.5326 -7.0130 0.45 4.		38.5199			
W1-714 38.5326 -7.0130 0.45 4.	W1-712	38.5295	-4.6160	0.80	2.
	W1-713	38.5324	-7.2879	0.25	3.
W1-715 38.5359 -6.4699 0.98 2.	W1-714	38.5326	-7.0130	0.45	4.
	W1-715	38.5359	-6.4699	0.98	2.

Table .4: continued.

Id	α	δ	Z	$\sigma_{S}$
W1-716	38.5451	-6.8574	1.10	4.
W1-717	38.5454	-5.5660	1.10	6.
W1-718	38.5659	-6.8886	0.98	3.
W1-719	38.5749	-4.9941	0.80	6.
W1-720	38.5873	-5.5245	0.90	6.
W1-721	38.5903	-4.8027	0.80	6.
W1-722	38.5952	-7.3267	0.65	3.
W1-723	38.5958	-3.9390	0.60	2.
W1-724	38.6073	-6.4824	1.05	3.
W1-725	38.6166	-5.9887	0.65	2.
W1-726	38.6176	-7.1156	0.35	3.
W1-727	38.6226	-5.7161	0.85	6.
W1-728	38.6251	-6.6172	0.30	3.
W1-729	38.6262	-5.3502	0.85	6.
W1-730	38.6304	-3.7978	0.35	3.
W1-731	38.6352	-6.6568	0.15	3.
W1-732	38.6390	-7.3279	0.50	3.
W1-733	38.6473	-7.1634	0.75	3.
W1-734	38.6482	-7.3963	0.85	3.
W1-735	38.6500	-3.8213	0.82	2.
W1-736	38.6706	-4.8238	1.02	6.
W1-737	38.6725	-4.0979	0.55	2.
W1-738	38.6756	-7.1601	0.88	3.
W1-739	38.6763	-4.3759	0.85	2.
W1-740	38.6903	-4.0336	0.25	3.
W1-741	38.6915	-5.3533	0.43	4.
W1-742	38.7008	-4.8517	0.85	6.
W1-743	38.7121	-6.6237	0.40	5.
W1-744	38.7172	-3.8965	0.95	3.
W1-745	38.7270	-4.5844	1.00	3.
W1-746	38.7272	-3.8221	0.47	3.
W1-747	38.7312	-4.1974	0.90	2.
W1-748	38.7313	-6.1368	0.25	5.
W1-749	38.7349	-3.8700	0.65	2.
W1-750	38.7350	-4.4083	0.98	2.
W1-751	38.7355	-6.0006	0.70	2.
W1-752	38.7454	-4.9513	0.45	3.
W1-753	38.7486	-5.9194	0.63	2.
W1-754	38.7516	-5.8987	0.75	2.
W1-755	38.7643	-7.3423	0.25	4.

Table .5: Same as Table .1 for the W3 CFHTLS field.

Id		۶		
W3- 1	200 2002	δ	1 05	$\sigma_{S}$
W3-1 W3-2	209.2892	52.6450	1.05	4.
	209.2931	52.9628	0.82	4.
W3- 3	209.3033	52.2869	0.15	4.
W3-4	209.3059	52.7142	0.53	4.
W3- 5	209.3703	52.5734	0.15	6.
W3- 6	209.3849	52.6942	0.95	4.
W3- 7	209.4233	53.0499	0.55	5.
W3-8	209.5383	53.0173	0.15	4.
W3- 9	209.5682	52.9742	1.05	4.
W3- 10	209.5781	52.6699	0.35	4.
W3- 11	209.6615	52.5635	1.00	4.
W3- 12	209.6669	52.9092	0.35	5.
W3- 13	209.6862	52.3386	0.53	4.
W3- 14	209.7380	52.3989	0.25	5.
W3- 15	209.7845	53.0144	1.10	4.
W3- 16	209.7935	52.8006	0.88	4.
W3- 17	209.7991	52.7746	0.65	4.
W3- 18	209.8112	52.8905	1.02	4.
W3- 19	209.8137	52.4814	0.75	4.
W3- 20	209.8610	52.3864	0.68	4.
W3-21	209.8714	52.6938	0.15	6.
W3- 22	209.9005	52.3910	0.40	4.
W3- 23	209.9951	52.6242	0.40	4.
W3- 24	210.0223	52.6704	1.02	4.
W3- 25	210.0459	52.7826	0.40	6.
W3- 26	210.0919	52.4894	1.10	4.
W3-27	210.1020	52.2579	0.67	6.
W3-28	210.1661	53.0594	0.53	4.
W3- 29	210.1684	52.9936	1.00	4.
W3- 29 W3- 30	210.1893	52.3084	0.23	4.
W3-30 W3-31	210.1893	52.3678	0.23	4.
W3-31 W3-32	210.2244	52.4088	0.33	4.
W3- 32 W3- 33	210.2378	52.3226		4. 4.
w 3- 33 W3- 34		52.5437	1.02	
W3- 34 W3- 35	210.2757		1.05	4.
	210.2989	52.7778	0.92	4.
W3- 36	210.3472	52.3655	0.75	4.
W3- 37	210.3656	52.4908	1.10	4.
W3- 38	210.4874	52.9782	0.67	5.
W3- 39	210.4960	52.5534	0.30	4.
W3-40	210.6315	52.9287	0.20	4.
W3-41	210.6332	52.8445	0.83	4.
W3-42	210.6743	52.5051	0.25	4.
W3- 43	210.6797	52.6749	0.40	4.
W3- 44	210.6803	52.5658	0.73	4.
W3- 45	210.7722	52.8226	0.88	2.
W3-46	210.7882	53.0267	0.53	5.
W3- 47	210.7926	52.4815	0.50	2.
W3-48	210.8009	52.7501	1.05	2.
W3-49	210.8351	52.8537	0.40	4.
W3- 50	210.8567	52.3484	0.18	2.
W3-51	210.8573	52.4315	0.95	2.
W3- 52	210.8583	52.9618	0.60	2.
W3- 53	210.8743	52.6172	0.38	6.
W3- 54	210.9057	52.5535	0.73	5.
W3- 55	210.9295	52.3006	0.42	6.

Table .5: continued.

Id	α	δ	Z	$\sigma_{S}$
W3- 56	210.9516	52.6408	1.10	2.
W3- 57	210.9755	52.2778	1.00	2.
W3- 58	211.0926	52.2401	0.30	6.
W3- 59	211.1539	52.2066	0.40	3.
W3-60	211.1605	52.5950	0.80	2.
W3-61	211.2187	52.6396	0.95	4.
W3- 62	211.2869	52.4964	0.35	3.
W3- 63	211.3039	52.7108	0.85	2.
W3- 64	211.3072	52.8204	0.90	4.
W3- 65	211.3405	52.8342	0.53	2.
W3- 66	211.3651	52.2543	0.95	3.
W3- 67	211.3855	52.5627	0.60	3.
W3- 68	211.4075	52.7396	0.80	4.
W3- 69	211.4221	52.5439	0.80	3.
W3- 70	211.4653	52.2698	0.65	2.
W3-71	211.4675	52.2688	0.25	4.
W3-72	211.5590	52.8034	0.92	3.
W3-73	211.6076	52.7828	0.50	3.
W3- 74	211.6539	52.3765	0.92	2.
W3- 75	211.6935	53.0022	0.62	2.
W3-76	211.7112	52.2670	1.10	4.
W3-77	211.7768	52.7348	1.10	2.
W3-78	211.8853	52.4314	0.25	2.
W3-79	211.9602	52.4158	1.00	2.
W3- 79	211.9668	52.3796	0.73	2.
W3-80 W3-81	211.9843	52.6785	0.75	2. 4.
W3-81 W3-82	212.0000	52.0783	0.13	3.
W3- 82 W3- 83	212.0000	52.2133	0.62	2.
W3- 83 W3- 84	212.0323	52.5882	0.62	2. 6.
W3- 84 W3- 85	212.0483	52.3241	0.33	4.
W3- 85 W3- 86	212.1017	52.5027	0.23	4. 4.
W3- 80 W3- 87	212.1130	52.9140	1.10	4. 2.
W3-87 W3-88	212.1504	52.3101	0.70	2. 3.
W3-88 W3-89				
	212.1949 212.2594	52.3132	0.88	2.
W3- 90		52.5408	0.35	5.
W3- 91	212.2832	52.8159	0.73	5.
W3- 92	212.2911	52.7118	0.55	5.
W3- 93	212.2946	52.9054	1.10	5.
W3- 94	212.2952	52.6184	0.52	5.
W3- 95	212.3002	51.3831	0.20	2.
W3- 96	212.3135	52.0668	0.70	2.
W3- 97	212.3401	52.3244	0.70	5.
W3- 98	212.3482	51.6536	0.65	3.
W3-99	212.3485	51.7378	0.55	2.
W3-100	212.3538	51.9224	1.10	2.
W3-101	212.3559	51.6542	1.00	3.
W3-102	212.4417	52.8623	0.32	5.
W3-103	212.4577	52.4658	0.58	5.
W3-104	212.4669	52.5130	0.15	6.
W3-105	212.5247	52.2843	1.10	6.
W3-106	212.5311	51.6412	0.50	2.
W3-107	212.5378	51.5920	0.15	4.
W3-108	212.5687	51.5463	1.10	3.
W3-109	212.5703	52.6447	0.75	5.
W3-110	212.5708	52.6901	0.53	5.

Table .5: continued.

Id $\alpha$ $\delta$ z           W3-111         212.6448         51.5310         0.65           W2-112         212.6628         52.2122         0.50	$\frac{\sigma_S}{2.}$ 5.
W3-112 212.6628 52.3133 0.50	J.
W3-113 212.6881 52.6170 1.02	5.
W3-114 212.6976 52.4951 0.85	5.
W3-115 212.7045 52.6534 0.80	5.
W3-116 212.7354 52.9240 0.62	5.
W3-117 212.7417 52.3914 0.92	5.
W3-118 212.7783 51.8405 0.47	5.
W3-119 212.8134 52.2676 1.02	5.
W3-120 212.8206 51.5126 0.70	3.
W3-121 212.8220 52.3312 0.72	5.
W3-122 212.8261 51.7208 0.30	3.
W3-123 212.8283 52.2132 0.47	6.
W3-124 212.8387 52.3315 0.85	5.
W3-125 212.8481 51.8637 0.70	2.
W3-126 212.9042 52.9834 0.60	5.
W3-127 212.9240 52.2946 0.22	5.
W3-128 212.9261 51.7260 0.50	3.
W3-129 212.9498 52.9983 1.02	5.
W3-130 212.9771 52.7876 0.22	5.
W3-131 213.0275 51.3209 1.02	4.
W3-132 213.0443 51.7762 1.10	2.
W3-133 213.0458 51.4952 0.65	2.
W3-134 213.0507 52.0562 0.45	2.
W3-135 213.0523 51.2812 0.70	2.
W3-136 213.0562 52.0826 0.70	2.
W3-137 213.0791 51.6386 0.25	2.
W3-138 213.0870 52.3870 0.50	6.
W3-139 213.0896 52.3182 0.88	5.
W3-140 213.0946 52.8323 1.10	5.
W3-141 213.1073 52.5474 0.98	5.
W3-142 213.1120 51.5958 0.50	2.
W3-143 213.1246 52.0498 1.05	2.
W3-144 213.1796 51.8138 0.60	3.
W3-145 213.2343 51.9600 0.30	6.
W3-146 213.2367 52.0608 1.00	2.
W3-147 213.2732 52.9948 1.02	5.
W3-148 213.2910 52.2440 0.45	5.
W3-149 213.2943 52.8618 0.42	5.
W3-150 213.3166 51.6072 0.55	2.
W3-151 213.3629 52.3133 0.78	5.
W3-152 213.3660 51.3498 1.10	2.
W3-153 213.3778 52.2570 0.98	5.
W3-154 213.3780 51.5452 1.00	2.
W3-155 213.3945 51.6280 1.10	3.
W3-156 213.4067 52.9331 1.10	5.
W3-157 213.4108 52.2756 0.55	5.
W3-158 213.4265 52.9975 0.90	5.
W3-159 213.4324 52.0352 0.83	2.
W3-160 213.4614 52.0086 0.70	2.
W3-161 213.4614 52.7863 0.20	5.
W3-162 213.4825 51.6365 0.55	2.
W3-163 213.5201 52.3833 0.67	5.
W3-164 213.5358 51.4329 0.30	3.
W3-165 213.5862 51.6747 0.90	2.

Table .5: continued.

Id	$\alpha$	$\delta$	Z	$\sigma_{\scriptscriptstyle S}$
W3-166	213.5882	51.9119	0.30	5.
W3-167	213.5936	51.8266	1.10	4.
W3-168	213.5943	51.8292	0.95	3.
W3-169	213.6160	52.4239	0.36	5.
W3-170	213.6216	52.3752	1.07	5.
W3-171	213.6220	51.6527	0.38	4.
W3-172	213.6383	52.7770	0.37	5.
W3-173	213.6473	52.8268	0.77	5.
W3-174	213.6632	51.3578	0.85	3.
W3-175	213.6670	51.4823	0.83	2.

Table .6: Same as Table .1 for the W4 CFHTLS field.

Id	$\alpha$	δ	Z	$\sigma_{S}$
W4- 1	331.9663	-0.8770	0.85	2.
W4- 2	331.9718	0.6677	0.20	2.
W4- 3	331.9737	0.2738	0.45	3.
W4- 4	331.9771	-0.1417	0.94	2.
W4- 5	331.9846	-0.9280	1.10	2.
W4- 6	331.9849	0.7037	1.10	2.
W4- 7	331.9857	0.4758	0.80	4.
W4-8	331.9902	-0.1315	0.75	2.
W4- 9	331.9932	-0.0039	0.85	2.
W4-10	332.0021	-0.2461	0.95	2.
W4-11	332.0081	-0.7752	0.99	2.
W4-12	332.0090	-0.9132	0.57	2.
W4-13	332.0091	-0.4123	0.85	2.
W4-14	332.0109	-0.9067	0.35	4.
W4-15	332.0234	-0.4966	0.55	2.
W4-16	332.0250	-0.2567	1.10	2.
W4-17	332.0286	-0.7518	0.78	4.
W4-18	332.0289	-0.6719	1.08	2.
W4-19	332.0354	0.2253	0.90	2.
W4-20	332.0505	0.0672	0.62	2.
W4-21	332.0530	0.4907	0.25	2.
W4-22	332.0600	0.7283	0.85	3.
W4-23	332.0868	-0.6056	1.10	2.
W4-24	332.0996	-0.4631	1.00	2.
W4-25	332.1028	-0.3856	1.06	2.
W4-26	332.1289	0.6747	1.00	3.
W4-27	332.1439	-0.6720	0.70	2.
W4-28	332.1991	0.0720	1.10	3.
W4-29	332.2048	0.3391	1.10	3.
W4-30	332.2046	-0.6179	1.10	2.
W4-31	332.2004	-0.1054	1.05	2.
W4-31	332.2101	-0.7519	0.90	2.
W4-32	332.2236	0.7653	0.47	3.
W4-33 W4-34	332.2471	-0.5692	1.00	2.
W4-34 W4-35	332.2558	-0.3092	0.50	4.
W4-35 W4-36	332.2656	-0.8793	0.70	2.
	332.2789	0.6015		
W4-37 W4-38	332.2794	0.6013	0.85	3.
			0.47	6.
W4-39 W4-40	332.2805	-0.1778	1.10	2. 2.
	332.2837	0.7597	0.90	2.
W4-41	332.3056	-0.6430	0.40	
W4-42	332.3201	0.2987	0.62	2.
W4-43	332.3271	-0.4229	0.88	2.
W4-44	332.3330	-0.6701	0.78	2.
W4-45	332.3405	-0.6545	1.10	2.
W4-46	332.3617	0.5466	1.10	3.
W4-47	332.3708	-0.1111	1.05	6.
W4-48	332.3812	-0.8991	0.75	2.
W4-49	332.3851	-0.8905	0.99	2.
W4-50	332.4056	-0.6566	0.97	2.
W4-51	332.4182	-0.0241	0.65	2.
W4-52	332.4254	0.3413	1.00	2.
W4-53	332.4343	-0.6839	0.73	4.
W4-54	332.4495	0.6212	0.83	2.
W4-55	332.4648	0.7401	0.98	2.

Table .6: continued.

Id	α	δ	Z	$\sigma_{S}$
W4-56	332.4693	0.5982	0.65	2.
W4-57	332.4714	-0.5294	0.49	6.
W4-58	332.4764	0.7381	0.70	3.
W4-59	332.4810	-0.0801	1.10	4.
W4-60	332.4890	-0.9272	1.10	6.
W4-61	332.4908	-0.2450	1.10	2.
W4-62	332.4962	0.6169	1.07	3.
W4-63	332.5133	-0.7839	0.70	2.
W4-64	332.5320	0.1193	0.85	3.
W4-65	332.5458	-0.3913	0.75	2.
W4-66	332.5467	0.0753	0.53	3.
W4-67	332.5555	-0.6826	1.01	2.
W4-68	332.5880	0.7342	0.90	2.
W4-69	332.5902	-0.8422	1.00	2.
W4-70	332.6049	0.4083	0.60	2.
W4-71	332.6107	-0.8195	1.10	6.
W4-72	332.6165	-0.1973	1.07	6.
W4-73	332.6206	-0.5345	0.90	6.
W4-74	332.6236	0.5021	1.05	2.
W4-75	332.6320	0.5348	0.20	2.
W4-76	332.6419	-0.7475	0.95	2.
W4-77	332.6618	-0.2959	0.90	6.
W4-78	332.6709	0.3668	0.50	3.
W4-79	332.6817	-0.4406	1.08	2.
W4-80	332.6880	0.4011	0.35	2.
W4-81	332.6883	0.5566	0.40	2.
W4-82	332.6937	0.3148	0.95	2.
W4-83	332.6938	0.2404	0.75	2.
W4-84	332.6940	0.1565	0.45	4.
W4-85	332.6965	0.5545	0.60	2.
W4-86	332.6997	-0.7890	1.10	6.
W4-87	332.7018	0.7900	1.10	2.
W4-88	332.7177	0.2306	1.00	2.
W4-89	332.7199	-0.1082	1.07	2.
W4-90	332.7328	-0.6341	1.05	2.
W4-91	332.7476	0.8050	1.00	2.
W4-92	332.7493	0.2634	0.50	2.
W4-93	332.7520	-0.8317	0.90	4.
W4-94	332.7751	-0.6310	0.95	2.
W4-95	332.7844	-0.3319	0.95	5.
W4-96	332.7855	-0.5438	0.60	2.
W4-97	332.7897	-0.0426	0.35	2.
W4-98	332.7957	-0.4790	1.05	2.
W4-99	332.7965	-0.1144	1.05	2.

