Efficient Marginal Likelihood Computation for Gaussian Processes and Kernel Ridge Regression

Andrea Schirru¹, Simone Pampuri¹, Giuseppe De Nicolao¹ and Seán McLoone²

(1) University of Pavia, Italy, (2) National University of Ireland, Maynooth
andrea.schirru@unipv.it, simone.pampuri@unipv.it,
giuseppe.denicolao@unipv.it, sean.mcloone@eeng.nuim.ie

November 27, 2024

Abstract

Statistical learning methodologies are nowadays applied in several scientific and industrial settings; in general, any application that strongly relies on data and would benefit from predictive capabilities is a candidate for such approaches. In a Bayesian learning setting, the posterior distribution of a predictive model arises from a trade-off between its prior distribution and the conditional likelihood of observed data. Such distribution functions usually rely on additional hyperparameters which need to be tuned in order to achieve optimum predictive performance; this operation can be efficiently performed in an Empirical Bayes fashion by maximizing the posterior marginal likelihood of the observed data. Since the score function of this optimization problem is in general characterized by the presence of local optima, it is necessary to resort to global optimization strategies, which require a large number of function evaluations. Given that the evaluation is usually computationally intensive and badly scaled with respect to the dataset size, the maximum number of observations that can be treated simultaneously is quite limited. In this paper, we consider the case of hyperparameter tuning in Gaussian process regression. A straightforward implementation of the posterior loglikelihood for this model requires $\mathcal{O}(N^3)$ operations for every iteration of the optimization procedure, where N is the number of examples in the input dataset. We derive a novel set of identities that allow, after an initial overhead of $\mathcal{O}(N^3)$, the evaluation of the score function, as well as the Jacobian and Hessian matrices, in $\mathcal{O}(N)$ operations. We prove how the proposed identities, that follow from the eigendecomposition of the kernel matrix, yield a reduction of several orders of magnitude in the computation time for the hyperparameter optimization problem. Notably, our solution provides computational advantages even with respect to state of the art approximations that rely on sparse kernel matrices. A simulation study is used to validate the presented results. In conclusion, it is shown how the contribution of the present paper is the new state of the art for exact hyperparameter tuning in Gaussian process regression.

INTRODUCTION

Statistical learning methodologies are nowadays applied in a wide spectrum of practical situations: notable examples can be easily found in economics [DeMiguel et al., 2009], advanced manufacturing [Lynn et al., 2009], biomedical sciences [Dreiseitl et al., 2001], robotics [Vijayakumar et al., 2002], and generally any data-intensive application that would benefit from reliable prediction capabilities. In short, the goal of statistical learning is to characterize the behavior of a phenomenon from a representative training set of observations. Such characterization, referred to as a model, then allows a probabilistic characterization (or prediction) of unobserved data [Hastie et al., 2005]. In the following, let

$$S = {\mathbf{X} \in \mathbb{R}^{N \times P}, \mathbf{y} \in \mathbb{R}^{N}}$$

denote a training set consisting of an *input matrix*, \mathbf{X} , and a target *output vector*, \mathbf{y} . Typically, the former is associated with easily obtainable information (for instance, sensor readings from an industrial process operation), while the latter relates to more valuable data (such as a qualitative indicator of the aforementioned process, resulting from a costly procedure). The goal is then to find a probabilistic model $f(\cdot)$ such that, given a new observation $\mathbf{x}_{new} \notin \mathcal{S}$, $f(\mathbf{x}_{new})$ will yield an accurate probabilistic description of the unobserved y_{new} .

Here, we focus on the well known Bayesian learning paradigm, according to which the structure of the model f arises as a trade-off between an a priori distribution p(f), reflecting the prior prejudice about the model structure, and a likelihood distribution $p(\mathbf{y}|f)$, that can be seen as a measure of the approximation capabilities of the model [Bernardo and Smith, 1994]. In more rigorous terms, Bayes' theorem states that

$$p(f|\mathbf{y}) \propto p(\mathbf{y}|f)p(f)$$

where $p(f|\mathbf{y})$ is referred to as a posteriori distribution. In general the prior and likelihood distributions rely on a set of unknown hyperparameters θ that must be estimated as part of the training process; it is well known that an optimal tuning of θ is critical to achieving maximum prediction quality. It is common to employ non-informative hyperprior distributions for θ (i.e., $p(\theta) = \text{const}$ for every feasible θ) and then to maximize with respect to θ the residual likelihood distribution

$$p(\mathbf{y}|\theta) \tag{1}$$

obtained by marginalizing $p(\mathbf{y}|f,\theta)$ with respect to f. There are two major challenges to achieving this result: (i) score function evaluation is usually computationally demanding and badly scaled with respect to the size of \mathcal{S} ; and (ii) in nontrivial cases, the score function has multiple local maxima [Carlin and Louis, 1997]. While iterative global optimization techniques can be employed to overcome these challenges, in general, they require a large number of function evaluations/iterations to converge [Karaboga and Basturk, 2008]. It is immediately apparent that the combination of these issues can lead to computationally

intractable problems for many real life datasets. Remarkably, this problem is so relevant that a number of approximate formulations have been researched in the last decade in order to reduce the computational demand: see for example [Smola and Bartlett, 2001] and [Lázaro-Gredilla et al., 2010].

In this paper, a novel set of equations is developed for the efficient computation of the marginalized log-distribution, as well as its Jacobian and Hessian matrices, for the specific case of Gaussian process regression. The proposed computation, which exploits an eigendecomposition of the Kernel matrix, has an initial overhead of $\mathcal{O}(N^3)$, after which it is possible to calculate the quantities needed for the iterative maximization procedure with a complexity of $\mathcal{O}(N)$ per iteration. Notably, this result makes the proposed solution amenable even in comparison to the aforementioned approximations.

The remainder of the paper is organized as follows: The problem of tuning hyperparameters via marginal likelihood maximization in the cases of Gaussian process regression is introduced in Section 1. Section 2 then derives and presents the main results of the paper, and states the computational advantage with respect to the state of the art. The results are validated with the aid of a simulation study in Section 3. Finally, following the conclusions of the paper, Appendix A provides mathematical proofs of the main results.

1 PROBLEM STATEMENT

In this section, the hyperparameter optimization problem for Gaussian process regression is presented. In the following, let

$$G(\mu, \mathbf{\Sigma}; \mathbf{x}) = \frac{1}{(2\pi)^{n/2} |\mathbf{\Sigma}|^{1/2}} \exp\left(-\frac{1}{2}(\mathbf{x} - \mu)\mathbf{\Sigma}^{-1}(\mathbf{x} - \mu)'\right)$$

be the probability distribution function of a multivariate Gaussian random variable with expected value μ and covariance matrix Σ , and let

$$\mathcal{L} = -\frac{1}{2}\log|\mathbf{\Sigma}| - \frac{1}{2}(\mathbf{x} - \mu)\mathbf{\Sigma}^{-1}(\mathbf{x} - \mu)'$$
(2)

be the log-likelihood of such a distribution up to an additive constant. Furthermore, consider the following theorem that was first defined in [Miller, 1964].

Theorem 1.1 Let $\mathbf{A} \in \mathbb{R}^{s \times s}$, $\mathbf{a} \in \mathbb{R}^{s}$, $\mathbf{B} \in \mathbb{R}^{t \times t}$, $\mathbf{b} \in \mathbb{R}^{t}$ and $\mathbf{Q} \in \mathbb{R}^{s \times t}$. Let $\mathbf{x} \in \mathbb{R}^{t}$ be an input variable. It holds that

$$G(\mathbf{a}, \mathbf{A}; \mathbf{Q}\mathbf{x})G(\mathbf{b}, \mathbf{B}; \mathbf{x}) = G(\mathbf{a}, \mathbf{A} + \mathbf{Q}\mathbf{B}\mathbf{Q}'; \mathbf{b})G(\mathbf{d}, \mathbf{D}; \mathbf{x})$$

with

$$D = (Q'A^{-1}Q + B^{-1})^{-1}$$

$$d = b + DQ'A^{-1}(a - Qb)$$

Given a training set S, let $\mathbf{K} \in \mathbb{R}^{N \times N}$ be the full kernel matrix whose [i, j] entry is defined as

$$\mathbf{K}[i,j] = \mathcal{K}(\mathbf{x}_i, \mathbf{x}_j) \tag{3}$$

where $\mathcal{K}(\cdot,\cdot)$ is a suitable positive definite kernel function and \mathbf{x}_k is the k-th row of \mathbf{X} . Furthermore, consider a parametrization of the model f such that

$$f(\tilde{x}; \mathbf{c}) = \mathbf{k}_{\tilde{\mathbf{x}}} \mathbf{c} + \epsilon \tag{4}$$

where $\epsilon \sim N(0, \sigma^2)$ is a noise term, $\mathbf{k}_{\tilde{\mathbf{x}}} \in \mathbb{R}^{1 \times N}$ is a row vector whose j-th element is

$$\mathbf{k}_{\tilde{\mathbf{x}}}[j] = \mathcal{K}(\tilde{\mathbf{x}}, \mathbf{x}_j)$$

and \mathbf{c} is the unknown parameter vector. This model structure relies on RKHS (Reproducing Kernel Hilbert Spaces) theory, the details of which are beyond the scope of this paper; the interested reader is referred to [?] and [Shawe-Taylor and Cristianini, 2004]. In the following, we restrict consideration to the case where the observation likelihood is derived from equation (4) as

$$\mathbf{y}|\mathbf{c} \sim N(\mathbf{K}\mathbf{c}, \sigma^2 \mathbf{I})$$
 (5)

and the prior distribution of \mathbf{c} is

$$\mathbf{c} \sim N(0, \lambda^2 \mathbf{K}^{-1}) \tag{6}$$

The hyperparameter λ^2 accounts for the variability of the coefficient vector \mathbf{c} , while σ^2 is the output variance defined in equation (4). Notably, equations (5) and (6) describe Gaussian process regression [Rasmussen, 2004] as well as the Bayesian interpretation of kernel ridge regression. Applying Bayes' theorem yields

$$p(\mathbf{c}|\mathbf{y}) \propto p(\mathbf{y}|\mathbf{c})p(\mathbf{c})$$

and the posterior distribution of ${\bf c}$ can be readily computed using Theorem 1.1 as

$$\mathbf{c}|\mathbf{y} \sim N(\mu_{\mathbf{c}}, \boldsymbol{\Sigma}_{\mathbf{c}})$$
 (7)

$$\mu_{\mathbf{c}} = \left(\mathbf{K} + \frac{\sigma^2}{\lambda^2} \mathbf{I}\right)^{-1} \mathbf{y}$$
 (8)

$$\Sigma_{\mathbf{c}} = \sigma^2 \left(\mathbf{K} + \frac{\sigma^2}{\lambda^2} \mathbf{I} \right)^{-1} \mathbf{K}^{-1}$$
 (9)

By combining (4) and (7), the prediction distribution for \tilde{y} is

$$f(\tilde{\mathbf{x}}; \mathbf{c}|\mathbf{y}) \sim N(\mathbf{k}_{\tilde{\mathbf{x}}}\mu_{\mathbf{c}}, \mathbf{k}_{\tilde{\mathbf{x}}}\boldsymbol{\Sigma}_{\mathbf{c}}{\mathbf{k}_{\tilde{\mathbf{x}}}}' + \sigma^2)$$

The posterior distribution of \mathbf{y} , obtained by marginalizing with respect to \mathbf{c} , reads then

$$\mathbf{y}|(\sigma^2, \lambda^2) \sim N(\mu_{\mathbf{y}}, \mathbf{\Sigma}_{\mathbf{y}})$$

with

$$\mu_{\mathbf{y}} = \mathbf{K}\mu_c = \mathbf{K} \left(\mathbf{K} + \frac{\sigma^2}{\lambda^2} \mathbf{I} \right)^{-1} \mathbf{y}$$
 (10)

$$\Sigma_{\mathbf{y}} = \mathbf{K}\Sigma_{\mathbf{c}}\mathbf{K} + \sigma^{2}\mathbf{I} = \sigma^{2}\left(\mathbf{K}\left(\mathbf{K} + \frac{\sigma^{2}}{\lambda^{2}}\mathbf{I}\right)^{-1} + \mathbf{I}\right)$$
 (11)

It is apparent that, after the marginalization with respect to \mathbf{c} , the posterior distribution $p(\mathbf{y}|(\sigma^2,\lambda^2))$ depends only on the unknown hyperparameters σ^2 and λ^2 . The optimal values for these hyperparameters arise as the solution to the optimization problem

$$\{\hat{\sigma}^2, \hat{\lambda}^2\} = \arg\max_{\sigma^2, \lambda^2} p(\mathbf{y}|(\sigma^2, \lambda^2))$$
 (12)

subject to the constraints

$$\begin{cases} \sigma^2 > 0\\ \lambda^2 > 0 \end{cases} \tag{13}$$

Equation (12) is usually log-transformed for numerical reasons and converted to a minimization problem, that is:

$$\{\hat{\sigma}^2, \hat{\lambda}^2\} = \arg\min_{\sigma^2, \lambda^2} \mathcal{L}_y$$
 (14)

again subject to (13), where

$$\mathcal{L}_y := \mathcal{L}_y(\sigma^2, \lambda^2) = -2\log p(\mathbf{y}|(\sigma^2, \lambda^2))$$

Notably, equation (14) defines a global optimization problem whose score function derives from equation (2) as

$$\mathcal{L}_y = -2\log(p(\mathbf{y}|(\sigma^2, \lambda^2))) = \log|\mathbf{\Sigma}_{\mathbf{y}}| + (\mu_{\mathbf{y}} - \mathbf{y})\mathbf{\Sigma}_{\mathbf{y}}^{-1}(\mu_{\mathbf{y}} - \mathbf{y})'$$
 (15)

1.1 Optimization Strategies for Likelihood Maximization

In order to minimize the nonconvex score function \mathcal{L}_y , it is necessary to resort to a global optimization procedure. The optimal solution is typically obtained in two steps: first, an approximate global minimizer is found by means of a global optimization procedure; notable examples include grid search strategies, Particle Swarm Optimization (PSO) and Genetic Algorithms [Petelin et al., 2011]. Usually, such methods rely only on evaluations of the score function itself, and not on its derivatives, and can generally avoid being trapped in local minima. The approximate minimizer obtained is subsequently used as the

starting point for a descent algorithm (such as the Steepest Descent or Newton-Raphson method) that exploits the Jacobian (and possibly the Hessian) of the score function to converge to a local optimal solution. To summarize,

- The global optimization step requires a large number of evaluations of the score function \mathcal{L}_y in order to span the parameter space in a dense way
- The local optimization step requires the evaluation of \mathcal{L}_y , and its Jacobian (and Hessian, if needed by the method) once per iteration, but usually only needs a small number of iterations to converge

In order to characterize the computational costs associated with each iteration, consider the identity

$$(\mu_{\mathbf{y}} - \mathbf{y}) = \frac{1}{\sigma^2} (\mathbf{\Sigma}_{\mathbf{y}} - 2\sigma^2 \mathbf{I}) \mathbf{y}$$

This allows \mathcal{L}_y to be conveniently expressed as

$$\mathcal{L}_{y} = \log |\mathbf{\Sigma}_{\mathbf{y}}| + \frac{1}{\sigma^{4}} \mathbf{y}' \mathbf{\Sigma}_{\mathbf{y}} \mathbf{y} + 4 \mathbf{y}' \mathbf{\Sigma}_{\mathbf{y}}^{-1} \mathbf{y} - 4 \frac{\mathbf{y}' \mathbf{y}}{\sigma^{2}}$$
(16)

It is apparent, given equation (11), that it is necessary to compute the inverse of an $N \times N$ matrix in order to evaluate \mathcal{L}_y , an operation that has a computational complexity of $\mathcal{O}(N^3)$. The Jacobian computation also has an $\mathcal{O}(N^3)$ bottleneck due to the term

$$\frac{\partial \log |\mathbf{\Sigma_y}|}{\partial \sigma^2} = \operatorname{tr}\left(\mathbf{\Sigma_y}^{-1} \frac{\partial \mathbf{\Sigma_y}}{\partial \sigma^2}\right)$$

At this point, having both $\Sigma_{\mathbf{y}}$ and $\Sigma_{\mathbf{y}}^{-1}$ stored in memory, it is possible to compute the Hessian matrix with a complexity of $\mathcal{O}(N^2)$. In conclusion, a computational complexity of $\mathcal{O}(N^3)$, along with a memory storage of $\mathcal{O}(N^2)$, is required to perform each iteration of both the global and local optimization steps. This poses a severe constraint on the maximum size of dataset that can be employed to solve the hyperparameter optimization problem: for this reason, state of the art techniques for overcoming such complexity constraints commonly rely on sparse approximations [?].

2 MARGINAL LOGLIKELIHOOD VIA KER-NEL DECOMPOSITION

Section 1 showed that the marginalized likelihood maximization problem for Gaussian process regression is characterized by local optimality and high computational complexity. In practical applications this represents a strict constraint on the size of the training dataset \mathcal{S} . In this section, a novel set of identities to efficiently compute the quantities involved in the optimization problem are

derived and discussed. Specifically, in order to perform both the global and local optimization steps described in the previous section, the following quantities need to be repeatedly computed for different parameter values:

- Score function $\mathcal{L}_y(\sigma^2, \lambda^2)$
- First order derivatives $\frac{\partial \mathcal{L}_y(\sigma^2, \lambda^2)}{\partial \sigma^2}$ and $\frac{\partial \mathcal{L}_y(\sigma^2, \lambda^2)}{\partial \lambda^2}$
- Second order derivatives $\frac{\partial^2 \mathcal{L}_y(\sigma^2, \lambda^2)}{\partial^2 \sigma^2}$, $\frac{\partial^2 \mathcal{L}_y(\sigma^2, \lambda^2)}{\partial^2 \lambda^2}$ and $\frac{\partial^2 \mathcal{L}_y(\sigma^2, \lambda^2)}{\partial \sigma^2 \partial \lambda^2}$

In the following, let $\mathbf{U} \in \mathbb{R}^{N \times N}$ be the eigenvector matrix and $\mathbf{S} \in \mathbb{R}^{N \times N}$ be the diagonal eigenvalues matrix such that

$$\mathbf{USU}' = \mathbf{K} \tag{17}$$

where **K** is defined in equation (3) and let s_i be the *i*-th ordered eigenvalue of **K**. Furthermore, let \tilde{y}_i be the *i*-th element of the vector

$$\tilde{\mathbf{y}} = \mathbf{U}'\mathbf{y} \tag{18}$$

Since the kernel matrix **K** has, in general, full rank, the cost of its eigendecomposition is $\mathcal{O}(N^3)$: this is the initial overhead associated with the proposed set of identities. Propositions 2.1 to 2.3 summarize the main results of the present contribution. Supporting proofs are included in Appendix A.

Proposition 2.1 It holds that

$$\mathcal{L}_{y} = N \log \sigma^{2} + \sum_{i=1}^{N} \left(\log d_{i} + \tilde{y}_{i}^{2} g_{i} \right) - 4 \frac{\mathbf{y}' \mathbf{y}}{\sigma^{2}}$$
(19)

where

$$d_i = \frac{s_i}{s_i + \frac{\sigma^2}{\lambda^2}} + 1 = \frac{2\lambda^2 s_i + \sigma^2}{\lambda^2 s_i + \sigma^2}$$

is the i-th eigenvalue of $\Sigma_{\mathbf{v}}$, and

$$g_i = \frac{d_i^2 + 4}{\sigma^2 d_i} = \frac{8\,\lambda^4\,{s_i}^2 + 12\,\lambda^2\,{s_i}\,\sigma^2 + 5\,\sigma^4}{\sigma^2\,\left(\sigma^2 + \lambda^2\,{s_i}\right)\,\left(\sigma^2 + 2\,\lambda^2\,{s_i}\right)}$$

is the i-th eigenvalue of $(\sigma^{-4}\Sigma_y + 4\Sigma_y^{-1})$

Proposition 2.1 exploits the *simultaneously diagonalizable* property of the following pairs of matrices:

• **K** and
$$\left(\mathbf{K} + \frac{\sigma^2}{\lambda^2}\right)^{-1}$$

•
$$\mathbf{K} \left(\mathbf{K} + \frac{\sigma^2}{\lambda^2} \right)^{-1}$$
 and $\left(\mathbf{K} \left(\mathbf{K} + \frac{\sigma^2}{\lambda^2} \right)^{-1} + \mathbf{I} \right)^{-1}$

to compute \mathcal{L}_y as a function of the eigenvalues of **K** with a complexity of $\mathcal{O}(N)$.

Proposition 2.2 It holds that

$$\frac{\partial \mathcal{L}_y}{\partial \sigma^2} = \frac{N}{\sigma^2} + 4 \frac{\mathbf{y}' \mathbf{y}}{\sigma^4} + \sum_{i=1}^{N} \left(\frac{\partial \log d_i}{\partial \sigma^2} + \tilde{y}_i^2 \frac{\partial g_i}{\partial \sigma^2} \right)$$
(20)

$$\frac{\partial \mathcal{L}_y}{\partial \lambda^2} = \sum_{i=1}^N \left(\frac{\partial \log d_i}{\partial \lambda^2} + \tilde{y}_i^2 \frac{\partial g_i}{\partial \lambda^2} \right)$$
 (21)

with

$$\frac{\partial \log d_i}{\partial \sigma^2} = \frac{1}{\sigma^2 + 2\lambda^2 s_i} - \frac{1}{\sigma^2 + \lambda^2 s_i}$$
 (22)

$$\frac{\partial \log d_i}{\partial \lambda^2} = \frac{s_i \sigma^2}{(\sigma^2 + \lambda^2 s_i) (\sigma^2 + 2 \lambda^2 s_i)}$$
 (23)

and

$$\frac{\partial g_i}{\partial \sigma^2} = -\frac{4}{\sigma^4} - \frac{\sigma^8 - 2\lambda^4 s_i^2 \sigma^4}{\sigma^4 (\sigma^2 + \lambda^2 s_i)^2 (\sigma^2 + 2\lambda^2 s_i)^2}$$
(24)

$$\frac{\partial g_i}{\partial \lambda^2} = \frac{s_i}{(\sigma^2 + \lambda^2 s_i)^2} - \frac{4 s_i}{(\sigma^2 + 2 \lambda^2 s_i)^2}$$
 (25)

Proposition 2.3

$$\frac{\partial^2 \mathcal{L}_y}{\partial^2 \lambda^2} = \sum_{i=1}^N \left(\frac{\partial^2 \log d_i}{\partial^2 \lambda^2} + \tilde{y}_i^2 \frac{\partial^2 g_i}{\partial^2 \lambda^2} \right)$$
 (26)

$$\frac{\partial^2 \mathcal{L}_y}{\partial \lambda^2 \partial \sigma^2} = \sum_{i=1}^N \left(\frac{\partial^2 \log d_i}{\partial \lambda^2 \partial \sigma^2} + \tilde{y}_i^2 \frac{\partial^2 g_i}{\partial^2 \lambda^2 \partial \sigma^2} \right)$$
(27)

$$\frac{\partial^2 \mathcal{L}_y}{\partial^2 \sigma^2} = -\frac{N}{\sigma^4} - 8 \frac{\mathbf{y}' \mathbf{y}}{\sigma^6} + \sum_{i=1}^N \left(\frac{\partial^2 \log d_i}{\partial^2 \sigma^2} + \tilde{y}_i^2 \frac{\partial^2 g_i}{\partial^2 \sigma^2} \right)$$
(28)

(29)

with

$$\frac{\partial^2 \log d_i}{\partial^2 \lambda^2} = \frac{s_i^2}{(\sigma^2 + \lambda^2 s_i)^2} - \frac{4 s_i^2}{(\sigma^2 + 2 \lambda^2 s_i)^2}$$
(30)

$$\frac{\partial^2 \log d_i}{\partial \sigma^2 \partial \lambda^2} = \frac{s_i}{(\sigma^2 + \lambda^2 s_i)^2} - \frac{2 s_i}{(\sigma^2 + 2 \lambda^2 s_i)^2}$$
(31)

$$\frac{\partial^2 \log d_i}{\partial^2 \sigma^2} = \frac{1}{\left(\sigma^2 + \lambda^2 s_i\right)^2} - \frac{1}{\left(\sigma^2 + 2\lambda^2 s_i\right)^2}$$
(32)

and

$$\frac{\partial^2 g_i}{\partial^2 \lambda^2} = \frac{16 \, s_i^2}{\left(\sigma^2 + 2 \, \lambda^2 \, s_i\right)^3} - \frac{2 \, s_i^2}{\left(\sigma^2 + \lambda^2 \, s_i\right)^3} \tag{33}$$

$$\frac{\partial^{2} g_{i}}{\partial \sigma^{2} \partial \lambda^{2}} = \frac{8 s_{i}}{(\sigma^{2} + 2 \lambda^{2} s_{i})^{3}} - \frac{2 s_{i}}{(\sigma^{2} + \lambda^{2} s_{i})^{3}}
\frac{\partial^{2} g_{i}}{\partial^{2} \sigma^{2}} = \frac{8}{\sigma^{6}} - \frac{12 \lambda^{6} s_{i}^{3} \sigma^{6} + 12 \lambda^{4} s_{i}^{2} \sigma^{8} - 2 \sigma^{12}}{\sigma^{6} (\sigma^{2} + \lambda^{2} s_{i})^{3} (\sigma^{2} + 2 \lambda^{2} s_{i})^{3}}$$
(34)

$$\frac{\partial^2 g_i}{\partial^2 \sigma^2} = \frac{8}{\sigma^6} - \frac{12 \lambda^6 s_i^3 \sigma^6 + 12 \lambda^4 s_i^2 \sigma^8 - 2 \sigma^{12}}{\sigma^6 (\sigma^2 + \lambda^2 s_i)^3 (\sigma^2 + 2 \lambda^2 s_i)^3}$$
(35)

Propositions 2.2 and 2.3 apply standard calculus rules to compute the Jacobian and Hessian matrices of \mathcal{L}_y with a complexity of $\mathcal{O}(N)$; it should be noted that all the presented quantities are also valid when K does not have full rank. Versions of Equations (19), (20), (21), (26), (27) and (28) that are expressed directly in terms of the eigenvalues s_i are included in Appendix A. Remarkably, by employing the proposed set of identities, it is possible to compute the current score function, Jacobian vector and Hessian matrix in $\mathcal{O}(N)$ for every iteration of an optimization algorithm, following an initial overhead of $\mathcal{O}(N^3)$ for the eigendecomposition of \mathbf{K} .

The convenient properties of the proposed set of equations allow to assess the uncertainty of the estimated model, described by equation (9), with reduced computational complexity: this result, whose proof is not reported because of its simplicity, is summarized in the following

Proposition 2.4 It is apparent that, in order to compute the quantity

$$Var[\mathbf{c}|\mathbf{y}] = \mathbf{\Sigma}_{\mathbf{c}} = \sigma^2 \left(\mathbf{K} + \frac{\sigma^2}{\lambda^2} \mathbf{I} \right)^{-1} \mathbf{K}^{-1}$$
(36)

two $N \times N$ matrices need to be inverted; this results in a cost of $\mathcal{O}(N^3)$. By exploiting again the SVD of K, it follows that

$$\Sigma_{c} = \mathbf{UQU'} \tag{37}$$

where \mathbf{Q} is a diagonal matrix whose i-th element is

$$q_i = \frac{\sigma^2 \lambda^2}{(\lambda^2 s_i + \sigma^2) s_i}$$

It follows that the matrix Σ_c can be computed using Strassen's algorithm in $\mathcal{O}(N^{\log_2 7}) \approx \mathcal{O}(N^{2.807})$ operations [Strassen, 1969]. In most cases, only a part of the uncertainty matrix is of interest (for example, only the diagonal elements). It is immediate to notice that, using equation (37), it is possible to compute directly only the interesting elements (in $\mathcal{O}(N)$ each), where equation (36) would still require matrix inversion operations of the usual $\mathcal{O}(N^3)$ complexity.

2.1 Proof of Computational Advantage

In order to characterize the advantage that the new formulation brings to the problem at hand, we consider an iterative global optimization technique that is able to solve problem (14) in k^* steps. As discussed in Section 1.1, when the new set of identities is not employed the solution of (14) costs

$$\tau_0 = k^* \mathcal{O}(N^3)$$

In contrast, when the new set of identities is used, the cost is instead

$$\tau_1 = \mathcal{O}(N^3) + k^* \mathcal{O}(N)$$

Provided the number of examples, N, is such that $N^3 \gg N$, it follows that

$$\frac{\tau_0}{\tau_1} = \mathcal{O}(k^*) \tag{38}$$

Hence, the eigendecomposition formulation results in a speed-up in the solution of (14) by a factor k^* . The number of iterations k^* depends, of course, on the characteristics of \mathcal{S} , the optimization algorithm employed and the stopping criteria selected. In practice it is common to encounter problems where the value of k^* is in the hundreds. Note that there exists an upper bound on the achievable speed-up:

$$\lim_{k^* \to \infty} \frac{\tau_0}{\tau_1} = \mathcal{O}(N^2) \tag{39}$$

For reasonably sized dataset this upper limit has little practical implication (for N=200, equation (39) would only be relevant if the number of steps needed, k^* , is of the order of 40000). By combining (38) and (39), the final speed-up order reads

$$\frac{\tau_0}{\tau_1} = \mathcal{O}(\min\left\{k^*, \ N^2\right\}) \tag{40}$$

In order to practically implement the proposed set of equations, memory storage of $\mathcal{O}(N)$ is required: specifically, all the quantities defined in Proposition 2.1, 2.2 and 2.3 are computable as a function of the eigenvalues s_i and

the projected target values \tilde{y}_i (since, following from the properties of Singular Value Decomposition, $\tilde{\mathbf{y}}'\tilde{\mathbf{y}} = \mathbf{y}'\mathbf{y}$). This represents an additional advantage with respect to the procedure described in Section 2, which has $\mathcal{O}(N^2)$ storage requirements. In conclusion, it has been proven that the proposed methodology is able to speed-up hyperparameter tuning operations by many orders of magnitude (up to a factor of N^2) and can be implemented with much lower memory requirements than conventional approaches. Furthermore, in the case of multiple-output training datasets, such that

$$S = {\mathbf{X}, \mathbf{y}_1, \ldots, \mathbf{y}_M}$$

the proposed technique has the advantage that the eigendecomposition need only be computed once (since \mathbf{K} depends only on \mathbf{X}), to solve the M tuning problems: no additional computational overhead is needed for multiple output-problems. Since state of the art sparse approximations have a computational complexity of $\mathcal{O}(Nm^2)$ per evaluation, where m^2 is the number of non-zero elements of the approximation of \mathbf{K} [?], it is apparent that the proposed set of identities provides a speed-up of hyperparameter tuning even with respect to approximate methods, at least if k^* exceeds a certain threshold that depends on the sparsity rate m/N.

2.2 Kernel Hyperparameters Tuning

It is quite common for the kernel function $\mathcal K$ to depend on additional hyperparameters, such that

$$\mathcal{K}(x,y) := \mathcal{K}(x,y; \theta)$$

Notable examples of such parameters are the bandwidth parameter ξ^2 of the Radial Basis Function kernel

$$\mathcal{K}(x,y) = \exp\left(-\frac{||x-y||^2}{2\xi^2}\right)$$

and the degree l of the Polynomial kernel

$$\mathcal{K}(x,y) = (\langle x,y \rangle + 1)^l$$

Since the matrix **K** depends on θ , it is in general necessary to recompute the eigendecomposition every time a better value of θ is found. It is possible, however, to exploit the convenient features of the proposed calculations with an efficient two-step strategy, summarized in the following algorithm.

Algorithm 1: Two-step procedure for additional hyperparameter tuning

Let θ be the additional hyperparameter vector, and let $g_0(\cdot)$ and $g_1(\cdot)$ be implementations of iterative techniques such that

$$\begin{aligned}
\hat{\theta}_{k+1} &= g_0(\hat{\theta}_k) \\
\hat{\sigma}_{k+1}^2 &= g_1(\hat{\sigma}_k^2) \\
\hat{\lambda}_{k+1}^2 &= g_1(\hat{\lambda}_k^2)
\end{aligned}$$

where k is the current iteration number. Given suitable initial values $\hat{\theta}_0$, $\hat{\sigma}_0^2$ and $\hat{\lambda}_0^2$, consider the following optimization procedure:

- 1. For $k = 0, ..., k_{max}$
 - (a) $\hat{\theta}_{k+1} = g_0(\hat{\theta}_k)$
 - (b) For $j = 0, ..., j_{max}$

i.
$$\hat{\sigma}_{k+1}^2 = g_1(\hat{\sigma}_k^2)$$

ii.
$$\hat{\lambda}_{k+1}^2 = g_1(\hat{\lambda}_k^2)$$

iii. Stop if criterion is met

- (c) End for
- (d) Stop if criterion is met
- 2. End for

It is then possible to reduce the number of required $\mathcal{O}(N^3)$ operations by implementing an efficient $(\mathcal{O}(N))$ internal loop: this allows a conventional line search to be performed on the "expensive" hyperparameter, while solving the inner loop problems with a much higher efficiency.

3 SIMULATION RESULTS

In order to precisely assess the computational complexity of evaluating the proposed set of identities, a simulation study was conducted for a range of datasets of different sizes. For the sake of reproducibility, we briefly describe the simulation environment: the results were obtained using the MATLAB R2010a numerical engine, running on an Intel(R) Core(TM)2 Quad CPU Q9550 with a clock speed of 2.83GHz, 8 GB of RAM memory and running a 64 bit edition of Windows 7. Given that Propositions 2.1 to 2.3 predict that $\tau_1(N) = \mathcal{O}(N)$, the goal is to estimate the coefficients of the linear models

$$\tau(N) = a + bN$$

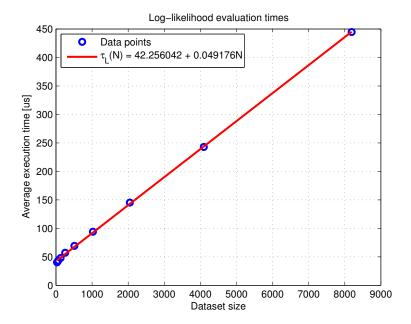


Figure 1: Simulation results for the evaluation of the score function \mathcal{L}_{ν}

for the computational complexity of the score function evaluation (19), Jacobian evaluation (20 and 21) and Hessian evaluation (26, 27 and 28). In order to obtain a representative dataset, the average execution time (on 10^5 iterations) of these quantities was evaluated for values of N ranging from 32 to 8192 on a logarithmic scale.

Figure 1 shows the simulation results obtained for the evaluation of the proposed score function equation (19). Here, the x-axis is the number of datapoints, N, in the dataset and the y-axis is the average computation time (in microseconds). The estimated complexity function is

$$\tau_L(N) \simeq 42.26 + 0.05N \ [\mu s]$$
 (41)

Remarkably, the computational overhead for evaluating \mathcal{L}_y is only 0.05 microseconds per observation: This is especially relevant for the global optimization step, which involves a large number of such evaluations.

Figure 2 shows the simulation results for the estimation of the computational complexity of equations (20) and (21). The estimated complexity is

$$\tau_J(N) \simeq 44.54 + 0.086N \ [\mu s]$$
 (42)

As two values need to be computed to build the Jacobian, it is not surprising that the slope coefficient is about twice that of the score function evaluation (equation (41)).

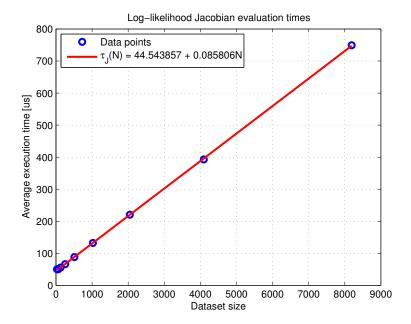


Figure 2: Simulation results for the evaluation of the Jacobian of the score function \mathcal{L}_y

The Hessian evaluation, arising from equations (26), (27) and (28), yields somewhat surprising results. As shown in Figure 3, the piecewise linear model

$$\tau_H(N) \simeq \begin{cases} 64.04 + 1.39N \ [\mu s] & N \le 1024\\ 1347.81 + 0.13N \ [\mu s] & N > 1024 \end{cases}$$
(43)

was needed in order to fit the data. Surprisingly, a large reduction (about an order of magnitude) in the slope is observed for N>1024. As this feature cannot be linked to the theoretical formulation of Proposition 2.3, the authors conjecture that it relates to internal procedures of the MATLAB numerical engine. Indeed, the simulation experiment was conducted on several computers yielding similar results. It is interesting to observe that the slope of τ_H for N>1024 is about one and half times the slope of τ_J and three times the slope of τ_L : this is consistent with the number of unique quantities needed for the Hessian computation.

These simulation results allow the amount of time needed to evaluate all the quantities of the optimization to be estimated. Following on from equations (41), (42) and (43) (with N > 1024), and assuming a local descent algorithm that makes use of Hessian information, the per iteration computational time for the local optimization step is given by

$$\tau_{LC}(N) \simeq 1434.61 + 0.266N \ [\mu s]$$
 (44)

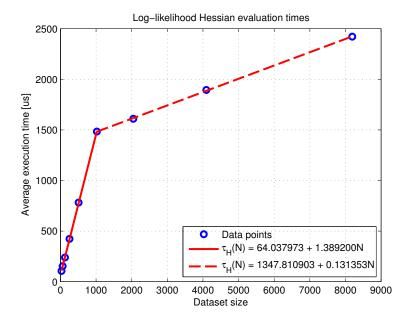


Figure 3: Simulation results for the evaluation of the Hessian of the score function \mathcal{L}_y

while the per iteration computation time for the global optimization step, which depends only on the evaluation of \mathcal{L}_y is given by

$$\tau_{GC}(N) \simeq 44.54 + 0.086N \ [\mu s]$$
 (45)

Thus for a dataset with N=8000 datapoints, for example, the local optimization step computation time is only 3.56 milliseconds per iteration while that of the global optimization step is a mere 440 microseconds. These numbers are even more impressive when one realizes that without the new set of identities, an optimization problem of this size would normally be considered intractable [Rasmussen and Kuss, 2004].

CONCLUSIONS

In practical statistical learning applications, hyperparameter tuning plays a key role in achieving the desired prediction capabilities. Such tuning is usually performed by means of maximization of marginalized posterior likelihood, which presents two main challenges: (i) being a nonconvex optimization problem with local optimal points, global optimization techniques (that are usually demanding in terms of number of function evaluation) must be used, and (ii) such evaluations are usually computationally intensive and scale badly with the number of examples in the training dataset. In the cases considered in this paper, namely

kernel ridge regression and Gaussian process regression techniques, evaluating the score function has a complexity of $\mathcal{O}(N^3)$: as a consequence, it is often impractical to tune the hyperparameters using a dataset of sufficient dimensions.

In this paper, a set of new identities derived from a spectral decomposition of the kernel matrix are employed to reduce drastically such complexity. Specifically, after the initial decomposition (that costs $\mathcal{O}(N^3)$), all the quantities involved in the problem are computable in $\mathcal{O}(N)$. This represents an advantage of several orders of magnitude with respect to the state of the art for exact solutions: specifically, it allows the hyperparameter tuning problem to be solved with a speed-up factor $\mathcal{O}(k^*)$, where k^* is the number of required iterations. Furthermore, the required memory storage for the new equations is $\mathcal{O}(N)$, as opposed to $\mathcal{O}(N^2)$. It is then possible to use much larger datasets for hyperparameter tuning purposes, without the need to resort to sparse approximations. A two-stage procedure has also been proposed and discussed, which enables the efficiencies offered by the new identities to be exploited when additional hyperparameters have to be optimized. Finally simulation results are presented that verify the computational advantages of the new formulation.

APPENDIX A

Let us consider the following

Theorem 3.1 Let $\mathbf{A} \in \mathbb{R}^{N \times N}$ and $\mathbf{B} \in \mathbb{R}^{N \times N}$. If \mathbf{A} and \mathbf{B} commute, such that

$$AB = BA$$

 ${\bf A}$ and ${\bf B}$ are simultaneously diagonalizable. This means that, given an eigendecomposition of ${\bf A}$ such that

$$UD_AU'=A$$

it holds that

$$\mathbf{U}\mathbf{D_B}\mathbf{U}'=\mathbf{B}$$

where $\mathbf{D_A}$ and $\mathbf{D_B}$ are the diagonal eigenvalues matrices associated to \mathbf{A} and \mathbf{B} .

Proof of Proposition 2.1. Considering the identity

$$(\mu_{\mathbf{y}} - \mathbf{y}) = \frac{1}{\sigma^2} (\mathbf{\Sigma}_{\mathbf{y}} - 2\sigma^2 \mathbf{I}) \mathbf{y}$$

it follows that, up to an additive constant,

$$\mathcal{L}_{y} = \log |\mathbf{\Sigma}_{\mathbf{y}}| + \frac{1}{\sigma^{4}} \mathbf{y}' \mathbf{\Sigma}_{\mathbf{y}} \mathbf{y} + 4 \mathbf{y}' \mathbf{\Sigma}_{\mathbf{y}}^{-1} \mathbf{y} - 4 \frac{\mathbf{y}' \mathbf{y}}{\sigma^{2}}$$
(46)

In order to efficiently compute \mathcal{L}_y and its derivatives with respect to σ^2 and λ^2 , consider the eigendecomposition of **K** such that

$$K = USU'$$

where **U** is an orthogonal matrix such that $\mathbf{U}\mathbf{U}' = \mathbf{I}$ and **S** is a diagonal matrix whose *i*-th entry s_i is the *i*-th ordered eigenvalue of **K**. It is easy to prove that **K** and $(\mathbf{K} + \frac{\sigma^2}{\lambda^2}\mathbf{I})^{-1}$ commute, and hence

$$\mathbf{U}\left(\mathbf{S}\left(\mathbf{S} + \frac{\sigma^2}{\lambda^2}\mathbf{I}\right)^{-1}\right)\mathbf{U}' = \mathbf{K}(\mathbf{K} + \frac{\sigma^2}{\lambda^2}\mathbf{I})^{-1}$$

Following from (11),

$$\sigma^2 \mathbf{U} \mathbf{D} \mathbf{U}' = \mathbf{\Sigma}_{\mathbf{v}}$$

where the i-th entry of the diagonal matrix D is

$$d_i = \frac{s_i}{s_i + \frac{\sigma^2}{\lambda^2}} + 1 = \frac{2\lambda^2 s_i + \sigma^2}{\lambda^2 s_i + \sigma^2}$$

Recalling that

$$|\mathbf{A}| = \prod_i \xi_i$$

where **A** is a square matrix and ξ_i is its *i*-th eigenvalue, it follows that

$$\log |\mathbf{\Sigma_y}| = \sum_{i=1}^{N} \log(\sigma^2 d_i) = N \log \sigma^2 + \sum_{i=1}^{N} \log d_i$$

After this substitution, equation (46) reads

$$\mathcal{L}_y = N \log \sigma^2 + \sum_{i=1}^{N} \log d_i + \frac{1}{\sigma^4} \mathbf{y}' \mathbf{\Sigma_y} \mathbf{y} + 4 \mathbf{y}' \mathbf{\Sigma_y}^{-1} \mathbf{y} - 4 \frac{\mathbf{y}' \mathbf{y}}{\sigma^2}$$

Since $\Sigma_{\mathbf{y}}$ and $\Sigma_{\mathbf{y}}^{-1}$ commute, they are simultaneously diagonalizable. Letting

$$\mathbf{\tilde{y}} = \mathbf{U}'\mathbf{y}$$

and letting \tilde{y}_j be the j-th element of $\tilde{\mathbf{y}}$,

$$\mathcal{L}_y = N \log \sigma^2 + \sum_{i=1}^{N} \log d_i + \mathbf{y}' \mathbf{U} \mathbf{G} \mathbf{U}' \mathbf{y} - 4 \frac{\mathbf{y}' \mathbf{y}}{\sigma^2}$$

where G is a diagonal matrix whose i-th entry is

$$g_i = \frac{d_i^2 + 4}{\sigma^2 d_i} = \frac{8\lambda^4 s_i^2 + 12\lambda^2 s_i \sigma^2 + 5\sigma^4}{\sigma^2 (\sigma^2 + \lambda^2 s_i) (\sigma^2 + 2\lambda^2 s_i)}$$

The final form of \mathcal{L}_y is then

$$\mathcal{L}_{y} = N \log \sigma^{2} + \sum_{i=1}^{N} \left(\log d_{i} + \tilde{y}_{i}^{2} g_{i} \right) - 4 \frac{\mathbf{y}' \mathbf{y}}{\sigma^{2}}$$

$$= N \log \sigma^{2} - 4 \frac{\mathbf{y}' \mathbf{y}}{\sigma^{2}}$$

$$+ \sum_{i=1}^{N} \log \left(\frac{2\lambda^{2} s_{i} + \sigma^{2}}{\lambda^{2} s_{i} + \sigma^{2}} \right)$$

$$+ \sum_{i=1}^{N} \tilde{y}_{i}^{2} \left(\frac{8\lambda^{4} s_{i}^{2} + 12\lambda^{2} s_{i} \sigma^{2} + 5\sigma^{4}}{\sigma^{2} (\sigma^{2} + \lambda^{2} s_{i}) (\sigma^{2} + 2\lambda^{2} s_{i})} \right)$$

$$(47)$$

Proof of Proposition 2.2. By applying derivative rules to equation (47),

$$\frac{\partial \mathcal{L}_{y}}{\partial \sigma^{2}} = \frac{N}{\sigma^{2}} + 4 \frac{\mathbf{y}' \mathbf{y}}{\sigma^{4}} - \sum_{i=1}^{N} \left(\frac{4 \, \tilde{y}_{i}^{2}}{\sigma^{4}} + \frac{\lambda^{4} \, \left(3 \, s_{i}^{2} \, \sigma^{6} - 2 \, s_{i}^{2} \, \sigma^{4} \, \tilde{y}_{i}^{2} \right) + \sigma^{8} \, \tilde{y}_{i}^{2} + \lambda^{2} \, s_{i} \, \sigma^{8} + 2 \, \lambda^{6} \, s_{i}^{3} \, \sigma^{4}}{\sigma^{4} \, \left(\sigma^{2} + \lambda^{2} \, s_{i} \right)^{2} \, \left(\sigma^{2} + 2 \, \lambda^{2} \, s_{i} \right)^{2}} \right) \\
\frac{\partial \mathcal{L}_{y}}{\partial \lambda^{2}} = - \sum_{i=1}^{N} \left(\frac{-2 \, \sigma^{2} \, \lambda^{4} \, s_{i}^{3} + \left(4 \, \sigma^{2} \, \tilde{y}_{i}^{2} - 3 \, \sigma^{4} \right) \, \lambda^{2} \, s_{i}^{2} + \left(3 \, \sigma^{4} \, \tilde{y}_{i}^{2} - \sigma^{6} \right) \, s_{i}}{\left(2 \, \lambda^{4} \, s_{i}^{2} + 3 \, \lambda^{2} \, s_{i} \, \sigma^{2} + \sigma^{4} \right)^{2}} \right)$$

Proof of Proposition 2.3. By applying derivative rules to equation (47),

$$\frac{\partial^{2} \mathcal{L}_{y}}{\partial^{2} \lambda^{2}} = \sum_{i=1}^{N} \left(\frac{-8 \sigma^{2} \lambda^{6} s_{i}^{5} + \left(24 \sigma^{2} \tilde{y}_{i}^{2} - 18 \sigma^{4}\right) \lambda^{4} s_{i}^{4} + \left(36 \sigma^{4} \tilde{y}_{i}^{2} - 13 \sigma^{6}\right) \lambda^{2} s_{i}^{3} + \left(14 \sigma^{6} \tilde{y}_{i}^{2} - 3 \sigma^{8}\right) s_{i}^{2}}{\left(2 \lambda^{4} s_{i}^{2} + 3 \lambda^{2} s_{i} \sigma^{2} + \sigma^{4^{2}}\right)^{3}} \right)$$

$$\frac{\partial^{2} \mathcal{L}_{y}}{\partial \lambda^{2} \partial \sigma^{2}} = \sum_{i=1}^{N} \left(\frac{4 \lambda^{8} s_{i}^{5} + \left(6 \sigma^{2} - 8 \tilde{y}_{i}^{2}\right) \lambda^{6} s_{i}^{4} + \left(12 \sigma^{4} \tilde{y}_{i}^{2} - 3 \sigma^{6}\right) \lambda^{2} s_{i}^{2} + \left(6 \sigma^{6} \tilde{y}_{i}^{2} - \sigma^{8}\right) s_{i}}{\left(2 \lambda^{4} s_{i}^{2} + 3 \lambda^{2} s_{i} \sigma^{2} + \sigma^{4}\right)^{3}} \right)$$

$$\frac{\partial^{2} \mathcal{L}_{y}}{\partial^{2} \sigma^{2}} = -\frac{N}{\sigma^{4}} - 8 \frac{\mathbf{y}' \mathbf{y}}{\sigma^{6}} + \sum_{i=1}^{N} \eta_{i}$$

with

$$\eta_{i} = \frac{8\,\tilde{y}_{i}^{2}}{\sigma^{6}} + \frac{s_{i}^{2}\,\left(9\,\lambda^{4}\,\sigma^{10} - 12\,\lambda^{4}\,\sigma^{8}\,\tilde{y}_{i}^{2}\right) + s_{i}^{3}\,\left(13\,\lambda^{6}\,\sigma^{8} - 12\,\lambda^{6}\,\sigma^{6}\,\tilde{y}_{i}^{2}\right) + 2\,\sigma^{12}\,\tilde{y}_{i}^{2} + 2\,\lambda^{2}\,s_{i}\,\sigma^{12} + 6\,\lambda^{8}\,s_{i}^{4}\,\sigma^{6}}{\sigma^{6}\left(2\,\lambda^{4}\,s_{i}^{2} + 3\,\lambda^{2}\,s_{i}\,\sigma^{2} + \sigma^{4}\right)^{3}}$$

References

- J. M. Bernardo and A. F. M. Smith. Bayesian Theory. John Wiley & Sons, New York, 1994.
- B. Carlin and T. Louis. Bayes and empirical bayes methods for data analysis. *Statistics and Computing*, 7(2):153–154, 1997.
- V. DeMiguel, L. Garlappi, F. Nogales, and R. Uppal. A generalized approach to portfolio optimization: Improving performance by constraining portfolio norms. *Management Science*, 55(5):798–812, 2009.
- S. Dreiseitl, L. Ohno-Machado, H. Kittler, S. Vinterbo, H. Billhardt, and M. Binder. A comparison of machine learning methods for the diagnosis of pigmented skin lesions. *Journal of Biomedical Informatics*, 34(1):28–36, 2001.
- T. Hastie, R. Tibshirani, J. Friedman, and J. Franklin. The elements of statistical learning: data mining, inference and prediction. *The Mathematical Intelligencer*, 27(2):83–85, 2005.
- D. Karaboga and B. Basturk. On the performance of artificial bee colony (abc) algorithm. *Applied Soft Computing*, 8(1):687–697, 2008.
- M. Lázaro-Gredilla, J. Quiñonero-Candela, C. Rasmussen, and A. Figueiras-Vidal. Sparse spectrum gaussian process regression. The Journal of Machine Learning Research, 11:1865–1881, 2010.
- S. Lynn, J. Ringwood, E. Ragnoli, S. McLoone, and N. MacGearailty. Virtual metrology for plasma etch using tool variables. In *Advanced Semiconductor Manufacturing Conference*, 2009. ASMC'09. IEEE/SEMI, pages 143–148. IEEE, 2009.
- K. Miller. Miller (1964) multidimensional gaussian distributions. 1964.
- D. Petelin, B. Filipič, and J. Kocijan. Optimization of gaussian process models with evolutionary algorithms. *Adaptive and Natural Computing Algorithms*, pages 420–429, 2011.
- C. Rasmussen. Gaussian processes in machine learning. Advanced Lectures on Machine Learning, pages 63–71, 2004.
- C. Rasmussen and M. Kuss. Gaussian processes in reinforcement learning. Advances in Neural Information Processing Systems, 16(1):751–759, 2004.
- J. Shawe-Taylor and N. Cristianini. Kernel Methods for Pattern Analysis. Cambridge University Press, New York, NY, USA, 2004. ISBN 0521813972.
- A. Smola and P. Bartlett. Sparse greedy gaussian process regression. In Advances in Neural Information Processing Systems 13. Citeseer, 2001.

- V. Strassen. Gaussian elimination is not optimal. *Numerische Mathematik*, 13 (4):354–356, 1969.
- S. Vijayakumar, A. D'souza, T. Shibata, J. Conradt, and S. Schaal. Statistical learning for humanoid robots. *Autonomous Robots*, 12(1):55–69, 2002.