Magnetic helicity fluxes and their effect on stellar dynamos

Simon Candelaresi and Axel Brandenburg

NORDITA, AlbaNova University Center, Roslagstullsbacken 23, SE-10691 Stockholm, Sweden; and Department of Astronomy, Stockholm University, SE 10691 Stockholm, Sweden

Abstract. Magnetic helicity fluxes in turbulently driven α^2 dynamos are studied to demonstrate their ability to alleviate catastrophic quenching. A one-dimensional mean-field formalism is used to achieve magnetic Reynolds numbers of the order of 10⁵. We study both diffusive magnetic helicity fluxes through the mid-plane as well as those resulting from the recently proposed alternate dynamic quenching formalism. By adding shear we make a parameter scan for the critical values of the shear and forcing parameters for which dynamo action occurs. For this $\alpha\Omega$ dynamo we find that the preferred mode is antisymmetric about the mid-plane. This is also verified in 3-D direct numerical simulations.

Keywords. Sun: magnetic fields, dynamo, magnetic helicity

1. Introduction

The magnetic field of the Sun and other astrophysical objects, like galaxies, show field strengths that are close to equipartition and length scales that are much larger than that of the underlying turbulent eddies. Their magnetic field is assumed to be generated by a turbulent dynamo. Heat is transformed into kinetic energy, which then generates magnetic energy, which reaches values close to the kinetic energy, i.e. they are in equipartition. The central question in dynamo theory is under which circumstances strong large-scale magnetic fields occur and what the mechanisms behind it are.

During the dynamo process, large- and small-scale magnetic helicities of opposite signs are created. The presence of small-scale helicity works against the kinetic α -effect, which drives the dynamo (Pouquet *et al.* 1976; Brandenburg 2001; Field & Blackman 2002). As a consequence, the dynamo saturates on resistive timescales (in the case of a periodic domain) and to magnetic field strengths well below equipartition (in a closed domain). This behavior becomes more pronounced with increasing magnetic Reynolds number Re_M, such that the saturation magnetic energy of the large-scale field decreases with Re_M⁻¹ (Brandenburg & Subramanian 2005), for which it is called catastrophic. Such concerns were first pointed out by Vainshtein & Cattaneo (1992). The quenching is particularly troublesome for astrophysical objects, since for the Sun Re_M = 10⁹ and galaxies Re_M = 10^{18} .

2. Magnetic helicity fluxes

The first part of this work addresses if fluxes of small-scale magnetic helicity in an α^2 dynamo can alleviate the catastrophic quenching. We want to reach as high magnetic Reynolds numbers as possible. Consequently we consider the mean-field formalism (Moffatt 1980; Krause & Rädler 1980) in one dimension, where a field **B** is split into a

mean part \overline{B} and a fluctuating part **b**. In mean-field theory the induction equation reads

$$\partial_t \overline{B} = \eta \nabla^2 \overline{B} + \nabla \times (\overline{U} \times \overline{B} + \overline{\mathcal{E}}), \qquad (2.1)$$

with the mean magnetic field \overline{B} , the mean velocity field \overline{U} , the magnetic diffusivity η , and the electromotive force $\overline{\mathcal{E}} = \overline{u \times b}$, where $u = U - \overline{U}$ and $b = B - \overline{B}$ are fluctuations. A common approximation for $\overline{\mathcal{E}}$, which relates small-scale with the large-scale fields, is

$$\overline{\boldsymbol{\mathcal{E}}} = \alpha \overline{\boldsymbol{B}} - \eta_{\rm t} \boldsymbol{\nabla} \times \overline{\boldsymbol{B}},\tag{2.2}$$

where $\eta_{\rm t} = u_{\rm rms}/(3k_{\rm f})$ is the turbulent magnetic diffusivity in terms of the rms velocity $u_{\rm rms}$ and the wavenumber $k_{\rm f}$ of the energy-carrying eddies, and $\alpha = \alpha_{\rm K} + \alpha_{\rm M}$ is the sum of kinetic and magnetic α , respectively. The kinetic α is the forcing term, i.e. the energy input to the system. In this model $\alpha_{\rm K}$ vanishes at the mid-plane and grows approximately linearly with height until it rapidly falls off to 0 at the boundary. The magnetic α can be approximated by the magnetic helicity in the fluctuating fields: $\alpha_{\rm M} \approx \overline{h_{\rm f}} \times (\mu_0 \rho_0 \eta_{\rm t} k_{\rm f}^2/B_{\rm eq}^2)$, where μ_0 is the vacuum permeability, ρ_0 is the mean density, $B_{\rm eq} = (\mu_0 \rho_0)^{1/2} u_{\rm rms}$ is the equipartition field strength and $\overline{h_{\rm f}} = \overline{a \cdot b}$ the magnetic helicity in the large-scale fields.

The advantage of this approach is that we can use the time evolution equation for the magnetic helicity to obtain the evolution equation for the magnetic α (Brandenburg *et. al.* 2009)

$$\frac{\partial \alpha_{\rm M}}{\partial t} = -2\eta_{\rm t} k_{\rm f}^2 \left(\frac{\overline{\boldsymbol{\mathcal{E}}} \cdot \overline{\boldsymbol{B}}}{B_{\rm eq}^2} + \frac{\alpha_{\rm M}}{Re_{\rm M}} \right) - \boldsymbol{\nabla} \cdot \overline{\boldsymbol{\mathcal{F}}}_{\alpha}, \qquad (2.3)$$

where $\overline{\mathcal{F}}_{\alpha}$ is the magnetic helicity flux term. To distinguish this from the algebraic quenching (Vainshtein & Cattaneo 1992) it is called dynamical α -quenching.

For the flux term on the RHS of equation (2.3) we either choose it to be diffusive, i.e. $\overline{\mathcal{F}}_{\alpha} = -\kappa_{\alpha} \nabla \alpha_{\mathrm{M}}$, or we take it to be proportional to $\overline{\mathcal{E}} \times \overline{\mathcal{A}}$, where $\overline{\mathcal{A}}$ is the vector potential of the mean field $\overline{\mathcal{B}} = \nabla \times \overline{\mathcal{A}}$. The latter expression follows from the recent realization (Hubbard & Brandenburg 2011) that terms involving $\overline{\mathcal{E}}$ should not occur in the expression for the flux of the total magnetic helicity. This will be referred to as the alternate quenching model.

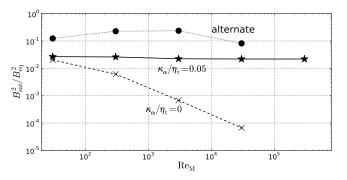


Figure 1. Saturation magnetic energy for different magnetic Reynolds numbers with closed boundaries and diffusive fluxes (solid line) and without (dashed line), as well as the alternate quenching formalism (dotted line).

Without diffusive magnetic helicity fluxes ($\kappa_{\alpha} = 0$), quenching is not alleviated and the equilibrium magnetic energy decreases as $\text{Re}_{\text{M}}^{-1}$ (Fig. 1). We find that diffusive magnetic helicity fluxes through the mid-plane can alleviate the catastrophic α quenching and allow for magnetic field strengths close to equipartition. The diffusive fluxes ensure that magnetic helicity of the small-scale field is moved from one half of the domain to the other where it has opposite sign. With the alternate quenching formalism we obtain larger values than with the usual dynamical α -quenching–even without the diffusive flux term. The magnetic energies are however higher than expected from simulations (Brandenburg & Subramanian 2005; Hubbard & Brandenburg 2011), which raises questions about the accuracy of the model or its implementation.

3. Behavior of the $\alpha\Omega$ dynamo

In this second part we address the implications arising from adding shear to the system and study the symmetry properties of the magnetic field in a full domain. The large scale velocity field in equation (2.1) is then $\overline{U} = (0, Sz, 0)$, where S is the shearing amplitude and z the spatial coordinate. We normalize the forcing amplitude α_0 and the shearing amplitude S conveniently:

$$C_{\alpha} = \frac{\alpha_0}{\eta_{\rm t} k_1} \qquad C_{\rm S} = \frac{S}{\eta_{\rm t} k_1^2},\tag{3.1}$$

with the smallest wave vector k_1 .

First we perform runs for the upper half of the domain using closed (perfect conductor or PC) and open (vertical field or VF) boundaries and impose either a symmetric or an antisymmetric mode for the magnetic field by adjusting the boundary condition at the mid-plane. A helical forcing is applied, which increases linearly from the mid-plane. The critical values for the forcing and the shear parameter for which dynamo action occurs are shown in Fig. 2.

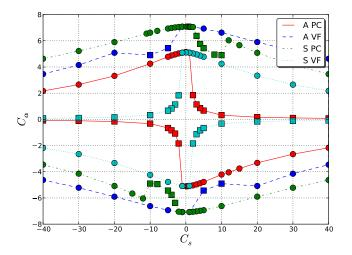


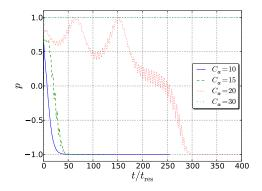
Figure 2. Critical values for the forcing amplitude C_{α} and the shear amplitude $C_{\rm s}$ for an $\alpha\Omega$ -dynamo in 1-D mean-field to get excited. The circles denote oscillating solutions, while the squares denote stationary solutions.

Imposing the parity of the magnetic field is however unsatisfactory, since it a priori excludes mixed modes. Accordingly we compute the evolution of full domain systems with closed boundaries and follow the evolution of the parity of the magnetic field. The parity is defined such that it is 1 for a symmetric magnetic field and -1 for an antisymmetric

one:

$$p = \frac{E_{\rm S} - E_{\rm A}}{E_{\rm S} + E_{\rm A}}, \quad E_{\rm S/A} = \int_0^H \left[\overline{\boldsymbol{B}}(z) \pm \overline{\boldsymbol{B}}(-z)\right]^2 \, \mathrm{d}z, \tag{3.2}$$

with the domain height H. In direct numerical simulations $B_x(z)$ and $B_y(z)$ are horizontal averages. The field reaches an antisymmetric solution after some resistive time $t_{\rm res} = 1/(\eta k_1^2)$ (Fig. 3), which depends on the forcing amplitude C_{α} . To check whether symmetric modes can be stable, a symmetric initial field is imposed. This however evolves into a symmetric field too (Fig. 4), from which we conclude that it is the stable mode.



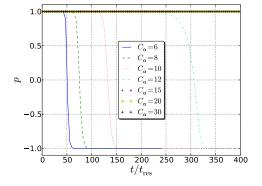


Figure 3. Parity of the magnetic field versus time for a random initial field in 1-D mean-field.

Figure 4. Parity of the magnetic field versus time for a symmetric initial field in 1-D mean-field.

The mean-field results are tested in 3-D direct numerical simulations (DNS); Figs. 5 and 6. The behavior is similar to the mean-field results. The preferred mode is always the antisymmetric one and the time for flipping increases with the forcing amplitude C_{α} . This is however very preliminary work and has to be studied in more detail.

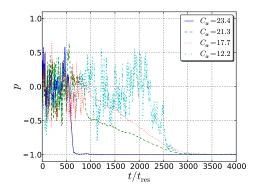


Figure 5. Parity of the magnetic field versus time for a random initial field in 3-D DNS.

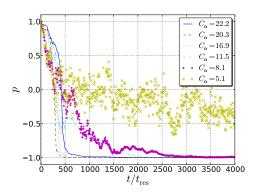


Figure 6. Parity of the magnetic field versus time for a symmetric initial field in 3-D DNS.

4. Conclusions

The present work has shown that the magnetic helicity flux divergences within the domain are able to alleviate catastrophic quenching. This is also true for the fluxes implied by the alternate dynamical quenching model of Hubbard & Brandenburg (2011).

However, those results deserve further numerical verification. Further, we have shown that, for the model with magnetic helicity fluxes through the mid-plane, the preferred mode is indeed dipolar, i.e. of odd parity. Here, both mean-field models and DNS are found to be in agreement.

References

Brandenburg, A. 2001, *ApJ*, 550, 824 Brandenburg, A., Candelaresi, S. & Chatterjee, P. 2009, *MNRAS*, 398, 1414

Brandenburg, A., Candelalesi, S. & Chatterjee, T. 2009, MNNAS, 596, Brandenburg, A. & Subramanian, K. 2005, Astron. Nachr., 326, 400

Field, G. B. & Blackman, E. G. 2002, ApJ, 572, 685

Hubbard, A. & Brandenburg, A. 2011, ApJ, in press, arXiv:1107.0238

Krause, F. & Rädler, K.-H., Mean-field Magnetohydrodynamics and Dynamo Theory. Oxford: Pergamon Press (1980).

Moffatt, H. K., Magnetic Field Generation in Electrically Conducting Fluids. Cambridge: Cambridge Univ. Press (1978).

Pouquet, A., Frisch, U. & Leorat, J. 1976, J. Fluid Mech., 77, 321 Vainshtein, S. I., & Cattaneo, F. 1992, ApJ, 393, 165

Discussion

SACHA BRUN: Is there a reason that your system prefers antisymmetric solutions? It seems linked to your choice of parameters.

SIMON CANDELARESI: So far we do not see a reason for that. But we see a parameter dependence of the transition time. We will look at the growth rate of the modes independence of the parameters. This will give us some better clue if also mixed or symmetric modes are preferred.

GUSTAVO GUERRERO: Is there a regime where the advective flux removes all the mean field out of the domain?

SIMON CANDELARESI: If the advective flux is too high the magnetic field gets shed before it is enhanced, which kills the dynamo. So, there is a window for the advection strength for which it is beneficial for the dynamo.