Electromagnetic Radiation in Hot QCD Matter: Rates, Electric Conductivity, Flavor Susceptibility and Diffusion.

Chang-Hwan Lee a,b and Ismail Zahed b

- (a) Department of Physics, Pusan National University, Busan 609-735, South Korea,
- (b) Department of Physics and Astronomy Stony Brook University, NY 11794, USA (Dated: August 31, 2021)

Abstract

We discuss the general features of the electromagnetic radiation from a thermal hadronic gas as constrained by chiral symmetry. The medium effects on the electromagnetic spectral functions and the partial restoration of chiral symmetry are quantified in terms of the pion densities. The results are compared with the electromagnetic radiation from a strongly interacting quark-gluon plasma in terms of the leading gluon condensate operators. We use the spectral functions as constrained by the emission rates to estimate the electric conductivity, the light flavor susceptibility and diffusion constant across the transition from the correlated hadronic gas to a strongly interacting quark-gluon plasma.

I. INTRODUCTION

One of the chief objectives of the ultra-relativistic heavy ion program at RHIC and LHC is to excite enough of the QCD vacuum in the form of a quark-gluon plasma. The plasma expands and hadronize relatively quickly making its identification only implicit through the high hadronic multiplicities or electromagnetic emissivities [1–10].

Electromagnetic emissions in the form of dileptons or photons occur throughout the lifetime of the expanding fire-ball. The early stages are dominated by the emission from the partonic constituents, while the late stages of the emission are dominated by the hadronic constituents. Both the early and late stages are well-described by a hydro-dynamical fireball. In this letter, instead of integrating over the space-time of the evolving fire-ball, we discuss the basics of the electromagnetic emissivities from a hadronic gas [11–16] and a strongly coupled plasma (sQGP) which is described in terms of Born diagrams [17] corrected by leading order gluon condensates [18–20]. The comparison with the newly reported lattice simulations of the electromagnetic spectral functions at zero momentum puts some constraints on the importance on the gluon condensates [21, 22].

Dilepton and photon emissions are the results of many reaction processes involving the quark-gluon plasma in the early stage and hadrons and the strong character of their interactions in the later stage. For the emissions from the hadronic gas, the only organizational principles are broken chiral symmetry and gauge invariance, both of which are difficult to assert in individual reaction processes. In the spectral analysis [23, 24], if hadrons thermalize with the pions and nucleons as the only strongly stable constituents, there is a way to systematically organize the electromagnetic emissivities by expanding them not in terms of processes but rather in terms of final hadronic states. Then the emissivities from the hadronic gas can be represented by spectral functions by chiral reduction[11, 12]. These spectral functions are either tractable from other experiments or amenable to resonance saturation[25]. The spectral analysis allows us to represent the partial chiral symmetry restoration in terms of the mixing between vector and axial correlators.

In section II, we review the spectral function approach to the photon and dilepton rates emphasizing the nature of the dynamical restoration of the partially broken chiral symmetry in the hadronic fire-ball through the mixing of vector and axial correlators. We also discuss the electric conductivity and the quark number susceptibilities in the correlated hadronic gas near the chiral transition. In section III we review the sQGP corrected by the soft electric and magnetic condensates and show that they may enhance the soft photon and dilepton emissions. The electric conductivity and the flavour diffusion constant in the sQGP are derived and compared to current lattice data. Our conclusions are in section IV.

II. ELECTROMAGNETIC RADIATION FROM HADRONIC GAS

A. Dilepton and Photon Rates

In this section we review the spectral approach for the dilepton and photon production from a hadronic gas in thermal equilibrium [11, 16, 24]. The main advantage of the spectral function approach is that the calculation can be organized in a virial-like expansion and in principle all possible reaction channels can be included in the zero temperature spectral densities. The dilepton rate R, the number of dileptons produced per unit four volume, can be expressed using the current-current correlator as

$$\frac{dR}{d^4q} = \frac{-\alpha^2}{6\pi^3 q^2} \left(1 + \frac{2m_l^2}{q^2} \right) \left(1 - \frac{4m_l^2}{q^2} \right)^{1/2} \mathbf{W}(q) \tag{1}$$

where $\alpha = e^2/4\pi$ is the fine structure constant, $M \equiv \sqrt{q^2}$ is the dilepton invariant mass, m_l is the lepton mass and the un-ordered electromagnetic current-current correlator is given by [12, 26]

$$\mathbf{W}(q) = \int d^4x e^{-iq \cdot x} \operatorname{Tr} \left[e^{-(\mathbf{H} - \mathbf{F})/T} \mathbf{J}^{\mu}(x) \mathbf{J}_{\mu}(0) \right] . \tag{2}$$

Here **H** is the hadronic Hamiltonian, **F** is the Helmholtz free energy, T is the temperature and $e\mathbf{J}_{\mu}$ is the hadronic part of the electromagnetic current,

$$\mathbf{J}_{\mu}(x) = \sum_{f} \tilde{e}_{f} \, \overline{\mathbf{q}}_{f} \gamma_{\mu} \mathbf{q}_{f}(x) \tag{3}$$

with $\tilde{e}_f = (2/3, -1/3, -1/3)$. Note that we consider only three flavors which will be valid for the thermal electromagnetic emission below the charmonium peak.

Using the un-ordered correlator, Eq. (2), the number of real photons produced per unit volume and unit three momentum can also be obtained as

$$\frac{q^0 dN}{d^3 q} = -\frac{\alpha}{4\pi^2} \mathbf{W}(q) \tag{4}$$

with $q^2 = 0$. This equation with Eq. (1) enables us to link the *quasireal* virtual photon rate N^* with dielectron data in the low mass region below two pion threshold [1, 27, 28],

$$\frac{dR}{d^4q} = \frac{2\alpha}{3\pi M^2} \left(1 + \frac{2m_l^2}{M^2} \right) \left(1 - \frac{4m_l^2}{M^2} \right)^{1/2} \left(\frac{q^0 dN^*}{d^3 q} \right). \tag{5}$$

In the limit of $M \to 0$, $N^* \approx N$.

Symmetry and spectral analysis allows us to re-express the un-ordered correlator in terms of the absorptive part of the Feynman correlator[29],

$$\mathbf{W}(q) = \frac{2}{e^{q^0/T} + 1} \operatorname{Im} \mathbf{W}^F(q)$$
 (6)

where the Feynman correlator with time-ordering (T^*) is given by

$$\mathbf{W}^{F}(q) = i \int d^{4}x e^{iq \cdot x} \operatorname{Tr} \left[e^{-(\mathbf{H} - \mathbf{F})/T} T^{*} \mathbf{J}^{\mu}(x) \mathbf{J}_{\mu}(0) \right] . \tag{7}$$

One can also obtain the retarded correlator from the Feynman correlator [29]

$$\operatorname{Im} \mathbf{W}^{R}(q) = \tanh\left(q^{0}/2T\right) \operatorname{Im} \mathbf{W}^{F}(q). \tag{8}$$

Using the retarded correlator one can obtain the electric conductivity from the linear response theory as we discuss later[21].

B. Mixing of Vector and Axial Correlators in Pionic Gas

In Steele et al. [12] pion and nucleon contributions to the Feynman correlator were obtained within the context of a density expansion. For the heavy ion collisions where the net nucleon density is not negligible both pion and nucleon contributions are important [16]. However, for high energy collisions at RHIC and LHC, the pion contribution will dominate because the net baryon density of the fire ball becomes negligible. In this work, we focus on the pion contributions. By taking the pion density as an expansion parameter, the pion contributions to the Feynman correlator can be expressed as

$$\mathbf{W}^{F}(q) = \mathbf{W}_{0}^{F}(q) + \frac{1}{f_{\pi}^{2}} \int d\pi \mathbf{W}_{\pi}^{F}(q, k) + \frac{1}{2!} \frac{1}{f_{\pi}^{4}} \int d\pi_{1} d\pi_{2} \mathbf{W}_{\pi\pi}^{F}(q, k_{1}, k_{2}) + \cdots$$
(9)

where

$$\mathbf{W}_{0}^{F}(q) = i \int d^{4}x e^{iq\cdot x} \langle 0|T^{*}\mathbf{J}^{\mu}(x)\mathbf{J}_{\mu}(0)|0\rangle$$

$$\mathbf{W}_{\pi}^{F}(q,k) = i f_{\pi}^{2} \int d^{4}x e^{iq\cdot x} \langle \pi^{a}(k)|T^{*}\mathbf{J}^{\mu}(x)\mathbf{J}_{\mu}(0)|\pi^{a}(k)\rangle$$

$$\mathbf{W}_{\pi\pi}^{F}(q,k_{1},k_{2}) = i f_{\pi}^{4} \int d^{4}x e^{iq\cdot x} \langle \pi^{a}(k_{1})\pi^{b}(k_{2})|T^{*}\mathbf{J}^{\mu}(x)\mathbf{J}_{\mu}(0)|\pi^{a}(k_{1})\pi^{b}(k_{2})\rangle$$
(10)

and

$$\int d\pi = \int \frac{d^3k}{(2\pi)^3} \frac{n(E - \mu_\pi)}{2E}$$
 (11)

with $E = \sqrt{k^2 + m_{\pi}^2}$ and $n(\omega) = 1/(e^{\omega/T} - 1)$. Note that the finite pion chemical potential μ_{π} and the isospin sum over index a and b are included.

The first contribution \mathbf{W}_0^F in (10) is dominated by $\mathbf{\Pi}_V$, the transverse part of the vector correlator $\langle 0|T^*\mathbf{V}\mathbf{V}|0\rangle$, which can be fixed by the measured electroproduction data[13, 24],

$$\operatorname{Im} \mathbf{W}_0^F = -3 \, q^2 \operatorname{Im} \mathbf{\Pi}_V(q^2). \tag{12}$$

This term vanishes for real photons with $q^2 = 0$ because the hadronic gas in thermal equilibrium is stable against spontaneous photon emission. One pion contribution \mathbf{W}_{π}^F can be represented by the measurable vacuum correlators using the chiral reduction formulae [11, 12],

$$\operatorname{Im} \mathbf{W}_{\pi}^{F}(q, k) = 12 q^{2} \operatorname{Im} \mathbf{\Pi}_{V}(q^{2})$$

$$- 6 (k+q)^{2} \operatorname{Im} \mathbf{\Pi}_{A} ((k+q)^{2}) + (q \to -q)$$

$$+ 8 ((k \cdot q)^{2} - m_{\pi}^{2} q^{2}) \operatorname{Im} \mathbf{\Pi}_{V}(q^{2}) \times \operatorname{Re} \Delta_{R}(k+q) + (q \to -q)$$
(13)

where $\text{Re}\Delta_R = \text{PP}\left[1/(k^2 - m_\pi^2 + i\epsilon^2)\right]$ is the real part (principle value) of the retarded pion propagator and Π_A is the transverse parts of the axial correlator $\langle 0|AA|0\rangle$ which also can be fixed using experimental data [13, 24]. The full expression for the two pion contribution is more complicated [12, 16] and the important contributions to $\text{Im}\mathbf{W}_{\pi\pi}^F$ are summarized in Appendix A.

The mixing of vector and axial correlators as an indication of chiral symmetry restoration has been discussed in the literature in the limit of zero chemical potential and zero pion mass [23, 24]. In this work we extend the discussion in the presence of finite pion chemical potential and pion mass. The pion density plays a major role for the mixing between the vector-axial correlators. In order to see the main idea of mixing, we focus on the contributions up to leading order in pion density. Firstly, if we take $k \to 0$ and $m_{\pi} \to 0$ before the integration over the pion momentum [23, 24], one can have a very schematic relation

$$\operatorname{Im} \mathbf{W}^{F}(q) \approx -3 q^{2} \left[(1 - 4\kappa) \operatorname{Im} \mathbf{\Pi}_{V}(q^{2}) + 4\kappa \operatorname{Im} \mathbf{\Pi}_{A}(q^{2}) \right]$$
(14)

where κ is the dimensionless pion phase-space factor

$$\kappa = \frac{1}{f_{\pi}^2} \int d\pi \ . \tag{15}$$

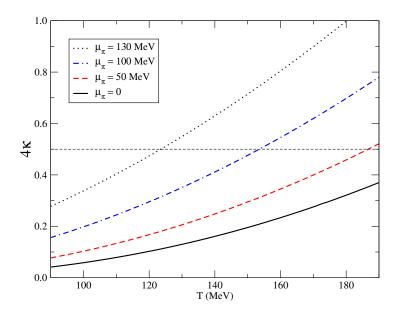


FIG. 1: Pion Density parameter κ vs temperature for different μ_{π}

The mixing is maximum for $\kappa \approx 1/8$, leading to the equal contribution from vector and axial correlators

$$\operatorname{Im} \mathbf{W}^{F}(q) \propto \operatorname{Im} \left(\mathbf{\Pi}_{V}(q^{2}) + \mathbf{\Pi}_{A}(q^{2}) \right). \tag{16}$$

In Fig. 1 we show the dependence of κ on the temperature for different pion chemical potentials μ_{π} . The vector-axial mixing (14) is enhanced at high temperature and/or higher μ_{π} as κ increases. With the full expression, since Eq. (13) depends on the pion momentum, the dependence on κ is not-trivial. In Fig. 2 we show the partial contributions of Eqs. (12) and (13) to the imaginary part of the correlator, $-\text{Im}\mathbf{W}^F$. In this figure one can clearly see that the one-pion contributions becomes significant as the pion chemical potential increases. The 50-50 mixing schematized in (16) is apparent qualitatively at $\mu_{\pi} = 100$ MeV with which there is a large cancellation among the contributions with $\text{Im}\mathbf{\Pi}_V$. In Fig. 3 the dilepton rates are summarized with various pion chemical potentials. Due to the mixing, the low invariant mass dilepton production is enhanced while the ρ -peak around 0.78 GeV is reduced indicating the partial restoration of chiral symmetry.

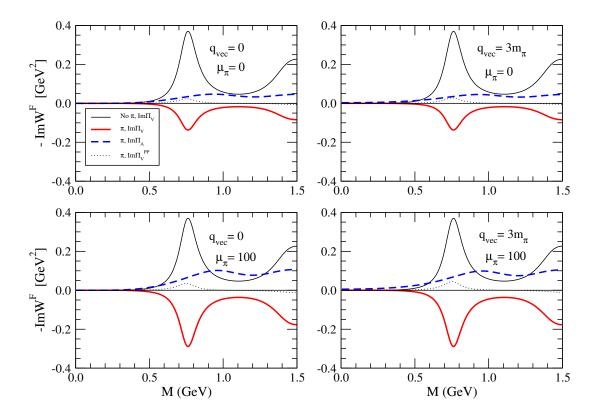


FIG. 2: Partial contributions of Eqs. (12) and (13) to the imaginary part of the correlator $-\text{Im}\mathbf{W}^F$ at T=190 MeV for different $|\vec{q}|$ and μ_{π} . The thick black solid lines are the 0th order contribution without the pion. For the one pion contribution, labeled by π , the three lines in each figure correspond to the three lines in Eq. (13), respectively. PP represents the contribution from terms with the retarded pion propagator.

C. Electric Conductivity

To assess the electric conductivity from the hadronic gas we can use linear response and the Kubo-like formula for the spectral function

$$\rho_V(M, \vec{q}) = -\frac{2}{\tilde{\mathbf{e}}^2} \operatorname{Im} \mathbf{W}^R(M, \vec{q})$$
(17)

where the sum of the squared flavor charge ratios $\tilde{\mathbf{e}}^2 \equiv \sum_f \tilde{e}_f^2$ and $\rho_V = -\rho_{00} + \rho_{ii}[31]$. In the $\vec{q} = 0$ limit

$$\rho_{ii}(M,\vec{0}) = \rho_V(M,\vec{0}) \tag{18}$$

because the time-like component $\rho_{00}(M, \vec{0})$ vanishes due to current conservation. In Fig. 4 we show ρ_V including terms upto κ^2 order for different values of $T, |\vec{q}|$, and μ_{π} . As μ_{π} increases,

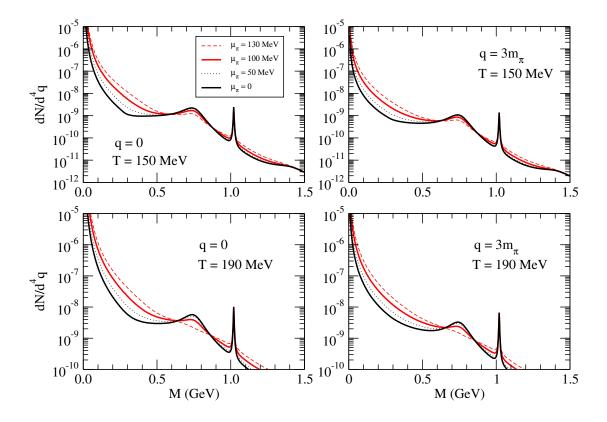


FIG. 3: Dilepton rates: Hadrons at $T=150~\&~190~{\rm MeV}$ for various $|\vec{q}|$ and μ_{π}

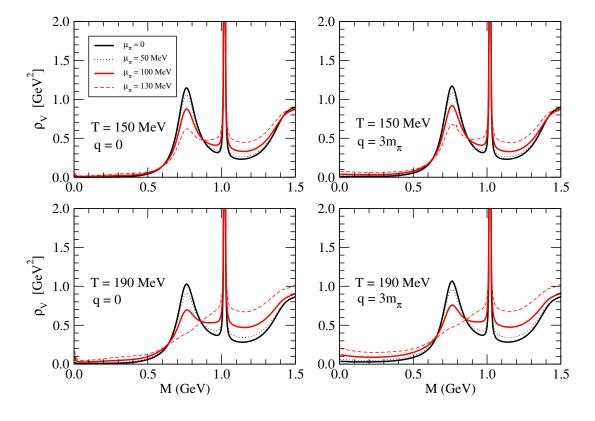


FIG. 4: Spectral function ρ_V of the hadronic gas for $T=150~\&~190~{\rm MeV}$ with various $|\vec{q}|$ and μ_π

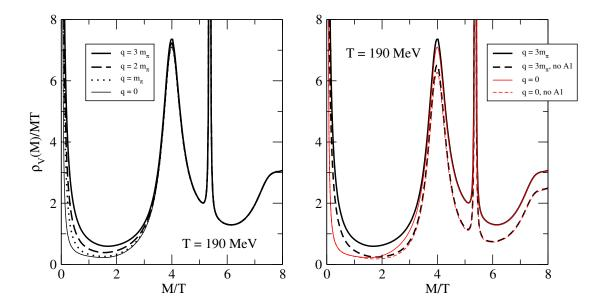


FIG. 5: ρ_V/MT of the hadronic gas at T=190 MeV and $\mu_{\pi}=0$. The left panel shows the $|\vec{q}|$ dependence and the right panel shows the contribution of the A1 meson which is included in $\text{Im}\Pi_A$.

one can clearly see the mixing between the vector and axial correlator. The contribution from ϕ remains largely unaffected by the hadronic medium effects due to the OZI suppression rule. In Fig. 5 we summarize ρ_V/MT for various values of $|\vec{q}|$ at T=190 MeV. In the left panel, one can see that the ρ_V is enhanced as the momentum \vec{q} increases especially in the low invariant mass region. In the right panel, we plot the same quantity with and without the A1 meson. In the region of $M/T=1\sim 3$, the mixing between the vector and axial correlators are significant and the contribution of the A1 meson is very important.

The electric conductivity in unit of e^2 can be defined in the limit of $|\vec{q}|/M \to 0$ and $M \to 0$ as

$$\sigma_E = \lim_{M \to 0} \frac{\tilde{\mathbf{e}}^2 \rho_{ii}(M, \vec{0})}{6M} = \lim_{M \to 0} \frac{-\text{Im} \mathbf{W}^R(M, \vec{0})}{3M} = \lim_{M \to 0} \frac{-\text{Im} \mathbf{W}^F(M, \vec{0})}{6T}.$$
 (19)

One can easily confirm that there is no contribution to σ_E from \mathbf{W}_{π}^F because $\mathrm{Im}\mathbf{\Pi}_A(m_{\pi}^2)=0$. In Fig. 5, from the curves with $|\vec{q}|=0$, ρ_V/MT increases very rapidly as we decrease M. This behavior is caused by the pole of the retarded pion propagator in $\mathbf{W}_{\pi\pi}^F$ in the region $\epsilon \ll M$. In order to separate the finite contribution from the hadronic gas, one can take the limit of $M/\epsilon \to 0$ for $\mathrm{Re}\Delta_R(k+q)$,

$$\lim_{M/\epsilon \to 0} \operatorname{Re}(k+q) = \lim_{M/\epsilon \to 0} \frac{M^2 + 2ME}{(M^2 + 2ME)^2 + \epsilon^4} \to 0.$$
 (20)

In this limit, one can obtain a simple finite expression for the electric conductivity to order κ^2 ,

$$\frac{\sigma_E}{T} \approx \frac{(N_f^2 - 1)}{2T^2} \sum_{s=\pm} \int \frac{d\pi_1}{f_\pi^2} \frac{d\pi_2}{f_\pi^2} (k_1 + sk_2)^2 \operatorname{Im}\Pi_V \left((k_1 + sk_2)^2 \right). \tag{21}$$

In Fig. 6 the electric conductivities from a hadronic gas are compared with recent lattice results [21, 30] and the lower bound [31] which are discussed in Sec. III B. The T and μ_{π} dependence of the hadronic gas is mainly caused by the pion distribution function. The hadron contribution to the electric conductivity is about an order of magnitude smaller than the reported lattice results.

For completeness, we note that to one-loop in ChPT the vector spectral function in Eq. (21) can be explicitly assessed. The result for the electric conductivity is

$$\frac{\sigma_E}{T} \approx \frac{(N_f^2 - 1)}{96\pi T^2} \sum_{s=+} \int \frac{d\pi_1}{f_\pi^2} \frac{d\pi_2}{f_\pi^2} \Theta\left((k_1 + sk_2)^2 - 4m_\pi^2 \right) (k_1 + sk_2)^2 \left(1 - \frac{4m_\pi^2}{(k_1 + sk_2)^2} \right)^{3/2} (22)$$

which vanishes in the chiral limit as

$$\frac{\sigma_E}{T} \approx \frac{(N_f^2 - 1)T^4}{96\pi f_\pi^4} \mathbf{f} \left(\frac{m_\pi}{T}\right) = \frac{(N_f^2 - 1)\kappa^2 m_\pi^2}{24\pi T^2} + \mathcal{O}\left(\frac{m_\pi^3}{T^3}\right) . \tag{23}$$

In the low temperature limit we have

$$\frac{\sigma_E}{T} \approx \frac{(N_f^2 - 1)m_\pi^6}{96\pi T^2 f_\pi^4} \mathbf{g} \left(\frac{T}{m_\pi}\right)$$
(24)

which is seen to vanish exponentially with the temperature since $\mathbf{g}(T/m_{\pi}) \propto e^{-2m_{\pi}/T}$.

D. Quark number susceptibility

The electric conductivity in unit of e^2 can be tied with the flavour diffusion constant D_f through the identity [31]

$$\sigma_E = \chi_f \left[\left(\sum_{f=1}^{N_f} \tilde{e}_f \right)^2 \mathbf{D}_f^{\mathrm{S}} + \left(\sum_{f=1}^{N_f} \tilde{e}_f^2 \right) \mathbf{D}_f^{\mathrm{NS}} \right]$$
 (25)

with $\mathbf{D}^{S,NS}$ the singlet (S) and non-singlet (NS) flavour diffusion constants and χ_f the flavour susceptibility

$$\chi_f = \frac{1}{TV_3} \left\langle \mathbf{Q}_f^2 \right\rangle \tag{26}$$

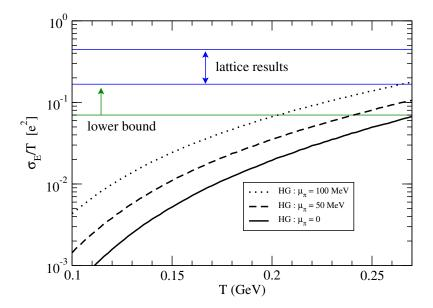


FIG. 6: σ_E/T for the hadronic gas. The blue lines indicate the range of lattice results for 2 flavors [21, 30] and the green line indicates the lower bound [31].

defined in terms of the conserved flavour charge

$$\mathbf{Q}_f = \int d\vec{x} J_f^0(0, \vec{x}). \tag{27}$$

Note that the singlet susceptibility vanishes for 3 flavours.

In the hadronic gas, the flavor susceptibility is better sought in terms of the fluctuations in the baryon number, isospin, and hyper-charge density through the linear transformation

$$\begin{pmatrix} \mathbf{Q}_u \\ \mathbf{Q}_d \\ \mathbf{Q}_s \end{pmatrix} = \begin{pmatrix} 1 & 1 & \frac{1}{2} \\ 1 & -1 & \frac{1}{2} \\ 1 & 0 & -1 \end{pmatrix} \begin{pmatrix} \mathbf{Q}^{\mathbf{B}} \\ \mathbf{Q}^{\mathbf{I}} \\ \mathbf{Q}^{\mathbf{Y}} \end{pmatrix}$$
(28)

where

$$\mathbf{Q^{B}} = \int d\vec{x} \ q^{\dagger} \frac{1}{3} q = \int d\vec{x} \ \frac{1}{3} \left(u^{\dagger} u + d^{\dagger} d + s^{\dagger} s \right)$$

$$\mathbf{Q^{I}} = \int d\vec{x} \ q^{\dagger} \frac{\lambda^{3}}{2} q = \int d\vec{x} \ \frac{1}{2} \left(u^{\dagger} u - d^{\dagger} d \right)$$

$$\mathbf{Q^{Y}} = \int d\vec{x} \ q^{\dagger} \frac{\lambda^{8}}{\sqrt{3}} q = \int d\vec{x} \ \frac{1}{3} \left(u^{\dagger} u + d^{\dagger} d - 2s^{\dagger} s \right). \tag{29}$$

Here Q^B , Q^I and Q^Y correspond to the baryon number, isospin and hyper-charge operators, respectively.

In the pionic gas which we are considering in this work, the flavor susceptibility becomes flavour-dependent because the SU(3) symmetry is partially broken due to the explicit mass differences in the meson octet,

$$\begin{pmatrix} \chi_u \\ \chi_d \\ \chi_s \end{pmatrix} = \frac{1}{TV_3} \begin{pmatrix} 1 & 1 & \frac{1}{4} \\ 1 & 1 & \frac{1}{4} \\ 1 & 0 & 1 \end{pmatrix} \begin{pmatrix} \langle (\mathbf{Q^B})^2 \rangle \\ \langle (\mathbf{Q^I})^2 \rangle \\ \langle (\mathbf{Q^Y})^2 \rangle \end{pmatrix}$$
(30)

where $\langle (\mathbf{Q}^{\mathbf{B}})^2 \rangle = \langle (\mathbf{Q}^{\mathbf{Y}})^2 \rangle = 0$ and $\chi_s = 0$ for the pionic gas.

Using the pion density expansion we have

$$\langle (\mathbf{Q}^{\mathbf{I}})^2 \rangle = \langle (\mathbf{Q}^{\mathbf{I}})^2 \rangle_{\pi} + \langle (\mathbf{Q}^{\mathbf{I}})^2 \rangle_{\pi\pi} + \dots$$
 (31)

with

$$\langle (\mathbf{Q}^{\mathbf{I}})^2 \rangle_{\pi} = \int d\pi \, \langle \pi^a(k) | (\mathbf{Q}^{\mathbf{I}})^2 | \pi^a(k) \rangle = \mathbf{I}_{\pi}^2 V_3 N_{\pi} \int \frac{d^3k}{(2\pi)^3} n(E - \mu_{\pi})$$
(32)

and

$$\langle (\mathbf{Q}^{\mathbf{I}})^{2} \rangle_{\pi\pi} = +\frac{1}{2!} \int d\pi^{a}(k_{1}) d\pi^{b}(k_{2}) \left[\left\langle \pi^{a}(k_{1}) | (\mathbf{Q}^{\mathbf{I}})^{2} | \pi^{b}(k_{2}) \right\rangle \left\langle \pi^{b}(k_{2}) | \pi^{a}(k_{1}) \right\rangle + (a, k_{1} \leftrightarrow b, k_{2}) \right]$$

$$+\frac{1}{2!} \int d\pi^{a}(k_{1}) d\pi^{b}(k_{2}) \operatorname{Im} \left\langle \pi^{a}(k_{1}) \pi^{b}(k_{2}) | (\mathbf{S} - \mathbf{1}) (\mathbf{Q}^{\mathbf{I}})^{2} | \pi^{a}(k_{1}) \pi^{b}(k_{2}) \right\rangle$$

$$(33)$$

where
$$\mathbf{I}_{\pi}^{2} = 2$$
, $N_{\pi} = 3$, $\langle \pi^{b}(k_{2}) | \pi^{a}(k_{1}) \rangle = \delta^{ab}(2\pi)^{3} 2E(k_{1})\delta^{3}(k_{2} - k_{1})$ and $(2\pi)^{3}\delta^{3}(\vec{0}) = V_{3}$.

The first exchange but disconnected contribution is shown separately. The connected contribution involves the full S-matrix after using (6). The result is the on-shell and forward $\pi\pi$ scattering amplitude $\mathcal{T}_{\pi\pi}$. The result is

$$\langle (\mathbf{Q}^{\mathbf{I}})^{2} \rangle_{\pi\pi} = \frac{2\mathbf{I}_{\pi}^{2}}{2!} V_{3} N_{\pi} \int \frac{d^{3}k}{(2\pi)^{3}} \left[n(E - \mu_{\pi}) \right]^{2} + \frac{2\mathbf{I}_{\pi}^{2}}{2!} \int d\pi^{a}(k_{1}) d\pi^{b}(k_{2}) (2\pi)^{4} \delta^{4}(k_{1} + k_{2} - (k_{1} + k_{2})) \operatorname{Re} \mathcal{T}_{\pi\pi}^{ab,ab}(k_{1}, k_{2}).$$
(34)

where $(2\pi)^4 \delta^4(0) \equiv V_3/T$. Thus

$$\chi_{u,d} = \frac{1}{TV_3} \langle (\mathbf{Q}^{\mathbf{I}})^2 \rangle$$

$$\approx \mathbf{I}_{\pi}^2 \left[\frac{N_{\pi}}{T} \int \frac{d^3k}{(2\pi)^3} n (1+n) + \frac{1}{T^2} \int \frac{d^3k_1}{(2\pi)^3} \frac{n_1}{2E_1} \frac{d^3k_2}{(2\pi)^3} \frac{n_2}{2E_2} \operatorname{Re} \mathcal{T}_{\pi\pi}(s,t,u) \right]$$
(35)

with the Mandelstam variables $s = (k_1 + k_2)^2$, $t = (k_1 - k_2)^2$, u = 0. To leading order in ChPT the $\pi\pi$ scattering amplitude is given by the Weinberg term. Specifically,

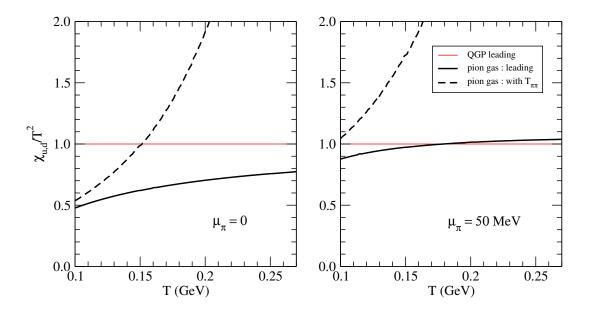


FIG. 7: Flavor susceptibilities of the pionic gas. Red thin solid line corresponds to the leading QGP result $\chi_{u,d}/T^2 = N_c/3$. The black thick solid line corresponds to the leading contribution with $\int d^3k \ n(1+n)$ and the black thick dashed line corresponds to the susceptibilities with $\mathcal{T}_{\pi\pi}$ as in Appendix B.

$$\chi_{u,d} \approx \mathbf{I}_{\pi}^{2} \left[\frac{N_{\pi}}{T} \int \frac{d^{3}k}{(2\pi)^{3}} n \left(1 + n \right) - \kappa^{2} N_{\pi} (N_{\pi} - 2) \frac{m_{\pi}^{2} f_{\pi}^{2}}{T^{2}} \right]$$
 (36)

where the tree level $\pi\pi$ contribution is seen to be negative and vanishing in the chiral limit. The full result for the second order correction using the chirally reduced forward $\pi\pi$ scattering amplitude is given in the Appendix B in terms of the pion scalar and vector form factors and vacuum correlators [32, 33]. In Fig. 7, the flavor susceptibilities of the pionic gas are summarized. At low temperature the leading contribution dominates compared to the $\mathcal{T}_{\pi\pi}$ contribution. However, as the temperature increases, the $\mathcal{T}_{\pi\pi}$ contribution dominates due to the extra T^2 dependence compared to the leading contribution. In this high temperature region, the perturbative description of the pionic gas is not valid. In Fig. 7 the leading QGP contribution is given by the red thin lines. Higher order corrections to the sQGP susceptibility are discussed later in Sec. III C.

III. ELECTROMAGNETIC RADIATION FROM A STRONGLY INTERACTING QUARK-GLUON PLASMA

A. Non-Perturbative Thermal Condensates

There has been great progress in the calculation of the perturbative photon emission rates in a weakly coupled QCD plasma at asymptotic temperatures [34]. The leading contribution to the photon rates comes from two-loop diagrams corresponding to the process $q + \overline{q} \to \gamma + g$ and compton $g + q(\overline{q}) \to q(\overline{q}) + \gamma$ processes. However these rates are plagued with collinear singularities. Instead, a complete leading order photon emission requires the inclusion of collinear bremsstralung and inelastic pair annihilations and their subsequent suppression through the LPM effect [34]. The extension of these calculations to the dilepton rates at asymptotic temperatures is not available.

At current collider energies the QCD plasma is strongly coupled or sQGP. The perturbative calculations are at best suggestive and a more non-perturbative framework for time-like processes is needed to separate the hard partonic physics which is perturbative from the soft partonic physics which is not. A useful framework for this approach is the one advocated long ago by Hansson and one of us [18] whereby the vacuum OPE expansion for current-current correlators is re-ordered at high temperature to account for the soft thermal gluon corrections through pertinent electric and magnetic condensates much in the spirit of the QCD-sum-rules in the non-perturbative vacuum. Its application to thermal dileptons was already used in [19].

The approach works as follows: The leading order contribution to the retarted currentcurrent correlator, Eq. (8), is the "Born" $q\bar{q}$ annihilation term,

$$\operatorname{Im} \mathbf{W}_{0}^{R}(q) = \frac{N_{c}\tilde{\mathbf{e}}^{2}}{4\pi} q^{2} \left[1 + \frac{2T}{|\vec{q}|} \ln \left(\frac{n_{+}}{n_{-}} \right) \right]$$
(37)

where N_c is the number of colors and n_{\pm} the quark occupation numbers

$$n_{\pm} = \frac{1}{e^{(q_0 \pm |\vec{q}|)/2T} + 1} \,. \tag{38}$$

Note that this contribution vanishes at the photon point, $q^2 = 0$, due to energy momentum conservation [19]. The sQGP around the critical temperature is expected to display non-perturbative effects in the form of soft gluons, which can be characterized by thermal

condensates of gauge-invariant operators of leading mass dimensions such as $\langle A_4^2 \rangle$, $\langle E^2 \rangle$ and $\langle B^2 \rangle$. Their contributions to the dilepton emissivities in leading order are [18, 19]

$$\operatorname{Im} \mathbf{W}_{2}^{R}(q) = \frac{N_{c}\tilde{\mathbf{e}}^{2}}{4\pi} q^{2} \left\langle \frac{\alpha_{s}}{\pi} A_{4}^{2} \right\rangle \left(\frac{4\pi^{2}}{T|\vec{q}|} \right) \left(n_{+} (1 - n_{+}) - n_{-} (1 - n_{-}) \right)$$
(39)

and

$$\operatorname{Im} \mathbf{W}_{4}^{R}(q) = \frac{N_{c}\tilde{\mathbf{e}}^{2}}{4\pi} \left[-\frac{1}{6} \left\langle \frac{\alpha_{s}}{\pi} E^{2} \right\rangle + \frac{1}{3} \left\langle \frac{\alpha_{s}}{\pi} B^{2} \right\rangle \right] \left(\frac{4\pi^{2}}{T|\vec{q}|} \right) (n_{+}(1-n_{+}) - n_{-}(1-n_{-})) . (40)$$

Across the phase transition temperature T_c which is first order for pure gluo-dynamics, the electric and magnetic condensates fall by about half their value in the QCD vacuum in the temperature range $(1-3)T_c$, and remain about constant in this range [35]. Thus for $T_c < T < 3T_c$ in Euclidean signature this translates to

$$\langle \alpha_s B^2 \rangle \approx \langle \alpha_s E^2 \rangle \approx \frac{1}{2} \times \frac{1}{4} \langle \alpha_s G^2 \rangle_0$$
 (41)

in terms of the vacuum gluon condensate [35]. We use the updated value of the gluon condensate $\langle \alpha_s G^2 \rangle_0 = 0.068 \text{ GeV}^4$ [36]. In Fig. 8, the dilepton rates from the sQGP are summarized for various temperatures and momenta $q = |\vec{q}|$. In order to check the contribution from $\langle A_4^2 \rangle$, we used $\langle \frac{\alpha_s}{\pi} A_4^2 \rangle / T^2 \approx 0.4$ for the plot [19]. The presence of $\langle A_4^2 \rangle$ appears to be ruled out by a comparison to the recent lattice data [22]. In the left panel, for the comparison, we also plot the contribution form the HTL (hard thermal loop) [37]. One can see that the enhancement in the low mass region mainly comes from the $\langle E^2 \rangle$ and $\langle B^2 \rangle$ contributions even though they are smaller than the HTL results. In Braaten et al. [37], power counting is taken into account even for the Fermi-Dirac distribution function, which is valid in the soft energy region. However, in this work, we kept the full expression of the Fermi-Dirac distribution function in the HTL calculation in order to compare with other results. In the right panel of Fig. 8, the temperature and momentum dependence of the sQGP rate are summarized. By comparing results for T = 190 MeV in Figs. 3 and 8, one can see that the hadronic contributions are significantly higher than the sQGP contribution in the low mass region as the chemical potential increases.

In Fig. 9 we plot the vector spectral densities, which can be compared with the results from the hadronic gas summarized in Fig. 5. In the left panel of Fig. 9 we compare the results at two high temperatures of $1.1\,\mathrm{T_c}$ and $1.45\,\mathrm{T_c}$ with the critical temperature for quenched calculation $T_c=270~\mathrm{MeV}$ [21]. The leading Born contribution is compared to the

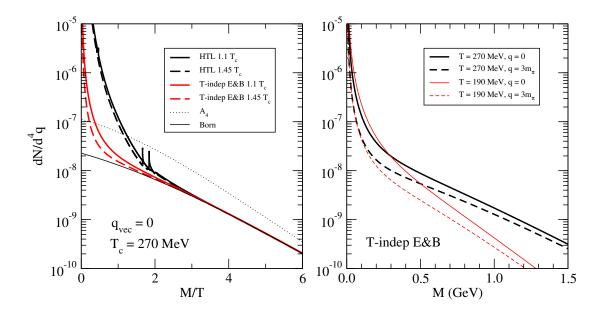


FIG. 8: Thermal dileptons; left panel: sQGP and HTL, right panel: $T\&|\vec{q}|$ dependence of the sQGP. T-independent $\langle B^2 \rangle$ and $\langle E^2 \rangle$ in Eq. (41) are used for the sQGP.

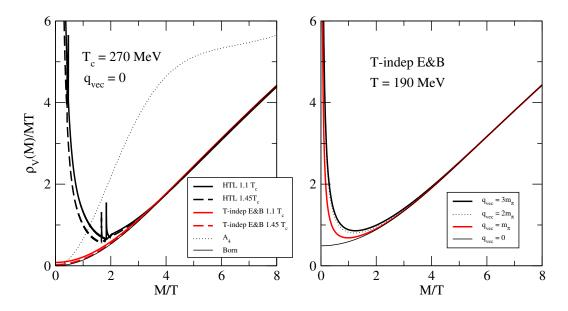


FIG. 9: Vector spectral density: left panel; comparison between sQGP and HTL results, right panel: $|\vec{q}|$ dependence of sQGP. T-independent $\langle B^2 \rangle$ and $\langle E^2 \rangle$ in Eq. (41) are used for sQGP.

contribution including the soft gluon condensates as well as the hard thermal loops [37, 38]. In the right panel the same spectral densities are shown for different momenta $\vec{q} \neq 0$ at T = 190 MeV. With finite thermal condensate $\langle E^2 \rangle$ and $\langle B^2 \rangle$ contribution, the ρ_V/MT increases as the momentum increases for any given M, especially in the low mass region the

enhancement is significant. A comparison with recent lattice results confirms the important of the thermal condensate in the sQGP[22].

B. Electric Conductivity

The electric conductivity σ_E at high temperature plays an important role in recent developments related to the chiral magnetic effects in the early stage of the sQGP. Our condensate corrections to the Euclidean spectral function allow us to make an estimate of σ_E across the transition region by tying it to the spectral function in the zero mass limit as in Eq. (19). The only drawback is that the re-organized OPE expansion at high temperature [18, 19] is an expansion in $\mathbf{M}^2/|\vec{q}|^2 < 1$, with \mathbf{M} the soft scale in the matrix element which is typically the magnetic scale. The extrapolation of the leading operator corrections to $|\vec{q}| \to 0$ while finite calls for corrections of order 1 from the higher operator insertions. This notwithstanding, an estimate of the electric conductivity is set by the leading dimension 4 operators at high temperature

$$\sigma_E \approx \frac{\pi N_c \tilde{\mathbf{e}}^2}{48T^3} \left(-\frac{1}{6} \left\langle \frac{\alpha_s}{\pi} E^2 \right\rangle + \frac{1}{3} \left\langle \frac{\alpha_s}{\pi} B^2 \right\rangle \right). \tag{42}$$

Lattice results show that σ_E/T is weakly dependent on the temperature and the value lies in the range $0.3 < \sigma_E/\tilde{\mathbf{e}}^2T < 0.8$ [21, 30]. Recent analysis with PHENIX data gives slightly larger value $0.5 < \sigma_E/T < 1.1$ [39]. The temperature dependence of σ_E/T has been also reported in the literature [40–43], in which σ_E/T increases as the temperature increases above T_c . Burnier & Laine [31] got a lower bound for the electric conductivity, or $\sigma_E/T \geq 0.07$, which is significantly smaller than previous leading-order weak-coupling expansion results [44, 45].

In Fig. 10, we plot the electric conductivity for the sQGP with constant $\langle B^2 \rangle$ and $\langle E^2 \rangle$. Our sQGP results with constant $\langle B^2 \rangle$ and $\langle E^2 \rangle$ are much smaller than the lattice estimates [21, 30]. At large temperatures the electric and magnetic condensates are T dependent with $\langle B^2 \rangle \approx \langle E^2 \rangle \approx (b\pi^2/20) \times T^4$ and $b \approx 1 - 1.2$ [46]. On the other hand, a fit to the currently reported lattice conductivities suggest

$$\langle \alpha_s E^2 \rangle \approx \langle \alpha_s B^2 \rangle \approx \frac{288}{N_c} \left\langle \frac{\sigma_E}{\tilde{\mathbf{e}}^2 T} \right\rangle T^4 \approx 48 \, T^4$$
 (43)

with $\langle \sigma_E/\tilde{\mathbf{e}}^2T \rangle \sim 0.5$ at about the mean value of the lattice results [21, 30]. In Fig. 11, we plot the dilepton rate and spectral density with T-dependent condensates. In comparison

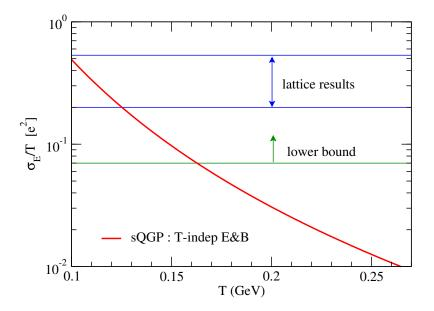


FIG. 10: σ_E/T for sQGP. The blue lines indicate the range of lattice results for 3 flavors [21, 30] and the green line indicates the lower bound [31].

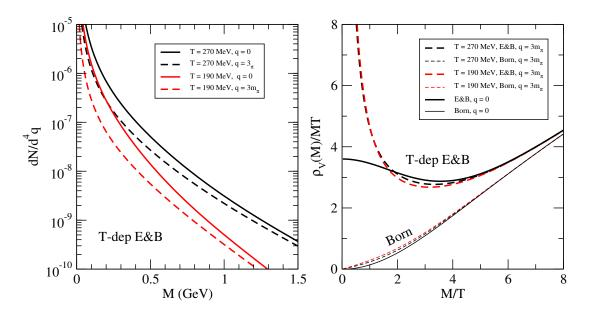


FIG. 11: Dilepton rates and spectral function from the sQGP with T-dependent $\langle E^2 \rangle$ and $\langle B^2 \rangle$ in Eq. (43).

with Figs. 8 and 9 one can see the significant enhancement in the low mass region. The Born term dominates in the high mass region and the results are rather insensitive to the details of the thermal condensates.

C. Flavor Diffusion Constant

The partonic flavor susceptibility can be sought along the same arguments as those developed for the hadronic parts, using the QCD Hamiltonian at high temperature. Indeed,

$$\left\langle \mathbf{Q}_{f}^{2}\right\rangle = \left\langle \mathbf{Q}_{f}^{2}\right\rangle_{q} + \left\langle \mathbf{Q}_{f}^{2}\right\rangle_{qq} + \dots \tag{44}$$

with

$$\left\langle \mathbf{Q}_f^2 \right\rangle_q = \int dq(k) \left\langle q^{ai}(k) | \mathbf{Q}_f^2 | q^{ai}(k) \right\rangle = 4N_c V_3 \int \frac{d^3k}{(2\pi)^3} n_F(E)$$
 (45)

and

$$\langle \mathbf{Q}_{f}^{2} \rangle_{qq} = -\frac{1}{2!} \int dq(k_{1}) dq(k_{2}) \left(\langle q^{ai}(k_{1}) | \mathbf{Q}_{f}^{2} | q^{bj}(k_{2}) \rangle \langle q^{bj}(k_{2}) | q^{ai}(k_{1}) \rangle + a, i, k_{1} \leftrightarrow b, j, k_{2} \right) + \frac{1}{2!} \int dq(k_{1}) dq(k_{2}) \operatorname{Im} \left\langle q^{ai}(k_{1}) q^{bj}(k_{2}) | (\mathbf{S} - \mathbf{1}) \mathbf{Q}_{f}^{2} | q^{ai}(k_{1}) q^{bj}(k_{2}) \right\rangle .$$
(46)

The index a is for flavor and the index i is short for color, spin, particle and anti-particle. The integrals count the number of massless (scalar) fermions in phase space

$$\int dq(k) = \int \frac{d^3k}{(2\pi)^3} \frac{n_F(E)}{2E}.$$
 (47)

In the disconnected matrix element the minus sign is from the antisymmetric switch of the quarks. The connected contribution is the forward quark-quark scattering amplitude \mathcal{T}_{qq} . Thus

$$\langle \mathbf{Q}_f^2 \rangle_{qq} = -4N_c V_3 \int \frac{d^3k}{(2\pi)^3} n_F^2(E) + \frac{2}{2!} \int dq(k_1) dq(k_2) (2\pi)^4 \, \delta(k_1 + k_2 - (k_1 + k_2)) \, \text{Re} \mathcal{T}_{qq}^{ai,bj}(k_1, k_2)$$
(48)

so that

$$\chi_f \approx \frac{4N_c}{T} \int \frac{d^3k}{(2\pi)^3} n_F (1 - n_F) + \frac{1}{T^2} \int dq(k_1) dq(k_2) \operatorname{Re} \mathcal{T}_{qq}^{ai,bj}(k_1, k_2).$$
(49)

For massless quarks, the first term gives the leading QGP contribution $\chi_f = (N_c/3)T^2$. In this work, instead of calculating the contributions of T_{qq} explicitly, we compare our pionic gas results in Fig. 7 with the recent lattice results [47]. Lattice results indicate that the quark susceptibilities drop by about 15 \sim 25 % compared to the Stefan-Boltzmann limit near the phase transition temperature. The leading contribution from the pionic gas is close to the lattice results. However, as noted earlier, the higher order corrections from $\mathcal{T}_{\pi\pi}$

become significant in the critical temperature region and the perturbative treatment is not valid.

Since $\mathbf{D}_f^{NS}/\mathbf{D}_f^S \sim N_c$ this makes the non-singlet contribution dominant for $N_c=3$ assumed large. Thus, with $\chi_f=(N_c/3)T^2$,

$$TD_f^{NS} \approx \frac{T\sigma_E}{\tilde{\mathbf{e}}^2 \chi_f} \approx \frac{3}{N_c} \frac{\sigma_E}{T\tilde{\mathbf{e}}^2} \approx \frac{1}{2}$$
 (50)

where in the last estimate we used the central value of the lattice estimate for the electric conductivity, across the transition temperature. In the intermediate regime of temperatures $(1-3) T_c$ the light flavour quarks carry a thermal mass of the order of the Matsubara mass $m_T \approx \pi T > T$ making the light flavors somehow heavy in comparison to the typical thermal excitations. In the large N_c limit and using the Einstein relation we can estimate the drag η_f on the light quarks in the transition region [48, 49]

$$\frac{\eta_f}{T} \approx \frac{1}{m_T \mathbf{D}_f^{NS}} \approx \frac{N_c T}{3m_T} \frac{\tilde{\mathbf{e}}^2 T}{\sigma_E} \ . \tag{51}$$

If we use the central value of the lattice result for the electric conductivity, then $\eta_f/T \approx 2/\pi$ across the transition temperature. This drag quantifies the amount of Brownian motion for the light flavors in the sQGP.

IV. CONCLUSIONS

Our hadronic rates are based on the use of spectral functions. Unlike kinetic processes whereby each emission is associated with particular Feynman diagrams, our spectral analysis enforces all the constraints of broken chiral symmetry, and through the spectral weights accounts for tails of resonances. It does not rely on any effective Lagrangian, and therefore does not suffer the drawback of a strong interaction expansion and the ambiguities associated to hadronic form factors. However, it is limited by a reorganization of the leptonic emissivities around the resonance gas model to leading order, with one- and two-pion final re-scattering in the initial states. Carrying out the expansion to three-pion re-scattering in the initial state is formidable.

We have shown that the mixing between the vector and axial correlators becomes more significant with increasing pion chemical potentials indicating the partial restoration of chiral symmetry. This mixing enhances the dilepton rate significantly at low invariant mass. The evolved rates account well for the dilepton emissivities reported by the SPS (see [6] and reference there in). Although the inclusion of baryons, should improve slightly the fit, we are confident that our organization of the dilepton emissivities through the virial expansion works at collider energies.

Since our photon rates fit reasonably well the low mass photon spectra at collider energies [16] we can use them to extract both the electric conductivity and the flavor susceptibility constant in the hadronic phase. We have found that the electric conductivity at $T \approx m_{\pi}$ is substantially smaller than the currently reported lattice conductivities. While we have not included the contributions of order κ^3 and higher, we believe that our chiral expansion provides a sound starting estimate based on the strictures of spontaneously broken chiral symmetry. The flavor susceptibility in the correlated hadronic gas is reasonably close to the reported lattice results at the transition temperature.

We have provided first principle estimates of the corrections to the electromagnetic emissivities in the partonic phase and near the transition temperature using the high temperature QCD sum rule method [18, 19], whereby the effects of soft gluons are retained in the form of gluonic matrix elements. A reasonable account of the electric conductivities reported on the lattice at high temperature is reproduced with temperature dependent condensates.

The approach we have discussed can be extended to most transport coefficients in QCD both below and above the transition temperature. It is well motivated by the structures of chiral symmetry below the transition temperature, and by a reorganization of the OPE expansion at high temperature. The dual nature of the interacting resonance gas model near the transition temperature with its high-temperature partonic description, provides us with an interesting non-perturbative tool for computing the transport parameters of QCD matter near equilibrium.

Acknowledgements

We would like to thank K. Dusling, S. Jeon, R. Rapp, and D. Teaney for helpful discussions. The work of CHL was supported by the BAERI Nuclear R & D program (M20808740002) of MEST/KOSEF and the Financial Supporting Project of Long-term Overseas Dispatch of PNU's Tenure-track Faculty, 2013. The work of IZ was supported in part by US DOE grants DE-FG02-88ER40388 and DE-FG03-97ER4014.

Appendix A. Two-Pion Contribution $\mathbf{W}_{\pi\pi}^F$

The two-pion contribution $\mathbf{W}_{\pi\pi}^{F}$ which is important both for the rate and the electric conductivity is more involved [12, 25]. We summarize the dominant contributions [16]

$$\frac{1}{f_{\pi}^{4}} \operatorname{Im} \mathbf{W}_{\pi\pi}^{F}(q, k_{1}, k_{2}) = \frac{2}{f_{\pi}^{2}} \left[g_{\mu\nu} - (2k_{1} + q)_{\mu} k_{1\nu} \operatorname{Re} \Delta_{R}(k_{1} + q) \right] \operatorname{Im} \mathcal{T}_{\pi\gamma}^{\mu\nu} (q, k_{2})
+ (q \to -q) + (k_{1} \to -k_{1}) + (q, k_{1} \to -q, -k_{1})
+ \frac{1}{f_{\pi}^{2}} k_{1}^{\mu} (2k_{1} + q)^{\nu} \operatorname{Re} \Delta_{R}(k_{1} + q) \epsilon^{a3e} \epsilon^{e3g} \operatorname{Im} \mathcal{B}_{\mu\nu}^{ag}(k_{1}, k_{2})
- \frac{1}{f_{\pi}^{2}} \left[g^{\mu\nu} - (k_{1} + q)^{\mu} (2k_{1} + q)^{\nu} \operatorname{Re} \Delta_{R}(k_{1} + q) \right]
\times \epsilon^{a3e} \epsilon^{a3f} \operatorname{Im} \mathcal{B}_{\mu\nu}^{ef}(k_{1} + q, k_{2})
+ \frac{1}{f_{\pi}^{2}} (k_{1} + q)^{\mu} (k_{1} + q)^{\nu} (2k_{1} + q)^{2} \left[\operatorname{Re} \Delta_{R}(k_{1} + q) \right]^{2}
\times \epsilon^{a3e} \epsilon^{a3f} \operatorname{Im} \mathcal{B}_{\mu\nu}^{ef}(k_{1} + q, k_{2}) + (k_{1} \to -k_{1}). \tag{52}$$

The pion-spin averaged $\pi\gamma$ forward scattering amplitude Im $\mathcal{T}_{\pi\gamma}$ is given as [25]

$$\operatorname{Im} \mathcal{T}_{\pi\gamma}^{\mu\nu}(q,k) = \frac{2}{3f_{\pi}^{2}} (2k^{\mu} + q^{\mu})(-q^{2}k^{\nu} + k \cdot q \, q^{\nu}) \operatorname{Re} \Delta_{R}(k+q) \operatorname{Im} \mathbf{\Pi}_{V}(q^{2})$$

$$+ (q \to -q) + (k \to -k) + (q, k \to -q, -k)$$

$$+ \frac{4}{3f_{\pi}^{2}} (g^{\mu\nu}q^{2} - q^{\mu}q^{\nu}) \operatorname{Im} \mathbf{\Pi}_{V}(q^{2})$$

$$- \frac{2}{3f_{\pi}^{2}} \left(g^{\mu\nu}(k+q)^{2} - (k+q)^{\mu}(k+q)^{\nu} \right) \operatorname{Im} \mathbf{\Pi}_{A} \left((k+q)^{2} \right)$$

$$+ (k \to -k),$$

$$(56)$$

and the contribution $\mathcal B$ reads [16, 25]

$$\operatorname{Im} \mathcal{B}_{\mu\nu}^{ef}(k_{1}, k_{2}) = \frac{2}{f_{\pi}^{2}} \delta^{ef} \left[g_{\mu\nu}(k_{1} + k_{2})^{2} - (k_{1} + k_{2})_{\mu}(k_{1} + k_{2})_{\nu} \right] \operatorname{Im} \Pi_{V} \left((k_{1} + k_{2})^{2} \right) + (k_{2} \to -k_{2}) - \frac{4}{f_{\pi}^{2}} \delta^{ef} \left[g_{\mu\nu} k_{1}^{2} - k_{1\mu} k_{1\nu} \right] \operatorname{Im} \Pi_{A} \left(k_{1}^{2} \right).$$
(57)

All additional spectral contributions to $\mathbf{W}_{\pi\pi}^F$ are thoroughly discussed in [12, 25]. Their contribution to the photon and dilepton emissivities in the low and intermediate mass range is negligible.

Appendix B. $\pi\pi$ Scattering Amplitude

Here we summarize the $\pi\pi$ scattering amplitudes which are relevant to the flavor susceptibility as [32, 33]

$$\mathcal{T}_{\pi\pi}(s,t,u) \equiv \sum_{a=d,b=c} \mathcal{T}_{\pi\pi}(p_2d, k_2b \leftarrow k_1a, p_1c)|_{p_2=k_1, p_1=k_2}
= \mathcal{T}_{\text{tree}}(s,t,u) + \mathcal{T}_{\text{vector}}(s,t,u) + \mathcal{T}_{\text{scalar}}(s,t,u) + \mathcal{T}_{\text{rest}}(s,t,u)$$
(58)

with Mandelstam variables

$$s = (k_1 + p_1)^2 = (k_2 + p_2)^2$$

$$t = (k_1 - k_2)^2 = (p_1 - p_2)^2$$

$$u = (k_1 - p_2)^2 = (p_1 - k_2)^2.$$
(59)

For the contribution of thermal pions to the flavor susceptibility, $\delta^{ad}\delta^4(k_1-p_2)$, $\delta^{bc}\delta^4(p_1-k_2)$, and u=0 are implicitly considered and the identity $s+t+u=4m_\pi^2$ is used. The Weinberg tree contribution to the scattering amplitude can be reduced to a constant value as

$$\mathcal{T}_{\text{tree}} = \sum_{a=d,b=c} \left[\frac{1}{f_{\pi}^{2}} (s - m_{\pi}^{2}) \delta^{ac} \delta^{bd} + \frac{1}{f_{\pi}^{2}} (t - m_{\pi}^{2}) \delta^{ab} \delta^{cd} + \frac{1}{f_{\pi}^{2}} (u - m_{\pi}^{2}) \delta^{ad} \delta^{bc} \right]
\Rightarrow N_{\pi} (2 - N_{\pi}) \frac{m_{\pi}^{2}}{f_{\pi}^{2}}.$$
(60)

The vector contribution to one loop order can be represented as

$$\mathcal{T}_{\text{vector}} = \sum_{a=d,b=c} \left[e^{ace} e^{dbe} (u-t) \frac{1}{4f_{\pi}^4} s \Pi_V(s) + 2 \text{ permutation} \right]$$

$$\Rightarrow -N_{\pi} \frac{st}{2f_{\pi}^4} \left[\Pi_V(s) + \Pi_V(t) \right]$$
(61)

where

$$\mathbf{\Pi}_{V}(q^{2}) = c_{1} + \frac{1}{72\pi^{2}} + \frac{1}{3}\left(1 - \frac{4m_{\pi}^{2}}{q^{2}}\right)\left(\mathcal{J}(q^{2}) - \hat{c}_{1}\right)$$
(62)

and

$$\mathcal{J}(q^2) = \hat{c}_1 + \frac{1}{16\pi^2}\theta(q^2 - 4m_\pi^2)\left(2 + \sqrt{1 - \frac{4m_\pi^2}{q^2}} \left[\ln\left| \frac{\sqrt{1 - 4m_\pi^2/q^2} - 1}{\sqrt{1 - 4m_\pi^2/q^2} + 1} \right| + i\pi \right] \right).$$
 (63)

In this work, we take the mean value of the counter term $c_1 = 0.035$ and $\hat{c}_1 = 0.023$ [32]. The scalar contribution can be rewritten as

$$\mathcal{T}_{\text{scalar}} = \sum_{a=d,b=c} \left[\frac{2m_{\pi}^2}{f_{\pi}^4} \delta^{ac} \delta^{bd} \left(s \mathcal{J}(s) - \frac{5}{4} m_{\pi}^2 \mathcal{J}(s) \right) + 2 \text{ permutation} \right]
\Rightarrow \frac{2N_{\pi} m_{\pi}^2}{f_{\pi}^4} \left(s \mathcal{J}(s) + t \mathcal{J}(t) - \frac{5}{4} m_{\pi}^2 \left[\mathcal{J}(s) + \mathcal{J}(t) + N_{\pi} \mathcal{J}(0) \right] \right).$$
(64)

The remaining contribution can be rewritten as

$$\mathcal{T}_{\text{rest}} = \sum_{a=d,b=c} \left[-\frac{i}{f_{\pi}^{4}} k_{1}^{\alpha} k_{2}^{\beta} p_{1}^{\gamma} p_{2}^{\delta} \int d^{4}y_{1} d^{4}y_{2} d^{4}y_{3} e^{-ik_{1} \cdot y_{1} + ik_{2} \cdot y_{2} - ip_{1} \cdot y_{3}} \right] \\
\times \langle 0 | T^{*} [\mathbf{j}_{A\alpha}^{a}(y_{1}) \mathbf{j}_{A\beta}^{b}(y_{2}) \mathbf{j}_{A\gamma}^{c}(y_{3}) \mathbf{j}_{A\delta}^{d}(0)] | 0 \rangle_{\text{conn}} \right] \\
\Rightarrow \frac{N_{\pi}(2 + N_{\pi})}{4f_{\pi}^{4}} \left[(s - 2m_{\pi}^{2})^{2} \mathcal{J}(s) + (t - 2m_{\pi}^{2})^{2} \mathcal{J}(t) + 4m_{\pi}^{4} \mathcal{J}(0) \right] \tag{65}$$

- [1] A. Adare et al. PHENIX Collaboration, "Observation of direct-photon collective flow in Au+Au collisions at $\sqrt{s_{NN}} = 200$ GeV", Phys. Rev. Lett. **109**, 122302 (2012).
- [2] F. Geurts (for the STAR Collaboration), "Dilepton measurement at STAR", arXiv:1305.5447.
- [3] D. Lohner (for the ALICE Collaboration), "Measurement of direct-photon elliptic flow in Pb-Pb collisions at $\sqrt{s_{NN}} = 2.76$ TeV, arXiv:1212.3995.
- [4] H. van Hees, C. Gale, and R. Rapp, "Thermal photons and collective flow at the relativistic heavy-ion collider", Phys. Rev.
- [5] R. Rapp, "Update on chiral symmetry restoration in the context of dilepton data", arXiv:1210.3660.
- [6] R. Rapp, "Dilepton spectroscopy of QCD matter at collider energies", arXiv:1304.2309.
- [7] R. Rapp, "Dilepton production in heavy-ion collisions", arXiv:1306.6394.
- [8] C. Shen, U. Heinz, J.-F. Paquet, I. Kozlov, and C. Gale, "Anisotropic flow of thermal photons as a quark-gluon plasma viscometer", arXiv:1308.2111.
- [9] C. Shen, U. Heinz, J.-F. Paquet, and C. Gale, "Thermal photons as a quark-gluon plasma thermometer revisited", arXiv:1308.2440.
- [10] G. Vujanovic, C. Young, B. Schenke, R. Rapp, S. Jeon, and C. Gale, "Dilepton emission in high-energy heavy-ion collisions with viscous hydrodynamics", arXiv:1312.0676.

- [11] J. V. Steele, H. Yamagishi, and I. Zahed, "Dilepton and photon emission rates from a hadronic gas", Phys. Lett. B **384**, 255 (1996).
- [12] J. V. Steele, H. Yamagishi and I. Zahed, "Dilepton and photon emission rates from a hadronic gas. II," Phys. Rev. D 56, 5605 (1997)
- [13] C.-H. Lee, H. Yamagishi, "Dilepton and photon emission rates from a hadronic gas. III", Phys. Rev. C 58, 2899 (1998).
- [14] K. Dusling, D. Teaney, and I. Zahed, "Thermal dimuon yields: Comparison with NA60 results at 158 GeV/nucleon", Phys. Rev. C 75, 024908 (2007).
- [15] K. Dusling and I. Zahed, "Transverse momentum spectra of dileptons measured by the NA60 Collaboration in In+In collisions at 158 GeV/nucleon", Phys. Rev. C 80, 014902 (2009).
- [16] K. Dusling and I. Zahed, "Thermal photons from heavy ion collisions: A spectral function approach", Phys. Rev. C 82, 054909 (2010).
- [17] L. D. McLerran and T. Toimela, "Photon and dilepton emission from the quark-gluon plasma: Some general consideration", Phys. Rev. D 31, 545 (1985).
- [18] T. H. Hansson and I. Zahed, "QCD sum rules at high temperature", PRINT-90-0339 (STONY-BROOK) (1990).
- [19] C.-H. Lee, J. Wirstam, I. Zahed, and T. H. Hansson, "Thermal dileptons from a nonperturbative quark-gluon phase", Phys. Lett. B 448, 168 (1999).
- [20] Gökçe Başar, Dmitri E. Kharzeev and Edward V. Shuryak, "The Magneto-Sono-Luminescence and its signatures in photon and dilepton production in heavy ion collisions", arXiv:1402.2286.
- [21] H.-T. Ding, A. Francis, O. Kaczmarek, F. Karsch, E. Laermann, and W. Soeldner, "Thermal dilepton rate and electrical conductivity: An analysis of vector current correlation functions in quenched lattice QCD", Phys. Rev. D 83, 034504 (2011)
- [22] O. Kaczmarek, et al., "Thermal dilepton rates from quenched lattice QCD," [arXiv:1301.7436].
- [23] M. Dey, V. L. Eletsky and B. L. Ioffe, "Mixing of vector and axial mesons at finite temperature: an indication towards chiral symmetry restoration", Phys. Lett. B **252**, 620 (1990).
- [24] Z. Huang, "Thermal dilepton emission rate in terms of spectral functions", Phys. Lett. B 361, 131 (1995).
- [25] K. Dusling, "Hydrodynamic description of dilepton production", Ph.D. Thesis (Stony Brook University, 2008), arXiv:0901.2027.
- [26] H. A. Weldon, "Reformulation of finite-temperature dilepton production", Phys. Rev. D 42

- 2384 (1990).
- [27] A. Adare et al., PHENIX Collaboration, "Detailed measurement of the e^+e^- pair continuum in p + p and Au + Au collisions at $\sqrt{s_{NN}} = 200$ GeV and implications for direct photon production", Phys. Rev. C 81, 034911 (2010).
- [28] A. Adare et al., PHENIX Collaboration, "Enhanced production of direct photons in Au+Au collisions at $\sqrt{s_{NN}} = 200$ GeV and implications for the initial temperature", Phys. Rev. Lett. **104**, 132301 (2010).
- [29] A. A. Abrikosov, L. P. Gorkov, and I. E. Dzyaloshinski, "Methods of quantum field theory in statistical physics", translated and edited by R. A. Silverman, Dover Pub. Inc (New York, 1975).
- [30] O. Kaczmared and M. Mülcer, "Temperature dependence of electrical conductivity and dilepton rates from hot quenched lattice QCD", Proceedings of The 31st International Symposium on Lattice Field Theory (Lattice 2013), 29 July 3 August 2013, Mainz, Germany [arXiv:1312.5609].
- [31] Y. Burnier and M. Laine, "Towards flavour diffusion coefficient and electrical conductivity without ultraviolet contamination", Eur. Phys. J. C72, 1902 (2012) [arXiv:1201.1994].
- [32] H. Yamagishi and I. Zahed, "A Master formula for chiral symmetry breaking", Annals of Physics 247, 292 (1996).
- [33] H. Yamagishi and I. Zahed, "Master formula approach to chiral symmetry breaking and $\pi\pi$ scattering, Phys. Rev. D **53**, R2288 (1996).
- [34] P. Arnold, G. D. Moore and L. G. Yaffe, "Photon emission from quark gluon plasma: Complete leading order results," JHEP **0112**, 009 (2001).
- [35] C. Adami, T. Hatsuda, and I. Zahed, "QCD sum rules at low temperature", Phys. Rev. D 43, 921 (1991).
- [36] S. Narison, "Power corrections to $\alpha_s(M_\tau), |V_{us}|$ and \bar{m}_s ", Phys. Lett. B **673**, 30 (2009) [arXiv:0901.3823].
- [37] E. Braaten, R. D. Pisarski and T. C. Yuan, "Production of soft dileptons in the quark-gluon plasma," Phys. Rev. Lett. **64**, 2242 (1990).
- [38] H. A. Weldon, "Dynamical holes in the quark-gluon plasma", Phys. Rev. D 40, 2410 (1989).
- [39] Y. Yin, "Electrical conductivity of the quark-gluon-plasma and soft photon spectrum in heavy-ion collisions", [arXiv:1312.4434].

- [40] A. Amato, G. Aarts, C. Allton, P. Giudice, S. Hands, J.-I. Skullerud, "Electrical conductivity of the quark-gluon plasma across the deconfinement transition", Phys./ Rev./ Lett./ 111, 172001 (2013) [arXiv:1307.6763].
- [41] T. Steinert and W. Cassing, "Electric and magnetic response of hot QCD matter" [arXiv:1312.3189].
- [42] W. Cassing, O. Linnyk, T. Steinert, and V. Ozvenchuk, "Electric conductivity of hot QCD matter", Phys./ Rev./ Lett. 110, 182301 (2013) [arXiv:1302.0906].
- [43] R. Marty, E. Bratkovskaya, W. Cassing, J. Aichelin, and H. Berrehrah, "Transport coefficients from the Nambu-Jona-Lasinio model for $SU(3)_f$ ", Phys./ Rev./ C 88, 045204 (2013) [arXiv:1305.7180].
- [44] P. Arnold, G. D. Moore and L. G. Yaffe, "Transport coefficients in high temperature gauge theories. 1. Leading log results", JHEP 0011, 001 (2000) [hep-ph/0010177].
- [45] P. Arnold, G. D. Moore and L. G. Yaffe, "Transport coefficients in high temperature gauge theories. 2. Beyond leading log", JHEP 0305, 051 (2003) [hep-ph/0302165].
- [46] V. L. Eletsky, P. J. Ellis, and J. I. Kapusta, Phys. Rev. D 47, 4084 (1993).
- [47] A. Bazavov, H.-T. Ding, P. Hegde, F. Karsch, C. Miao, S. Mukherjee, P. Petreczky, C. Schmidt, and A. Velytsky, "Quark number susceptibilities at high temperatures", Phys. Rev. D 88, 094021 (2013) [arXiv:1309.2317].
- [48] G. D. Moore and D. Teaney, "How much do heavy quarks thermalize in a heavy ion collision?", Phys. Rev. C 71, 064904 (2005).
- [49] S. Cao, G.-Y. Qin, and S. A. Bass, "Heavy-quark dynamics and hadronization in ultra relativistic heavy-ion collisions: Collisional versus radiative energy loss", Phys. Rev. C 88, 044907 (2013).