# Highly efficient entanglement swapping and teleportation at telecom wavelength

Rui-Bo Jin,<sup>1, \*</sup> Masahiro Takeoka,<sup>1</sup> Utako Takagi,<sup>1, 2</sup> Ryosuke Shimizu,<sup>3</sup> and Masahide Sasaki<sup>1</sup>

<sup>1</sup>National Institute of Information and Communications Technology (NICT),

4-2-1 Nukui-Kitamachi, Koganei, Tokyo 184-8795, Japan

<sup>2</sup> Tokyo University of Science, 1-3 Kagurazaka, Shinjuku-ku, Tokyo 162-8601, Japan

<sup>3</sup>University of Electro-Communications, 1-5-1 Chofugaoka, Chofu, Tokyo 182-8585, Japan

(Dated: October 2, 2014)

Entanglement swapping at telecom wavelengths is at the heart of quantum networking in optical fiber infrastructures. Although entanglement swapping has been demonstrated experimentally so far using various types of entangled photon sources both in near-infrared and telecom wavelength regions, the rate of swapping operation has been too low to be applied to practical quantum protocols, due to limited efficiency of entangled photon sources and photon detectors. Here we demonstrate drastic improvement of the efficiency at telecom wavelength by using two ultra-bright entangled photon sources and four highly efficient superconducting nanowire single photon detectors. We have attained a four-fold coincidence count rate of 108 counts per second, which is three orders higher than the previous experiments at telecom wavelengths. A raw (net) visibility in a Hong-Ou-Mandel interference between the two independent entangled sources was  $73.3 \pm 1.0\%$  ( $85.1 \pm 0.8\%$ ). We performed the teleportation and entanglement swapping, and obtained a fidelity of 76.3% in the swapping test. Our results on the coincidence count rates are comparable with the ones ever recorded in teleportation/swaping and multi-photon entanglement generation experiments at around 800 nm wavelengths. Our setup opens the way to practical implementation of device-independent quantum key distribution and its distance extension by the entanglement swapping as well as multi-photon entangled state generation in telecom band infrastructures with both space and fiber links.

# INTRODUCTION

Distribution of quantum entanglement through optical channels is the basis of implementing quantum information and communication protocols, which do not have any classical counterparts, such as device-independent quantum key distribution (DI-QKD) [1, 2], quantum secret sharing [3, 4], quantum repeater network [5–9], and so on. The distance of direct transmission of entanglement is, however, severely limited, because the entanglement is easily destroyed by the channel loss and channel noises. Extending the distance and networking the entanglement requires entanglement swapping as the very elementary protocol. This is to convert two independent entangled photon pairs, say, photons A and B, and C and D, to a new entangled pair of photons between A and D, those are not originally entangled, by performing a Bell measurement on photons B and C.

Practical methods for the swapping at present is to prepare entangled photons from spontaneous parametric down conversion (SPDC), to detect the two photons at the intermediate node by two single-photon detectors, and to herald the success event for the swapping. Thus the protocol is probabilistic. Its success rate is directly determined by the four-fold coincidence count (4-fold CC) rate.

The first entanglement swapping experiment was carried out in 1998, with SPDC process in BBO crystal [10]. Since then, many proof-of-principle experiments have been demonstrated at near infra-red wavelength range [9–11]. Demonstrations at telecom wavelengths have also been demonstrated with SPDC in bulk crystals [12–14], in waveguides [15–17], or with spontaneous four-wave mixing (SFWM) in fibers [18]. Unfortunately, however, the efficiencies were very low, especially at telecom wavelengths so far. For example, the maximum 4-fold CC rate has been 0.08 counts per second (cps) [14]. This limits practical applications of entanglement swapping to quantum information and communication protocols.

In this work, we demonstrate highly efficient entanglement swapping by utilizing our high-quality entangled photon source [19] and highly efficient superconducting nanowire single photon detectors (SNSPDs) [20, 21]. In our experiment, 4-fold CC rate of 108 cps was attained, which is three orders higher than the previous record [14]. A net visibility is  $85.1 \pm 0.8\%$  in Hong-Ou-Mandel interference between two independent entangled sources. We also demonstrate high quality teleportation experiment, with 2-fold CC of 150 kcps, which is comparable to those obtained in highly efficient schemes in the near-infrared wavelengths [22–25], and with the entanglement visibility of 98%, which is the highest among [22–25].

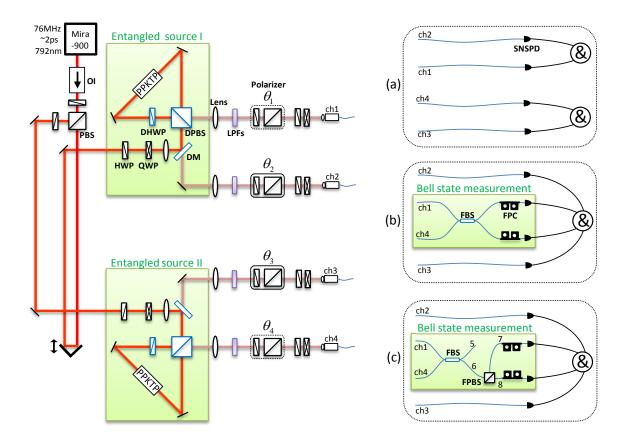


FIG. 1: The experimental setup. Picosecond laser pulses (76 MHz, 792 nm, temporal duration  $\sim 2$  ps) from a mode-locked Titanium sapphire laser (Mira900, Coherent Inc.) were divided into two paths, and pumped two entangled photon sources which were in Sagnac-loop configurations and focused by two f = 200 mm lenses (beam waist ~ 45  $\mu$ m). Each Sagnac-loop consisted of a dual-wavelength polarization beam splitter (DPBS), a dual-wavelength half-wave plate (DHWP), and a 30-mmlong PPKTP crystal with a polling period of 46.1  $\mu$ m for a type-II collinear group-velocity-matched SPDC. The downcoverted photons passed through four sets of longpass filters (LPF), four polarizers ( $\theta_1$  to  $\theta_4$ ), four sets of half-wave plate (HWP) and quarter-wave plate (QWP), and then coupled into four channels (ch1 to ch4) of single-mode fibers. Two sets of fiber polarization controllers (FPC) were used to optimize the polarization of the photons before detected by SNSPDs, which were connected to a coincidence counter (&).  $\theta_1$  and  $\theta_4$  were removed in the tests of teleportation and entanglement swapping, so as to couple both the horizontal (H) and vertical (V) polarized photons into the fiber beam splitter (FBS, Thorlabs, PBC1550SM-FC). (a) is for entangled source test. (b) is for Hong-Ou-Mandel interference and teleportation tests. (c) is for entanglement swapping test. In the teleportation test in (b), Bell state measurement (BSM) was realized by a FBS. To overcome the polarization dependance of the SNSPDs in entanglement swapping test in (c), the BSM was realized by using the combination of a FBS and a fiber based PBS (FPBS, PBC1550SM-FC, Thorlabs), which was constituted of a calcite prism and input/output fibers. Four coarse bandpass filters (not shown) were inserted in four channels (ch1 - ch4) for the tests of teleportation and entanglement swapping.

## EXPERIMENT AND RESULTS

The experimental setup is shown in Fig. 1. The entangled photon source is based on a SPDC from a group-velocitymatched periodically poled KTiOPO<sub>4</sub> (GVM-PPKTP) crystal in a Sagna-loop configuration [19]. This entangled photon source has a spectral purity as high as 0.82 [26], which can widen applications with multi-source of entangled photons. The SNSPD has a maximum system detection efficiency (SDE) of 79 % with a dark count rate (DCR) of 2 kcps. For more details of this Saganc-GVM-PPKTP entangled source, refer to Refs. [19, 27, 28]. By carefully improving the coupling efficiency, we have improved the coincidence counts from 20 kcps (in Ref.[19]) to 40 kcps, at 10 mW pump power. The overall efficiency was estimated as 0.20. Further, the minimal interference visibility in polarization correlation measurement was improved from ~ 96% (in Ref.[19]) to ~ 98% at 10 mW pump power, by finely optimizing the alignment in the Sagnac-loop.

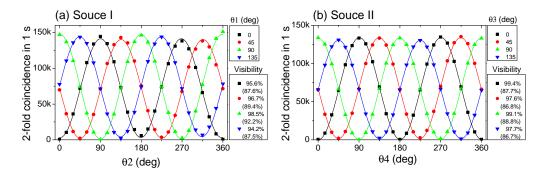


FIG. 2: Two-fold coincidence counts in one second as a function of the two polarizers, with a pump power of 80 mW for entangled source I (a) and 85 mW for entangled source II (b). The background subtracted visibility (raw visibility) are shown on the right side.

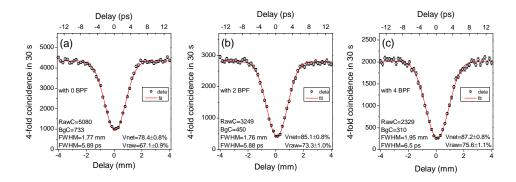


FIG. 3: Hong-Ou-Mandel interference. (a) with no BPF, (b) with two BPFs, (c) with four BPFs. The error bars were added by assuming Poissonian statistics of these coincidence counts.

### The entangled source

First, we perform the photon polarization correlation measurement with the setup shown in Fig. 1(a). With pump powers of 80 mW for source I and 85 mW for source II, we achieve coincidence counts of around 150 kcps, as shown in Fig. 2, corresponding to 300 kcps without the polarizers. The corresponding mean photon numbers per pulse are around 0.1 for both sources. The raw visibilities are around 87%, while the background subtracted visibilities (net visibilities) are around 98% for each polarizers set for source II. The degradation of this visibility at high pump power is mainly caused by the multi-pair emission. These high-brightness entangled photon sources guarantee the high count rate in the following teleportation and entanglement swapping experiments.

## Hong-Ou-Mandel interference

Next, we measure a four-fold Hong-Ou-Mandel (HOM) interference [29] between ch1 and ch4 (heralded by ch2 and ch3) with 4 polarizers inserted in each channel in Fig. 1. The polarization angles for  $\theta_1$ - $\theta_4$  are set at 0°/90°/90°/0°, respectively. Firstly, we test the HOM interference with no bandpass filters inserted, whose result is shown in Fig. 3(a). The 4-fold CC is 169 cps (5080 counts in 30 s) and the raw visibility is 67.1 ± 0.9%. The background counts was mainly caused by the multi-pair emission in SPDC. We subtract the background counts using the same method as shown in Refs [30]. We block only ch1 and measure 4-fold CCs, then block only ch4, and measure 4-fold CCs. The sum of these two coincidence counts constitutes the background count. After background subtraction, the net visibility is 78.4 ± 0.8%, which is consistent with our previous results in Ref [30].

To further increase the visibility, we should improve the spectral purity of photons. As reported in Ref [26], the downconverted photons from our PPKTP crystal have an intrinsic spectral purity of 0.82, and this value can be improved to unity by inserting coarse bandpass filters (C-BPFs) to cut the side lobes in the joint spectral amplitude. In this experiment, we prepared four C-BPFs which have near-Gaussian shape with FWHM (full width at half

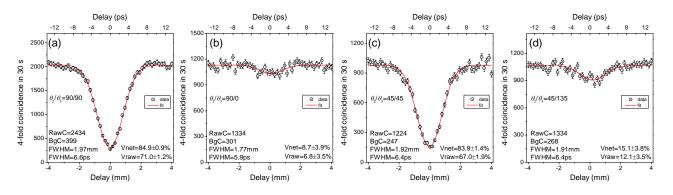


FIG. 4: Teleportation with Polarizers 1/4 removed, and Polarizers 2/3 at  $90^{\circ}/90^{\circ}$ ,  $90^{\circ}/0^{\circ}$ ,  $45^{\circ}/45^{\circ}$  and  $45^{\circ}/135^{\circ}$  for (a-d), respectively. The uncertainties of these visibilities were derived using Poissonian errors on the coincidence counts.

maximum) of 2.1 nm and peak transmission efficiency of 93% at the central wavelength of 1584 nm. The overall transmittance efficiency of the C-BPFs is around 77 %, tested with our downconverted photons, which have spectra of Gaussian shape with FWHM of 1.2 nm and center wavelength of 1584 nm. We insert two C-BPFs in ch1 and ch4 and repeat the HOM interference, whose result is shown in Fig. 3(b). The 4-fold CC rate is 108 cps (3249 counts in 30 s) and the raw visibility is  $73.3 \pm 1.0\%$ . After subtracting the background multi-photon emission, the net visibility is  $85.1 \pm 0.8\%$ . The raw (net) visibility was improved by 6.2% (6.7%) after the insertion of the two C-BPFs, due to the increase of the spectral purity. However, this visibility improvement is lower than our expectation, which may be caused by the following reasons: the photons generated from two different nonlinear crystals may have different spectral properties; the transmission profiles of the BPFs can not be perfectly the same, which may also lead to the difference of the transmitted photons; a small portion of the side-lodes may be not filtered because the transmission shape of the BPFs is not in a perfect Gaussian-shape.

We also investigate the HOM interference with four C-BPFs inserted in each channel, whose result is shown in Fig. 3(c). The 4-fold CC rate is 78 cps (2329 in 30 s) and the raw (net) visibility is  $75.6 \pm 1.1\%$  ( $87.2 \pm 0.8\%$ ). The raw (net) visibility was improved by 2.3% (2.1%) after the insertion of the two more BPFs. In the following test of quantum teleportation and entanglement swapping, all these four C-BPFs are inserted.

#### Quantum teleportation

After the test of Hong-Ou-Mandel interference, we remove the two PBSs in Polarizer 1 ( $\theta_1$ ) and Polarizer 4 ( $\theta_4$ ), then the setup is ready for the test of quantum teleportation. The principle of teleportation in our experiment is as follow. Assume photons in ch1 are in an initial state of  $|i\rangle_1 = (\alpha |H\rangle + \beta |V\rangle)_1$ , and photons in ch3 and ch4 are in an entangled state of  $|\psi^-\rangle_{34} = \frac{1}{\sqrt{2}}(|HV\rangle - |VH\rangle)_{34}$ . A partial Bell state measurement on photons in ch1 and ch4 will teleport the state  $|i\rangle_1$  to the photons in ch3, i.e., the final state of the photons in ch3 will be  $|f\rangle_3 = (\alpha |H\rangle + \beta |V\rangle)_3$ . This process can be expressed as [31]:

$$\begin{aligned} |\psi^{-}\rangle_{34} \otimes |i\rangle_{1} &= \frac{1}{\sqrt{2}} (|HV\rangle - |VH\rangle)_{34} (\alpha |H\rangle + \beta |V\rangle)_{1} \\ &= \frac{1}{2} [|\psi^{+}\rangle_{41} (-\alpha |H\rangle + \beta |V\rangle)_{3} + |\psi^{-}\rangle_{41} (\alpha |H\rangle + \beta |V\rangle)_{3} + |\phi^{+}\rangle_{41} (\alpha |V\rangle - \beta |H\rangle)_{3} + |\phi^{-}\rangle_{41} (\alpha |V\rangle + \beta |H\rangle)_{3} \end{aligned}$$

$$\tag{1}$$

where  $|\psi^{\pm}\rangle = \frac{1}{\sqrt{2}}(|HV\rangle \pm |VH\rangle)$  and  $|\phi^{\pm}\rangle = \frac{1}{\sqrt{2}}(|HH\rangle \pm |VV\rangle)$  are the four Bell states. We only focus the second term:

$$\left|\psi^{-}\right\rangle_{34} \otimes \left|i\right\rangle_{1} \rightarrow \left|\psi^{-}\right\rangle_{41} \otimes \left|f\right\rangle_{3} \tag{2}$$

In this process, the partial Bell state measurement is realized by coincidence counting after a beam splitter (i.e., FBS in Fig. 1(b)), due to the fact that only one input state,  $|\psi^-\rangle$ , out of the four Bell states has coincidence counts after the beam splitter. The state of the photons in ch1 is heralded by the photon states in ch2 with the correlation of  $|\psi^-\rangle_{12} = \frac{1}{\sqrt{2}}(|HV\rangle - |VH\rangle)_{12} = \frac{1}{\sqrt{2}}(|AD\rangle - |DA\rangle)_{12}$ , where,  $|D\rangle = \frac{1}{\sqrt{2}}(|H\rangle + |V\rangle)$  (corresponding to  $\theta = 45^{\circ}$ ) and  $|A\rangle = \frac{1}{\sqrt{2}}(|H\rangle - |V\rangle)$  (corresponding to  $\theta = 135^{\circ}$ ).

Firstly, we demonstrate a teleportation in H/V bases, as shown in Fig. 4(a) and (b). The initial state of the photons in ch1 is in H polarization, i.e.,  $|i\rangle_1 = |H\rangle_1$ , which is heralded by their daughter photons in ch2 with V

$\theta_2 / \theta_3$	$V_{net} (V_{raw})$	$ heta_2 \ / \  heta_3$	$V_{net} (V_{raw})$
$0^{\circ}/0^{\circ}$	$75.8 \pm 2.6\%~(55.9 \pm 3.2\%)$	$45^{\circ}/45^{\circ}$	$83.9 \pm 1.4\% \; (67.0 \pm 1.9\%)$
$0^{\circ}/90^{\circ}$	$14.2 \pm 4.1\% (11.4 \pm 3.8\%)$	$45^{\circ}/135^{\circ}$	$15.1 \pm 3.8\% (12.1 \pm 3.5\%)$
$90^{\circ}/0^{\circ}$	$8.7 \pm 3.9\% \; (6.8 \pm 3.5\%)$	$135^{\circ}/45^{\circ}$	$16.9 \pm 3.5\% \ (13.2 \pm 3.2\%)$
90°/90°	$84.9 \pm 0.9\%$ (71.0 $\pm 1.2\%$ )	$135^{\circ}/135^{\circ}$	$81.9 \pm 1.3\% (65.9 \pm 1.7\%)$

TABLE I: Quantum teleportation at different angles of Polarizer 2 ( $\theta_2$ ) and Polarizer 3 ( $\theta_3$ ).

polarization ( $\theta_2 = 90^\circ$ ). Then, The partial Bell state measurement on ch1 and ch4 projects the correlated photons in ch3 with H polarization, i.e.,  $|f\rangle_3 = |H\rangle_3$ . With this condition, if the angle of Polarizer 3 is  $\theta_3 = 0^\circ$ , the 4-fold CC exists, therefore, no HOM dip appears at the zero delay point, as shown in Fig. 4(b). Otherwise, if  $\theta_3 = 90^\circ$ , all the H-polarized photons are blocked, then ideally, there is no 4-fold CC at the zero delay point, so a HOM dip occurs, as shown in Fig. 4(a). Similarly, we also showed the teleportation results with other bases, as shown in Fig. 4(c) and (d) for ch1 at  $|D\rangle$  bases (with  $\theta_2 = 45^\circ$ ). More results are summarized in Tab. I. The visibilities in H/H, V/V, A/A, D/D bases range from 75.8% to 84.9%, all well beyond the classical limit of 50%.

From the coincidence counts in Fig. 4(a-d), we can see the SNSPDs are strongly polarization-dependent. Because of its special construction structure, the SNSPD has a maximal efficiency on certain polarization direction and its orthogonal direction has the minimal efficiency. According to our experimental tests, the maximal efficiency is typically two times of the minimal efficiency. To avoid the polarization-dependency of the SNSPDs for the entanglement swapping test, we change the FBS in Fig. 1(b) to the combination of a FBS and a FPBS in Fig. 1(c).

### Entanglement swapping

The principle of entanglement swapping can be understood from the following equation [32]:

$$|\psi^{-}\rangle_{12} \otimes |\psi^{-}\rangle_{34} = \frac{1}{2} (|\psi^{+}\rangle_{14} \otimes |\psi^{+}\rangle_{23} - |\psi^{-}\rangle_{14} \otimes |\psi^{-}\rangle_{23} - |\phi^{+}\rangle_{14} \otimes |\phi^{+}\rangle_{23} + |\phi^{-}\rangle_{14} \otimes |\phi^{-}\rangle_{23})$$
(3)

The detection of an entangled state in ch1 and ch4 heralds the existence of entanglement in ch2 and ch3, which originally have no correlation. The partial Bell state measurement in Fig. 1(c) is realized by the combination of FBS and FPBS. Only one input state  $|\psi^+\rangle$  out of the four Bell states has coincidence counts at port 7 and port 8 in Fig. 1(c), due to the transformation of a BS:  $|\psi^+\rangle_{14} = \frac{1}{\sqrt{2}}(|H_1V_4\rangle + |V_1H_4\rangle) \rightarrow \frac{1}{\sqrt{2}}(|H_5V_5\rangle - |V_6H_6\rangle)$ . To realize such a scheme in experiment, we need to firstly calibrate the photon polarizations in the FBS and FPBS.

To realize such a scheme in experiment, we need to firstly calibrate the photon polarizations in the FBS and FPBS. We reinsert the two PBSs into Polarizer 1 and Polarizer 4, and rotate the angles of HWPs and QWPs in ch1 and ch4, so as to achieve the following condition: the H polarized photons in ch1 travel to outport 8, while the H polarized photons in ch4 travel to outport 7. Under this condition, the H (V) polarized photons in ch4 are converted to V (H) polarized, while the polarization of photons in ch1 is not changed and hence can function as a reference. Therefore, an input state of  $|\phi^{\pm}\rangle_{14}$  is transformed to the state of  $|\psi^{\pm}\rangle_{14}$ , and the  $|\psi^{\pm}\rangle_{14}$  sate is transform to  $|\phi^{\pm}\rangle_{14}$  state, respectively. As a result, the state in Eq. (3) is transformed to Eq. (4):

$$\left|\psi^{-}\right\rangle_{12} \otimes \left|\psi^{-}\right\rangle_{34} \rightarrow \frac{1}{2} \left(\left|\phi^{+}\right\rangle_{14} \otimes \left|\psi^{+}\right\rangle_{23} - \left|\phi^{-}\right\rangle_{14} \otimes \left|\psi^{-}\right\rangle_{23} - \left|\psi^{+}\right\rangle_{14} \otimes \left|\phi^{+}\right\rangle_{23} + \left|\psi^{-}\right\rangle_{14} \otimes \left|\phi^{-}\right\rangle_{23}\right) \tag{4}$$

Let us focus on the third term. The  $|\psi^+\rangle_{14}$  state will be detected by the Bell state analyzer, and thus projects the state in ch2 and ch3 to  $|\phi^+\rangle_{23}$  state.

After the calibration, the two PBSs in Polarizer 1 and Polarizer 4 are removed. We fix the optical path delay at the zero delay position, then we rotate  $\theta_2/\theta_3$  and record the 4-fold CC, whose result is shown in Fig. 5 (a). Figure 5 (a) shows an experimental interference pattern of  $|\phi^+\rangle_{23}$  state, which is consistent with our theoretical expectation in Eq. (4). The net (raw) visibilities at  $\theta_2 = 0^{\circ}/45^{\circ}/90^{\circ}/135^{\circ}$  are 90.6% (78.0%)/65.7% (56.1%)/87.4% (74.6%)/63.6% (54.4%), respectively. The background counts are subtracted using the same method as described in the four-fold HOM interference.

To decrease the effect of multi-photon emission, we decrease the pump power in Fig. 5(b) to half of the power in Fig. 5(a), i.e., the pump power is 40 mW for Source I and 42.5 mW for Source II in Fig. 1 (b). We find the raw visibilities at  $0^{\circ}/45^{\circ}/90^{\circ}/135^{\circ}$  in Fig. 5(a) were improved by 9.5 %, 9.8 %, 10.1 % and 8.9 % from Fig. 5(a).

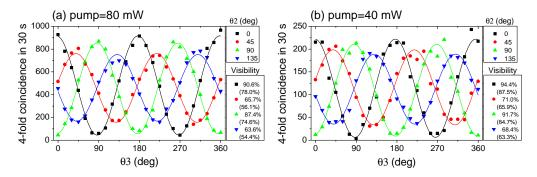


FIG. 5: The entanglement swapping result. (a) with 80 (85) mW pump power for entangled source I (II). (b) the power was reduced to 40 (42.5) mW for entangled source I (II).

Reference	Group	wavelength	source	4-fold CC	V-raw	V-net	qubit type	application
Marcikic2003[12]	Geneva	1310/1550  nm	LBO	0.05  cps	V <sub>telep.</sub> =70%	NA	time-bin	teleportation
Riedmatten2005[13]	Geneva	1310/1550  nm	LBO	0.0037  cps	$V_{swap.} = 80\%$	NA	time-bin	swapping
Halder2007[15]	Geneva	1560  nm	PPLN-WG	$0.0003 \mathrm{~cps}$	$V_{HOM} = 77\%$	NA	time-bin	swapping
Takesue2009[18]	Atsugi	1551  nm	fiber	$0.038 \mathrm{~cps}$	$V_{HOM} = 64\%$	NA	time-bin	swapping
Xue2012[16, 17]	Tsukuba	1538/1562  nm	PPLN-WG	$0.016 \mathrm{~cps}$	$V_{HOM} = 75\%$	NA	polarization	swapping
Wu2013[14]	Tokyo	$1550 \mathrm{~nm}$	PPLN	$0.08 \mathrm{~cps}$	$V_{HOM} = NA$	92%	polarization	swapping
This work	Tokyo	$1584~\mathrm{nm}$	PPKTP	108 cps	$V_{HOM} = 73\%$	85%	polarization	swap./telep.

TABLE II: Comparison of wavelength, photon source, four-fold coincidence count rate (4-fold CC), raw visibility (V-raw) and net visibility (V-net) with the previous teleportation or entanglement swapping experiments at telecom wavelengths.  $V_{telep.}$ ,  $V_{swap.}$  and  $V_{HOM}$  are the visibilities in teleportation, entanglement swapping and Hong-Ou-Mandel interference tests, respectively.

All the visibilities in Fig. 5(a, b) are higher than 1/3, verifying the photons are entangled, according to the Peres criteria [33]. The minimal visibility (V) in Fig. 5(b) is 68.4%, corresponding to a minimal fidelity (F) of 76.3%, by considering the relation 4F = 3V + 1 [13].

## DISCUSSION

Comparison of brightness We achieved a four-fold coincidence count rate of around 100 cps, and a raw (net) visibility of  $73.3 \pm 1.0 \%$  (85.1 ± 0.8%) in the experiment. This count rate is 3 orders higher than the previous experiments at telecom wavelength [12–18, 34, 35]. We compare the brightness of our result with the previous ones at telecom wavelengths in Tab. II. There are mainly three reasons for this big technical jump in our high four-fold coincidence count rates. The first one attributes to the intrinsic high spectral purity of our source. Thanks to the group-velocity matching condition, the intrinsics purity is as high as 0.82, which is much higher than the conventional purity of PPLN crystal. Therefore, there is no need for narrow bandpass filters, which are widely used in conventional scheme and decrease the brightness of the source severely. The second reason comes from the optimization of the alignment, especially, the improvement of the coupling efficiency to the single mode fibers for both the clockwise pump and counter clockwise pump in the Sagnac-loop. The last and also the most important reason is the high efficiency of our SNSPDs, which showed 30 times higher count rates than the traditional InGaAs avalanche photodiode (APD) [36].

Application for field test in free space and fibers We noticed that our count rates and visibilities are comparable to the previous teleportation and entanglement swapping experiments over 100 km free space channel at  $\sim 800$ nm wavelengths [22, 23, 37], as compared in Tab. III. Therefore, our scheme is directly applicable to the longdistance field test of teleportation and entanglement swapping at telecom wavelengths, which is the heart of a global quantum internet [22, 38, 39]. Although conventional systems using BBO crystals and Si-APDs are applicable to free space communications, the BBO sources operating at 800 nm band are never applied to fiber communications. With high count rates and visibilities, our source can demonstrate the practical quantum communications using fiber infrastructures. It is also possible to combine both the free space links and fiber links using our scheme.

Reference	Group	wavelength	source	2(4)-fold CC and visibility	application
Herbst2014[22]	Vienna	808 nm	BBO	C <sub>2</sub> =130 kcps, C <sub>4</sub> =100 cps, V <sub>swap.</sub> =60%	swapping 143 km
Yin2012[23]	Hefei	808 nm	BBO	C <sub>2</sub> =440 kcps, V <sub>ent.</sub> =91%, V <sub>HOM</sub> =60% *	teleportation 100 km
Yao2012[24]	Shanghai	780 nm	BBO	C <sub>2</sub> =310 kcps, V <sub>ent.</sub> =94%, V <sub>HOM</sub> =76%	8-photon ent. state
Huang2011[25]	Hefei	780 nm	BBO	C <sub>2</sub> =220 kcps, V <sub>ent.</sub> =97%, V <sub>HOM</sub> =82%	8-photon ent. state
<b>This work</b>	<b>Tokyo</b>	<b>1584 nm</b>	<b>PPKTP</b>	C <sub>2</sub> =150 kcps, V <sub>ent.</sub> =98%, V <sub>HOM</sub> =78%	swap./telep.

TABLE III: Comparison with the previous entangled source at NIR wavelengths.  $V_{ent.}$  is visibility of the entangled (ent.) state in a correlation measurement.  $C_{2(4)}$  is the 2(4)-fold coincidence count rate. \*The 4-fold CC rate is  $C_4 = 2$  kcps in [23].

Application for 6, 8-photon entangled state The brightness of our photon source is also comparable to the previous eight-photon entangled state generation experiments at  $\sim 800$  nm wavelengths [24, 25], as in Tab. III. So our source can also be expanded to generate the 6, 8-photon entangled state at telecom wavelengths. All the photon sources in [22–25, 37] were pumped by the second harmonic of the fundamental Ti:Sapphire lasers operating at  $\sim 76$  MHz repetition rate. In contrast, our photon source doesn't require a second-harmonic process, which has a limited efficiency. Therefore, our scheme is possible to achieve higher count rate, especially when pumped by high-repetition rate lasers [40].

Application for quantum key distribution (QKD) Our setup opens the way to practical implementation of the qubitamplifier based device-independent-QKD scheme, which was proposed by Gisin and colleagues in 2010 [41]. Further, our experiment has the potential to realize the entanglement swapping based QKD (ES-QKD) protocols to double the transmission rate of QKD [42, 43]. With 4-fold CC rate of over 100 cps, one can accumulate sufficient size of sift key for a reasonable span of time even in practical lossy environment. For example, with a total system loss of 10 dB (50 km distance in standard fiber), the 4-fold CC rate can still remain 10 cps. One can then collect large enough data within a system stability time scale, and validate the system performance, namely the precise evaluation of the Bell inequality and the secure key rate.

Application for quantum repeater In the scenario of quantum repeaters, a point to point quantum communication between remote locations is limited to about 300-500 km due to the losses in fibers, but this problem can be solved by decompose the long distance into serval shorter elementary links. In each link, the entanglement is shared and stored in quantum memories with long coherence time. Finally, the entangled state is retrieved from the quantum memories on demand and swapped between adjacent nodes, so as to faithfully increase the communication distance. Entanglement swapping is the key building block for the construction of quantum repeaters. The recent experimental breakthrough of quantum memory at telecom wavelength has also been reported [44]. The highly efficient entanglement swapping in this experiment will be an important experimental step toward the realization of quantum repeater protocols.

How to reduce the multi-pair emission Multi-photon emission is the main reason for the degradation of raw visibilities in our teleportation and entanglement swapping experiments. To obtain high count rates, we need to excite the SPDC with high pump powers, which inevitably lead to stronger multi-photon emission in SPDC. To solve this problem, recently, we propose and demonstrated a new method - increasing the repetition rate of the pump laser using a 10 GHz repetition rate comb laser [40]. With such a high repetition rate, we can maintain the high visibilities at high pump powers. In this work, the limitation of the brightness of our photon source mainly comes from the low repetition rate of the pump laser.

# METHODS

Entangled photon source with GVM condition Our pulsed polarization-entangled photon source is generated from a periodically poled KTiOPO<sub>4</sub> (PPKTP) crystal in a Sagnac interferometer configuration. Since the groupvelocity-matching (GVM) condition is satisfied [45, 46], the intrinsic spectral purity of the photons is much higher than the conventional schemes. Therefore, there is no need to use narrow bandpass filters to improve the spectral purity [47, 48]. The combination of a Sagnac interferometer and the GVM-PPKTP crystal makes our entangled source compact, stable, highly entangled, spectrally pure and ultra-bright [19]. The mean photon numbers per pulse are ~ 0.1 in our photon source with a pump power of ~ 80 mW. The overall detecting efficiency is ~ 0.2.

The SNSPDs Our superconducting nanowire single photon detectors (SNSPDs) have a system detection efficiency (SDE) of around 70% with a dark count rate (DCR) less than 1 kcps [20, 21, 36]. The SNSPD also has a wide spectral

response range that covers at least from 1470 nm to 1630 nm wavelengths [36]. The measured timing jitter and dead time (recovery time) were 68 ps [20] and 40 ns [49].

## Acknowledgements

The authors thank K. Wakui, M. Fujiwara, T. Yamashita, S. Miki, H. Terai and Z. Wang for helpful discussion and assistance in experiment. This work was supported by the Founding Program for World-Leading Innovative R&D on Science and Technology (FIRST).

\* Electronic address: ruibo@nict.go.jp

- [1] Acín, A. et al. Device-independent security of quantum cryptography against collective attacks. Phys. Rev. Lett. 98, 230501 (2007).
- [2] Ekert, A. K. Quantum cryptography based on Bell's theorem. Phys. Rev. Lett. 67, 661–663 (1991).
- [3] Tittel, W., Zbinden, H. & Gisin, N. Experimental demonstration of quantum secret sharing. *Phys. Rev. A* 63, 042301 (2001).
- [4] Gisin, N., Ribordy, G., Tittel, W. & Zbinden, H. Quantum cryptography. Rev. Mod. Phys. 74, 145–195 (2002).
- [5] Briegel, H.-J., Dür, W., Cirac, J. I. & Zoller, P. Quantum repeaters: The role of imperfect local operations in quantum communication. *Phys. Rev. Lett.* 81, 5932–5935 (1998).
- [6] Dür, W., Briegel, H.-J., Cirac, J. I. & Zoller, P. Quantum repeaters based on entanglement purification. Phys. Rev. A 59, 169–181 (1999).
- [7] Duan, L.-M., Lukin, M. D., Cirac, J. I. & Zoller, P. Long-distance quantum communication with atomic ensembles and linear optics. *Nature* 414, 413–418 (2001).
- [8] Sangouard, N. et al. Robust and efficient quantum repeaters with atomic ensembles and linear optics. Phys. Rev. A 77, 062301 (2008).
- [9] Kaltenbaek, R., Prevedel, R., Aspelmeyer, M. & Zeilinger, A. High-fidelity entanglement swapping with fully independent sources. *Phys. Rev. A* 79, 040302 (2009).
- [10] Pan, J.-W., Bouwmeester, D., Weinfurter, H. & Zeilinger, A. Experimental entanglement swapping: Entangling photons that never interacted. *Phys. Rev. Lett.* 80, 3891–3894 (1998).
- [11] Jennewein, T., Weihs, G., Pan, J.-W. & Zeilinger, A. Experimental nonlocality proof of quantum teleportation and entanglement swapping. *Phys. Rev. Lett.* 88, 017903 (2001).
- [12] Marcikic, I., de Riedmatten, H., Tittel, W., Zbinden, H. & Gisin, N. Long-distance teleportation of qubits at telecommunication wavelengths. *Nature* 421, 509–513 (2003).
- [13] de Riedmatten, H. et al. Long-distance entanglement swapping with photons from separated sources. Phys. Rev. A 71, 050302 (2005).
- [14] Wu, Q.-L., Namekata, N. & Inoue, S. High-fidelity entanglement swapping at telecommunication wavelengths. J. Phys. B: At. Mol. Opt. Phys. 46, 235503 (2013).
- [15] Halder, M. et al. Entangling independent photons by time measurement. Nat. Phys. 3, 692–695 (2007).
- [16] Xue, Y., Yoshizawa, A. & Tsuchida, H. Hong-Ou-Mandel dip measurements of polarization-entangled photon pairs at 1550 nm. Opt. Express 18, 8182–8186 (2010).
- [17] Xue, Y., Yoshizawa, A. & Tsuchida, H. Polarization-based entanglement swapping at the telecommunication wavelength using spontaneous parametric down-conversion photon-pair sources. *Phys. Rev. A* **85**, 032337 (2012).
- [18] Takesue, H. & Miquel, B. Entanglement swapping using telecom-band photons generated in fibers. Opt. Express 17, 10748–10756 (2009).
- [19] Jin, R.-B. et al. Pulsed Sagnac polarization-entangled photon source with a PPKTP crystal at telecom wavelength. Opt. Express 22, 11498–11507 (2014).
- [20] Miki, S., Yamashita, T., Hirotaka, T. & Zhen, W. High performance fiber-coupled NbTiN superconducting nanowire single photon detectors with Gifford-McMahon cryocooler. Opt. Express 21, 10208–10214 (2013).
- [21] Yamashita, T., Miki, S., Terai, H. & Wang, Z. Low-filling-factor superconducting single photon detector with high system detection efficiency. Opt. Express 21, 27177–27184 (2013).
- [22] Herbst, T. et al. Teleportation of entanglement over 143 km. arXiv:1403.0009 (2014).
- [23] Yin, J. et al. Quantum teleportation and entanglement distribution over 100-kilometre free-space channels. Nature 488, 185–188 (2012).
- [24] Yao, X.-C. et al. Observation of eight-photon entanglement. Nat Photon 6, 225–228 (2012).
- [25] Huang, Y.-F. et al. Experimental generation of an eight-photon Greenberger-Horne-Zeilinger state. Nat Commun 2, 546(1-6) (2011).
- [26] Jin, R.-B., Shimizu, R., Wakui, K., Benichi, H. & Sasaki, M. Widely tunable single photon source with high purity at telecom wavelength. Opt. Express 21, 10659–10666 (2013).

- [27] Kim, T., Fiorentino, M. & Wong, F. N. C. Phase-stable source of polarization-entangled photons using a polarization sagnac interferometer. *Phys. Rev. A* **73**, 012316 (2006).
- [28] Takeoka, M., Jin, R.-B. & Sasaki, M. Multi-photon pair analysis on the spontaneous parametric down conversion based quantum information processing. *unpublished*.
- [29] Hong, C. K., Ou, Z. Y. & Mandel, L. Measurement of subpicosecond time intervals between two photons by interference. *Phys. Rev. Lett.* 59, 2044–2046 (1987).
- [30] Jin, R.-B. *et al.* Nonclassical interference between independent intrinsically pure single photons at telecommunication wavelength. *Phys. Rev. A* 87, 063801 (2013).
- [31] Bouwmeester, D. et al. Experimental quantum teleportation. Nature 390, 575–579 (1997).
- [32] Pan, J.-W. et al. Multiphoton entanglement and interferometry. Rev. Mod. Phys. 84, 777–838 (2012).
- [33] Peres, A. Separability criterion for density matrices. Phys. Rev. Lett. 77, 1413–1415 (1996).
- [34] Aboussouan, P., Alibart, O., Ostrowsky, D. B., Baldi, P. & Tanzilli, S. High-visibility two-photon interference at a telecom wavelength using picosecond-regime separated sources. *Phys. Rev. A* 81, 021801 (2010).
- [35] Bruno, N., Martin, A., Guerreiro, T., Sanguinetti, B. & Thew, R. T. Pulsed source of spectrally uncorrelated and indistinguishable photons at telecom wavelengths. Opt. Express 22, 17246–17253 (2014).
- [36] Jin, R.-B. *et al.* Efficient detection of a highly bright photon source using superconducting nanowire single photon detectors. arXiv:1309.1221 .
- [37] Ma, X.-S. et al. Quantum teleportation over 143 kilometres using active feed-forward. Nature 489, 269–273 (2012).
- [38] Kimble, H. J. The quantum internet. Nature 453, 1023–1030 (2008).
- [39] Khalique, A. & Sanders, B. C. Long-distance quantum communication through any number of entanglement-swapping operations. *Phys. Rev. A* 90, 032304 (2014).
- [40] Jin, R.-B. *et al.* Efficient generation of twin photons at telecom wavelengths with 10 GHz repetition-rate-tunable comb laser. *arXiv1409.3025* (2014).
- [41] Gisin, N., Pironio, S. & Sangouard, N. Proposal for implementing device-independent quantum key distribution based on a heralded qubit amplifier. *Phys. Rev. Lett.* **105**, 070501 (2010).
- [42] Waks, E., Zeevi, A. & Yamamoto, Y. Security of quantum key distribution with entangled photons against individual attacks. Phys. Rev. A 65, 052310 (2002).
- [43] Scherer, A., Sanders, B. C. & Tittel, W. Long-distance practical quantum key distribution by entanglement swapping. Opt. Express 19, 3004–3018 (2011).
- [44] Saglamyurek, E. et al. Quantum storage of entangled telecom-wavelength photons in an erbium-doped optical fibre. arXiv1409.0831 (2014).
- [45] Grice, W. P. & Walmsley, I. A. Spectral information and distinguishability in type-II down-conversion with a broadband pump. *Phys. Rev. A* 56, 1627–1634 (1997).
- [46] König, F. & Wong, F. N. C. Extended phase matching of second-harmonic generation in periodically poled ktiopo4 with zero group-velocity mismatch. Appl. Phys. Lett. 84, 1644 (2004).
- [47] Eckstein, A., Christ, A., Mosley, P. J. & Silberhorn, C. Highly efficient single-pass source of pulsed single-mode twin beams of light. *Phys. Rev. Lett.* **106**, 013603 (2011).
- [48] Gerrits, T. *et al.* Generation of degenerate, factorizable, pulsed squeezed light at telecom wavelengths. *Opt. Express* **19**, 24434–24447 (2011).
- [49] Miki, S., Fujiwara, M., Sasaki, M. & Wang, Z. NbN superconducting single-photon detectors prepared on single-crystal MgO substrates. *IEEE Trans. Appl. Superconduct.* 17, 285–288 (2007).