# Improved bounds on the dipole moments of the tau-neutrino at high-energy $\gamma^* e^-$ and $\gamma^* \gamma^*$ collisions: ILC and CLIC

A. Gutiérrez-Rodríguez<sup>\*</sup>,<sup>1</sup> M. Koksal<sup>†</sup>,<sup>2</sup> and A. A. Billur<sup>‡2</sup>

<sup>1</sup>Facultad de Física, Universidad Autónoma de Zacatecas Apartado Postal C-580, 98060 Zacatecas, México.

<sup>2</sup>Department of Physics, Cumhuriyet University, 58140, Sivas, Turkey.

(Dated: June 15, 2021)

## Abstract

In this work we study the potential of the processes  $e^+e^- \rightarrow e^+\gamma^*e^- \rightarrow e^+\tau\bar{\nu}_{\tau}\nu_e$  and  $e^+e^- \rightarrow e^+\gamma^*\gamma^*e^- \rightarrow e^+\nu_{\tau}\bar{\nu}_{\tau}e^-$  at a future high-energy and high-luminosity linear electron positron collider, such as the ILC and CLIC to study the sensibility on the anomalous magnetic and electric dipole moments of the tau-neutrino. For integrated luminosity of 590  $fb^{-1}$  and center-of-mass energy of  $3 \ TeV$ , we derive 95% *C.L.* limits on the dipole moments:  $\mu_{\nu_{\tau}} \leq 1.44 \times 10^{-6} \mu_B$  and  $d_{\nu_{\tau}} \leq 2.78 \times 10^{-17} \ e \ cm$  in the  $\gamma^*e^-$  collision mode and of  $\mu_{\nu_{\tau}} \leq 3.4 \times 10^{-7} \mu_B$  and  $d_{\nu_{\tau}} \leq 6.56 \times 10^{-18} \ e \ cm$  with the  $\gamma^*\gamma^*$  collision mode, improving the existing limits.

PACS numbers: 14.60.St, 13.40.Em

Keywords: Non-standard-model neutrinos, Electric and Magnetic Moments.

<sup>\*</sup> alexgu@fisica.uaz.edu.mx

<sup>&</sup>lt;sup>†</sup> mkoksal@cumhuriyet.edu.tr

<sup>&</sup>lt;sup>‡</sup> abillur@cumhuriyet.edu.tr

## I. INTRODUCTION

In the Standard Model (SM) [1–3] extended to contain right-handed neutrinos, the neutrino magnetic moment induced by radiative corrections is unobservably small,  $\mu_{\nu} = 3eG_F m_{\nu_i}/(8\sqrt{2}\pi^2) \simeq 3.1 \times 10^{-19} (m_{\nu_i}/1 \ eV) \mu_B$ , where  $\mu_B = e/2m_e$  is the Bohr magneton [4, 5]. Current limits on these magnetic moments are several orders of magnitude larger, so that a magnetic moment close to these limits would indicate a window for probing effects induced by new physics beyond the SM [6]. Similarly, a neutrino electric dipole moment will also point to new physics and will be of relevance in astrophysics and cosmology, as well as terrestrial neutrino experiments [7]. In the case of the magnetic moment of the  $\nu_e$  the best bound is derived from globular cluster red giants energy loss [8],

$$\mu_{\nu_e} < 3 \times 10^{-12} \mu_B,\tag{1}$$

is far from the SM value. The best current laboratory constraint

$$\mu_{\nu_e} < 2.9 \times 10^{-11} \mu_B, \quad 90\% \, C.L.,$$
(2)

is obtained in  $\bar{\nu}_e - e^-$  elastic scattering experiment GEMMA [9], which is an order of magnitude larger than the constraint obtained in astrophysics [8].

For the magnetic moment of the muon-neutrino the current best limit has been obtained in the LSND experiment [10]

$$\mu_{\nu_{\mu}} \le 6.8 \times 10^{-10} \mu_B, \quad 90\% \, C.L. \tag{3}$$

In the case of the electric dipole moment  $d_{\nu_e,\nu_{\mu}}$  [11] the best limits are:

$$d_{\nu_e,\nu_\mu} < 2 \times 10^{-21} (ecm), \quad 95\% \, C.L.$$
 (4)

The most general expression consistent with Lorentz and electromagnetic gauge invariance, for the tau-neutrino electromagnetic vertex may be parameterized in terms of four form factors:

$$\Gamma^{\alpha} = eF_1(q^2)\gamma^{\alpha} + \frac{ie}{2m_{\nu_{\tau}}}F_2(q^2)\sigma^{\alpha\mu}q_{\mu} + eF_3(q^2)\gamma_5\sigma^{\alpha\mu}q_{\mu} + eF_4(q^2)\gamma_5(\gamma^{\mu}q^2 - \not q q^{\mu}), \quad (5)$$

where e is the charge of the electron,  $m_{\nu_{\tau}}$  is the mass of the tau-neutrino,  $q^{\mu}$  is the photon momentum, and  $F_{1,2,3,4}(q^2)$  are the electromagnetic form factors of the neutrino, corresponding to charge radius, magnetic moment (MM), electric dipole moment (EDM) and anapole moment (AM), respectively, at  $q^2 = 0$  [12–18]. The form factors corresponding to charge radius and the anapole moment, do not concern us here.

The current best limit on  $\mu_{\nu_{\tau}}$  has been obtained in the Borexino experiment which explores solar neutrinos. Searches for the magnetic moment of the tau-neutrino have also been performed in accelerator experiments. The experiment E872 (DONUT) is based at  $\nu_{\tau}e^-$ ,  $\bar{\nu}_{\tau}e^-$  elastic scattering. In the CERN experiment WA-066, a limit on  $\mu_{\nu_{\tau}}$  is obtained on an assumed flux of tau-neutrinos in the neutrino beam. The L3 collaboration obtain a limit on the magnetic moment of the tau-neutrino from a sample of  $e^+e^-$  annihilation events at the Z resonance. Experimental limits on the magnetic moment of the tau-neutrino are shown in Table I.

Experiment	Method	Limit	C. L.	Reference
Borexino	Solar neutrino	$\mu_{\nu_{\tau}} < 1.9 \times 10^{-10} \mu_B$	90%	[19]
E872 (DONUT)	Accelerator $\nu_{\tau}e^-, \bar{\nu}_{\tau}e^-$	$\mu_{\nu_{\tau}} < 3.9 \times 10^{-7} \mu_B$	90%	[20]
CERN-WA-066	Accelerator	$\mu_{\nu_{\tau}} < 5.4 \times 10^{-7} \mu_B$	90%	[21]
L3	Accelerator	$\mu_{\nu_{\tau}} < 3.3 \times 10^{-6} \mu_B$	90%	[22]

TABLE I: Experimental limits on the magnetic moment of the tau-neutrino.

Others limits on the magnetic moment of the  $\mu_{\nu_{\tau}}$  are reported in the literature [12, 23–42]. In this work we study the sensibility of the anomalous magnetic and electric dipole moments of the tau-neutrino through the processes  $e^+e^- \rightarrow e^+\gamma^*e^- \rightarrow e^+\tau\bar{\nu}_{\tau}\nu_e$  and  $e^+e^- \rightarrow e^+\gamma^*\gamma^*e^- \rightarrow e^+\nu_{\tau}\bar{\nu}_{\tau}e^-$  at a future high-energy and high-luminosity linear electron positron collider, with a center-of-mass energy in the range of 500 to 1600 GeV, such as the International Linear Collider (ILC) [43], and of 3 TeV to the Compact Linear Collider (CLIC) [44]. Not only can the future  $e^+e^-$  linear collider be designed to operate in  $e^+e^-$  collision mode, but it can also be operated as a  $e\gamma$  and  $\gamma\gamma$  collider. This is achieved by using Compton backscattered photons in the scattering of intense laser photons on the initial  $e^+e^-$  beams. The other well-known applications of linear colliders are to study new physics beyond the SM through  $e\gamma^*$  and  $\gamma^*\gamma^*$  collisions. A quasi-real  $\gamma^*$  photon emitted from one of the incoming  $e^-$  or  $e^+$  beams can interact with the other lepton shortly after, and the subprocess  $\gamma^* e^- \to \tau \bar{\nu_\tau} \nu_e$  can generate. Hence, first, we calculate the main reaction  $e^+e^- \rightarrow e^+\gamma^*e^- \rightarrow e^+\tau\bar{\nu_\tau}\nu_e$  by integrating the cross section for the subprocess  $\gamma^* e^- \rightarrow \tau \bar{\nu_\tau} \nu_e$ . Also,  $\gamma^*$  photons emitted from both  $e^-$  and  $e^+$  beams collide with each other, and the subprocess  $\gamma^*\gamma^* \to \nu_\tau \bar{\nu_\tau}$  can be produced. Second, we find the main reaction  $e^+e^- \rightarrow e^+\gamma^*\gamma^*e^- \rightarrow e^+\nu_\tau\bar{\nu_\tau}e^-$  by integrating the cross section for the subprocess  $\gamma^*\gamma^* \to \nu_\tau \bar{\nu_\tau}$ . In both cases, the quasi-real photons in  $e\gamma^*$  and  $\gamma^*\gamma^*$  collisions can be examined by Equivalent Photon Approximation (EPA) [45–47], that is to say, using the Weizsacker-Williams approximation. In EPA, photons emitted from incoming leptons which have very low virtuality are scattered at very small angles from the beam pipe and because the emitted quasi-real photons have a low  $Q^2$  virtuality, these are almost real. These processes have been observed experimentally at the LEP, Tevatron and LHC [48–54]. In particular, the most stringent experimental limit on the anomalous magnetic dipole moment of the tau lepton is obtained through the process  $e^+e^- \rightarrow e^+\gamma^*\gamma^*e^- \rightarrow e^+\tau\bar{\tau}e^-$  by using multiperipheral collision at the LEP [55].

In Refs. [56, 57], the electromagnetic properties of the neutrinos were examined via the Weizsacker-Williams approximation at the LHC. In Ref. [56] nonstandard couplings  $\nu\bar{\nu}\gamma$  and  $\nu\bar{\nu}\gamma\gamma$  were investigated via  $\nu\bar{\nu}q$  production in the process  $pp \to p\gamma^*p \to p\nu\bar{\nu}qX$ . In addition, the potential of  $\gamma^*\gamma^*$  collisions at the LHC was studied via the reaction  $pp \to p\gamma^*\gamma^*p \to p\nu\bar{\nu}p$  to probe neutrino-photon coupling by Ref. [57].

With these motivations, we study the potential of the processes  $e^+e^- \rightarrow e^+\gamma^*e^- \rightarrow e^+\tau\bar{\nu}_{\tau}\nu_e$  and  $e^+e^- \rightarrow e^+\gamma^*\gamma^*e^- \rightarrow e^+\nu_{\tau}\bar{\nu}_{\tau}e^-$  and derive limits on the dipole moments  $\mu_{\nu_{\tau}}$  and  $d_{\nu_{\tau}}$  at  $2\sigma$  and  $3\sigma$  level (90% and 95% C.L.) via Weisacker-Williams approximation, and at a future high-energy and high-luminosity linear electron positron collider, such as the ILC and CLIC to study the sensibility on the anomalous magnetic and electric dipole moments of the tau-neutrino.

For this we calculate the main reaction  $e^+e^- \rightarrow e^+\gamma^*e^- \rightarrow e^+\tau\bar{\nu}_\tau\nu_e$  by integrating the cross section for the subprocess  $\gamma^*e^- \rightarrow \tau\bar{\nu}_\tau\nu_e$ . The acceptance cuts will be imposed as  $|\eta^{\tau}| < 2.5$  for pseudorapidity and  $p_T^{\tau} > 20$  GeV for transverse momentum cut of the final state  $\tau$  lepton, respectively. For the second process we calculate the main reaction  $e^+e^- \rightarrow e^+\gamma^*\gamma^*e^- \rightarrow e^+\nu_\tau\bar{\nu}_\tau e^-$ . Neutrinos in this process are not detected directly in the central

detector. Therefore we do not apply any cuts for the final state particles. The corresponding Feynman diagrams for the main reactions as well as for the sub-processes which give the most important contribution to the total cross-section are shown in Figs. 1-4.

To illustrate our results for both processes we show the dependence of the total crosssection as a function of anomalous couplings  $F_2$  and  $F_3$  for three different values of the center-of-mass energies 0.5, 1.5 and 3 TeV, respectively. The variation of the cross-section as a function of  $F_2$  and  $F_3$  for different values of  $Q^2$  (Weizsacker-Williams photon virtuality) and center-of-mass energy of 0.5, 1.5 and 3 TeV is evaluated. We also include a contours plot for the upper bounds of the anomalous couplings  $\mu_{\nu_{\tau}}$  and  $d_{\nu_{\tau}}$  with 95% C.L. at the  $\sqrt{s} = 0.5, 1.5, 3 TeV$  with corresponding maximum luminosities for both processes. The sensitivity limits on the magnetic moment  $\mu_{\nu_{\tau}}$  and the electric dipole moment  $d_{\nu_{\tau}}$  of the tau-neutrino for different values of photon virtuality, center-of-mass energy and luminosity are also calculated.

This paper is organized as follows. In Section II, we study the dipole moments of the tau-neutrino through the processes  $e^+e^- \rightarrow e^+\gamma^*e^- \rightarrow e^+\tau\bar{\nu}_\tau\nu_e$  in the  $\gamma^*e^-$  collision mode and  $e^+e^- \rightarrow e^+\gamma^*\gamma^*e^- \rightarrow e^+\nu_\tau\bar{\nu}_\tau e^-$  through the  $\gamma^*\gamma^*$  collision mode. Finally, we present our results and conclusions in Section III.

II. CROSS-SECTION OF  $e^+e^- \rightarrow e^+\gamma^*e^- \rightarrow e^+\tau\bar{\nu}_\tau\nu_e$  AND  $e^+e^- \rightarrow e^+\gamma^*\gamma^*e^- \rightarrow e^+\nu_\tau\bar{\nu}_\tau e^-$ 

In this section we present numerical results of the cross-section for both processes  $e^+e^- \rightarrow e^+\gamma^*e^- \rightarrow e^+\gamma\bar{\nu}_{\tau}\nu_e$  and  $e^+e^- \rightarrow e^+\gamma^*\gamma^*e^- \rightarrow e^+\nu_{\tau}\bar{\nu}_{\tau}e^-$  as a function of the electromagnetic form factors of the neutrino  $F_2$  and  $F_3$ . In addition, to see the sensitivity of the magnetic moment  $\mu_{\nu_{\tau}}$  and the electric dipole moment  $d_{\nu_{\tau}}$  to new physics, we plot  $\mu_{\nu_{\tau}}(d_{\nu_{\tau}})$  versus  $\mathcal{L}$ . We carry out the calculations using the framework of the minimally extended standard model at next generation linear  $\gamma^*e^-$  and  $\gamma^*\gamma^*$  collisions: ILC and CLIC.

We use the CompHEP [58] packages for calculations of the matrix elements and crosssections. These packages provide automatic computation of the cross-sections and distributions in the SM as well as their extensions at tree-level. We consider the high energy stage of possible future linear  $\gamma^* e^-$  and  $\gamma^* \gamma^*$  collisions with  $\sqrt{s} = 0.5, 1.5$  and 3 TeV and design luminosity 230, 320 and 590  $fb^{-1}$  according to the data reported by the ILC and CLIC [43, 44]. In addition, we consider the acceptance cuts of  $|\eta^{\tau}| < 2.5$  for pseudorapidity and  $p_T^{\tau} > 20 \ GeV$  for transverse momentum cut of the final state  $\tau$  lepton, respectively.

# A. Magnetic moment and electric dipole moment via $e^+e^- \rightarrow e^+\gamma^*e^- \rightarrow e^+\tau\bar{\nu}_\tau\nu_e$

The corresponding Feynman diagrams for the main reaction  $e^+e^- \rightarrow e^+\gamma^*e^- \rightarrow e^+\tau\bar{\nu}_{\tau}\nu_e$ , as well as for the subprocess  $\gamma^*e^- \rightarrow \tau\bar{\nu}_{\tau}\nu_e$  which give the most important contribution to the total cross-section are shown in Figs. 1-2. From Fig. 2, the Feynman diagrams (1)-(3) correspond to the contribution of the standard model, while diagram (4) corresponds to the anomalous contribution, that is to say, for the  $\gamma^*e^-$  collisions there are SM background at the tree-level so the total cross-section is proportional to  $\sigma_{Tot} = \sigma_{SM} + \sigma_{Int}(F_2, F_3) + \sigma_{Anom}(F_2^2, F_3^2, F_2F_3)$ , respectively.

To illustrate our results we show the dependence of the cross-section on the anomalous couplings  $F_2$  and  $F_3$  for  $e^+e^- \rightarrow e^+\gamma^*e^- \rightarrow e^+\tau\bar{\nu}_\tau\nu_e$  in Fig. 5 for three different centerof-mass energies  $\sqrt{s} = 0.5, 1.5, 3$  TeV and  $Q^2 = 2, 16, 64$  GeV<sup>2</sup> [16], respectively. The cross-section is sensitive to the value of the center-of-mass energies, as well as to  $Q^2$ . The sensitivity to  $e^+\tau\bar{\nu}_\tau\nu_e$  increases with the collider energy, as well as with  $Q^2$  reaching a maximum at the end of the range considered:  $F_{2,3} = \pm 0.001$ . In Fig. 6, we show again the total cross-section, but now for different values of  $Q^2 = 2, 16, 64$  GeV<sup>2</sup> [16] and center-ofmass energies of  $\sqrt{s} = 0.5, 1.5, 3$  TeV. We observed that the variation of the cross-section for  $e^+\tau\bar{\nu}_\tau\nu_e$  as a function of the anomalous couplings  $F_2$  and  $F_3$  it is clear for all case.

In Figures 7 and 8 we present the dependence of the sensitivity limits of the magnetic moment  $\mu_{\nu_{\tau}}$  and the electric dipole moment  $d_{\nu_{\tau}}$  with respect to the collider luminosity  $\mathcal{L}$  for three different values of the Weizsacker-Williams photon virtuality  $Q^2 = 2, 16, 64 \ GeV^2$  and center-of-mass energies of  $\sqrt{s} = 0.5, 1.5, 3 \ TeV$ . In these figures, we observe one variation of  $\mu_{\nu_{\tau}}(d_{\nu_{\tau}})$  in all the interval of  $\mathcal{L}$ , and it is almost independent of the value of  $Q^2$ .

As an indicator of the order of magnitude, in Tables II-III we present the bounds obtained on the  $\mu_{\nu_{\tau}}$  magnetic moment and  $d_{\nu_{\tau}}$  electric dipole moment for  $Q^2 = 2, 64 \ GeV^2$ ,  $\sqrt{s} = 0.5, 1.5, 3 \ TeV$  and  $\mathcal{L} = 230, 320, 590 \ fb^{-1}$  at  $2\sigma$  and  $3\sigma$  C.L., respectively. We observed that the results obtained in Tables II and III are competitive with those reported in the literature [20–22]. For the electric dipole moment our limits compare favorably with those reported by K. Akama, *et al.* [34]  $|d_{\nu_{\tau}}| < O(2 \times 10^{-17} \, ecm)$  and R. Escribano, *et al.* [12]  $|d_{\nu_{\tau}}| \leq 5.2 \times 10^{-17} \, ecm, 95\% \, C.L.$ 

In Fig. 9 we used three center-of-mass energies  $\sqrt{s} = 0.5, 1.5, 3 \, TeV$  planned for the ILC and CLIC accelerators in order to get contours limits in the plane  $\mu_{\nu_{\tau}} - d_{\nu_{\tau}}$  for  $e^+e^- \rightarrow e^+\gamma^*e^- \rightarrow e^+\tau\bar{\nu}_{\tau}\nu_e$  and the planned luminosities of  $\mathcal{L} = 230, 320, 590 \, fb^{-1}$  and Weizsacker-Williams photon virtuality  $Q^2 = 2 \, GeV^2$ . For the  $\gamma^*e^-$  collision, we perform  $\chi^2$  analysis at 95% *C.L.* since the number of SM events is greater than 10.

TABLE II: Bounds on the  $\mu_{\nu_{\tau}}$  magnetic moment and  $d_{\nu_{\tau}}$  electric dipole moment for the process  $e^+e^- \rightarrow e^+\gamma^*e^- \rightarrow e^+\tau\bar{\nu}_{\tau}\nu_e$  for  $Q^2 = 2 \ GeV^2$ ,  $\sqrt{s} = 0.5, 1.5, 3 \ TeV$  and  $\mathcal{L} = 230, 320, 590 \ fb^{-1}$  at  $2\sigma$  and  $3\sigma$  C. L.

$\sqrt{s} = 0.5, \ 1.5, \ 3 \ TeV,  \mathcal{L} = 230, 320, 590 \ fb^{-1}$		
C. L.	$ \mu_{ u_{ au}}(\mu_B) $	$ d_{ u_{ au}}(ecm) $
$2\sigma$	$(8.73, 3.35, 1.60) \times 10^{-6}$	$(16.8, 6.46, 3.08) \times 10^{-17}$
$3\sigma$	$(9.30, 3.30, 1.53) \times 10^{-6}$	$^{5}$ (17.9, 6.36, 2.95)×10 <sup>-17</sup>

TABLE III: Bounds on the  $\mu_{\nu_{\tau}}$  magnetic moment and  $d_{\nu_{\tau}}$  electric dipole moment for the process  $e^+e^- \rightarrow e^+\gamma^*e^- \rightarrow e^+\tau\bar{\nu}_{\tau}\nu_e$  for  $Q^2 = 64 \ GeV^2$ ,  $\sqrt{s} = 0.5, 1.5, 3 \ TeV$  and  $\mathcal{L} = 230, 320, 590 \ fb^{-1}$  at  $2\sigma$  and  $3\sigma$  C. L.

$\sqrt{s} = 0.5, \ 1.5, \ 3 \ TeV,$		$\mathcal{L} = 230, 320, 590 \ fb^{-1}$
C. L.	$ \mu_{ u_{ au}}(\mu_B) $	$ d_{ u_{ au}}(ecm) $
$2\sigma$	$(8.22, 2.88, 1.32) \times 10^{-6}$	$(15.8, 5.56, 2.54) \times 10^{-17}$
$3\sigma$	$(8.97, 3.14, 1.44) \times 10^{-6}$	$(17.3, 6.06, 2.78) \times 10^{-17}$

B. Magnetic moment and electric dipole moment via  $e^+e^- \rightarrow e^+\gamma^*\gamma^*e^- \rightarrow e^+\nu_\tau\bar{\nu}_\tau e^-$ 

In this subsection we study the dipole moments of the tau-neutrino via the process  $e^+e^- \rightarrow e^+\gamma^*\gamma^*e^- \rightarrow e^+\nu_\tau\bar{\nu}_\tau e^-$  for energies expected at the ILC and CLIC [43, 44]. The

corresponding Feynman diagrams for the subprocess  $\gamma^* \gamma^* \to \nu_\tau \bar{\nu}_\tau$  which give the most important contribution to the total cross-section are shown in Figs. 3 and 4. In this case, the total cross-section of the subprocess depends only on the diagrams (1) and (2) with anomalous couplings, and there is no contribution at tree level of the standard model, that is to say  $\sigma_{Tot} = \sigma(F_2^4, F_3^4, F_2^3 F_3, F_2^2 F_3^2, F_2 F_3^3)$ .

For the study of the subprocess  $\gamma^* \gamma^* \to \nu_\tau \bar{\nu}_\tau$  in Fig. 10, we show the total cross-section as a function of the electromagnetic form factors of the neutrino  $F_2$  and  $F_3$  for three different center-of-mass energies  $\sqrt{s} = 0.5, 1.5, 3 TeV$  and  $Q^2 = 2, 16, 64 GeV^2$  [16], respectively. We can see from this figure that the total cross-section changes strongly with the variation of the  $\sqrt{s}$  and  $Q^2$  values.

As in subsection A, we show the  $F_2$  and  $F_3$  dependence of the total cross-section for  $e^+e^- \rightarrow e^+\gamma^*\gamma^*e^- \rightarrow e^+\nu_\tau\bar{\nu}_\tau e^-$  in Fig. 11. From this figure we observed a significant dependence of the cross-section with respect to  $F_2$  and  $F_3$ , and different values of center-of-mass energy  $\sqrt{s}$  and  $Q^2$ . In Figures 12 and 13 we present the dependence of the sensitivity limits of the magnetic moment  $\mu_{\nu_\tau}$  and the electric dipole moment  $d_{\nu_\tau}$  with respect to the collider luminosity  $\mathcal{L}$  for three different values of  $Q^2 = 2, 16, 64 \ GeV^2$  [16] and center-of-mass energies of  $\sqrt{s} = 0.5, 1.5, 3 \ TeV$ .

In Tables IV and V we present the bounds obtained on the  $\mu_{\nu_{\tau}}$  magnetic moment and  $d_{\nu_{\tau}}$  electric dipole moment for  $\sqrt{s} = 0.5, 1.5, 3 TeV, Q^2 = 2, 64 \ GeV^2$  and  $\mathcal{L} = 230, 320, 590 \ fb^{-1}$  at  $2\sigma$  and  $3\sigma$ . We observed that the results obtained in Tables IV-V improve the bounds reported in the literature [20–22].

In the case of the electric dipole moment the 90,95% C. L. sensitivity limits at 0.5, 1.5 and 3 TeV center of mass energies and integrated luminosities of 230, 320 and 590  $fb^{-1}$ , respectively can provide proof of these bounds of order  $10^{-18}$ , that is to say, they are improved by one order of magnitude than those reported in the literature:  $|d_{\nu_{\tau}}| < O(2 \times 10^{-17} ecm)$ [34] and  $|d_{\nu_{\tau}}| \leq 5.2 \times 10^{-17} ecm$ , 95% C. L. [12].

Finally, in Fig. 14 we summarize the respective limit contours for the dipole moments in the  $\mu_{\nu\tau} - d_{\nu\tau}$  plane for  $e^+e^- \rightarrow e^+\gamma^*\gamma^*e^- \rightarrow e^+\nu_\tau\bar{\nu}_\tau e^-$ . Starting from the top, the curves are for  $\sqrt{s} = 0.5 \ TeV$  and  $\mathcal{L} = 230 \ fb^{-1}$ ;  $\sqrt{s} = 1.5 \ TeV$  and  $\mathcal{L} = 320 \ fb^{-1}$ ;  $\sqrt{s} = 3 \ TeV$  and  $\mathcal{L} = 590 \ fb^{-1}$ , respectively. We have used  $Q^2 = 2 \ GeV^2$ . In this case for the  $\gamma^*\gamma^*$  collision, we perform Poisson analysis at 95% *C.L.* since the number of SM events is smaller than 10.

TABLE IV: Bounds on the  $\mu_{\nu_{\tau}}$  magnetic moment and  $d_{\nu_{\tau}}$  electric dipole moment for the process  $e^+e^- \rightarrow e^+\gamma^*\gamma^*e^- \rightarrow e^+\nu_{\tau}\bar{\nu}_{\tau}e^-$  for  $Q^2 = 2 \ GeV^2$ ,  $\sqrt{s} = 0.5, 1.5, 3 \ TeV$  and  $\mathcal{L} = 230, 320, 590 \ fb^{-1}$  at  $2\sigma$  and  $3\sigma$  C. L.

	$\sqrt{s} = 0.5, \ 1.5, \ 3 \ TeV,$	$\mathcal{L} = 230, 320, 590 \ fb^{-1}$
C. L.	$ \mu_{ u_{ au}}(\mu_B) $	$ d_{ u_{ au}}(ecm) $
$2\sigma$	$(10.90, 5.70, 3.50) \times 10^{-7}$	$(2.10, 1.09) \times 10^{-17}, 6.75 \times 10^{-18}$
$3\sigma$	$(11.60, \ 6.10, \ 3.70) \times 10^{-7}$	$(2.24, 1.18) \times 10^{-17}, 7.14 \times 10^{-18}$

TABLE V: Bounds on the  $\mu_{\nu_{\tau}}$  magnetic moment and  $d_{\nu_{\tau}}$  electric dipole moment for the process  $e^+e^- \rightarrow e^+\gamma^*\gamma^*e^- \rightarrow e^+\nu_{\tau}\bar{\nu}_{\tau}e^-$  for  $Q^2 = 64 \ GeV^2$ ,  $\sqrt{s} = 0.5, 1.5, 3 \ TeV$  and  $\mathcal{L} = 230, 320, 590 \ fb^{-1}$  at  $2\sigma$  and  $3\sigma$  C. L.

	$\sqrt{s} = 0.5, \ 1.5, \ 3 \ TeV,$	$\mathcal{L} = 230, 320, 590 \ fb^{-1}$
C. L.	$ \mu_{ u_{ au}}(\mu_B) $	$ d_{ u_{ au}}(ecm) $
$2\sigma$	$(9.90, 5.20, 3.10) \times 10^{-7}$	$(1.91, 1.00) \times 10^{-17}, 5.98 \times 10^{-18}$
$3\sigma$	$(10.60, 5.54, 3.40) \times 10^{-7}$	$(2.04, 1.07) \times 10^{-17}, 6.56 \times 10^{-18}$

#### III. CONCLUSIONS

Even though  $\gamma e^-$  and  $\gamma \gamma$  processes require new equipment,  $\gamma^* e^-$  and  $\gamma^* \gamma^*$  are realized spontaneously at linear colliders without any equipment. These processes will allow the next generation linear collider to operate in three different modes,  $e^+e^-$ ,  $\gamma^*e^-$  and  $\gamma^*\gamma^*$ , opening up the opportunity for a wider search for new physics. Therefore, the  $\gamma^*e^-$  and  $\gamma^*\gamma^*$  linear collisions represents an excellent opportunity to study the sensibility on the anomalous magnetic moment and electric dipole moment of the tau-neutrino.

We have done an analysis of the total cross-section of the processes  $e^+e^- \rightarrow e^+\gamma^*e^- \rightarrow e^+\tau\bar{\nu}_{\tau}\nu_e$  and  $e^+e^- \rightarrow e^+\gamma^*\gamma^*e^- \rightarrow e^+\nu_{\tau}\bar{\nu}_{\tau}e^-$  as a function of the anomalous coupling  $F_2$  and  $F_3$ . The analysis is shown in Figs. 5, 6, 10 and 11 for different center-of-mass energies and several values of the Weizsacker-Williams photon virtuality. In all cases, the cross-section shows a strong dependence on the anomalous couplings  $F_2$  and  $F_3$ .

The correlation between the luminosity  $\mathcal{L}$  of the collider and the anomalous magnetic moment  $\mu_{\nu_{\tau}}$  and the electric dipole moment  $d_{\nu_{\tau}}$  is presented in Figs. 7 and 8. In both cases, we see that there is a strong correlation between  $\mathcal{L}$  and the dipole moments, the same is also observed in Figs. 12 and 13 as well as in Tables II-V.

We also include contours plots for the dipole moments at the 95% C.L. in the  $\mu_{\nu_{\tau}} - d_{\nu_{\tau}}$ plane for  $Q^2 = 2 \ GeV^2$  and  $\sqrt{s} = 0.5, 1.5, 3 \ TeV$  in Figures 9 and 14. The contours are obtained from Tables II-V.

It is worth mentioning that our bounds obtained in Tables II-V on the anomalous magnetic moment for the processes  $e^+e^- \rightarrow e^+\gamma^*e^- \rightarrow e^+\tau\bar{\nu}_{\tau}\nu_e$  and  $e^+e^- \rightarrow e^+\gamma^*\gamma^*e^- \rightarrow$  $e^+\nu_{\tau}\bar{\nu}_{\tau}e^-$  for  $Q^2 = 2,64 \, GeV^2$ ,  $\sqrt{s} = 0.5, 1.5, 3 \, TeV$  and  $\mathcal{L} = 230, 320, 590 \, fb^{-1}$  at  $2\sigma$ and  $3\sigma$  C. L. compare favorably with the bounds obtained in Table I by DONUT [20], WA66 [21] and L3 Collaboration [22], as well as those reported by K. Akama, *et al.* [34]  $\mu_{\nu_{\tau}} < O(1.1 \times 10^{-6} \, \mu_B)$  and R. Escribano *et al.* [12]  $\mu_{\nu_{\tau}} \leq 2.7 \times 10^{-6} \, \mu_B \, 95\% \, C.L.$  While in the case of the electric dipole moment our results obtained in Table II-V are improved by one order of magnitude than those reported in the literature  $|d_{\nu_{\tau}}| < O(2 \times 10^{-17} \, ecm)$  [34] and  $|d_{\nu_{\tau}}| \leq 5.2 \times 10^{-17} \, ecm$ , 95% *C.L.* [12].

In conclusion, we have found that the processes  $e^+e^- \rightarrow e^+\gamma^*e^- \rightarrow e^+\tau\bar{\nu}_\tau\nu_e$  and  $e^+e^- \rightarrow e^+\gamma^*\gamma^*e^- \rightarrow e^+\nu_\tau\bar{\nu}_\tau e^-$  in the  $\gamma^*e^-$  and  $\gamma^*\gamma^*$  collision modes at the high energies and luminosities expected at the ILC and CLIC colliders can be used to probe for bounds on the magnetic moment  $\mu_{\nu_\tau}$  and electric dipole moment  $d_{\nu_\tau}$  of the tau-neutrino. In particular, we can appreciate that for integrated luminosities of 590  $fb^{-1}$  and center-of-mass energies of  $3 \ TeV$ , we derive 95% *C.L.* limits on the dipole moments:  $\mu_{\nu_\tau} \leq 1.44 \times 10^{-6} \mu_B$  and  $d_{\nu_\tau} \leq 2.78 \times 10^{-17} \ e \ cm$  for the process  $e^+e^- \rightarrow e^+\gamma^*e^- \rightarrow e^+\tau\bar{\nu}_\tau\nu_e$  and of  $\mu_{\nu_\tau} \leq 3.4 \times 10^{-7}\mu_B$  and  $d_{\nu_\tau} \leq 6.56 \times 10^{-18} \ e \ cm$  for  $e^+e^- \rightarrow e^+\gamma^*\gamma^*e^- \rightarrow e^+\nu_\tau\bar{\nu}_\tau e^-$ , better than those reported in the literature.

### Acknowledgements

A. G. R. acknowledges support from CONACyT, SNI, PROMEP and PIFI (México).

- [1] S. L. Glashow, Nucl. Phys. 22, 579 (1961).
- [2] S. Weinberg, *Phys. Rev. Lett.* **19**, 1264 (1967).
- [3] A. Salam, in *Elementary Particle Theory*, Ed. N. Svartholm (Almquist and Wiskell, Stockholm, 1968) 367.
- [4] K. Fujikawa and R. Shrock, *Phys. Rev. Lett.* **45**, 963 (1980).
- [5] Robert E. Shrock, Nucl. Phys. **B206**, 359 (1982).
- [6] M. Fukugita and T. Yanagida, *Physics of Neutrinos and Applications to Astrophysics*, (Springer, Berlin, 2003).
- [7] A. Cisneros, Astrophys. Space Sci. 10, 87 (1971).
- [8] G. G. Raffelt, *Phys Rep.* **320**, (1999) 319.
- [9] A. G. Bed, et al., [GEMMA Collaboration] Adv. High Energy Phys. 2012, (2012) 350150.
- [10] L. B. Auerbach, et al., [LSND Collaboration] Phys Rev. D63, (2001) 112001, hep-ex/0101039.
- [11] F. del Aguila and M. Sher, *Phys Lett.* **B252**, (1990) 116.
- [12] R. Escribano and E. Massó, *Phys. Lett.* **B395**, 369 (1997).
- [13] P. Vogel and J. Engel, *Phys. Rev.* **D39**, 3378 (1989).
- [14] J. Bernabeu, et al., Phys. Rev. D62, 113012 (2000).
- [15] J. Bernabeu, et al., Phys. Rev. Lett. 89, 101802 (2000); Phys. Rev. Lett. 89, 229902 (2002).
- [16] M. S. Dvornikov and A. I. Studenikin, Jour. of Exp. and Theor. Phys. 99, 254 (2004).
- [17] C. Giunti and A. Studenikin, Phys. Atom. Nucl. 72, 2089 (2009).
- [18] C. Broggini, C. Giunti, A. Studenikin, Adv. High Energy Phys. 2012, (2012) 459526; arXiv:1207.3980 [hep-ph] and references therein.
- [19] C. Arpesella, et al., [Borexino Collaboration], Phys. Rev. Lett. 101, 091302 (2008).
- [20] R. Schwinhorst, et al., [DONUT Collaboration], Phys. Lett. B513, 23 (2001).
- [21] A. M. Cooper-Sarkar, et al., [WA66 Collaboration], Phys. Lett. B280, 153 (1992).
- [22] M. Acciarri et al., [L3 Collaboration], Phys. Lett. B412, 201 (1997).
- [23] A. Gutiérrez-Rodríguez, Int. J. Theor. Phys. 54, 236 (2015).
- [24] A. Gutiérrez-Rodríguez, Advances in High Energy Physics 2014, 491252 (2014).
- [25] K. A. Olive, et al., [Particle Data Group], Chin. Phys. C38, 090001 (2014).
- [26] A. Gutiérrez-Rodríguez, Pramana Journal of Physics 79, 903 (2012).

- [27] A. Gutiérrez-Rodríguez, Eur. Phys. J. C71, 1819 (2011).
- [28] C. Aydin, M. Bayar and N. Kilic, *Chin. Phys.* C32, 608 (2008).
- [29] A. Gutiérrez-Rodríguez, et al., Phys. Rev. D74, 053002 (2006).
- [30] M. A. Pérez, G. Tavares-Velasco and J. J. Toscano, Int. J. Mod. Phys. A19, 159 (2004).
- [31] A. Gutiérrez-Rodríguez, et al., Phys. Rev. D69, 073008 (2004).
- [32] A. Gutiérrez-Rodríguez, et al., Acta Physica Slovaca 53, 293 (2003).
- [33] F. Larios, M. A. Pérez, G. Tavares-Velasco, Phys. Lett. B531, 231 (2002).
- [34] K. Akama, T. Hattori and K. Katsuura, Phys. Rev. Lett. 88, 201601 (2002).
- [35] A. Aydemir and R. Sever, Mod. Phys. Lett. A16 7, 457 (2001).
- [36] A. Gutiérrez-Rodríguez, et al., Rev. Mex. de Fís. 45, 249 (1999).
- [37] J. M. Hernández, et al., Phys. Rev. D60, 013004 (1999).
- [38] M. Maya, M. A. Pérez, G. Tavares-Velasco, B. Vega, *Phys. Lett.* **B434**, 354 (1998).
- [39] A. Gutiérrez-Rodríguez, et al., Phys. Rev. D58, 117302 (1998).
- [40] P. Abreu, et al., [DELPHI Collaboration], Z. Phys. C74, 577 (1997).
- [41] T. M. Gould and I. Z. Rothstein, *Phys. Lett.* **B333**, 545 (1994).
- [42] H. Grotch and R. Robinet, Z. Phys. C39, 553 (1988).
- [43] T. Abe, et al. (Am. LC Group), arXiv:hep-ex/0106057; G. Aarons et al., (ILC Collaboration), arXiv: 0709.1893 [hep-ph]; J. Brau et al., (ILC Collaboration), arXiv: 0712.1950 [physics.acc-ph]; H. Baer, T. Barklow, K. Fujii et al., arXiv:1306.6352 [hep-ph].
- [44] E. Accomando, et al. (CLIC Phys. Working Group Collaboration), arXiv: hep-ph/0412251,
   CERN-2004-005; D. Dannheim, P. Lebrun, L. Linssen et al., arXiv: 1208.1402 [hep-ex]; H.
   Abramowicz et al., (CLIC Detector and Physics Study Collaboration), arXiv:1307.5288 [hep-ph].
- [45] V. M. Budnev, I. F. Ginzburg, G. V. Meledin and V. G. Serbo, *Phys. Rep.* 15, 181 (1975).
- [46] G. Baur, et al., Phys. Rep. 364, 359 (2002).
- [47] K. Piotrzkowski, *Phys. Rev.* D63, 071502 (2001).
- [48] A. Abulencia, et al., [CDF Collaboration], Phys. Rev. Lett. 98, 112001 (2007).
- [49] T. Aaltonen, et al., [CDF Collaboration], Phys. Rev. Lett. 102, 222002 (2009).
- [50] T. Aaltonen, et al., [CDF Collaboration], Phys. Rev. Lett. 102, 242001 (2009).
- [51] S. Chatrchyan, et al., [CMS Collaboration], JHEP **1201**, 052 (2012).
- [52] S. Chatrchyan, et al., [CMS Collaboration], JHEP **1211**, 080 (2012).

- [53] V. M. Abazov, et al., [D0 Collaboration], Phys. Rev. D88, 012005 (2013).
- [54] S. Chatrchyan, et al., [CMS Collaboration], JHEP 07, 116 (2013).
- [55] J. Abdallah, et al., [DELPHI Collaboration], Eur. Phys. J. C35, (2004) 159.
- [56] I. Sahin, *Phys. Rev.* **D85**, 033002 (2012).
- [57] I. Sahin and M. Koksal, JHEP 03, 100 (2011).
- [58] Pukhov A, et al, CompHEPa package for evaluation of Feynman diagrams and integration over multiparticle phase space, Report No. INP MSU 98-41/542, arXiv:hep-ph/9908288.

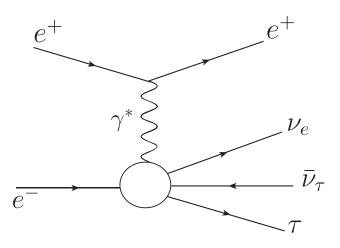


FIG. 1: Schematic diagram for the process  $e^+e^- \rightarrow e^+\gamma^*e^- \rightarrow e^+\tau\bar{\nu}_\tau\nu_e$ .

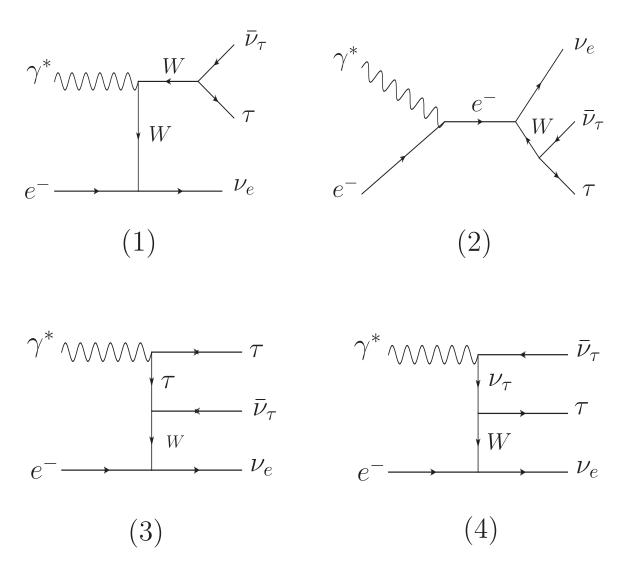


FIG. 2: The Feynman diagrams contributing to the subprocess  $\gamma^* e^- \rightarrow \tau \bar{\nu}_{\tau} \nu_e$ .

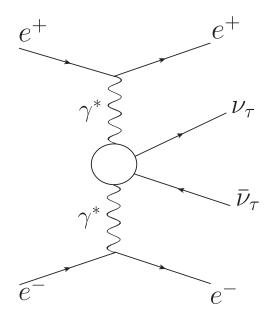


FIG. 3: Schematic diagram for the process  $e^+e^- \to e^+\gamma^*\gamma^*e^- \to e^+\nu_\tau\bar{\nu}_\tau e^-$ .

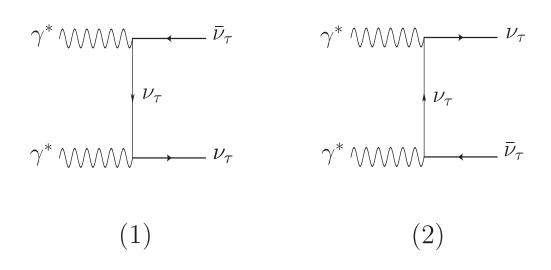


FIG. 4: The Feynman diagrams contributing to the subprocess  $\gamma^* \gamma^* \to \nu_\tau \bar{\nu}_\tau$ .

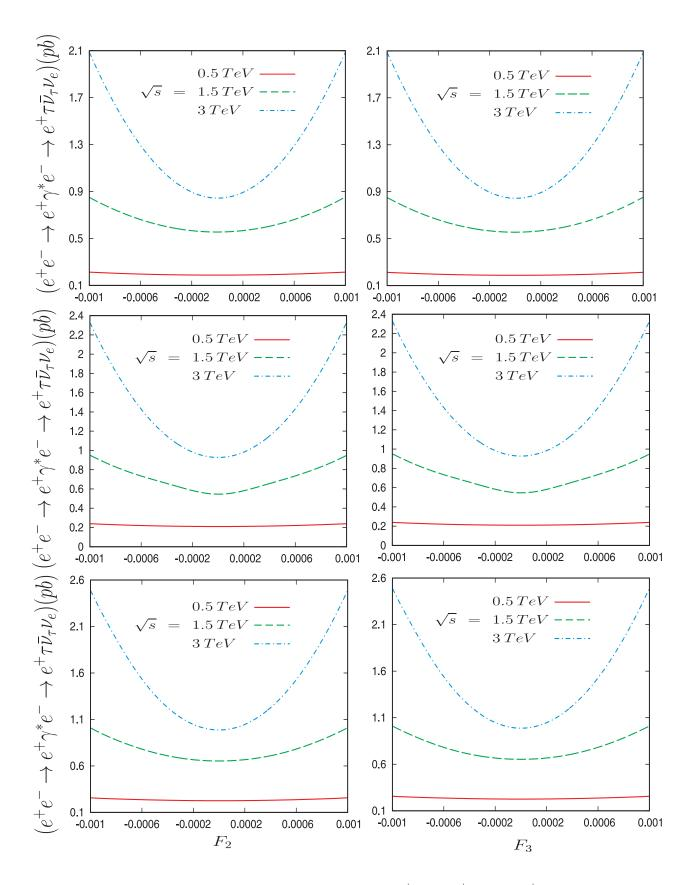


FIG. 5: The integrated total cross-section of the process  $e^+e^- \rightarrow e^+\gamma^*e^- \rightarrow e^+\tau\bar{\nu}_{\tau}\nu_e$  as a function of the anomalous couplings  $F_2$  and  $F_3$  for three different center-of-mass energies  $\sqrt{s} = 0.5, 1.5, 3$ TeV and  $Q^2 = 2, 16, 64 \ GeV^2$ , respectively. 16

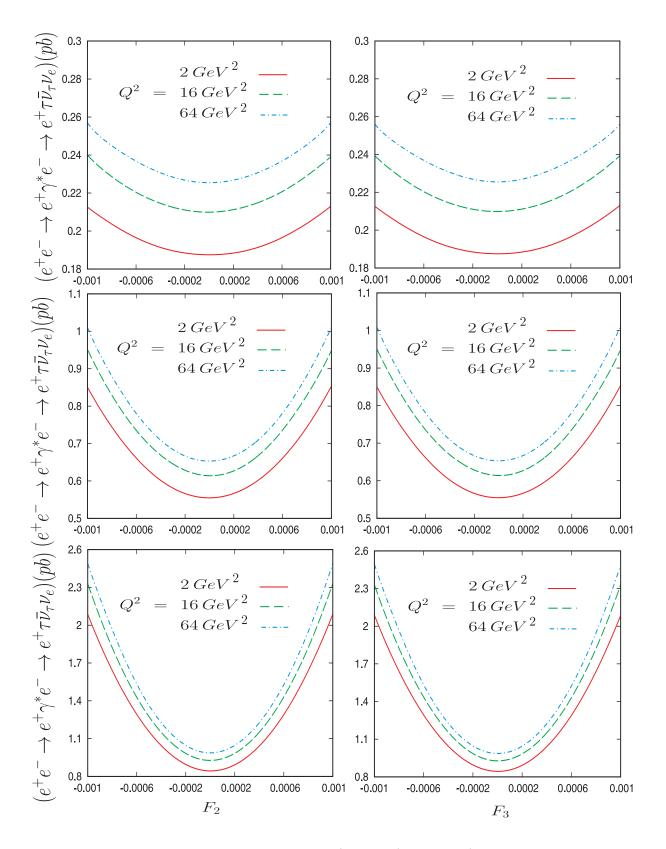


FIG. 6: The total cross section of the process  $e^+e^- \rightarrow e^+\gamma^*e^- \rightarrow e^+\tau\bar{\nu}_{\tau}\nu_e$  as a function of the anomalous couplings  $F_2$  and  $F_3$  for three different values of  $Q^2 = 2, 16, 64 \ GeV^2$  and center-of-mass energies  $\sqrt{s} = 0.5, 1.5, 3 \ TeV$ , respectively.

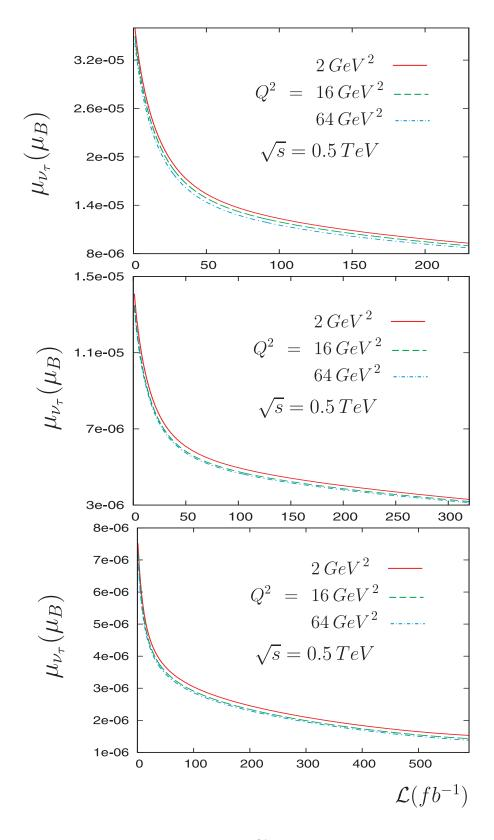


FIG. 7: Dependence of the sensitivity limits at 95% *C.L.* for the anomalous magnetic moment for three different values of  $Q^2 = 2, 16, 64 \ GeV^2$  and center-of-mass energies  $\sqrt{s} = 0.5, 1.5, 3 \ TeV$  in the subprocess  $\gamma^* e^- \rightarrow \tau \bar{\nu}_\tau \nu_e$ .

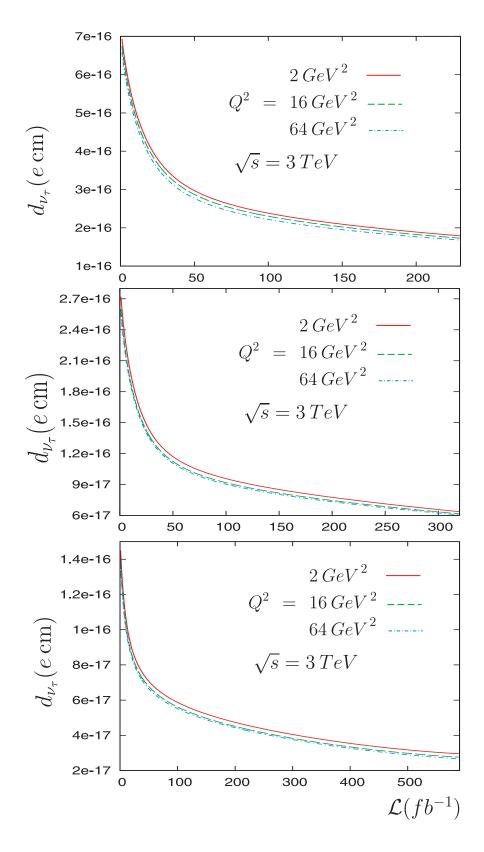


FIG. 8: The same as Fig. 7 but for the electric dipole moment.

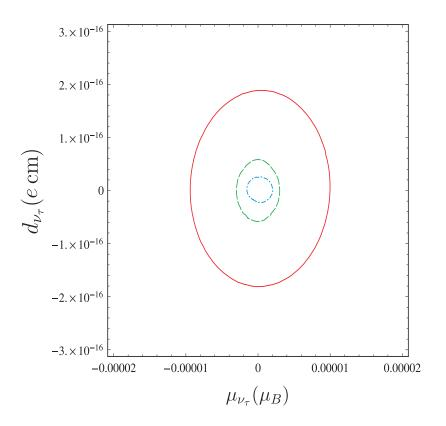


FIG. 9: Limits contours at the 95% *C.L.* in the  $\mu_{\nu_{\tau}} - d_{\nu_{\tau}}$  plane for  $e^+e^- \rightarrow e^+\gamma^*e^- \rightarrow e^+\tau\bar{\nu}_{\tau}\nu_e$ . Starting from the top, the curves are for  $\sqrt{s} = 0.5 \ TeV$  and  $\mathcal{L} = 230 \ fb^{-1}$ ;  $\sqrt{s} = 1.5 \ TeV$  and  $\mathcal{L} = 320 \ fb^{-1}$ ;  $\sqrt{s} = 3 \ TeV$  and  $\mathcal{L} = 590 \ fb^{-1}$ , respectively. We have used  $Q^2 = 2 \ GeV^2$ .

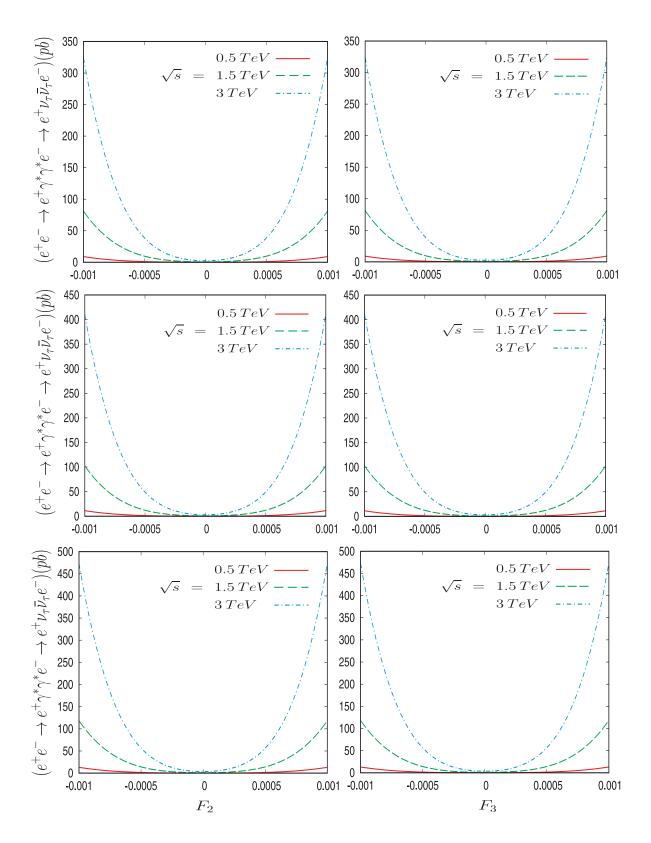


FIG. 10: The total cross section of the process  $e^+e^- \rightarrow e^+\gamma^*\gamma^*e^- \rightarrow e^+\nu_\tau\bar{\nu}_\tau e^-$  as a function of the anomalous couplings  $F_2$  and  $F_3$  for three different center-of-mass energies  $\sqrt{s} = 0.5, 1.5, 3 \ TeV$ and  $Q^2 = 2, 16, 64 \ GeV^2$ , respectively.

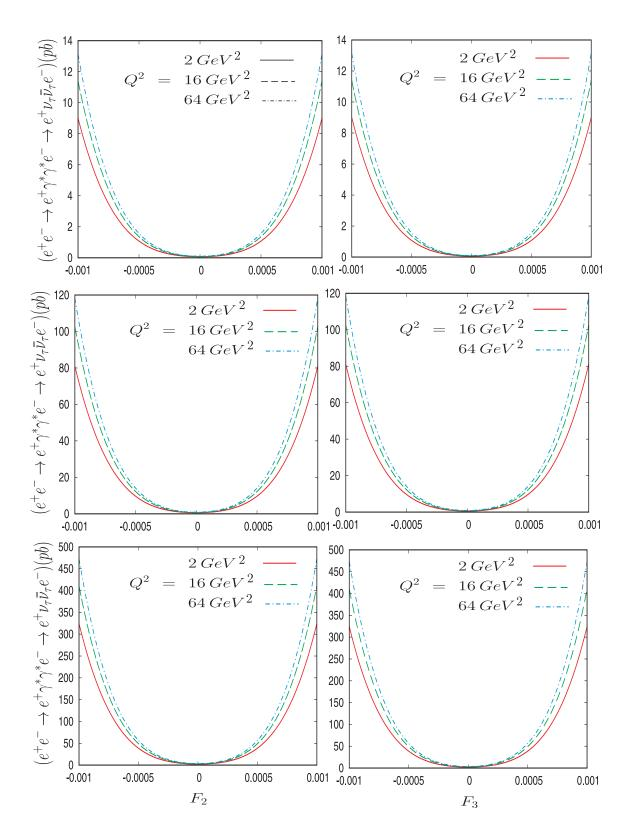


FIG. 11: The integrated total cross-section of the process  $e^+e^- \rightarrow e^+\gamma^*\gamma^*e^- \rightarrow e^+\nu_\tau\bar{\nu}_\tau e^-$  as a function of the anomalous couplings  $F_2$  and  $F_3$  for three different values of  $Q^2 = 2, 16, 64 \ GeV^2$  and center-of-mass energies  $\sqrt{s} = 0.5, 1.5, 3 \ TeV$ , respectively.

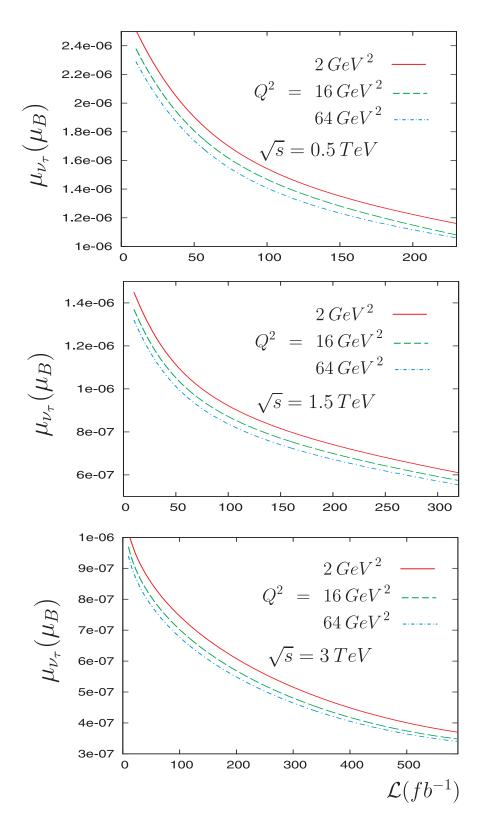


FIG. 12: Dependence of the sensitivity limits at 95% *C.L.* for the anomalous magnetic moment for three different values of  $Q^2 = 2, 16, 64 \ GeV^2$  and center-of-mass energies  $\sqrt{s} = 0.5, 1.5, 3 \ TeV$  in the subprocess  $\gamma^* \gamma^* \to \nu_\tau \bar{\nu}_\tau$ .

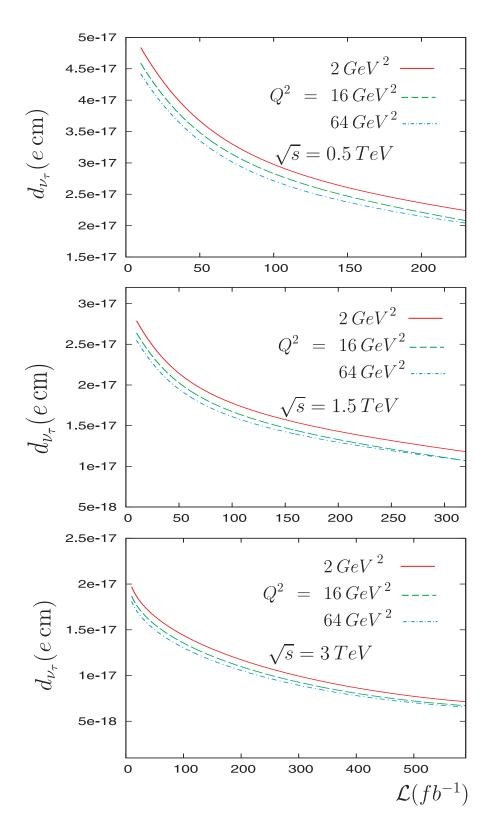


FIG. 13: The same as Fig. 12 but for the electric dipole moment.

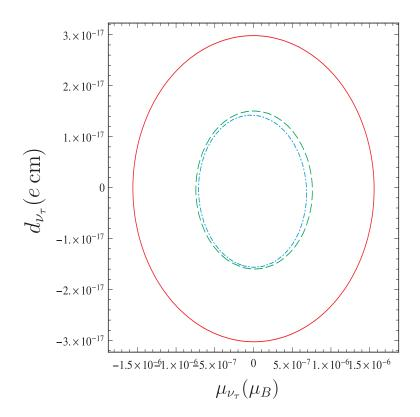


FIG. 14: Limits contours at the 95% *C.L.* in the  $\mu_{\nu_{\tau}} - d_{\nu_{\tau}}$  plane for  $e^+e^- \rightarrow e^+\gamma^*\gamma^*e^- \rightarrow e^+\nu_{\tau}\bar{\nu}_{\tau}e^-$ . Starting from the top, the curves are for  $\sqrt{s} = 0.5 \ TeV$  and  $\mathcal{L} = 230 \ fb^{-1}$ ;  $\sqrt{s} = 1.5 \ TeV$  and  $\mathcal{L} = 320 \ fb^{-1}$ ;  $\sqrt{s} = 3 \ TeV$  and  $\mathcal{L} = 590 \ fb^{-1}$ , respectively. We have used  $Q^2 = 2 \ GeV^2$ .