arXiv:1502.00280v1 [cond-mat.quant-gas] 1 Feb 2015

All-Optical Production of quantum degeneracy and molecular BEC of ⁶Li

Shujing Deng, Pengpeng Diao, Qianli Yu, and Haibin Wu^{*}

State Key Laboratory of Precision Spectroscopy, Department of Physics,

East China Normal University, Shanghai 200062, China*

(Dated: June 27, 2021)

We achieve a highly degenerate and strongly interacting Fermi gas in a mixture of the two lowest hyperfine states of ⁶Li by direct evaporative cooling in a high power crossed optical dipole trap. The trap is loaded from a large atom number magneto-optical trap (MOT) which is realized by a laser system of 2.5-watts intracavity-frequency-doubled light output at 671 nm. With this system, we also demonstrate the production of a molecular Bose-Einstein condensates (mBEC), and observe the anisotropic expansion of Fermi gases in the so-called BEC-BCS crossover regime.

Ultracold Fermi gases have been a very active subject of many experimental and theoretical studies in past decades [1, 2], which greatly impact many fields of physics from high temperature superconductors to neutron stars and quark-gluon plasmas [3]. The controllability of the external trapping potentials and the interaction strength by Feshbach resonances (FR) has made them as ideal systems to study the exotic many-body phenomena. Such resonances characterize the two-body collisional interaction and permit one to change the value and even the sign of a scattering length by simply tuning an external magnetic field and/or optical fields, therefore reaching the regimes of Bardeen-Cooper-Schrieffer (BCS) superfluid and Bose-Einstein condensation (BEC). The connection between two regimes is the strongly interacting BEC-BCS crossover where the scattering length divergences and the Fermi gases exhibit unitary properties [4]. By manipulating the external trap potential, reduced dimensional and interacting Fermi systems can be produced; one can therefore investigate the novel phase diagrams and simulate the condensed matter physics.

Since the first achievement of strongly interacting Fermi gases [5], the unprecedented progress on studying the degenerate Fermi gases (DFGs) has been achieved. It becomes very important to study such novelty manybody physics with the simplified and reliable systems nowadays. In this work, we report on the achievement of quantum degeneracy of Fermi gases in a mixture of the two lowest hyperfine states of ⁶Li with an improved system. A laser system of 2.5-watts intracavity-frequencydoubled light output at 671 nm is used to realize a standard magneto-optical trap (MOT). Near 10^{10} atoms could be loaded from a 30 cm length Zeeman slower. Combined with a high power (200 W) crossed optical dipole trap, such large atoms greatly increase the initial phase space density and facilitate the atoms cooling and trapping. The highly degenerate Fermi gas is realized near FR. With this system, an mBEC is demonstrated by direct forced evaporative cooling at BEC side. We also investigate the anisotropic expansion of such strongly interacting Fermi gases on unitary regime. The described system represents the excellent starting point for the study of novel universal dynamics with a large-atom number

quantum degenerate Fermi gas.

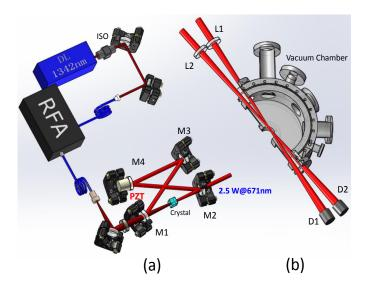


FIG. 1: The schematic of experimental setup. (a) Laser setup for lithium MOT. RFA, Raman fiber amplifier; ISO, optical isolator; M1-M4, doubling-cavity mirrors; PZT, piezo-electric transducer. (b) The schematic of crossed dipole trap. L1-L2, achromatic lenses; D1-D2, dumpers.

The schematic of experimental setup for the cooling and trapping of fermionic ⁶Li atoms is shown in Fig. 1. A commercial extended cavity diode laser (Toptica DL Pro) with about 35mW output at 1342 nm is used as a seeding laser. After an optical isolator and a singlemode optical fiber, about 25 mW is injected into a Raman fiber amplifier (RFA) and amplified to 5W, which is served as pump source to an intracavity-frequencydoubler (LEOS). The conversion efficiency is about 50%and therefore 2.5 W laser light output at 671 nm is generated. The doubling cavity is locked by Hansch and Coullaud methods. Its frequency mode-hop tuning range is about 5GHz limited by the tunability of the used piezoelectric transducer (PZT). The frequency of such laser system is locked to red detuning 200MHz of the transition $2S_{1/2}, F = 3/2 \rightarrow 2P_{3/2}, F = 5/2$ of D_2 line by the saturation absorption spectroscopy in an atomic lithium vapor cell. The port of laser output (150 mW)is directly used as Zeeman slower beam. Others are frequency shifted by acousto-optic modulators (AOMs) to serve as the cooling beams and repumping beams. Typically 5.2×10^9 atoms is loaded from a Zeeman slower for 10 sec. In order to get high initial phase space density, the two-stage cooling is adopted. After the loading stage the MOT are compressed, i.e., the cooling laser beams are tuned about 10 MHz below resonance and lowered in intensity to far smaller than saturation intensity and simultaneously the MOT gradient magnetic field is quickly shifted from 16 G/cm to 50 G/cm. Finally cold atoms of near Doppler-limited temperature of 280 μK and a density of 10^{12} cm⁻³ are obtained. Following this compressed stage, the MOT gradient magnets are extinguished and repumping beams are switched off faster than the cooling beams. The F = 3/2 hyperfine state is emptied to produce a 50 - 50 mixture of atoms in the lower states $|1\rangle \equiv |F| = 1/2, M = -1/2\rangle$ and $|2\rangle \equiv |F = 1/2, M = 1/2\rangle.$

Our optical dipole trap is realized by a 200 W Ytterbium fiber laser at 1070 nm (YLR-200-LP-AC), as shown in Fig1. (b). Two beams are crossed at 19⁰ at the centre of the MOT. The polarizations are orthogonal to avoid the interferences, which can cause to the substantial decrease of the trap lifetime. At the maximum laser powers of 80 W and 78 W of the beams at the focus, the radial and axial oscillation frequencies are measured by parametric resonances in the weakly interacting regime, which are $\omega_r = 2\pi \times 26.5 \, kHz$ and $\omega_z = 2\pi \times 2.4 \, kHz$, respectively. The full trap depth U_0 is about $k_B \times 4.8 \, mK$ (k_B is Boltzmann's constant).

The initial peak phase-space density is 3×10^{-3} . The mean elastic collision rate is as high as 1.7×10^5 . With such high trapping frequencies and tunably large scattering length, the evaporative cooling is easily preformed. The optical dipole trap is turned on 100ms before the MOT compressed stage. After the atoms are loaded into the dipole trap we hold the atoms 200 ms on the trap and then forced evaporative cooling is followed by lowering the trap laser power. We use a simple exponential ramp $[U(t) = U_0 \exp(-t/\tau)]$ as a lowering curve, where U(t) is the final trap depth and the time constant $\tau = 0.2 - 0.6$ s is selected and optimized by the different experimental requirements. The system allows us to precisely control the relative trap depth $(U(t)/U_0)$ to levels below 10^{-4} . After the forced evaporative cooling the ultracold atoms are held 0.5 s for the equilibrium and then exponentially raised to the specific trap depth in 0.3 s for imaging. The image light comes from another diode laser (Toptica DL Pro). The frequency is locked into the cooling laser by a beatnote locking technique. An accurate oscillator allows us to tune the frequency detuning of the image light and cooling light from 250 MHz to 3 GHz, which greatly facilitates the imaging at high magnetic fields.

Evaporative cooling to quantum degeneracy. Figure 2 is the results of evaporative cooling in the crossed optical dipole trap at Feshbach resonance B = 832 G. Fig. 2(a)

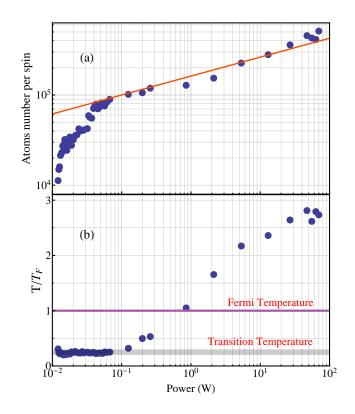


FIG. 2: Evaporative cooling to quantum degeneracy in the crossed optical dipole trap at Feshbach resonance B = 832 G. (a) Atom number N in state $|1\rangle$ versus the final dipole trap laser power. The blue dots are measured data and the solid red curve represents the scaling law predicted in Ref. [6]. (b) The dimensionless temperature T/T_F as a function of the final dipole trap laser power. $T_F = \hbar \bar{\omega} (6N)^{1/3}/k_B$ is the Fermi temperature of an ideal Fermi gas, where the mean trap frequency $\bar{\omega} = (\omega_r^2 \omega_z)^{1/3}$. The purple line denotes the degeneracy temperature and the gray line represents the transition temperature for the superfluid.

shows atom number N per spin (in state $|1\rangle$) as a function of the final dipole trap laser power. The measured atom number first follows a scaling law $N/N_0 = (U(t)/U_0)^{\alpha}$ [6], with $\alpha = 0.21$, as shown of red curve in Fig. 2(a). As decrease of the trap laser power the more energetic atoms are escaped from the trap. The atoms spilling effect [7] is observed when the trap depth is lowered close to the Fermi energy E_F . Since the trap depth decreased fast than E_F , the atoms experiences a rapid loss at the very low trap depth. Fig. 2(b) shows the dimensionless temperature T/T_F verse the final dipole trap laser power, where $T_F = \hbar \bar{\omega} (6N)^{1/3} / k_B$ is the Fermi temperature of an ideal Fermi gas and the mean trap frequency $\bar{\omega} = (\omega_r^2 \omega_z)^{1/3}$. The method used to determine the temperature is the same as Ref. [8–10]. The cloud size is first measured by an absorption image and then the virial theorem is used to obtain the energy of the strongly interacting Fermi gas [11]. The corresponding temperature is abstracted by its relation with the energy. Fermi degeneracy, where the energy of the ultracold atomic gas reached

Fermi energy E_F (purple line in Fig. 2(b)), takes place at $U(t)/U_0 = 8.75 \times 10^{-3}$. As the evaporative cooling is further performed, the temperature of the gas keeps decreasing and reaches the critical temperature of the superfluid with about 2×10^5 atoms at two spins. In our case, as the trap laser power is further decreased we don't see the apparent decrease of the temperature and on the contrary we see a little increase of the temperature of the gas. The mechanism of such the heating is not so clear currently and one possible reason is due to the losses of Fermions at the very shallow dipole trap depth [12].

Molecular BEC. When the magnetic field is tuned to BEC side (positive scattering length) of FR and the temperature is below the molecular binding energy $E_B =$ \hbar^2/ma^2 , where m is the atom mass and a is s-wave scattering length, respectively, molecules are formed and remain trapped. Such molecules are composite bosons and can be condensed at sufficient low temperature, as reported previously in Refs. [7, 13–16]. Fig. 3 shows the experimental observation of an mBEC of ⁶Li₂ in the crossed optical dipole trap. The gas is directly evaporative cooling at B = 810 G ($a = 17, 126 a_0, a_0$ is bohr radius). When the temperature is cooled near $E_B = k_B \times 100 \, nK$, FR molecules are formed. At the end of the evaporation cooling the gas is strongly interacting. The scattering between the molecules is a four-body process and its scattering length is predicted to be on the same order as the atom-atom scattering length $(a_{mol} = 0.6a)$ [17]. The relaxation into deep bound states of such fermionic dimers in contrast to their bosonic counterparts is strongly suppressed by the Fermi quantum statistic. To image the molecules cloud and better manifest the condensed properties, we ramp the magnetic field from 810 G into 690G in 100 ms and release the cloud from the trap. After the time-of-flight (TOF), the resonant absorption image is taken.

Fig. 3 shows a series of absorption images and the corresponding density distributions of the FR molecules at the weak trap axial axis with TOF=700 μs at B = 690 Gfor different final evaporative cooling powers. The typical bimodal distributions of mBEC are observed, which show the evidence for the temperatures of the molecules well below the condensed temperature T_c . The green dots are the measured data. The wings of the profiles (thermal molecules) are fit to a Gaussian function (the blue curves). The red blue curves are fit to the combined profiles of Gaussian and Thomas-Fermi distribution. The thermal and condensed fractions as well as the corresponding temperatures can be abstracted from the fits. In the stage of the magnetic field ramp, the binding energy $E_B = k_B \times 16 \mu K$ at 690 G is a few times larger than the trap depth and the gas is almost consisted of the pure molecules. When the final evaporative cooling power $P = 66 \, mW$ in Fig. 3(a), the condensed fraction (CF) is bout 19% corresponding to $T = 0.93 T_c$. In Fig. 3(b), when $P = 20 \, mW$, CF = 46% and $T = 0.81 \, T_c$.

For $P = 13 \, mW$, one can get CF = 68% and $T = 0.68 \, T_c$ (Fig. 3(c)), which $T_c = 0.94 \hbar \bar{\omega} / k_B N_{mol}^{1/3} = 512 n K$.

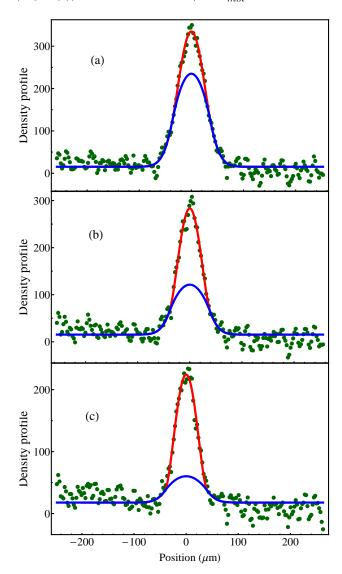


FIG. 3: The density profiles of ${}^{6}\text{Li}_{2}$ FR molecules along the weak trapping axial axis at the different final evaporative cooling powers. It clearly shows the transition to a molecular BEC. All images were taken with time of flight $700\mu s$ at a magnetic field $B = 690 \, G$ after the forced evaporation at B = $810 \, G$. The green dots are the measured data. The blue curves and the red blue curves are fit to Gaussian and the combined profiles of Gaussian and Thomas-Fermi, respectively. (a) P = $66 \, mW$, the condensed fraction CF = 19%, $T = 0.93 \, T_c$. (b) $P = 20 \, mW$, CF = 46% and $T = 0.81 \, T_c$. (c) $P = 13 \, mW$, CF = 68% and $T = 0.68 \, T_c$. $T_c \equiv 0.94 \hbar \bar{\omega} / k_B N_{mol}^{1/3} = 512nK$ is the condensed temperature, which N_{mol} is the molecules number.

After the switch off the trap, the strongly interacting Fermi gas experiences an elliptic flow due to anisotropic pressure gradient at the weak and strong confined axes of the trap, which is first observed in Ref. [5]. Although such expansion confirming predictions of the hydrodynamic theory of superfluids at low temperature cannot be

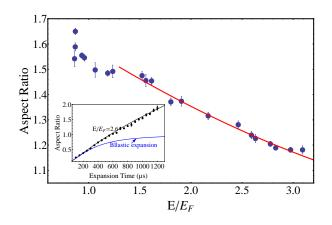


FIG. 4: Aspect ratio with expansion time $700\mu s$ versus the dimensionless energy E/E_F on unitary (B = 832.15G). The red curve is a quadratic fit at high energy regime. Inset: Aspect ratio as a function of expansion time with different TOF at $E/E_F = 2.6$. The solid black curve is fit with the method used in Ref. [18]. Error bars denote one standard deviation of the statistic. The blue curve is the theoretical ballistic expansion for an ideal Fermi gas.

considered proof of superfluidity due to similar behavior existed in the collisional regime of a normal gas above the critical temperature, the study of the expansion dynamics is very important to understand on the strongly interacting Fermi gas. Recently, the elliptic flow of aspect ratio and ballistic expansion for the mean square cloud size have been used to measure the shear viscosity [18] and bulk viscosity [19]. We also investigate such direct expansion of the strongly interacting Fermi gases on unitary regime. The aspect ratio (the ratio of cloud size of radial axes and the elongated axial axes) at TOF=700 μs as a function of the dimensionless energy E/E_F is shown in Fig. 4. Inset is the aspect ratio versus expansion time for different TOFs. As the increase of energy, the expansion at radial direction becomes slow due to the increased viscosity and the aspect ratio smoothly evolves to the collisionless value at high energy. As the trapaveraged shear viscosity shows the scaling of $(T/T_{F0})^{3/2}$ and $(T/T_{F0}) \propto (E/E_F)^2$ at high temperature regime, where T_{F0} is the local Fermi temperature at the trap center, the aspect ratio is related to $(E/E_F)^2$. The fit with a quadratic function for high energy data is shown in Fig. 4, which agrees very well the experimental measurements. It is evidence that the aspect ratio at low energy greatly deviates from the fit, which is of particular interest and needs to be investigated further. The rigorous treatment could be derived from the dissipative hydrodynamics theory [18].

In conclusion, we achieve quantum degeneracy of Fermi gases and the mBEC in a mixture of the two lowest hyperfine states of ⁶Li with an improved system. MOT with large atom numbers are realized by the laser system of 2.5-watts intracavity-frequency-doubled light output at 671 nm. Combined the high power crossed optical dipole trap and the large atoms greatly facilitate the atoms cooling. The strongly interacting degenerate Fermi gas is realized. An mBEC is demonstrated by direct evaporation at BEC side of FR in this system. We also observe the anisotropic expansion of such strongly interacting Fermi gases on unitary regime and the relation of the aspect ratio and E/E_F is investigated. The described system represents the starting point for the study of novel many-body physics and the universal dynamics with a large-atom number quantum degenerate Fermi gas.

This work is supported by the National Natural Science Foundation of China under Grant No. 11374101 and the Shanghai Pujiang Program under Grant No. 13PJ1402500.

- * Electronic address: hbwu@phy.ecnu.edu.cn
- I. Bloch and W. Zwerger, Rev. Mod. Phys. 80, 885 (2008).
- [2] S. Giorgini and S. Stringari, Rev. Mod. Phys. 80, 1215 (2008).
- [3] J. Thomas and M. Gehm, Am. Sci. 92, 238 (2004).
- [4] W. Zwerger, The BCS-BEC crossover and the unitary Fermi gas, vol. 836 (Springer, 2011).
- [5] K. O'Hara, S. Hemmer, M. Gehm, S. Granade, and J. Thomas, Science **298**, 2179 (2002).
- [6] K. M. O'Hara, M. Gehm, S. Granade, and J. Thomas, Phys. Rev. A 64, 051403 (2001).
- [7] S. Jochim, M. Bartenstein, A. Altmeyer, G. Hendl, S. Riedl, C. Chin, J. Denschlag, and R. Grimm, Science **302**, 2101 (2003).
- [8] C. Cao, E. Elliott, H. Wu, and J. Thomas, New J. Phys. 13, 075007 (2011).
- [9] S. Nascimbene, N. Navon, K. Jiang, F. Chevy, and C. Salomon, Nature 463, 1057 (2010).
- [10] H. Hu, X. Liu, and P. Drummond, New J. Phys. 12, 063038 (2011).
- [11] J. Thomas, J. Kinast, and A. Turlapov, Phys. Rev. Lett. 95, 120402 (2005).
- [12] L. Carr, T. Bourdel, and Y. Castin, Phys. Rev. A 69, 033603 (2004).
- [13] M. Greiner, C. Regal, and D. Jin, Nature 426, 537 (2003).
- [14] M. Zwierlein, C. Stan, C. Schunck, S. Raupach, S. Gupta, Z. Hadzibabic, and W. Ketterle, Phys. Rev. Lett. 91, 250401 (2003).
- [15] T. Bourdel, L. Khaykovich, J. Cubizolles, J. Zhang, F. Chevy, M. Teichmann, L. Tarruell, S. Kokkelmans, and C. Salomon, Phys. Rev. Lett. 93, 250401 (2004).
- [16] G. Partridge, K. Strecker, R. Kamar, M. Jack, and R. Hulet, Phys. Rev. Lett. 95, 020404 (2005).
- [17] D. Petrov, C. Salomon, and G. Shlyapnikov, Phys. Rev. Lett. 93, 090404 (2004).
- [18] C. Cao, E. Elliott, J. Joseph, H. Wu, J. Petricka, T. Schafer, and J. Thomas, Science **331**, 58 (2011).
- [19] E. E. J. Joseph and J. E. Thomas, Phys. Rev. Lett. 112, 040405 (2004).