Classical Dynamics of Free Electromagnetic Laser Pulses

S. Goto^a, R. W. Tucker^b, T. J. Walton^c

^aInstitute for Molecular Science, 38 Nishigo-Naka, Myodaiji, Okazaki 444-8585, Japan

^bDepartment of Physics, University of Lancaster and Cockcroft Institute, Daresbury Laboratory, Warrington, UK ^cDepartment of Mathematics, University of Bolton, Deane Campus, Bolton, UK

Abstract

We discuss a class of exact finite energy solutions to the vacuum source-free Maxwell field equations as models for multi-

ing pioneering work by Brittingham [16]. Such solutions can be used to construct classical Maxwell solutions with bounded total electromagnetic energy and fields bounded in all three spatial directions. With simple analytic structures their diffractive properties can be readily determined

$$A_{\nu} = \partial_{\gamma} \left(\alpha \ \Pi_{\mu\beta} \right) \ \epsilon^{\gamma\mu\beta}{}_{\nu} \sqrt{|g|} \tag{1}$$

Fourier analysis. In cylindrical polar Minkowski coordinates $\{t, r, z, \theta\}$, axially symmetric solutions propagating along the z-axis have, for $z \ge 0$, the double integral repre-

Email addresses: sgoto@ims.ac.jp (S. Goto),

r.tucker@lancaster.ac.uk (R. W. Tucker),

t.walton@bolton.ac.uk (T. J. Walton)

¹In the language of differential forms on Minkowski spacetime $A = \star d(\alpha \Pi), F = dA$ where $d \star d\alpha = 0$, the 2-form Π satisfies $\nabla \Pi = 0$ and \star denotes the Hodge map associated with g.

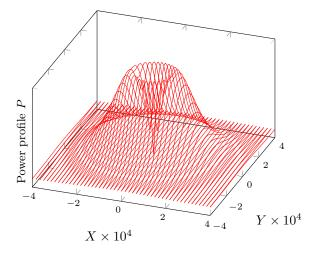


Figure 1: Power profile P of the (CM, 1) laser pulse at Z = 0, T = 0with parameters { $\Lambda = 600, \Psi_1 = 1, \Psi_2 = 1000, \Phi = 0.001, \Xi = 1$ }

sentation $\alpha(t,r,z)=\int_{-\infty}^{\infty}\,d\omega\,e^{-i\omega t}\widetilde{\alpha}(\omega,r,z)$ where:

$$\widetilde{\alpha}(\omega, r, z) = \int_0^{\frac{\omega}{c}} k f_{\omega}(k) J_0(kr) e^{\pm iz\sqrt{(\frac{\omega}{c})^2 - k^2}} dk$$
$$+ \int_{\frac{\omega}{c}}^{\infty} k f_{\omega}(k) J_0(kr) e^{-z\sqrt{k^2 - (\frac{\omega}{c})^2}} dk$$

in terms of the zero order Bessel function and the speed of light in vacuo c.

Conditions on the Fourier amplitudes $f_{\omega}(k)$ can be given so that the Hertz procedure above gives rise to real singularity free electromagnetic fields with finite total electromagnetic energy. A particularly simple class of pulses that can be generated in this way follows from the complex axi-symmetric scalar solution:

$$\alpha(t,r,z) = \frac{\ell_0^2}{r^2 + (\psi_1 + i(z - ct))(\psi_2 - i(z + ct))}$$
(2)

where ℓ_0, ψ_1, ψ_2 are arbitrary real positive definite parameters with physical dimensions of length. The relative sizes of ψ_1 and ψ_2 determine both the direction of propagation along the z-axis of the dominant maximum of the pulse profile and the number of spatial cycles in its peak magnitude. When $\psi_1 \gg \psi_2$, the dominant maximum propagates along the z-axis to the right. The parameter ℓ_0 determines the magnitude of such a maximum. The structure of such solutions has been extensively studied in [20, 21] in conjunction with particular choices of $\Pi_{\mu\nu}$ together with generalizations discussed in [22, 23].

In general the six anti-symmetric tensors with components $\delta^{\mu}_{[\gamma} \delta^{\nu}_{\sigma]}$ in a Minkowski Cartesian coordinate system are covariantly constant and can be used to construct a complex eigen-basis of antisymmetric *chiral* tensors $\Pi^{s,\kappa}$, with $s \in \{\text{CE}, \text{CM}\}$ and $\kappa \in \{-1, 0, 1\}$, satisfying

$$\mathcal{O}_z \Pi^{s,\,\kappa} = \kappa \Pi^{s,\,\kappa} \tag{3}$$

where the operator \mathcal{O}_z represents θ rotations about the z-axis generated by $-i\partial_{\theta}$ on tensors². These in turn can be used to construct a *complex basis* of chiral eigen-Maxwell tensor fields $F^{s,\kappa}$. The index s indicates that the CE (CM) chiral family contain electric (magnetic) fields that are orthogonal to the z-axis when $\kappa = 0$. The chiral eigen-fields $F^{s,0}$ inherit the axial symmetry of $\alpha(t,r,z)$ while those with $\kappa = \pm 1$ do not. The directions of electric and magnetic fields in any of these Maxwell solutions depend on their location in the pulse and the concept of a pulse polarisation is not strictly applicable. The chiral content as defined here can be used in its place. Non-chiral pulse configurations can be constructed by superposition $\sum_{s} \sum_{\kappa} F^{s,\kappa} \mathcal{C}^{s,\kappa}$ with arbitrary complex coefficients $\mathcal{C}^{s,\kappa}$. The energy, linear and angular momentum of the pulse in vacuo can be calculated from the components $T_{\mu\nu}$ of the Maxwell stress-energy tensor $T_{\mu\nu} = -\frac{1}{4}g_{\mu\nu}\mathcal{F}^{\alpha\beta}\mathcal{F}_{\alpha\beta} - \mathcal{F}_{\mu\alpha}\mathcal{F}^{\alpha}{}_{\nu}$ where $\mathcal{F}_{\mu\nu} = \operatorname{Re}(F_{\mu\nu})$. If **e** and **b** denote timedependent *real* electric and magnetic 3-vector fields associated with any pulse solution, its total electromagnetic

energy \mathcal{J} , for a fixed set of parameters and any z, is calculated from $\mathcal{J} = \frac{1}{2} \int_{-\infty}^{\infty} dt \int (\mathbf{e} \times \mathbf{b}) \cdot d\mathbf{S}$ (4)

$$\mathcal{J} = \frac{1}{\mu_0} \int_{-\infty}^{\infty} dt \int_{S} (\mathbf{e} \times \mathbf{b}) \cdot d\mathbf{S}$$
(4)

where S can be any plane with constant $z = z_0 > 0$. For spatially compact pulse fields in vacuo this coincides with the total pulse electromagnetic energy

$$\mathcal{E} = \int_{\mathcal{V}} \rho \, d\mathcal{V} = \int_{-\infty}^{\infty} dz \, \int_{0}^{2\pi} d\theta \, \int_{0}^{\infty} r dr \, \rho(t, r, z, \theta) \quad (5)$$

where $\rho \equiv \frac{1}{2} \left(\epsilon_0 \, \mathbf{e} \cdot \mathbf{e} + \frac{\mathbf{b} \cdot \mathbf{b}}{\mu_0} \right)$ is integrated over all space \mathcal{V} . This follows since $\nabla \cdot (\mathbf{e} \times \mathbf{b}) = -\mu_0 \partial_t \rho$. To correlate \mathcal{J} with other laser pulse properties and the choice of parameters, we bring the pulse into classical interaction with one or more charged point particles. The world-line of a single particle, parameterized in arbitrary coordinate as $x^{\mu} = \xi^{\mu}(\tau)$ with a parameter τ , is taken as a solution of the coupled non-linear differential equations

$$\mathcal{A}_{\mu}(\tau) = \frac{q}{m_0 c^2} \mathcal{F}_{\mu\nu}(\xi(\tau)) V^{\nu}(\tau)$$
(6)

in terms of the particle charge q and rest mass m_0 , for some initial conditions $\xi(0), V(0)$, where the particle 4velocity satisfies $V^{\nu} V_{\nu} = -1$ and its 4-acceleration is expressed in terms of the Christoffel symbols $\Gamma^{\delta\beta}{}_{\mu}$ as $\mathcal{A}_{\mu} =$ $\partial_{\tau} V_{\mu}(\tau) + V_{\delta}(\tau) V_{\beta}(\tau) \Gamma^{\delta\beta}{}_{\mu}(\xi(\tau))$. In the following, radiation reaction and inter-particle forces are assumed negligible. From the solution $\xi(\tau)$ one can determine the increase (or decrease) in the relativistic kinetic energy transferred from the electromagnetic pulse to any particle and the nature of its trajectory in the laboratory frame. This

²In terms of the Lie derivative, $\mathcal{O}_z = -i\mathcal{L}_{\partial_\theta}$ and $\Pi^{CE,\pm 1} = d(x \pm iy) \wedge dt$, $\Pi^{CE,0} = dz \wedge dt$, $\Pi^{CM,\kappa} = \star \Pi^{CE,\kappa}$ where $x = r\cos(\theta), y = r\sin(\theta)$

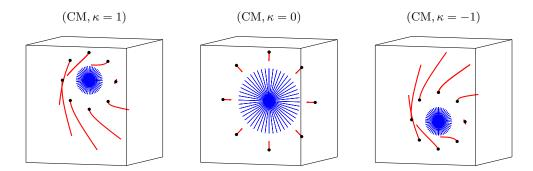


Figure 2: Three-dimensional spacecurves for particles subject to an incident (CM, 1) laser pulse (left), (CM, 0) laser pulse (centre) and (CM, -1) laser pulse (right) with parameters { $\Lambda = 600, \Psi_1 = 1, \Psi_2 = 1000, \Phi = 0.001, \Xi = 1$ }. Each particle has initial velocity { $\dot{R}(0) = 0, \dot{Q}(0) = 0, \dot{Z}(0) = \frac{1}{200}$ }. The shaded circular disc region indicates the initial spot size (R = 10000 for (CM, ±1) laser pulses and R = 20000 for a (CM, 0) laser pulse) relative to the black markers on the spacecurves that denote the initial positions of the charged test particles.

information can then be used to correlate the dynamical properties of the interaction with the laser pulse properties fixed by the parameters. To facilitate this exercise, it proves important to reduce the above equations of motion to dimensionless form and fix the physical dimensions of the fields involved. The Minkowski metric tensor field $g = g_{\mu\nu}dx^{\mu} dx^{\nu}$ (with $g_{\mu\nu} = \text{diag}(-1, 1, 1, 1)$) in inertial coordinates $x^0 = ct, x^1 = x, x^2 = y, x^3 = z$) has MKS physical dimensions $[L]^2$. The MKS dimension of electromagnetic quantities follows by assigning to $\epsilon_0 F_{\mu\nu} dx^{[\mu} dx^{\nu]}$ in any coordinate system the physical of electric charge dimension. Furthermore, in terms of Minkowski polar coordinates $\{t, r, z, \theta\}$, introduce (for ease of visualization) the dimensionless parameters $\Lambda, \Psi_j = \frac{\psi_j}{\ell_0} (j = 1, 2)$ where $[\Psi_j] = [\Phi] = [\Xi] = 1, [\ell_0] = [L]$. Then with the dimensionless complex scalar field $\hat{\alpha}(T, R, Z) = \alpha(t, r, z)$ and greek indices ranging over $\{T, R, Z, \theta\}$ with $\epsilon^{T, R, Z, \theta} = 1$, we write

$$A_{\delta} = \frac{m_0 c^2 \ell_0^3 \Lambda}{q} \, \partial_{\gamma} \left(\widehat{\alpha} \, \widehat{\Pi}_{\mu\beta} \right) \epsilon^{\gamma\mu\beta} \delta \sqrt{|g|} \tag{7}$$

for a choice of dimensionless covariantly constant tensor $\widehat{\Pi}_{\mu\beta}$ so that $[\epsilon_0 A_\mu \, dx^\mu]$ has the physical dimension of electric charge and

$$\mathcal{J} = \int_{-\infty}^{\infty} dT \int_{0}^{\infty} dR \int_{0}^{2\pi} d\theta P(T, R, Z, \theta)$$
$$\mathcal{E} = \int_{-\infty}^{\infty} dZ \,\hat{\mathcal{E}}(T, Z).$$

The parameter Λ controls the strength of all electric and magnetic fields in $F_{\beta\delta}$ for fixed values of the parameters $\Psi_1, \Psi_2, \Phi, \Xi$ and the overall scale ℓ_0 will be fixed in terms of the total electromagnetic energy of the pulse. For a choice of such parameters the real fields **e** and **b** enable one to calculate a numerical value Γ such that $\mathcal{J} = \ell_0 \Gamma$. The diffraction of the pulse peak along the z-axis can be used to define a pulse range relative to the maximum of the pulse peak at z = 0. To this end, the density $\widehat{\mathcal{E}}(T, Z)$ defines the dimensionless range Z_{rg} by $\widehat{\mathcal{E}}(0,0)/\widehat{\mathcal{E}}(T_1, Z_{rg}) = 2$, where the peak at $Z = Z_{rg} > 0$ and $T = T_1 > 0$ is half the height of the peak at Z = 0, T = 0. If during the interval $[0, T_1]$ the pulse propagates with negligible deformation in Z, one may estimate its width Z_w at half height and the dimensionless pulse axial speed $\beta = Z_{rg}/T_1$. This yields the dimensionless pulse duration or temporal width $T_0 = Z_w/\beta$. From these dimensionless values one deduces the pulse MKS characteristics in terms of ℓ_0 and hence \mathcal{J} . If the picosecond is used as a unit of time, the pulse duration becomes $t_0 = \ell_0 T_0/c =$ $\ell_0 Z_w/(\beta c) = N \, 10^{-12}$ sec for some value N and hence $\ell_0 =$ $(c\beta N/Z_w) 10^{-12}$ metres, $\mathcal{J} = (\Gamma\beta cN/Z_w) 10^{-12}$ Joules, $z_{rg} = \ell_0 \Xi Z_{rg} = (\Xi\beta cN Z_{rg}/Z_w) 10^{-12}$ metres and $z_w =$ $\Xi c \beta n \, 10^{-12}$ metres. A dimensionless spot-size of the pulse at $Z = Z_0 > 0, T = Z_0/\beta$ is then determined by the behaviour of $P(R, Z_0/\beta, Z_0, \theta)$. At each value of Z_0 this function of R and θ has a clearly defined principal maximum. If one associates a circle of dimensionless radius $R_s(Z_0)$ with such a maximum locus it can be used to define a spot-size with radius $r_s(z_0) = \ell_0 \Phi R_s(Z_0) = (c\beta N \Phi R_s(Z_0)/Z_w) 10^{-12}$ metres at $z = z_0$.

Figure 1 displays a clearly pronounced principle maximum in the power density profile P as a function of X = $R\cos(\theta)$ and $Y = R\sin(\theta)$ at Z = 0, T = 0 for a specific choice of the parameters $(\Lambda, \Psi_1, \Psi_2, \Phi, \Xi)$. The same parameter set is used to numerically solve (6) for a collection of trajectories for charged particles, each arranged initially around the circumference of a circle in a plane orthogonal to the propagation axis of incident CM type laser pulses with different chirality. The resulting space curves in 3-dimensions, displayed in figure 2, clearly exhibit the different responses to CM pulses with distinct chirality values. The instantaneous *specific* relativistic kinetic energy of a particle with laboratory speed v is $\gamma - 1$ in terms of the Lorentz factor γ given by $\gamma^{-1} = \sqrt{1 - \frac{v^2}{c^2}}$. In figure 3, this quantity is displayed on the left for a charged particle accelerated by a fixed chirality (CM, -1) type pulse where the pulse energy is varied by changing Λ . On the right the energy transfer dependence on pulse chirality for both CE and CM type pulses with *fixed laser energy* is displayed.

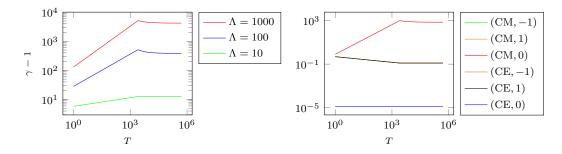


Figure 3: Specific kinetic energy transfer to any charged test particle. On the left, the (CM,1) pulse has parameters { $\Psi_1 = 1, \Psi_2 = 1000, \Phi = 0.001, \Xi = 1$ }. On the right, relative values of $\gamma - 1$ are displayed for various (s, κ) pulses with parameters { $\Lambda = 1, \Psi_1 = 1, \Psi_2 = 1000, \Phi = 0.001, \Xi = 1$ }. The differences between the energy transfers for some pulses appear indistinguishable relative to others owing to the logarithmic scales employed. In all cases, the charged particle has initial position { $R(0) = 1, \theta(0) = \frac{\pi}{2}, Z(0) = 1$ } and initial velocity { $\dot{R}(0) = 0, \dot{Z}(0) = \frac{1}{200}, \dot{\theta}(0) = 0$ }.

We deduce that the momentum and angular momentum [24] in the propagation direction can transfer an impulsive force and torque respectively to charges lying in an orthogonal plane. More generally, the classical configurations of a high energy pulse labelled CE and CM can be distinguished by their interaction with different arrangements of charged matter.

Furthermore, by a suitable choice of parameters, (CE, κ) type modes can be constructed that yield the same physical properties $(\mathcal{J}, z_{rg}, z_w, \beta)$ for all κ . Similarly the (CM, κ) type modes yield a κ independent set with physical properties distinct from those determined by the (CE, κ) modes. The pulse group speed magnitudes (as defined above) of all these configurations are determined numerically and are bounded above by the value c. To illustrate some of these statements, table 1 summarizes the MKS laser pulse characteristics for a specific choice of $\{\Psi_1, \Psi_2, \Phi, \Xi\}$ and various values of Λ .

Motivated by the desire to ameliorate the divergences in perturbative QED a number of generalized theories of electromagnetism have been proposed. To date, there is little experimental evidence for testing their predicted departures from Maxwell's theory. However, with the increase in laser technology one may now be entering regimes that may discriminate between such theories. In particular, Bopp-Landé-Podolsky electrodynamics is linear in the

8	CE	CE	CM	CM	CM
κ	0	±1	0	± 1	±1
\mathcal{E} (J)	8.07	7.69	8.41	7.69	76903
Λ	40000	1	0.05	1	100
z_{rg} (m)	1.44	2.43	0.899	1.80	1.80
$t_0 (ps)$	3	3	2	3	3
$z_w \pmod{mm}$	0.899	0.899	0.600	0.899	0.899
$r_s(0)$ (m)	0.018	0.009	0.012	0.009	0.009
$I (\text{TW cm}^{-2})$	2.646	1.009	0.930	1.009	10090

Table 1: Table showing MKS laser characteristics for various (s, κ) laser pulse configurations with parameters { $\Psi_1 = 1, \Psi_2 = 1000, \Phi = 0.001, \Xi = 1$ }.

electromagnetic fields, contains a fundamental length λ_0 and approaches Maxwell's theory when this length tends to zero. Unlike Maxwell's theory, it contains solutions describing static point charges with *finite* electromagnetic energy.

The classical source-free Bopp-Landé-Podolsky field equations in vacuo for the complex electromagnetic field tensor $F_{\mu\nu} = \partial_{\mu}A_{\nu} - \partial_{\nu}A_{\mu}$ are:

$$\partial^{\mu}F_{\mu\nu} - \lambda_0^2 \Box \partial^{\mu}F_{\mu\nu} = 0.$$
(8)

Clearly, all classical source-free vacuum Maxwell solutions satisfy these equations. However, there exist additional solutions to (8) that are *not* source-free vacuum Maxwell solutions. For example, such additional solutions of (8) follow from (1) provided:

$$\Box \alpha + \lambda_0^2 \,\Box^2 \alpha \quad = \quad 0. \tag{9}$$

Furthermore, it follows that as $\lambda_0 \to 0$, one recovers the class of Maxwell solutions discussed above. For non-zero λ_0 , there exist particular non-Maxwellian solutions to (9) satisfying

$$\Box \alpha + \frac{1}{\lambda_0^2} \alpha = 0.$$

In Minkowski cylindrical coordinates $\{t, r, \theta, z\}$, a nonseparable axi-symmetric compact laser solution is given for arbitrary real Λ_0 by:

$$\alpha(t,r,z) = \frac{\Lambda_0^2 K_1\left(\frac{\zeta(r,t,z)}{\lambda_0}\right)}{\zeta(t,r,z)}$$

where

$$\zeta(t,r,z) \equiv \sqrt{r^2 + \left[\psi_1 + i(z-ct)\right] \left[\psi_2 - i(z+ct)\right]}$$

in terms of arbitrary real positive-definite parameters ψ_1 , ψ_2 that determine propagation along the positive z-axis and where $K_1(z)$ denotes the first order modified Bessel function of the second kind. The function $\zeta(t, r, z)$ is positive for all real r, t, z and hence both the real and imaginary parts of $\alpha(t, r, z)$ are bounded.

The interaction of the Bopp-Landé-Podolsky pulse with classical charged test particles follows from the divergence of the Bopp-Landé-Podolsky stress-energy-momentum tensor [25]. This in turn leads to the same equation of motion (6) for the test particle trajectories [25] and may offer an experimental means to discriminate between the Maxwell and Bopp-Landé-Podolsky descriptions of source-free electromagnetic fields in vacuo.

Further details of this approach using scalar field modulated Hertz potentials based on the construction (1) for finding spatially compact solutions to other linear tensor and spinor wave equations will be presented elsewhere.

The authors are grateful to STFC (ST/G008248/1), EPSRC (EP/J018171/) and Dino Jaroszynski for support. They also thank Volker Perlick, Jonathan Gratus, David Burton and their other colleagues in the ALPHA-X project for useful discussions. Moreover, SG gratefully acknowledges support from Grant-in-Aid for Young Scientists (Grant No. 25800181).

References

- T. Brabec and F. Krausz. Intense few-cycle laser fields: Frontiers of nonlinear optics. *Rev. Mod. Phys.*, 72(2):545, 2000.
- [2] A. Buck et al. Real-time observation of laser-driven electron acceleration. *Nature Phys.*, 7(7):543–548, 2011.
- [3] N. H. Matlis et al. Snapshots of laser wakefields. *Nature Phys.*, 2(11):749–753, 2006.
- [4] F. Mackenroth, A. DiPiazza, and C. H. Keitel. Determining the carrier-envelope phase of intense few-cycle laser pulses. *Phys. Rev. Letts.*, 105(6):063903, 2010.
- [5] F. S. Tsung et al. Generation of ultra-intense single-cycle laser pulses by using photon deceleration. *Proc. Nat. Acad. Sci.*, 99(1):29–32, 2002.
- [6] R. W. Ziolkowski and M. K. Tippett. Collective effect in an electron plasma system catalyzed by a localized electromagnetic wave. *Phys. Rev. A*, 43(6):3066, 1991.
- [7] R. W. Ziolkowski. Metamaterial-based source and scattering enhancements: from microwave to optical frequencies. *Opt-Elec. Rev.*, 14(3):167–177, 2006.
- [8] J-L Liu, Z-M Sheng, and J. Zheng. Exact solution of the vectorial field structure of a light beam. Opt. Comms., 284(19):4646– 4649, 2011.
- C. Harvey, T. Heinzl, and M. Marklund. Symmetry breaking from radiation reaction in ultra-intense laser fields. *Phys. Rev.* D, 84(11):116005, 2011.
- [10] F. Terranova. Particle acceleration in subcycle optical cells. *Phys. Rev. ST Accel. Beams*, 17:071301, 2014.
- [11] R. W. Ziolkowski. Exact solutions of the wave equation with
- complex source locations. J. Math. Phys., 26(4):861–863, 1985.[12] R. W. Ziolkowski. Localized transmission of electromagnetic
- energy. Phys. Rev. A, 39(4):2005, 1989.
 [13] A. M. Shaarawi, I. M. Besieris, and R. W. Ziolkowski. Localized energy pulse trains launched from an open, semi-infinite, circular waveguide. J. Appl. Phys., 65(2):805–813, 1989.
- [14] R. Donnelly and R. Ziolkowski. A method for constructing solutions of homogeneous partial differential equations: localized waves. Proc. R. Soc. A: Math Phys. Sci., 437(1901):673–692, 1992.

- [15] R. Donnelly and R. W. Ziolkowski. Designing localized waves. Proc. R. Soc. A: Math Phys. Sci., 440(1910):541–565, 1993.
- [16] J. N. Brittingham. Focus waves modes in homogeneous Maxwells equations: Transverse electric mode. J. Appl. Phys., 54(3):1179–1189, 1983.
- [17] F. Bopp. Eine lineare theorie des elektrons. Annalen der Physik, 430(5):345–384, 1940.
- [18] A. Landé and L. H. Llewellyn. Finite self-energies in radiation theory. part ii. *Phys. Rev.*, 60(7):514, 1941.
- [19] B. Podolsky. A generalized electrodynamics part inon-quantum. *Phys. Rev.*, 62(1-2):68, 1942.
- [20] A. M. Fedotov, K. Y. Korolev, and M. V. Legkov. Exact analytical expression for the electromagnetic field in a focused laser beam or pulse. In *The International Conference on Coherent* and Nonlinear Optics, pages 672613–672613. International Society for Optics and Photonics, 2007.
- [21] S. Feng, H. G. Winful, and R. W. Hellwarth. Spatiotemporal evolution of focused single-cycle electromagnetic pulses. *Phys. Rev. E*, 59(4):4630, 1999.
- [22] G. N. Borzdov. Designing localized electromagnetic fields in a source-free space. *Phys. Rev. E*, 65(6):066612, 2002.
- [23] H. E. Hernández-Figueroa, M. Zamboni-Rached, and E. Recami. *Localized waves*, volume 194. 2007.
- [24] L. Allen, S. M. Barnett, and M. J. Padgett. Optical Angular Momentum. CRC Press, 2003.
- [25] J. Gratus, V. Perlick, and R. W. Tucker. On the self-force in Bopp-Podolsky electrodynamics. New. J. Phys. (submitted).