# An analysis of numerical issues in neural training by pseudoinversion

R. Cancelliere · R. Deluca · M. Gai ·

P. Gallinari · L. Rubini

Received: date / Accepted: date

Abstract Some novel strategies have recently been proposed for single hidden layer neural network training that set randomly the weights from input to hidden layer, while weights from hidden to output layer are analytically determined by pseudoinversion. These techniques are gaining popularity in spite of their known numerical issues when singular and/or almost singular matrices are involved. In this paper we discuss a critical use of Singular Value Analysis for identification of these drawbacks and we propose an original use of regularisation to determine the output weights, based on the concept of critical hidden layer size. This approach also allows to limit the training computational effort. Besides, we introduce a novel technique which relies an effective determination of input weights to the hidden layer dimension. This approach is tested for both regression and classification tasks, resulting in a significant performance improvement with respect to alternative methods.

**Keywords** pseudoinverse matrix  $\cdot$  weights setting  $\cdot$  regularisation  $\cdot$  supervised learning

## 1 Introduction

The training of one of the most common neural architecture, the single hidden layer feedforward neural network (SLFN) was mainly accomplished in past decades by methods based on gradient descent, and among them the large family of techniques based on backpropagation (Rumelhart *et al.*, 1986). The start-up of these techniques assigns random values to the weights connecting input, hidden and

R. Cancelliere, R. Deluca, L. Rubini

University of Turin, Department of Computer Sciences, Turin, Italy

Tel.: +39 011 6706737, Fax: +39 011 751603

 $\hbox{E-mail: rossella.cancelliere@unito.it}\\$ 

M. Gai

National Institute of Astrophysics, Astrophysical Observatory of Torino, Turin, Italy

P. Gallinari

Laboratory of Computer Sciences, LIP6, Université Pierre et Marie Curie, Paris, France

output nodes that are then iteratively modified according to the error gradient steepest descent direction. Some common drawbacks with gradient descent-based learning are anyway the high computational cost because of slow convergence and the relevant risk of converging to poor local minima on the landscape of the error function (LeCun *et al.*, 1998).

The idea of using the simple and efficient training algorithms of radial basis function neural networks, based on matricial pseudoinversion (Poggio and Girosi, 1990), also for SLFN learning was initially suggested in (Cancelliere, 2001); some appealing techniques were than developed (Nguyen et al., 2010; Kohno et al., 2010; Ajorloo et al., 2007) and among them the extreme learning machine ELM, (Huang et al., 2006) which has been successfully applied to a number of real-world applications (Sun et al., 2008; Wang et al., 2008; Malathi et al., 2010; Minhas et al., 2010), showing a good generalization performance with an extremely fast learning speed.

ELM main result states that SLFNs with randomly chosen input weights and hidden layer biases can learn distinct observations with a desired precision, provided that activation functions in the hidden layer are infinitely differentiable.

After input weights and hidden layer biases have been randomly set, output weights are directly evaluated by Moore-Penrose generalised inverse (or pseudoinverse) of the hidden layer output matrix: these two steps conclude one training phase and weights are no more modified, so that their determination is no more iterative in the sense of back-propagation based techniques.

Besides, all pseudoinversion based methods are multi-start, i.e. the above procedure is repeated meny times in order to find a good minimum of the error surface. Each training procedure so implies many random settings of input weights and as many evaluations of output weights through pseudoinversion.

However, such techniques seem to require more hidden units than typical values from backpropagation training to achieve comparable accuracy, as discussed in Yu and Deng (Yu and Deng, 2012). Moreover, pseudoinversion, commonly evaluated by Singular Value Decomposition (SVD), is a powerful method but some caution is required, since its numerical instability is a well known issue when singular and almost singular matrices are involved.

One aim of this paper is the analysis of these instability issues; a preliminary assessment of the context and our initial results are discussed in (Cancelliere *et al.*, 2012). Here we present further advances on the theoretical framework and we propose a novel approach to carry out a more efficient learning, showing how singular values of SVD can be used to detect the occurrence of numerical instability.

Besides, we prove the existence of a critical hidden layer dimension that allows a careful tuning of the regularisation parameter and the use of regularisation to replace unstable, ill-posed problems with well-posed ones. We also propose an original method to set input weights that links their size to the hidden layer dimension and we show its effectiveness.

In section 2 we introduce the notation used for describing SLFN architectures, and the main ideas concerning input weights setting and output weights evaluation by pseudoinversion. In section 3 we discuss the problem of ill-posedness, and the basic regularisation concepts.

In section 4 our framework is tested on some applications selected from the UCI database. A substantial improvement in performance with respect to unregularised state-of-the-art techniques is shown.

#### 2 Input and output weights determination

Fig. 1 shows a standard SLFN with P input neurons, M hidden neurons with non-linear activation functions  $\phi$ , and Q output neurons with linear activation functions.

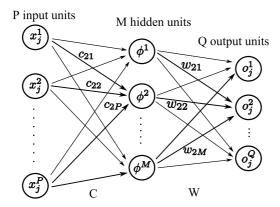


Fig. 1 A Single Layer Feedforward Neural Network

If we have a training set made by N distinct training samples of (input, output) pairs  $(\mathbf{x}_j, \mathbf{t}_j)$ , where  $\mathbf{x}_j \in \mathbb{R}^P$  and  $\mathbf{t}_j \in \mathbb{R}^Q$ , the training aims at obtaining the matrix of desired outputs  $T \in \mathbb{R}^{N \times Q}$  when the matrix of all input instances  $X \in \mathbb{R}^{N \times P}$  is presented as input.

We emphasise that, in the state of the art pseudoinverse approach, input weights  $c_{ij}$  (and hidden neurons biases) are randomly sampled from a uniform distribution in a fixed interval and no longer modified. Therefore this step gives the actual input weights values.

After having fixed the input weights matrix C, the use of linear output units allows to determine output weights  $w_{ij}$  as the solution of the linear system

$$HW = T, (1)$$

where  $H \in \mathbb{R}^{N \times M}$  is the hidden layer output matrix of the neural network,  $H = \Phi(X C)$ . It is important to underline that because usually the number of hidden nodes is much lower than the number of distinct training samples, i.e. M << N, H is a rectangular matrix.

The least-squares solution  $\bar{W}$  of the linear system (1), as shown e.g. in (Penrose and Todd, 1956; Bishop, 2006), is  $\bar{W} = H^+ T$ , where  $H^+$  is the Moore-Penrose generalised inverse (or pseudoinverse) of matrix H. It can be computed in a computationally simple and accurate way by using singular value decomposition (SVD) (Golub and Van Loan, 1996).

We know that every matrix  $H \in \Re^{N \times M}$  can be decomposed as follows:

$$H = U \Sigma V^T \,, \tag{2}$$

where  $U \in \Re^{N \times N}$  and  $V \in \Re^{M \times M}$  are orthogonal matrices and  $\Sigma \in \Re^{N \times M}$  is a rectangular diagonal matrix whose elements  $\sigma_{ii} \equiv \sigma_i$ , called singular values,

are nonnegative (usually the singular values are listed in descending order, i.e.  $\sigma_1 \geq \sigma_2 \geq \cdots \geq \sigma_p \geq 0$ ,  $p = \min\{N, M\}$ , so that  $\Sigma$  is uniquely determined).

The pseudoinverse matrix  $H^+$  has the form

$$H^{+} = V \Sigma^{+} U^{T}, \tag{3}$$

where  $\Sigma^+$  is obtained from  $\Sigma$  by taking the reciprocal of each non-zero element  $\sigma_i$ , and transposing the resulting matrix (Rao and Mitra, 1971). The presence of very small element  $\sigma_i$  is therefore a potential drawback of this method.

For computational reasons, the elements  $\sigma_i$  equal to zero or smaller than a predefined threshold are replaced by zeros (Golub and Van Loan, 1996).

### 3 Singular value decomposition of regularised problems

To turn an original ill-posed problem into a well-posed one, i.e. roughly speaking into a problem insensitive to small changes in training conditions, regularisation methods are often used (Badeva and Morozov, 1991), and Tikhonov regularisation is one of the most common (Tikhonov and Arsenin, 1977; Tikhonov, 1963).

The error functional to be minimised is characterized by a penalty term  $E_R$  that depends from the so called Tikhonov matrix  $\Gamma$ :

$$E \equiv E_D + E_R = ||HW - T||_2^2 + ||\Gamma W||_2^2, \tag{4}$$

This matrix can for instance derive from the choice of using highpass operators (e.g. a difference operator or a weighted Fourier operator) to enforce smoothness.

The regularised solution, that we denote by  $\hat{W}$ , is now given by:

$$\hat{W} = (H^T H + \Gamma^T \Gamma)^{-1} H^T T. \tag{5}$$

The penalty term improves on stability, making the problem less sensitive to initial conditions, and contains model complexity avoiding overfitting, as largely discussed in (Gallinari and Cibas, 1999).

To give preference to solutions  $\hat{W}$  with smaller norm (Bishop, 2006) a frequent choice is  $\Gamma = \sqrt{\lambda}I$ , so eqs. (4) and (5) can be rewritten as

$$E \equiv E_D + E_R = ||HW - T||_2^2 + \lambda ||W||_2^2, \tag{6}$$

$$\hat{W} = (H^T H + \lambda I)^{-1} H^T T. \tag{7}$$

The role of the control parameter  $\lambda$  is to trade off between the two error terms  $E_D$  and  $E_R$ . If  $\lambda = 0$ , eq.(7) reduces to the unregularised least-squares solution, provided that  $(H^T H)^{-1}$  exists.

The regularised solution (7) can also be expressed (see e.g. (Fuhry and Reichel, 2012)) as:

$$\hat{W} = VDU^TT \tag{8}$$

where V,U are from the singular value decomposition of H (eq.(2)) and D is a rectangular diagonal matrix with elements

$$D_i = \frac{\sigma_i}{\sigma_i^2 + \lambda} \,. \tag{9}$$

Table 1 The UCI datasets and their characteristics

Dataset	Type	N. Instances	N. Attributes	N. Classes
Abalone	Regression	4177	8	-
Cpu	Regression	209	6	-
Delta Aileron	Regression	7129	5	-
Iris	Classification	150	4	3
Diabetes	Classification	768	8	2
Landsat	Classification	4435	36	7

obtained using the singular values of H.

It is evident that, when unregularised pseudoinversion is used, the presence of very small singular values can easily causes numerical instability in  $H^+$ ; on the contrary, regularisation has a dramatic impact because, even in presence of very small values  $\sigma_i$  of the original unregularised problem, a careful choice of the parameter  $\lambda$  allows to tune singular values  $D_i$  of the regularised matrix, preventing them from divergence.

It is clear at this point that a suitable value for the parameter  $\lambda$  has to derive from a compromise between the necessity to have it sufficiently large to control the approaching to zero of  $\sigma$  in eq.(9) while avoiding predominance of penalty term in eq.(6). Its tuning is therefore crucial to simultaneously control numerical instability and overfitting.

In the next section we propose a strategy to obtain this result showing that we achieve better performance and more stable solutions.

#### 4 Experiments and Results

Some numerical instability issues have already been evidenced in our previous investigations (Cancelliere  $et\ al.,\ 2012$ ); we provided suggestions on possible mitigation techniques like selection of a convenient activation function and normalisation of the input weights. Hereafter we show that adding regularisation to the implementation prescriptions already analysed provides a convenient and effective approach to deal with such problem.

The use of sigmoidal activation functions has recently been subject of debate because they seem to be more easily driven towards saturation due to their non-zero mean value (Bengio and Glorot, 2010), while hyperbolic tangent seems less sensitive to this problem.

We select therefore both activation functions for a test aiming at comparing their performance in a context where we also compare our proposed regularised approach and the unregularised one. Four different experimental settings will be analysed, namely HypT-reg, Sigm-reg, HypT-unreg and Sigm-unreg.

To further mitigate saturation issues, in our previous work (Cancelliere et al., 2012) we selected input weights according to a uniform random distribution in the range  $(-1/\sqrt{M}, 1/\sqrt{M})$ , where M is the number of hidden nodes. This links the size of input weights, and therefore of hidden neurons inputs, to the network architecture, thus forcing the use of the almost linear central part of the hyperbolic and sigmoidal activation functions when exploring the performance as a function

of an increasing number of nodes. Such prescriptions are retained in the current work.

We emphasise that so doing input weights are automatically chosen "small", because the size of interval  $(-1/\sqrt{M}, 1/\sqrt{M})$  decreases when the number of hidden neurons M increases: for instance with 10 hidden neurons, weights values are roughly selected in the range (-1/3, 1/3), with 100 hidden neurons in the range (-1/10, 1/10), and so on.

Because of the wide use among researchers belonging to ELM-community (see for instance (Helmy and Rasheed, 2009; Huang *et al.*, 2006; Sun *et al.*, 2008) our performance is also compared with that from unregularised pseudoinversion, input weights selected according to a random uniform distribution in the interval (-1,1) and sigmoidal activation functions (hereafter, ELM).

The numerical experiment compares these frameworks applying them to six benchmark datasets from the UCI repository (Bache and Lichman, 2013), listed in Table 1.

For each proposed method the number of hidden nodes is gradually increased by unity steps, and, for each selected size of SLFN, average RMSE or average misclassification rate on the validation set are computed over a set of 100 simulation trials, i.e. over 100 different initial choices of input weights. All simulations are carried out in Matlab 7.3 environment.

Figure 2 gives an insight on the performance trend (resp. average RMSE for regression or average misclassification rate for classification tasks) as a function of hidden space dimensionality for the cases HypT-reg, HypT-unreg and ELM. In Figure 3 performance trends are shown for the cases SigmT-reg, Sigm-unreg and, for the sake of comparison, again ELM; because of their similarity with the HypT cases, plots are shown for only two datasets (i.e. Abalone and Iris).

It is interesting to note that when unregularised techniques are used, all datasets except Landsat show a fast error growth; besides, the curves have different characteristics for HypT-unreg and Sigm-unreg on one side and ELM on the other, showing error peaks in the formers while monotonically increasing error values are obtained in the latter. We conjecture the presence of two distinct phenomena: numerical instability and overfitting.

In order to address the former issue, i.e. numerical instability, we evaluate for each dataset the ratio between the minimum singular value of hidden output matrix H and the Matlab default threshold (below which singular values are considered too small and therefore treated as zero).

We checked that for each dataset processed with HypT-unreg or Sigm-unreg methods there is a *critical hidden layer size* above which the ratio becomes smaller than one; its trend is plotted in logarithmic units (red line, right scale), in Figure 2 for HypT-unreg case.

When approaching critical size, inversion of singular values causes a wrong evaluation of  $H^+$  and therefore a significant growth in the error; when the critical dimension is reached, singular values under threshold are automatically removed, thus allowing the subsequent decrease of error. The same trend was detected analysing the astronomical dataset in (Cancelliere *et al.*, 2012).

This decrease is anyway not sufficient to reach optimal error values because of overfitting, which is known to arise when a large amount of hidden neurons is available to reproduce almost exactly the training data.

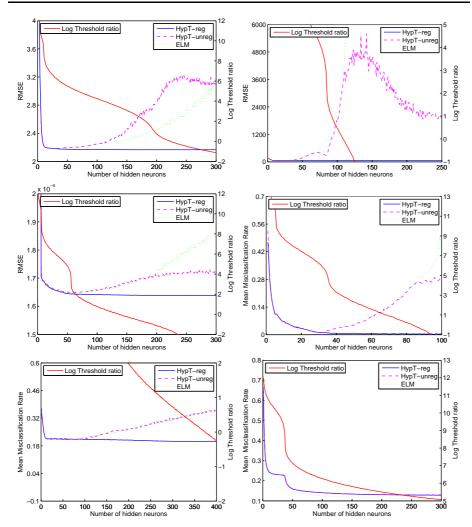
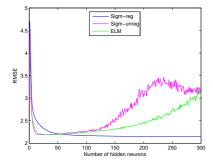


Fig. 2 Performance comparison in the HypT (-reg and -unreg) cases: Abalone (Top Left); Cpu (Top Right); Delta Ailerons (Mid Left); Iris (Mid Right); Diabetes (Bottom Left); Landsat (Bottom Right).

An even more severe overfitting affects ELM in fact in this case test error is a monotonically increasing function of the number of hidden neurons. A possible explanation is that the setting of input weights in the interval (-1, 1) may allow 'specialisation' of some hidden neurons on particular training instances, thus creating a sort of network partition, carried out thanks to saturation. On the contrary, when weights are randomly selected in the interval  $(-1/\sqrt{M},1/\sqrt{M})$ , as for HypT-unreg and Sigm-unreg cases, input weights are automatically kept small when the network size increases, thus exploiting the central part of both activation functions: consequently saturation is avoided (Cancelliere et al., 2012).

After clarification of the main issues affecting unregularised approaches, we now discuss the regularised one, derived according to eq.(8).



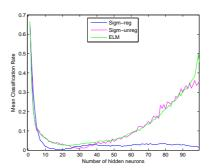


Fig. 3 Performance comparison in the Sigm (-reg and -unreg) cases: Abalone (Left); Iris (Right)

Looking at HypT-reg and Sigm-reg cases in Figures 2 and 3, it appears that not only numerical instability (i.e. the error peak) is removed, but also that the penalty term provides control of overfitting, avoiding error growth and allowing optimal exploitation of the superior potential of larger architectures. The error curves feature now a monotonic decrease, becoming increasingly smoother.

We obtained this result basing on the implications of eq.(9) that clearly suggests the role of the  $\lambda$  parameter in preventing instability: our original idea is to address the issue of its determination with an 'ad hoc' tuning whenever growing error drift is experienced by the unregularised approach, as follows.

We evaluate the validation error trend inside the critical region, looking for its minimum as a function of  $\lambda$ ; this allows to select a suitable value for this parameter for the subsequent experimentation with regularised pseudoinversion.

We then made 100 random input weight choices and evaluated the mean test error (RMSE or misclassification rate) and the standard deviation S for any number of hidden neurons. In Table 2 we list for HypT-reg and Sigm-reg the best ones of these mean values, called Optimal performance, together with the number of hidden neurons used to reach the associated performance (in parenthesis), and the corresponding standard deviation, as well as the selected value of  $\lambda$ .

Error values significantly better, basing on the Student's t-test evaluation of statistical confidence intervals, are recorded in bold. We can see that there is roughly no "winner" between HypT-reg and Sigm-reg.

Some other interesting considerations can be made noting that the regularised error plots in Figures 2 and 3, after an initial rapid decrease, achieve a nearly constant regime, with small variation vs. increasing numbers of hidden neurons. We can thus define a "near optimal" network size in both cases, as the one associated to a near optimal error level, i.e. an error significantly better than that from other methods. The assessment is again based on the Student's t-test evaluation of statistical confidence intervals.

Table 3 compares the performance of this near optimal network with those obtained with the other methods, listing the best mean error (with the associated number of hidden neurons in parenthesis) and the corresponding standard deviation.

Thus, it appears that regularisation provides, except for Landsat dataset, the best performance not only in terms of lowest error values (see table 2) but

Table 2 Optimal performance for regression (top) and classification (bottom) datasets. For Delta Ailerons, average errors and standard deviations have to be multiplied by  $10^{-4}$ 

HypT-reg Sigm-reg	Abalone RMSE 2.168 (192) <b>2.150</b> (240)	S 0.003 0.004	$\lambda \\ 10^{-11} \\ 10^{-12}$	Cpu RMSE 57.0 (78) 57.3 (88)	S 2.1 1.8	$\lambda \\ 10^{-11} \\ 10^{-10}$	Delta Ail. RMSE 1.639 (147) 1.636 (244)	S 1.9e-3 2.0e-3	$\lambda \\ 10^{-13} \\ 10^{-13}$
HypT-reg Sigm-reg	Iris Err.(%) <b>0.02</b> (66) 0.2 (19)	S(%) 0.2 1.1	$\lambda \\ 10^{-14} \\ 10^{-14}$	Diabetes Err.(%) 20.2 (347) 19.4 (95)	S(%) 0.3 0.6	$\lambda \\ 10^{-11} \\ 10^{-12}$	Landsat Err.(%) 12.65 (486) 13.77 (396)	S(%) 0.2 0.3	$\lambda \\ 10^{-10} \\ 10^{-11}$

**Table 3** Method comparison for regression (top) and classification (bottom) tasks. For Delta Ailerons, average errors and standard deviations have to be multiplied by  $10^{-4}$ 

HypT-reg (near opt.) Sigm-reg (near opt.)	Abalone RMSE <b>2.181</b> (32) <b>2.181</b> (74)	S 0.011 0.008	Cpu RMSE 57.55 (22) <b>57.05</b> (45)	S 6.2 3.2	Delta Ail. RMSE 1.642 (62) 1.647 (99)	S 3.7e-3 3.2e-3
HypT-unreg Sigm-unreg ELM	2.187 (34) 2.183 (32) 2.186 (33)	0.012 $0.013$ $0.015$	59.37 (17) 57.58 (16) 59.48 (19)	7.2 8.9 9.1	1.649 (56) 1.648 (45) 1.649 (75)	2.8e-4 6.5e-3 8.8e-3
HypT-reg (near opt.) Sigm-reg (near opt.)	Iris Err.(%) 0.56 (37) <b>0.3</b> (16)	S(%) 0.9 1.1	Diabetes Err.(%) 21.0 (146) 20.7 (45)	S(%) 0.6 0.8	Landsat Err.(%) 12.65 (486) 13.77 (396)	S(%) 0.2 0.3

even with usage of smaller networks, limiting in this way computational cost and model complexity, and therefore fulfilling the goals set by previous researches (e.g. (Yu and Deng, 2012)). The smaller standard deviations almost always associated with the regularised methods also suggest a lower dependence from initial conditions.

We also highlight that the use of small input weights and sigmoidal activation functions, which characterizes the Sigm-unreg case, allows to obtain error values lower with respect to the ELM case, so confirming the effectiveness of this choice in order to contain saturation and overfitting issues.

Landsat dataset constitutes an exception because best performance is reached using ELM. In this case, regularisation does not seem to be required, because overfitting and/or numerical instability do not take place, as it appears from unregularised error curves. The behaviour of the threshold ratio, which remains always larger than unity, is consistent with the lack of numerical instability and with our hypothesis of its relationship with error peaks. The lack of overfitting appears to be specific to the complexity of the dataset, having input vectors with size much larger than others, and therefore requiring a significantly larger number of parameters.

In table 4 are listed the computational times (in seconds) recorded for all datasets for completing one training step, i.e. one random setting of input weights

**Table 4** Comparison of training times (s.) for regression (top) and classification (bottom) tasks at fixed hidden layer size (100 neurons).

	Abalone	Cpu	Delta Ail.
HypT-reg Sigm-reg HypT-unreg Sigm-unreg ELM	0.032 0.029 0.018 0.0151 0.0123	0.035 0.040 0.018 0.025 0.015	0.093 0.096 0.064 0.077 0.060
	Iris	Diabetes	Landsat

and one output weights evaluation through pseudoinversion of the hidden layer output matrix; the number of hidden neurons has been fixed to 100 for the sake of comparison.

We can see that, for each dataset, the times associated to each method do not differ significantly, because after having fixed the number of hidden neurons, the computational load necessary for the processing is comparable.

The interested reader can find, for the common datatests, a comparison among training times of ELM and backpropagation in (Huang *et al.*, 2006), and can verify that ELM turns out to be two or three orders of magnitude faster.

#### 5 Conclusions

We have considered the numerical instability ad overfitting problems for single hidden layer neural networks trained by pseudoinversion. We have shown how to use singular value analysis for the diagnosis of numerical instability, and how to solve this problem through the determination of a critical hidden layer region from which the regularisation technique benefits. This method also contributes to reduce the overfitting.

Tests have been performed for both regression and classification tasks. For five out of six cases, the proposed regularisation is proven necessary and provides a significant performance improvement with respect to unregularised techniques; it also allows to built lean architectures which achieve near optimal performance with a reduced number of hidden neurons.

Moreover the use of sigmoidal activation functions and "small" input weights (small because their values are linked to the hidden layer size), which characterizes the Sigm-unreg case, allows to obtain error values lower with respect to the ELM case, so confirming the effectiveness of this choice in order to contain saturation and overfitting issues.

Comparing our results on the common regression datasets with the alternative method proposed by Miche et al. (Miche  $et\ al.$ , 2011), we note that our technique achieves RMSE values lower than those corresponding to their MSE values, with a

somewhat lower number of neurons. Besides, in our opinion, our method is simpler, in the sense that it uses a single step of regularisation rather than two in their method, and we also deal with classification tasks.

#### 6 Acknowledgment

The activity has been partially carried on in the context of the Visiting Professor Program of the Gruppo Nazionale per il Calcolo Scientifico (GNCS) of the Italian Istituto Nazionale di Alta Matematica (INdAM).

#### References

- Ajorloo, H., Manzuri-Shalmani, M. T., and Lakdashti, A. (2007). Restoration of damaged slices in images using matrix pseudo inversion. In *Proceedings of the 22nd International symposium on computer and information sciences*.
- Bache, K. and Lichman, M. (2013). UCI machine learning repository.
- Badeva, V. and Morozov, V. (1991). Problèmes incorrectement posés: Théorie et applications en identification, filtrage optimal, contrôle optimal, analyse et synthèse de systèmes, reconnaissance d'images. Série Automatique. Masson.
- Bengio, Y. and Glorot, X. (2010). Understanding the difficulty of training deep feedforward neural networks. In *Proceedings of AISTATS 2010*, volume 9, pages 249–256.
- Bishop, C. M. (2006). Pattern Recognition and Machine Learning (Information Science and Statistics). Springer-Verlag New York, Inc., Secaucus, NJ, USA.
- Cancelliere, R. (2001). A high parallel procedure to initialize the output weights of a radial basis function or bp neural network. In *Proceedings of the 5th International Workshop on Applied Parallel Computing, New Paradigms for HPC in Industry and Academia*, PARA '00, pages 384–390, London, UK, UK. Springer-Verlag.
- Cancelliere, R., Gai, M., Artières, T., and Gallinari, P. (2012). Matrix pseudoinversion for image neural processing. In T. Huang, Z. Zeng, C. Li, and C. Leung, editors, *Neural Information Processing*, volume 7667 of *Lecture Notes in Computer Science*, pages 116–125. Springer Berlin Heidelberg.
- Fuhry, M. and Reichel, L. (2012). A new tikhonov regularization method. *Numerical Algorithms*, **59**(3), 433–445.
- Gallinari, P. and Cibas, T. (1999). Practical complexity control in multilayer perceptrons. Signal Processing, 74, 29–46.
- Golub, G. H. and Van Loan, C. F. (1996). *Matrix computations (3rd ed.)*. Johns Hopkins University Press, Baltimore, MD, USA.
- Helmy, T. and Rasheed, Z. (2009). Multi-category bioinformatics dataset classification using extreme learning machine. In *Proceedings of the Eleventh conference* on Congress on Evolutionary Computation, CEC'09, pages 3234–3240, Piscataway, NJ, USA. IEEE Press.
- Huang, G.-B., Zhu, Q.-Y., and Siew, C.-K. (2006). Extreme learning machine: theory and applications. *Neurocomputing*, **70**(1), 489–501.
- Kohno, K., Kawamoto, M., and Inouye, Y. (2010). A matrix pseudoinversion lemma and its application to block-based adaptive blind deconvolution for mimo systems. *Trans. Cir. Sys. Part I*, **57**(7), 1449–1462.

LeCun, Y., Bottou, L., Orr, G., and Mller, K.-R. (1998). Efficient backprop. pages 9–50. Springer Berlin Heidelberg.

- Malathi, V., Marimuthu, N., and Baskar, S. (2010). Intelligent approaches using support vector machine and extreme learning machine for transmission line protection. *Neurocomputing*, **73**(1012), 2160 2167. Subspace Learning / Selected papers from the European Symposium on Time Series Prediction.
- Miche, Y., van Heeswijk, M., Bas, P., Simula, O., and Lendasse, A. (2011). Tropelm: A double-regularized elm using lars and tikhonov regularization. *Neuro-computing*, **74**(16), 2413 2421.
- Minhas, R., Baradarani, A., Seifzadeh, S., and Wu, Q. J. (2010). Human action recognition using extreme learning machine based on visual vocabularies. *Neurocomputing*, **73**(1012), 1906 1917. Subspace Learning / Selected papers from the European Symposium on Time Series Prediction.
- Nguyen, T. D., Pham, H. T. B., and Dang, V. H. (2010). An efficient pseudo inverse matrix-based solution for secure auditing. In *Proceedings of the IEEE International Conference on Computing and Communication Technologies, Research, Innovation, and Vision for the Future*, IEEE International Conference.
- Penrose, R. and Todd, J. A. (1956). On best approximate solutions of linear matrix equations. *Mathematical Proceedings of the Cambridge Philosophical Society*, **null**, 17–19.
- Poggio, T. and Girosi, F. (1990). Networks for approximation and learning. *Proceedings of the IEEE*, **78**(9), 1481–1497.
- Rao, C. and Mitra, S. (1971). Generalized inverse of matrices and its applications. Wiley series in probability and mathematical statistics: Applied probability and statistics. Wiley.
- Rumelhart, D. E., Hinton, G. E., and Williams, R. J. (1986). Parallel distributed processing: explorations in the microstructure of cognition, vol. 1. chapter Learning internal representations by error propagation, pages 318–362. MIT Press, Cambridge, MA, USA.
- Sun, Z.-L., Choi, T.-M., Au, K.-F., and Yu, Y. (2008). Sales forecasting using extreme learning machine with applications in fashion retailing. *Decision Support Systems*, **46**(1), 411 419.
- Tikhonov, A. and Arsenin, V. (1977). Solutions of ill-posed problems. Scripta series in mathematics. Winston.
- Tikhonov, A. N. (1963). Solution of incorrectly formulated problems and the regularization method. *Soviet Math. Dokl.*, 4, 1035–1038.
- Wang, G., Zhao, Y., and Wang, D. (2008). A protein secondary structure prediction framework based on the extreme learning machine. *Neurocomputing*, 72(13), 262 268. Machine Learning for Signal Processing (MLSP 2006) / Life System Modelling, Simulation, and Bio-inspired Computing (LSMS 2007).
- Yu, D. and Deng, L. (2012). Efficient and effective algorithms for training single-hidden-layer neural networks. *Pattern Recogn. Lett.*, **33**(5), 554–558.