IS DRACO II ONE OF THE FAINTEST DWARF GALAXIES? FIRST EVIDENCE FROM KECK/DEIMOS SPECTROSCOPY

NICOLAS F. MARTIN^{1,2}, MARLA GEHA³, RODRIGO A. IBATA¹, MICHELLE L. M. COLLINS³, BENJAMIN P. M. LAEVENS^{1,2}, ERIC F. BELL⁴, HANS-WALTER RIX², ANNETTE M. N. FERGUSON⁵, KENNETH C. CHAMBERS⁶, RICHARD J. WAINSCOAT⁶, CHRISTOPHER WATERS⁶

Draft version June 4, 2019

ABSTRACT

We present the first spectroscopic analysis of the faint and compact stellar system Draco II (Dra II, $M_V = -2.9 \pm 0.8$, $r_h = 19^{+8}_{-6}$ pc), recently discovered in the Pan-STARRS1 3π survey. The observations, conducted with DEIMOS on the Keck II telescope, reveal a cold velocity peak with 9 member stars at a systemic heliocentric velocity $\langle v_r \rangle = -347.6^{+1.7}_{-1.8} \,\mathrm{km \, s^{-1}}$, thereby confirming Dra II is a satellite of the Milky Way. We infer a marginally resolved velocity dispersion with $\sigma_{vr} = 2.9 \pm 2.1 \,\mathrm{km \, s^{-1}}$, which hints that this system is kinematically hotter than implied from its baryonic mass alone and potentially dark-matter-dominated $(\log_{10} (M_{1/2}) = 5.5^{+0.4}_{-0.6} \,\mathrm{and} \,\log_{10} ((M/L)_{1/2}) = 2.7^{+0.5}_{-0.8}$, in Solar units). Furthermore, very weak Calcium triplet lines in the spectra of the high signal-to-noise member stars indicate that its metallicity is likely lower than that of the globular cluster NGC 2419 ([Fe/H] < -2.1). Finally, variations in the line strengths of two stars with similar colors and magnitudes suggest the presence of a metallicity spread in Dra II. Taken together, these three pieces of evidence lead us to conclude that Dra II is likely to be among the faintest, most compact, and closest dwarf galaxies. However, we emphasize that this conclusion needs to be strengthened through a more systematic spectroscopic campaign.

Subject headings: Local Group — galaxies: individual: Dra II — galaxies: kinematics and dynamics

1. INTRODUCTION

Systematic surveys of the Milky Way surroudings with CCD photometry such as the Sloan Digital Sky Survey (SDSS), the Panoramic Survey Telescope and Rapid Response System 1 (Pan-STARRS1), and the Dark Energy Survey (DES) have allowed for the discovery of numerous faint Milky Way satellites in the last decade (e.g., Willman et al. 2005; Belokurov et al. 2007; Bechtol et al. 2015; Laevens et al. 2015). Despite sometimes reaching total luminosities of only \sim $10^3 L_{\odot}$ (Martin et al. 2008), a significant fraction of these new discoveries are confirmed to be dynamically hotter than implied by their baryonic content alone and are thought to be the most dark-matter dominated dwarf galaxies to orbit the Milky Way (e.g., Martin et al. 2007; Simon & Geha 2007; Geha et al. 2009; Kirby et al. Such systems are particularly valuable to 2013a). both understand the faint-end of galaxy formation (e.g., Brown et al. 2014) and hunt for dark matter annihilation signals as their properties are not expected to be strongly impacted by baryonic processes (e.g., Bonnivard et al.

nicolas.martin@astro.unistra.fr

¹Observatoire astronomique de Strasbourg, Université de Strasbourg, CNRS, UMR 7550, 11 rue de l'Université, F-67000 Strasbourg, France 2015).

However, without spectroscopic observations, assessing the nature of such stellar systems is rendered difficult by the apparent merging of the globular cluster and dwarf galaxy realms at the faint end. Although this effect is likely due in part by surface brightness limits in the current searches that translate to only faint and small stellar systems being bright enough to overcome detection limits (Koposov et al. 2007; Walsh et al. 2009; Drlica-Wagner et al. 2015), it remains that disentangling currently observed globular clusters from dwarf galaxies can be challenging. Two such examples, Draco II (Dra II) and Sagittarius II, are shown in our recent presentation of three faint systems found in the Pan-STARRS1 3π survey (Laevens et al. 2015). With a total magnitude of $M_V = -2.9 \pm 0.8$ (or $L_{\odot} = 10^{3.1\pm0.3}$) and a half-light radius of only $r_h = 19^{+8}_{-6}$ pc, Dra II is one such ambiguous system whose properties are similar to those of dwarf galaxy Segue 1 (Geha et al. 2009; Simon et al. 2011), but whose size is smaller than any confirmed dwarf galaxy.

In this letter, we analyze the first spectroscopic observations of Dra II with the DEIMOS multi-object spectrograph on Keck II (Faber et al. 2003). The measured velocities confirm that Dra II is a Milky Way satellite and show a marginally resolved velocity dispersion that hints at a dark-matter dominated system. The metallicity properties of the system further hint that Dra II is likely a dwarf galaxy. We present our observations and data in Section 2, perform the analysis of the data set in Section 3, and conclude in Section 4.

2. OBSERVATIONS AND DATA

One DEIMOS mask was observed on the night of July 17, 2015, placed close to the center of Dra II in such a

 ² Max-Planck-Institut für Astronomie, Königstuhl 17, D 69117 Heidelberg, Germany
 ³ Astronomy Department Vale University New Haven CT

³ Astronomy Department, Yale University, New Haven, CT 06520

⁴ Department of Astronomy, University of Michigan, 500 Church St., Ann Arbor, MI 48109, USA

 $^{^5}$ Institute for Astronomy, University of Edinburgh, Royal Observatory, Blackford Hill, Edinburgh EH9 3HJ, UK

⁶ Institute for Astronomy, University of Hawaii at Manoa, Honolulu, HI 96822, USA

way to optimize the number of high-priority bright candidate members. The priorities were set as both a function of spatial location (higher priority towards the center of the system) and location in the color-magnitude diagram (CMD). All targets are selected using the PS1 photometry and higher priorities are given to potential mainsequence (MS), main-sequence turn off (MSTO) and redgiant-branch (RGB) stars selected to follow an isochrone that best reproduces the CMD features of Dra II.

Observations were taken following our usual routine (e.g., Martin et al. 2014) for a total of 3,600s, split into three 1,200s sub-exposures. We further observed NeAr-KrXe calibrations through the slit mask after the science frames at the same location on sky. The chosen grating has 1200 lines/mm and covers the wavelength range 6600–9400 Å, with a spectral resolution of ~ 0.33 Å per pixel.

We process the raw spectra through our own pipeline that we developed over the years to specifically handle DEIMOS data. The details of the pipeline, which focuses on the Calcium triplet region, are given by Ibata et al. (2011), to which we add another calibration step using

the Fraunhofer A band in the range 7595–7630 Å in order to perform small telluric corrections (Martin et al. 2014).

For a cold stellar system like Dra II, it is particularly important to assess the level of systematics on the measured velocity uncertainties. DEIMOS is known to yield a small level of systematics that cannot be entirely explained from properly tracking the sources of noise in the spectra. These systematics are likely due to minute misalignments of stars in the slits and can only be constrained through repeat measurements of observations and/or a comparison with reference radial velocities. Ibata et al. (2011) conducted such a comparison for high signal-to-noise DEIMOS spectra of the NGC 2419 globular cluster, processed through our pipeline, and compared to more accurate HIRES observations of 7 stars. That analysis yielded an uncertainty floor of $2.25 \,\mathrm{km \, s^{-1}}$. which we add in quadrature to the velocity uncertainties measured from the spectra⁷

After culling stars with low signal-to-noise (S/N < 3 per pixel) and velocity uncertainties higher than 15 km s^{-1} , we converge on a final sample of 34 stars with good radial velocity measurements. The properties of these 34 stars are listed in Table 1.

All velocities given in this letter are heliocentric radial velocities, except when indicated otherwise.

3. RESULTS

3.1. Velocities

The location of the 34 sample stars in the Dra II CMD and on the sky is displayed in Figure 1, color-coded by

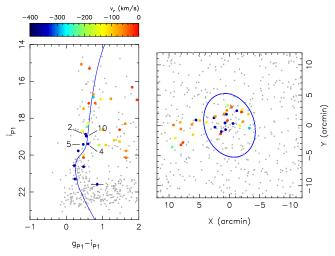


Figure 1. Left: PS1 CMD of stars within $3r_h$ of the center of Dra II. Stars in our spectroscopic sample are color-coded by their heliocentric velocities while stars without spectroscopy are shown in gray. The error bars represent the photometric uncertainties for the stars with velocities. The 9 Dra II member stars appear as dark blue. The blue line is an isochrone with the properties assigned to the stellar system by Laevens et al. (2015, 13 Gyr, [Fe/H] = -2.2, m-M = 16.9). The 4 member stars whose spectra are displayed in Figure 4 are labeled. Right: Distribution of PS1 stars in the region of Dra II. Color-coding is the same as in the left-hand panel. The blue ellipse delineates the region within $2r_h$ of the system's center.

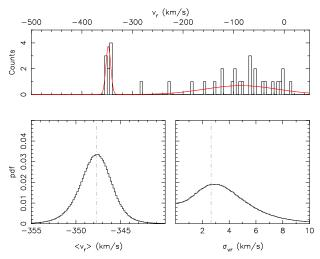


Figure 2. Top: Heliocentric velocity distribution of the spectroscopic sample. The cold velocity peak at $v_r \sim -350 \,\mathrm{km \, s^{-1}}$ is produced by Dra II stars. The red line displays the best fit to the velocity distribution, convolved by the median velocity uncertainty. *Bottom:* Probability distribution functions of the two fit parameters relevant to Dra II: the systemic velocity of the satellite (left) and its velocity dispersion (right). The gray dashed lines indicate the mode of the distributions.

their heliocentric velocities. Already, one can note a subsample of stars that track the CMD features of Dra II at large negative velocities. This is confirmed by the velocity distribution of the whole sample, presented in the top panel of Figure 2, that clearly exhibits a cold velocity peak near $v_r \sim -350 \,\mathrm{km \, s^{-1}}$, within the expected range for a Milky Way satellite. The 9 stars that compose the velocity peak are those overlaid in dark blue in Figure 1. All 9 stars are quite faint and belong to the

 $^{^7}$ We favor the uncertainty floor of Ibata et al. (2011) over the one we measured in Martin et al. (2014, $3.4\pm0.5\,{\rm km\,s^{-1}}$) as this latter measurement was performed on a sample of RGB stars near the tip of the RGB. Such stars are known to suffer from 'jitter' in their atmosphere, which produces velocity differences of up to a few ${\rm km\,s^{-1}}$ for repeat measurements (e.g., Carney et al. 2008). It is therefore very likely that the Martin et al. (2014) uncertainty floor is inflated by this effect and not adequate for the MSTO and faint RGB stars we observe in Dra II. It should also be noted that the Ibata et al. (2017), despite stemming from different data sets and reduction pipelines.

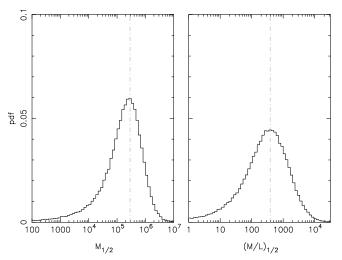


Figure 3. Probability distribution functions of the dynamical mass of Dra II within its 3-dimensional half-light radius $(M_{1/2}; \text{left})$ and of its mass-to-light ratio within the same radius $((M/L)_{1/2})$. The gray dashed lines indicate the mode of the distributions.

stellar system's MS, MSTO, or low RGB. The isochrone of an old (13 Gyr) and metal-poor ([Fe/H] = -2.2) stellar population at the distance of Dra II ($m - M \sim 16.9$; Laevens et al. 2015) is shown for comparison.

Despite out selection of a large number of potential (brighter) RGB stars, we did not uncover a single star with $i_{\rm P1} < 18.5$ in Dra II. On the other hand, the member stars are, as expected, located towards the center of the system. All but one member star lies in the ellipse delimiting the region within $2r_h$.

We fit the velocity distribution by a model composed of the sum of 2 Gaussian functions representing the Dra II signal and the MW foreground contamination. Following the probability framework presented in Martin et al. (2014), which takes the individual velocity uncertainties into account, yields the Dra II systemic velocity, $\langle v_r \rangle = -347.6^{+1.7}_{-1.8} \,\mathrm{km \, s^{-1}}$ or $\langle v_{r,\mathrm{gsr}} \rangle \simeq -180 \,\mathrm{km \, s^{-1}}$, and its velocity dispersion, $\sigma_{vr} = 2.9 \pm 2.1 \,\mathrm{km \, s^{-1}}$. The probability distribution functions are also shown in Figure 2 for these two parameters. The set of parameters that maximizes the likelihood function is used to build the velocity model, which can be seen in the top panel of the figure after convolution by the median uncertainty. It compares very favorably with the velocity distribution.

One may question the membership of the faintest star in the sample, star 25, as it is rather red compared to the isochrone shown in the left-hand panel of Figure 1. It happens to also be the outermost star with a high membership probability, appearing as the only dark blue data point beyond the $2r_h$ ellipse in the right-hand panel of Figure 1. However, the faint magnitude of this star translates into a large velocity uncertainty (5.7 km s⁻¹) and, consequently, keeping or removing it from the sample of members does not impact the inference on the velocity properties of Dra II.

Although our contraints on the velocity dispersion are weak, it is marginally resolved and close to values measured for faint MW dwarf galaxies such as Segue 1 (Simon et al. 2011, $3.9 \pm 0.8 \,\mathrm{km \, s^{-1}}$). Using equation (1) of Wolf et al. (2010), we can estimate the mass within the 3-dimensional half-light radius, $M_{1/2}$, via the halflight radius r_h : $M_{1/2} \simeq 930 r_h \sigma_{vr}^2 \,\mathrm{M}_{\odot}$. Randomly drawing values from the pdfs of σ_{vr} from above and r_h from Laevens et al. (2015) yields $\log_{10} \left(M_{1/2} \right) = 5.5^{+0.4}_{-0.6}$ and $\log_{10} \left((M/L)_{1/2} \right) = 2.7^{+0.5}_{-0.8}$, in Solar units (Figure 3). If Dra II were a stellar system in equilibrium and bina-

If Dra II were a stellar system in equilibrium and binaries had no impact, one would expect a velocity dispersion of order $\sim 0.3 \,\mathrm{km}\,\mathrm{s}^{-1}$. Therefore, even though we cannot rule out that the large dynamical mass we measure could be a statistical fluctuation, we find marginal evidence that Dra II is hotter than would be implied solely by its baryonic content, hinting that it could be a dark-matter dominated dwarf galaxy. However, more velocities are required to strengthen the velocity dispersion measurement and, in particular, assess the impact of binary stars (McConnachie & Côté 2010; Simon et al. 2011).

Unrelated to Dra II member stars, we note passing that the distribution of MW foreground contaminants tends to favor negative velocities. In particular, 2 stars have velocities below $-220 \,\mathrm{km}\,\mathrm{s}^{-1}$, which is quite unexpected (a 3σ deviation from expectations) and could point towards the presence of MW halo stellar substructure along the line of sight.

3.2. Metallicities

The absence of bright RGB stars among the 9 Dra II member stars limits our ability to accurately measure the metallicity of the system. However, we note that the high S/N member stars exhibit particularly weak Ca triplet lines, which implies a very low [Fe/H] metallicity. In Figure 4, we compare the spectra of Dra II member stars 2, 10, 4 and 5 (the 4 stars with the highest S/N) with the spectrum of a star that belongs to NGC 2419 ([Fe/H] = -2.1; Cohen et al. 2010), observed by Ibata et al. (2011) with the same instrumental set up. The brightest 4 Dra II member stars all show weaker lines than the selected stars from the metal-poor NGC 2419. In fact, the Ca triplet lines of stars 10, 4, and 5 are barely distinguishable from the noise in the spectra, despite 10 < S/N < 15.

At this stage, a word of caution is necessary as the NGC 2419 star is significantly brighter $(M_i = -0.6)$ than the Dra II stars $(M_i \simeq +2.0)$. As such, it is expected that the CaT lines of the Dra II stars should be less pronounced for the same overall metallicity. In addition, the Starkenburg et al. (2010) relation between the equivalent widths of theses lines and the metallicity of their stars has not been calibrated fainter than the horizontal branch $(M_i \simeq 0.9)$ so we are loath to blindly use this relation to quote [Fe/H] values for these stars. However, Leaman et al. (2013) has demonstrated in the case of the metal-poor globular cluster NGC 7078 that the Starkenburg et al. (2010) relation is consistent with observations down to at least ~ 2 magnitudes below the horizontal branch. Figure 1 of the Leaman et al. paper shows that the CaT equivalent width⁸ difference between the similarly metal-poor NGC 2419 star (2.53 ± 0.17) and

 $^{^{8}}$ In the following, CaT equivalent widths and their uncertainties are estimated by fitting Gaussian functions to the first and second Ca lines. These are then combined into a reduced equivalent widths by summing them with weights 1.5 and 1.0 (Starkenburg et al. 2010).

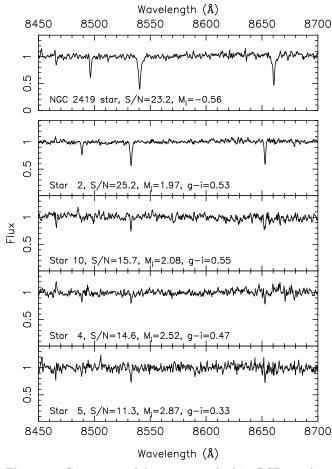


Figure 4. Comparison of the spectrum of a faint RGB star from NGC 2419 (top), taken from the Ibata et al. (2011) sample, with the spectra of the 4 Dra II member stars with the highest S/N (bottom four panels). The spectra are smoothed with a 3-pixel boxcar kernel. The wavelengths coverage shown includes the Ca triplet lines, clearly visible in the spectrum of the NGC 2419 star and weaker in star 2 of the Dra II. These three strong lines are almost buried in the noise of the other 3 spectra. Stars 2 and 10 display different line depths, despite having similar colors and magnitudes, implying a metallicity dispersion in the system.

star 2 from Dra II (1.46 ± 0.18) is likely driven mainly by the change of log g along the RGB and that this star is at least as metal-poor as NGC 2419. It further implies that star 10, with a CaT equivalent width of only 0.53 ± 0.19 is significantly more metal-poor than NGC 2419.

Furthermore, the stark difference between the spectra of stars 2 and 10, which must have very similar stellar parameters as they are confirmed Dra II member stars with almost identical color and magnitude ((0.53,18.87) and (0.55,18.98)), implies that these two member stars have significantly different metallicities (a 4.5σ difference in the equivalent width measurements). Therefore, we are left to conclude that Dra II is not only a metal-poor system, but also has a metallicity dispersion. Going further and estimating tentative metallicity values for stars 2 and 10 from their CaT equivalent widths via equation (A.1) of Starkenburg et al. (2010) for I-band magnitudes ⁹ yields [Fe/H] = -2.3 ± 0.1 and $-3.5^{+0.5}_{-0.8}$, respectively.

 9 These I-band magnitudes are inferred from $i_{\rm P1}$ via the Tonry et al. (2012) color equations

Taking the luminosity-metallicity relation of Kirby et al. (2013b) at face value, one would expect [Fe/H] ~ -2.6 for a system of Dra II's overall luminosity, which is compatible with our findings. In addition, only dwarf galaxies exhibit metallicity dispersions at these magnitudes (Willman & Strader 2012). Therefore, the low metallicity and the metallicity dispersion implied by our analysis lead us to conclude that, independently of the kinematics, Dra II is likely a dwarf galaxy and not a globular cluster.

4. CONCLUSIONS

In this letter, we performed a first spectroscopic study of the Dra II stellar system recently discovered in the Pan-STARRS1 3π survey. We confirm that, with a systemic velocity of $\langle v_{r,\rm gsr} \rangle \simeq -180 \,\rm km \, s^{-1}$ it is indeed a satellite of the Milky Way. We then proceed to present three pieces of evidence that hint that this stellar system is a faint and compact dwarf galaxy and not a globular cluster:

- 1. The velocity dispersion of Dra II is marginally resolved at $\sigma_{vr} = 2.9 \pm 2.1 \,\mathrm{km}\,\mathrm{s}^{-1}$. Combined with the size of the system, it yields a high mass-to-light ratio within the 3-dimensional half-light radius, $\log\left((M/L)_{1/2}\right) = 2.7^{+0.5}_{-0.8}$, that is hard to reconcile with a baryonic system in equilibirum.
- 2. The Calcium triplet lines of Dra II member stars imply that the system is more metal-poor than the NGC 2419 globular cluster, i.e. [Fe/H] < -2.1. The quasi-absence of CaT lines in some of the member stars implies that the systematic metallicity of the system could be significantly more metalpoor than this, as expected from the dwarf galaxies' luminosity-metallicity relation.
- 3. Two Dra II member stars with similar colors and magnitudes have significantly different equivalent widths (a 4.5σ difference), which imply a metallicity dispersion in Dra II. Such a property is unheard of for globular clusters at these overall magnitudes but is expected in dwarf galaxies.

If any of these arguments could appear weak taken in isolation, their combination strongly implies the dwarfgalaxy nature of Dra II. As such, it would be among the faintest, most compact, and closest dwarf galaxies $(r_h = 19^{+8}_{-6} \text{ pc}, L_V = 10^{3.1\pm0.3} \text{ L}_{\odot}, \text{ and } D_{\text{Helio}} \sim 20 \text{ kpc})$ and a target of choice for both the study of the faint end of galaxy formation and for searches of indirect dark-matter detections. We however wish to emphasize that this conclusion needs to first be robustly confirmed through the spectroscopic observation of other Dra II member stars over regions of the system we did not cover in this initial study, by going deeper into the main sequence of the stellar system, and/or by obtaining higher resolution spectra of the confirmed member stars. In particular, the detection of some Dra II RGB stars and their analysis would be invaluable to strengthen our conclusions.

We wish to thank Else Starkenburg for discussions regarding her calibration of the RGB equivalentwidth-metallicity relation. B.P.M.L. acknowledges

 Table 1

 Properties of observed stars meeting the quality criteria

#	RA (ICRS)	Dec (ICRS)	$g_{\rm P1}$	$\delta_{g_{\mathrm{P1}}}$	$i_{\rm P1}$	$\delta_{i_{\rm P1}}$	$v_r \; (\mathrm{km}\mathrm{s}^{-1})$	$\delta_{vr} \; (\mathrm{km}\mathrm{s}^{-1})$	S/N (per pixel)	Member?	Tentative [Fe/H]
1	238.3453674	64.5739746	19.139	0.009	18.684	0.007	-123.7	2.4	25.4	Ν	
2	238.2920837	64.5601120	19.397	0.012	18.865	0.006	-344.1	2.4	25.2	Υ	-2.3 ± 0.1
3	238.2310028	64.5967789	17.811	0.006	17.190	0.004	-3.9	2.3	53.8	Ν	
4	238.2274933	64.5717239	19.888	0.015	19.419	0.010	-349.8	3.0	14.6	Υ	
5	238.2233734	64.5534134	20.101	0.019	19.771	0.013	-354.4	3.3	11.3	Υ	
6	238.2153320	64.6064758	15.487	0.003	15.071	0.003	-55.2	2.2	69.4	Ν	
7	238.2096710	64.6198349	20.352	0.031	19.454	0.011	-183.6	4.9	8.1	Ν	
8	238.1847992	64.6154175	17.977	0.006	17.179	0.003	-36.4	2.4	43.8	Ν	
9	238.1757050	64.5701370	19.994	0.021	19.391	0.010	-343.1	3.0	12.3	Υ	
10	238.1514130	64.6053925	19.528	0.014	18.975	0.007	-346.7	3.0	15.7	Υ	$-3.5^{+0.5}_{-0.8}$
11	238.1316223	64.5645523	18.882	0.008	18.274	0.005	-135.6	2.3	27.3	Ν	
12	238.1148682	64.6088638	17.916	0.006	16.969	0.003	-122.3	2.3	58.6	Ν	
13	238.1112518	64.5757751	17.459	0.005	16.705	0.003	-68.7	2.3	52.5	Ν	
14	238.0767517	64.5960846	20.510	0.032	19.190	0.017	-95.5	3.2	11.5	Ν	
15	238.0709229	64.5575027	17.602	0.005	16.856	0.003	-281.5	2.3	55.6	Ν	
16	238.5662842	64.5052795	19.038	0.009	18.468	0.005	-227.4	2.4	22.4	Ν	
17	238.5580902	64.5661392	21.795	0.079	20.145	0.015	-44.2	3.4	10.6	Ν	
18	238.5460358	64.5298080	20.464	0.031	19.986	0.015	-159.3	4.1	8.1	Ν	
19	238.5143738	64.5734711	17.957	0.007	17.481	0.004	-81.2	2.3	39.5	Ν	
20	238.5104980	64.5553360	19.924	0.017	18.300	0.005	-56.4	2.4	32.5	Ν	
21	238.5098267	64.5115814	15.939	0.005	15.297	0.003	-24.8	2.2	63.3	Ν	
22	238.4972992	64.5178299	18.134	0.006	16.318	0.002	-11.8	2.2	57.2	Ν	
23	238.4397430	64.5676422	18.177	0.008	16.947	0.003	-65.2	2.3	50.8	Ν	
24	238.4327087	64.5393295	20.737	0.035	19.264	0.009	-103.0	2.5	19.6	Ν	
25	238.4129944	64.5798874	22.436	0.149	21.583	0.081	-354.3	5.7	3.4	Υ	
26	238.3889160	64.5784988	20.544	0.031	19.453	0.009	-99.6	2.5	16.5	Ν	
27	238.2976685	64.5859756	21.108	0.056	20.632	0.025	-354.8	7.5	5.3	Υ	
28	238.2884216	64.5899429	21.424	0.078	19.774	0.013	-65.2	2.7	13.4	Ν	
29	238.2546234	64.5418854	20.605	0.026	20.130	0.017	10.1	3.3	8.4	Ν	
30	238.2506714	64.5479965	21.535	0.063	21.295	0.044	-344.7	7.0	3.2	Y	
31	238.2260895	64.5978851	19.629	0.016	18.627	0.007	-86.0	2.4	27.0	Ν	
32	238.2179565	64.5957489	20.789	0.050	20.569	0.024	-343.0	7.3	3.8	Υ	
33	238.2109985	64.5784760	20.096	0.024	18.626	0.006	-5.4	2.4	25.8	Ν	
34	238.1220856	64.6019974	18.954	0.008	17.005	0.003	-1.9	2.3	53.1	Ν	

funding through a 2012 Strasbourg IDEX (Initiative d'Excellence) grant, awarded by the University of Strasbourg. N.F.M. and B.P.M.L. gratefully acknowledge the CNRS for support through PICS project PICS06183. H.-W.R. acknowledges support by the DFG through the SFB 881 (A3).

The data presented herein were obtained at the W.M. Keck Observatory, which is operated as a scientific partnership among the California Institute of Technology, the University of California and the National Aeronautics and Space Administration. The Observatory was made possible by the generous financial support of the W.M. Keck Foundation. The authors wish to recognize and acknowledge the very significant cultural role and reverence that the summit of Mauna Kea has always had within the indigenous Hawaiian community. We are most fortunate to have the opportunity to conduct observations from this mountain.

The Pan-STARRS1 Surveys (PS1) have been made possible through contributions by the Institute for Astronomy, the University of Hawaii, the Pan-STARRS Project Office, the Max-Planck Society and its participating institutes, the Max Planck Institute for Astronomy, Heidelberg and the Max Planck Institute for Extraterrestrial Physics, Garching, The Johns Hopkins University, Durham University, the University of Edinburgh, the Queen's University Belfast, the Harvard-Smithsonian Center for Astrophysics, the Las Cumbres Observatory Global Telescope Network Incorporated, the National Central University of Taiwan, the Space Telescope Science Institute, and the National Aeronautics and Space Administration under Grant No. NNX08AR22G issued through the Planetary Science Division of the NASA Science Mission Directorate, the National Science Foundation Grant No. AST-1238877, the University of Maryland, Eotvos Lorand University (ELTE), and the Los Alamos National Laboratory.

REFERENCES

- Bechtol, K., Drlica-Wagner, A., Balbinot, E., Pieres, A., Simon, J. D., Yanny, B., Santiago, B., Wechsler, R. H., Frieman, J., Walker, A. R., Williams, P., Rozo, E., Rykoff, E. S., Queiroz, A., Luque, E., Benoit-Levy, A., Bernstein, R. A., Tucker, D., Sevilla, I., Gruendl, R. A., da Costa, L. N., Fausti Neto, A., Maia, M. A. G., Abbott, T., Allam, S., Armstrong, R., Bauer, A. H., Bernstein, G. M., Bertin, E., Brooks, D., Buckley-Geer, E., Burke, D. L., Carnero Rosell, A., Castander, F. J., D'Andrea, C. B., DePoy, D. L., Desai, S., Diehl, H. T., Eifler, T. F., Estrada, J., Evrard, A. E., Fernandez, E., Finley, D. A., Flaugher, B., Gaztanaga, E., Gerdes, D., Girardi, L., Gladders, M., Gruen, D., Gutierrez, G., Hao, J., Honscheid, K., Jain, B., James, D., Kent, S., Kron, R., Kuehn, K., Kuropatkin, N., Lahav, O., Li, T. S., Lin, H., Makler, M., March, M., Marshall, J., Martini, P., Merritt, K. W., Miller, C., Miquel, R., Mohr, J., Neilsen, E., Nichol, R., Nord, B., Ogando, R., Peoples, J., Petravick, D., Plazas, A. A., Romer, A. K., Roodman, A., Sako, M., Sanchez, E., Scarpine, V., Schubnell, M., Smith, R. C., Soares-Santos, M., Sobreira, F., Suchyta, E., Swanson, M. E. C., Tarle, G., Thaler, J., Thomas, D., Wester, W., & Zuntz, J. 2015, ArXiv e-prints, arXiv:1503.02584
- Belokurov, V., Zucker, D. B., Evans, N. W., Kleyna, J. T., Koposov, S., Hodgkin, S. T., Irwin, M. J., Gilmore, G.,
 Wilkinson, M. I., Fellhauer, M., Bramich, D. M., Hewett, P. C., Vidrih, S., De Jong, J. T. A., Smith, J. A., Rix, H.-W., Bell, E. F., Wyse, R. F. G., Newberg, H. J., Mayeur, P. A., Yanny, B., Rockosi, C. M., Gnedin, O. Y., Schneider, D. P., Beers, T. C., Barentine, J. C., Brewington, H., Brinkmann, J., Harvanek, M., Kleinman, S. J., Krzesinski, J., Long, D., Nitta, A., & Snedden, S. A. 2007, ApJ, 654, 897
- Bonnivard, V., Combet, C., Daniel, M., Funk, S., Geringer-Sameth, A., Hinton, J. A., Maurin, D., Read, J. I., Sarkar, S., Walker, M. G., & Wilkinson, M. I. 2015, MNRAS, 453, 849
- Brown, T. M., Tumlinson, J., Geha, M., Simon, J. D., Vargas, L. C., VandenBerg, D. A., Kirby, E. N., Kalirai, J. S., Avila, R. J., Gennaro, M., Ferguson, H. C., Muñoz, R. R., Guhathakurta, P., & Renzini, A. 2014, ApJ, 796, 91
- Carney, B. W., Latham, D. W., Stefanik, R. P., & Laird, J. B. 2008, AJ, 135, 196
- Cohen, J. G., Kirby, E. N., Simon, J. D., & Geha, M. 2010, ApJ, 725, 288
- Drlica-Wagner, A., Bechtol, K., Rykoff, E. S., Luque, E., Queiroz, A., Mao, Y.-Y., Wechsler, R. H., Simon, J. D., Santiago, B., Yanny, B., Balbinot, E., Dodelson, S., Fausti Neto, A., James, D. J., Li, T. S., Maia, M. A. G., Marshall, J. L., Pieres, A., Stringer, K., Walker, A. R., Abbott, T. M. C., Abdalla, F. B., Allam, S., Benoit-Levy, A., Bernstein, G. M., Bertin, E., Brooks, D., Buckley-Geer, E., Burke, D. L., Carnero Rosell, A., Carrasco Kind, M., Carretero, J., Crocce, M., da Costa, L. N., Desai, S., Diehl, H. T., Dietrich, J. P., Doel, P., Eifler, T. F., Evrard, A. E., Finley, D. A., Fosalba, P., Frieman, J., Gaztanaga, E., Gerdes, D. W., Gruen, D., Gruendl, R. A., Gutierrez, G., Honscheid, K., Kuehn, K., Kuropatkin, N., Lahav, O., Martini, P., Miquel, R., Nord, B., Ogando, R., Plazas, A. A., Reil, K., Roodman, A., Sako, M., Sanchez, E., Scarpine, V., Schubnell, M., Sevilla-Noarbe, I., Smith, R. C., Soares-Santos, M., Sobreira, F., Suchyta, E., Swanson, M. E. C., Tarle, G., Tucker, D., Vikram, V., Wester, W., Zhang, Y., & Zuntz, J. 2015, ArXiv e-prints

- Faber, S. M., Phillips, A. C., Kibrick, R. I., Alcott, B., Allen,
 S. L., Burrous, J., Cantrall, T., Clarke, D., Coil, A. L., Cowley,
 D. J., Davis, M., Deich, W. T. S., Dietsch, K., Gilmore, D. K.,
 Harper, C. A., Hilyard, D. F., Lewis, J. P., McVeigh, M.,
 Newman, J., Osborne, J., Schiavon, R., Stover, R. J., Tucker,
 D., Wallace, V., Wei, M., Wirth, G., & Wright, C. A. 2003, in
 Society of Photo-Optical Instrumentation Engineers (SPIE)
 Conference Series, Vol. 4841, Instrument Design and
 Performance for Optical/Infrared Ground-based Telescopes, ed.
 M. Iye & A. F. M. Moorwood, 1657–1669
- Geha, M., Willman, B., Simon, J. D., Strigari, L. E., Kirby, E. N., Law, D. R., & Strader, J. 2009, ApJ, 692, 1464
- Ibata, R., Sollima, A., Nipoti, C., Bellazzini, M., Chapman, S. C., & Dalessandro, E. 2011, ApJ, 738, 186
- Kirby, E. N., Boylan-Kolchin, M., Cohen, J. G., Geha, M., Bullock, J. S., & Kaplinghat, M. 2013a, ApJ, 770, 16
- Kirby, E. N., Cohen, J. G., Guhathakurta, P., Cheng, L., Bullock, J. S., & Gallazzi, A. 2013b, ApJ, 779, 102
- Kirby, E. N., Simon, J. D., & Cohen, J. G. 2015, ArXiv e-prints
- Koposov, S., de Jong, J. T. A., Belokurov, V., Rix, H.-W.,
 Zucker, D. B., Evans, N. W., Gilmore, G., Irwin, M. J., & Bell,
 E. F. 2007, ApJ, 669, 337
- Laevens, B. P. M., Martin, N. F., Bernard, E. J., Schlafly, E. F., Sesar, B., Rix, H.-W., Bell, E. F., Ferguson, A. M. N., Slater, C. T., Sweeney, W. E., Wyse, R. F. G., Huxor, A. P., Burgett, W. S., Chambers, K. C., Draper, P. W., Magnier, E. A., Metcalfe, N., Tonry, J. L., Wainscoat, R. J., & Waters, C. 2015, ArXiv e-prints
- Leaman, R., Venn, K. A., Brooks, A. M., Battaglia, G., Cole, A. A., Ibata, R. A., Irwin, M. J., McConnachie, A. W., Mendel, J. T., Starkenburg, E., & Tolstov, E. 2013, ApJ, 767, 131
- J. T., Starkenburg, E., & Tolstoy, E. 2013, ApJ, 767, 131 Martin, N. F., Chambers, K. C., Collins, M. L. M., Ibata, R. A., Rich, R. M., Bell, E. F., Bernard, E. J., Ferguson, A. M. N., Flewelling, H., Kaiser, N., Magnier, E. A., Tonry, J. L., & Wainscoat, R. J. 2014, ApJ, 793, L14
- Martin, N. F., de Jong, J. T. A., & Rix, H.-W. 2008, ApJ, 684, 1075
- Martin, N. F., Ibata, R. A., Chapman, S. C., Irwin, M., & Lewis, G. F. 2007, MNRAS, 380, 281
- McConnachie, A. W., & Côté, P. 2010, ApJ, 722, L209
- Simon, J. D., & Geha, M. 2007, ApJ, 670, 313
- Simon, J. D., Geha, M., Minor, Q. E., Martinez, G. D., Kirby, E. N., Bullock, J. S., Kaplinghat, M., Strigari, L. E., Willman, B., Choi, P. I., Tollerud, E. J., & Wolf, J. 2011, ApJ, 733, 46
- Starkenburg, E., Hill, V., Tolstoy, E., González Hernández, J. I., Irwin, M., Helmi, A., Battaglia, G., Jablonka, P., Tafelmeyer, M., Shetrone, M., Venn, K., & de Boer, T. 2010, A&A, 513, A34
- Tonry, J. L., Stubbs, C. W., Lykke, K. R., Doherty, P., Shivvers, I. S., Burgett, W. S., Chambers, K. C., Hodapp, K. W., Kaiser, N., Kudritzki, R.-P., Magnier, E. A., Morgan, J. S., Price, P. A., & Wainscoat, R. J. 2012, ApJ, 750, 99
- Walsh, S. M., Willman, B., & Jerjen, H. 2009, AJ, 137, 450
- Willman, B., Blanton, M. R., West, A. A., Dalcanton, J. J., Hogg, D. W., Schneider, D. P., Wherry, N., Yanny, B., & Brinkmann, J. 2005, AJ, 129, 2692
- Willman, B., & Strader, J. 2012, AJ, 144, 76
- Wolf, J., Martinez, G. D., Bullock, J. S., Kaplinghat, M., Geha, M., Muñoz, R. R., Simon, J. D., & Avedo, F. F. 2010, MNRAS, 406, 1220