

Blocking transport resonances via Kondo many-body entanglement in quantum dots

Michael Niklas,¹ Sergey Smirnov,¹ Davide Mantelli,¹ Magdalena Margańska,¹ Ngoc-Viet Nguyen,² Wolfgang Wernsdorfer,² Jean-Pierre Cleuziou,^{2,3} and Milena Grifoni*¹

¹*Institute for Theoretical Physics, University of Regensburg, 93040 Regensburg, Germany*

²*Institut Néel, CNRS and Université Grenoble Alpes, 38042 Grenoble, France*

³*CEA and Université Grenoble Alpes, INAC-SPSMS, 38054 Grenoble, France*

(Dated: June 21, 2021)

Many-body entanglement is at the heart of the Kondo effect, which has its hallmark in quantum dots as a zero-bias conductance peak at low temperatures. It signals the emergence of a conducting singlet state formed by a localized dot degree of freedom and conduction electrons. Carbon nanotubes offer the possibility to study the emergence of the Kondo entanglement by tuning many-body correlations with a gate voltage. Here we show an undiscovered side of Kondo correlations, which counterintuitively tend to block conduction channels: inelastic cotunneling lines in the magnetospectrum of a carbon nanotube strikingly disappear when tuning the gate voltage. Considering the global $SU(2) \otimes SU(2)$ symmetry of a nanotube coupled to leads, we find that only resonances involving flips of the Kramers pseudospins, associated to this symmetry, are observed at temperatures and voltages below the corresponding Kondo scale. Our results demonstrate the robust formation of entangled many-body states with no net pseudospin.

The ubiquity of Kondo resonances in quantum dots relies on the fact that their occurrence requires only the presence of degenerate dot states, whose degeneracy is associated to degrees of freedom which are conserved during the tunneling onto and out of the dot [1]. Finite magnetic fields can be used to break time-reversal symmetry related degeneracies and unravel the deep nature of the Kondo state by tracking the magnetic field evolution of split Kondo peaks [2–11]. In a recent work [12], the striking report was made that specific transport resonances were not observable in nonlinear magnetoconductance measurements of split Kondo peaks in carbon nanotubes (CNTs), despite being expected from theoretical predictions [13–15]. Even more intriguing is that those resonances were recorded in inelastic cotunneling measurements in the weak coupling regime [16]. Because in [12] no comparative measurement for the weak-coupling regime was reported, the missing of resonances could not be unambiguously interpreted as a signature of the Kondo effect. From a closer inspection of other experimental reports for the Kondo regime [5, 7, 10, 17], we notice that the absence of some resonances seems systematic.

In the following we study the low-temperature nonlinear electron transport in a very clean CNT quantum dot [18]. By simply sweeping a gate voltage [8, 19], we could tune the same CNT device from a weak coupling regime, where Coulomb diamonds and inelastic cotunneling are observed, to a Kondo regime with strong many-body correlations to the leads. Then, using nonlinear magnetospectroscopy, transport resonances have been measured. The two regimes have been described using accurate transport calculations based on perturbative and nonperturbative approaches in the coupling, respectively. The missing resonances in the Kondo regime have been clearly identified, and their suppression fully taken into account by the transport theory. Accounting for both spin and orbital degrees of freedom, we discuss a global $SU(2) \otimes SU(2)$ symmetry related to the presence

of two Kramers pairs in realistic carbon nanotube devices with spin-orbit coupling (SOC) [20–23] and valley mixing [16, 21, 24–26]. In virtue of an effective exchange interaction, virtual transitions which flip the Kramers pseudospins yield low-energy many-body singlet states with net zero Kramers pseudospin. This result in turn reveals that the transport resonances suppressed in the deep Kondo regime are associated to virtual processes which do not flip the Kramers pseudospin.

Results

Measurement and modelling of transport regimes. The device under study consists of a semiconducting CNT, grown *in-situ* on top of two platinum contacts, used as normal metal source and drain leads. Details of the device fabrication were reported previously [17] (see also the Methods). The CNT junction is suspended over an electrostatic gate and can be modelled as a single semiconducting quantum dot of size imposed by the contact separation (≈ 200 nm). All the measurements were performed at a mixing chamber temperature of about $T_{\text{exp}} = 30$ mK, which sets a lower bound to the actual electronic temperature. The set-up includes the possibility to fully rotate an in-plane magnetic field up to 1.5 T.

The CNT level spectrum is depicted in Figs. 1a and 1b. Transverse bands, represented by the coloured hyperbolae in Fig. 1a, emerge from the graphene Dirac cones as a consequence of the quantization of the transverse momentum k_{\perp} . Bound states (bullets) are due to the quantization of the longitudinal momentum k_{\parallel} . Four-fold spin-valley degeneracy yields the exotic spin plus orbital $SU(4)$ Kondo effect [5, 6, 8, 13, 17, 27, 28]. The SOC removes the spin degeneracy of the transverse bands in the same valley (red and blue hyperbolae), and hence the $SU(4)$ symmetry [6, 10, 12, 14, 15, 17, 28, 29]. Due to

time reversal symmetry, for each k_{\parallel} a quartet of states consisting of two Kramers pairs splitted by the energy $\Delta = \Delta_{\text{SO}}$ arises. When also valley mixing is present, with the energy scale Δ_{KK} , orbital states are formed which are superpositions of valley states. A quartet now consists of two Kramers doublets at energies $\varepsilon_{\text{d}} = \pm\Delta/2$, with $\Delta = \sqrt{\Delta_{\text{SO}}^2 + \Delta_{\text{KK}}^2}$, see Fig. 1b.

By sweeping the gate voltage, the chemical potential is moved from above (electron sector) to below (hole sector) the charge neutrality point and quadruplets of states are thus successively emptied. This pattern is visible in a typical measurement of the differential conductance dI/dV versus the bias voltage V_{sd} and the gate voltage V_{g} , Figs. 1c, 1d, which exhibits a characteristic four-fold periodicity. Figure 1c displays such a stability diagram for the electron sector, where Coulomb diamonds and inelastic cotunneling excitation lines are visible. Owing to significantly different ratios Γ/U of the tunnel coupling to the charging energy in the valence and conduction regimes, Kondo physics dominates for odd hole number in the hole sector shown in Fig. 1d.

In order to investigate the dominant transport mechanisms, we have performed transport calculations for both regimes, using a standard minimal model for a longitudinal mode of a CNT quantum dot with SOC and valley mixing terms [16, 18]. The explicit form of the model Hamiltonian \hat{H}_{CNT} and the parameters used for the transport calculations are provided in the Methods. The transport calculations in the electron regime implement a perturbation theory (PT) which retains all tunneling contributions to the dynamics of the CNT reduced density matrix up to second order in the tunnel coupling Γ . This approximation thus accounts for Coulomb blockade (first order in Γ) and leading order cotunneling processes (second order in Γ), and it is expected to give accurate results for small ratios $\Gamma/k_{\text{B}}T$ and Γ/U [30]. The results of the calculations for the differential conductance are shown in Fig. 1g; a gate trace in Fig. 1e. The perturbative theory reproduces the position of the inelastic cotunneling thresholds (panels 1c and 1g). In the gate trace of Fig. 1e the experimental peaks are wider than the theoretical ones. Because in the latter the broadening is solely given by the temperature, this indicates that higher order terms are responsible for a broadening of the order Γ and for a Lamb shift of the experimental peaks [31–33]. In this work we are interested only in the evolution of the cotunneling resonances in magnetic field, which is well captured by the perturbative approach as long as Kondo ridges have not yet formed.

This situation radically changes in the hole sector where the gate trace reveals Kondo ridges for odd hole numbers. The theoretical trace in Fig. 1f is the outcome of a nonperturbative numerical DM-NRG calculation [34] which uses the same model Hamiltonian but with slightly different parameters. The strong suppression of the conductance in the valley with even hole occupancy is an indication of the breaking of the $SU(4)$ symmetry in the presence of SOC and valley mixing to

an $SU(2) \otimes SU(2)$ one [29, 35]. In the DM-NRG calculations the two-particles exchange J was not included due to high computational costs. The latter further reduces the symmetry in the 2h valley (see e.g the spectrum in Fig. 2b), and hence the experimental conductance is more rapidly suppressed in that valley than as predicted by our simulations. On the other hand, J is not relevant for describing the spectrum in the 3h and 1h cases (Figs. 2a, 2c), which is the focus of the present work.

In the DM-NRG calculations the fit to the experiment was done assuming a temperature of $T = 30$ mK. From the so extracted parameters we evaluate the temperature dependence of the conductance at $-\varepsilon_{\text{d}} = U/2 - \Delta/2$, and $-\varepsilon_{\text{d}} = 5U/2 + \Delta/2$, corresponding to gate voltage values located roughly in the middle of the 1h and 3h valleys, respectively, and extract the Kondo temperatures, see Fig. 1h. At such values of ε_{d} the Kondo temperature takes its minimal value in a given valley, which sets a lower bound for T_{K} [35]. We find $T_{\text{K}} = 84$ mK and $T_{\text{K}} = 160$ mK for the 1h and 3h valleys, respectively. Correspondingly, $0.1 < T_{\text{exp}}/T_{\text{K}} < 1$, suggesting that the experiment is in the so-called Kondo crossover regime [1] also for the actual electronic and Kondo temperatures.

Virtual transitions revealed by magnetospectroscopy. Having set the relevant energy scales for both the electron and hole sectors, we proceed now with the investigation of magnetotransport measurements at finite source-drain bias, which have been performed for different fillings. A magnetic field \mathbf{B} breaks time reversal symmetry and thus the Kramers degeneracies. By performing inelastic cotunneling spectroscopy, we can get information on the lowest lying resonances of our interacting system. The magnetospectrum corresponding to electron filling $n_{\text{e}} = 1, 2, 3$ of a longitudinal quadruplet, as expected for the perturbative regime, is shown in Figs. 2a - 2c. For the case of odd occupancies, we call \mathcal{T} transitions processes within a Kramers pair; \mathcal{C} and \mathcal{P} operations are associated to inter-Kramers transitions, as shown in Figs. 2a and 2c. Panels 2d-2f and 2g-2i show magnetotransport measurements and theoretical predictions for the electron and hole regimes, respectively. In these panels the current second derivative d^2I/dV^2 is reported. We have preferred this quantity over the more conventional dI/dV (shown in the Supplementary Figures 4 and 5 and discussed in the Supplementary Note 4) to enhance eye visibility of the excitation spectra. In panels 2d-2f as well as 2h we have used our perturbative approach [30]. The calculations in Figs. 2g, 2i, in contrast, are based on the Keldysh effective action (KEA) method [36, 37] and are non-perturbative. The nature of the dominant inelastic transitions is clearly identified by simply looking at the excitation spectrum (dashed lines in Figs. 2d-2i). All inelastic transitions from the ground state are resolved in the cotunneling spectroscopy performed in the low coupling electron regime, similar to previous reports [16]. When inspecting the hole regime, though, it is clear that only for the 2h case, panel 2h,

the experimental data can be interpreted by means of a simple cotunneling excitation spectrum; moreover, the 2e and 2h cotunneling spectra are very similar. In the 1h and 3h cases shown in panels 2g, 2i Kondo correlations dominate the low energy transport, and differences with respect to the electron sector are seen. The zero-bias Kondo peak does not immediately split as the field is applied; rather the splitting occurs at a critical field such that the energy associated to the inelastic \mathcal{T} transition is of the order of the Kondo temperature [1]. In the 1h valley the lowest pair of levels merges again for values of the field of about 1.2 Tesla, yielding a Kondo revival [5, 29]. Bias traces of the differential conductance highlighting the revival are shown in the Supplementary Figure 3 and analyzed in the Supplementary Note 3. Striking here is the observation that, in contrast to the 1e and 3e cases, *only one* of the two inter-Kramers transitions is resolved in the experimental data for the 3h and 1h valley. However, in particular for the 1h case, the \mathcal{P} and \mathcal{C} excitation lines as expected from the excitation spectrum should be separated enough to be experimentally distinguishable, similar to the 3e case. By comparing with the excitation spectrum (dashed lines in panels 2g, 2i), we conclude that it is the \mathcal{P} transition which is not resolved. Our KEA transport theory qualitatively reproduces these experimental features.

Magnetotransport measurements performed for other quadruplets both in the conduction and valence regimes exhibit qualitatively similar features (see Supplementary Figures 6-8, Supplementary Table 1 and Supplementary Note 5), and hence confirm the robustness of the suppression of \mathcal{P} transitions in the Kondo regime. Our results naturally reconcile the apparently contradictory observations in Refs. [12] and [16]. Furthermore, they suggest that the inhibition of selected resonances in the Kondo regime is of fundamental nature.

Fundamental symmetries of correlated CNTs.

To understand the experimental observations microscopically, we have analyzed those symmetries of an isolated CNT which also hold in the presence of on-site Coulomb repulsion typical of Anderson models.

In the absence of a magnetic field, one finds a $U(1) \otimes U(1) \otimes SU(2) \otimes SU(2)$ symmetry related to the existence of two pairs of time-reversal degenerate doublets, see Fig. 1b, called in the following upper (u) and lower (d) Kramers channels. The $U(1)$ symmetries reflect charge conservation in each Kramers pair with generators $\hat{Q}_\kappa = \frac{1}{2} \sum_{j \in \kappa} (\hat{n}_j - \frac{1}{2})$ which measure the charge of the pair with respect to the half-filling. Here is $j = (1, 2)$ or $(3, 4)$ for $\kappa = u$ or d . The $SU(2)$ symmetries are generated by the spin-like operators $\hat{\mathbf{J}}_\kappa = \frac{1}{2} \sum_{j, j' \in \kappa} \hat{d}_j^\dagger \boldsymbol{\sigma}_{j, j'} \hat{d}_{j'}$. Here $\boldsymbol{\sigma}$ is the vector of Pauli matrices. Physically, $\hat{J}_u^z = (\hat{n}_1 - \hat{n}_2)/2$ and $\hat{J}_d^z = (\hat{n}_4 - \hat{n}_3)/2$ account for the charge imbalance within the Kramers pair. Thus, an isolated CNT with one electron or a hole only in the quadruplet has a net Kramers pseudospin (and charge). Fig. 3a shows the two degenerate groundstate configurations $|\downarrow; -\rangle$,

$|\uparrow; -\rangle$ of the isolated CNT with an unpaired effective spin (\downarrow or \uparrow) in the lowest Kramers pair and no occupation (symbol "L") of the upper Kramers pair. In the weak coupling regime, a perturbative approach to linear transport accounts for elastic cotunneling processes involving the doubly degenerate groundstate pair [38]. These virtual transitions are denoted \mathcal{I} or \mathcal{T} when they involve the same state or its Kramers partner, respectively, see Fig. 3a. A finite magnetic field breaks the $SU(2)$ symmetries. However, former degenerate CNT states can still be characterized according to the eigenvalues of the \hat{Q}_κ and \hat{J}_κ^z operators, since they commute with the single-particle CNT Hamiltonian which has in the Kramers basis the form (see Methods):

$$\hat{H}_0 = \sum_{\kappa=\pm} \left(\bar{\varepsilon}(\mathbf{B}) + \kappa \frac{\bar{\Delta}(\mathbf{B})}{2} \right) \hat{N}_\kappa + (2\delta\varepsilon(\mathbf{B}) + \kappa\delta\Delta(\mathbf{B})) \hat{J}_\kappa^z, \quad (1)$$

where $u/d = +/-$, $\hat{N}_\kappa = 2\hat{Q}_\kappa + 1$, and at zero field is $\bar{\Delta}(B=0) = \Delta$, $\bar{\varepsilon}(B=0) = \varepsilon_d$, $\delta\varepsilon = \delta\Delta = 0$. Hence our finite-bias and finite magnetic field spectroscopy allows us to clearly identify the relevant elastic and inelastic virtual processes according to the involved Kramers charge and spin. As illustrated in Fig. 3b, in the weak tunneling regime only energy differences matter, and hence both intra-Kramers (\mathcal{I} , \mathcal{T}) and inter-Kramers (\mathcal{P} , \mathcal{C}) transitions are expected in transport. In the Kondo regime this picture changes. As we shall demonstrate, emerging Kondo correlations lead to the progressive screening of the Kramers pseudospin of the dot by the conduction electrons.

To this aim we observe that, when a sizeable tunnel coupling to the leads is included, the CNT charge and pseudospin operators \hat{Q}_κ and $\hat{\mathbf{J}}_\kappa$ are no longer symmetries of the coupled system, since the tunneling does not conserve the dot particle number. The occurrence of the Kondo effect, however, suggests that the CNT quantum numbers $j = 1, 2, 3, 4$ are carried also by the conduction electrons and conserved during tunneling [13]. This is the case when the dot is only a segment of the CNT (see Supplementary Figure 1). Following [35], we hence introduce charge, $\hat{Q}_\kappa = \hat{Q}_\kappa + \hat{Q}_{L,\kappa}$, and pseudospin, $\hat{\mathcal{J}}_\kappa = \hat{\mathbf{J}}_\kappa + \hat{\mathbf{J}}_{L,\kappa}$, operators of the coupled CNT plus leads (L) system. Under the assumption that the tunneling couplings are the same within each Kramers channel $\kappa = u, d$, the total Hamiltonian (see Supplementary Methods) commutes with the charge and pseudospin operators \hat{Q}_κ and $\hat{\mathcal{J}}_\kappa$, which hence generate a $U(1) \otimes U(1) \otimes SU(2) \otimes SU(2)$ symmetry of the coupled system. As a consequence, many-body states can be characterized by the quadruplet of eigenvalues $(\mathcal{Q}_d, \mathcal{Q}_u; \mathcal{J}_d, \mathcal{J}_u)$, where the highest eigenvalue \mathcal{J}_κ of $\hat{\mathcal{J}}_\kappa^z$ is indicated in the quadruplet. This notation gives direct access to the eigenvalues $\mathcal{J}_\kappa(\mathcal{J}_\kappa + 1)$ of $\hat{\mathcal{J}}_\kappa^2$. Such quadruplets can be numerically calculated within our scheme for the Budapest DM-NRG code [39], and yield (for the valleys with one electron or one hole) a *singlet* ground state characterized by the quadruplet

$(0, 0; 0, 0)$. Thus "0" is also eigenvalue of $\hat{\mathcal{J}}_u^2$ and $\hat{\mathcal{J}}_d^2$. *I.e.*, we find a unique ground state with no net pseudospin. This situation is illustrated in Fig. 3c: due to $\mathcal{Q}_\kappa = 0$, the Kramers channels are half-filled (two charges per channel), whereby one charge arises from the electron trapped in the CNT itself. For $\Delta = 0$ this CNT charge is equally distributed among the two channels, while for large values of $\Delta/T_K(\Delta)$, as in our calculation (see Fig. 1h), it is mainly in the lowest Kramers channel. Thus at zero temperature the localized CNT pseudospin is fully screened by an opposite net pseudospin in the leads. In the orthonormal basis $\{|m\rangle \otimes |n\rangle_L\}$ spanned by the pseudospin eigenstates of CNT and leads this ground state is characterized by the entangled configuration $\frac{1}{\sqrt{2}}[|\uparrow; -\rangle \otimes |\downarrow; \downarrow, \uparrow\rangle_L - |\downarrow; -\rangle \otimes |\uparrow; \downarrow, \uparrow\rangle_L]$ of dot and leads pseudospins.

In the standard spin-1/2 Kondo effect the appearance of a unique singlet ground state with no net spin is the result of the screening of the quantum impurity spin by the conduction electrons spins, due to the antiferromagnetic character of the coupling constant between such degrees of freedom [1]. Triplets are (highly) excited states of the system. To interpret the spin 1/2 Kondo effect in quantum dots, it is possible to derive from an Anderson model an effective Kondo Hamiltonian [40] given by the product of the quantum dot spin and the conduction electrons spin. The coupling constant for this product is positive and thus antiferromagnetic. Also for the more complex case of a CNT effective Kondo Hamiltonians have been derived, with positive coupling constants for Kramers channels identified by orbital and spin degrees of freedom [13, 41]. The antiferromagnetic character of the coupling constants remains also when, as in our case, the more abstract Kramers pseudospin is used.

A natural consequence of the antiferromagnetic nature of the correlations is that at low temperatures and zero bias elastic virtual transitions which flip the pseudospin, *i.e.*, \mathcal{T} transitions, are favoured, as depicted in Fig. 3c. Similarly, \mathcal{C} transitions are inelastic processes which flip the pseudospin and become accessible at finite bias, as shown in Fig. 3d. They connect the singlet ground state to an excited state where the CNT charge is located in the upper Kramers channel. Our results suggest that \mathcal{P} transitions are inhibited because they involve virtual transitions which conserve the pseudospin.

Entanglement of Kramers pseudospins. To further confirm that it is the Kramers pseudospins and not distinct spin or orbital degrees of freedom which should be considered in the most general situations, we report results for the differential conductance as a function of the angle θ formed by the magnetic field and the CNT's axis. The combined action of SOC, valley mixing and non collinear magnetic field mixes spin and valley degrees of freedom which, in general, are no longer good quantum numbers to classify CNTs states. Nevertheless, the three discrete \mathcal{T} , \mathcal{P} and \mathcal{C} operations still enable us to identify the inelastic transitions in

the 1h and 3h case, *independent* of the direction of the magnetic field. The angular dependence of both energy and excitation spectrum for a fixed magnetic field amplitude is shown in Figs. 4a, 4b for the 3h and 1h fillings, respectively. The corresponding transport spectra are shown in Figs. 4c, 4d, respectively. A perpendicular magnetic field almost restores (for our parameter set) Kramers degeneracy, thus revitalizing the Kondo resonance for this angle. As the field is more and more aligned to the CNT's axis, the degeneracy is removed, which also enables us to distinguish between \mathcal{P} and \mathcal{C} transitions. As in the axial case of Fig. 2, only the inelastic resonance associated to the \mathcal{C} transition is clearly resolved in both the experiment and theory.

Entropy and specific heat. Usually, quantum entanglement suffers from decoherence effects [42, 43]. The Kondo-Kramers singlets, however, are associated to a global symmetry of the quantum dot-plus lead complex, and are robust against thermal fluctuations or finite bias effects as long as the impurity is in the Fermi liquid regime [1] ($T < 0.01 T_K$ for our experiment). For larger energy scales, $0.01 < T/T_K < 1$ the impurity is not fully screened, but Kondo correlations persist yielding universal behavior of relevant observables, as seen *e.g.* in Fig. 1h at the level of the linear conductance. In order to further investigate the impact of thermal fluctuations on Kondo correlations, we have calculated the temperature dependence of the impurity entropy $S_{\text{CNT}} = S_{\text{tot}} - S_L$, where the S_i are thermodynamic entropies, and of the impurity specific heat [44] (see Supplementary Note 1 and Supplementary Figure 2). The conditional entropy $S_{\text{CNT}}(T)$ remains close to zero up to temperatures $T \approx 0.01 T_K$, indicating that the system is to a good approximation in the singlet ground state. At higher temperatures the impurity entropy grows, but universality is preserved up to temperatures close to T_K , at which the entropy approaches the value $k_B \log 2$.

Discussion

Our results show that specific low-energy inelastic processes, observed in the perturbative cotunneling regime, tend to be blocked in the Kondo regime due to antiferromagnetic-like correlations, which at zero temperature yield a many-body ground state with net zero Kramers pseudospin. This signature of the Kondo effect is universal, in the sense that it does not depend on the degree of the spin-orbit coupling or valley mixing specific to a given CNT. As such, it is also expected for $SU(4)$ correlated CNTs, which explains the missing inelastic resonance in the seminal work [5]. Furthermore, we believe that such pseudospin selective suppression should be detectable also in a variety of other tunable quantum dot systems with emergent $SU(4)$ and $SU(2) \otimes SU(2)$ Kondo effects [4, 11, 45–48].

Because the screening is progressively suppressed by increasing the temperature or the bias voltage, it should be possible to recover such inelastic transitions by continuously tuning those parameters. Indeed, signatures of the re-emergence of the \mathcal{P} transition are seen in the KEA calculations and experimental traces at fields around 0.9 T in the form of an emerging shoulder, see Supplementary Figure 3. Experiments at larger magnetic fields, not accessible to our experiment, are required to record the evolution of this shoulder, and thus the suppression of (non-equilibrium) Kondo correlations by an applied bias voltage.

Methods

Experimental fabrication. Devices were fabricated from degenerately doped silicon Si/SiO₂/Si₃N₄ wafers with a 500 nm thick thermally grown SiO₂ layer and 50 nm Si₃N₄ on top. Metal leads separated by 200 nm were first defined by electron-beam lithography and deposited using electron-gun evaporation. A thickness of 2 nm Cr followed by 50 nm Pt was used. A 200 nm deep trench was created using both dry-etching and wet-etching. A second step of electron-beam lithography was used to design a 50 nm thin metallic local gate at the bottom of the trench. Catalyst was then deposited locally on top of the metal leads. Carbon nanotubes were then grown by the CVD technique to produce as clean as possible devices. Only devices with room temperature resistances below 100 kΩ were selected for further studies at very low temperature. A scanning electron microscopy of a device similar to the one measured in this work is shown in the Supplementary Figure 1.

Transport methods. For the transport calculations, three different approaches have been used: the density-matrix numerical renormalization group (DM-NRG) method, a real time diagrammatic perturbation theory (PT) for the dynamics of the reduced density, and the analytical Keldysh effective action (KEA) approach. Further details are discussed in the Supplementary Note 2.

Model CNT Hamiltonian. In our calculations we have used the standard model Hamiltonian for the longitudinal mode of a CNT accounting for spin-orbit coupling (SOC), valley mixing, onsite and exchange Coulomb interactions, and an external magnetic field [18]. Regarding both SOC and the valley mixing as perturbations breaking the $SU(4)$ symmetry of the single particle CNT Hamiltonian, it has the general form

$$\hat{H}_{\text{CNT}} = \hat{H}_{\text{d}} + \hat{H}_{\text{SO}} + \hat{H}_{\text{KK}'} + \hat{H}_{\text{U}} + \hat{H}_{\text{J}} + \hat{H}_{\text{B}}, \quad (2)$$

where $\hat{H}_{\text{d}} + \hat{H}_{\text{U}}$ is the $SU(4)$ invariant component. In the basis set $\{K' \uparrow, K' \downarrow, K \uparrow, K \downarrow\}$ indexed by the valley and

spin degrees of freedom $\tau = K', K = \pm$ and $\sigma = \uparrow, \downarrow = \pm$, respectively, it reads

$$\hat{H}_{\text{d}} + \hat{H}_{\text{U}} = \varepsilon_{\text{d}} \sum_{\tau, \sigma = \pm} \hat{d}_{\tau, \sigma}^{\dagger} \hat{d}_{\tau, \sigma} + \frac{U}{2} \sum_{(\tau, \sigma) \neq (\tau', \sigma')} \hat{n}_{\tau, \sigma} \hat{n}_{\tau', \sigma'}, \quad (3)$$

with ε_{d} the energy of the quantized longitudinal mode, which can be tuned through the applied gate voltage, and U accounting for charging effects. Valley mixing and SOC break the $SU(4)$ symmetry with characteristic energies $\Delta_{\text{KK}'}$ and Δ_{SO} , respectively. The corresponding contributions read:

$$\hat{H}_{\text{KK}'} + \hat{H}_{\text{SO}} = \frac{\Delta_{\text{KK}'}}{2} \sum_{\tau, \sigma = \pm} \hat{d}_{\tau, \sigma}^{\dagger} \hat{d}_{-\tau, \sigma} + \frac{\Delta_{\text{SO}}}{2} \sum_{\tau, \sigma = \pm} \sigma \tau \hat{n}_{\tau, \sigma}. \quad (4)$$

The SOC term is a result of the atomic spin-orbit interaction in carbon, and thus exists also for ideally infinitely long CNTs [20]. The valley mixing, in contrast, is absent in long and defect free CNTs. It only arises due to scattering off the boundaries in finite length CNTs or due to disorder [21, 25, 26]. It is expected to be zero in disorder-free CNTs of the zig-zag class, due to angular momentum conservation rules, and finite in CNTs of the armchair class [26]. In our experiments, according to Table I, the valley mixing is very small, which suggests a tube of the zig-zag class.

Similar to the SOC and valley mixing, the exchange interaction preserves time reversal symmetry. Its microscopic form is not known for arbitrary chiral angles. It has been evaluated so far for the case of pure armchair tubes [49], and for the zig-zag class [18, 50] CNTs. Because the experiments suggest that our tube is of the zig-zag class, we choose in the following a form suitable to describe this case. It reads

$$\hat{H}_{\text{J}} = -\frac{J}{2} \sum_{\sigma = \pm} \{ \hat{n}_{K, \sigma} \hat{n}_{K', \sigma} + \hat{d}_{K, \sigma}^{\dagger} \hat{d}_{K', -\sigma}^{\dagger} \hat{d}_{K, -\sigma} \hat{d}_{K', \sigma} \}, \quad (5)$$

with $J < 0$ the exchange coupling. Finally, contributions arising from a magnetic field \mathbf{B} contain both Zeeman and orbital parts. Decomposing \mathbf{B} into components parallel and perpendicular to the tube axis, $B_{\parallel} = B \cos \theta$ and $B_{\perp} = B \sin \theta$, respectively, one finds:

$$\begin{aligned} \hat{H}_{\text{B}} &= \hat{H}_{\text{B}}^{\text{Z}} + \hat{H}_{\text{B}}^{\text{orb}} \\ &= B_{\parallel} \sum_{\tau, \sigma = \pm} \left(\frac{g_{\text{s}}}{2} \mu_{\text{B}} \sigma + \mu_{\text{orb}} \tau \right) \hat{d}_{\tau, \sigma}^{\dagger} \hat{d}_{\tau, \sigma} \\ &\quad + \frac{g_{\text{s}}}{2} \mu_{\text{B}} B_{\perp} \sum_{\tau, \sigma = \pm} \hat{d}_{\tau, \sigma}^{\dagger} \hat{d}_{\tau, -\sigma}. \end{aligned} \quad (6)$$

Notice that the spin and valley remain good quantum numbers in the presence of an axial field ($\theta = 0, \pi$), while a perpendicular component flips the spin degrees of freedom. The parameters of the CNT Hamiltonian used to fit the experimental data shown in Figs. 1, 2 and 4 are listed in Table I.

Kramers charge and pseudospin representation.

We call Kramers basis the quadruplet $\{|i\rangle\}$, $i = 1, 2, 3, 4$ (shown in Fig. 1b) which diagonalizes the single particle part $\hat{H}_0 = \hat{H}_d + \hat{H}_{KK'} + \hat{H}_{SO} + \hat{H}_B$ of the CNT Hamiltonian. For magnetic fields parallel or perpendicular to the CNT axis, this Hamiltonian is easily diagonalized, see e.g. [12]. For other orientations of the field, because of the combined action of SOC and valley mixing, such states are a linear superposition of all the basis states $\{|\tau, \sigma\rangle\}$, such that neither the spin nor the valley are in general good quantum numbers any more. One has to resort to numerical tools to find both the eigenvectors $\{|i\rangle\}$ and the eigenvalues ε_i , $i = 1, 2, 3, 4$. The angular dependence of these eigenenergies is sketched in Fig. 4.

Despite the complexity inherent in the Hamiltonian \hat{H}_0 , a closer inspection reveals the existence of conjugation relations among the quadruplet of states $i = 1, 2, 3, 4$ generated by the time-reversal operator $\hat{\mathcal{T}}$, as well as by the particle-hole like and chirality operators $\hat{\mathcal{P}}$ and $\hat{\mathcal{C}} = \hat{\mathcal{P}}\hat{\mathcal{T}}^{-1}$, respectively [12]. Specifically, the states are ordered such that (1, 2) and (3, 4) are time-reversal partners, while (1, 4) and (2, 3) are particle-hole partners. In the $\{|\tau, \sigma\rangle\}$ basis the operators read

$$\hat{\mathcal{T}} = \hat{\kappa} \sum_{\tau, \sigma} \sigma \hat{d}_{-\tau, -\sigma}^\dagger \hat{d}_{\tau, \sigma}, \quad (7)$$

$$\hat{\mathcal{P}} = \hat{\kappa} \sum_{\tau, \sigma} \sigma \tau \hat{d}_{-\tau, \sigma}^\dagger \hat{d}_{\tau, \sigma}, \quad (8)$$

$$\hat{\mathcal{C}} = \sum_{\tau, \sigma} (-\tau) \hat{d}_{\tau, -\sigma}^\dagger \hat{d}_{\tau, \sigma}, \quad (9)$$

where $\hat{\kappa}$ stands for the complex conjugation operator. In the absence of a magnetic field $\hat{\mathcal{T}}$ commutes with the total CNT Hamiltonian, yielding a single-particle spectrum with two degenerate Kramers doublets (1,2) and (3,4) separated by the inter-Kramers splitting $\Delta = \sqrt{\Delta_{SO}^2 + \Delta_{KK'}^2}$ (see Fig. 1b). As far as the $\hat{\mathcal{P}}$ and $\hat{\mathcal{C}}$ operators are concerned, at zero magnetic field they are symmetries only in the absence of SOC and valley mixing. Since both anticommute with $\hat{H}_{SO} + \hat{H}_{KK'}$, it holds for \mathcal{P} -conjugated pairs, $\varepsilon_{1,2}(\Delta) = \varepsilon_{4,3}(-\Delta)$. A magnetic field breaks the time-reversal symmetry; however, because \hat{H}_B anticommutes with $\hat{\mathcal{T}}$, formerly degenerate Kramers states are still related to each other by Kramers conjugation. For an arbitrary magnetic field \mathbf{B} time-reversal conjugation and particle-hole conjugation imply [12]:

$$\varepsilon_{1,4}(\mathbf{B}) = \varepsilon(\mathbf{B}) \pm \frac{1}{2} \Delta(\mathbf{B}), \quad (10)$$

$$\varepsilon_{2,3}(-\mathbf{B}) = \varepsilon_{1,4}(\mathbf{B}), \quad (11)$$

where $\varepsilon(\mathbf{B})$ and $\Delta(\mathbf{B})$ reduce to the longitudinal energy and Kramers splitting ε_d and Δ , respectively, at zero field.

These relations clearly suggest the introduction of auxiliary charge $\hat{N}_{ij} := \hat{n}_i + \hat{n}_j$ and pseudospin $\hat{J}_{ij}^z = (\hat{n}_i - \hat{n}_j)/2$ operators, in terms of which we can write

$$\hat{H}_0 = \varepsilon(\mathbf{B})\hat{N}_{14} + \Delta(\mathbf{B})\hat{J}_{14}^z + \varepsilon(-\mathbf{B})\hat{N}_{23} + \Delta(-\mathbf{B})\hat{J}_{23}^z.$$

Introducing the average quantities $\bar{\Delta}(\mathbf{B}) := (\Delta(\mathbf{B}) + \Delta(-\mathbf{B}))/2$, $\bar{\varepsilon}(\mathbf{B}) := (\varepsilon(\mathbf{B}) + \varepsilon(-\mathbf{B}))/2$, as well as the differences $\delta\Delta(\mathbf{B}) := (\Delta(\mathbf{B}) - \Delta(-\mathbf{B}))/2$, $\delta\varepsilon(\mathbf{B}) := (\varepsilon(\mathbf{B}) - \varepsilon(-\mathbf{B}))/2$, the CNT Hamiltonian can be easily recast in terms of total charge and pseudospin of a Kramers pair. It reads:

$$\begin{aligned} \hat{H}_0 = & \left(\bar{\varepsilon}(\mathbf{B}) + \frac{\bar{\Delta}(\mathbf{B})}{2} \right) \hat{N}_{12} + [2\delta\varepsilon(\mathbf{B}) + \delta\Delta(\mathbf{B})] \hat{J}_{12}^z \\ & + \left(\bar{\varepsilon}(\mathbf{B}) - \frac{\bar{\Delta}(\mathbf{B})}{2} \right) \hat{N}_{43} + [2\delta\varepsilon(\mathbf{B}) - \delta\Delta(\mathbf{B})] \hat{J}_{43}^z. \end{aligned}$$

Such equation is Eq. (1) in the main part of the manuscript upon calling $\hat{J}_{43}^z = \hat{J}_d^z$, $\hat{J}_{12}^z = \hat{J}_u^z$, and similarly $\hat{N}_{43} = \hat{N}_d$, $\hat{N}_{12} = \hat{N}_u$.

Data availability The data that support the main findings of this study are available from the corresponding author upon request.

References

- [1] Hewson, A. C. *The Kondo Problem to Heavy Fermions* (Cambridge University Press, 1997).
- [2] Goldhaber-Gordon, D., *et al.* Kondo effect in a single-electron transistor. *Nature* **391**, 156-159 (1998).
- [3] Nygård, J., Cobden, H. C. & Lindelof, P. E. Kondo physics in carbon nanotubes. *Nature* **408**, 342-346 (2000).
- [4] Sasaki, S., Amaha, S., Asakawa, N., Eto, M. & Tarucha, S. Enhanced Kondo effect via tuned orbital degeneracy in a spin 1/2 artificial atom. *Phys. Rev. Lett.* **93**, 017205 (2004).
- [5] Jarillo-Herrero, P. *et al.* Orbital Kondo effect in carbon nanotubes. *Nature* **434**, 484-488 (2005).
- [6] Jarillo-Herrero, P. *et al.* Electronic transport spectroscopy of carbon nanotubes in a magnetic field. *Phys. Rev. Lett.* **94**, 156802 (2005).
- [7] Quay, C. *et al.* Magnetic field dependence of the spin-1/2 and spin-1 Kondo effects in a quantum dot. *Phys. Rev. B* **76**, 245311 (2007).
- [8] Makarovski, A., Zhukov, A., Liu, J. & Finkelstein, G. SU(2) and SU(4) Kondo effects in carbon nanotube quantum dots. *Phys. Rev. B* **75**, 241407 (2007).
- [9] Grap, E., Andergassen, S., Paaske, J. & Meden, V. Spin-orbit interaction and asymmetry effects on Kondo ridges at finite magnetic fields. *Phys. Rev. B* **83**, 115115 (2011).
- [10] Lan, Y.-W. *et al.* Interplay of spinorbit coupling and Zeeman effect probed by Kondo resonance in a carbon nanotube quantum dot. *Carbon* **50**, 3748-3752 (2012).
- [11] Tettamanzi, G., Verdujin, J., Lansbergen, G. P., Blaauboer, M. & *et al.* Magnetic-field probing of an SU(4) Kondo resonance in a single-atom transistor. *Phys. Rev. Lett.* **108**, 046803 (2012).
- [12] Schmid, D. *et al.* Broken SU(4) symmetry in a Kondo-correlated quantum dot. *Phys. Rev. B* **91**, 155435 (2015).
- [13] Choi, M.-S., López, R. & Aguado, R. SU(4) Kondo effect in carbon nanotubes. *Phys. Rev. Lett.* **95**, 067204 (2005).

- [14] Fang, T.-F., Zuo, W. & Luo, H.-G. Kondo effect in carbon nanotube quantum dots with spin-orbit coupling. *Phys. Rev. Lett.* **101**, 246805 (2008).
- [15] Fang, T.-F., Zuo, W. & Luo, H.-G. Erratum: Kondo effect in carbon nanotube quantum dots with spin-orbit coupling. *Phys. Rev. Lett.* **104**, 169902 (2010).
- [16] Jespersen, T. S. *et al.* Gate-dependent spin-orbit coupling in multielectron carbon nanotubes. *Nature Physics* **7**, 348–353 (2011).
- [17] Cleuziou, J. P., N’Guyen, N. V., Florens, S. & Wernsdorfer, W. Interplay of the Kondo effect and strong spin-orbit coupling in multihole ultraclean carbon nanotubes. *Phys. Rev. Lett.* **111**, 136803 (2013).
- [18] Laird, E. A. *et al.* Quantum transport in carbon nanotubes. *Rev. Mod. Phys.* **87**, 703-764 (2015).
- [19] Cao, J., Wang, Q. & Dai, H. Electron transport in very clean, as-grown suspended carbon nanotubes. *Nature Mat.* **4**, 745–749 (2005).
- [20] Ando, T. Spin-orbit interaction in carbon nanotubes. *J. Phys. Soc. Jpn.* **69**, 1757–1763 (2000).
- [21] Kuemmeth, F., Ilani, S., Ralph, D. C. & McEuen, P. L. Coupling of spin and orbital motion of electrons in carbon nanotubes. *Nature* **452**, 448–452 (2008).
- [22] Del Valle, M., Marganska, M. & Grifoni, M. Signatures of spin-orbit interaction in transport properties of finite carbon nanotubes in a parallel magnetic field. *Phys. Rev. B* **84**, 165427 (2011).
- [23] Steele, G. A. *et al.* Large spin-orbit coupling in carbon nanotubes. *Nature Comm.* **4**:1573 doi:10.1038/ncomms2584 (2013).
- [24] Grove-Rasmussen, K. *et al.* Magnetic-field dependence of tunnel couplings in carbon nanotube quantum dots. *Phys. Rev. Lett.* **108**, 176802 (2012).
- [25] Izumida, W., Okuyama, R. & Saito, R. Valley coupling in finite-length metallic single-wall carbon nanotubes. *Phys. Rev. B* **91**, 235442 (2015).
- [26] Marganska, M., Chudzinski, P. & Grifoni, M. The two classes of low-energy spectra in finite carbon nanotubes. *Phys. Rev. B* **92**, 075433 (2015).
- [27] Anders, F., Logan, D., Galpin, M. & Finkelstein, G. Zero-bias conductance in carbon nanotube quantum dots. *Phys. Rev. Lett.* **100**, 086809 (2008).
- [28] Ferrier, M. *et al.* Universality of non-equilibrium fluctuations in strongly correlated quantum liquids. *Nature Physics* **12**, 230-235 Doi.10.1038/Nphys3556 (2015).
- [29] Galpin, M. R., Jayatilaka, F. W., Logan, D. E. & Anders, F. B. Interplay between Kondo physics and spin-orbit coupling in carbon nanotube quantum dots. *Phys. Rev. B* **81**, 075437 (2010).
- [30] Koller, S., Leinsje, M., Wegewijs, M. & Grifoni, M. Density operator approaches to transport through interacting quantum dots: Simplifications in fourth-order perturbation theory. *Phys. Rev. B* **82**, 235307 (2010).
- [31] König, J., Schmid, J., Schoeller, H. & Schön, G. Transport through an Anderson quantum dot in the intermediate coupling regime. *Phys. Rev. B* **54**, 16820 (1996).
- [32] Pedersen, J. N. & Wacker, A. Tunneling through nanosystems: Combining broadening with many-particle states. *Phys. Rev. B* **72**, 195330 (2005).
- [33] Dirnacher, A. *et al.* Transport across a carbon nanotube quantum dot contacted with ferromagnetic leads: Experiment and nonperturbative modeling. *Phys. Rev. B* **91**, 195402 (2015).
- [34] Bulla, R., Costi, T. A. & Pruschke, T. SU(4) Fermi liquid state and spin filtering in a double quantum dot system. *Rev. Mod. Phys.* **80**, 395-450 (2008).
- [35] Mantelli, D., Moca, C., Zaránd, G. & Grifoni, M. Kondo effect in a carbon nanotube with spin-orbit interaction and valley mixing: A DM-NRG study. *Physica E* **77**, 180-190 (2016).
- [36] Smirnov, S. & Grifoni, M. Keldysh effective action theory for universal physics in spin-1/2 Kondo dots. *Phys. Rev. B* **87**, 121302(R) (2013).
- [37] Smirnov, S. & Grifoni, M. Nonequilibrium Kondo transport through a quantum dot in a magnetic field. *New J. Phys.* **15**, 073047 (2013).
- [38] Grabert, H. & Devoret, M. editors *Single charge tunneling* (Plenum Press, New York, 1992).
- [39] Toth, A., Moca, C., Legeza, Ö. & Zaránd, G. Density matrix numerical renormalization group for non-Abelian symmetries. *Phys. Rev. B* **78**, 245109 (2008).
- [40] Schrieffer, J. & Wolff, P. Relation between the Anderson and Kondo Hamiltonians. *Phys. Rev.* **149**, 491-492 (1966).
- [41] Lim, J. S., Choi, M.-S., Choi, M. Y., López, R. & Aguado, R. Kondo effects in carbon nanotubes: From SU(4) to SU(2) symmetry. *Phys. Rev. B* **74**, 205119 (2006).
- [42] Buchleitner, A., Viviescas, C. & Tiersch, M. editors *Entanglement and decoherence* (Springer, 2009).
- [43] Akulin, V. M., Sarfati, A., Kurizki, G. & Pellegrin, S. editors *Decoherence, entanglement and information protection in complex quantum systems* (Nato Science Series II, 2005).
- [44] Merker, L., & Costi, T. Numerical renormalization group calculations of impurity internal energy and specific heat of quantum impurity models. *Phys. Rev. B* **86**, 075150 (2012).
- [45] Borda, L. *et al.* SU(4) Fermi liquid state and spin filtering in a double quantum dot system. *Phys. Rev. Lett.* **90**, 026602 (2003).
- [46] Minamitani, E. *et al.* Symmetry-driven novel Kondo effect in a molecule. *Phys. Rev. Lett.* **109**, 086602 (2012).
- [47] Keller, A. *et al.* Emergent SU(4) Kondo physics in a spin-charge entangled quantum dot. *Nature Physics* **10**, 145-150 (2013).
- [48] Crippa, A., Tagliaferri, M. L. V., Rotta, D., De Michielis, M. & *et al.* Valley blockade and multielectron spin-valley Kondo effect in silicon. *Phys. Rev. B* **92**, 035424 (2015).
- [49] Mayrhofer, L. & Grifoni, M. The spectrum of interacting carbon nanotubes: exchange effects and universality. *Eur. Phys. J. B* **63**, 43 (2008).
- [50] Secchi, A. & Rontani, M. Coulomb versus spin-orbit interaction in few-electron carbon-nanotube quantum dots. *Phys. Rev. B* **80**, 041404(R) (2009).

Acknowledgments

The authors acknowledge fruitful discussions with C. Strunk, A. Hüttel, G. Zaránd and C. P. Moca as well as financial support by the Deutsche Forschungsgemeinschaft via SFB 689 and GRK 1570, and by the ERC Advanced Grant MolNanoSpin No. 226558.

Author contributions

M.N. performed the perturbative non-equilibrium calculations, S.S. evaluated the differential conductance in the Kondo regime using the non-equilibrium Keldysh effective action approach, while D.M. did the equilibrium DM-NRG simulations. M.M. evaluated the magnetospectrum of the isolated nanotube and devised all the figures. N.-V.N. helped to fabricate and characterize the devices, J.-P.C. carried out and analyzed the experiments while W.W. supervised them. M.G. performed the theoretical analysis and wrote the manuscript with critical comments provided by all authors.

Additional information

Supplementary information is available in the online version of this paper.

Competing financial interests The authors declare no competing financial interests.

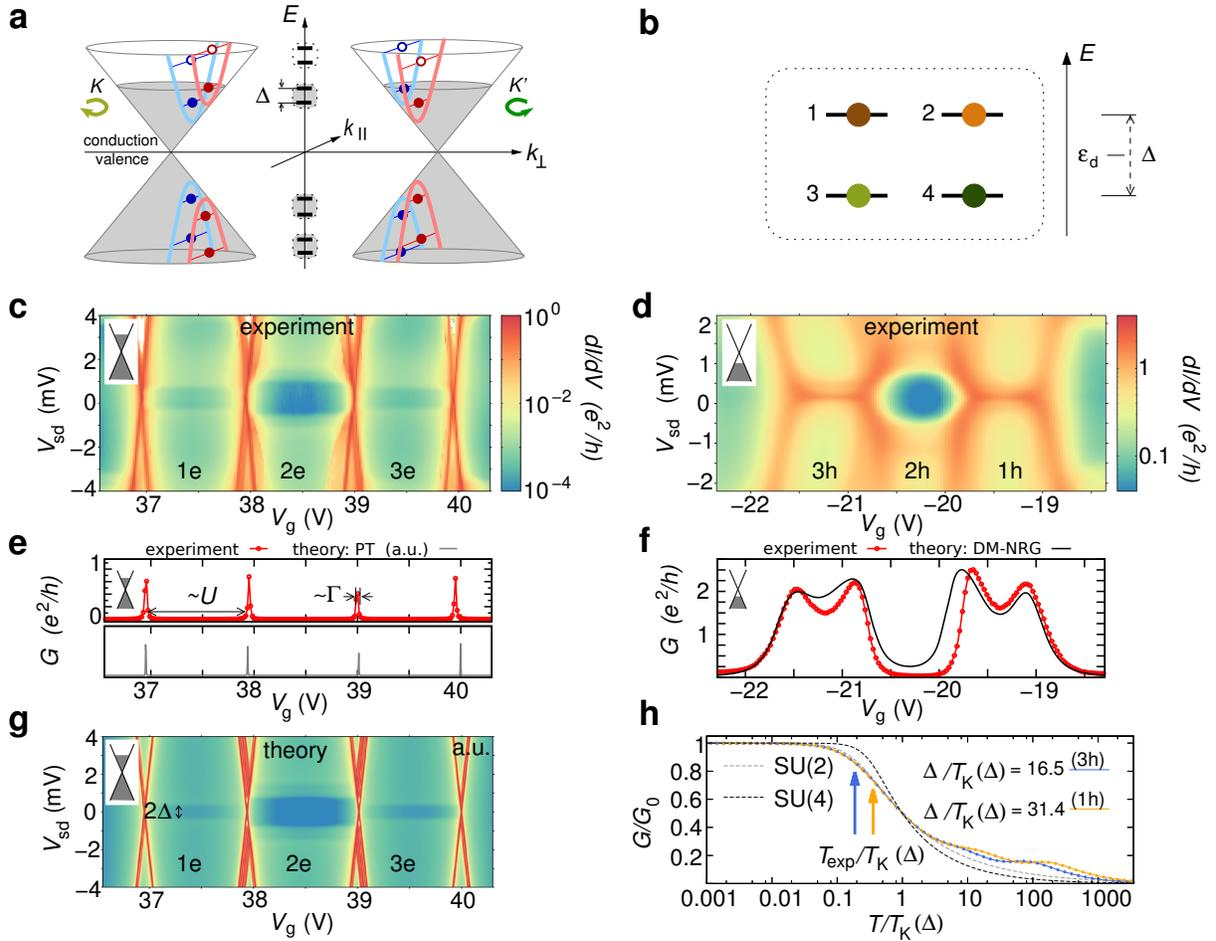


Figure 1. Transport regimes and bound states of a CNT quantum dot. **a**, A CNT with spin-orbit coupling is characterized by spin (blue, red) and valley (K, K') resolved transverse modes (blue and red hyperbolae). The CNT chemical potential (upper limit of the shaded regions of the Dirac cones) is adjusted by sweeping the gate voltage from positive values (electron regime) to negative values (hole regime). Quantum confinement yields the quantization of the longitudinal momentum k_{\parallel} (empty/solid bullets denote empty/filled bound states). **b**, A generic quadruplet of bound states is composed of two Kramers doublets separated by the inter-Kramers splitting Δ . **c** and **d**, Experimental stability diagrams demonstrating the successive filling of a quadruplet with electrons (panel **c**), and holes (panel **d**). On the electron side, sequential transport is exponentially suppressed inside the Coulomb valleys; the dominant mechanism is cotunneling (panel **c**). The appearance of high conductance ridges at zero bias (panel **d**) in valleys with odd holes is a signature of the Kondo effect. **e** and **f**, Experimental gate traces at zero bias are compared with theoretical predictions obtained with perturbative (panel **e**) and non-perturbative DM-NRG (panel **f**) approaches. **g**, Theoretical stability diagram for the electron side reproducing the experiment of panel **c**. **h**, Scaling behaviour of the linear conductance in the middle of the valleys with odd hole numbers, $G_0 \approx 2e^2/h$. The system lies in the crossover regime ($0.1 < T_{\text{exp}}/T_K(\Delta) < 1$), as pointed out by the arrows. T_K is the Kondo temperature determined from the DM-NRG calculation according to $G(T_K) = G_0/2$.

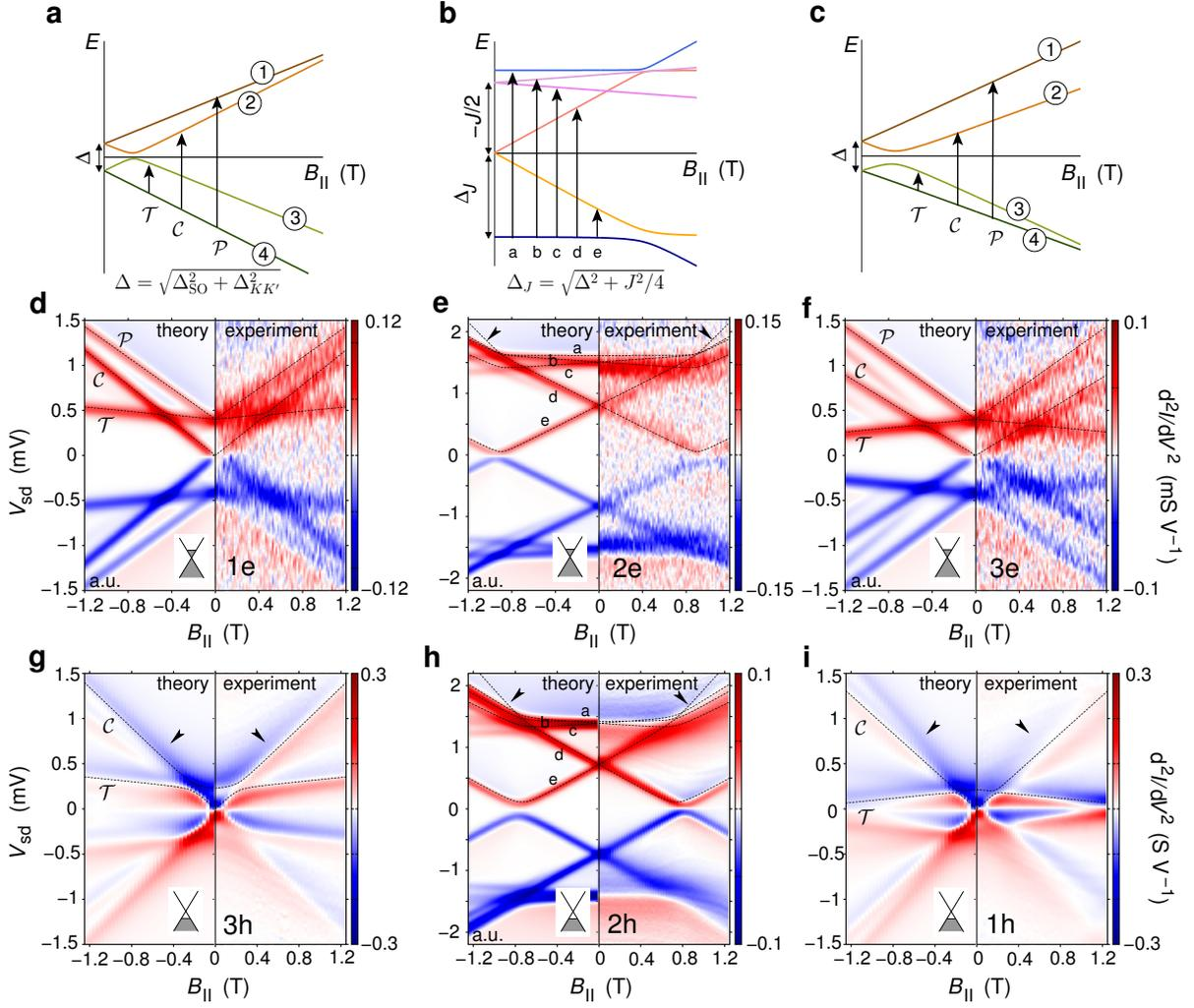


Figure 2. Energy spectra and magnetotransport in both cotunneling and Kondo regimes. **a-c**, Excitation spectra for electron filling ($n_e = 1, 2, 3$ from left to right). The parameters, Δ_{SO} , $\Delta_{\text{KK}'}$ and J account for SOC, valley mixing and exchange splitting, respectively. **d-f**, Current second derivative d^2I/dV^2 in the electron regime at gate voltages fixed in the middle of the 1e, 2e and 3e charge states, as a function of bias voltage and parallel magnetic field. Each panel reports experimental data (positive magnetic field) and transport calculations (negative field). The dotted lines correspond to the transition energies from the ground state calculated directly from the spectra **a-c**. At odd filling (panels **a** and **c**), all possible ground state transitions, denoted by \mathcal{C} , \mathcal{P} and \mathcal{T} are observed in the experiment (panels **d** and **f**). Being signalled by cotunneling steps in the current first derivative, they yield maxima/minima in the second derivative. Likewise for even occupation, except for the “a” transition at high field (marked by arrows), forbidden by selection rules. **g-i**, d^2I/dV^2 maps in the hole regime for the 1h, 2h and 3h charge states. While the experimental results for the 2h and 2e cases are similar, the \mathcal{P} transitions are no longer experimentally resolved, as predicted by the transport theory, due to the Kondo effect (panels **g** and **i**). These missing resonances are indicated by arrows in panels **g** and **i**. In the Kondo-regime \mathcal{T} and \mathcal{C} transitions yield maxima in the differential conductance, and hence zeroes in the second derivative. Near maxima (minima) of dI/dV the second derivative decreases (increases), i.e., it changes from red to blue (blue to red) upon increasing the bias. The experimental part of panels **g**, **h** and **i** has been adapted from [17].

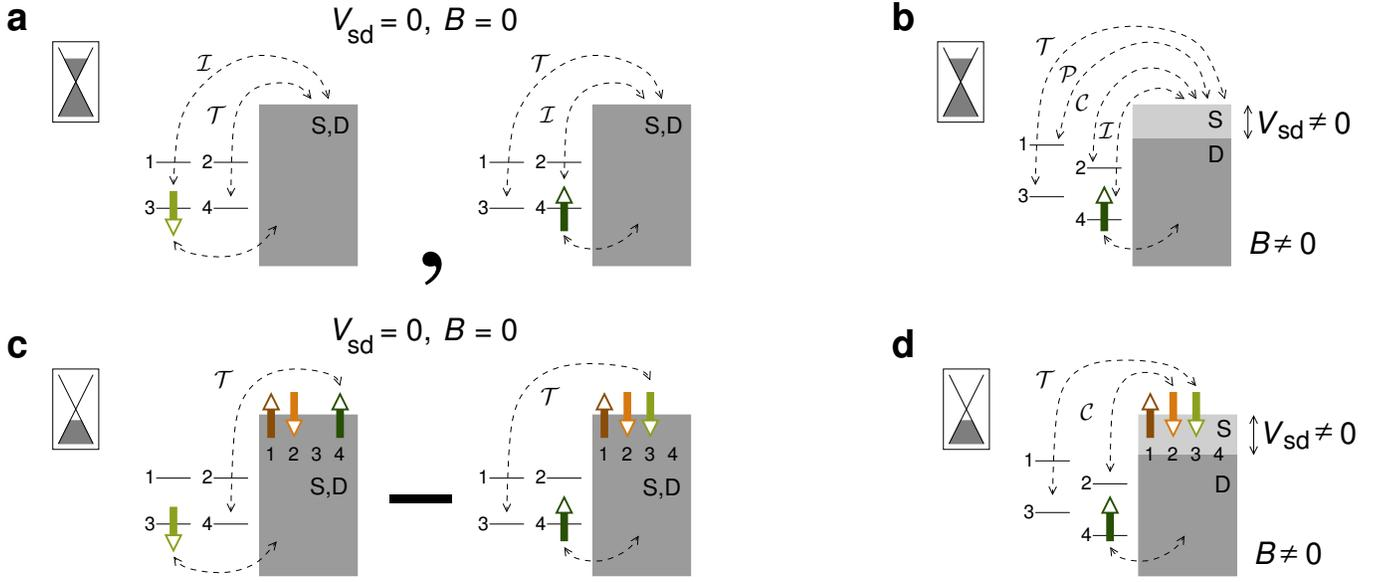


Figure 3. Ground state configurations and virtual processes of a CNT quantum dot with one electron filling in the cotunneling and Kondo regimes. **a**, In the cotunneling regime the one-electron ground state is doubly degenerate, with opposite values of the Kramers pseudospin. Elastic cotunneling processes to source (S) and drain (D) leads (grey areas) involving the same pseudospin, \mathcal{I} , and its Kramers partner, \mathcal{T} , contribute to the linear transport. **b**, Kramers degeneracy is broken by a magnetic field. A finite bias allows us to identify the three inelastic processes \mathcal{T} , \mathcal{P} and \mathcal{C} which connect the bound states within a quadruplet. **c**, The ground state in the Kondo regime is a singlet with no net Kramers pseudospin. Only virtual \mathcal{T} fluctuations which involve a pseudospin-flip matter at low energies. **d**, At finite bias voltages the inelastic \mathcal{T} , \mathcal{C} transitions, which involve a pseudospin flip, are the most relevant in the deep Kondo regime.

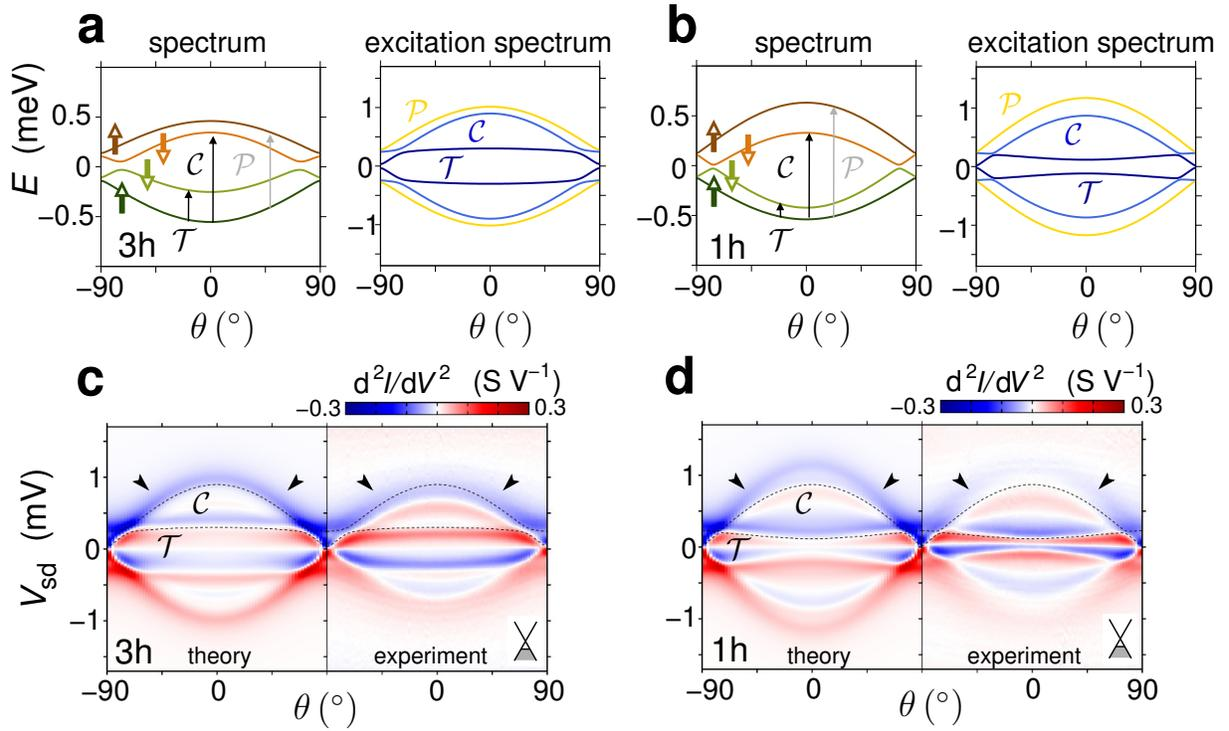


Figure 4. Angular dependence of both spectrum and transport characteristics as the magnetic field is rotated in the CNT plane. **a,b**, Sketch of the spectrum and excitation spectrum at 3h and 1h fillings, respectively, as a function of the polar angle θ formed by an applied magnetic field and the CNT axis. A classification of the inelastic transitions according to the \mathcal{T} , \mathcal{C} and \mathcal{P} operations is still possible. **c,d**, As-measured and KEA transport calculations for the current's second derivative d^2I/dV^2 . The absence of \mathcal{P} transitions is independent of the direction of the applied field. The experimental part of panel **d** has been adapted from [17]. The magnetic field magnitude in panels **a-d** is set to 0.8 T.

	holes (shell $N_h=6$)	electrons (shell $N_e=6$)
Δ_{SO} (meV)	-0.21	-0.4
$\Delta_{\text{KK}'}$ (meV)	0.08	0.04
μ_{orb} (meV/T)	0.51 (3h), 0.51 (2h), 0.55 (1h)	0.43
U (meV) PT		26,5
U (meV) NRG	4,7	
U (meV) KEA	∞ (3h, 1h)	
J (meV) PT	-1.35	-1.4
$\Delta_{\mu} B_{\parallel}$ (meV/T)	-0.05	-0.06
$e\Delta V_{\text{sd}}$ (meV)	0.12	0.28

TABLE I. **Parameter set.** The table shows the parameters used to fit the electronic transport spectra of the CNT in the gate voltage region shown in the main text. It corresponds to the valence quadruplet $N_h=6$ (hole transport), and the conduction quadruplet $N_e=6$ (electron transport), counting the Coulomb diamonds from the band gap. The abbreviations PT, NRG and KEA refer to the three theoretical methods used in our calculations (see text). The experimental data for each Coulomb valley are offset by ΔV_{sd} , and tilted in the magnetic field by $\Delta_{\mu} B_{\parallel}$, resulting in an asymmetry between the measurement in fields parallel and antiparallel to the CNT axis. In all the plots presented in the work both the offset and the tilt have been removed.