Magnetic-field-mediated coupling and control in hybrid atomic-nanomechanical systems

A. Tretiakov¹ and L. J. LeBlanc^{1, 2}

¹Department of Physics, University of Alberta, Edmonton AB, Canada ²Canadian Institute for Advanced Research, Toronto, ON, Canada

Magnetically coupled hybrid quantum systems enable robust quantum state control through Landau-Zener transitions. Here, we show that an ultracold atomic sample magnetically coupled to a nanomechanical resonator can be used to cool the resonator's mechanical motion, to measure the mechanical temperature, and to enable entanglement of more than one of these mesoscopic objects. We calculate the expected coupling for both permanent-magnet and current-conducting nanostring resonators and describe how this hybridization is attainable using recently developed fabrication techniques, including SiN nanostrings and atom chips.

Hybrid quantum systems serve to bring the advantages of multiple quantum technologies together [1, 2]. Currently, no individual platform is ideal – all systems have advantages for performing some tasks, while retaining less-desirable properties in other realms. Whether it is coherence time, facility for exchanging quantum information, or data processing speeds, the reason for an advantage is usually fundamentally tied to a difficulty. For ultracold atoms, isolation from the environment enables excellent coherence and state control, but hinders information transmission to conventional read-out technologies. Combining platforms to exploit the advantages and make irrelevant the disadvantages can lead the way to viable hybrid quantum technologies.

Along with ultracold atoms, nanomechanical solidstate devices are among the leading candidates as components of hybrid systems [3–5]; unlike quantum gases, they have good readout but poor coherence times. Quantum correlations can be transferred between these very different platforms using electric and magnetic field couplings. Ultracold atoms and solid state device hybridization was demonstrated in a variety of systems: with optical fields to cavity modes [6, 7] or vibrating membranes [8–10], and with magnetic fields via nanomechanical magnetic resonators [11–13]. As we will explain in detail, coherent coupling between the atomic and mechanical systems can be used to cool the mechanical motion of the resonators, to measure the mechanical system's temperature, and to transfer correlations between mechanical devices to realize entanglement.

Here, we focus on systems where oscillating magnetic fields are used to drive transitions between long-lived ground states. While these transitions are inherently weaker than those from optical fields, the states' lifetimes are appealing for coherent quantum state control and reversible transfer of quantum coherence between systems. Furthermore, temporal "Landau-Zener" sweeps of an external magnetic field [14, 15] can be used to flip atomic spins while changing the phonon occupation in coupled systems. Unlike previously implemented cantilever designs that have been used to couple to ultracold atoms,

we consider here SiN nanostring resonators [16–19] fabricated with high-tensile stress. For these devices, the mechanical behaviour is dominated by the stress in the string [20] and not the material properties, ultimately leading to high quality factors Q for the resonators, even at room-temperature.

In this work, we frame our discussion in terms of the magnetic-field mediated coupling between neutral alkali metal atoms and a nanomechanical resonator whose magnetic field is generated either by a current [18] or by a permanent magnet [21] (Fig. 1a and b.) In a magnetic field, the Zeeman effect lifts the degeneracy within the ground states, which we describe using the generalized spin operator $\hat{\mathbf{F}} = (\hat{F}_x, \hat{F}_y, \hat{F}_z)$. For the ground states $|F, m_F\rangle$, the Zeeman Hamiltonian is $\hat{H}_{Z} = -\hat{\boldsymbol{\mu}} \cdot \mathbf{B} = g_F \mu_B (\hat{\mathbf{F}} \cdot \mathbf{B})/\hbar$, where q_F is the Landé q-factor and μ_B is the Bohr magneton, and we assume the weak-field limit of the Zeeman effect. Near a nanomechanical magnetic resonator with resonant frequency $\omega_{\rm m}$, the associated oscillating magnetic field $\mathbf{B}_{\mathrm{m}}(\mathbf{r},t) = \mathbf{B}_{\mathrm{m},0}(\mathbf{r})\cos\omega_{\mathrm{m}}t$ drives transitions between ground states. In a static magnetic field, the oscillating field couples to the electronic spin, and the magnetic dipole operator is $\hat{\boldsymbol{\mu}} = -g_F \mu_B \mathbf{F}/\hbar$. For levels $|Fm_F\rangle$ and $|F'm_F'\rangle$ separated by the atomic energy level spacing $\hbar\omega_{\rm a}$ due to a static magnetic field along \mathbf{e}_z , an oscillating magnetic field with amplitude $\mathbf{B}_{\mathrm{m},0} = B_{\mathrm{m},0} \{ \sin \theta, 0, \cos \theta \}$ and frequency $\omega_{\mathrm{m}} = \omega_{\mathrm{a}}$ results in the resonant coupling element

$$\hbar\Omega = \frac{g_F \mu_B B_{m,0}}{\hbar} \langle F' m_F' | \hat{F}_x \sin \theta + \hat{F}_z \cos \theta | F m_F \rangle.$$
 (1)

The first term in the matrix element corresponds to transitions with $m_F' = m_F \pm 1$. For two levels with the same F, in the rotating-wave approximation, the coupling parameter is

$$\frac{\hbar\Omega}{2} = \frac{g_F \mu_B B_{m,0}}{4} \sqrt{F(F+1) - m_F(m_F \pm 1)}.$$
 (2)

The second term in Eq. 1 describes transitions that preserve m_F but change F, corresponding to transitions between hyperfine levels, which are allowed, but are typi-

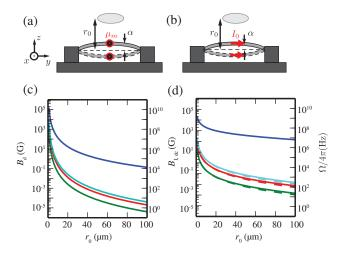


FIG. 1. Nanomechanical magnetic resonator schematics with (a) a permanent magnetic dipole, μ_m and (b) a current carrying wire. Calculated magnetic field (left axes) and coupling parameters for ⁸⁷Rb atoms with F=1 (right axes) from (c) a nanostring with a permanent magnet with $\mu_m=0.067$ nJ/T and (d) a current-carrying wire (calculated to give the per-Ampere coupling). The blue curves indicate the magnitude of the time-independent field component $B_{0z,d}$, while other colours show time-dependent parts $b_d\alpha$ for amplitudes $\alpha=10$ nm (light blue), 5 nm (red), and 1 nm (green). Dashed curves show numerical comparisons.

cally at significantly higher frequencies, and are not discussed here.

One method for creating magnetic coupling between a nanostring and atoms is to deposit a permanent magnet on a small region of the nanostring [21] (Fig. 1a). If the permanent magnet is treated as a point-like dipole μ_m oriented along \mathbf{e}_x , the field created at a distance r_0 above the centre of the nanostring vibrating along \mathbf{e}_z with an amplitude α is [22]

$$B_{\rm d}(t) = \frac{\mu_0 \mu_m}{4\pi r_0^4} [r_0 - 3\alpha \cos(\omega_{\rm m} t)]$$

$$\equiv B_{0x,\rm d} + b_{\rm d} \alpha \cos(\omega_{\rm m} t). \tag{3}$$

Here, we have separated the magnetic field into stationary $B_{0,xd}$ and time-dependent $b_{\rm d}\alpha$ amplitudes, where the gradient of the field $b_{\rm d}=3\mu_m\mu_0/(4\pi r_0^4)$ determines the strength of the spin-flipping field component. In general, the static part is a few orders of magnitude larger than oscillatory part (see Fig. 1c), which leads to additional challenges in experimental design [23].

A second method for implementing magnetic coupling between a nanostring and atoms is to pass current through a conductive nanostring [24–26]. The magnetic field created by a long wire carrying current I_0 along \mathbf{e}_y and vibrating along \mathbf{e}_z is

$$B_{\rm I,dc}(t) = \frac{\mu_0 I_0}{2\pi r_0^2} [r_0 - \alpha \cos(\omega_{\rm m} t)]$$

$$\equiv B_{0x,I} + b_{\rm I} \alpha \cos(\omega_{\rm m} t). \tag{4}$$

Here, the spin-flipping amplitude b_I scales with distance as $1/r_0^2$, which differs from the permanent magnetic dipole moment where $b_{\rm d} \propto 1/r_0^4$. Compared to cantilever geometries, nanostrings facilitate conduction and can take advantage of this improved scaling. Comparisons of this analytical model (Eq. 4) to a numerical simulation show good agreement (see Fig. 1) [27].

If an alternating, out-of-phase current $I_{\rm ac} = I_0 \sin \omega_{\rm dr} t$ passes through the nanostring and $\omega_{\rm ac}$ differs from the atomic resonance frequency, the atoms experience a field

$$B_{\rm I,ac}(t) = \frac{\mu_0 I}{2\pi r_0^2} \left[r_0 \sin \omega_{\rm ac} t + \frac{\alpha}{2} \sin(\omega_{\rm ac} + \omega_{\rm m}) t + \frac{\alpha}{2} \sin(\omega_{\rm ac} - \omega_{\rm m}) t \right].$$
 (5)

The first term arises from the alternating current itself, while the second and third are due to motion of the resonator. If the wire is driven into mechanical oscillation at $\omega_{\rm dr}$ and resonant with the atomic sample at $\omega_{\rm dr} + \omega_{\rm m} = \omega_{\rm a}$, only terms proportional to the mechanical amplitude α address the atoms. This separation of frequencies differentiates transitions driven by mechanical motion from transitions due to fields generated by currents in other parts of the device [12].

Cryogenically cooling the mechanics can reduce energy scales to the level at which quantization of mechanical motion matters [29–32]. To describe this, we promote the resonator's displacement to an operator: $\alpha \to \alpha_0(\hat{a}+\hat{a}^\dagger)$, where $\alpha_0 = \sqrt{\hbar/2m_{\rm eff}\omega_{\rm m}}$ is the zero-point motion of the resonator, $m_{\rm eff}$ is its effective mass, and \hat{a} and \hat{a}^\dagger are mechanical-mode phonon annihilation and creation operators of the mechanical system. By isolating two levels in the atomic system, where for example $|\uparrow\rangle$ and $|\downarrow\rangle$ represent two states with $m_{F\uparrow}$ and $m_{F\downarrow}$, the operator \hat{F}_x becomes $\hat{\sigma}_x = \hat{\sigma}^+ + \hat{\sigma}^-$. In the rotating-wave approximation, this yields a Hamiltonian analogous to the Jaynes-Cummings model [33]

$$\hat{H}_{\rm at} = \hbar \omega_{\rm m} \hat{a}^{\dagger} \hat{a} + \frac{\hbar \omega_{\rm a}}{2} \hat{\sigma}_z + \frac{\hbar g_0}{2} (\hat{\sigma}^{\dagger} \hat{a} + \hat{\sigma}^{-} \hat{a}^{\dagger}), \qquad (6)$$

where $\hat{\sigma}_z = \hat{\sigma}^+ \hat{\sigma}^- - \hat{\sigma}^- \hat{\sigma}^+$, and $\hbar g_0 = g_F \mu_B b \alpha_0 [F(F+1) - m_{F\uparrow} m_{F\downarrow}]^{1/2}/2$ is the single-atom-single-phonon coupling parameter.

One of the great advantages of hybridizing systems with ultracold atoms is the ability to couple single excitations collectively to an ensemble of N atoms [34–36], such that the collective spin operators are $\hat{\sigma}^+ = (1/\sqrt{N}) \sum_i \hat{\sigma}_i^+$ and $\hat{\sigma}^- = (1/\sqrt{N}) \sum_i \hat{\sigma}_i^-$, where the sums run over all N atoms. This many-atom system has an enhanced effective coupling parameter: $g_{\rm eff} = \sqrt{N} g_0$, and Eq. 6 is transformed to the Tavis-Cummings Hamiltonian [33]. To generalize, we simplify notation for the coupled system: $|n, m_F\rangle \to |n, s\rangle$ where n is the number of phonons excited in the resonator and $s = (\uparrow, \downarrow)$ is the spin-state of the two-level atomic system.

Quantum state manipulation becomes possible when control over both the resonator's phonon occupation and the atoms' spin (either collective or single-atom) are possible. Consider a basis of single-spin-atomic states dressed by the phonon-occupation states, where the dressed-state energies are magnetic-field dependent, as shown in Fig. 2(a). In the presence of coupling between the mechanical mode and the atomic spin, magnetic field values B_0 for which $|n+1,\downarrow\rangle$ cross $|n,\uparrow\rangle$ are avoided, and coupled eigenstates [Fig. 2(b)] connect different phonon occupations.

With this connection, we introduce a scheme that uses magnetic-field sweeps across resonance to manipulate quantum states. An adiabatic magnetic field sweep from $B_1 < B_0$ to $B_2 > B_0$ transfers atoms from one spin state to the other as it transfers the resonator from one phonon-number occupation state to a neighboring one. Landau-Zener (LZ) theory [14, 15] gives the probability of complete state transfer

$$p_{\rm LZ}(n) = 1 - \exp\left[-\frac{\pi\hbar n g_0^2}{2g_F \mu_{\rm B}(\Delta B/\Delta t)}\right],\tag{7}$$

where we assume a linear sweep of the magnetic field ΔB in a time Δt (which is sufficiently long). Here, g_0 refers to either the single atom or collective coupling, as the situation dictates, and the n-dependence reflects the amplitude dependence of the coupling, as is well-known in a Jaynes-Cummings ladder. In general, states transform from $|n,\uparrow\rangle \to [\sqrt{p_{\rm LZ}}\,|n+1,\downarrow\rangle + \sqrt{1-p_{\rm LZ}}e^{i\phi}\,|n,\uparrow\rangle]$ or $|n,\downarrow\rangle \to [\sqrt{p_{\rm LZ}}\,|n-1,\uparrow\rangle + \sqrt{1-p_{\rm LZ}}e^{-i\phi}\,|n,\downarrow\rangle]$. By varying the coupling strength and field-sweep duration, we can control $p_{\rm LZ}$ and ϕ to create different states of the system. Efficient state transfer is limited by the available coupling g_0 , though the collective-spin \sqrt{N} -enhancement of $g_0 \to g_{\rm eff}$ and the ability to bring atoms into close proximity to the resonator with atom-chip trapping techniques facilitates this control over the quantum states.

A significant advantage to hybridizing mechanical devices with atoms is the wide range of opportunities in applications for quantum state control. Here we discuss cooling a resonator's mechanical motion, nanomechanical thermometry, and entangling multiple resonators. In all cases, these protocols are robust to technical noise that can arise due to magnetic field fluctuations, so long as the sweep's beginning and ending points are far from resonance.

The proficiency with which atoms can shed energy though the emission of electromagnetic radiation enables the cooling of coupled mechanical systems. In previous work, optical coupling between atoms and a membrane cooled mechanical motion [10, 37]. Here, we propose a scheme to remove phonon excitations from the mechanics by selectively flipping the spins of the atomic system using a series of magnetic field sweeps and optical pumping pulses (Fig. 2). We describe the process for a single spin, but imagine the process proceeding in parallel for

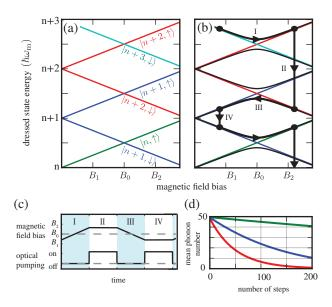


FIG. 2. Mechanical cooling scheme. (a) Ladder of uncoupled phonon-spin dressed states. (b) Coupled phonon-spin states (black), with thick lines indicating magnetic field sweeps I, III and V, and optical-pumping spin-flip purification II and IV. (c) Conceptual timing sequence for magnetic field sweeps (blue shaded regions) and optical pumping (OP) pulses (white regions) I through V. (d) Reduction in mean phonon number, per spin, as the cooling sequence progresses, for an initial $\bar{n}=50$ and $p_{\rm LZ}(1)=1$ (red), 0.5 (blue), and 0.1 (green). Each "step" is one sweep and one OP pulse.

many spins. To begin, the spin must be optically pumped into the low-field seeking state $|\downarrow\rangle$. Next, the sequence of sweeps and pulses begins. First, a magnetic field sweeps across the resonance from B_1 to B_2 to transfer the atom to the high-field seeking state $|\uparrow\rangle$, and onto the branch with one less phonon (I). Second, an optical pumping pulse resonant at this higher field B_2 flips any $|\uparrow\rangle$ spins to $|\downarrow\rangle$ (II). Third, the magnetic field sweeps back from B_2 to B_1 to put the spin into $|\uparrow\rangle$, on the branch with one less phonon (III). Fourth, an optical pumping pulse resonant at B_1 flips $|\uparrow\rangle$ spin to $|\downarrow\rangle$ (IV). From this point, the sequence repeats, and the number of phonons in the mechanical resonator is sequentially reduced. The use of optical pumping pulses serves to "reset" the system after each LZ sweep, and ensures that spins do not get on the wrong branch, upon which they would act heat the resonator. Furthermore, the spontaneous emission associated with these pulses carries entropy out of the system.

Even if the probability $p_{\rm LZ}$ of a spin-flipping transition for each individual process is small, that fraction of an ensemble is active in the cooling process. In the high-temperature limit $(\bar{n}\gg 1)$, each sweep across resonance with LZ probability $p_{\rm LZ}$ in a system with N atomic spins and a mean number \bar{n} of mechanical phonons removes as many phonons as atoms that undergo a spin flip: $\Delta \bar{n} = p_{\rm LZ}(\bar{n})N$, and each sweep (assuming no ther-

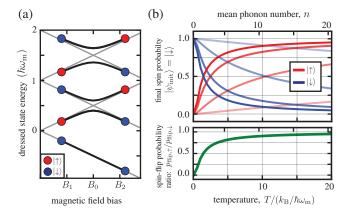


FIG. 3. An atomic thermometer for mechanics. (a) Near the bottom of the phonon-occupation ladder, the probability of spin-state transfer from $|\uparrow\rangle\rightarrow|\downarrow\rangle$ depends on the LZ probability $p_{\rm LZ}$, except for the lowest state, for which $p_{\rm LZ}(0)=0$. (b, upper) Assuming Bose-Einstein statistics of phonon-number occupation in the mechanical mode, the probability of a spin-flip from $|\downarrow\rangle$ depends on temperature for all $p_{\rm LZ}$ (darkest curve is $p_{\rm LZ}(1)=1.0$, with $p_{\rm LZ}(1)=0.75,~0.50,~0.25$ also shown with respectively fainter curves.) (b, lower) The ratio of transfer probability $p_{\rm flip,\downarrow}$ from $|\downarrow\rangle$ to $p_{\rm flip,\uparrow}$ from $|\uparrow\rangle$ is is independent of $p_{\rm LZ}(n)$ and depends strongly on temperature below $\bar{n}\approx 10$, making this atomic-state probability measurement a good temperature indicator.

malization) yields $\Delta T = \hbar \omega_{\rm m} N \Delta \bar{n}/k_{\rm B}$, where this temperature is associated with the phonon occupation of mechanical modes. For $\omega_{\rm m}/2\pi=850$ kHz and $N=10^5$, this change in temperature is $\Delta T = p_{LZ}(\bar{n}) \times 4.1$ K for each sweep. Though this cooling may be modest for roomtemperature systems, this scheme does not lose efficacy until the n = 0 mode is significantly occupied, as seen in the calculation of the phonon number reduction in Fig. 2d (which does not assume the high-temperature limit). This type of cooling should have a significant impact on cryogenically cooled systems requiring the transition from 4 K to lower temperatures. For a single ⁸⁷Rb atom in its F = 1 ground state and a nanostring frequency with $\omega_{\rm m}/2\pi = 850$ kHz ($B_0 = 1.43$ T) and $m_{\mathrm{eff}} = 8.4 \times 10^{-13}$ kg, if the atom is a distance $r_0 = 1 \ \mu\mathrm{m}$, we find $g_0 = 21 \text{ s}^{-1}$ and magnetic field ramps over 1 mG must last about 1 s to provide efficient of cooling at the lowest phonon occupations [23], though this time scales as 1/n and these times may be faster for higher phonon occupations. Further, cooling must happen faster than rethermalization in order to be effective, which is viable for the high-Q, high-frequency nanostrings we consider here $(Q \approx 10^6)$ [17, 18].

The asymmetry of state transfer at low phonon numbers [29, 38] offers a unique opportunity for mechanical thermometry. For single sweeps across resonance, spin flip probability $p_{\rm flip}$ depends on the occupation of the n=0 phonon mode. Consider sweeps from high-to-low field (Fig. 3a): atomic spins prepared in $|\uparrow\rangle$ (through op-

tical pumping, for instance) will all experience spin flips with the probability $p_{\text{flip},\uparrow} = p_{\text{LZ}}$, while atomic spins prepared in $|\downarrow\rangle$ will undergo transfer with $p_{\text{flip},\downarrow} = p_{\text{LZ}}$ only if the phonon occupation n > 0. Fig. 3b shows the probability of spin flip in this second case, for phonon occupations at mechanical temperatures T assuming Bose-Einstein statistics [23]. The ratio of spin transfer between initial states $|\uparrow\rangle$ and initial states $|\downarrow\rangle$ [measured either using several measurements in single- or low-atom number experiments, or in an ensemble measurement for large-atom-number experiments is independent of $p_{\rm LZ}$ and depends only on the ground state population, given by the Boltzmann factor such that $p_{\text{flip}\downarrow}/p_{\text{flip}\uparrow} =$ $\exp(-\hbar\omega_{\rm m}/k_{\rm B}T)$. As shown, this ratio of probabilities is strongly temperature-dependent below a mean phonon occupation of approximately 10, enabling sensitive thermometry in a difficult-to-access regime [29–32, 40, 41] using LZ sweeps.

Another avenue for quantum control using these LZ sweeps is to entangle spatially separated resonators by individually coupling to the same atomic ensemble at different times (for example, by transporting the atoms from one location to the other in a magnetic or optical trap). Consider the initial state of two Fock-like resonators $|\psi_i\rangle = |n_1, n_2, \uparrow\rangle$. A two-step procedure starts with the atoms near the first mechanical system (with n_1 phonons) that first undergoes a sweep with probability $p_{\rm LZ} = p_1$. Next, the atoms are moved to the second mechanical system (with n_2 phonons) and a second sweep with probability of $p_{\rm LZ} = p_2$ results in a final state of the combined system

$$|\psi_f\rangle = \left[\sqrt{p_1 p_2} |n_1 + 1, n_2 - 1, \uparrow\rangle + \sqrt{\bar{p}_1 \bar{p}_2} |n_1, n_2, \uparrow\rangle \right] + \left[\sqrt{p_1 \bar{p}_2} |n_1 + 1, n_2, \downarrow\rangle + \sqrt{\bar{p}_1 p_2} |n_1, n_2 + 1, \downarrow\rangle \right],$$

where $\bar{p} = 1 - p$. In the case where $p_1 = p_2 = 1/2$, a spin measurement will project the two resonators in an entangled state: either $|\psi_f\rangle = (|n_1 + 1, n_2\rangle + |n_1, n_2 + 1\rangle)/\sqrt{2}$ upon making an atomic measurement $|\uparrow\rangle$ or $|\psi_f\rangle$ = $(|n_1,n_2\rangle+|n_1+1,n_2-1\rangle)/\sqrt{2}$ if the atomic measurement yields $|\downarrow\rangle$. Near the ground state, when n_1 or $n_2 = 0$, a sweep across resonance cannot flip the spin $(|0,\downarrow\rangle \rightarrow |0,\downarrow\rangle)$. In the case where $n_1 = n_2 = 0$ and the initial state is $|\psi_i\rangle = |0,0,\uparrow\rangle$, the final state in the protocol described above results in the state $|\psi_f\rangle$ = $\sqrt{p_1}|1,0,\downarrow\rangle + \sqrt{\overline{p_1p_2}}|0,1,\downarrow\rangle + \sqrt{\overline{p_1}\overline{p_2}}|0,0,\uparrow\rangle$. When $p_1 =$ $(1-p_1)p_2$, the resonators are left in an equal-amplitude entangled state upon a $|\downarrow\rangle$ measurement of the atomic spin. The special case where $p_1 = 1/2$ and $p_2 = 1$ yields the state $[|\psi_f\rangle = (|1,0\rangle + |0,1\rangle)/\sqrt{2}]$ in the resonator even without measuring the atoms.

Through this protocol, the atoms act as a coherent bus for quantum correlations, such that unconnected nanomechanical devices can be entangled. Upon expanding this protocol to many nanostrings, this can be used to create a network of coupled resonators.

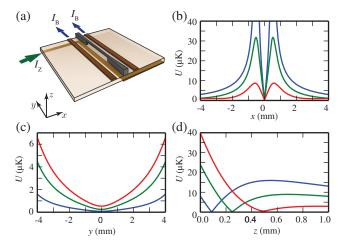


FIG. 4. (a) Schematic atom chip design, with grey nanostring. Wires at the bottom form a Z-shaped structure with current I_Z for magnetic trapping. Bias wires at the top are placed close to the nanostring to aid magnetic transport and to cancel the nanostring's offset, B_{0x} . (b,c,d) Magnetic trap cross-section for $|F=1,m_F=-1\rangle$ ⁸⁷Rb atoms in three spatial directions during magnetic transport towards the z=0 surface, from $I_Z=10A$ (red) to 6 A (green) to 2 A(blue), all with parallel bias wire current $I_B=-5$ A.

Finally, we consider an architecture optimized for hybridizing ultracold atoms and a nanostring resonator, including the atoms' location and overall trapping potential; nanostring geometry; and fabrication considerations. For atom trapping, we consider two different technologies. The most integrated method is to use an atom-chip [42]. A Z-shaped wire deposited on the chip's bottom surface (Fig. 4) magnetically traps atoms a distance 0.5 mm from the top surface of a 0.5 mm thick chip, with $I_Z = 10$ A and equal currents $I_B = 5$ A in two parallel wires separated by d = 1 mm that create a bias field. Atoms can be brought closer to the nanostring by ramping the trapping current I_Z down to 2 A (Fig. 4). While magnetic traps are the most convenient for microfabricated integration, they permit only magnetically trappable atoms $(m_F q_F > 0)$; an optical dipole trap [43] is necessary for other states. The integration of atom chips and optical traps has been done, both by maintaining a sufficient distance from the chip surface [44], or including reflective elements on the chip surface [45] or waveguided optical fields [46].

High-tensile stress SiN nanostring resonators are a promising technology for these systems, where the string's fundamental mode $\omega_{\rm m}$ can be matched to atomic resonance $\omega_{\rm a}$ by tuning the Zeeman splitting. As an example, a 200 μ m long-string, with width of 2.75 μ m and thickness of 350 μ m has effective mass $m_{\rm eff} = 8.4 \times 10^{-13}$ kg and room-temperature Q factor 1.6×10^5 for the fundamental mode $\omega_{\rm m}/2\pi = 850$ kHz [18]. For moderately larger frequencies $\omega_{\rm m}$, shorter strings can be fabricated without dramatically affecting Q. Estimat-

ing the decoherence rate $\gamma_{\rm dec}=k_{\rm B}T_{\rm s}/\hbar Q$ (where $T_{\rm s}$ is the substrate temperature) [11], the room-temperature decoherence of these nanostrings will be approximately $\gamma_{\rm dec}/2\pi=39$ MHz, whereas at 4 K, this improves to $\gamma_{\rm dec,4K}/2\pi=520$ kHz and at 10 mK, $\gamma_{\rm dec,10mK}/2\pi=1.3$ kHz. We expect improvement over the type of cantilever design previously implemented with a hot vapour of atoms $(Q=10^3)$ [12] and with trapped, laser-cooled atoms $(Q=10^4)$ at $r_0=100$ μ m [13].) The performance of these nanostrings is similar carbon nanotubes that use surface effects as the coupling mechanism between the mechanical motion of the atoms and the resonator [47, 48], with $Q=2.5\times10^5$, and $\gamma_{\rm dec}/2\pi=2.2$ Hz at a distance 1.67 μ m, giving a collective coupling $\Omega=710$ s⁻¹ [19].

In conclusion, the magnetic coupling in a hybrid quantum systems of ultracold atoms and magnetic mechanical resonators provides a means for quantum control through adiabatic magnetic field sweeps. With the advantages of large Q-factors in SiN nanostring resonators, the controlled transfer of quanta between atomic and mechanical systems provides a new pathway to mechanical cooling, a new technique for determining the temperature of mechanical resonators near their ground states, and the entanglement of mesoscopic objects. As work progresses towards understanding and harnessing quantum mechanics on meso- and macroscopic scales in mechanical systems. the relative ease with which quantum degrees of freedom in atomic systems can be controlled lends many advantages for manipulating and measuring the mechanical degrees of freedom, as demonstrated here. Together, these hybrid systems will provide a path towards a fundamental understanding of the quantum-to-classical transition, and, especially with cryogenic cooling and superconducting elements [28], will offer possibilities for exploiting the richness of quantum coherence in practical technologies.

The authors gratefully acknowledge E. Saglamyurek, J. P. Davis, T. S. Biswas, and B. D. Hauer for helpful conversations and ES and JPD for careful readings of this manuscript. This work was generously supported by the University of Alberta; the Faculty of Science; the Natural Sciences and Engineering Research Council (NSERC RGPIN-2014-6618); Alberta Innovates - Technology Futures (AITF); and the Canada Research Chairs (CRC) Program.

P. Treutlein et al., Hybrid Mechanical Systemsedited by M. Aspelmeyer, T. J. Kippenberg, and F. Marquardt (Springer, Berlin, 2014), pp. 327–351.

^[2] G. Kurizki *et al.*, Proc. Nat. Acad. Sci. (USA) **112**, 3866 (2015).

^[3] Y. S. Greenberg, Y. A. Pashkin, and E. Il'ichev, Uspekhi Fizicheskikh Nauk 182, 407 (2012).

^[4] M. Poot and H. S. J. van der Zant, Phys. Rep. 511, 273

- (2012).
- [5] M. Aspelmeyer, T. J. Kippenberg, and F. Marquardt, Rev. Mod. Phys. 86, 1391 (2014).
- [6] J. Ye, D. W. Vernooy, and H. J. Kimble, Phys. Rev. Lett. 83, 4987 (1999).
- [7] J. M. Raimond, M. Brune, and S. Haroche, Rev. Mod. Phys. 73, 565 (2001).
- [8] S. Camerer et al., Phys. Rev. Lett. 107, 223001 (2011).
- [9] B. Vogell et al., Phys. Rev. A 87, 023816 (2013).
- [10] A. Jöckel et al., Nat. Nanotechnol. 10, 55 (2015).
- [11] D. Hunger *et al.*, Comptes Rendus Physique **12**, 871 (2011).
- [12] Y.-J. Wang et al., Phys. Rev. Lett. 97, 227602 (2006).
- [13] C. Montoya et al., Phys. Rev. A 91, 063835 (2015).
- [14] J. R. Rubbmark, M. M. Kash, M. G. Littman, and D. Kleppner, Phys. Rev. A 23, 3107 (1981).
- [15] M. F. O'Keeffe, E. M. Chudnovsky, and D. A. Garanin, Phys. Rev. B 87, 174418 (2013).
- [16] S. S. Verbridge et al., J. Appl. Phys. 99, 124304 (2006).
- [17] S. S. Verbridge, H. G. Craighead, and J. M. Parpia, Applied Physics Letters 92, 013112 (2008).
- [18] T. S. Biswas *et al.*, Applied Physics Letters **101**, 093105 (2012).
- [19] Z. Darázs et al., Phys. Rev. Lett. **112**, 133603 (2014).
- [20] S. Schmid, K. D. Jensen, K. H. Nielsen, and A. Boisen, Phys. Rev. B 84, 165307 (2011).
- [21] Z. Diao et al., J. Vac. Sci. Technol. B 31, 051805 (2013).
- [22] S. K. Steinke et al., Phys. Rev. A 84, 023841 (2011).
- [23] See Supplementary Materials for details.
- [24] J. Sulkko et al., Nano Lett. 10, 4884 (2010).
- [25] T. Larsen *et al.*, Applied Physics Letters **98**, 121901 (2011).
- [26] O. Kálmán, T. Kiss, J. Fortágh, and P. Domokos, Nano Lett. 12, 435 (2012).
- [27] The numerical simulation assumes vibration in the first harmonic of the standing wave, and treats the string as a set of short straight wires connected in series.
- [28] S. Bernon et al., Nature Communications 4, 1 (2013).
- [29] J. D. Teufel et al., Nature **475**, 359 (2011).
- [30] S. M. Meenehan et al., Phys. Rev. X 5, 041002 (2015).
- [31] E. E. Wollman et al., Science **349**, 952 (2015).
- [32] R. Riedinger et al., Nature 530, 313 (2016).
- [33] B. W. Shore and P. L. Knight, J. of Modern Optics 40, 1195 (1993).
- [34] B. Shore and P. Knight, J. of Modern Optics 40, 1195 (1993).
- [35] P. Treutlein et al., Phys. Rev. Lett. 99, 1 (2007).
- [36] J. Verdú et al., Phys. Rev. Lett. 103, 043603 (2009).
- [37] K. Hammerer et al., Phys. Rev. A 82, 021803 (2010).
- [38] A. J. Weinstein *et al.*, Phys. Rev. X 4, 041003 (2014).
- [39] See Supplementary Materials for details.
- [40] M. L. Gorodetsky et al., Opt. Express 18, 23236 (2010).
- [41] A. J. R. MacDonald et al., Phys. Rev. A 93, 013836 (2016).
- [42] Atom Chips edited by J. Reichel and V. Vuletíc (Wiley-VCH, Weinheim, Germany, 2011).
- [43] R. Grimm, M. Weidemüller, and Y. N. Ovchinnikov, Adv. At. Mol. Opt. Phys. 42, 170 (2000).
- [44] L. J. LeBlanc et al., Phys. Rev. Lett. 106, 025302 (2011).
- [45] C. J. E. Straatsma et al., Opt. Lett. 40, 3368 (2015).
- [46] J. P. Burke et al., Phys. Rev. A 65, 043411 (2002).
- [47] R. Fermani, S. Scheel, and P. L. Knight, Phys. Rev. A 75, 062905 (2007).
- [48] P. G. Petrov et al., Phys. Rev. A 79, 043403 (2009).

Supplement to: Magnetic-field-mediated coupling and control for hybrid atomic-nanomechanical systems

A. Tretiakov¹, L. J. LeBlanc^{1,2}

¹Department of Physics, University of Alberta, Edmonton AB, Canada ²Canadian Institute for Advanced Research, Toronto, ON, Canada

Temperature probe calculations

To determine the spin-population dependence for the temperature probe application we consider the occupation of phonon modes of the mechanical oscillator at various temperatures, as determined by the Bose-Einstein statistics for a thermal distribution

$$P_{\omega}(n) = \frac{e^{-n\hbar\omega_{\rm m}/k_BT}}{\sum_n e^{-n\hbar\omega_{\rm m}/k_BT}} = e^{-n\hbar\omega_{\rm m}/k_BT} \left(1 - e^{-\hbar\omega_{\rm m}/k_BT}\right).$$

Next, we consider the action of the Landau-Zener sweeps. For n > 0:

$$\begin{split} |n,\uparrow\rangle &\to \left[\sqrt{p_{\rm LZ}(n+1)}\,|n+1,\downarrow\rangle + \right. \\ & \left. \sqrt{1-p_{\rm LZ}(n+1)}\,\,e^{i\phi}\,|n,\uparrow\rangle \,\right] \\ |n,\downarrow\rangle &\to \left[\sqrt{p_{\rm LZ}(n)}\,|n-1,\uparrow\rangle + \sqrt{1-p_{\rm LZ}(n)}\,\,e^{-i\phi}\,|n,\downarrow\rangle \right] \end{split}$$

and for n = 0

$$\begin{split} |0,\uparrow\rangle &\to \left[\sqrt{p_{\mathrm{LZ}}(1)}\,|1,\downarrow\rangle + \sqrt{1-p_{\mathrm{LZ}}(1)}\,\,e^{i\phi}\,|0,\uparrow\rangle\right] \\ |0,\downarrow\rangle &\to |0,\downarrow\rangle \end{split}$$

where $p_{\rm LZ}(n)$ is the phonon-dependent Landau-Zener (LZ) probability of making an adiabatic transition across the level crossing. The phonon dependence comes from the amplitude dependence of coupling strength, such that the avoided crossings have a separation $\sqrt{n}g_0$ in any Jaynes-Cummings ladder. The calculated phonon-number-dependence of the probability for adiabatic Landau-Zener transitions is shown in Fig. S1.

To determine the probability of spin flip after a sweep from one state to another, we determine the probability of occupation for each phonon number state for a thermal distribution at temperature T, and then apply the LZ sweep to a single state of this form. These states are numerically represented and include phonon number states up to 40 times their average phonon number in the basis $|\psi\rangle \rightarrow \left[\sqrt{P_{\omega}(0)}\downarrow,\sqrt{P_{\omega}(0)}\uparrow,\sqrt{P_{\omega}(1)}\downarrow,\sqrt{P_{\omega}(1)}\uparrow,\sqrt{P_{\omega}(2)}\downarrow,\sqrt{P_{\omega}(2)}\uparrow,\ldots\right]$. The L-Z sweep can be im-

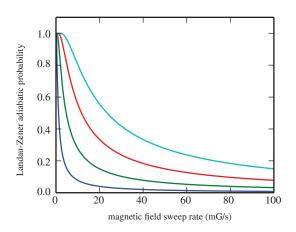


FIG. S1. (a) Calculated Landau-Zener probability for adiabatic transition for different average phonon numbers \bar{n} vs. rate of the sweep $\Delta B/\Delta T$. Blue: n=5, green: n=20, red: n=50, cyan: n=100.

plemented as a matrix operation on this state

$$\hat{LZ} = \begin{bmatrix} 1 & 0 & 0 & 0 & 0 & 0 \\ 0 & \tilde{p}(1) & \bar{p}(1) & 0 & 0 & 0 \\ 0 & \bar{p}(1) & \tilde{p}(1) & 0 & 0 & 0 & \dots \\ 0 & 0 & 0 & \tilde{p}(2) & \bar{p}(2) & 0 \\ 0 & 0 & 0 & \bar{p}(2) & \tilde{p}(2) & 0 \\ 0 & 0 & 0 & 0 & 0 & \tilde{p}(3) \\ \vdots & & & \ddots \end{bmatrix}$$

where $\bar{p}(n) = \sqrt{p_{\rm LZ}(n)}$ and $\tilde{p}(n) = \sqrt{1 - p_{\rm LZ}(n)}$. The resulting state is then analyzed in terms of the spin population to determine how many spins flipped and how many stayed the same by finding the expectation value $\langle \psi_{\rm f} | \hat{\rm S}_{\uparrow} | \psi_{\rm f} \rangle$ if the originally atom was in spin-down state and $\langle \psi_{\rm f} | \hat{\rm S}_{\downarrow} | \psi_{\rm f} \rangle$ if the atom was with spin up, where $|\psi_{\rm f}\rangle$ is the wave function after the sweep and the spin operators are given by

Using this formalism, we can determine the probability for spin state transfer ("spin flipping") for a particular distribution of energies among the phonon number states,

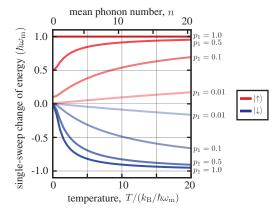


FIG. S2. (a) Calculated energy change per Landau-Zener sweep, for initial states $|\psi_{\rm init}\rangle = |\uparrow\rangle$ (red) and $|\psi_{\rm init}\rangle = |\downarrow\rangle$ (blue). Calculation are performed for sweeps where the lowest Landau-Zener probability is $p_{\rm LZ}(n=1) = p_1 = 1.0, 0.5, 0.1$, and 0.01.

and the ratio of these probabilities for different initial states. While the above methodology will work for any distribution, we consider here the Bose-Einstein thermal distribution of phonon modes, for which we can also obtain analytic expressions. Starting in the atomic spin state $|\psi_{i,at}\rangle = |\uparrow\rangle$, the a measurement of the final spin expectation value is $p_{\text{flip},\downarrow} = \langle \psi_{\text{f}} | \hat{S}_{\uparrow} | \psi_{\text{f}} \rangle = \sum_{n=0} p_{\text{LZ}}(n+1)x^n(1-x)$, and starting with the atomic spin state $|\psi_{i,at}\rangle = |\uparrow\rangle$ results in a measurement of the spin-flipping probability $p_{\text{flip},\uparrow} = \langle \psi_{\text{f}} | \hat{S}_{\downarrow} | \psi_{\text{f}} \rangle = \sum_{n=1} p_{\text{LZ}}(n)x^n(1-x)$, where $x = \exp(-\hbar\omega_{\text{m}}/k_BT)$. The ratio of these probabilities is simply the Boltzmann factor for the zero-phonon state $p_{\text{flip}\downarrow}/p_{\text{flip}\uparrow} = \exp(-\hbar\omega_{\text{m}}/k_BT)$, and a measure of the ratio of spins flipped gives a measure of the ground state occupation, and thus, a measure of temperature.

For estimates of temperature at higher phonon number occupations, one could use the amplitude dependence of the coupling parameter together with the LZ spin-flip probability's exponential dependence on the coupling parameter. By measuring the probability of a spin flip, extracting the coupling parameter, and relating this to the amplitude, the temperature can be found through the relationship

$$\langle \hat{\alpha}^2 \rangle = \frac{\hbar}{2 m_{\rm eff} \omega_{\rm m}} \left(\frac{1 + e^{-\hbar \omega_{\rm m}/k_B T}}{1 - e^{-\hbar \omega_{\rm m}/k_B T}} \right).$$

where the nanostring's displacement operator is $\hat{\alpha} = \alpha_0(\hat{a} + \hat{a}^{\dagger})$.

The temperature dependence of the cooling scheme also depends on the occupation of the ground phonon state (which is not active in cooling). Fig. S2 shows the change in energy for a single sweep starting in either the atomic spin state $|\psi_{i,at}\rangle = |\uparrow\rangle$ (red) or $|\psi_{i,at}\rangle = |\downarrow\rangle$ (blue) for several different $n_{\rm ph} = 1$ LZ probabilities for high-to-low magnetic field sweeps.

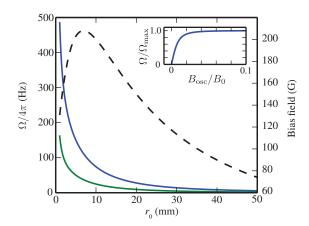


FIG. S3. Local bias field (dashed, right axis) produced by two long on-chip wires (width of 10 μ m, thickness 4 μ m, separated by 10 μ m) carrying a current of 1 A, and corresponding coupling parameters for a nanostring with permanent magnet (blue) and dc current (green), where the permanent magnet's moment and current are chosen to create constant offset equal to the corresponding bias field. The nanostring is located at 4 μ m above the chip's surface. Inset: the ratio of coupling constant Ω to the maximum possible coupling constant $\Omega_{\rm max} = \Omega B_0/\chi B_{\rm osc}$, as a function of oscillating-field-to-biasfield ratio, showing a maximum value when the oscillating field magnitude is large. For a fixed available B_0 , this sets a limit for the coupling strength.

Calculating effective cooling

The calculation of effective cooling (as measured by the reduction of \bar{n}) in Fig. 2d is found by assuming the above dynamics of the LZ sweeps, and by simulating optical pumping as an incoherent process that transfers populations (as opposed to amplitudes, as above). After a series of one-LZ-sweep, one-OP-pulse steps, \bar{n} is determined, and this is plotted.

Limits on coupling strength

As described in the main text, both the permanent-magnet and direct-current coupling schemes result in an inconvenient stationary magnetic field B_{0x} ($B_{0x,d}$ or $B_{0x,I}$). Estimates of the coupling parameter above (Eq. 2) assume the external quantization field B_{0z} is perpendicular to the oscillating field $B_{\mathrm{m,0}}$, but the stationary component of the resonator's field is parallel. Since the relevant quantization field is the quadrature sum of these components, Ω is reduced because the oscillating field orthogonal to the effective quantization axis is $B_{\mathrm{m,\perp}} = B_{0z}B_{\mathrm{m,0}}/[B_{0z}^2 + \chi^2 B_{\mathrm{m,0}}^2]^{1/2}$, where the parameter fixing the ratio of oscillating to constant field is $\chi = r_0/3\alpha$ or $\chi = r_0/\alpha$, in the case of the permanent-magnet or the direct-current nanostrings, respectively [Eqs. (3) and (4)]. In an experiment where the external field is technically limited to B_{0z} , attempts to

increase the coupling strength (e.g. by putting more magnetic material in one case and running larger current in the other) shift the quantization axis towards \mathbf{e}_x and, the coupling parameter is limited to $\hbar\Omega_{\rm max} = (g_F\mu_{\rm B}\Omega B_{0z}/\hbar\chi) \langle F'm_F'|\hat{F}_x\sin\theta + \hat{F}_z\cos\theta |Fm_F\rangle$. One solution to this unwanted bias field is to use a compensating field created by permanent magnetic elements [35][49] or in a simpler, tunable design, with two parallel wires

on a chip surface to create bias fields (see Fig. S3). While the ac-current method does not suffer from this accompanying bias field, this current will drive oscillation in the resonator [18] and prevent attempts to reach the lowest temperatures.

[49] Y. F. Leung $et\ al.,\ {\rm Rev}\ {\rm Sci}\ {\rm Instrum}\ {\bf 85},\ 053102$ (2014).