Corrected Bayesian information criterion for stochastic block models

JIANWEI Hu^a, Hong Qin^{a,b}, Ting Yan^a and Yunpeng Zhao^c ^aCentral China Normal University, ^bZhongnan University of Economics and Law & ^cArizona State University

September 18, 2019

Abstract

Estimating the number of communities is one of the fundamental problems in community detection. We re-examine the Bayesian paradigm for stochastic block models and propose a "corrected Bayesian information criterion" (CBIC), to determine the number of communities and show that the proposed criterion is consistent under mild conditions as the size of the network and the number of communities go to infinity. The CBIC outperforms those used in Wang and Bickel (2017) and Saldana, Yu and Feng (2017) which tend to underestimate and overestimate the number of communities, respectively. The results are further extended to degree corrected stochastic block models. Numerical studies demonstrate our theoretical results.

KEY WORDS: Consistency; degree corrected stochastic block model; network data; stochastic block model.

^{*}Jianwei Hu, Department of Statistics, Central China Normal University, Wuhan, P.R. China, 430079 (Email: jwhu@mail.ccnu.edu.cn). Hong Qin, Department of Statistics, Central China Normal University, Wuhan, P.R. China, 430079 (Email: qinhong@mail.ccnu.edu.cn) and Department of Statistics, Zhongnan University of Economics and Law, Wuhan, P.R. China, 430073 (Email: z0000020@zuel.edu.cn). Ting Yan, Department of Statistics, Central China Normal University, Wuhan, P.R. China, 430079 (Email: tingyanty@mail.ccnu.edu.cn). Yunpeng Zhao, School of Mathematical and Natural Sciences, Arizona State University, Tempe AZ, USA, 85281 (Email: Yunpeng.Zhao@asu.edu). All four authors contributed equally to this article.

1 Introduction

Community structure is one of the most widely used structures for network data. For instance, peoples form groups in social networks based on common locations, interests, occupations, etc.; proteins form communities based on functions in metabolic networks; publications can be grouped to communities by research topics in citation networks. The links (or edges) between nodes are generally dense within communities and relatively sparse between communities. Identifying such sub-groups provides important insights into network formation mechanism and how network topology affects each other.

The stochastic block model (SBM) proposed by Holland, Laskey and Leinhardt (1983) is one of the best studied network models for community structures. See Snijders and Nowicki (1997) and Nowicki and Snijders (2001) for a first application of the SBM in community detection. We briefly describe the model. Let $A \in \{0,1\}^{n \times n}$ be the symmetric adjacency matrix of an undirected graph with n nodes. In the SBM with k communities, each node is associated with a community, labeled by $z_k(i)$, where $z_k(i) \in [k]$. Here $[m] = \{1, \ldots, m\}$ for any positive integer m. In other words, the nodes are given a community assignment $z_k : [n] \to [k]^n$. The diagonal entries of A are zeros (no self-loop) and the entries of the upper triangle matrix A are independent Bernoulli random variables with success probabilities that only depend on the community labels of nodes i and j. That is, all edges are independently generated given the node communities, and for a certain probability matrix $\theta_k = \{\theta_{kab}\}_{1 \le a,b \le k}$,

$$P(A_{ij} = 1 \mid z_k(i), z_k(j)) = \theta_{kz_k(i)z_k(j)}.$$

For simplicity, θ_k and z_k are abbreviated to θ and z, respectively.

A wide variety of methods have been proposed to estimate the latent community membership of nodes in an SBM, including modularity (Newman, 2006a), profile-likelihood (Bickel and Chen, 2009), pseudo-likelihood (Amini et al., 2013), variational methods (Daudin, Picard and I

2008; Latouche, Birmele and Ambroise, 2012), spectral clustering (Rohe, Chatterjee and Yu, 2011; Fishkind et al., 2013; Jin, 2015), belief propagation (Decelle et al., 2011), etc. The asymptotic properties of these methods have also been established under different settings (Bickel and Chen, 2009; Rohe, Chatterjee and Yu, 2011; Celisse, Daudin and Pierre, 2012; Bickel et al., 2013; Gao, Lu and Zhou, 2015; Zhang and Zhou, 2016).

However, most of these works assume that the number of communities k is known a priori. In a real-world network, k is usually unknown and needs to be estimated. Therefore, it is of importance to investigate how to choose k (called model selection in this article). Some methods have been proposed in recent years, including a recursive approach (Zhao, Levina and Zhu, 2011), spectral methods (Le and Levina, 2015), sequential tests (Bickel and Sarkar, 2015; Lei, 2016), and network cross-validation (Chen and Lei, 2018). The likelihood-based methods for model selection have also been proposed (Daudin, Picard and Robin, 2008; Latouche, Birmele and Ambroise, 2012; Saldana, Yu and Feng, 2017).

Wang and Bickel (2017) proposed a penalized likelihood method with the penalty function

$$\lambda \frac{k(k+1)}{2} n \log n, \tag{1.1}$$

where λ is a tuning parameter. An alternative penalty function $\frac{k(k+1)}{2} \log n$ (called the "BIC") was used to select the number of communities in Saldana, Yu and Feng (2017). As will be shown later in the paper, using the penalty function (1.1) and the BIC to estimate k tends to underestimate and overestimate the number of communities respectively. We therefore propose a "corrected Bayesian information criterion" (CBIC) that is in the midway of those two criteria. Specifically, we propose the following penalty function

$$\lambda n \log k + \frac{k(k+1)}{2} \log n,\tag{1.2}$$

which is lighter than (1.1) used by Wang and Bickel (2017) and is heavier than the BIC

penalty used by Saldana, Yu and Feng (2017). Rigorously speaking, Wang and Bickel (2017) dealt with the marginal log-likelihood where z as latent variables are integrated out, while we plug a single estimated community assignment into the log-likelihood.

For fixed k, Wang and Bickel (2017) established the limiting distribution of the loglikelihood ratio under model misspecification – both underfitting and overfitting, and thereby determined an upper bound $o(n^2)$ and a lower bound n of the order of the penalty term for a consistent model selection. Based on the work of Wang and Bickel (2017), we derived new upper and lower bounds for increasing k. According to our theory (see the proof of Theorem 4 for details), the main orders of both the upper and lower bounds are $n \log k$. In this sense, the bounds we obtained are sharp. Based on these results, we establish the consistency of the CBIC in determining the number of communities. The results are further extended to degree corrected block models. Along the way of proving consistency, we also obtain the Wilks theorem for stochastic block models.

The remainder of the paper is organized as follows. In Section 2, we re-examine the Bayesian paradigm for stochastic block models and propose the CBIC to determine the number of communities. In Section 3, we analyze the asymptotic behavior of the log-likelihood ratio and establish their asymptotic distributions. In Section 4, we establish the consistency of the estimator for the number of communities. We extend our results to degree corrected stochastic block models in Section 5. The numerical studies are given in Section 6. Some further discussions are made in Section 7. All proofs are given in the Appendix.

2 Corrected BIC

In this section, we re-examine the Bayesian paradigm for the SBM and propose a corrected family of Bayesian information criteria.

For any fixed (θ, z) , the log-likelihood of the adjacency matrix A under the stochastic

block model is

$$\log f(A|\theta, z) = \sum_{1 \le a \le b \le k} (m_{ab} \log \theta_{ab} + (n_{ab} - m_{ab}) \log(1 - \theta_{ab})),$$

where $n_a = \sum_{i=1}^n \mathbf{1}\{z(i) = a\}$, for $a \neq b$,

$$n_{ab} = n_a n_b, \ m_{ab} = \sum_{i=1}^n \sum_{j \neq i} A_{ij} \mathbf{1} \{ z(i) = a, z(j) = b \},$$

$$n_{aa} = n_a(n_a - 1)/2$$
, $m_{aa} = \sum_{i < j} A_{ij} \mathbf{1} \{ z(i) = a, z(j) = a \}$.

Saldana, Yu and Feng (2017) used the following penalized likelihood function to select the optimal number of communities:

$$\check{\ell}(k) = \sup_{\theta \in \Theta_k} \log f(A|\theta, z) - \frac{k(k+1)}{2} \log n, \tag{2.1}$$

where $\Theta_k = [0, 1]^{\frac{k(k+1)}{2}}$. Note that (2.1) is not a standard BIC criterion but a BIC approximation of the log-likelihood for given z (see (2.2)). Saldana, Yu and Feng (2017) essentially estimates the number of communities k using the following criterion, which we refer to as the BIC hereafter:

$$\bar{\ell}(k) = \max_{z \in [k]^n} \sup_{\theta \in \Theta_k} \log f(A|\theta, z) - \frac{k(k+1)}{2} \log n.$$

According to our simulation studies, this BIC tends to overestimate the number on communities (see Section 6). We now provide some insight of why this phenomenon occurs.

Let Z be the set of all possible community assignments under consideration and let $\xi(z)$ be a prior probability of community assignment z. Assume that the prior density of θ is

given by $\pi(\theta)$. Then the posterior probability of z is

$$P(z|A) = \frac{g(A|z)\xi(z)}{\sum_{z \in Z} g(A|z)\xi(z)},$$

where g(A|z) is the likelihood of community assignment z, given by

$$g(A|z) = \int f(A|\theta, z)\pi(\theta)d\theta.$$

Under the Bayesian paradigm, a community assignment \hat{z} that maximizes the posterior probability is selected. Since $\sum_{z\in Z} g(A|z)\xi(z)$ is a constant,

$$\hat{z} = \max_{z \in [k]^n} g(A|z)\xi(z).$$

By using a BIC approximation* (Schwarz, 1978; Saldana, Yu and Feng, 2017), we have

$$\log(\int f(A|\theta, z)\pi(\theta)d\theta) = \sup_{\theta \in \Theta_k} \log f(A|\theta, z) - \frac{1}{2} \frac{k(k+1)}{2} \log \frac{n(n-1)}{2} + O(1).$$
 (2.2)

Thus,

$$\log g(A|z)\xi(z) = \sup_{\theta \in \Theta_k} \log f(A|\theta, z) - \frac{k(k+1)}{2} \log n + O(1) + \log \xi(z). \tag{2.3}$$

By comparing equations (2.1) and (2.3), we can see that the BIC essentially assumes that $\xi(z)$ is a constant for z over Z, i.e., $\xi(z) = 1/\tau(Z)$, where $\tau(Z)$ is the size of Z. Suppose that the number of nodes in the network is n = 500. The set of community assignments for k = 2, Z_2 , has size 2^{500} , while the set of community assignments for k = 3, Z_3 , has size 3^{500} . The constant prior in the BIC assigns probabilities to Z_k proportional to their sizes. Thus the probability assigned to Z_3 is 1.5^{500} times that assigned to Z_2 . Community assignments with a larger number of communities get much higher probabilities than community assignments

^{*}The BIC approximation is a general principle and is not to be confused with the BIC criterion used in Saldana, Yu and Feng (2017).

with fewer communities. This provides an explanation for why the BIC tends to overestimate the number of communities.

This re-examination of the BIC naturally motivates us to consider a new prior over Z. Assume that Z is partitioned into $\bigcup_{k=1} Z_k$. Let $\tau(Z_k)$ be the size of Z_k . We assign the prior distribution over Z in the following manner. We assign an equal probability to z in the same Z_k , i.e., $P(z|Z_k) = 1/\tau(Z_k)$ for any $z \in Z_k$. This is due to that all the community assignments in Z_k are equally plausible. Next, instead of assigning probabilities $P(Z_k)$ proportional to $\tau(Z_k)$, we assign $P(Z_k)$ proportional to $\tau^{-\delta}(Z_k)$ for some δ . Here $\delta > 0$ implies that a small number of communities are plausible while $\delta < 0$ implies that a large number of communities are plausible. This results in the prior probability

$$\xi(z) = P(z|Z_k)P(Z_k) \propto \tau^{-\lambda}(Z_k), \quad z \in Z_k,$$

where $\lambda = 1 + \delta$. Thus,

$$\log g(A|z)\xi(z) = \sup_{\theta \in \Theta_k} \log f(A|\theta, z) - \frac{k(k+1)}{2} \log n + O(1) - \lambda n \log k.$$

This type of prior distribution on the community assignment suggests a corrected BIC criterion (CBIC) as follows:

$$\ell(k) = \max_{z \in [k]^n} \sup_{\theta \in \Theta_k} \log f(A|\theta, z) - \left[\lambda n \log k + \frac{k(k+1)}{2} \log n \right], \tag{2.4}$$

where the second term is the penalty and $\lambda \geq 0$ is a tuning parameter. Then we estimate k by maximizing the penaltized likelihood function:

$$\hat{k} = \arg\max_{k} \ell(k).$$

We make some remarks on the choice of the tuning parameter. If we have no prior

information on the number of communities – i.e., both small number of communities and large number of communities are equally plausible, then $\lambda = 1$ ($\delta = 0$) is a good choice. It is similar to the case of variable selection in regression analysis, where the BIC is also tuning free.

The CBIC is also related to an integrated classification likelihood (ICL) method proposed by Daudin, Picard and Robin (2008). The penalty function in ICL can be written as

$$\sum_{a=1}^{k} n_a \log(n/n_a) + \frac{k^2 + 2k}{2} \log n. \tag{2.5}$$

The penalty term in the ICL criterion uses unknown quantities n_a that need to be estimated, and is thus not a standard BIC-type criterion. With equal-sized estimated communities, this penalty is almost the same as the CBIC with $\lambda = 1$ since $\sum_{a=1}^{k} n_a \log(n/n_a) = n \log k$. However, the CBIC has tuning parameter λ that gives more flexibility. If we have prior information that large numbers of communities are plausible, $\lambda < 1$ ($\delta < 0$) is a good choice and the CBIC performs significantly better than the ICL in simulation studies (see Section 6).

Moreover, theoretical properties of ICL have not been well-studied while the consistency of the CBIC will be established in this paper. In order to obtain the consistency of the CBIC, we analyze the asymptotic order of the log-likelihood ratio under model-misspecification in the next section.

3 Asymptotics of the log-likelihood ratio

In this section, we present the order of the log-likelihood ratio built on the work of Wang and Bickel (2017). The results here will be used for the proof of Theorem 4 in the next section.

We consider the following log-likelihood ratio

$$L_{k,k'} = \max_{z \in [k']^n} \sup_{\theta \in \Theta_{k'}} \log f(A|\theta, z) - \log f(A|\theta^*, z^*),$$

where θ^* and z^* are the true parameters. Further, k' is the number of communities under the alternative model and k is the true number of communities. Therefore, the comparison is made between the correct k-block model and a fitted k'-block model.

The asymptotic distributions of $L_{k,k'}$ for the cases k' < k and k' > k are given in this section. For the case k' = k, we establish the Wilks theorem.

3.1 k' < k

We start with k' = k - 1. As discussed in Wang and Bickel (2017), a (k - 1)-block model can be obtained by merging blocks in a k-block model. Specifically, given the true labels $z^* \in [k]^n$ and $p = (p_{ab})_{k \times k}$, where $p_{ab} = n_{ab}(z^*)/(\frac{n(n-1)}{2})$, we define a merging operation $U_{a,b}(\theta^*,p)$ which combines blocks a and b in θ^* by taking weighted averages with proportions in p. For example, for $\theta' = U_{k-1,k}(\theta^*,p)$,

$$\theta'_{ab} = \theta^*_{ab} \text{ for } 1 \le a \le b \le k - 2,$$

$$\theta'_{a(k-1)} = \frac{p_{a(k-1)}\theta^*_{a(k-1)} + p_{ak}\theta^*_{ak}}{p_{a(k-1)} + p_{ak}} \text{ for } 1 \le a \le k - 2,$$

$$\theta'_{(k-1)(k-1)} = \frac{p_{(k-1)(k-1)}\theta^*_{(k-1)(k-1)} + p_{(k-1)k}\theta^*_{(k-1)k} + p_{kk}\theta^*_{kk}}{p_{(k-1)(k-1)} + p_{(k-1)k} + p_{kk}}.$$

For consistency, when merging two blocks (a, b) with b > a, the new merged block will be relabeled as a and all the blocks c with c > b will be relabeled as c - 1. Using this scheme,

we also obtain the merged node labels $U_{a,b}(z^*)$. For $z' = U_{k-1,k}(z^*)$, define

$$m_{ab}(z') = m_{ab}, \ n_{ab}(z') = n_{ab} \text{ for } 1 \le a \le b \le k - 2,$$

$$m_{a(k-1)}(z') = m_{a(k-1)} + m_{ak}, \ n_{a(k-1)}(z') = n_{a(k-1)} + n_{ak} \text{ for } 1 \le a \le k-2,$$

$$m_{(k-1)(k-1)}(z') = m_{(k-1)(k-1)} + m_{(k-1)k} + m_{kk}, \quad n_{(k-1)(k-1)}(z') = n_{(k-1)(k-1)} + n_{(k-1)k} + n_{kk}.$$

To obtain the asymptotic distribution of $L_{k,k'}$, we need the following conditions.

- (A1) There exists $C_1 > 0$ such that $\min_{1 \le a \le k} n_a \ge C_1 n/k$ for all n.
- (A2) Any two rows of θ^* should be distinct.
- (A3) The entries of θ^* are uniformly bounded away from 0 and 1.

In Condition (A1), the lower bound on the smallest community size requires that the size of each community is at least proportional to n/k. This is a reasonable and mild condition; for example, it is satisfied almost surely if the membership vector is generated from a multinomial distribution with n trials and probability $\pi = (\pi_1, \ldots, \pi_k)$ such that $\min_{1 \le u \le k} \pi_u \ge C_1/k$. This condition was also used in Lei (2016). Condition (A2) requires that the merged model cannot be collapsed further to a smaller model.

Condition (A3) requires the overall density of the network to be a constant. To allow for a sparser network, we can further parametrize $\theta^* = \rho_n \tilde{\theta}^*$ where $\tilde{\theta}^*$ is a constant and $\rho_n \to 0$ at the rate $n\rho_n/\log n \to \infty$. (Using this parametrization $\rho_n \equiv 1$ indicates a constant graph density.) Condition (A3) in this case becomes

(A3') The entries of $\tilde{\theta}^*$ are uniformly bounded away from 0 and 1.

The asymptotic distribution of $L_{k,k-1}$ for a dense network is stated below, the proof of which is given in the Appendix.

Theorem 1. Suppose that $A \sim P_{\theta^*,z^*}$, conditions (A1)-(A3) hold, and $\rho_n \equiv 1$. If k =

 $o((n/\log n)^{1/2})$, we have

$$(n^{-1}L_{k,k-1} - n\mu)/\sigma(\theta^*) \stackrel{d}{\to} N(0,1),$$

where

$$\mu = \frac{1}{n^2} \left(\sum_{k-1 \le a \le b \le k} n'_{ab} (\theta'_{ab} \log \frac{\theta'_{ab}}{1 - \theta'_{ab}} + \log(1 - \theta'_{ab})) - \sum_{k-1 \le a \le b \le k} n_{ab} (\theta^*_{ab} \log \frac{\theta^*_{ab}}{1 - \theta^*_{ab}} + \log(1 - \theta^*_{ab})) \right),$$

$$\sigma^{2}(\theta^{*}) = \frac{1}{n^{2}} \left(\sum_{k-1 \leq a \leq b \leq k} n'_{ab} \theta'_{ab} (1 - \theta'_{ab}) \left(\log \frac{\theta'_{ab}}{1 - \theta'_{ab}} \right)^{2} + \sum_{k-1 \leq a \leq b \leq k} n_{ab} \theta^{*}_{ab} (1 - \theta^{*}_{ab}) \left(\log \frac{\theta^{*}_{ab}}{1 - \theta^{*}_{ab}} \right)^{2} \right).$$

For a general k' < k, the same type of limiting distribution under conditions (A1)-(A3) holds. But the proof will involve more tedious descriptions of how various merges can occur as discussed in Wang and Bickel (2017).

For a sparse network, we have the following result.

Corollary 1. Suppose that $A \sim P_{\theta^*,z^*}$, (A1), (A2) and (A3') hold, and $n\rho_n/\log n \to \infty$. If $k = \min\{o(n\rho_n/\log(n\rho_n)), o((n/\log n)^{1/2})\}$, we have

$$(n^{-1}L_{k,k-1}-n\mu)/\sigma(\theta^*) \stackrel{d}{\rightarrow} N(0,1).$$

3.2 k' = k

For fixed k, we establish the Wilks theorem for a dense network.

Theorem 2. Suppose that $A \sim P_{\theta^*,z^*}$, conditions (A1)-(A3) hold, and $\rho_n \equiv 1$. For fixed k, we have

$$2(\max_{z \in [k]^n} \sup_{\theta \in \Theta_k} \log f(A|\theta, z) - \log f(A|\theta^*, z^*)) \xrightarrow{d} \chi^2_{\frac{k(k+1)}{2}}.$$

For increasing k, we have the following two results which will be used to establish the consistency of the CBIC.

Corollary 2. Suppose that $A \sim P_{\theta^*,z^*}$, conditions (A1)-(A3) hold, and $\rho_n \equiv 1$. If $k = o(n/\log n)$, we have

$$2(\max_{z\in[k]^n}\sup_{\theta\in\Theta_k}\log f(A|\theta,z) - \log f(A|\theta^*,z^*)) = O_p(k^2\log k).$$

For a sparse network, we have the following result.

Corollary 3. Suppose that $A \sim P_{\theta^*,z^*}$, (A1), (A2) and (A3') hold, and $n\rho_n/\log n \to \infty$. If $k = o(n\rho_n/\log(n\rho_n))$, we have

$$2(\max_{z\in[k]^n}\sup_{\theta\in\Theta_k}\log f(A|\theta,z) - \log f(A|\theta^*,z^*)) = O_p(\rho_n k^2\log k).$$

3.3 k' > k

As discussed in Wang and Bickel (2017), it is difficult to obtain the asymptotic distribution of $L_{k,k'}$ in the case k' > k. Instead, we obtain its asymptotic order, which is a generalization of Theorem 2.10 in Wang and Bickel (2017) to increasing k.

Theorem 3. Suppose that $A \sim P_{\theta^*,z^*}$, conditions (A1)-(A3) hold, and $\rho_n \equiv 1$. If $k = o(n^{1/2})$, we have

$$L_{k,k'} \leq \alpha n \log k' + \sup_{\theta \in \Theta_k} \log f(A|\theta, z^*) - \log f(A|\theta^*, z^*)$$
$$= \alpha n \log k' + O_p(k^2 \log k)$$
$$= \alpha n \log k' (1 + o_p(1)),$$

where
$$0 < \alpha \le 1 - \frac{C}{\log k'} + \frac{2 \log n + \log k}{n \log k'}$$
.

For a sparse network, we have the following result.

Corollary 4. Suppose that $A \sim P_{\theta^*,z^*}$, (A1), (A2) and (A3') hold, and $n\rho_n/\log n \to \infty$. If $k = o((n/\rho_n)^{1/2})$, we have

$$L_{k,k'} \leq \alpha n \log k' + \sup_{\theta \in \Theta_k} \log f(A|\theta, z^*) - \log f(A|\theta^*, z^*)$$
$$= \alpha n \log k' + O_p(\rho_n k^2 \log k)$$
$$= \alpha n \log k' (1 + o_p(1)).$$

4 Consistency of the CBIC

In this section, we establish the consistency of the CBIC in the sense that it chooses the correct k with probability tending to one when n goes to infinity.

To obtain the consistency of the CBIC, we need an additional condition.

(A4) (Consistency condition) $n\mu/\log k \to -\infty$, for k' < k.

Note that $\mu \leq 0$ is clearly true asymptotically when k' < k since it is the expectation of $\frac{1}{n^2}L_{k,k'}$. What we assume here is μ being bounded away from 0 or going to 0 at a rate slower than $\log k/n$.

Theorem 4. Suppose that $A \sim P_{\theta^*,z^*}$, (A1)-(A4) hold, and $\rho_n \equiv 1$. Let $\ell(k)$ be the penalized likelihood function for the CBIC, defined as in (2.4). If $k = o((n/\log n)^{1/2})$, for k' < k, we have

$$P(\ell(k') > \ell(k)) \to 0;$$

for k' > k, when $\lambda > (\alpha \log k')/(\log k' - \log k)$, we have

$$P(\ell(k') > \ell(k)) \to 0,$$

where α is given in Theorem 3.

For sparse networks, we have the following results.

Corollary 5. Suppose that $A \sim P_{\theta^*,z^*}$, (A1), (A2), (A3'), (A4) hold, and $n\rho_n/\log n \to \infty$. Let $\ell(k)$ be the penalized likelihood function for the CBIC, defined as in (2.4). If $k = \min\{o(n\rho_n/\log(n\rho_n)), o((n/\log n)^{1/2})\}$,

for k' < k, we have

$$P(\ell(k') > \ell(k)) \to 0;$$

for k' > k, when $\lambda > (\alpha \log k')/(\log k' - \log k)$, we have

$$P(\ell(k') > \ell(k)) \to 0.$$

By Theorem 4, the probability $P(\ell(k') > \ell(k))$ goes to zero, regardless of the value of the tuning parameter λ in the case of k' < k. When k' > k, it depends on the parameter λ . Then a natural question is whether $\lambda = 1$ is a good choice. Note that it also depends on α . With an appropriate α , the probability $P(\ell(k') > \ell(k))$ also goes to zero when $\lambda = 1$ for fixed k as demonstrated in the following corollary.

Corollary 6. Suppose that $A \sim P_{\theta^*,z^*}$, (A1)-(A4) hold, and $\rho_n \equiv 1$. Let $\ell(k)$ be the penalized likelihood function for the CBIC, defined as in (2.4). If k is fixed,

for k' < k, we have

$$P(\ell(k') > \ell(k)) \to 0;$$

for k' > k, suppose $\alpha < 1 - \frac{\log k}{\log k'}$, for $\lambda = 1$, we have

$$P(\ell(k') > \ell(k)) \to 0.$$

By checking the proof of Theorem 4, it is not difficult to see that for k' > k, $P(\tilde{\ell}(k') > k)$

 $\tilde{\ell}(k)$) \to 1. This implies that the BIC tends to overestimate the number of communities k for stochastic block models.

5 Extension to a degree-corrected SBM

Real-world networks often include a number of high degree "hub" nodes that have many connections (Barabási and Bonabau, 2003). To incorporate the degree heterogeneity within communities, the degree corrected stochastic block model (DCSBM) was proposed by Karrer and Newman (2011). Specifically, this model assumes that $P(A_{ij} = 1 \mid z(i), z(j)) = \omega_i \omega_j \theta_{z(i)z(j)}$, where $\omega = (\omega_i)_{1 \leq i \leq n}$ are a set of node degree parameters measuring the degree variation within blocks. For identifiability of the model, the constraint $\sum_i \omega_i \mathbf{1}\{z(i) = a\} = n_a$ can be imposed for each community $1 \leq a \leq k$.

As in Karrer and Newman (2011), we replace the Bernoulli random variables A_{ij} by the Poisson random variable. As discussed in Zhao, Levina and Zhu (2012), there is no practical difference with respect to performance. The reason is that the Bernoulli distribution with a small mean is well approximated by the Poisson distribution. An advantage of using Poisson distributions is that it will greatly simplify the calculations. Another advantage is that it will allow networks to contain both multi-edges and self-edges.

For any fixed (θ, ω, z) , the log-likelihood of observing the adjacency matrix A under the degree corrected stochastic block model is

$$\log f(A|\theta, \omega, z) = \sum_{1 \le i \le n} d_i \log \omega_i + \sum_{1 \le a \le b \le k} (m_{ab} \log \theta_{ab} - n_{ab} \theta_{ab}),$$

where $d_i = \sum_{1 \le j \le n} A_{ij}$.

We first consider the case ω is known, which was also assumed by Lei (2016) and Gao, Ma, Zhang and Zhou (2016) in their theoretical analyses. With similar arguments,

one can show that the previous Theorems 1 and 3 still hold in the DCSBM. Although Theorem 2 does not hold in the DCSBM, we have the following result.

Theorem 5. Suppose that $A \sim P_{\theta^*,z^*}$, (A1)-(A3) hold, and $\rho_n \equiv 1$. If $k = o(n/\log n)$, we have

$$\max_{z \in [k]^n} \sup_{\theta \in \Theta_k} \log f(A|\theta, \omega, z) - \log f(A|\theta^*, \omega, z^*) = O_p(k^2 \log k).$$

Therefore, Theorem 4 still holds in the DCSBM.

If ω_i 's are unknown, we use a plug-in method. That is, we need to estimate ω_i 's. After imposing the identifiability constrain on ω , the MLE of the parameter ω_i is given by $\hat{\omega}_i = n_a d_i / \sum_{j:z_j=z_i} d_j$. Simulation studies indicate that the CBIC can estimate k with high accuracy for the DCSBM.

6 Experiments

6.1 Algorithm

Since there are k^n possible assignments for the communities, it is intractable to directly optimize the log-likelihood of the SBM. Since the primary goal of our article is to study the penalty function, we use a computationally feasible algorithm – spectral clustering to estimate the community labels for a given k.

The algorithm finds the eigenvectors u_1, \ldots, u_k associated with the k eigenvalues of the Laplacian matrix that are largest in magnitude, forming an $n \times k$ matrix $U = (u_1, \ldots, u_k)$, and then applies the k-means algorithm to the rows of U. For details, see Rohe, Chatterjee and Yu (2011). They established the consistency of spectral clustering in the stochastic block model under proper conditions on the density of the network and the eigen-structure of the Laplacian matrix.

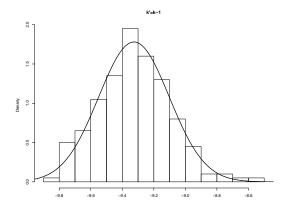


Figure 1: Emipirical distribution of $n^{-1}L_{k,k-1}$. The solid curve is normal density with mean $n\mu$ and $\sigma(\theta^*)$ as given in Theorem 1.

For the DCSBM, we apply a variant of spectral clustering, called spectral clustering on ratios-of-eigenvectors (SCORE) proposed by Jin (2015). Instead of using the Laplacian matrix, the SCORE collects the eigenvectors v_1, \ldots, v_k associated with the k eigenvalues of A that are largest in magnitude, and then forms the $n \times k$ matrix $V = (\mathbf{1}, v_2/v_1, \ldots, v_k/v_1)$. The SCORE then applies the k-means algorithm to the rows of V. The corresponding consistency results for the DCSBM were also established by Jin (2015).

We restrict our attention to candidate values for the true number of communities in the range $k' \in \{1, ..., 18\}$, both in simulations and the real data analysis.

6.2 Simulations

Simulation 1. In the SBM setting, we first compare the empirical distribution of the loglikelihood ratio with the asymptotic results in Theorems 1, 2 and 3. We set the network size as n = 500 and the probability matrix $\theta_{ab}^* = 0.03(1 + 5 \times \mathbf{1}(a = b))$. We set k = 3with $\pi_1 = \pi_2 = \pi_3 = 1/3$. Each simulation in this section is repeated 200 times. The plot for $n^{-1}L_{k,k-1}$ is shown in Figure 1. The empirical distribution is well approximated by the normal distribution in the case of underfitting. Figure 2 plots the empirical distribution of $2L_{k,k}$ in the case of k' = k. The distribution also matches the chi-square distribution well.

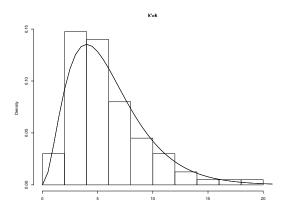


Figure 2: Emipirical distribution of $2L_{k,k}$. The solid curve is chi-square density with degree $\frac{k(k+1)}{2} = 6$.

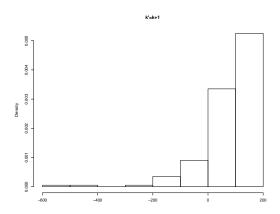


Figure 3: Emipirical distribution of $2L_{k,k+1}$.

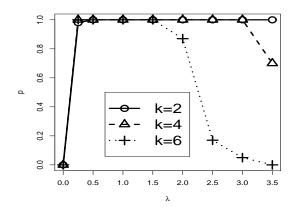


Figure 4: Success rate vs λ .

Figure 3 plots the empirical distribution of $L_{k,k+1}$.

Simulation 2. In the SBM setting, we investigate how the accuracy of the CBIC changes as the tuning parameter λ varies. We let λ increase from 0 to 3.5. The probability matrix is the same as in Simulation 1. We set each block size according to the sequence (60, 90, 120, 150, 60, 90, 120, 150). That is, if k = 1, we set the network size n to be 60; if k = 2, we set two respective block sizes to be 60 and 90; and so forth. This setting is the same as in Saldana, Yu and Feng (2017). As can be seen in Figure 4, the rate of the successful recovery of the number of communities is very low when λ is close to zero. When λ is between 0.5 and 1.5, the success rate is almost 100%; When λ becomes larger, the success rate decreases in which the change point depends on k. It can be seen from Figure 4 that $\lambda = 1$ is a safe tuning parameter.

Table 1: Comparison of model selection methods for SBM: r=5

	CBIC $(\lambda = 1/4)$		CBIC $(\lambda = 1/2)$		CBIC $(\lambda = 1)$		BIC		Lei (2016)		ICL		PLH	
	Prob	Mean	Prob	Mean	Prob	Mean	Prob	Mean	Prob	Mean	Prob	Mean	Prob	Mean
k=2	0.92	2.10	1.00	2.00	1.00	2.00	0.24	3.15	1.00	2.00	1.00	2.00	0.00	10.48
k = 3	1.00	3.01	1.00	3.00	1.00	3.00	0.63	3.57	0.99	3.03	1.00	3.00	0.02	9.02
k = 4	1.00	4.00	1.00	4.00	1.00	4.00	0.78	4.34	0.97	4.02	1.00	4.00	0.15	7.17
k = 5	1.00	5.00	1.00	5.00	1.00	5.00	0.94	5.08	0.86	4.86	1.00	5.00	0.73	5.70
k = 6	1.00	6.00	1.00	6.00	1.00	6.00	0.97	6.03	0.65	5.65	1.00	6.00	1.00	6.00
k = 7	1.00	7.00	1.00	7.00	1.00	7.00	1.00	7.00	0.21	6.21	1.00	7.00	1.00	7.00
k = 8	1.00	8.00	1.00	8.00	1.00	8.00	1.00	8.00	0.16	7.16	1.00	8.00	1.00	8.00

Simulation 3. In the SBM setting, we compare the CBIC with the BIC proposed by

Table 2: Comparison of model selection methods for SBM: r = 4

	CBIC	$(\lambda = 1/4)$	CBIC	$(\lambda = 1/2)$	CBIC	$(\lambda = 1)$	В	IC	Lei (2016)	I(CL	P	LH
	Prob	Mean	Prob	Mean	Prob	Mean	Prob	Mean	Prob	Mean	Prob	Mean	Prob	Mean
k=2	0.94	2.08	1.00	2.00	1.00	2.00	0.37	2.92	1.00	2.00	1.00	2.00	0.00	10.35
k = 3	0.98	3.02	1.00	3.00	1.00	3.00	0.73	3.36	0.95	3.04	1.00	3.00	0.03	8.68
k = 4	1.00	4.00	1.00	4.00	1.00	4.00	0.84	4.26	0.62	4.31	1.00	4.00	0.13	7.06
k = 5	1.00	5.00	1.00	5.00	0.91	4.91	0.98	5.04	0.08	4.50	0.98	4.99	0.40	6.71
k = 6	1.00	6.00	1.00	6.00	0.90	5.91	0.99	6.01	0.02	5.14	0.99	5.99	0.82	6.38
k = 7	1.00	7.00	1.00	7.00	0.85	6.85	1.00	7.00	0.04	6.00	0.96	6.96	1.00	7.00
k = 8	0.99	8.00	0.97	7.97	0.70	7.70	1.00	8.01	0.05	6.40	0.86	7.86	0.98	8.00

Table 3: Comparison of model selection methods for SBM: r = 3

	CBIC $(\lambda = 1/4)$		CBIC $(\lambda = 1/2)$		CBIC $(\lambda = 1)$		BIC		Lei (2016)		ICL		PLH	
	Prob	Mean	Prob	Mean	Prob	Mean	Prob	Mean	Prob	Mean	Prob	Mean	Prob	Mean
k=2	0.91	2.11	1.00	2.00	1.00	2.00	0.33	3.07	0.99	2.01	1.00	2.00	0.00	10.03
k = 3	1.00	3.00	1.00	3.00	0.99	2.99	0.80	3.31	0.47	3.00	1.00	3.00	0.02	9.35
k = 4	0.99	4.01	1.00	4.01	0.96	3.96	0.92	4.14	0.15	3.33	0.98	3.99	0.42	5.87
k = 5	0.90	4.92	0.73	4.74	0.30	4.24	0.88	5.04	0.13	3.67	0.44	4.41	0.54	6.25
k = 6	0.55	5.64	0.45	5.47	0.14	4.93	0.57	5.85	0.07	4.17	0.20	4.95	0.49	6.65
k = 7	0.28	6.28	0.19	6.09	0.06	5.66	0.32	6.53	0.00	4.89	0.06	5.58	0.31	7.03
k = 8	0.12	6.86	0.05	6.67	0.01	6.36	0.20	7.25	0.00	5.50	0.02	6.17	0.20	7.49

Saldana, Yu and Feng (2017), the bootstrap corrected sequential test proposed by Lei (2016), the ICL proposed by Daudin, Picard and Robin (2008) and the penalized likelihood method (PLH) proposed by Wang and Bickel (2017). For the bootstrap corrected sequential test, we select threshold t_n corresponding to the nominal type I error bound 10^{-4} . The network size n is the same as in Simulation 2 and the probability matrix is $\theta_{ab}^* = 0.03(1 + r \times \mathbf{1}(a = b))$. Note that in the SBM setting, the method of Lei (2016) is better than the network cross-validation of Chen and Lei (2018) (NCV) according to our simulations. Thus, in the SBM setting, the CBIC is not compared with the NCV of Chen and Lei (2018).

The numerical results are shown in Tables 1, 2 and 3. From these tables, we can see that the CBIC shows a significant improvement over the BIC and the bootstrap corrected sequential test. It can be seen from Table 1 that, for r=5, the CBIC ($\lambda=1$) recovers the number of communities k perfectly while the success rates for the BIC and the bootstrap corrected sequential test are low for $k \leq 4$ and $k \geq 5$, respectively. It can also be seen from Table 3 that, for r=3, the CBIC ($\lambda=1$) recovers the number of communities k quite well for $k \leq 4$. When the number of communities k is large (e.g., $k \geq 5$), for r=3, the BIC

outperforms the CBIC. For this case, the performance of the CBIC can be improved by using a smaller λ .

Additionally, the CBIC with $\lambda = 1/2$ consistently outperforms the ICL in all scenarios as shown in these tables. The CBIC with $\lambda = 1/4$ performs even better for large k; for small k (k = 2, 3), it performs slightly worse than the ICL. These results also suggest that when the number of communities is relatively small, $\lambda = 1$ is a good choice. On the other hand, when the number of communities is relatively large, $\lambda < 1$, i.e., a lighter penalty is a better choice. If we have some prior knowledge about the number of communities, this observation provides some guidance on the selection of λ .

We also compare the results from the PLH proposed by Wang and Bickel (2017) in Tables 1, 2 and 3. We found out that a typical tuning parameter selected by the procedure recommended in Wang and Bickel (2017) is usually small. Therefore, the PLH usually overestimates the number of communities k.

Table 4: Comparison of model selection methods for DCSBM: r = 5

	CBIC	$(\lambda = 1)$	В	IC	N	CV	ICL		
	Prob	Mean	Prob	Mean	Prob	Mean	Prob	Mean	
k=2	0.98	2.02	0.11	3.37	0.94	2.14	0.98	2.02	
k = 3	0.99	3.01	0.16	4.30	0.94	3.06	0.99	3.01	
k = 4	0.99	4.01	0.37	4.91	0.89	4.14	0.99	4.01	
k = 5	0.97	5.05	0.46	5.71	0.33	5.09	0.96	5.06	
k = 6	0.97	6.03	0.38	6.57	0.29	7.41	0.97	6.03	
k = 7	0.82	7.11	0.54	7.67	0.25	8.50	0.83	7.10	
k = 8	0.72	8.09	0.50	8.36	0.15	9.38	0.71	8.13	

Simulation 5. Now we investigate the performance of the CBIC in the DCSBM setting. Since the bootstrap corrected sequential test is only designed for the SBM, we compare the CBIC with the BIC and the NCV. In choosing the parameters θ, ω in the DCSBM, we follow the approach proposed in Zhao, Levina and Zhu (2012). That is, $\omega_1, \ldots, \omega_n$ are

Table 5: Comparison of model selection methods for DCSBM: r = 4

	CBIC	$(\lambda = 1)$	В	IC	N	CV	ICL		
	Prob	Mean	Prob	Mean	Prob	Mean	Prob	Mean	
k=2	1	2	0.16	3.47	0.80	2.52	1	2	
k = 3	0.98	3.02	0.24	4.14	0.65	3.60	0.97	3.04	
k = 4	0.99	4.02	0.51	4.70	0.14	4.12	0.98	4.03	
k = 5	0.93	5.04	0.60	5.50	0.17	5.42	0.93	5.04	
k = 6	0.84	5.90	0.63	6.46	0.16	6.41	0.84	5.90	
k = 7	0.17	6.43	0.21	7.11	0.23	8.00	0.17	6.45	
k = 8	0.17	7.35	0.21	8.20	0	8.76	0.17	7.32	

Table 6: Comparison of model selection methods for DCSBM: r=3

	CBIC	$(\lambda = 1)$	В	IC	N	CV	ICL		
	Prob	Mean	Prob	Mean	Prob	Mean	Prob	Mean	
k=2	0.95	2.05	0.10	3.57	0.74	2.44	0.92	2.08	
k = 3	0.92	3.02	0.19	4.09	0.16	4.20	0.92	3.02	
k = 4	0.18	3.38	0.30	4.44	0.15	3.56	0.18	3.36	
k = 5	0.11	3.96	0.27	5.24	0.13	3.82	0.10	3.94	
k = 6	0.07	4.54	0.22	5.46	0.10	5.56	0.06	4.52	
k = 7	0.07	5.70	0.18	6.61	0.07	6.43	0.07	5.70	
k = 8	0	6.05	0.13	7.07	0	9.09	0	6.05	

independently generated from a distribution with expectation 1, specifically

$$\omega_i = \begin{cases} \eta_i, & \text{w.p. } 0.8; \\ 7/11, & \text{w.p. } 0.1; \\ 15/11, & \text{w.p. } 0.1, \end{cases}$$

where η_i is uniformly distributed on the interval $\left[\frac{3}{5}, \frac{7}{5}\right]$. The edge probability and network sizes are set the same as in Simulation 3. The numerical results are given in Tables 4, 5 and 6. The comparisons are similar to those in Tables 1, 2 and 3.

6.3 Real data analysis

6.3.1 International trade dataset

We study an international trade dataset collected by Westveld and Hoff (2011). It contains yearly international trade data among n=58 countries from 1981–2000. One can refer to Westveld and Hoff (2011) for a detailed description. This dataset was revisited by Saldana, Yu and Feng (2017) for the purpose of estimating the number of communities. Following their paper, we only focus on data from 1995 and transform the weighted adjacency matrix to the binary matrix using their methods. An adjacency matrix A is created by first considering a weight matrix W with $W_{ij} = \text{Trade}_{ij} + \text{Trade}_{ji}$, where Trade_{ij} denotes the value of exports from country i to country j. Define $A_{ij} = 1$ if $W_{ij} \geq W_{\alpha}$, and $A_{ij} = 0$ otherwise. Here W_{α} denotes the α -th quantile of $\{W_{ij}\}_{1 \leq i < j \leq n}$. We set $\alpha = 50$ as in Saldana, Yu and Feng (2017). At $\lambda = 1$, the CBIC for the SBM estimates $\hat{k} = 5$, while the BIC and the NCV estimate $\hat{k} = 10$ and $\hat{k} = 3$, respectively. The CBIC for the DCSBM estimates $\hat{k} = 3$, while both the BIC and the NCV estimate $\hat{k} = 1$. As discussed in Saldana, Yu and Feng (2017), it seems reasonable to select 3 communities, corresponding to countries with highest GDPs, industrialized European and Asian countries with mediumlevel GDPs, and developing countries in South America with the smallest GDPs.

6.3.2 Political blog dataset

We study the political blog network (Adamic and Glance, 2005), collected around 2004. This network consists of blogs about US politics, with edges representing web links. The nodes are labeled as "conservative" and "liberal" by the authors of Adamic and Glance (2005). So it is reasonable to assume that this network contains these two communities. We only consider its largest connected component of this network which consists of 1222 nodes with community sizes 586 and 636 as is commonly done in the literature. It is widely believed

that the DCSBM is a better fit for this network than the SBM. At $\lambda = 1$, the CBIC for the DCSBM estimates $\hat{k} = 2$, while the PLH and the NCV estimate $\hat{k} = 1$ and $\hat{k} = 2$, respectively. We can see that both the CBIC and the NCV give a reasonable estimate for the number of communities.

7 Discussion

In this paper, under both the SBM and the DCSBM, we have proposed a "corrected Bayesian information criterion" that leads to a consistent estimator for the number of communities. The criterion improves those used in Wang and Bickel (2017) and Saldana, Yu and Feng (2017) which tend to underestimate and overestimate the number of communities, respectively. The simulation results indicate that the criterion has a good performance for estimating the number of communities for finite sample sizes.

Some extensions of the research in this article are possible. For instance, it is interesting to study whether the CBIC is still consistent for correlated binary data. For this case, we plan to study the composite likelihood studied in Saldana, Yu and Feng (2017).

Furthermore, we have noticed that $\lambda = 1$ is not always the best choice. When the number of communities k is large (e.g., $k \geq 5$), for both medium and small r (e.g., $1 < r \leq 3$), $\lambda = 1$ tends to underestimate the number of communities. As a result, $0 \leq \lambda < 1$ may be a better choice. For this case, we may use other methods to choose the tuning parameter λ , which will be explored for future work.

Finally, the theoretical studies in this article focus on the maximum likelihood estimator of the SBM. It is well-known that achieving the exact maximum is an NP-hard problem (Amini et al., 2013). Many computationally efficient methods, such as the methods proposed by Amini et al. (2013) or Rohe, Chatterjee and Yu (2011) can achieve weakly consistency. Theoretically, whether the error introduced by the approximation affects the asymptotic con-

sistency is an open problem. Although a general theory for these estimators may be difficult, for future work, we plan to study the model selection consistency for specific algorithms.

8 Appendix

For simplicity, we first consider the case $\rho_n \equiv 1$. By using the techniques developed in Wang and Bickel (2017), the case for $\rho_n \to 0$ at the rate $n\rho_n/\log n \to \infty$ can be shown in a similar way.

We quote some notations from Wang and Bickel (2017). Define

$$F(M,t) = \sum_{1 \le a \le b \le k'} t_{ab} \gamma(\frac{M_{ab}}{t_{ab}}),$$

where $\gamma(x) = x \log x + (1 - x) \log(1 - x)$.

Define

$$G(R(z), \theta^*) = \sum_{1 \le a \le b \le k'} [R\mathbf{1}\mathbf{1}^T R^T(z)]_{ab} \gamma(\frac{[R\theta^* R^T(z)]_{ab}}{[R\mathbf{1}\mathbf{1}^T R^T(z)]_{ab}}),$$

where R(z) is the $k' \times k$ confusion matrix whose (a, b)-entry is

$$R_{ab}(z, z^*) = \frac{1}{n} \sum_{i=1}^{n} \sum_{j \neq i} \mathbf{1} \{ z_i = a, z_j^* = b \}.$$

 $G(R(z), \theta^*)$ can be viewed as a "population version" of the profile likelihood. That is, roughly speaking, $G(R(z), \theta^*)$ is the expected value of $F(m(z)/n^2, n(z)/n^2)$ under θ^* . The following Lemmas 1 and 2 are essentially from Wang and Bickel (2017), which bound the variations in A and will be used in the proofs of Theorems 1-3. For more work on this topic, we refer to Bickel and Chen (2009) and Bickel et al. (2013).

Lemma 1 shows in the case of underfitting an SBM with (k-1) communities, $G(R(z), \theta^*)$

is maximized by combining two existing communities in the true model.

Lemma 1. Given the true labels z^* , maximizing the function $G(R(z), \theta^*)$ over R achieves its maximum in the label set

$$\{z \in [k-1]^n : there \ exists \ \mathcal{T} \ such \ that \ \mathcal{T}(z) = U_{a,b}(z^*), 1 \le a < b \le k\},$$

where $U_{a,b}$ merges z_i^* with labels a and b.

Furthermore, suppose z' gives the unique maximum (up to a permutation \mathscr{T}), for all R such that $R \geq 0$, $R^T \mathbf{1} = p \mathbf{1}$,

$$\frac{\partial G((1-\epsilon)R(z')+\epsilon R(z),\theta^*)}{\partial \epsilon}\mid_{\epsilon=0+}<-C_2<0.$$

For simplicity, $R(z)\theta^*R(z)^T$ is abbreviated to $R\theta^*R(z)^T$.

Lemma 2. Suppose $z \in [k']^n$ and define $X(z) = \frac{m(z)}{n^2} - R\theta^*R(z)^T$. For $\epsilon \leq 3$,

$$P(\sum_{1 \le a \le b \le k'} |X_{ab}(z)| \ge \epsilon) \le 2(k')^{n+2} \exp(-C_1(\theta^*)n^2\epsilon^2).$$

Let $y \in [k']^n$ be a fixed set of labels, then for $\epsilon \leq \frac{3m}{n}^{\dagger}$,

$$P(\max_{z:|x-y| \le m} || X(z) - X(y) ||_{\infty} > \epsilon)$$

$$\le 2\binom{n}{m} (k')^{m+2} \exp(-C_2(\theta^*) \frac{n^3 \epsilon^2}{m}),$$

where $C_1(\theta^*)$ and $C_2(\theta^*)$ are constants depending only on θ^* .

[†]This m is an integer and is not to be confused with the function m(z).

8.1 Proofs for Theorem 1

In order to prove Theorem 1, we need one lemma below.

Lemma 3. Suppose that $A \sim P_{\theta^*,z^*}$. If $k = o(n/\log n)$, with probability tending to 1, we have

$$\max_{z \in [k-1]^n} \sup_{\theta \in \Theta_{k-1}} \log f(A|\theta, z) = \sup_{\theta \in \Theta_{k-1}} \log f(A|\theta, z')$$

Proof. The arguments are similar to those for Lemma 2.3 in Wang and Bickel (2017). By Lemma 1, without loss of generality assume the maximum of $G(R(z), \theta^*)$ is achieved at $z' = U_{k-1,k}(z^*)$. Denote $\theta' = U_{k-1,k}(\theta^*, p)$. Similar to Bickel et al. (2013), we prove this by considering z far from z' and close to z' (up to permutation \mathscr{T}). Define

$$I_{\delta_n}^- = \{ z \in [k-1]^n : G(R(z), \theta^*) - G(R(z'), \theta^*) < -\delta_n \},$$

for $\delta_n \to 0$ slowly enough.

By Lemma 2,

$$|F(m(z)/n^2, n(z)/n^2) - G(R(z), \theta^*)|$$

 $\leq C \sum_{1 \leq a \leq b \leq k-1} |m_{ab}(z)/n^2 - (R\theta^*R^T(z))_{ab}|$
 $= O_n((\log n/n)^{1/2})$

since $\gamma(\cdot)$ is Lipschitz on any interval bounded away from 0 and 1.

For $z \in I_{\delta_n}^-$, we have

$$\max_{z \in I_{\delta_n}^-} \sup_{\theta \in \Theta_{k-1}} \log f(A|\theta, z)
\leq \log(\sum_{z \in I_{\delta_n}^-} \sup_{\theta \in \Theta_{k-1}} f(A|\theta, z))
= \log(\sum_{z \in I_{\delta_n}^-} \sup_{\theta \in \Theta_{k-1}} e^{\log f(A|\theta, z)})
\leq \log(\sup_{\theta \in \Theta_{k-1}} f(A|\theta, z')(k-1)^n e^{O_p(n^2(\log n/n)^{1/2}) - n^2 \delta_n})
= \log(\sup_{\theta \in \Theta_{k-1}} f(A|\theta, z')) + \log((k-1)^n e^{O_p(n^2(\log n/n)^{1/2}) - n^2 \delta_n})
< \sup_{\theta \in \Theta_{k-1}} \log f(A|\theta, z'),$$

choosing $\delta_n \to 0$ slowly enough such that $\delta_n/(\log n/n)^{1/2} \to \infty$.

For $z \notin I_{\delta_n}^-$, $|G(R(z), \theta^*) - G(R(z'), \theta^*)| \to 0$. Let $\bar{z} = \min_{\mathscr{T}} |\mathscr{T}(z) - z'|$. Since the maximum is unique up to \mathscr{T} , $||R(\bar{z}) - R(z')||_{\infty} \to 0$.

By Lemma 2,

$$P(\max_{z \notin \mathcal{T}(z')} || X(\bar{z}) - X(z') ||_{\infty} > \epsilon || \bar{z} - z' || / n)$$

$$\leq \sum_{m=1}^{n} P(\max_{z:z=\bar{z},|\bar{z}-z'|=m} || X(\bar{z}) - X(z') ||_{\infty} > \epsilon \frac{m}{n})$$

$$\leq \sum_{m=1}^{n} 2(k-1)^{k-1} n^{m} (k-1)^{m+2} e^{-Cnm} \to 0.$$

It follows for $|\bar{z} - z'| = m, z \notin I_{\delta_n}^-$,

$$\| \frac{m(\bar{z})}{n^2} - \frac{m(z')}{n^2} \|_{\infty} = o_p(1) \frac{|\bar{z} - z'|}{n} + \| R\theta^* R^T(\bar{z}) - R\theta^* R^T(z') \|_{\infty}$$

$$\geq \frac{m}{n} (C + o_p(1)).$$

Observe that $\|\frac{m(z')}{n^2} - R\theta^*R^T(z')\|_{\infty} = o_p(1)$. By Lemma 2, $\|\frac{n(z')}{n^2} - R\mathbf{1}\mathbf{1}^TR^T(z')\|_{\infty} = o_p(1)$. Note that $F(\cdot,\cdot)$ has continuous derivative in the neighborhood of $(\frac{m(z')}{n^2},\frac{n(z')}{n^2})$. By Lemma 1,

$$\frac{\partial F((1-\epsilon)\frac{m(z')}{n^2} + \epsilon M, (1-\epsilon)\frac{n(z')}{n^2} + \epsilon t)}{\partial \epsilon} \mid_{\epsilon=0^+} < -C < 0$$

for (M,t) in the neighborhood of $(\frac{m(z')}{n^2}, \frac{n(z')}{n^2})$. Hence,

$$F(\frac{m(\bar{z})}{n^2}, \frac{n(\bar{z})}{n^2}) - F(\frac{m(z')}{n^2}, \frac{n(z')}{n^2}) \le -C\frac{m}{n}.$$

Since

$$\sup_{\theta \in \Theta_{k-1}} \log f(A|\theta, z) - \sup_{\theta \in \Theta_{k-1}} \log f(A|\theta, z')$$

$$\leq n^2 \left(F\left(\frac{m(\bar{z})}{n^2}, \frac{n(\bar{z})}{n^2}\right) - F\left(\frac{m(z')}{n^2}, \frac{n(z')}{n^2}\right) \right)$$

$$= -Cmn,$$

we have

$$\max_{z \notin I_{\delta_n}^-, z \notin \mathcal{T}(z')} \sup_{\theta \in \Theta_{k-1}} \log f(A|\theta, z)$$

$$\leq \log\left(\sum_{z \notin I_{\delta_n}^-, z \notin \mathcal{T}(z')} \sup_{\theta \in \Theta_{k-1}} f(A|\theta, z)\right)$$

$$\leq \log\left(\sum_{z \in \mathcal{T}(z')} \sup_{\theta \in \Theta_{k-1}} f(A|\theta, z) \sum_{m=1}^n (k-1)^m n^m e^{-Cmn}\right)$$

$$\leq \log\left(\sup_{\theta \in \Theta_{k-1}} f(A|\theta, z') \sum_{z \in \mathcal{T}(z')} \sum_{m=1}^n (k-1)^m n^m e^{-Cmn}\right)$$

$$= \sup_{\theta \in \Theta_{k-1}} \log f(A|\theta, z') + \log((k-1)^{k-1} \sum_{m=1}^n (k-1)^m n^m e^{-Cmn}\right)$$

$$< \sup_{\theta \in \Theta_{k-1}} \log f(A|\theta, z') + \log((k-1)^k n^2 e^{-Cn})$$

$$= \sup_{\theta \in \Theta_{k-1}} \log f(A|\theta, z') + k \log(k-1) + 2 \log n - Cn$$

$$< \sup_{\theta \in \Theta_{k-1}} \log f(A|\theta, z').$$

Proof of Theorem 1. By Hoeffding's (1963) inequality, we have

$$P(\max_{1 \le a \le b \le k} | \theta_{ab}^* - \hat{\theta}_{ab} | > t) \le \sum_{1 \le a \le b \le k} P(| \theta_{ab}^* - \hat{\theta}_{ab} | > t)$$

$$\le \sum_{1 \le a \le b \le k} e^{-2t^2 n_a n_b}$$

$$\le e^{2 \log k - 2C_1^2 n^2 t^2 / k^2}.$$

It implies that

$$\max_{1 \le a \le b \le k} |\theta_{ab}^* - \hat{\theta}_{ab}| = O_p(\frac{k\sqrt{\log k}}{n}).$$

Note that $\sup_{\theta \in \Theta_{k-1}} \log f(A|\theta, z')$ is uniquely maximized at

$$\hat{\theta}_{ab} = \frac{m_{ab}(z')}{n_{ab}(z')} = \frac{m_{ab}}{n_{ab}} = \theta_{ab}^* + O_p(\frac{k\sqrt{\log k}}{n}) \text{ for } 1 \le a \le b \le k - 2,$$

$$\hat{\theta}'_{a(k-1)} = \frac{m_{a(k-1)}(z')}{n_{a(k-1)}(z')} = \frac{m_{a(k-1)} + m_{ak}}{n_{a(k-1)} + n_{ak}} = \theta'_{a(k-1)} + O_p(\frac{k\sqrt{\log k}}{n}) \text{ for } 1 \le a \le k - 2,$$

$$\hat{\theta}'_{(k-1)(k-1)} = \frac{m_{(k-1)(k-1)}(z')}{n_{(k-1)(k-1)}(z')} = \frac{m_{(k-1)(k-1)} + m_{(k-1)k} + m_{kk}}{n_{(k-1)(k-1)} + n_{(k-1)k} + n_{kk}} = \theta'_{(k-1)(k-1)} + O_p(\frac{k\sqrt{\log k}}{n}).$$

Thus, we have

$$n^{-1}(\max_{z \in [k-1]^n} \sup_{\theta \in \Theta_{k-1}} \log f(A|\theta, z) - \log f(A|\theta^*, z^*))$$

$$= n^{-1}(\sup_{\theta \in \Theta_{k-1}} \log f(A|\theta, z') - \log f(A|\theta^*, z^*))$$

$$= n^{-1}(\sum_{1 \le a \le b \le k-2} (m_{ab} \log \frac{\hat{\theta}_{ab}}{1 - \hat{\theta}_{ab}} + n_{ab} \log(1 - \hat{\theta}_{ab}))$$

$$- \sum_{1 \le a \le b \le k-2} (m_{ab} \log \frac{\theta^*_{ab}}{1 - \theta^*_{ab}} + n_{ab} \log(1 - \theta^*_{ab}))$$

$$+ \sum_{k-1 \le a \le b \le k} (m_{ab}(z') \log \frac{\hat{\theta}'_{ab}}{1 - \hat{\theta}'_{ab}} + n_{ab}(z') \log(1 - \hat{\theta}'_{ab}))$$

$$- \sum_{k-1 \le a \le b \le k} (m_{ab} \log \frac{\theta^*_{ab}}{1 - \theta^*_{ab}} + n_{ab} \log(1 - \theta^*_{ab}))).$$

Let

$$K = \sum_{1 \le a \le b \le k-2} (m_{ab} \log \frac{\hat{\theta}_{ab}}{1 - \hat{\theta}_{ab}} + n_{ab} \log (1 - \hat{\theta}_{ab})) - \sum_{1 \le a \le b \le k-2} (m_{ab} \log \frac{\theta_{ab}^*}{1 - \theta_{ab}^*} + n_{ab} \log (1 - \theta_{ab}^*)),$$

$$K_1 = \frac{1}{2} \sum_{1 \le a \le b \le k-2} \frac{n_{ab} (\hat{\theta}_{ab} - \theta_{ab}^*)^2}{\theta_{ab}^* (1 - \theta_{ab}^*)}.$$

By the proof of Theorem 2, we have

$$K = K_1 + O_p(\frac{k^3 \log^{3/2} k}{n}) = O_p(k^2 \log k) + O_p(\frac{k^3 \log^{3/2} k}{n}).$$

Thus, we have

$$(n^{-1}(\max_{z \in [k-1]^n} \sup_{\theta \in \Theta_{k-1}} \log f(A|\theta, z) - \log f(A|\theta^*, z^*)) - n\mu)/\sigma(\theta^*)$$

$$= (n^{-1}(\sum_{k-1 \le a \le b \le k} (m_{ab}(z') \log \frac{\theta'_{ab}}{1 - \theta'_{ab}} + n_{ab}(z') \log(1 - \theta'_{ab}))$$

$$- \sum_{k-1 \le a \le b \le k} (m_{ab} \log \frac{\theta^*_{ab}}{1 - \theta^*_{ab}} + n_{ab} \log(1 - \theta^*_{ab}))) - n\mu + O_p(\frac{K}{n}))/\sigma(\theta^*)$$

$$= (n^{-1}(\sum_{k-1 \le a \le b \le k} (m_{ab}(z') \log \frac{\theta'_{ab}}{1 - \theta'_{ab}} + n_{ab}(z') \log(1 - \theta'_{ab}))$$

$$- \sum_{k-1 \le a \le b \le k} (m_{ab} \log \frac{\theta^*_{ab}}{1 - \theta^*_{ab}} + n_{ab} \log(1 - \theta^*_{ab}))) - n\mu + O_p(\frac{k^2 \log k}{n}))/\sigma(\theta^*)$$

$$\stackrel{d}{\to} N(0, 1).$$

8.2 Proof of Corollary 1

By Hoeffding's (1963) inequality, we have

$$P(\max_{1 \le a \le b \le k} | \theta_{ab}^* - \hat{\theta}_{ab} | > t) = P(\max_{1 \le a \le b \le k} | \rho_n \tilde{\theta}_{ab}^* - \rho_n (\rho_n^{-1} \hat{\theta}_{ab}) | > t)$$

$$\leq \sum_{1 \le a \le b \le k} P(| \tilde{\theta}_{ab}^* - \rho_n^{-1} \hat{\theta}_{ab} | > \rho_n^{-1} t)$$

$$\leq \sum_{1 \le a \le b \le k} e^{-2\rho_n^{-2} t^2 n_a n_b}$$

$$\leq e^{2\log k - 2C_1^2 n^2 \rho_n^{-2} t^2}.$$

It implies that

$$\max_{1 \le a \le b \le k} |\theta_{ab}^* - \hat{\theta}_{ab}| = O_p(\frac{\rho_n k \sqrt{\log k}}{n}).$$

By the proof of Theorem 2, we have

$$K = K_1 + O_p(\frac{\rho_n^3 k^3 \log^{3/2} k}{n}) = O_p(\rho_n k^2 \log k) + O_p(\frac{\rho_n^3 k^3 \log^{3/2} k}{n}),$$

By using the techniques developed in Wang and Bickel (2017), the proof is similar to that of Theorem 1.

8.3 Proofs for Theorem 2

We first need one useful lemma below.

Lemma 4. Suppose that $A \sim P_{\theta^*,z^*}$. If $k = o(n/\log n)$, with probability tending to 1, we have

$$\max_{z \in [k]^n} \sup_{\theta \in \Theta_k} \log f(A|\theta, z) = \sup_{\theta \in \Theta_k} \log f(A|\theta, z^*).$$

This lemma is essentially Lemma 3 in Bickel et al. (2013). The arguments are similar and thus omitted.

Proof of Theorem 2. By Taylor's expansion, we have

$$2(\max_{z \in [k]^n} \sup_{\theta \in \Theta_k} \log f(A|\theta, z) - \log f(A|\theta^*, z^*))$$

$$= 2(\sup_{\theta \in \Theta_k} \log f(A|\theta, z^*) - \log f(A|\theta^*, z^*))$$

$$= 2\sum_{1 \le a \le b \le k} (m_{ab} \log \frac{\hat{\theta}_{ab}}{\theta_{ab}^*} + (n_{ab} - m_{ab}) \log \frac{1 - \hat{\theta}_{ab}}{1 - \theta_{ab}^*})$$

$$= 2\sum_{1 \le a \le b \le k} (n_{ab} \hat{\theta}_{ab} \log \frac{\theta_{ab}^* + \hat{\theta}_{ab} - \theta_{ab}^*}{\theta_{ab}^*} + n_{ab} (1 - \hat{\theta}_{ab}) \log \frac{1 - \theta_{ab}^* + \theta_{ab}^* - \hat{\theta}_{ab}}{1 - \theta_{ab}^*})$$

$$= 2\sum_{1 \le a \le b \le k} (n_{ab} (\theta_{ab}^* + \Delta_{ab}) (\frac{\Delta_{ab}}{\theta_{ab}^*} - \frac{\Delta_{ab}^2}{2\theta_{ab}^*})$$

$$+ n_{ab} (1 - \theta_{ab}^* - \Delta_{ab}) (\frac{-\Delta_{ab}}{1 - \theta_{ab}^*} - \frac{\Delta_{ab}^2}{2(1 - \theta_{ab}^*)^2}) + O(n_{ab} \Delta_{ab}^3))$$

$$= 2\sum_{1 \le a \le b \le k} (n_{ab} (\Delta_{ab} + \frac{\Delta_{ab}^2}{2\theta_{ab}^*}) + n_{ab} (-\Delta_{ab} + \frac{\Delta_{ab}^2}{2(1 - \theta_{ab}^*)}) + O(n_{ab} \Delta_{ab}^3)),$$

where $\Delta_{ab} = \hat{\theta}_{ab} - \theta_{ab}^*$. By the proof of Theorem 1, we have

$$\begin{array}{lcl} 2L_{k,k} & = & 2\sum_{1 \leq a \leq b \leq k} \left(\frac{n_{ab}\Delta_{ab}^2}{2\theta_{ab}^*} + \frac{n_{ab}\Delta_{ab}^2}{2(1-\theta_{ab}^*)}\right) + O_p\left(\frac{k^3\log^{3/2}k}{n}\right) \\ & = & \sum_{1 \leq a \leq b \leq k} \frac{n_{ab}(\hat{\theta}_{ab} - \theta_{ab}^*)^2}{\theta_{ab}^*(1-\theta_{ab}^*)} + O_p\left(\frac{k^3\log^{3/2}k}{n}\right), \end{array}$$

which converges in distribution to the Chi-square distribution with k(k+1)/2 degrees of freedom by the central limit theory.

8.4 Proof of Corollary 3

Note that

$$\max_{1 \le a \le b \le k} |\theta_{ab}^* - \hat{\theta}_{ab}| = O_p(\frac{\rho_n k \sqrt{\log k}}{n}).$$

By using the techniques developed in Wang and Bickel (2017), the proof is similar to that of Theorem 2.

8.5 Proofs for Theorem 3

The idea for the proofs is to embed a k-block model in a larger model by appropriately splitting the labels z^* . Define $\nu_{k'} = \{z \in [k']: \text{ there is at most one nonzero entry in every row of } R(z, z^*)\}$. $\nu_{k'}$ is obtained by splitting of z^* such that every block in z is always a subset of an existing block in z^* . It follows from the definition of $\nu_{k'}$ there exists a surjective function $h: [k'] \to [k]$ describing the block assignments in $R(z, z^*)$.

The following lemma will be used in the proof of Theorem 3.

Lemma 5. Suppose that $A \sim P_{\theta^*,z^*}$. With probability tending to 1,

$$\max_{z \in [k']^n} \sup_{\theta \in \Theta_{k'}} \log f(A|\theta, z) \le \alpha n \log k' + \sup_{\theta \in \Theta_k} \log f(A|\theta, z^*),$$

where
$$0 < \alpha \le 1 - \frac{C}{\log k'} + \frac{2 \log n + \log k}{n \log k'}$$
.

Proof. The proof is similar to that of Lemma 3. Note that in this case $G(R(z), \theta^*)$ is maximized at any $z \in \nu_{k'}$ with the value $\sum_{1 \leq a \leq b \leq k} p_{ab} \gamma(\theta^*_{ab})$. Denote the optimal $G^* = \sum_{1 \leq a \leq b \leq k} p_{ab} \gamma(\theta^*_{ab})$ and

$$I_{\delta_n}^+ = \{ z \in [k']^n : G(R(z), \theta^*) - G^* < -\delta_n \},$$

for $\delta_n \to 0$ slowly enough.

By Lemma 2,

$$|F(m(z)/n^2, n(z)/n^2) - G(R(z), \theta^*)|$$

 $\leq C \sum_{1 \leq a \leq b \leq k'} |m_{ab}(z)/n^2 - (R\theta^*R^T(z))_{ab}|$
 $= O_p((\log n/n)^{1/2}),$

since γ is Lipschitz on any interval bounded away from 0 and 1.

For any $z_0 \in \nu_{k'}$, it is easy to see

$$\begin{aligned} \max_{z \in I_{\delta_n}^+} \sup_{\theta \in \Theta_{k'}} \log f(A|\theta, z) \\ &\leq \log(\sum_{z \in I_{\delta_n}^+} \sup_{\theta \in \Theta_{k'}} f(A|\theta, z)) \\ &= \log(\sum_{z \in I_{\delta_n}^+} \sup_{\theta \in \Theta_{k'}} e^{\log f(A|\theta, z)}) \\ &\leq \log(\sup_{\theta \in \Theta_{k'}} f(A|\theta, z_0)(k' - 1)^n e^{O_p(n^2(\log n/n)^{1/2}) - n^2 \delta_n}) \\ &< \log(\sup_{\theta \in \Theta_{k'}} f(A|\theta, z_0)) \\ &= \sup_{\theta \in \Theta_{k'}} \log f(A|\theta, z_0) \\ &= \sup_{\theta \in \Theta_{k'}} \sum_{1 \leq a \leq b \leq k} \sum_{(u,v) \in h^{-1}(a) \times h^{-1}(b)} (m_{uv} \log \theta_{uv} + (n_{uv} - m_{uv}) \log(1 - \theta_{uv})), \end{aligned}$$

choosing $\delta_n \to 0$ slowly enough such that $\delta_n/(\log n/n)^{1/2} \to \infty$.

Let

$$L_{ab} = \sum_{(u,v)\in h^{-1}(a)\times h^{-1}(b)} (m_{uv}\log\theta_{uv} + (n_{uv} - m_{uv})\log(1 - \theta_{uv}) + \lambda(\sum_{(u,v)\in h^{-1}(a)\times h^{-1}(b)} n_{uv} - n_{ab}).$$

Let

$$\frac{\partial L_{ab}}{\partial n_{uv}} = \log(1 - \theta_{uv}) + \lambda = 0.$$

This implies that for $(u, v) \in h^{-1}(a) \times h^{-1}(b)$, θ_{uv} 's are all equal. Let $\theta_{uv} = \theta_{ab}$. Hence,

$$\sum_{(u,v)\in h^{-1}(a)\times h^{-1}(b)} (m_{uv}\log\theta_{uv} + (n_{uv} - m_{uv})\log(1 - \theta_{uv})$$

$$= m_{ab}\log\theta_{ab} + (n_{ab} - m_{ab})\log(1 - \theta_{ab}),$$

where $m_{ab} = \sum_{(u,v) \in h^{-1}(a) \times h^{-1}(b)} m_{uv}$ and $n_{ab} = \sum_{(u,v) \in h^{-1}(a) \times h^{-1}(b)} n_{uv}$.

Thus,

$$\max_{z \in I_{\delta_n}^+} \sup_{\theta \in \Theta_{k'}} \log f(A|\theta, z)$$

$$\leq \sup_{\theta \in \Theta_{k'}} \sum_{1 \leq a \leq b \leq k} \sum_{(u,v) \in h^{-1}(a) \times h^{-1}(b)} (m_{uv} \log \theta_{uv} + (n_{uv} - m_{uv}) \log(1 - \theta_{uv}))$$

$$= \sup_{\theta \in \Theta_k} \sum_{1 \leq a \leq b \leq k} (m_{ab} \log \theta_{ab} + (n_{ab} - m_{ab}) \log(1 - \theta_{ab}))$$

$$= \sup_{\theta \in \Theta_k} \log f(A|\theta, z^*).$$

Note that treating R(z) as a vector, $\{R(z)|z \in \nu_{k'}\}$ is a subset of the union of some of the k'-k faces of the polyhedron P_R . For every $z \notin I_{\delta_n}^+$, $z \notin \nu_{k'}$, let z_{\perp} be such that $R(z_{\perp}) = \min_{R(z_0): z_0 \in \nu_{k'}} \| R(z) - R(z_0) \|_2$. $R(z) - R(z_{\perp})$ is perpendicular to the corresponding k'-k face. This orthogonality implies the directional derivative of $G(\cdot, \theta^*)$ along the direction of $R(z) - R(z_{\perp})$ is bounded away from 0. That is,

$$\frac{\partial G((1-\epsilon)R(z_{\perp}) + \epsilon R(z), \theta^*)}{\partial \epsilon} \mid_{\epsilon=0^+} < -C$$

for some universal positive constant C. Similar to the proof in Lemma 3,

$$\sup_{\theta \in \Theta_{k'}} \log f(A|\theta, z) - \sup_{\theta \in \Theta_{k'}} \log f(A|\theta, z_{\perp}) \le -Cmn,$$

where $|z-z_{\perp}|=m$. For some $0<\alpha\leq 1-\frac{C}{\log k'}+\frac{2\log n+\log k}{n\log k'}$, we have

$$\max_{z \notin I_{\delta_n}^+, z \notin \nu_{k'}} \sup_{\theta \in \Theta_{k'}} \log f(A|\theta, z)$$

$$\leq \log(\sum_{z \notin I_{\delta_n}^+, z \notin \nu_{k'}} \sup_{\theta \in \Theta_{k'}} f(A|\theta, z))$$

$$\leq \log(\sum_{z \in \nu_{k'}} \sup_{\theta \in \Theta_{k'}} f(A|\theta, z) \sum_{m=1}^{n} (k-1)^m n^m e^{-Cnm})$$

$$\leq \log |\nu_{k'}| + \max_{z \in \nu_{k'}} \sup_{\theta \in \Theta_{k'}} \log f(A|\theta, z) + \log(\sum_{m=1}^{n} (k-1)^m n^m e^{-Cnm})$$

$$< \log |\nu_{k'}| + \max_{z \in \nu_{k'}} \sup_{\theta \in \Theta_{k'}} \log f(A|\theta, z) + \log(n^2 k e^{-Cn})$$

$$\leq n \log k' + \max_{z \in \nu_{k'}} \sup_{\theta \in \Theta_{k'}} \log f(A|\theta, z) + 2 \log n + \log k - Cn$$

$$\leq \alpha n \log k' + \sup_{\theta \in \Theta_{k}} \log f(A|\theta, z^*).$$

Proof of Theorem 3. By Lemma 5 and Theorem 2,

$$\max_{z \in [k']^n} \sup_{\theta \in \Theta_{k'}} \log f(A|\theta, z) - \log f(A|\theta^*, z^*)$$

$$\leq \alpha n \log k' + \sup_{\theta \in \Theta_k} \log f(A|\theta, z^*) - \log f(A|\theta^*, z^*)$$

$$= \alpha n \log k' + \frac{1}{2} \sum_{1 \leq a \leq b \leq k} \frac{n_{ab}(\hat{\theta}_{ab} - \theta^*_{ab})^2}{\theta^*_{ab}(1 - \theta^*_{ab})} + O_p(\frac{k^3 \log^{3/2} k}{n})$$

$$= \alpha n \log k' + O_p(k^2 \log k)$$

8.6 Proof of Corollary 4

Note that

$$\max_{1 \le a \le b \le k} |\theta_{ab}^* - \hat{\theta}_{ab}| = O_p(\frac{\rho_n k \sqrt{\log k}}{n}).$$

By using the techniques developed in Wang and Bickel (2017), the proof is similar to that of Theorem 3.

8.7 Proof of Theorem 4

Let

$$g_n(k, \lambda, A) = \max_{z \in [k]^n} \sup_{\theta \in \Theta_k} \log f(A|\theta, z) - (\lambda n \log k + \frac{k(k+1)}{2} \log n),$$

and

$$h_n(k, \lambda, A) = \max_{z \in [k]^n} \sup_{\theta \in \Theta_k} \log f(A|\theta, z) - \log f(A|\theta^*, z^*) - (\lambda n \log k + \frac{k(k+1)}{2} \log n).$$

For k' > k, we have

$$\begin{split} &P(\ell(k') > \ell(k)) = P(g_n(k', \lambda, A) > g_n(k, \lambda, A)) \\ &= P(h_n(k', \lambda, A) > h_n(k, \lambda, A))) \\ &\leq P(\alpha n \log k' + \sup_{\theta \in \Theta_k} \log f(A|\theta, z^*) - \log f(A|\theta^*, z^*) - (\lambda n \log k' + \frac{k'(k'+1)}{2} \log n) > \\ &\sup_{\theta \in \Theta_k} \log f(A|\theta, z^*) - \log f(A|\theta^*, z^*) - (\lambda n \log k + \frac{k(k+1)}{2} \log n)). \end{split}$$

By Theorem 3, for $\lambda > (\alpha \log k')/(\log k' - \log k)$, the above probability goes to zero.

For k' < k, by Theorem 2, we have

$$P(\ell(k') > \ell(k)) = P(g_n(k', \lambda, A) > g_n(k, \lambda, A))$$

$$= P(h_n(k', \lambda, A) > h_n(k, \lambda, A))$$

$$= P(h_n(k', \lambda, A) > \sup_{\theta \in \Theta_k} \log f(A|\theta, z^*) - \log f(A|\theta^*, z^*) - (\lambda n \log k + \frac{k(k+1)}{2} \log n))$$

$$= P(\max_{z \in [k']^n} \sup_{\theta \in \Theta_{k'}} \log f(A|\theta, z) - \log f(A|\theta^*, z^*) > \lambda(n \log k' - n \log k) + (\frac{k'(k'+1)}{2} \log n - \frac{k(k+1)}{2} \log n) + \sup_{\theta \in \Theta_k} \log f(A|\theta, z^*) - \log f(A|\theta^*, z^*))$$

$$= P(\max_{z \in [k']^n} \sup_{\theta \in \Theta_{k'}} \log f(A|\theta, z) - \log f(A|\theta^*, z^*) > \lambda(n \log k' - n \log k) + (\frac{k'(k'+1)}{2} \log n - \frac{k(k+1)}{2} \log n) + O_p(k^2 \log k))$$

$$= P(n^{-1}(\max_{z \in [k']^n} \sup_{\theta \in \Theta_{k'}} \log f(A|\theta, z) - \log f(A|\theta^*, z^*)) - n\mu$$

$$> -n\mu + n^{-1}(\lambda(n \log k' - n \log k) + (\frac{k'(k'+1)}{2} \log n - \frac{k(k+1)}{2} \log n)) + O_p(\frac{k^2 \log k}{n})).$$

By Theorem 1, the above probability goes to zero by noticing that $\lambda(\log k' - \log k)$ goes to infinity at the rate of $\log k$.

8.8 Proof of Corollary 5

The proof is similar to that of Theorem 4 and thus is omitted.

8.9 Proof of Theorem 5

By Taylor expansion, we have

$$2(\max_{z \in [k]^n} \sup_{\theta \in \Theta_k} \log f(A|\theta, \omega, z) - \log f(A|\theta^*, \omega, z^*))$$

$$= 2(\sup_{\theta \in \Theta_k} \log f(A|\theta, \omega, z^*) - \log f(A|\theta^*, \omega, z^*))$$

$$= 2\sum_{1 \le a \le b \le k} (m_{ab} \log \frac{\hat{\theta}_{ab}}{\theta_{ab}^*} - n_{ab}(\hat{\theta}_{ab} - \theta_{ab}^*))$$

$$= 2\sum_{1 \le a \le b \le k} (n_{ab} \hat{\theta}_{ab} \log \frac{\theta_{ab}^* + \hat{\theta}_{ab} - \theta_{ab}^*}{\theta_{ab}^*} - n_{ab}(\hat{\theta}_{ab} - \theta_{ab}^*))$$

$$= 2\sum_{1 \le a \le b \le k} (n_{ab}(\theta_{ab}^* + \Delta_{ab})(\frac{\Delta_{ab}}{\theta_{ab}^*} - \frac{\Delta_{ab}^2}{2\theta_{ab}^*}) - n_{ab}\Delta_{ab} + O(n_{ab}\Delta_{ab}^3))$$

$$= 2\sum_{1 \le a \le b \le k} (\frac{n_{ab}\Delta_{ab}^2}{\theta_{ab}^*} - \frac{n_{ab}\Delta_{ab}^2}{2\theta_{ab}^*} + O(n_{ab}\Delta_{ab}^3))$$

$$= \sum_{1 \le a \le b \le k} (\frac{n_{ab}\Delta_{ab}^2}{\theta_{ab}^*} + O(n_{ab}\Delta_{ab}^3))$$

$$= \sum_{1 \le a \le b \le k} \frac{n_{ab}(\theta_{ab} - \theta_{ab}^*)^2}{\theta_{ab}^*} (1 + o_p(1))$$

$$= O_p(k^2 \log k)$$

Acknowledgments

We are very grateful to two referees, an AE and the Editor for their valuable comments that have greatly improved the manuscript. Hu is partially supported by the National Natural Science Foundation of China (Nos. 11471136, 11571133) and the Key Laboratory of Applied Statistics of MOE (KLAS) grants (Nos. 130026507, 130028612). Qin is partially supported by the National Natural Science Foundation of China (No. 11871237). Yan is partially supported by the National Natural Science Foundation of China (No. 11771171), the Fundamental Research Funds for the Central Universities and the Key Laboratory of Applied Statistics of MOE (KLAS) grants (Nos. 130026507, 130028612). Zhao is partially supported by NSF DMS 1840203.

References

- Adamic, L.A. and Glance, N. (2005). The political blogosphere and the 2004 US election. *In Proceedings of the WWW-2005 Workshop on the Weblogging Ecosystem 36-43*. ACM.
- Airoldi, E. M., Blei, D. M., Finberg, S. E. and Xing, E. P. (2008). Mixed membership stochastic blockmodels. *J. Mach. Learn. Res.* **9**, 1981-2014.
- Amini, A. A., Chen, A., Bickel, P. J. and Levina, E. (2013). Pseudo-likelihood methods for community detection in large sparse networks. *Ann. Statist.* **41**, 2097-2122.
- BARABÁSI, A. L. and BONABAU, E. (2003). Scale-free networks, *Scientific American*, 50–59.
- Bickel, P. J. and Chen, A. (2009). A nonparameter view of network models and Newman-Girvan and other modularities. *Proc. Nat. Acad. Sci.* **106**, 21068-21073.
- Bickel, P. J. and Sarkar, P. (2015). Hypothesis testing for automated community detection in networks. *Journal of the Royal Statistical Society: Series B*, **78**, 253-273.
- Bickel, P. J., Choi, D., Chang, X. and Zhang, H. (2013). Asymptotic normality of maximum likelihood and its variational approximation for stochastic blockmodels. *Ann. Statist.* **41**, 1922-1943.
- Celisse, A., Daudin, J. J., Pierre, L. (2012). Consistency of maximum likelihood and variational estimators in the stochastic block model. *Electronic Journal of Statistics* **6**, 1847–1899.
- Chen, K. and Lei, J. (2018). Network cross-validation for determining the number of communities in network data. *Journal of the American Statistical Association* **113**, 241-251.
- Choi, D. S., Wolfe, P. J. and Airoldi, E. M. (2012). Stochastic blockmodels with a growing number of classes. *Biometrika* **99**, 273-284.
- Daudin, J. J., Picard, F. and Robin, S. (2008). A mixture model for random graphs. *Stat. Comput.* **18**, 173-183.
- Decelle, A., Krzakala, F., Moore, C. and Zdeborova, L. (2011). Asymptotic analysis of the stochastic block model for modular networks and its algorithmic applications. *Phys. Rev.*

- E 84, 066106.
- Fishkind, D. E., Sussman, D. L., Tang, M., Vogelstein, J. T. and Priebe, C. E. (2013). Consistent adjacency-spectral partioning for the stochastic block model when the model parameters are unknown. SIAM J. Matrix Anal. Appl. 34, 23-39.
- Gao, C., Lu, Y., and Zhou, H. H. (2015). Rate optimal graphon estimation. *Ann. Statist.* 43, 2624-2652.
- Gao, C., Ma, Z., Zhang, A. Y. and Zhou, H. H. (2016). Community detection in degree corrected block models. arXiv preprint arXiv: 1607.06993.
- Hoeffding, W. (1963). Probability inequalities for sums of bounded random variables. *Journal* of the American Statistical Association, **58**, 13–30.
- Holland, P. W., Laskey, K. B. and Leinhardt, S. (1983). Stochastic blockmodels: First steps. Soc. Netw. 5, 109-137.
- Jin, J. (2015). Fast network community detection by SCORE. Ann. Statist. 43, 57-89.
- Joseph, A. and Yu, B. (2016). Impact of regularization on spectral clustering. *Ann. Statist.* **44**, 1765-1791.
- Karrer, B. and Newman, M. E. J. (2011). Stochastic blockmodels and community structure in networks *Phys. Rev. E* 83, 016107.
- Latouche, P. Birmele, E. and Ambroise, C. (2012). Variational Bayesian inference and complexity control for stochastic block models. *Stat. Modelling* **12**, 93-115.
- Le, C. M. and Levina, E. (2015). Estimating the number of communities in networks by spectral methods. arXiv preprint arXiv: 1507.00827.
- Lei J. (2016). A goodness-of-fit test for stochastic block models. Ann. Statist., 44, 401–424.
- Newman, M. E. J. (2006a). Modularity and community structure in networks. *Proc. Nat. Acad. Sci.* **103**, 8577-8582.
- Newman, M. E. J. (2006b). Finding community structure in networks using the eigenvectors of matrices. *Phys. Rev. E* **74**, 036104.
- Nowicki, K. and Snijders, T. A. B. (2001). Estimation and prediction for stochastic block-structures. *Journal of the American Statistical Association*, **96**, 1077–1087.

- Peixoto, T. P. (2013). Parsimonious module inference in large networks. *Phys. Rev. Lett.* **110**, 148701.
- Rohe, K., Chatterjee, S. and Yu, B. (2011). Spectral clustering and the high-dimensional stochastic block model. *Ann. Statist.* **39**, 1878-1915.
- Saldana, D. F., Yu, Y. and Feng, Y. (2017). How many communities are there?. *Journal of Computational and Graphical Statistics*, **26**, 171-181.
- Schwarz, G. (1978). Estimating the dimension of a model. The Annals of Statistics, 6, 461–464.
- Snijders, T. A. B. and Nowicki, K. (1997). Estimation and prediction for stochastic block models for graphs with latent block structure. *Journal of Classification*, **14**, 75–100.
- Wang, R., and Bickel, P. J. (2017). Likelihood-based model selection for stochastic block models. *Ann. Statist.*, **45**, 500-528.
- Westveld, A. H. and Hoff, P. D. (2011). A mixed effects model for longitudinal relational and network data with applications to international trade and conflict. *The Annals of Applied Statistics*, 5, 843–872.
- Wolfe, P. J. and Olhede, S. C. (2013). Nonparametric graphon estimation. arXiv preprint arXiv: 1309.5936.
- Zhang, A. Y. and Zhou, H. H. (2016). Minimax rates of community detection in stochastic block models. *Ann. Statist.*, **44**, 2252-2280.
- Zhao, Y., Levina, E., and Zhu, J. (2011). Community extraction for social networks. *Proc. Nat. Acad. Sci.* **108**, 7321-7326.
- Zhao, Y., Levina, E., and Zhu, J. (2012). Consistency of community detection in networks under degree-corrected stochastic block models. *Ann. Statist.* **40**, 2266-2292.