Zealotry Effects on Opinion Dynamics in the Adaptive Voter Model

Pascal P. Klamser and Marc Wiedermann

Potsdam Institute for Climate Impact Research, P.O. Box 60 12 03, 14412 Potsdam, Germany, EU and Department of Physics, Humboldt University, Newtonstr. 15, 12489 Berlin, Germany, EU

Jonathan F. Donges

Potsdam Institute for Climate Impact Research, P.O. Box 60 12 03, 14412 Potsdam, Germany, EU and Stockholm Resilience Centre, Stockholm University, Kräftriket 2B, 114 19 Stockholm, Sweden, EU

Reik V. Donner

Potsdam Institute for Climate Impact Research, P.O. Box 60 12 03, 14412 Potsdam, Germany, EU (Dated: November 8, 2017)

The adaptive voter model has been widely studied as a conceptual model for opinion formation processes on time-evolving social networks. Past studies on the effect of zealots, i.e., nodes aiming to spread their fixed opinion throughout the system, only considered the voter model on a static network. Here, we extend the study of zealotry to the case of an adaptive network topology coevolving with the state of the nodes and investigate opinion spreading induced by zealots depending on their initial density and connectedness. Numerical simulations reveal that below the fragmentation threshold a low density of zealots is sufficient to spread their opinion to the whole network. Beyond the transition point, zealots must exhibit an increased degree as compared to ordinary nodes for an efficient spreading of their opinion. We verify the numerical findings using a mean-field approximation of the model yielding a low-dimensional set of coupled ordinary differential equations. Our results imply that the spreading of the zealots' opinion in the adaptive voter model is strongly dependent on the link rewiring probability and the average degree of normal nodes in comparison with that of the zealots. In order to avoid a complete dominance of the zealots' opinion, there are two possible strategies for the remaining nodes: adjusting the probability of rewiring and/or the number of connections with other nodes, respectively.

I. INTRODUCTION

The study of opinion dynamics on social networks is a popular application of network and complex systems theory [1, 2]. Among others, the voter model (VM) is a widely investigated idealized model describing the dynamical behavior of individual opinions on social networks and represents a bridge between instructive toy models in physics and social science [3–6]. Closely related to the VM are epidemic models on a network structure, where the health state of an individual (node) takes the role of a discrete opinion [7–10].

The problem of driving a given system to a desired state (like a certain consensus opinion) is commonly addressed by concepts of control theory [11–14]. Specifically, the problem of network controllability was reformulated as an eigenvalue problem [12], the applicability of which to real-world networks has been discussed in [13]. As a result, a simple control strategy for heterogeneous networks was proposed [14]. From this problem setting, interesting concepts arose (such as the maximum matching set, i.e., the maximum set of links which do not share the same start and end nodes) to identify the minimum set of driver nodes to structurally control the whole network [11]. Surprisingly, with this procedure hub nodes are avoided as driver nodes.

From the perspective of opinion dynamics and, more specifically, the VM, one way to conveniently study the problem of controlling (social) network dynamics is by

introducing zealots to the system. Here, zealots are stubborn agents who either favor [3] or fully maintain [4] one specific opinion. Both types of zealotry have been extensively studied in the context of different opinion formation models [3, 4, 15, 16]. In the present study, we take the latter viewpoint and define zealots as nodes of a network that never change their dynamical state (opinion) during the evolution of the VM. In analogy to control theory, this type of zealots can be seen as nodes receiving an external input signal which pins their state [17]. It might be interesting to note that extremists in bounded confidence opinion models can also be seen as a weak form of zealots [5, 6]. In contrast to fully stubborn zealots as studied in the present work, they can still change their opinion, but this process is very unlikely as compared to other nodes.

In the context of the classical VM, the effect of zealotry has already been studied on regular lattices with a single zealot [3] and with a finite number of zealots on regular, complete [4] and random graphs [18]. The latter study found a transition at a specific density of zealots where the time to reach consensus was drastically decreased. Moreover, the optimal topological placement of zealots was investigated [16, 19], whereby high-degree hubs were found to be good positions from where to spread the opinion. Similar observations have also been made in bounded confidence models with extremists [5, 6], in which hubs were found to be good placements for extremists to bias the overall opinion. Moreover, other opinion

formation models like the majority voter model [15] are also known to exhibit particularly rich dynamics on introduction of zealots.

All aforementioned studies assumed dynamics on a fixed network structure. However, the results obtained do not apply to systems with a time-evolving network topology [20]. Adaptive network models like the adaptive voter model (AVM) [21] or other more realistic models of opinion formation [22] generate a time-dependent network structure through a feedback mechanism between topology and node (agent) states. The AVM extended the classical VM by giving the nodes the possibility to break an existing link and reconnect to a like-minded node which results in a temporally evolving network. The standard AVM has been analyzed in terms of meanfield theory which revealed the existence of two absorbing states, namely the active and frozen (fragmented) state, where for finite systems, the active state asymptotically becomes the consensus state (exhibiting a giant component with a single opinion only) [23, 24]. Further, it was found that minor changes in the microscopic update rules can reduce or increase the time necessary to reach a final state due to network topology-state feedbacks [25].

In the context of temporal networks (i.e., networks with links that are only present intermittently, including the adaptive networks investigated in the present work as a specific class), controllability was investigated, alongside other studies, by a time-respecting path-based method [26] and by an analytical approach combined with graphical tools [27]. The latter study revealed a positive relation between the aggregated degree of a node, the number of interactions during a given time, and the size of the subset which is controlled by it. Both studies quantified the controllable subset by the influence of a single node, assuming linear dynamics and considering networks which are statistically equivalent at different times. However, it has remained unclear so far how the control of the AVM could be best achieved or avoided, because its dynamics are strongly nonlinear and the network is in certain parameter regimes evolving in such a way that it is not statistically equivalent at different times. Furthermore, previous studies on network controllability commonly addressed only temporal networks without feedback between topology and node state, which is a key property of the AVM. Despite the resulting differences between the AVM and controllability studies on other temporal networks, we are confident that the combination of both aspects is a very promising field of research. To our best knowledge, the concept of zealots, widely studied in the static VM, has not yet been applied in the AVM. Since the latter is a relevant conceptual model for opinion formation on temporal networks, which obeys relatively simple rules allowing for a fair degree of understanding of the resulting dynamics, we see a great interest in addressing the issues mentioned above.

Consequently, this paper addresses the efficiency of control by zealot opinion spreading (ZOS) in an extension of the AVM. Here, the zealots are chosen at random and possess additional links and therefore an excess degree compared to ordinary nodes, which is beneficial for the spreading, as former related studies suggest [5, 6, 16, 19, 27]. The excess degree is not only motivated by the expected effect on the spreading but also from real world examples [28]. For instance, election campaigns aim to reach as many voters (nodes) as possible. Following their mission, campaigners are not convinced by voters, there is only a unidirectional influence of campaigners on voters. Additionally, campaigners reach an effectively increased degree in social networks due to their professional outreach efforts [28]. Another example for zealotry are lobbyists intervening in political processes. The number of zealots and their excess degree can be interpreted as a measure of the resources that have been invested to pursue the campaign. Another important issue is how easily a system can be controlled and what needs to be changed in order to increase its resilience against external pressure or corruption.

After the description of the model and methods in Sect. II, we focus on the question how the zealot opinion is spread over clusters of different sizes in Sect. III. Thereby, we observe the emergence of subgraphs with a significantly larger mean degree than that of the whole network. We identify three different parameter regimes, closely related to the phase transition in the AVM, in which different effects lead to a significant increase in the spreading efficiency of the zealots' opinion. Our numerical microscopic results are further supported by an analytical macroscopic approximation of the AVM including zealots (Sect. IV). Ultimately, we explore the consequences of two different adaptation rules, in which the zealots either do not rewire at all or obey heterophilic rewiring only (Sect. V). All obtained results are discussed and conclusions drawn in Sect. VI.

II. METHODS

A. Model description

We study the AVM in the version originally formulated by Holme and Newman [21], but thoroughly extended by introducing zealots with excess degree. Here, the two processes governing the opinion dynamics in a network with N nodes, also referred to as voters, and G different opinions are the change of node opinions and the link rewiring process, the mathematical formulations of which will be presented in the following. As the most crucial parameter of the resulting adaptive network model, the rewiring probability ϕ is considered as the fraction of cases in which the latter process takes place instead of the former. Each node i initially possesses an opinion g_i , which is on average the opinion of a number of $\gamma_0 =$ N/G nodes. For each node i, we define the set of nodes $S_i = S_{q_i} \setminus \{\{i\} \cup \mathcal{N}_i\}$ by excluding from the set S_{q_i} of nodes having opinion g_i the node i itself and the set of its direct neighbors $\mathcal{N}_i = \{j : A_{ij} = 1\}$ (here, A_{ij} denote the entries of the network's adjacency matrix at a given point in time, where we have suppressed the associated time index for brevity).

The dynamic update cycle of the model is then described as follows:

Step 1: Randomly select a node i. If the degree k_i of node i is zero do nothing, otherwise randomly select a neighbor $j \in \mathcal{N}_i$.

Step 2(a): With probability ϕ , delete the link to j and rewire to a randomly selected node $j^* \in S_i$ with $j^* \neq j$ (rewiring). If $|S_i| = 0$ do nothing.

Step 2(b): With probability $(1 - \phi)$, node *i* imitates the opinion of node *j* and, thus, $g_i \to g_j$ (imitation).

In contrast to the classical formulation of the AVM, in this formulation no multiple links and self-loops are possible due to node rewiring to the set S_i (instead of rewiring to the set S_{g_i} as in the standard AVM). Note that step 2 is applied regardless of an existing opinion conflict. The algorithm is iteratively repeated until a time t_c , where the final state is reached in which only likeminded nodes are connected to each other $(N_i \subseteq S_{g_i} \ \forall i)$.

It shall be stressed, that the rules employed in this model variant are based on node selection [21, 24, 29] instead of link selection [30–32], because we consider it more realistic for a social network that agents (nodes) spend on average the same time for communicating with others. The number of nodes N and the total number of links M stay constant over time, which implies that the mean degree $\overline{k}_0 = \frac{2M}{N}$ of the network is kept fixed.

As already mentioned in the introduction, in this work, we consider zealots as nodes that cannot be convinced. For the sake of simplicity, we assume here that all zealots carry the same specific opinion g_z . The set of zealots \mathcal{S}_z is created at the start of each simulation by randomly declaring a fraction of nodes n_z^0 to be zealots. Their key property of having an immutable opinion is ensured by modifying the last step in the above scheme:

Step 2 (b) With probability $(1 - \phi)$, if $i \in \mathcal{S}_z$ do nothing, otherwise node i adopts the opinion of node j.

In comparison with all non-zealot nodes, the initial mean degree of zealots can be further increased by an excess degree k_x to $\overline{k}_z(t=0) = \overline{k}_0 + k_x$, which describes additional links that are randomly connecting each zealot to non-zealots. This excess degree (which is considered here to be the same for each zealot to simplify the following analyses) is motivated by the additional efforts of campaigners or lobbyists to convince as many nodes as possible. Starting with a specific configuration, the degree of individual zealots then changes over time according to the considered rules of the update cycle. Let the initial fraction of nodes holding opinion g_z be $n_{g_z}(0) = n_z^0$. To simplify the notation, n_{g_z} will be denoted in the following as $n_z = n_{g_z}$. Note that introducing the excess degree \underline{k}_x increases the mean degree of the whole network to $\overline{k} = \overline{k}_0 + 2n_z^0 k_x$, and the introduction of zealots changes

the average number of nodes initially holding a certain opinion different from g_z to $\gamma = \gamma_0 (1 - n_z^0)$.

B. Perspectives on zealot opinion spreading

Zealots are nodes with excess degree intending to spread their fixed opinion g_z to as many other non-zealot nodes as possible. In this special case, we investigate the zealot opinion spreading (ZOS) process characterized by the fraction of nodes $n_z(t)$ holding the zealots' opinion, which is a special opinion since it is (unlike the others) always present due to the zealots that cannot become convinced by others. The ZOS efficiency is defined as the fraction of nodes $n_z(t_c)$ holding opinion g_z when the final state is reached.

As emphasized above, the considered problem can also be viewed from a controllability perspective. Here, zealots are just normal nodes that are influenced by a constant control signal b(t) = b which fixes their opinion to g_z . The excess degree k_x of zealots can be viewed as a "topological input signal" applied to the network only once at t = 0. In real world applications, constraints exist in terms of resource limitations (campaigners or lobbyists need to be paid) or ideology (not everyone wants to be a zealot), which motivates us to limit the number of nodes which can receive the said control signal b(t).

III. NUMERICAL RESULTS

The AVM, obeying the discrete-time update rules as described in Section II A, starts evolving at t=0 from an Erdős-Rényi random graph, which is known to exhibit a giant component if $\overline{k}_0 \geq 1$ [1, 33]. A phase transition occurs when increasing the rewiring probability ϕ to a level at which the giant component of the initial network vanishes and homogeneous clusters emerge which are formed by like-minded nodes. This fragmentation transition occurs at a critical rewiring probability ϕ_c (for fixed mean degree \overline{k}) or at a critical mean degree \overline{k}_c (for fixed ϕ). In what follows, we will mostly follow the strategy of varying ϕ but keeping the mean degree fixed.

A. Fragmentation transition

One way of identifying the fragmentation transition and the associated parameter value ϕ_c is based on critical slowing down [21] indicated here by a maximum of the coefficient of variation $V_t = \sigma_{t_c}/\bar{t}_c$ of the convergence time as a characteristic parameter, where \bar{t}_c and σ_{t_c} denote the empirical mean value and standard deviation of the convergence time estimated from a sufficiently large ensemble of independent realizations of the considered AVM variant [21]. In the present work, V_t is estimated as a function of ϕ for $N=800, \bar{k}_0=4, \gamma_0=10$ and 10^4 simulation runs (Fig. 1). If no zealots exist (Fig. 1(a)),

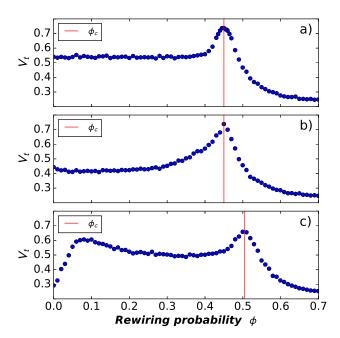


FIG. 1. (Color online) Coefficient of variation of convergence time V_t , indicating a phase transition at $\phi = \phi_c$ where the giant component vanishes. The different parameter settings are (a) no zealots $n_z^0 = 0$, (b) zealot density $n_z^0 = 0.01$ with no excess degree $k_x = 0$, and (c) zealot density $n_z^0 = 0.01$ with an excess degree of $k_x = 20$. The red lines in (a,b) at $\phi_c = 0.45$ and in (c) at $\phi_c = 0.505$ indicate the approximate positions of the phase transition, which is shifted if the excess degree k_x is nonzero. Distributions are computed from $n = 10^4$ runs on graphs with N = 800 nodes and a mean degree (without the zealots' excess degree) of $\overline{k}_0 = 4$.

the phase transition occurs at $\phi_c \approx 0.45$, as expected from previous studies [21]. If only few zealots are introduced $(n_z^0 = 0.01)$ (Fig. 1(b)) the phase transition point is not altered. However, declaring them as hubs with an additional excess degree of $k_x = 20$ (Fig. 1(c)) shifts the phase transition to $\phi_c = 0.505$. Since the mean degree \overline{k} has a strong impact on the transition [21], this shift in ϕ_c can be explained by its change $\overline{k}_0 \to \overline{k} = 4.4$. Simulations with $\overline{k}_0 = 4.4$ and no zealots (not shown) indeed perfectly reproduce the observed shift, implying the redistribution of the additional links to the whole network in $t < t_c$.

Another phenomenon is observed if the zealots' excess degree is increased, which manifests in a second broad maximum of V_t in Fig. 1(c) at about $\phi = 0.08$. This secondary maximum is shifted towards larger ϕ if k_x is further increased (not shown) and is explained by the assortativity in degree, the degree correlation of neighboring nodes, at the final state [34]. The initial state has negative assortativity because the hub-zealots are mostly connected to lower degree nodes at t=0. The secondary maximum coincides with the peak of the coefficient of variation of the assortativity (not shown) and low values of its mean. Thus, the network is on average uncorrelated

in degree, while for the same ϕ , some simulations exhibit negative degree correlations while others show positive ones. The negative degree correlations imply that hubs, which are mostly zealots due to their excess degree k_x , are mainly connected to low degree non-zealot nodes. Because randomly chosen nodes mimic the opinion of a randomly chosen neighbor, the opinion of high degree nodes gets imitated more often, resulting in a faster spread of the zealot opinion and a shorter t_c . In turn, positive degree correlations result in a longer t_c , since in this situation, hubs are frequently connected with other hubs and, thus, their opinion g_z reaches other hubs (mostly being zealots with the same opinion themselves) with elevated probability in a short amount of time, but takes much longer to affect the rest of the graph. Consequently, the secondary peak of V_t indicates the rewiring probability that is necessary to compensate for the effect of the introduced degree heterogeneity. Accordingly, the coexistence of both types of degree correlations triggers a large σ_{t_a} and therefore a large V_t . However, this effect has minor relevance for the ZOS because the secondary maximum of V_t is located below the fragmentation threshold.

B. Cluster size distributions

The most straightforward approach to maximize the ZOS efficiency $n_z(t_c)$ is to dominate the largest connected component in the final state. In the following, we will refer to connected communities with homogeneous node state (opinion) as clusters. In Fig. 2, the resulting frequency distribution P(s) of cluster sizes s (i.e., the number of nodes in a cluster) is shown for rewiring probabilities below (a,b,c), close to (d,e,f) and above the fragmentation threshold (g,h,i) of the three cases presented in Fig. 1(a,b,c).

The distributions without zealots are characterized by a giant component below the critical point ϕ_c (Fig. 2(a)), by a power law behavior close to the transition (Fig. 2(d)) and by the absence of a giant component above the fragmentation threshold (Fig. 2(g)), where the cluster size s is distributed around γ , indicated by a vertical line in Fig. 2(g). Since no zealots and therefore no opinion g_z are present the ZOS efficiency is always zero.

Below the fragmentation transition, zealots dominate the giant component in both cases with and without excess degree (Fig. 2(b,c)) and on average spread their opinion to a fraction of $n_z \approx 0.98N$ nodes. Close to ϕ_c , the distribution of clusters having the zealots' opinion g_z (red squares) without excess degree (Fig. 2(e)) is similar to the total distribution (blue triangles) with the difference that convinced clusters have a size of at least Nn_z^0 , indicated by a red dashed line. The excess degree (Fig. 2(f)) causes a peak at larger cluster sizes. The size distribution of convinced clusters starts at a size significantly larger than n_z^0 and coincides at larger cluster sizes with the total distribution, which shows that the corresponding maximum consists solely of convinced clusters. At the fragmen-

tation transition the cluster distribution is expected to obey a power law (Fig. 2(d,e)), which is disturbed by the peak if zealots posses an excess degree (Fig. 2(f)). Consequently, it can be assumed that the excess degree is splitting the system into g_z -dominated subgraphs which have a larger mean degree than subgraphs that are not influenced by the zealots' opinion and excess degree. Hence, the g_z -dominated subgraphs effectively lie below or close to the local fragmentation transition and, therefore, tend to form larger clusters (Fig. 2(f), red squares). These subgraphs give rise to a five times larger ZOS efficiency as compared to the case of zealots without excess degree (Fig. 2(e)).

The g_z -dominated subgraphs are also present above the fragmentation threshold, which is indicated by the fact that the previously discussed maximum of the cluster size distribution does not vanish suddenly but is gradually shifted towards smaller cluster sizes (Fig. 2(i)). In the case without excess degree (Fig. 2(h)), far above the transition point the size distribution of convinced clusters exhibits a maximum at n_z^0 (red line), while in the case with excess degree (Fig. 2(i)) this maximum is shifted towards larger cluster sizes, resulting in almost twice as high ZOS efficiency as compared to the case with $k_x = 0$.

In summary, the cluster size distributions reveal that ZOS close to and above the fragmentation transition is more efficient if hub-zealots are present due to a formation of convinced subgraphs with a larger local \overline{k} . Below the transition point, the mere existence of zealots is sufficient to reach a maximum ZOS efficiency.

C. Systematic parameter study

So far, the only parameter settings considered have been no zealots and zealots with initial density $n_z^0 = 0.01$ with and without excess degree $k_x = 20$. We now study a much wider set of parameters regarding the ZOS at final state $n_z(t_c)$ (Fig. 3). The horizontal and vertical axes in Fig. 3 represent the excess degree k_x and density n_z^0 of zealots. The parameters $\overline{k}_0 = 4$ and N = 800 are kept constant. Three different rewiring probabilities are considered: $\phi = 0.4 < \phi_c(\overline{k}_0)$ (Fig. 3(a)), $\phi = 0.5 >$ $\phi_c(\overline{k}_0)$ (Fig. 3(b)) and $\phi = 0.75 > \phi_c(\overline{k}_0)$ (Fig. 3(c)). Note that the fragmentation threshold depends on both k_x and ϕ , and the critical rewiring probability $\phi_c(k_0) =$ 0.45 can therefore only be considered as a reference point for $k_x = 0$. Thus, for a fixed ϕ there exists a critical mean degree \overline{k}_c . If this mean degree is exceeded, the system is below its fragmentation threshold, and, hence, in a regime where ZOS profits from the presence of a giant component.

Below the fragmentation transition (Fig. 3(a)), we find that an increase in either the excess degree or the number of zealots strongly increases the ZOS efficiency, which quickly maximizes because a giant component is easily dominated. Sufficiently far below the transition point (e.g., for $\phi = 0.1$, not shown), every individual configu-

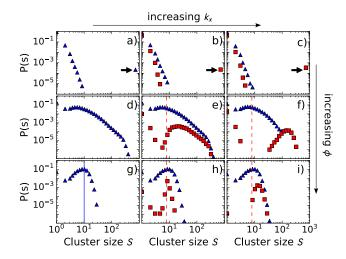


FIG. 2. (Color online) Frequency distributions of cluster size P(s) at $t=t_c$ for all clusters (blue triangles) and for the fraction of convinced clusters (red squares) computed from $n=10^4$ simulation runs on graphs with N=800 and $\gamma_0=10$. The distributions are computed for no zealots $n_c^0=0$ (a,d,g), for zealot density $n_c^0=0.01$ and no excess degree $k_x=0$ (b,e,h), and for zealot density $n_c^0=0.01$ and excess degree $k_x=20$ (c,f,i). The rows represent different values of the rewiring probability ϕ : $\phi=0.04 \ll \phi_c$ (a,b,c), $\phi=\phi_c(\overline{k})$ (d,e,f) and $\phi=0.96\gg \phi_c$ (g,h,i). Blue solid and red dashed vertical lines indicate $\gamma_0=10$ and initial number of zealots Nn_c^0 , respectively. Note the black arrows indicating the giant component.

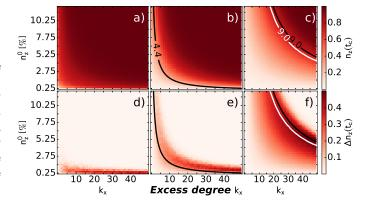


FIG. 3. (Color online) (a,b,c) Fraction of convinced nodes at the final state $n_z(t_c)$ and (d,e,f) the former minus $n_{z\overline{k}}(t_c)$ in which the $k_xNn_z^0$ edges are distributed homogeneously instead to the Nn_z^0 zealots (no zealot-hubs) resulting in $\Delta n_z(t_c) = n_z(t_c) - n_{z\overline{k}}(t_c)$, both as a function of excess degree k_x and zealot density n_z^0 . The rewiring probability is increased from (a,d) $\phi = 0.4$ via (b,e) $\phi = 0.5$ to (c,f) $\phi = 0.75$. The black (b,c,e,f) and white (c,f) lines indicate contours where $\overline{k} = \overline{k_c}$ and $\overline{k_z} = \overline{k_c}$, respectively, highlighting the fragmentation transition, with $\overline{k_z}$ being the mean degree of g_z nodes. All results have been obtained from 200 simulation runs on networks with N = 800 nodes and a mean degree without zealots of $\overline{k_0} = 4$.

ration results in maximum ZOS.

Just above the transition point (Fig. 3(b)), the presence of additional zealots increases the ZOS efficiency as expected. However, ZOS efficiency quickly saturates to a maximum if together with an elevated excess degree, the critical degree $\overline{k}_c = 4.4$ is reached where the giant component fragments.

Finally, far above $\phi_c(\overline{k_0})$ (Fig. 3(c)), the fragmentation transition is reached at $\overline{k}_c = 9$ (black contour line) with, of course, larger amounts of zealots and excess degrees. It is remarkable that already below the corresponding transition point, ZOS efficiency increases to multiples of n_z^0 . This effect can be explained by the convinced clusters that have larger mean degree than unconvinced ones (compare Fig. 2(f)). Note that the mean degree of g_z nodes \overline{k}_z at the final state crosses \overline{k}_c already at a smaller zealot density and excess degree than the total mean degree (the case $\overline{k}_z = \overline{k}_c$ is highlighted by a white contour line in Fig. 3(c)). Those subgraphs with larger mean degree are a key finding of this study and can be interpreted as a community in which intense discourses were triggered by the excess degrees of the zealots and their opinion. Note that the critical mean degree \overline{k}_c is estimated by reproducing Fig. 1(a) with a different \overline{k}_0 until the peak of V_t coincides with the value of ϕ used in Fig. 3(b,c), respectively.

In order to properly interpret the results discussed above, it is important to understand to which extend the observed emergence of densely connected subgraphs responsible for ZOS efficiency originates from the presence of zeolots with distinct excess degree as opposed to mere effects of an elevated mean degree \overline{k} of the whole network. For this purpose, Fig. 3(d,e,f)) presents the difference $\Delta n_z(t_c) = n_z(t_c) - n_{z\bar{k}}(t_c)$ between the ZOS efficiency $n_z(t_c)$ of our AVM variant as discussed above and the ZOS efficiency $n_{z\bar{k}}(t_c)$ that would arise if the additional $k_x N n_z^0$ links were distributed homogeneously among all nodes of the networks instead of assigning them exclusively to the zealots. This difference is always positive and largest in the non-fragmented phase close to the transition point (Fig. 3(e))). However, at large rewiring probabilities ($\phi = 0.75$, Fig. 3(f)), the parameter range for which marked differences between both settings are found extends over large parts of the parameter subspace corresponding to the non-fragmented phase. These findings demonstrate that the emergence of subgraphs with increased mean degree is mainly caused by the presence of hub-zealots.

We emphasize that qualitatively and quantitatively similar results are observed (not shown) for situations in which the excess degree is distributed among randomly selected nodes of the network (random hubs) or among randomly chosen non-zealots only (non-zealot hubs). In fact, the results for the random hubs are quantitatively extremely similar to the case with homogeneously distributed edges (Fig. 3(d,e,f)). Thus, we conclude that it does not matter much if the mean degree is increased homogeneously or heterogeneously as long as the increase

does not favor nodes of a specific opinion. In turn, marked differences emerge if the excess degree is fixed to nodes of a single opinion (in our case, the zealots).

IV. MACROSCOPIC APPROXIMATION

For a model similar to that studied in the present work [29], it was recently shown that a mean-field approximation can be performed to derive analytical results by considering solely pairwise interactions and under the assumptions that the network is large and fully connected at initiation. In the latter work, only two distinct node states (aka opinions) have been present. This assumption is adopted in the following by treating all opinions different from g_z as equivalent, i.e., as the opinion of the others g_o . Following [29], this simplification reduces the problem to three coupled differential equations for the time evolution of three macroscopic properties of the model: the fraction of nodes n_z holding opinion g_z and the average numbers of links per node m_{zz} (m_{oo}) among nodes holding opinion g_z (g_o):

$$\frac{dn_z}{dt} = (1 - \phi) \left[n_o P_o^z - (n_z - n_z^0) P_z^o \right], \tag{1}$$

$$\frac{dm_{zz}}{dt} = \phi n_z P_z^o + (1 - \phi) \left[P_o^z m_{zo} - \frac{n_z - n_z^0}{n_z} 2 P_z^o m_{zz} \right], \tag{2}$$

$$\frac{dm_{oo}}{dt} = \phi n_o P_o^z + (1 - \phi) \left[\frac{n_z - n_z^0}{n_z} P_z^o m_{zo} - 2 P_o^z m_{oo} \right]. \tag{3}$$

Here, $m_{zo} = M_{zo}/N$ where M_{zo} is the number of "active" links between nodes of distinct opinions g_z and g_o , respectively. Note that the excess degree k_x enters the above equation via the fraction of initially active links $m_{zo}(t=0) = n_z^0(\overline{k_0} + k_x)$. P_z^o is the probability of a g_z node to interact with a g_o node and is given by the heterogeneous mean-field approximation [29] as

$$P_z^o = \frac{k_z^o}{k_z} = \frac{m_{zo}}{2m_{zz} + m_{zo}}. (4)$$

Here, k_z is the mean degree of g_z nodes and k_z^o is the mean number of links from a g_z node to g_o nodes. P_o^z follows analogously by exchanging the indices.

Equation (1) implies an increase of n_z by g_o nodes being convinced by g_z nodes and a decrease through nonzealot g_z nodes being convinced by g_o nodes. The first term in Eq. (2) describes an increase of m_{zz} by g_z nodes cutting their link to g_o nodes. The second term consists on the one hand of an increase due to g_o nodes becoming convinced, transforming the mean per-node number of links between different opinions from m_{zo}/n_o to m_{zz} , and on the other hand a decrease by non-zealot g_z nodes changing their opinion and, thus, transforming the mean number of m_{zz} links of one g_z node from $2m_{zz}/n_z$ to m_{zo}

(analogously for Eq. (3)). Also note that Eqs. (1)–(3) are closed, i.e., $m_{zz} + m_{oo} + m_{zo} = \overline{k}/2$ and $n_z + n_o = 1$. The main difference to the model in [29] is the presence of zealots included by reducing the fraction n_z in the convincing process by n_z^0 .

For the model considered here, five fixed points can be identified as unstable or outside the regime of interest $(0 \le n_z^0 \le n_z \le 1, \ 0 \le m_{zz} + m_{oo} \le \overline{k}/2)$. A two-dimensional manifold, which represents the consensus/final state, also satisfies the stationarity criterion:

$$m_{zz}^{\star} = \frac{\overline{k}}{2} - m_{oo} \quad (m_{zo} = 0).$$
 (5)

Note that this manifold extends over all values of n_z and m_{oo} . Its linear stability properties are determined by the eigenvalues of the Jacobian at m_{zz}^{\star} , which are 0, 0 and

$$f(n_z, m_{oo}, n_z^0, \overline{k}, \phi) = \frac{\phi n_z}{2m_{oo} - \overline{k}} + \frac{2m_{oo}(n_z^0 - 2n_z)(\phi - 1) + (n_z - 1)n_z\phi}{2m_{oo}n_z}.$$
(6)

Since two eigenvalues are zero, the manifold cannot be asymptotically stable but (un-)stable if $f(n_z, m_{oo}, n_z^0, \overline{k}, \phi) < 0$ (> 0). In the following, it is assumed that the links are, regardless of the initial conditions, homogeneously distributed at t_c , i.e., $m_{oo}^* = \overline{k}(1-n_z)/2$, which simplifies the nonzero eigenvalue to

$$f(n_z, m_{oo}^{\star}, n_z^0, \overline{k}, \phi) = 2 - \frac{n_z^0 (1 - \phi)}{n_z} - \frac{2(1 + \overline{k})\phi}{\overline{k}}.$$
 (7)

The latter changes its sign at

$$\tilde{\phi}_c(n_z, n_z^0, \overline{k}) = 1 - \frac{2n_z}{2(1+\overline{k})n_z - \overline{k}n_z^0}.$$
 (8)

Thus, the transition depends on \overline{k} such that $\lim_{\overline{k}\to 0} \tilde{\phi}_c = 0$ and $\lim_{\overline{k}\to \infty} \tilde{\phi}_c = 1$. The macroscopic approximation is strictly valid in the case $N\to \infty$; otherwise, finite-size effects may lead to deviations of the system from the analytically calculated behavior.

The fragmentation threshold is approximated by $\tilde{\phi}_c(n_z=1)$, because at the transition weakly connected clusters split up regardless of their size and $\tilde{\phi}_c$ increases with n_z . This results in

$$\tilde{\phi}_c(1, n_z^0, \overline{k}) = 1 - \frac{1}{1 + \overline{k}(1 - n_z^0/2)}.$$
 (9)

Note that for $n_z^0 \ll 1$ the transition can be considered as independent of n_z^0 , which is in perfect agreement with the numerical findings in Fig. 1 with $n_z^0 = 0.01 \ll 1$, where the transition is not shifted by changing n_z^0 (Fig. 1(b)) but by a change in k_x (Fig. 1(c)), since $\overline{k} = k_0 + 2n_z^0 k_x$.

We compare the mean-field model and the microscopic model by computing the final state values of n_z , m_{zz} and m_{oo} for Eqs. (1)–(3) by forward integration and by taking an average over the outcomes of 200 simulations of

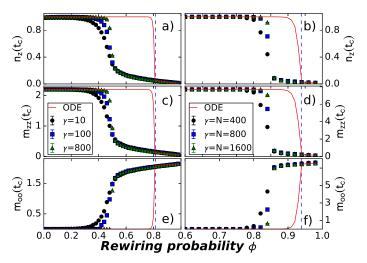


FIG. 4. (Color online) Results of microscopic ensemble simulations (symbols) and macroscopic approximation (solid lines) using Eqs. (1)–(3). Mean values have been estimated from 200 simulation runs. (a) ZOS efficiency $n_z(t_c)$, (c) density of links between convinced nodes $m_{zz}(t_c)$, (e) density of links between unconvinced nodes $m_{co}(t_c)$ at convergence time t_c with N=800 and varying γ as indicated in (e). (b,d,f) Same as for (a,c,e) but with varying $N=\gamma_0$ and therefore only one opinion different from g_z . The blue dashed vertical line marks the approximate phase transition $\tilde{\phi}_c$ (Eq. (9)). For all runs, $n_c^2=0.01$ and $k_x=20$ have been kept fixed. In (a,c,e), $\overline{k}_0=4$, while in (b,d,f), $\overline{k}_0=15$. Note the different scales along the horizontal axes.

the microscopic model (Fig. 4). Both, the excess degree with $k_x=20$ and the zealot density with $n_z^0=0.01$, are kept constant across all simulations. A low mean degree $\overline{k}_0=4$ is considered in Fig. 4(a,c,e). Simulations with this setting show a fragmentation transition at $\phi_c\approx 0.5$, which disagrees with the analytical approximation of Eq. (9), $\tilde{\phi}_c\approx 0.814$, marked by a dashed vertical line, by a relative error of $\delta\phi_c=0.38$. This large discrepancy is to be expected since a large mean degree is necessary for the mean-field approximation to reach a good agreement with the full numerical results of microscopic simulations [35].

In Fig. 4(b,d,f) the mean degree is increased to $\overline{k}_0 = 15$. The numerical results indicate $\phi_c \approx 0.85$, while the analytics give $\tilde{\phi}_c \approx 0.94$, which reduces the discrepancy to a relative error of $\delta\phi_c = 0.096$. The remaining disagreement can very likely be further reduced by including higher-order terms in the AVM [24], which is a promising task for future research. Note that far above and below the transition point, both modeling approaches agree well with each other.

Additionally, in Fig. 4(a,c,e) the validity of the simplification of considering all opinions other than g_z the same as g_o is checked by decreasing γ , which increases the diversity of opinions. Below but close to the phase transition point, simulations with a higher diversity show

a reduced ZOS efficiency due to the higher probability of small groups to cluster and cut their links to the giant component, cf. the black circles in Fig. 4(a). Above and sufficiently below the fragmentation transition, the obtained results are robust for different γ .

In Fig. 4(b,d,f) we check for finite size effects by simulating at N=400,800 and 1,600 while keeping the diversity of opinions at its minimum ($\gamma=N$). The finite size smoothens the transition from the giant component to the fragmented phase, as can be seen in Fig. 4(b). Here, simulations with the largest number of nodes (green triangles) switch more suddenly to the fragmented phase (compare black circles and green triangles) than such for smaller networks.

We note that the excess degree is responsible for the observed slow decrease of $n_z(t_c)$ after the fragmentation transition until it reaches n_z^0 at $\phi=1$ (Fig. 4(a,b)). If the $k_xNn_z^0$ additional links are instead distributed homogeneously among all nodes, resulting in an elevated degree without distinct zealot hubs, the ZOS efficiency is markedly reduced already at the transition point (not shown), which can also be seen in our microscopic simulations for the ZOS efficiency difference between the two cases in Fig. (3(e,f)) close to the transition point.

V. ALTERNATIVE ZEALOT UPDATE SCHEMES

In the previous sections, we have treated zealots as different from normal agents exclusively in terms of their additional property to be stubborn. Doing so, we have been in line with vast parts of the existing literature. However, considering that real world zealots can be expected to aim to maximize the spread of their respective opinion, it appears unintuitive that they should follow almost the same update rules as non-zealots. Therefore, in the following we investigate two alternative update schemes, which should potentially increase the ZOS efficiency. For brevity, we leave any in-depth analysis of the resulting dynamics along the lines of the previous sections as a subject of future research.

As a first possible scenario, we investigate the case of passive zealots that do not rewire at all and, thus, do not cut links to g_o -nodes. This procedure then enhances the probability to convince the latter. In this case, the second step in the update cycle as presented in Sec. II A is modified such that

Step 2: If $i \in \mathcal{S}_z$ do nothing, otherwise follow steps 2(a) and (b).

Passive zealots can be interpreted as agents who are forced to a trade-off between the large number of connections kept to other agents and their ability to rewire to new agents. They benefit from their large degree but in turn cannot manage to establish new links.

As a second case, we study heterophilic zealots that rewire exclusively to g_o nodes. This restriction is expected to further enhance the efficiency of convincing

the latter. Accordingly, the second step in the update scheme of Sec. II A is then modified as follows:

Step 2(a): With probability ϕ , if $i \in \mathcal{S}_z$ and $|\mathcal{S}_i| \neq 0$, delete the link to j and rewire to a randomly selected node of the set $\mathcal{S}_{g_o} \setminus \mathcal{N}_i$. If $i \notin \mathcal{S}_z$ and $|\mathcal{S}_i| \neq 0$, rewire to a node of the set \mathcal{S}_i . Otherwise, do nothing.

Former studies on AVM variants with heterophily found that the fragmented phase vanishes [24]. However, in contrast to these previous works which introduced heterophily to all nodes, we here only declare zealots as being heterophilic, whereas normal nodes remain homophilic. Thus, the fragmented phase can still be reached if there exist no links to any g_z -node, i.e., $m_{zz} = m_{zo} = 0$.

In Fig. 5, the coefficient of variation of the convergence time, V_t , is analyzed for both types of zealots for the case without excess degree only, since we focus here on the effect of different zealot update schemes rather than on the effect of hub zealots (cf. Fig. 1(b)). Interestingly, $\phi_c \approx 0.45$ remains valid for the case of passive zealots (Fig. 5(a)). Furthermore, the difference $\Delta n_z^0(t_c)$ between the ZOS efficiency in the case of passive and normal zealots, as shown in Fig. 3(d,e,f), does not show any differences between the two rewiring schemes over a wide parameter range (not shown).

A possible explanation for the aforementioned finding is that, as expected, the unrewired links to g_o nodes increase the probability to interact with g_o because of an increase in m_{zo} , while keeping m_{oo} constant increases P_o^z and therefore the first term in Eq. (1), resulting in larger values of n_z . However, m_{zz} is reduced in the absence of homophilic rewiring of the zealots. Assuming that m_{zz} is decreased by the amount of links which increases m_{zo} results in an increase of P_z^o which reduces n_z , as can be seen from the second term of Eq. (1). In fact, P_z^o also increases if m_{zz} stays constant. Thus, these two processes compete against each other, which could explain the observed effect. However, in this perspective, we have neglected (besides other aspects) that the considered missing m_{zz} links connect to zealots. Thus, non-zealot g_z nodes are more likely to be convinced and stay g_o nodes than in the setting involving *normal* zealots.

In contrast to the aforementioned behavior, the fragmentation transition for heterophilic zealots (Fig. 5(b)) shifts strongly to $\phi_c \approx 0.77$. This shift causes an increase of ZOS efficiency, since a giant component is present over a larger parameter range in ϕ . This increased stability of the giant component is caused by the mixed behavior of the g_z nodes: while the non-zealots exhibit homophilic rewiring and therefore stay connected to the zealot g_z nodes, the zealots themselves reach out for other g_o nodes, which could already be parts of an isolated component consisting only of like-minded nodes. These isolated components were not reachable for *normal* zealots, whereas *heterophilic* zealots can "invade" these groups of nodes and convert parts of them or even the whole groups. Note that non-zealot q_z nodes provide the zealots with links via their homophilic rewiring.

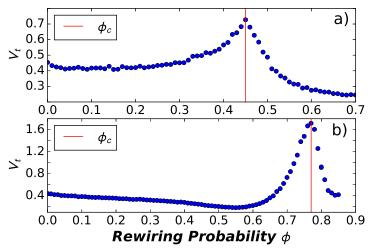


FIG. 5. (Color online) Coefficient of variation of convergence time V_t , indicating a phase transition at $\phi = \phi_c$ where the giant component vanishes. Passive (a) and heterophilic (b) zealots are compared. The red line in (a) marks $\phi_c = 0.45$ and in (b) $\phi_c = 0.77$. Distributions are computed from $n = 10^4$ runs on graphs with N = 800 nodes, a zealot density of $n_z^0 = 0.01$ with no excess degree $k_x = 0$ and a mean degree of $k_0 = 4$.

In summary, the two alternative zealot rewiring schemes discussed in this section illustrate that there is a large class of update schemes, which perform equally well or even better than the one discussed in the previous sections in terms of ZOS efficiency. Especially the strong effect of heterophilic zealots and how non-zealot g_z nodes provide links to them to enable the zealots to connect to not like-minded nodes demonstrate that there can exist interesting feedback effects between two coexisting rewiring schemes, which seems a promising field of future research.

VI. CONCLUSIONS

In this paper, we have introduced zealots with an increased mean degree, the excess degree, into the adaptive voter model (AVM) and investigated how their fixed, uniform and new opinion spreads over a social network until a full or fragmented final state is reached. The efficiency of zealot opinion spreading (ZOS) has been quantified by the fraction of nodes holding the zealots' opinion at the asymptotic state.

After reproducing the results of a previous study [21] by means of numerical simulation, a detailed comparison of the resulting cluster size distributions below, at and far above the fragmentation transition revealed the existence of zealot-dominated subgraphs if the introduced zealots exhibit an excess degree. These subgraphs are characterized by an elevated mean degree and the presence of opinions enforced by the hub-zealots.

By investigating a wide range of initial zealot densi-

ties and excess degrees, three regimes were identified in which different effects allow a maximum or an increased ZOS efficiency. Below the fragmentation transition, maximum ZOS is easily achieved by introducing solely a few zealots without excess degree due to the emergence of a giant component, which allows for ZOS across the whole network. Shortly above the fragmentation transition, an increase of zealot density is insufficient to increase ZOS efficiency. In addition, an excess degree needs to be introduced and raised to a certain level to allow for the system returning to the non-fragmented phase in which ZOS efficiency is quickly maximized. Thereby, either the mean degree of a large amount of zealots is slightly increased by the excess degree, or a small amount of zealots is declared as hubs. Far above the phase transition, only a large density of hub-zealots is able to push the system to the non-fragmented phase. However, the formation of zealot-dominated subgraphs with increased mean degree plays a crucial role and allows for increased ZOS efficiency already far below the phase transition point. Since these subgraphs emerge in the fragmented phase, they only include a specific fraction of nodes, determined by the cluster size distribution.

We have macroscopically approximated the model by considering pairwise interactions. An analytical approximation of the phase transition point was found, which was validated by forward integration. However, the theoretically approximated critical point is much larger than suggested by the numerical simulation of the microscopic model. This discrepancy was reduced by considering systems with larger mean degree. Previous studies [24] suggest the potential for further improvement if the approximation is not only based on pairwise interactions. However, far below and above the phase transition point, analytics and numerics agree well with each other.

Finally, we have studied the effect of two alternative update schemes for the zealots. Here, it was shown that passive zealots, which do not rewire, perform as good as their normal counterparts in terms of ZOS efficiency. In turn, heterophilic zealots, which rewire to not likeminded nodes only, shift the fragmentation transition strongly to larger rewiring probabilities and therefore have a much larger ZOS efficiency. These update schemes provide an interesting starting point for future research, which should investigate the effects of a coexistence of different update rules in the same model.

The finding of zealot-dominated subgraphs with a larger mean degree than in the rest of the graph in the fragmented phase allows drawing the following conclusion: Large communities (sub-networks) with agents engaging in active discourse (larger mean degree than in other communities) are likely to be targeted by the interests and the resources of an already convinced group. In our model, an active discussion can imply that there is an attempt to control the system. In order to avoid being controlled by an external opinion, each node should keep links to nodes from other subgraphs.

How to maximize or minimize opinion spreading by

zealots is a relevant question in the context of the AVM as well as related models of opinion dynamics. Similar studies already focused on the static voter model [16, 19] or on general dynamical systems [11-14, 36] on static networks. In the latter research, it was of crucial interest if there exist specific nodes which have topologically favorable or unfavorable positions to spread their opinion, or if there exists a minimum set of nodes necessary to spread an opinion across the whole network. Along these lines, it is of interest to quantify the effect of network topology on ZOS efficiency in the AVM in future research. An increase of the rewiring probability changes the topology faster and increases (below the fragmentation transition) the convergence time. Consequently, the larger the rewiring probability ϕ , the stronger the initial topology is modified. Hence, topological effects are only expected to play a role at low rewiring probabilities. However, as shown by our study for random graphs, in this regime opinion spreading is already maximized by randomly positioning a small number of zealots without excess degree. For networks with a more complex topology than a random graph, the corresponding effect might be quantitatively or even qualitatively different. Above the transition point, especially the topological effects on cluster formation with increased mean degree are of interest.

More generally, this study has also presented a strong motivation for further investigating the controllability of the AVM as an example for a nonlinear dynamical system on a dynamic network. This is because the ZOS efficiency, on which we have focused our interest, does not represent exactly the controllable subset of the zealots, but might still be closely related to this concept. If the ZOS efficiency would represent the subset of nodes controllable by the zealots, we could drive this subset from any initial state to any desired state within a time t_c by an appropriate input signal. However, the ZOS efficiency only shows that we drove the subset to a specific, not an arbitrary, state.

This study has been based on the approach of intervening in the opinion adoption process in the AVM. Clearly, a complementary approach would be to interfere with the rewiring process, which could imply to declare specific links as unbreakable or harder to break. Also, the creation of links between zealots by rewiring could be excluded, assuming that campaigners or lobbyists have no interest in clustering among themselves. First, it would be easier to identify them as zealots and second, they would waste their linkage resource needed for influencing other nodes.

Another way of intervening in the opinion formation process is to change the update rules for the zealots. In this case, we have already studied two model variants with passive and heterophilic zealots, whereby the latter results in a large increase of ZOS efficiency. A former study investigated how agents maximize their power (represented by a score function increasing with centrality and decreasing with degree, the diplomats dilemma) by following specific link creation and deletion strategies, assuming knowledge up to the second neighborhood [37]. The most common strategy to increase the corresponding performance was to delete the link to the direct neighbor with largest centrality and add an edge to the neighbor in the second neighborhood with largest centrality. This could be one further update rule, next to many others. In this context, an interesting question would be to identify specific update schemes which are robust across different network types.

In summary, we emphasize that the combination of intervening in opinion adoption and rewiring processes, different zealot update schemes, considerations regarding the role of complex network topology and generalizing those approaches to more realistic models of social network dynamics (e.g., [22, 38]) are promising fields of future research.

ACKNOWLEDGMENTS

P.P.K., M.W. and R.V.D. have been financially supported by the German Federal Ministry of Education and Research (BMBF) via the Young Investigators Group CoSy-CC² (grant no. 01LN1306A). J.F.D. thanks the Stordalen Foundation (via the Planetary Boundary Research Network PB.net) and the Earth League's EarthDoc program for financial support. M.W and J.F.D thank the Leibniz Association (project DOMI-NOES) for financial support. The authors gratefully acknowledge the European Regional Development Fund (ERDF), the German Federal Ministry of Education and Research and the Land Brandenburg for supporting this project by providing resources on the high performance computer system at the Potsdam Institute for Climate Impact Research. The presented research was conducted within the scope of the CO-PAN flagship project on co-evolutionary pathways at the Potsdam Institute for Climate Impact Research (http://www.pik-potsdam.de/copan) and the International Research Training Group IRTG 1740/TRP 2014/50151-0, jointly funded by the German Research Foundation (DFG, Deutsche Forschungsgemeinschaft) and the São Paulo Research Foundation (FAPESP, Fundação de Amparo à Pesquisa do Estado de São Paulo).

R. Albert and A.-L. Barabási, Rev. Mod. Phys. 74, 47 (2002).

^[2] M. E. J. Newman, SIAM Rev. 45, 167 (2003).

^[3] M. Mobilia, Phys. Rev. Lett. 91, 028701 (2003).

- [4] M. Mobilia, A. Petersen, and S. Redner, J. Stat. Mech. Theory Exp. 2007, P08029 (2007).
- [5] F. Amblard and G. Deffuant, Physica A 343, 725 (2004).
- [6] D. W. Franks, J. Noble, P. Kaufmann, and S. Stagl, Adapt. Behav. 16, 264 (2008).
- [7] F. Sélley, A. Besenyei, I. Z. Kiss, and P. L. Simon, SIAM J. Appl. Dyn. Syst. 14, 168 (2015).
- [8] T. Gross, C. J. Dommar D'Lima, and B. Blasius, Phys. Rev. Lett. 96, 208701 (2006).
- [9] R. Pastor-Satorras and A. Vespignani, Phys. Rev. Lett. 86, 3200 (2001).
- [10] R. May and A. Lloyd, Phys. Rev. E 64, 066112 (2001).
- [11] Y.-Y. Liu, J.-J. Slotine, and A.-L. Barabási, Nature 473, 167 (2011).
- [12] Z. Yuan, C. Zhao, Z. Di, W.-X. Wang, and Y.-C. Lai, Nat. Commun. 4, 2447 (2013).
- [13] N. J. Cowan, E. J. Chastain, D. A. Vilhena, J. S. Freudenberg, and C. T. Bergstrom, PLoS One 7, e38398 (2012).
- [14] J. C. Nacher and T. Akutsu, New J. Phys. 14, 073005 (2012).
- [15] S. Galam and F. Jacobs, Physica A 381, 366 (2007).
- [16] E. Yildiz, D. Acemoglu, A. Ozdaglar, A. Saberi, and A. Scaglione, ACM Trans. Econ. Comput. 1, 19 (2013).
- [17] F. Sorrentino, M. di Bernardo, F. Garofalo, and G. Chen, Phys. Rev. E 75, 046103 (2007).
- [18] J. Xie, S. Sreenivasan, G. Korniss, W. Zhang, C. Lim, and B. K. Szymanski, Phys. Rev. E 84, 011130 (2011).
- [19] F. Wu and B. Huberman, (2004) arXiv:cond-mat/0407252.
- [20] P. Holme, Eur. Phys. J. B 88, 234 (2015).
- [21] P. Holme and M. E. J. Newman, Phys. Rev. E 74, 056108 (2006).

- [22] C.-F. Schleussner, J. F. Donges, D. A. Engemann, and A. Levermann, Sci. Rep. 6, 30790 (2016).
- [23] F. Vazquez, V. M. Eguíluz, and M. S. Miguel, Phys. Rev. Lett. 100, 108702 (2008).
- [24] D. Kimura and Y. Hayakawa, Phys. Rev. E 78, 016103 (2008).
- [25] C. Nardini, B. Kozma, and A. Barrat, Phys. Rev. Lett. 100, 158701 (2008).
- [26] M. Pósfai and P. Hövel, New J. Phys. 16, 123055 (2014).
- [27] Y. Pan and X. Li, PLoS One 9, e94998 (2014).
- [28] R. D. Enos and A. Fowler, Polit. Sci. Res. Methods , doi:10.1017/psrm.2016.21 (in press).
- [29] M. Wiedermann, J. F. Donges, J. Heitzig, W. Lucht, and J. Kurths, Phys. Rev. E 91, 052801 (2015).
- [30] H. Silk, G. Demirel, M. Homer, and T. Gross, New J. Phys. 16, 093051 (2014).
- [31] G. A. Böhme and T. Gross, Phys. Rev. E **83**, 035101 (2011).
- [32] G. Demirel, F. Vazquez, G. A. Böhme, and T. Gross, Physica D 267, 68 (2014).
- [33] P. Erdös and A. Rényi, Publ. Math. 6, 290 (1959).
- [34] M. E. J. Newman, Phys. Rev. E 67, 026126 (2003), 0209450 [cond-mat].
- [35] J. P. Gleeson, S. Melnik, J. A. Ward, M. A. Porter, and P. J. Mucha, Phys. Rev. E 85, 026106 (2012).
- [36] J. Sun and A. E. Motter, Phys. Rev. Lett. **110**, 208701 (2013).
- [37] P. Holme and G. Ghoshal, in *Adaptive Networks*, edited by T. Gross and H. Sayama (Springer, Dordrecht, 2009) pp. 269–288.
- [38] W. Barfuss, J. F. Donges, M. Wiedermann, and W. Lucht, Earth Syst. Dyn. 8, 255 (2017).