Multivariate Gaussian Network Structure Learning

Xingqi Du

Department of Statistics, North Carolina State University, 5109 SAS Hall, Campus Box 8203, Raleigh, North Carolina 27695, USA xdu8@ncsu.edu

Subhashis Ghosal

Department of Statistics, North Carolina State University, 5109 SAS Hall, Campus Box 8203, Raleigh, North Carolina 27695, USA sghosal@ncsu.edu

June 17, 2021

1 Abstract

We consider a graphical model where a multivariate normal vector is associated with each node of the underlying graph and estimate the graphical structure. We minimize a loss function obtained by regressing the vector at each node on those at the remaining ones under a group penalty. We show that the proposed estimator can be computed by a fast convex optimization algorithm. We show that as the sample size increases, the estimated regression coefficients and the correct graphical structure are correctly estimated with probability tending to one. By extensive simulations, we show the superiority of the proposed method over comparable procedures. We apply the technique on two real datasets. The first one is to identify gene and protein networks showing up in cancer cell lines, and the second one is to reveal the connections among different industries in the US.

2 Introduction

Finding structural relations in a network of random variables $(X_i : i \in V)$ is a problem of significant interest in modern statistics. The intrinsic dependence between variables in a network is appropriately described by a graphical model, where two nodes $i, j \in V$ are connected by an edge if and only if the two corresponding variables X_i and X_j are conditionally dependent given all other variables. If the joint distribution of all variables is multivariate normal with precision matrix $\Omega = ((\omega_{ij}))$, the conditional independence between the variable located at node i and that located at node j is equivalent of having zero at the (i,j)th entry of Ω . In a relatively large network of variables, generally conditional independence is abundant, meaning that in the corresponding graph edges are sparsely present. Thus in a Gaussian graphical model, the structural relation can be learned from a sparse estimate of Ω , which can be naturally obtained by regularization method with a lasso-type penalty. Friedman et al. [2] and Banerjee et al. [1] proposed the graphical lasso (glasso) estimator by minimizing the sum of the negative log-likelihood and the ℓ_1 -norm of Ω , and its convergence property was studied by Rothman et al. [7]. A closely related method was proposed by Yuan & Lin [10]. An alternative to the graphical lasso is an approach based on regression of each variable on others, since ω_{ij} is zero if and only if the regression coefficient β_{ij} of X_i in regressing X_i on other variables is zero. Equivalently this can be described as using a pseudolikelihood obtained by multiplying one-dimensional conditional densities of X_i given $(X_j, j \neq i)$ for all $i \in V$ instead of using the actual likelihood obtained from joint normality of $(X_i, i \in V)$. The approach is better scalable with dimension since the optimization problem is split into several optimization problems in lower dimensions. The approach was pioneered by Meinshausen & Bühlmann [5], who imposed a lassotype penalty on each regression problem to obtain sparse estimates of the regression coefficients, and showed that the correct edges are selected with probability tending to one. However, a major drawback of their approach is that the estimator of β_{ij} and that of β_{ji} may not be simultaneously zero (or non-zero), and hence may lead to logical inconsistency while selecting edges based on the estimated values. Peng et al. [6] proposed the Sparse PArtial Correlation Estimation (space) by taking symmetry of the precision matrix into account. The method is shown to lead to convergence and correct edge selection with high probability, but it may be computationally challenging. A weighted version of space was considered by Khare et al. [3], who showed that a specific choice of weights guarantees convergence of the iterative algorithm due to the convexity of the objective funtion in its arguments. Khare et al. [3] named their estimator the CONvex CORrelation selection method (concord), and proved that the estimator inherits

the theoretical convergence properties of space. By extensive simulation and numerical illustrations, they showed that concord has good accuracy for reasonable sample sizes and can be computed very efficiently.

However, in many situations, such as if multiple characteristics are measured, the variables X_i at different nodes $i \in V$ may be multivariate. The methods described above apply only in the context when all variables are univariate. Even if the above methods are applied by treating each component of these variables as separate one-dimensional variables, ignoring their group structure may be undesirable, since all component variables refer to the same subject. For example, we may be interested in the connections among different industries in the US, and may like to see if the GDP of one industry has some effect on that of other industries. The data is available for 8 regions, and we want to take regions into consideration, since significant difference in relations may exist because of regional characteristics, which are not possible to capture using only national data. It seems that the only paper which addresses multi-dimensional variables in a graphical model context is Kolar et al. [4], who pursued a likelihood based approach. In this article, we propose a method based on a pseudo-likelihood obtained from multivariate regression on other variables. We formulate a multivariate analog of concord, to be called mconcord, because of the computational advantages of concord in univariate situations. Our regression based approach appears to be more scalable than the likelihood based approach of Kolar et al. [4]. Moreover, we provide theoretical justification by studying large sample convergence properties of our proposed method, while such properties have not been established for the procedure introduced by Kolar et al. [4].

The paper is organized as follows. Section 3 introduces the mconcord method and describes its computational algorithm. Asymptotic properties of mconcord are presented in Section 4. Section 5 illustrates the performance of mconcord, compared with other methods mentioned above. In Section 6, the proposed method is applied to two real data sets on gene/protein profiles and GDP respectively. Proofs are presented in Section 7 and in the appendix.

3 Method description

3.1 Model and estimation procedure

Consider a graph with p nodes, where at the ith node there is an associated K_i -dimensional random variable $Y_i = (Y_{i1}, \dots, Y_{iK_i})^T$, $i = 1, \dots, p$. Let $Y = (Y_1^T, \dots, Y_p^T)^T$. Assume that Y has multivariate

normal distribution with zero mean and covariance matrix $\Sigma = ((\sigma_{ijkl}))$, where $\sigma_{ijkl} = \text{cov}(Y_{ik}, Y_{jl})$, $k = 1, \ldots, K_i, \ l = 1, \ldots, K_j, \ i, j = 1, \ldots, p$. Let the precision matrix Σ^{-1} be denoted by $\Omega = ((\omega_{ijkl}))$, which can also be written as a block-matrix $((\Omega_{ij}))$. The primary interest is in the graph which describes the conditional dependence (or independence) between Y_i and Y_j given the remaining variables. We are typically interested in the situation where p is relatively large and the graph is sparse, that is, most pairs Y_i and Y_j , $i \neq j$, $i, j = 1, \ldots, p$, are conditionally independent given all other variables. When Y_i and Y_j are conditionally independent given other variables, there will be no edge connecting i and j in the underlying graph; otherwise there will be an edge. Under the assumed multivariate normality of Y, it follows that there is an edge between i and j if and only if Ω_{ij} is a non-zero matrix. Therefore the problem of identifying the underlying graphical structure reduces to estimating the matrix Ω under the sparsity constraint that most off-diagonal blocks Ω_{ij} in the grand precision matrix Ω are zero.

Suppose that we observe n independent and identically distributed (i.i.d.) samples from the graphical model, which are collectively denoted by \mathbf{Y} , while \mathbf{Y}_i stands for the sample of n many K_i -variate observations at node i and \mathbf{Y}_{ik} stands for the vector of observations of the kth component at node i, $k = 1, \ldots, K_i$, $i = 1, \ldots, p$. Following the estimation strategies used in univariate Gaussian graphical models, we may propose a sparse estimator for Ω by minimizing a loss function obtained from the conditional densities of Y_i given Y_j , $j \neq i$, for each i and a penalty term. However, since sparsity refers to off-diagonal blocks rather than individual elements, the lasso-type penalty used in univariate methods like space or concord should be replaced by a group-lasso type penalty, involving the sum of the Frobenius-norms of each off-diagonal block Ω_{ij} . A multivariate analog of the loss used in a weighted version of space is given by

$$L_n(\omega, \sigma, \mathbf{Y}) = \frac{1}{2} \sum_{i=1}^p \sum_{k=1}^{K_i} \left(-\log \sigma^{ik} + \frac{w_{ik}}{n} \left\| \mathbf{Y}_{ik} + \sum_{j \neq i} \sum_{l=1}^{K_j} \frac{\omega_{ijkl}}{\sigma^{ik}} \mathbf{Y}_{jl} \right\|_2^2 \right), \tag{1}$$

where $\sigma^{ik} = \omega_{iikk}$, $\boldsymbol{w} = (w_{11}, \dots, w_{pK_p})$ are nonnegative weights and $\omega_{ijkl} = \omega_{jilk}$ due to the symmetry of precision matrix. Writing the quadratic term in the above expression as

$$w_{ik} \| \mathbf{Y}_{ik} + \sum_{j \neq i} \sum_{l=1}^{K_j} \frac{\omega_{ijkl}}{\sigma^{ik}} \mathbf{Y}_{jl} \|_2^2 = \frac{w_{ik}}{(\sigma^{ik})^2} \| \sigma^{ik} \mathbf{Y}_{ik} + \sum_{j \neq i} \sum_{l=1}^{K_j} \omega_{ijkl} \mathbf{Y}_{jl} \|_2^2,$$

and, as in concord choosing $w_{ik} = (\sigma^{ik})^2$ to make the optimization problem convex in the arguments, we can write the quadratic term in the loss function as $\|\sigma^{ik}\mathbf{Y}_{ik} + \sum_{j\neq i}\sum_{l=1}^{K_j}\omega_{ijkl}\mathbf{Y}_{jl}\|_2^2$. Applying the group

penalty we finally arrive at the objective function

$$\frac{1}{2} \sum_{i=1}^{p} \sum_{k=1}^{K_i} \left(-\log \sigma^{ii} + \frac{1}{n} \left\| \sigma^{ik} \mathbf{Y}_{ik} + \sum_{j \neq i} \sum_{l=1}^{K_j} \omega_{ijkl} \mathbf{Y}_{jl} \right\|_2^2 \right) + \lambda \sum_{i < j} \left(\sum_{k=1}^{K_i} \sum_{l=1}^{K_j} \omega_{ijkl}^2 \right)^{1/2}.$$
 (2)

3.2 Algorithm

To obtain a minimizer of (2), we periodically minimize it with respect to the arguments of Ω_{ij} , $i \neq j$, i, j = 1, ..., p. For each fixed (i, j), $i \neq j$, suppressing the terms not involving any element of Ω_{ij} , we may write the objective function as

$$\frac{1}{2n} \left(\sum_{k=1}^{K_i} \|\sigma^{ik} \mathbf{Y}_{ik} + \sum_{j' \neq i} \sum_{l=1}^{K_{j'}} \omega_{ij'kl} \mathbf{Y}_{j'l}\|_2^2 + \sum_{l=1}^{K_j} \|\sigma^{jl} \mathbf{Y}_{jl} + \sum_{i' \neq j} \sum_{k=1}^{K_{i'}} \omega_{i'jlk} \mathbf{Y}_{ik}\|_2^2 \right) + \lambda \|\omega_{ij}\|_2,$$

where $\omega_{ij} = \text{vec}(\Omega_{ij})$. Without loss of generality, we assume i < j and rewrite the expression as

$$\frac{1}{2n} \left(\sum_{k=1}^{K_i} \|\sigma^{ik} \mathbf{Y}_{ik} + \mathbf{B}_{1jk} \omega_{ij} + \sum_{j'>i,j'\neq j} \mathbf{B}_{1j'k} \omega_{ij'} + \sum_{j'< i} \mathbf{B}_{2j'k} \omega_{ij'} \|_{2}^{2} \right) \\
+ \sum_{l=1}^{K_j} \|\sigma^{jl} \mathbf{Y}_{jl} + \mathbf{B}_{2il} \omega_{ij} + \sum_{i'>j} \mathbf{B}_{1i'l} \omega_{i'j} + \sum_{i'< i,i'\neq i} \mathbf{B}_{2i'l} \omega_{i'j} \|_{2}^{2} + \lambda \|\omega_{ij}\|_{2},$$

where B_{1jk} and B_{2il} are $n \times K_i K_j$ matrices specified as follows: $((k-1)K_j + 1, \dots, kK_j)$ th columns of B_{1jk} are Y_j , the $(l, K_j + l, \dots, (K_i - 1)K_j + l)$ th columns of B_{2il} are Y_i , and other columns are zero. This leads to the following algorithm.

Algorithm:

criterion is satisfied:

Initialization: For $k = 1, ..., K_i$, and i = 1, ..., p, set the initial values $\hat{\sigma}^{ik} = 1/\widehat{\text{var}}(Y_{ik})$ and $\hat{\omega}_{ij} = 0$. Iteration: For all $1 \le i \le p$ and $1 \le k \le K_i$, repeat the following steps until certain convergence

Step 1: Calculate the vectors of errors for ω_{ij} :

$$egin{aligned} oldsymbol{r}_{ijk} &= \hat{\sigma}^{ik} oldsymbol{Y}_{ik} + \sum_{j' < i} oldsymbol{B}_{2j'k} \hat{\omega}_{j'i} + \sum_{j' > i,j'
eq j} oldsymbol{B}_{1j'k} \hat{\omega}_{ij'}, \ oldsymbol{r}_{jil} &= \hat{\sigma}^{jl} oldsymbol{Y}_{jl} + \sum_{i' > j} oldsymbol{B}_{1i'l} \hat{\omega}_{ji'} + \sum_{i' < j,i'
eq i} oldsymbol{B}_{2i'l} \hat{\omega}_{i'j}. \end{aligned}$$

Step 2: Regress the errors on the specified variables to obtain

$$\hat{\omega}_{ij} = \arg \min \left[\frac{1}{2n} \left\{ \omega_{ij}^T \left(\sum_{k=1}^{K_i} \boldsymbol{B}_{1jk}^T \boldsymbol{B}_{1jk} + \sum_{l=1}^{K_j} \boldsymbol{B}_{2il}^T \boldsymbol{B}_{2il} \right) \omega_{ij} \right. \right. \\ \left. + 2 \left(\sum_{k=1}^{K_i} \boldsymbol{r}_{ijk}^T \boldsymbol{B}_{1jk} + \sum_{l=1}^{K_j} \boldsymbol{r}_{jil}^T \boldsymbol{B}_{2il} \right) \omega_{ij} \right\} + \lambda \|\omega_{ij}\|_2 \right],$$

by the proximal gradient algorithm described as follows:

Given $\omega_{ij}^{(t)}$, $\boldsymbol{r}_{ijk}^{(t+1)}$ and $\boldsymbol{r}_{jil}^{(t+1)}$, compute

$$\begin{split} f(\omega_{ij}^{(t)}) &= \frac{1}{2n} \Big[\omega_{ij}^{(t)T} \big(\sum_{k=1}^{K_i} \boldsymbol{B}_{1jk}^T \boldsymbol{B}_{1jk} + \sum_{l=1}^{K_j} \boldsymbol{B}_{2il}^T \boldsymbol{B}_{2il} \big) \omega_{ij}^{(t)} \\ &+ 2 \big(\sum_{k=1}^{K_i} \boldsymbol{r}_{ijk}^{(t+1)T} \boldsymbol{B}_{1jk} + \sum_{l=1}^{K_j} \boldsymbol{r}_{jil}^{(t+1)T} \boldsymbol{B}_{2il} \big) \omega_{ij}^{(t)} \Big] \\ g &= \frac{1}{n} \bigg(\sum_{k=1}^{K_i} \left(\boldsymbol{B}_{jk}^T \boldsymbol{B}_{jk} \omega_{ij}^{(t)} + \boldsymbol{r}_{ijk}^{(t+1)T} \boldsymbol{B}_{jk} \right) + \sum_{l=1}^{K_j} \left(\boldsymbol{B}_{il}^T \boldsymbol{B}_{il} \omega_{ij}^{(t)} + \boldsymbol{r}_{jil}^{(t+1)T} \boldsymbol{B}_{il} \right) \bigg) \end{split}$$

Set $s \leftarrow 1$ and repeat

- $z_{ij} \leftarrow \omega_{ij}^{(t)} sg$,
- if $\|\boldsymbol{z}_{ij}\|_2 \geq \lambda^2 s^2$, set $\omega_{ij}^{(t+1)} \leftarrow \left(1 \frac{\lambda s}{\|\boldsymbol{z}_{ij}\|_2}\right) z_{ij}$; else set $\omega_{ij}^{(t+1)} \leftarrow 0$,
- replace s by s/2,

until
$$f(\omega_{ij}^{(t)}) \le f(\omega_{ij}^{(t+1)}) + g^T(\omega_{ij}^{(t+1)} - \omega_{ij}^{(t)}) + \frac{1}{2s} \|\omega_{ij}^{(t+1)} - \omega_{ij}^{(t)}\|_2^2$$

Step 3: For $1 \le i \le p$ and $1 \le k \le K_i$, update $\hat{\sigma}^{ik}$ to

$$\frac{-\boldsymbol{Y}_{ik}^T(\sum\limits_{j< i}\boldsymbol{B}_{2jk}\hat{\omega}_{ij} + \sum\limits_{j> i}\boldsymbol{B}_{1jk}\hat{\omega}_{ij}) + \sqrt{\left(\boldsymbol{Y}_{ik}^T(\sum\limits_{j< i}\boldsymbol{B}_{2jk}\hat{\omega}_{ij} + \sum\limits_{j> i}\boldsymbol{B}_{1jk}\hat{\omega}_{ij})\right)^2 + 2n\boldsymbol{Y}_{ik}^T\boldsymbol{Y}_{ik}}}{2\boldsymbol{Y}_{ik}^T\boldsymbol{Y}_{ik}}$$

If the total number of variables at all nodes $\sum_{i=1}^{p} K_i$ is less than or equal to the available sample size n, then the objective function is strictly convex, there is a unique solution to the minimization problem (2) and the iterative scheme converges to the global minimum (Tseng [8]). However, if $\sum_{i=1}^{p} K_i > n$, the objective function need not be strictly convex, and hence a unique minimum is not guaranteed. However, as in univariate concord, the algorithm converges to a global minimum. This follows by arguing as in the proof of Theorem 1 of Kolar et al. [3] after observing that the objective function of mconcord

differs from that of concord only in two aspects — the loss function does not involve off-diagonal entries of diagonal blocks, and the penalty function has grouping, neither of which affect the structure of the concord described by Equation (33) of Kolar et al. [3].

4 Large Sample Properties

In this section, we study large sample properties of the proposed mconcord method. As in the univariate concord method, we consider the estimator obtained from the minimization problem

$$\frac{1}{2} \sum_{i=1}^{p} \sum_{k=1}^{K_i} \left(-\log \hat{\sigma}^{ik} + \frac{w_{ik}}{n} \| \mathbf{Y}_{ik} + \lambda \sum_{j \neq i} \sum_{l=1}^{K_j} \frac{\omega_{ijkl}}{\hat{\sigma}^{ik}} \mathbf{Y}_{jl} \|_2^2 \right) + \lambda_n \sum_{i < j} \left(\sum_{k=1}^{K_i} \sum_{l=1}^{K_j} \omega_{ijkl}^2 \right)^{1/2}$$

with a general weight w_{ik} and a suitably consistent estimator $\hat{\sigma}^{ik}$ of σ^{ik} plugged in for all $k = 1, ..., K_i$, i = 1, ..., p, and for some suitable sequence λ_n . Existence of such an estimator is also shown.

Introduce the notation

$$L(\omega, \sigma, Y) = \frac{1}{2} \sum_{i=1}^{p} \sum_{k=1}^{K_i} w_{ik} \left(Y_{ik} + \sum_{j \neq i} \sum_{l=1}^{K_j} \frac{\omega_{ijkl}}{\sigma^{ik}} Y_{jl} \right)^2,$$
(3)

where $\sigma=(\sigma^{ik}:k=1,\ldots,K_i,i=1,\ldots,p)$ and $\omega=(\omega_{ijkl}:k=1,\ldots,K_i,\ l=1,\ldots,K_j,\ i,j=1,\ldots,p,\ i\neq j)$. Let $\bar{\omega}$ and $\bar{\sigma}$ respectively stand for true values of Ω and σ respectively. All probability and expectation statements made below are understood under the distributions obtained from the true parameter values. Let $\bar{L}'_{ijkl}(\omega,\sigma,Y)=\mathrm{E}\Big(\frac{\partial}{\partial\omega_{ijkl}}L(\omega,\sigma,Y)\big|_{\omega=\bar{\omega},\sigma=\bar{\sigma}}\Big)$ and $\bar{L}''_{ijkl,i'j'k'l'}(\bar{\omega},\bar{\sigma})=\mathrm{E}\Big(\frac{\partial^2}{\partial\omega_{ijkl}\partial\omega_{i'j'k'l'}}L(\omega,\sigma,Y)\big|_{\omega=\bar{\omega},\sigma=\bar{\sigma}}\Big)$ be the expected first and second order partial derivatives of L at the true parameter respectively. Also let $\bar{L}''_{ijkl,s}$ stand for the row vector $(\bar{L}''_{ijkl,i'j'k'l'}:(i'j'k'l')\in S)$ and $\bar{L}''_{S,S}$ for the matrix $((\bar{L}''_{ijkl,i'j'k'l'}:ijkl,i'j'k'l'\in S))$, where $S\subset T:=\{(i,j,k,l):1\leq i\neq j\leq p,1\leq k\leq K_i,1\leq l\leq K_j\}$. Note that $\bar{L}''_{ijkl,i'j'k'l'}(\bar{\omega},\bar{\sigma})=\mathrm{E}[Y_{jl}Y_{j'l'}+Y_{ik}Y_{i'lk}]=\sigma_{jl,j'l'}+\sigma_{ik,i'k'}$.

Let $A_0 = \{(i,j) : \exists k \in \{1,\ldots,K_i\}, \exists l \in \{1,\ldots,K_j\}, \bar{\omega}_{ijkl} \neq 0\}$, and $q_n = |\mathcal{A}_0|$. We further define that $\mathcal{A} = \{(i,j,k,l) : (i,j) \in \mathcal{A}_0, 1 \leq k \leq K_i, 1 \leq l \leq K_j\}$, and thus there are $\sum_{(i,j)\in\mathcal{A}_0} K_i K_j$ elements in \mathcal{A} . Let $K_{\max} = \max\{K_i : i = 1,\ldots,p\}$. The following assumptions will be made throughout.

(C0) The weights satisfy $0 < w_0 \le \min(w_{ik}) \le \max(w_{ik}) \le w_\infty < \infty$ and K_{\max} and p grow at most like a power of n.

- (C1) There exist constants $0 < \Lambda_{\min} \leq \Lambda_{\max}$ depending on the true parameter value such that the minimum and maximum eigenvalues of the true covariance $\bar{\Sigma}$ satisfies $0 < \Lambda_{\min} \leq \lambda_{\min}(\bar{\Sigma}) \leq \lambda_{\max}(\bar{\Sigma}) \leq \Lambda_{\max} < \infty$.
- (C2) There exists a constant $\delta < 1$ such that for all $(i, j, k, l) \notin \mathcal{A}$, $|\bar{L}''_{ijkl,\mathcal{A}}(\bar{\omega}, \bar{\sigma})[\bar{L}''_{\mathcal{A},\mathcal{A}}(\bar{\omega}, \bar{\sigma})]^{-1}M| \leq \delta$, where M is a column-vector with elements $\bar{\omega}_{ijkl}/\sqrt{\sum_{k',l'}\bar{\omega}_{ijk'l'}^2}$, $(i, j, k, l) \in \mathcal{A}$.
- (C3) There is an estimator $\hat{\sigma}^{ik}$ of σ^{ik} , $k = 1, ..., K_i$ satisfying $\max\{|\hat{\sigma}^{ik} \bar{\sigma}^{ik}| : 1 \le i \le p, 1 \le k \le K_i\} \le C_n \sqrt{(\log n)/n}$ for every $C_n \to \infty$ with probability tending to 1.

The following result concludes that Condition C3 holds if the total dimension is less than a fraction of the sample size.

Proposition 1 Suppose that $\sum_{i=1}^{p} K_i \leq \beta n$ for some $0 < \beta < 1$. Let \mathbf{e}_{ik} stand for the vector of regression residuals of Y_{ik} on $\{Y_{il} : l \neq k\}$. Then the estimator $\hat{\sigma}^{ik} = 1/\hat{\sigma}_{ik,-ik}$, where $\hat{\sigma}_{ik,-ik} = (n - \sum_{j \neq i} K_j)^{-1} \mathbf{e}_{ik}^T \mathbf{e}_{ik}$, satisfies Condition C3.

We adapt the approach in Peng et al. [6] to the multivariate Gaussian setting. The approach consists of first showing that if the estimator is restricted to the correct model, then it converges to the true parameter at a certain rate as the sample size increases to infinity. The next step consists of showing that with high probability no edge is falsely selected. These two conclusions combined yield the result.

Theorem 1 Let $K_{\max}^2 q_n = o(\sqrt{n/\log n})$, $\lambda_n \sqrt{n/\log n} \to \infty$ and $K_{\max} \sqrt{q_n} \lambda_n = o(1)$ as $n \to \infty$. Then the following events hold with probability tending to 1:

(i) there exists a solution $\hat{\omega}_{A}^{\lambda_{n}} = \hat{\omega}_{A}^{\lambda_{n}}(\hat{\sigma})$ of the restricted problem

$$\arg\min_{\omega:\omega_{\mathcal{A}^c}=0} L_n(\omega, \hat{\sigma}, \mathbf{Y}) + \lambda_n \sum_{i < j} \|\omega_{ij}\|_2.$$
 (4)

(ii) (estimation consistency) for any sequence $C_n \to \infty$, any solution $\hat{\omega}_{\mathcal{A}}^{\lambda_n}$ of the restricted problem (4) satisfies $\|\hat{\omega}_{\mathcal{A}}^{\lambda_n} - \bar{\omega}_{\mathcal{A}}\|_2 \le C_n K_{\max} \sqrt{q_n} \lambda_n$.

Theorem 2 Suppose that $K_{\max}^2 p = O(n^{\kappa})$ for some $\kappa \geq 0$, $K_{\max}^2 q_n = o(\sqrt{n/\log n})$, $K_{\max} \sqrt{q_n \log n/n} = o(\lambda_n)$, $\lambda_n \sqrt{n/\log n} \to \infty$ and $K_{\max} \sqrt{q_n} \lambda_n = o(1)$ as $n \to \infty$. Then with probability tending to 1, the solution of (4) satisfies $\max\{|L'_{n,ijkl}(\hat{\Omega}^{\mathcal{A},\lambda_n},\hat{\sigma},\boldsymbol{Y})|:_{(i,j,k,l)\in\mathcal{A}^c}\} < \lambda_n$, where $L'_{n,ijkl} = \partial L_n/\partial \omega_{ijkl}$.

Theorem 3 Assume that the sequences K_{\max} , p, q_n and λ_n satisfy the conditions in Theorem 2. Then with probability tending to 1, there exists a minimizer $\hat{\omega}^{\lambda_n}$ of $L_n(\omega, \hat{\sigma}, \mathbf{Y}) + \lambda_n \sum_{i < j} \|\omega_{ij}\|_2$ which satisfies

- (i) (estimation consistency) for any sequence $C_n \to \infty$, $\|\hat{\omega}^{\lambda_n} \bar{\omega}\|_2 \le C_n K_{\max} \sqrt{q_n} \lambda_n$,
- (ii) (selection consistency) if for some $C_n \to \infty$, $\|\bar{\omega}_{ij}\|_2 > C_n K_{\max} \sqrt{q_n} \lambda_n$ whenever $\bar{\omega}_{ij} \neq 0$, then $\hat{\mathcal{A}} = \mathcal{A}$, where $\hat{\mathcal{A}} = \{(i,j) : \hat{\omega}_{ij}^{\lambda_n} \neq 0\}$.

5 Simulation

In this section, two simulation studies are conducted to examine the performance of mconcord and compare with space, concord, glasso and multi, the method of Kolar et al. [4] in regards of estimation accuracy and model selection. For space, concord and glasso, all components of each node are treated as separate univariate nodes, and we put an edge between two nodes as long as there is at least one non-zero entry in the corresponding submatrix.

5.1 Estimation Accuracy Comparison

In the first study, we evaluate the performance of each method at a series of different values of the tuning parameter λ . Four random networks with p=30 (44% density), p=50 (21% density), p=100 (6% density), p=200 (2% density) and p=350 (2% density) nodes are generated, and each node has a K-dimensional Gaussian variable associate with it, K=3,5,8. Based on each network, we construct a $pK \times pK$ precision matrix, with non-zero blocks corresponding to edges in the network. Elements of diagonal blocks are set as random numbers from [0.5,1]. If node i and node j (i < j) are not connected, then the entire (i,j)th and (j,i)th blocks would take values zero. If node i and node j (i < j) are connected, the (i,j)th block would have elements taking values in (0,0.05,-0.05,-0.2,0.2) with equal probabilities so that both strong and weak signals are included. The (j,i)th block can be obtained by symmetry. Finally, we add ρI to the precision matrix to make it positive-definite, where ρ is the absolute value of the smallest eigenvalue plus 0.5 and I is the identity matrix. Using each precision matrix, we generate 50 independent datasets consisting of n=50 (for the p=30 and p=50 networks) and n=100 (for the p=100, p=200 and p=350 networks) i.i.d. samples. Results are given in Figure 1 to Figure 5. All figures show the number of correctly detected edges (N_c) versus the number of total detected edges (N_t), averaged across the 30 independent datasets.

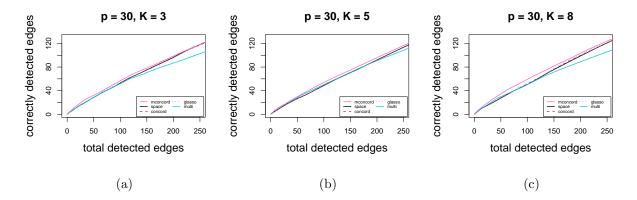


Figure 1: Estimation accuracy comparison: total detected edges vs. correctly detected edges with 190 true edges (44%): (a) K = 3; (b) K = 5; (c) K = 8

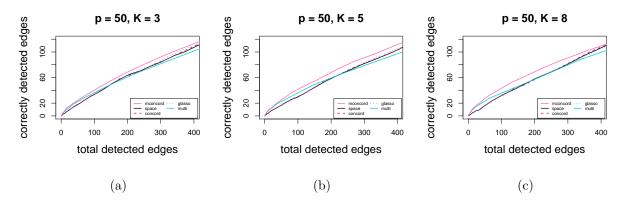


Figure 2: Estimation accuracy comparison: total detected edges vs. correctly detected edges with 262 true edges (21%): (a) K = 3; (b) K = 5; (c) K = 8

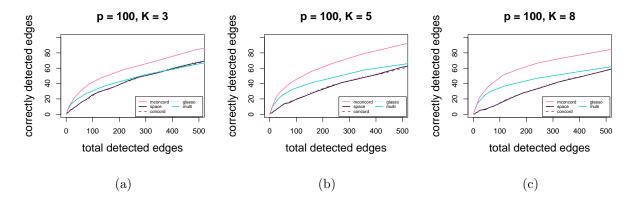


Figure 3: Estimation accuracy comparison: total detected edges vs. correctly detected edges with 279 true edges (6%): (a) K = 3; (b) K = 5; (c) K = 8

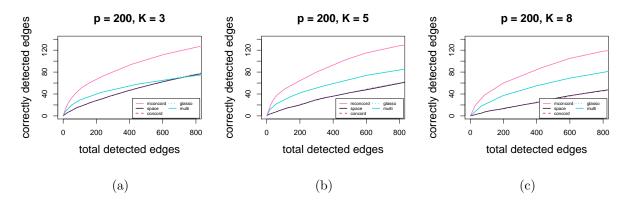


Figure 4: Estimation accuracy comparison: total detected edges vs. correctly detected edges with 412 true edges (2%): (a) K = 3; (b) K = 5; (c) K = 8

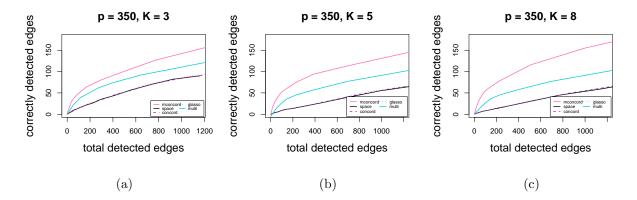


Figure 5: Estimation accuracy comparison: total detected edges vs. correctly detected edges with 1250 true edges (2%): (a) K = 3; (b) K = 5; (c) K = 8

We can observe that for all methods, N_t decreases when we increase λ . It can be seen that mconcord consistently outperforms its counterparts, as it detects more correct edges than the other methods for the same number of total edges detected, especially when we have large K or large p. In all scenarios, space, concord and glasso give very similar results. With large K and p, multiperforms better than univariate methods.

The better performance of moncord over space, concord and glasso is largely due to the fact that mconcord is designed for multivariate network, and treating the precision matrix by different blocks is more likely to catch an edge even when the signal is comparably weak. On the contrary, the univariate approaches tend to select more unwanted edges since there is high probability that there is at least on non-zero element in the block due to randomness.

In high dimensional settings, regression based methods have simpler quadratic loss function and are computationally faster and more efficient than that of penalized likelihood methods, which optimize with respect to the entire precision matrix at once. The running time for mconcord is about one-third of that for multi. The higher numerical accuracy of regression based methods over penalized likelihood methods were often observed in the univariate setting, and hence is expected to continue in the multivariate setting as well.

5.2 Model Selection Comparison

Next in the second study, we compare the model selection performance of the above approaches. We fix K=4, and conduct simulation studies for several combinations of n and p with different densities which vary from 41% to 1%. The precision matrices are generated using the same technique as in the first study. The tuning parameter λ is selected using a 5-fold cross-validation for all methods. We also studied the performance of the Bayesian Information Criterion (BIC) for model selection, but it seems that BIC does not work in the multi dimensional settings. In fact, BIC in most cases tends to choose the smallest model where no edge can be detected. Here we compare sensitivity (TPR), precision (PPV) and Matthew's Correlation Coefficient (MCC) defined by

$$TPR = \frac{TP}{TP + FN}, PPV = \frac{TP}{TP + FP}, MCC = \frac{TP \times TN - FP \times FN}{\sqrt{(TP + FP)(TP + FN)(TN + FP)(TN + FN)}},$$

where TP, TN, FP and FN denote true positives (number of edges correctly detected), true negatives (number of edges correctly excluded), false positives (number of edges detected but absent in the true model) and false negatives (number of edges falsely excluded). For each network, all final numbers are averaged across 30 independent datasets.

Table 1: Model selection comparison with p the number of nodes, q the number of true edges and n the sample size with the tuning parameter λ optimized by cross-validation. Cases considered below are (i) $p=30,\ q=177$ (41% density) (ii) $p=50,\ q=137$ (11% density), (iii) $p=100,\ q=419$ (8% density), (iv) $p=200,\ q=617$ (3% density), (v) $p=400,\ q=782$ (1% density) where the density is $100q/\binom{p}{2}$ in percentage.

	n		mconcord	space	concord	glasso	multi
(i)	50	$N_t(N_c)$	58(34)	70(35)	85(42)	378(157)	217(89)
		TPR(PPV)	0.19(0.57)	0.20(0.50)	0.24(0.49)	0.89(0.42)	0.50(0.41)
		MCC	0.14	0.08	0.09	0.04	0.01
(ii)	50	$N_t(N_c)$	105(57)	47(10)	46(9)	805(105)	612(69)
		TPR(PPV)	0.42(0.54)	0.07(0.21)	0.07(0.20)	0.77(0.13)	0.50(0.11)
		MCC	0.42	0.06	0.05	0.08	0.01
	100	$N_t(N_c)$	191(64)	286(58)	280(59)	923(122)	525(69)
		TPR(PPV)	0.47(0.34)	0.42(0.20)	0.43(0.21)	0.89(0.13)	0.50(0.13)
		MCC	0.30	0.16	0.17	0.11	0.05
(iii)	100	$N_t(N_c)$	248(87)	202(40)	267(51)	2389(274)	2501(211)
		TPR(PPV)	0.21(0.35)	0.10(0.20)	0.12(0.19)	0.65(0.11)	0.50(0.08)
		MCC	0.22	0.08	0.09	0.10	0.00
	200	$N_t(N_c)$	613(200)	814(170)	1005(196)	1066(204)	2380(201)
		TPR(PPV)	0.48(0.33)	0.41(0.21)	0.47(0.20)	0.49(0.19)	0.48(0.08)
		MCC	0.33	0.20	0.20	0.20	0.00
(iv)	100	$N_t(N_c)$	481(112)	84(12)	133(18)	5657(306)	4797(240)
		TPR(PPV)	0.18(0.23)	0.02(0.14)	0.03(0.14)	0.50(0.05)	0.39(0.05)
		MCC	0.18	0.04	0.05	0.08	0.06
	200	$N_t(N_c)$	1250(300)	892(143)	976(151)	6357(426)	4392(226)
		TPR(PPV)	0.49(0.24)	0.23(0.16)	0.24(0.15)	0.69(0.07)	0.37(0.05)
		MCC	0.31	0.16	0.16	0.14	0.06
(v)	100	$N_t(N_c)$	764(129)	31(3)	54(6)	14283(326)	10229(259
		TPR(PPV)	0.16(0.17)	0.00(0.10)	0.00(0.11)	0.42(0.02)	0.33(0.03)
		MCC	0.16	0.02	0.03	0.06	0.06
	200	$N_t(N_c)$	2063(378)	396(62)	404(53)	16092(480)	9648(240)
		TPR(PPV)	0.48(0.18)	0.08(0.16)	0.07(0.13)	0.61(0.03)	0.31(0.02)
		MCC	0.29	0.11	0.09	0.10	0.06

Table 1 shows that substantial gain is achieved by considering the multivariate aspect in mconcord compared with the univariate methods space and concord in regards of both sensitivity and precision, except for the case p = 30 and n = 50 where these two methods score slightly better TPR due to more selection of edges. Both glasso and multi-select very dense models in nearly all cases, and as a consequence their TPR are higher. However, in terms of MCC which accounts for both correct and incorrect selections, mconcord performs consistently better than all the other methods.

6 Application

6.1 Gene/Protein Network Analysis

According to the NCI website https://dtp.cancer.gov/discovery_development/nci-60, "the US National Cancer Institute (NCI) 60 human tumor cell lines screening has greatly served the global cancer research community for more than 20 years. The screening method was developed in the late 1980s as an in vitro drug-discovery tool intended to supplant the use of transplantable animal tumors in anticancer drug screening. It utilizes 60 different human tumor cell lines to identify and characterize novel compounds with growth inhibition or killing of tumor cell lines, representing leukemia, melanoma and cancers of the lung, colon, brain, ovary, breast, prostate, and kidney cancers".

We apply our method to a dataset from the well-known NCI-60 database, which consists of protein profiles (normalized reverse-phase lysate arrays for 94 antibodies) and gene profiles (normalized RNA microarray intensities from Human Genome U95 Affymetrix chip-set for more than 17000 genes). Our analysis will be restricted to a subset of 94 genes/proteins for which both types of profiles are available. These profiles are available across the same set of 60 cancer cell lines. Each gene-protein combination is represented by its Entrez ID, which is a unique identifier common for a protein and a corresponding gene that encodes this protein.

Three networks are studied: a network based on protein measurements alone, a network based on gene measurements alone, and a gene-protein multivariate network. For protein alone and gene alone networks, we use concord, and for gene-protein network, we use mconcord. The tuning parameter λ is selected using 5-fold cross-validation for all three networks.

From the gene-protein network 531 edges are selected. For the protein network, 798 edges are selected and for the gene network, 784 edges are selected. Protein and gene-protein networks share 313 edges,

while gene and gene-protein networks share 287 edges. However, protein and gene networks only share 167 edges. Table 2 provides summary statistics for these networks.

Table 2: Summary statistics for protein, gene and gene-protein networks

	Protein network	Gene network	Gene-protein network
Number of edges	798	784	531
Density (%)	18	18	12
Maximum degree	24	24	20
Average node degree	16.98	16.68	11.30

In Table 3, we also list the top 20 most connected components for all three networks. Among them, the gene-protein network and the protein network share 11, the gene-protein network and the gene network share 10, while the protein network and the gene network share only 6.

Table 3: Top 20 most connected nodes for three networks (sorted by decreasing degrees)

Gene-protein	n network	Protein	network	Gene network	
Entrez ID G	Gene name	Entrez ID	Gene name	Entrez ID	Gene name
302 A	ANXA2	4179	CD46	2064	ERBB2
7280 T	TUBB2A	983	CDK1	5605	MAP2K2
1398 C	CRK	3265	HRAS	307	ANXA4
4255 N	MGMK	3716	JAK1	5578	PRKCA
5578 P	PRKCA	10270	AKAP8	1173	AP2M1
5925 R	RB1	354	KLK3	1828	DSG1
9564 B	BCAR1	1019	CDK4	4179	CD46
307 A	ANXA4	6776	STAT5A	9961	MVP
354 K	KLK3	9564	BCAR1	1000	CDH2
2064 E	ERBB2	1398	CRK	2932	GSK3B
4163 N	MCC	3667	IRS1	4176	MCM7
6778 S	STAT6	4830	NME1	4436	MSH2
7299 T	TYR	307	ANXA4	5970	RELA
1173 A	AP2M1	1173	AP2M1	999	CDH1
983 C	CDK1	2017	CTTN	1001	CDH3
1001 C	CDH3	4255	MGMT	1398	CRK
1499 C	CTNNB1	1001	CDH3	2335	FN1
3716 J	AK1	1020	CDK5	5925	RB1
4179 C	CD46	3308	HSPA4	7280	TUBB2A
4830 N	NME1	4176	MCM7	7299	TYR

6.2 GDP Network Analysis

In this analysis, we apply our method to the regional GDP data obtained from U.S. Department of Commerce website https://www.bea.gov/index.html, which contains GDP data including the following 20 different industries with labels: (1) utilities (uti), (2) construction (cons), (3) Manufacturing (manu), (4) Durable goods manufacturing (durable), (5) nondurable goods manufacturing (nondu), (6) wholesale

trade (wholesale), (7) retail trade (retail), (8) transportation and warehousing (trans), (9) information (info), (10) finance and insurance (finance), (11) real estate and rental and leasing (real), (12) professional, scientific and technical services (prof), (13) management of companies and enterprises (manage), (14) administrative and waste management services (admin), (15) educational services (edu), (16) health care and social assistance (health), (17) arts, entertainment and recreation (arts), (18) accommodation and food services (food), (19) other services except government (other) and (20) government (gov).

The data is available from the first quarter of 2005 to the second quarter of 2016. Data from the third quarter of 2008 to the forth quarter of 2009 is eliminated to reduce the impact of the financial crisis of that period. The data is in 8 regions in the US, including New England (Connecticut, Maine, Massachusetts, New Hampshire, Rhode Island and Vermont), Mideast (Delaware, D.C., Maryland, New Jersey, New York and Pennsylvania), Great Lakes (Illinois, Indiana, Michigan, Ohio and Wisconsin), Plains (Iowa, Kansas, Minnesota, Missouri, Nebraska, North Dakota and South Dakota), Souteast (Alabama, Arkansas, Florida, Georgia, Kentucky, Louisiana, Mississippi, North Carolina, South Carolina, Tennessee, Virginia and West Virginia), Southwest (Arizona, New Mexico, Oklahoma and Texas), Rocky Mountain (Colorado, Idaho, Montana, Utah and Wyoming) and Far West (Alaska, California, Hawaii, Nevada, Oregon and Washington).

We reduce correlation in the time series data by taking differences of the consecutive observations. A multivariate network consisting of 20 nodes and 8 attributes for each node is studied. After using 5-fold cross-validation to select the tuning parameter λ , 47 edges are detected, with density of 24.7% and average node degree of 4.7. The 5 most connected industries are retail trade, transportation, wholesale trade, accommodation and food services, and professional and technical services. The network is shown in Figure 4(a). It is obvious to see hubs comprising of wholesale trade and retail trade. This is very natural for the consumer-driven economy of the US. Both of these two nodes are connected to transportation, as both of these industries heavily rely on transporting goods. Another noticeable fact is that education is connected with government. As part of the services provided by government, it is natural that the quality as well as GDP of educational services can both be influenced by government.

The univariate network using the nationwide GDP data only is also studied for comparison using concord. For the tuning parameter λ , 5-fold cross-validation is applied, and 95 networks are selected, with density of 50% and average node degree of 9.5. The 5 most connected industries are administrative and waste management services, accommodation and food services, wholesale trade, professional and

technical services and health care and social assistance. The network is shown in Figure 4(b). The more modest degree of connections in the multivariate network seems to be more interpretable.

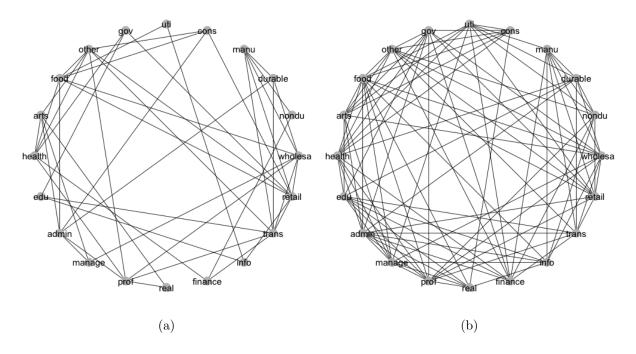


Figure 6: Comparison of multivariate and univariate GDP networks

7 Proof of the theorems

We rewrite (3) as
$$L(\omega, \sigma, \mathbf{Y}) = \frac{1}{2} \sum_{i=1}^{p} \sum_{k=1}^{K_i} w_{ik} \left(Y_{ik} + \sum_{j \neq i} \sum_{l=1}^{K_j} \omega_{ijkl} \tilde{Y}_{jl} \right)^2$$
, where $\tilde{Y}_{ik} = Y_{ik} / \sigma^{ik}$.

For any subset $S \subset T$, the Karush-Kuhn-Tucker (KKT) condition characterizes a solution of the optimization problem

$$\arg\min_{\omega:\omega_{S^c}=0} \left\{ L_n(\omega, \hat{\sigma}, Y) + \lambda_n \sum_{1 \le i < j \le p} \sqrt{\sum_{k=1}^{K_i} \sum_{l=1}^{K_j} \omega_{ijkl}^2} \right\}.$$

A vector $\hat{\omega}$ is a solution if and only if for any $(i, j, k, l) \in S$

$$L'_{n,ijkl}(\hat{\omega}, \hat{\sigma}, Y) = -\lambda_n \frac{\hat{\omega}_{ijkl}}{\sqrt{\sum_{k',l'}} \hat{\omega}_{ijk'l'}^2}, \quad \text{if } \exists 1 \le k \le K_i, 1 \le l \le K_j, \hat{\omega}_{ijkl} \ne 0$$
$$|L'_{n,ijkl}(\hat{\omega}, \hat{\sigma}, Y)| \le \lambda_n, \quad \text{if } \hat{\omega}_{ijkl} = 0, k = 1, \dots, K_i, l = 1, \dots, K_j.$$

The following lemmas will be needed in the proof of Theorems 1–3. Their proofs are deferred to the Appendix.

Lemma 1 The following properties hold.

- (i) For all ω and σ , $L(\omega, \sigma, \mathbf{Y}) \geq 0$.
- (ii) If $\sigma^{ik} > 0$ for all $1 \le k \le K_i$ and i = 1, ..., p, then $L(\cdot, \sigma, Y)$ is convex in ω and is strictly convex with probability one.
- (iii) For every index (i, j, k, l) with $i \neq j$, $\bar{L}'_{ijkl}(\bar{\omega}, \bar{\sigma}) = 0$.
- (iv) All entries of $\bar{\Sigma}$ are bounded and bounded below. Also, there exist constants $0 < \bar{\sigma}_0 \leq \bar{\sigma}_{\infty} < \infty$ such that

$$\bar{\sigma}_0 \leq \min\{\bar{\sigma}^{ik} : 1 \leq i \leq p, 1 \leq k \leq K_i\} \leq \max\{\bar{\sigma}^{ik} : 1 \leq i \leq p, 1 \leq k \leq K_i\} \leq \bar{\sigma}_{\infty}.$$

(v) There exists constants $0 < \Lambda_{\min}^L(\bar{\omega}, \bar{\sigma}) \le \Lambda_{\max}^L(\bar{\omega}, \bar{\sigma}) < \infty$, such that

$$0<\Lambda_{\min}^L(\bar{\omega},\bar{\sigma})\leq \lambda_{\min}(\bar{L}''(\bar{\omega},\bar{\sigma}))\leq \lambda_{\max}(\bar{L}''(\bar{\omega},\bar{\sigma}))\leq \Lambda_{\max}^L(\bar{\omega},\bar{\sigma})<\infty.$$

- **Lemma 2** (i) There exists a constant $N < \infty$, such that for all $1 \le i \ne j \le p$ and $1 \le k \le K_i$, $1 \le l \le K_j$, $\bar{L}_{ijkl,ijkl}''(\bar{\omega},\bar{\sigma}) \le N$.
 - (ii) There exists constants $M_1, M_2 < \infty$, such that for any $1 \le i < j \le p$,

$$\operatorname{Var}(L'_{ijkl}(\bar{\omega}, \bar{\sigma}, Y)) \leq M_1, \quad \operatorname{Var}(L''_{ijkl, ijkl}(\bar{\omega}, \bar{\sigma}, Y)) \leq M_2.$$

(iii) There exists a positive constant g, such that for all $(i, j, k, l) \in A$,

$$L''_{ijkl,ijkl}(\bar{\omega},\bar{\sigma}) - L''_{ijkl,\mathcal{A}_{-ijkl}}(\bar{\omega},\bar{\sigma}) \Big[L''_{\mathcal{A}_{-ijkl},\mathcal{A}_{-ijkl}}(\bar{\omega},\bar{\sigma}) \Big]^{-1} L''_{\mathcal{A}_{ijkl},ijkl}(\bar{\omega},\bar{\sigma}) \ge g,$$

where $A_{-ijkl} = A \setminus \{(i, j, k, l)\}.$

(iv) For any $(i,j,k,l) \in \mathcal{A}^c$, $\|\bar{L}_{ijkl,\mathcal{A}}''(\bar{\omega},\bar{\sigma})[\bar{L}_{\mathcal{A},\mathcal{A}}''(\bar{\omega},\bar{\sigma})]^{-1}\|_2 \leq M_3$. for some constant M_3 .

Lemma 3 There exists a constant $M_4 < \infty$, such that for any $1 \le i \le j \le p$ and $1 \le k \le K_i$, $1 \le l \le K_j$, $\|\mathbb{E}[Y_{ik}Y_{jl}\tilde{Y}\tilde{Y}^T]\| \le M_4$.

Lemma 4 Let the conditions of Theorem 2 hold. Then for any sequence $C_n \to \infty$,

$$\max_{1 \le i < j \le p, 1 \le k, l \le K} \left| L'_{n,ijkl}(\bar{\omega}, \bar{\sigma}, \mathbf{Y}) - L'_{n,ijkl}(\bar{\omega}, \hat{\sigma}, \mathbf{Y}) \right| \le C_n \sqrt{\frac{\log n}{n}},$$

$$\max_{i < j, t < s} \left| L''_{n,ijkl,tsk'l'}(\bar{\omega}, \bar{\sigma}, \mathbf{Y}) - L''_{n,ijkl,tsk'l'}(\bar{\omega}, \hat{\sigma}, \mathbf{Y}) \right| \le C_n \sqrt{\frac{\log n}{n}},$$

hold with probability tending to 1.

Lemma 5 If $K_{\max}^2 q_n = o(\sqrt{n/\log n})$, then for any sequence $C_n \to \infty$ and any $u \in \mathbb{R}^{|\mathcal{A}|}$, the following hold with probability tending to 1:

$$||L'_{n,\mathcal{A}}(\bar{\omega},\hat{\sigma},\boldsymbol{Y})||_{2} \leq C_{n}K_{\max}\sqrt{\frac{q_{n}\log n}{n}},$$

$$|u^{T}L'_{n,\mathcal{A}}(\bar{\omega},\hat{\sigma},\boldsymbol{Y})| \leq C_{n}||u||_{2}K_{\max}\sqrt{\frac{q_{n}\log n}{n}},$$

$$|u^{T}L''_{n,\mathcal{A},\mathcal{A}}(\bar{\omega},\hat{\sigma},\boldsymbol{Y})u - u^{T}\bar{L}''_{\mathcal{A},\mathcal{A}}(\bar{\omega},\bar{\sigma})u| \leq C_{n}||u||_{2}^{2}K_{\max}^{2}q_{n}\sqrt{\frac{\log n}{n}},$$

$$||L''_{n,\mathcal{A},\mathcal{A}}(\bar{\omega},\hat{\sigma},\boldsymbol{Y})u - \bar{L}''_{\mathcal{A},\mathcal{A}}(\bar{\omega},\bar{\sigma})u||_{2} \leq C_{n}||u||_{2}K_{\max}^{2}q_{n}\sqrt{\frac{\log n}{n}}.$$

Lemma 6 Assume that the conditions of Theorem 1 hold. Then exists a constant $\bar{C}_1 > 0$, such that with probability tending to 1, there exists a local minimum of the restricted problem (4) within the disc $\{\omega : \|\omega - \bar{\omega}\|_2 \leq \bar{C}_1 K_{\max} \sqrt{q_n} \lambda_n\}.$

Lemma 7 Assume the conditions of Theorem 1. Then exists a constant $\bar{C}_2 > 0$ such that for any ω satisfying $\|\omega - \bar{\omega}\|_2 \geq \bar{C}_2 K_{\max} \sqrt{q_n} \lambda_n$ and $\omega_{\mathcal{A}^c} = 0$, we have $\|L'_{n,\mathcal{A}}(\omega,\hat{\sigma},\mathbf{Y})\|_2 > K_{\max} \sqrt{q_n} \lambda_n$ with probability tending to 1.

Lemma 8 Let $D_{\mathcal{A},\mathcal{A}}(\bar{\omega},\bar{\sigma},Y) = L''_{\mathcal{A},\mathcal{A}}(\omega,\bar{\sigma},Y) - \bar{L}''_{\mathcal{A},\mathcal{A}}(\bar{\omega},\bar{\sigma})$. Then there exists a constant $M_5 < \infty$, such that for any $(i,j,k,l) \in \mathcal{A}$, $\lambda_{\max}(\operatorname{Var}(D_{\mathcal{A},ijkl}(\bar{\omega},\bar{\sigma},Y))) \leq M_5$.

Proof 1 (of Theorem 1) The existence of a solution of (4) follows from Lemma 6. By the KKT condition, any solution $\hat{\omega}$ of (4), satisfies $\|L'_{n,\mathcal{A}}(\hat{\omega},\hat{\sigma},\boldsymbol{Y})\|_{\infty} \leq \lambda_n$, implying

 $\|L'_{n,\mathcal{A}}(\hat{\omega},\hat{\sigma},\boldsymbol{Y})\|_2 \leq K_{\max}\sqrt{q_n}\|L'_{n,\mathcal{A}}(\hat{\omega},\hat{\sigma},\boldsymbol{Y})\|_{\infty} \leq K_{\max}\sqrt{q_n}\lambda_n$. Thus by Lemma 7, with probability tending to 1, all solutions of (4) are inside the disc $\{\omega: \|\omega-\bar{\omega}\|_2 \leq \bar{C}_2K_{\max}\sqrt{q_n}\lambda_n\}$. Hence with probability tending to 1, $\|\hat{\omega}_{\mathcal{A}}^{\lambda_n}-\bar{\omega}_{\mathcal{A}}\|_2 \leq \bar{C}_2(\bar{\omega})K_{\max}\sqrt{q_n}\lambda_n$.

Proof 2 (of Theorem 2) By the KKT condition and the expansion of $L'_{n,\mathcal{A}}(\hat{\omega}^{\lambda_n}_{\mathcal{A}},\hat{\sigma},\boldsymbol{Y})$ at $\bar{\omega}$,

$$-\lambda_{n}\hat{M}^{\mathcal{A}} = L'_{n,\mathcal{A}}(\hat{\omega}_{\mathcal{A}}^{\lambda_{n}}, \hat{\sigma}, \mathbf{Y}) = L'_{n,\mathcal{A}}(\bar{\omega}, \hat{\sigma}, \mathbf{Y}) + L''_{n,\mathcal{A},\mathcal{A}}(\bar{\omega}, \hat{\sigma}, \mathbf{Y})\nu_{n}$$

$$= \bar{L}''_{\mathcal{A},\mathcal{A}}(\bar{\omega}, \bar{\sigma})\nu_{n} + L'_{n,\mathcal{A}}(\bar{\omega}, \hat{\sigma}, \mathbf{Y}) + \left[L''_{n,\mathcal{A},\mathcal{A}}(\bar{\omega}, \hat{\sigma}, \mathbf{Y}) - \bar{L}''_{\mathcal{A},\mathcal{A}}(\bar{\omega}, \bar{\sigma})\right]\nu_{n},$$

where $\nu_n := \hat{\omega}_{\mathcal{A}}^{\lambda_n} - \bar{\omega}_{\mathcal{A}}$ and $\hat{M}^{\mathcal{A}} = (\hat{\omega}_{ijkl} / \sqrt{\sum_{k',l'} \hat{\omega}_{ijk'l'}^2} : (i,j,k,l) \in \mathcal{A})^T$. Therefore

$$\nu_n = -\lambda_n [\bar{L}''_{\mathcal{A},\mathcal{A}}(\bar{\omega},\bar{\sigma})]^{-1} \hat{M}^{\mathcal{A}} - [\bar{L}''_{\mathcal{A},\mathcal{A}}(\bar{\omega},\bar{\sigma})]^{-1} \Big[L'_{n,\mathcal{A}}(\bar{\omega},\hat{\sigma},\boldsymbol{Y}) + D_{n,\mathcal{A},\mathcal{A}}(\bar{\omega},\hat{\sigma},\boldsymbol{Y}) \nu_n \Big], \tag{5}$$

where $D_{n,\mathcal{A},\mathcal{A}}(\bar{\omega},\hat{\sigma},\boldsymbol{Y}) = L''_{n,\mathcal{A},\mathcal{A}}(\bar{\omega},\hat{\sigma},\boldsymbol{Y}) - \bar{L}''_{\mathcal{A},\mathcal{A}}(\bar{\omega},\bar{\sigma})$. Next, fix $(i,j,k,l) \in \mathcal{A}^c$, and consider the expansion of $L'_{n,ijk}(\hat{\omega}^{\lambda_n}_{\mathcal{A}},\hat{\sigma},\boldsymbol{Y})$ around $\bar{\omega}$ is given by

$$L'_{n,ijkl}(\bar{\omega},\hat{\sigma},\boldsymbol{Y}) + L''_{n,ijkl,A}(\bar{\omega},\hat{\sigma},\boldsymbol{Y})\nu_{n}$$

$$= L'_{n,ijkl}(\bar{\omega},\hat{\sigma},\boldsymbol{Y}) + \bar{L}''_{ijkl,A}(\bar{\omega},\bar{\sigma})\nu_{n} + \left[L''_{n,ijkl,A}(\bar{\omega},\hat{\sigma},\boldsymbol{Y}) - \bar{L}''_{ijkl,A}(\bar{\omega},\bar{\sigma})\right]\nu_{n}$$

$$= L'_{n,ijkl}(\bar{\omega},\hat{\sigma},\boldsymbol{Y}) + \bar{L}''_{ijkl,A}(\bar{\omega},\bar{\sigma})\nu_{n} + D_{n,ijkl,A}(\bar{\omega},\hat{\sigma},\boldsymbol{Y})\nu_{n}.$$
(6)

Then plugging (5) into (6) and rearranging, $L'_{n,ijkl}(\hat{\omega}_{\mathcal{A}}^{\lambda_n}, \hat{\sigma}, \mathbf{Y})$ is given by

$$L'_{n,ijkl}(\bar{\omega},\hat{\sigma},\boldsymbol{Y}) - \lambda_n \bar{L}''_{ijkl,\mathcal{A}}(\bar{\omega},\bar{\sigma})[\bar{L}''_{\mathcal{A},\mathcal{A}}(\bar{\omega},\bar{\sigma})]^{-1}\hat{M}^{\mathcal{A}}$$

$$-\bar{L}''_{ijkl,\mathcal{A}}(\bar{\omega},\bar{\sigma})[\bar{L}''_{\mathcal{A},\mathcal{A}}(\bar{\omega},\bar{\sigma})]^{-1}L'_{n,\mathcal{A}}(\bar{\omega},\hat{\sigma},\boldsymbol{Y})$$

$$+ \left[D_{n,ijkl,\mathcal{A}}(\bar{\omega},\hat{\sigma},\boldsymbol{Y}) - \bar{L}''_{ijkl,\mathcal{A}}(\bar{\omega},\bar{\sigma})[\bar{L}''_{\mathcal{A},\mathcal{A}}(\bar{\omega},\bar{\sigma})]^{-1}D_{n,\mathcal{A},\mathcal{A}}(\bar{\omega},\hat{\sigma},\boldsymbol{Y})\right]\nu_n. \tag{7}$$

By Condition C2, for any $(i, j, k, l) \in \mathcal{A}^c : |\bar{L}_{ijkl,\mathcal{A}}''(\bar{\omega}, \bar{\sigma})[\bar{L}_{\mathcal{A},\mathcal{A}}''(\bar{\omega}, \bar{\sigma})]^{-1}M| \leq \delta < 1$. By Theorem 1, we have $\|\hat{\omega}_{\mathcal{A}}^{\lambda_n} - \bar{\omega}_{\mathcal{A}}\|_2 = O_p(K_{\max}\sqrt{q_n}\lambda_n) = o_p(1)$, then $|\hat{M}^{\mathcal{A}} - M| = o_p(1)$. Hence for any $(i, j, k, l) \in \mathcal{A}^c : |\bar{L}_{ijkl,\mathcal{A}}''(\bar{\omega}, \bar{\sigma})[\bar{L}_{\mathcal{A},\mathcal{A}}''(\bar{\omega}, \bar{\sigma})]^{-1}\hat{M}^{\mathcal{A}}| \leq \delta < 1$. Thus it suffices to prove that the remaining term in (7) are $o(\lambda_n)$ with probability tending to 1 uniformly for all $(i, j, k, l) \in \mathcal{A}^c$. Then since $|\mathcal{A}^c| \leq K_{\max}^2 p^2 = O(n^{2\kappa})$, the event $\max_{(i,j,k,l)\in\mathcal{A}^c} |L_{n,ijkl}'(\hat{\omega}_{\mathcal{A}}^{\lambda_n}, \hat{\sigma}, \mathbf{Y})| < \lambda_n$ happens with probability tending to 1.

By Lemma 2(iv), for any $(i, j, k, l) \in \mathcal{A}^c$, $\|\bar{L}''_{ijkl,\mathcal{A}}(\bar{\omega}, \bar{\sigma})[\bar{L}''_{\mathcal{A},\mathcal{A}}(\bar{\omega}, \bar{\sigma})]^{-1}\|_2 \leq M_3(\bar{\omega}, \bar{\sigma})$. Therefore by Lemma 5,

$$\max_{(i,j,k,l)\in\mathcal{A}^c} |\bar{L}_{ijkl,\mathcal{A}}''(\bar{\omega},\bar{\sigma})[\bar{L}_{\mathcal{A},\mathcal{A}}''(\bar{\omega},\bar{\sigma})]^{-1}L_{n,A}'(\bar{\omega},\hat{\sigma},\boldsymbol{Y})| \leq C_n K_{\max} \sqrt{\frac{q_n \log n}{n}} = o(\lambda_n)$$

with probability tending to 1, choosing a sufficiently slow $C_n \to \infty$. By Lemma 2(ii), $\operatorname{Var}(L'_{ijkl}(\bar{\omega}, \bar{\sigma}, Y)) \le M_1(\bar{\omega}, \bar{\sigma})$. Then as in Lemma 5, with probability tending to 1, $\max_{i,j,k,l} |L'_{n,ijkl}(\bar{\omega}, \hat{\sigma}, Y)| \le C_n \sqrt{(\log n)/n} =$

 $o(\lambda_n)$, by virtue of the assumption that $\lambda_n \sqrt{n/\log n} \to \infty$.

Note that by Theorem 1, $\|\nu_n\|_2 \leq C_n K_{\max} \sqrt{q_n} \lambda_n$ with probability tending to 1. Thus as in Lemma 5, for sufficiently slowly growing sequence $C_n \to \infty$, $|D_{n,ijkl,A}(\bar{\omega},\hat{\sigma},\boldsymbol{Y})\nu_n| \leq C_n K_{\max} \sqrt{q_n(\log n)/n} K_{\max} \sqrt{q_n} \lambda_n = o(\lambda_n)$ with probability tending to 1. This claim follows from the assumption $K_{\max}^2 q_n = o(\sqrt{n/\log n})$. Finally, let $b^T = \bar{L}_{ijkl,A}''(\bar{\omega},\bar{\sigma})[\bar{L}_{A,A}''(\bar{\omega},\bar{\sigma})]^{-1}$. By the Cauchy-Schwartz inequality

$$|b^T D_{n,\mathcal{A},\mathcal{A}}(\bar{\omega},\bar{\sigma},\boldsymbol{Y})\nu_n| \leq ||b^T D_{n,\mathcal{A},\mathcal{A}}(\bar{\omega},\bar{\sigma},\boldsymbol{Y})||_2 ||\nu_n||_2$$

$$\leq K_{\max}^2 q_n \lambda_n \max_{(i',j',k',l')\in\mathcal{A}} |b^T D_{n,\mathcal{A},i'j'k'l'}(\bar{\omega},\bar{\sigma},\boldsymbol{Y})|.$$

In order to show that the right hand side is $o(\lambda_n)$ with probability tending to 1, it suffices to show

$$\max_{(i',j',k',l')\in\mathcal{A}} |b^T D_{n,\mathcal{A},i'j'k'l'}(\bar{\omega},\bar{\sigma},\boldsymbol{Y})| = O\left(\sqrt{\frac{\log n}{n}}\right)$$

with probability tending to 1, because of the assumption $K_{\max}^2 q_n = o(\sqrt{n/\log n})$. This is implied by $\mathrm{E}(|b^T D_{\mathcal{A},i'j'k'l'}(\bar{\omega},\bar{\sigma},Y)|^2) \leq ||b||_2^2 \lambda_{\max}(\mathrm{Var}(D_{\mathcal{A},i'j'k'l'}(\bar{\omega},\bar{\sigma},Y)))$ being bounded, which follows immediately from Lemma 1(iv) and Lemma 8. Finally, as in Lemma 5,

$$|b^T D_{n,\mathcal{A},\mathcal{A}}(\bar{\omega},\hat{\sigma},\boldsymbol{Y})\nu_n| \leq |b^T D_{n,\mathcal{A},\mathcal{A}}(\bar{\omega},\bar{\sigma},\boldsymbol{Y})\nu_n| + |b^T (D_{n,\mathcal{A},\mathcal{A}}(\bar{\omega},\bar{\sigma},\boldsymbol{Y}) - D_{n,\mathcal{A},\mathcal{A}}(\bar{\omega},\hat{\sigma},\boldsymbol{Y}))\nu_n|,$$

where by Lemma 4, the second term on the right hand side is bounded by $O_p(\sqrt{(\log n)/n})\|b\|_2\|\nu_n\|_2$. Note that $\|b\|_2 = O(K_{\max}\sqrt{q_n})$, thus the second term is also of order $o(\lambda_n)$ by the assumption $K_{\max}^2 q_n = o(\sqrt{n/\log n})$.

Proof 3 (of Theorem 3) By Theorems 1 and 2 and the KKT condition, with probability tending to 1, a solution of the restricted problem is also a solution of the original problem. This shows the existence of the desired solution. For part (ii), the assumed condition on the signal strength implies that missing a signal costs more than the estimation error in part (i), and hense it will be impossible to miss such a signal. This shows the selection consistency. If the objective function is strictly convex, the solution is also unique, so this will be the only solution for the original problem.

Finally, convergence properties of the estimator of σ claimed in Proposition 1 is shown.

Proof 4 (of Proposition 1) Observe that when $\sum_{i=1}^{p} K_i < \beta n$, e_{ik} can be expressed as $e_{ik} = Y_{ik} - Y_{-ik}^T (Y_{-ik}^T Y_{-ik})^{-1} Y_{-ik} Y_{ik}$. As argued in Peng et al. [6], $E(e_{ik}^T e_{ik}) = 1/\bar{\sigma}^{ik}$. Therefore, by Lemma 9 of the Appendix and Lemma 1(iv), we have $\max\{|\hat{\sigma}^{ik} - \bar{\sigma}^{ik}| : 1 \le k \le K_i, 1 \le i \le p\} = O_p(\sqrt{(\log n)/n})$.

Acknowledgement

This research is partially supported by National Science Foundation grant DMS-1510238.

Appendix A. Proof of the lemmas

Proof 5 (of Lemma 1) The assertions (i) and (ii) are self-evident from the definition of L. To prove (iii), denote the residual for the ith term by $e_{ik}(\omega,\sigma) = Y_{ik} + \sum_{j\neq i} \sum_{l=1}^{K_j} \omega_{ijkl} \tilde{Y}_{jl}$. Then evaluated at the true parameter values $(\bar{\omega},\bar{\sigma})$, we have $e_{ik}(\bar{\omega},\bar{\sigma})$ uncorrelated with Y_{jl} and $E(e_{ik}(\bar{\omega},\bar{\sigma})) = 0$. Since $\partial L(\omega,\sigma,Y)/\partial \omega_{ijkl} = w_{ik}e_{ik}(\omega,\sigma)Y_{jl} + w_{jl}e_{jl}(\omega,\sigma)Y_{ik}$, (iii) follows by taking expectation.

Since all eigenvalues of $\bar{\Sigma}$ lie between two positive numbers, so do all diagonal entries because these are values of quadratic forms for unit vectors having 1 at one place. All off-diagonal entries lie in $[-\Lambda_{max}, \Lambda_{max}]$ because these are values of bilinear forms at such unit vectors. This shows (iv).

To prove (v), let $\tilde{X} = (\tilde{X}_{(11,21)}, \dots, \tilde{X}_{(11,2K_2)}, \dots, \tilde{X}_{(1K_1,2K_2)}, \dots, \tilde{X}_{((p-1)K_{p-1},pK_p)})$, with $\tilde{X}_{(ik,jl)} = (0,\dots,0,\tilde{Y}_{jl},0,\dots,0,\tilde{Y}_{ik},0,\dots,0)^T$, a matrix of order $p\sum_{i=1}^p K_i \times \sum_{i < j} K_i K_j$, where only the (i,k)th and (j,l)th elements are non zero. The loss function can be written as $L(\omega,\sigma,Y) = \frac{1}{2}\|w^{1/2}(Y-\tilde{X}\omega)\|_2^2$, where $w^{1/2} = \operatorname{diag}(\sqrt{w_{11}},\dots,\sqrt{w_{pK_p}})$. Thus $\bar{L}''(\omega,\sigma) = \mathrm{E}[\tilde{X}^T(w^{1/2})^2\tilde{X}]$. Let $d = \sum_{i < j} K_i K_j$, the number of columns in \tilde{X} , and denote its (i,k)th row by X_{ik}^T , $1 \le k \le K_i$, $1 \le i \le p$. Then for any unit vector $a \in \mathbb{R}^d$, we have

$$a^T \bar{L}''(\bar{\omega}, \bar{\sigma})a = \mathbb{E}(a^T \tilde{X}^T (w^{1/2})^2 \tilde{X}a) = \mathbb{E}\left(\sum_{i=1}^p \sum_{k=1}^{K_i} w_{ik} (X_{ik}^T a)^2\right).$$

Index the elements of a as $(a_{(11,21)}, \ldots, a_{(11,2K_2)}, \ldots, a_{(1K_1,2K_2)}, \ldots, a_{((p-1)K_{p-1},pK_p)})^T$, and for each $1 \le i \le p$ and $1 \le k \le K_i$, define $a_{ik} \in \mathbb{R}^{K_i p}$ by

$$a_{ik} = \begin{cases} (0, \dots, 0, a_{(1k,21)}, \dots, a_{(1k,2K_2)}, \dots, a_{(1k,p1)}, \dots, a_{(1k,pK_p)})^T, & i = 1, \\ (a_{(pk,11)}, \dots, a_{(pk,1K_1)}, \dots, a_{(pk,(p-1)1)}, \dots, a_{(pk,(p-1)K_{p-1})}, 0, \dots, 0)^T, & i = p, \\ (a_{(11,ik)}, \dots, a_{((i-1)K_{i-1},ik)}, 0, \dots, 0, a_{(ik,(i+1)1)}, \dots, a_{(ik,pK_p)})^T, & 1 < i < p, \end{cases}$$

with exactly K_i zeros and $\sum_{j\neq i} K_j$ non-zeros. Then by definition $X_{ik}^T a = \tilde{Y}^T a_{ik}$. Also note that $\sum_{i=1}^p \sum_{k=1}^{K_i} \|a_{ik}\|_2^2 = 2\|a\|_2^2 = 2$. This is because, each element of a_{ik} appears exactly twice in a. Therefore,

since $\bar{L}''(\bar{\omega}, \bar{\sigma}) = E\tilde{Y}\tilde{Y}^T$, we have

$$a^{T} \bar{L}''(\bar{\omega}, \bar{\sigma}) a = \sum_{i=1}^{p} \sum_{k=1}^{K_{i}} w_{ik} a_{ik}^{T} \tilde{\Sigma} a_{ik} \ge \sum_{i=1}^{p} \sum_{k=1}^{K_{i}} w_{ik} \lambda_{\min}(\tilde{\Sigma}) \|a_{ik}\|_{2}^{2} \ge 2w_{0} \lambda_{\min}(\tilde{\Sigma}),$$

where $\tilde{\Sigma} = \text{var}(\tilde{Y})$. Similarly, $a^T \bar{L}''(\bar{\omega}) a \leq 2w_{\infty} \lambda_{\text{max}}(\tilde{\Sigma})$. By Condition C1, $\tilde{\Sigma}$ has bounded eigenvalues, and hence (v) follows.

Proof 6 (of Lemma 2) The proof of (i) follows because $\bar{L}''_{ijkl,i'j'k'l'}(\bar{\omega},\bar{\sigma}) = \sigma_{jl,j'l'} + \sigma_{ik,i'k'}$, and the entries of $\bar{\Sigma}$ are bounded by Lemma 1(iv).

For (ii) note that $Var(e_{ik}(\bar{\omega}, \bar{\sigma})) = 1/\bar{\sigma}^{ik}$ and $Var(Y_{ik}) = \bar{\sigma}_{ik,ik}$,

$$\operatorname{Var}(L'_{n,ijkl}(\bar{\omega},\bar{\sigma},Y)) = \operatorname{Var}(w_{ik}e_{ik}(\bar{\omega},\bar{\sigma})Y_{jl}) + \operatorname{Var}(w_{jl}e_{jl}(\bar{\omega},\bar{\sigma})Y_{ik})$$

$$\leq \operatorname{E}(w_{ik}^2e_{ik}^2(\bar{\omega},\bar{\sigma})Y_{jl}^2) + \operatorname{E}(w_{jl}^2e_{jl}^2(\bar{\omega},\bar{\sigma})Y_{ik}^2) = \frac{w_{ik}^2\bar{\sigma}_{jl,jl}}{\bar{\sigma}^{ik}} + \frac{w_{jl}^2\bar{\sigma}_{ik,ik}}{\bar{\sigma}^{jl}}.$$

The right hand side is bounded because of Condition C0 and Lemma 1(iv), and the fact that $e_{ik}(\bar{\omega}, \bar{\sigma})$ and Y_{jl} are independent.

For $(i, j, k, l) \in \mathcal{A}$, denote

$$D := \bar{L}_{ijkl,ijkl}''(\bar{\omega},\bar{\sigma}) - \bar{L}_{ijkl,\mathcal{A}_{-ijkl}}''(\bar{\omega},\bar{\sigma}) \Big[\bar{L}_{\mathcal{A}_{-ijkl},\mathcal{A}_{-ijkl}}''(\bar{\omega},\bar{\sigma}) \Big]^{-1} \bar{L}_{\mathcal{A}_{-ijkl,ijkl}}''(\bar{\omega},\bar{\sigma}).$$

Then D^{-1} is the (ijkl, ijkl)th entry in $\left[\bar{L}''_{\mathcal{A},\mathcal{A}}(\bar{\omega}, \bar{\sigma})\right]^{-1}$. Thus by Lemma 1(v), D^{-1} is positive and bounded from above, so D is bounded away from zero. This proves (iii).

Note that $\|\bar{L}_{ijkl,\mathcal{A}}''(\bar{\omega},\bar{\sigma})[\bar{L}_{\mathcal{A},\mathcal{A}}''(\bar{\omega},\bar{\sigma})]^{-1}\|_{2}^{2} \leq \|\bar{L}_{ijkl,\mathcal{A}}''(\bar{\omega},\bar{\sigma})\|_{2}^{2}\lambda_{\max}([\bar{L}_{\mathcal{A},\mathcal{A}}''(\bar{\omega},\bar{\sigma})]^{-2})$. By Lemma 1(iv), $\lambda_{\max}([\bar{L}_{\mathcal{A},\mathcal{A}}''(\bar{\omega},\bar{\sigma})]^{-2})$ is bounded from above, thus it suffices to show that $\|\bar{L}_{ijkl,\mathcal{A}}''(\bar{\omega},\bar{\sigma})\|_{2}^{2}$ is bounded. Define $\mathcal{A}^{+} := (i,j,k,l) \cup \mathcal{A}$. Then $\bar{L}_{ijkl,ijkl}''(\bar{\omega},\bar{\sigma}) - \bar{L}_{ijkl,\mathcal{A}}''(\bar{\omega},\bar{\sigma})[\bar{L}_{\mathcal{A},\mathcal{A}}''(\bar{\omega},\bar{\sigma})]^{-1}\bar{L}_{\mathcal{A},ijkl}''(\bar{\omega},\bar{\sigma})$ is the inverse of the (kl,kl) entry of $\bar{L}_{\mathcal{A}^{+},\mathcal{A}^{+}}'(\bar{\omega},\bar{\sigma})$. Thus by Lemma 1(iv), it is bounded away from zero. Therefore by Lemma 2(i), $\bar{L}_{ijkl,\mathcal{A}}''(\bar{\omega},\bar{\sigma})[\bar{L}_{\mathcal{A},\mathcal{A}}''(\bar{\omega},\bar{\sigma})]^{-1}\bar{L}_{\mathcal{A},ijk}''(\bar{\omega},\bar{\sigma})$ is bounded from above. Since

$$\bar{L}_{ijkl,\mathcal{A}}''(\bar{\omega},\bar{\sigma})[\bar{L}_{\mathcal{A},\mathcal{A}}''(\bar{\omega},\bar{\sigma})]^{-1}\bar{L}_{\mathcal{A},ijk}''(\bar{\omega},\bar{\sigma}) \geq \|\bar{L}_{ijkl,\mathcal{A}}''(\bar{\omega},\bar{\sigma})\|_2^2 \lambda_{\min}([\bar{L}_{\mathcal{A},\mathcal{A}}''(\bar{\omega},\bar{\sigma})]^{-1}),$$

and by Lemma 1(iv), $\lambda_{\min}([\bar{L}''_{\mathcal{A},\mathcal{A}}(\bar{\omega},\bar{\sigma})]^{-1})$ is bounded away from zero, we have $\|\bar{L}''_{ijkl,\mathcal{A}}(\bar{\omega},\bar{\sigma})\|_2^2$ bounded from above. Thus (iv) follows.

Proof 7 (of Lemma 3) The (i'k',j'l')th entry of the matrix $Y_{ik}Y_{jl}\tilde{Y}\tilde{Y}^T$ is $Y_{ik}Y_{jl}\tilde{Y}_{i'k'}\tilde{Y}_{j'l'}$, for $1 \leq i < j \leq p$, $1 \leq k' \leq K_{i'}$ and $1 \leq l' \leq K_{j'}$. Hence, the (i'k',j',l')th entry of the matrix $\mathrm{E}[Y_{ik}Y_{jl}\tilde{Y}\tilde{Y}^T]$

is $\mathrm{E}[Y_{ik}Y_{jl}\tilde{Y}_{i'k'}\tilde{Y}_{j'l'}] = (\bar{\sigma}_{ik,jl}\bar{\sigma}_{i'k',j'l'} + \bar{\sigma}_{ik,i'k'}\bar{\sigma}_{jl,j'l'} + \bar{\sigma}_{ik,j'l'}\bar{\sigma}_{jl,i'k'})/(\bar{\sigma}^{i'k'}\bar{\sigma}^{j'l'})$, where $\bar{\sigma}_{ik,jl}$ denotes the covariance between Y_{ik} and Y_{jl} . Thus, we can write

$$E[Y_{ik}Y_{jl}\tilde{Y}\tilde{Y}^T] = \frac{1}{\bar{\sigma}^{i'k'}\bar{\sigma}^{j'l'}}(\bar{\sigma}_{ik,jl}\bar{\Sigma} + \bar{\sigma}_{ik,\cdot}\bar{\sigma}^T_{jl,\cdot} + \bar{\sigma}_{jl,\cdot}\bar{\sigma}^T_{ik,\cdot}), \tag{8}$$

where $\bar{\sigma}_{ik,\cdot}$ is the $\sum_{j=1}^p K_j$ vector $(\bar{\sigma}_{ik,jl}: l=1,\ldots,K_j, j=1,\ldots,p, j\neq i)$. Then we have

$$\|\mathbb{E}[Y_{ik}Y_{jl}\tilde{Y}\tilde{Y}^{T}]\| \le \frac{1}{|\bar{\sigma}^{i'k'}\bar{\sigma}^{j'l'}|} (|\bar{\sigma}_{ik,jl}|\|\bar{\Sigma}\| + 2\|\bar{\sigma}_{ik,\cdot}\|_{2}\|\bar{\sigma}_{jl,\cdot}\|_{2}), \tag{9}$$

where $\|\cdot\|$ is the operator norm. By Condition C1, $|\bar{\sigma}^{i'k'}\bar{\sigma}^{j'l'}|^{-1}$ and $|\bar{\sigma}_{ik,jl}|\|\bar{\Sigma}\|$ are uniformly bounded. Further $\bar{\sigma}_{ik,ik} - \bar{\sigma}_{ik,\cdot}^T \bar{\Sigma}_{(-ik)}^{-1} \bar{\sigma}_{ik,\cdot} > 0$, where $\bar{\Sigma}_{(-ik)}$ is the submatrix of $\bar{\Sigma}$ removing ikth row and column. From this, it follows that

$$\|\bar{\sigma}_{ik,\cdot}\|_{2} = \|\bar{\Sigma}_{-(ik)}^{1/2}\bar{\Sigma}_{-(ik)}^{-1/2}\bar{\sigma}_{ik,\cdot}\|_{2} \le \|\bar{\Sigma}_{-(ik)}^{1/2}\|\|\bar{\Sigma}_{-(ik)}^{-1/2}\bar{\sigma}_{ik,\cdot}\| \le \sqrt{\|\bar{\Sigma}\|}\sqrt{\bar{\sigma}_{ik,ik}},\tag{10}$$

which follows from the fact that $\bar{\Sigma}_{(-ik)}$ is a principal submatrix of $\bar{\Sigma}$.

Proof 8 (of Lemma 4) Observe that $L'_{n,ijkl}(\bar{\omega}, \sigma, Y)$ is given by

$$\frac{1}{n} \sum_{m=1}^{n} w_{ik} \left(Y_{ik}^{m} + \sum_{j' \neq i} \sum_{l'=1}^{K_{j'}} \frac{\omega_{ij'k'l'}}{\sigma^{ik}} Y_{j'l'}^{m} \right) \frac{Y_{jl}^{m}}{\sigma^{ik}} + w_{jl} \left(Y_{jl}^{m} + \sum_{i' \neq j} \sum_{k'=1}^{K_{i'}} \frac{\omega_{ij'k'l'}}{\sigma^{jl}} Y_{i'k'}^{m} \right) \frac{Y_{ik}^{m}}{\sigma^{jl}}.$$

Thus $L'_{n,ijkl}(\bar{\omega},\bar{\sigma},\boldsymbol{Y})-L'_{n,ijkl}(\bar{\omega},\hat{\sigma},\boldsymbol{Y})$ is given by

$$\begin{split} w_{ik} \Big(\overline{Y_{ik} Y_{jl}} (\frac{1}{\bar{\sigma}^{ik}} - \frac{1}{\hat{\sigma}^{ik}}) + \sum_{j' \neq i} \sum_{l'=1}^{K_{j'}} \overline{Y_{j'l'} Y_{jl}} (\frac{1}{(\bar{\sigma}^{ik})^2} - \frac{1}{(\hat{\sigma}^{ik})^2}) \Big) \\ + w_{jl} \Big(\overline{Y_{ik} Y_{jl}} (\frac{1}{\bar{\sigma}^{jl}} - \frac{1}{\hat{\sigma}^{jl}}) + \sum_{i' \neq i} \sum_{k'=1}^{K_{i'}} \overline{Y_{i'k'} Y_{ik}} (\frac{1}{(\bar{\sigma}^{jl})^2} - \frac{1}{(\hat{\sigma}^{jl})^2}) \Big), \end{split}$$

where $\overline{Y_{ik}Y_{jl}} = \frac{1}{n} \sum_{m=1}^{n} Y_{ik}^{m} Y_{jl}^{m}$. By Lemma 1(iv), $\{\bar{\sigma}_{ik,jl} : 1 \leq i, j \leq p, 1 \leq k, l \leq K\}$ are bounded from below and above, and hence $\max_{i,j,k,l} |\overline{Y_{ik}Y_{jl}} - \bar{\sigma}_{ik,jl}| = O_p(\sqrt{(\log n)/n})$. This implies that $\max_{i,j,k,l} |\overline{Y_{ik}Y_{jl}}| = O_p(1)$, and hence by Lemma 1(iv) and Condition C3 it follows that

$$\max_{i,j,k,l} |L'_{n,ijkl}(\bar{\omega},\bar{\sigma},\boldsymbol{Y}) - L'_{n,ijk}(\bar{\omega},\hat{\sigma},\boldsymbol{Y})| = O_p\left(\sqrt{\frac{\log n}{n}}\right).$$

The bound for $|L''_{n,ijkl,tsk'l'}(\bar{\omega},\bar{\sigma},\boldsymbol{Y}) - L''_{n,ijkl,tsk'l'}(\bar{\omega},\hat{\sigma},\boldsymbol{Y})|$ follows similarly.

Proof 9 (of Lemma 5) If we replace $\hat{\sigma}$ by $\bar{\sigma}$ on the left hand side and take $(i, j, k, l) \in \mathcal{A}$, then from the definition we have $L'_{n,ijkl}(\bar{\omega}, \bar{\sigma}, \mathbf{Y}) = \mathbf{e}_{ik}(\bar{\omega}, \bar{\sigma})^T \mathbf{Y}_{jl} + \mathbf{e}_{jl}(\bar{\omega}, \bar{\sigma})^T \mathbf{Y}_{ik}$, and \mathbf{Y}_{jl} , where \mathbf{e}_{ik} are n replications of $e_{ik}(\bar{\omega}, \bar{\sigma})$. Thus by Lemma 10 of the Appendix we obtain $\max\{|L'_{n,ijkl}(\bar{\omega}, \hat{\sigma}, \mathbf{Y})| : (i, j, k, l) \in \mathcal{A}\} \leq C_n \sqrt{(\log n)/n}$. and hence by the Cauchy-Schwartz inequality

$$||L'_{n,\mathcal{A}}(\bar{\omega},\hat{\sigma},\boldsymbol{Y})||_2 \leq K_{\max}\sqrt{q_n} \max_{(i,j,k,l)\in\mathcal{A}} |L'_{n,ijkl}(\bar{\omega},\hat{\sigma},\boldsymbol{Y})| \leq C_n K_{\max}\sqrt{\frac{q_n \log n}{n}},$$

and $||L'_{n,\mathcal{A}}(\bar{\omega},\hat{\sigma},\boldsymbol{Y})||_2 \leq ||L'_{n,\mathcal{A}}(\bar{\omega},\bar{\sigma},\boldsymbol{Y})||_2 + ||L'_{n,\mathcal{A}}(\bar{\omega},\bar{\sigma},\boldsymbol{Y}) - L'_{n,\mathcal{A}}(\bar{\omega},\hat{\sigma},\boldsymbol{Y})||_2$. The second term on the right hand side has order $K_{\max}\sqrt{q_n(\log n)/n}$. Since there are $K^2_{\max}q_n$ terms and by Lemma 4, they are uniformly bounded by $\sqrt{(\log n)/n}$. The rest of the lemma can be proved by similar arguments.

Proof 10 (of Lemma 6) Let $\alpha_n = K_{\max} \sqrt{q_n} \lambda_n$, and $\mathcal{L}_n(\omega, \hat{\sigma}, \mathbf{Y}) = L_n(\omega, \hat{\sigma}, \mathbf{Y}) + \lambda \sum_{i < j} \|\omega_{ij}\|_2$. Then for any given constant $\bar{C}_1 > 0$ and any vector u such that $u_{\mathcal{A}^c} = 0$ and $\|u\|_2 = \bar{C}_1$, the triangle inequality and the Cauchy-Schwartz inequality together imply that

$$\sum_{i < j} \|\bar{\omega}_{ij}\|_2 - \sum_{i < j} \|\bar{\omega}_{ij} + \alpha_n u_{ij}\|_2 \le \alpha_n \sqrt{K_{\max}^2 q_n} \|u\|_2 = \bar{C}_1 \alpha_n K_{\max} \sqrt{q_n}.$$

Thus $\mathcal{L}_n(\bar{\omega} + \alpha_n u, \hat{\sigma}, \boldsymbol{Y}, \lambda_n) - \mathcal{L}_n(\bar{\omega}, \hat{\sigma}, \boldsymbol{Y}, \lambda_n)$ can be written as

$$\begin{aligned} \{L_n(\bar{\omega} + \alpha_n u, \hat{\sigma}, \mathbf{Y}) - L_n(\bar{\omega}, \hat{\sigma}, \mathbf{Y})\} - \lambda_n \{\sum_{i < j} \|\bar{\omega}_{ij}\|_2 - \sum_{i < j} \|\bar{\omega}_{ij} + \alpha_n u_{ij}\|_2 \} \\ & \geq \{L_n(\bar{\omega} + \alpha_n u, \hat{\sigma}, \mathbf{Y}) - L_n(\bar{\omega}, \hat{\sigma}, \mathbf{Y})\} - \bar{C}_1 \alpha_n K_{\max} \sqrt{q_n} \lambda_n \\ &= \{L_n(\bar{\omega} + \alpha_n u, \hat{\sigma}, \mathbf{Y}) - L_n(\bar{\omega}, \hat{\sigma}, \mathbf{Y})\} - \bar{C}_1 \alpha_n^2. \end{aligned}$$

Thus for any sequence $C_n \to \infty$, with probability tending to 1,

$$L_{n}(\bar{\omega} + \alpha_{n}u, \hat{\sigma}, \mathbf{Y}) - L_{n}(\bar{\omega}, \hat{\sigma}, \mathbf{Y})$$

$$= \alpha_{n}u_{\mathcal{A}}^{T}L'_{n,\mathcal{A}}(\bar{\omega}, \hat{\sigma}, \mathbf{Y}) + \frac{1}{2}\alpha_{n}^{2}u_{\mathcal{A}}^{T}L''_{n,\mathcal{A},\mathcal{A}}(\bar{\omega}, \hat{\sigma}, \mathbf{Y})u_{\mathcal{A}}$$

$$= \frac{1}{2}\alpha_{n}^{2}u_{\mathcal{A}}^{T}\bar{L}''_{n,\mathcal{A},\mathcal{A}}(\bar{\omega}, \bar{\sigma})u_{\mathcal{A}} + \frac{1}{2}\alpha_{n}^{2}u_{\mathcal{A}}^{T}\left(L''_{n,\mathcal{A},\mathcal{A}}(\bar{\omega}, \hat{\sigma}, \mathbf{Y}) - \bar{L}''_{n,\mathcal{A},\mathcal{A}}(\bar{\omega}, \bar{\sigma})\right)u_{\mathcal{A}} + \alpha_{n}u_{\mathcal{A}}^{T}L'_{n,\mathcal{A}}(\bar{\omega}, \hat{\sigma}, \mathbf{Y})$$

$$\geq \frac{1}{2}\alpha_{n}^{2}u_{\mathcal{A}}^{T}\bar{L}''_{n,\mathcal{A},\mathcal{A}}(\bar{\omega}, \bar{\sigma})u_{\mathcal{A}} - C_{n}\alpha_{n}^{2}K_{\max}^{2}q_{n}n^{-1/2}\sqrt{\log n} - C_{n}\alpha_{n}K_{\max}q_{n}^{1/2}n^{-1/2}\sqrt{\log n}.$$

In the above, the first equation holds because the loss function $L(\omega, \sigma, Y)$ is quadratic in ω and $u_{\mathcal{A}^c} = 0$. The inequality is due to Lemma 5. By the assumptions that $K_{\max}^2 q_n = o(\sqrt{n/\log n})$ and $\lambda_n \sqrt{n/\log n} \to \infty$, we have $\alpha_n^2 K_{\max}^2 q_n n^{-1/2} \sqrt{\log n} = o(\alpha_n^2)$ and $\alpha_n K_{\max} q_n^{1/2} n^{-1/2} \sqrt{\log n} = o(\alpha_n^2)$. Thus,

$$\mathcal{L}_n(\bar{\omega} + \alpha_n u, \hat{\sigma}, \boldsymbol{Y}, \lambda_n) - \mathcal{L}_n(\bar{\omega}, \hat{\sigma}, \boldsymbol{Y}, \lambda_n) \ge \frac{1}{4} \alpha_n^2 u_{\mathcal{A}}^T \bar{L}_{\mathcal{A}, \mathcal{A}}''(\bar{\omega}, \bar{\sigma}) u_{\mathcal{A}} - \bar{C}_1 \alpha_n^2$$

with probability tending to 1. By Lemma 1 (iv), $u_{\mathcal{A}}^T \bar{L}_{\mathcal{A},\mathcal{A}}'' u_{\mathcal{A}} \ge \Lambda_{\min}^L(\bar{\omega},\bar{\sigma}) \|u_{\mathcal{A}}\|_2^2 = \Lambda_{\min}^L(\bar{\omega},\bar{\sigma})\bar{C}_1^2$, thus if we take $\bar{C}_1 = 5/\Lambda_{\min}^L(\bar{\omega},\bar{\sigma})$, then

$$P\left[\inf\{\mathcal{L}_n(\bar{\omega}+\alpha_n u,\hat{\sigma},\boldsymbol{Y},\lambda_n):u:u_{\mathcal{A}^c}=0,\|u\|_2=\bar{C}_1\}>\mathcal{L}_n(\bar{\omega},\hat{\sigma},\boldsymbol{Y},\lambda_n)\right]\to 1.$$

Hence a local minimum exists in $\{\omega : \|\omega - \hat{\omega}\|_2 \leq \bar{C}_1 K_{\max} \sqrt{q_n} \lambda_n\}$ with probability tending to 1.

Proof 11 (of Lemma 7) Let $\alpha_n = K_{\text{max}} \sqrt{q_n} \lambda_n$. Any ω in the statement of the lemma can be written as $\omega = \bar{\omega} + \alpha_n u$, with $u_{\mathcal{A}^c} = 0$ and $||u||_2 \geq \bar{C}_2$, where $\bar{C}_2 > 0$. Note that

$$L'_{n,\mathcal{A}}(\omega,\hat{\sigma},\boldsymbol{Y}) = L'_{n,\mathcal{A}}(\bar{\omega},\hat{\sigma},\boldsymbol{Y}) + \alpha_n L''_{n,\mathcal{A},\mathcal{A}}(\bar{\omega},\hat{\sigma},\boldsymbol{Y})u$$

$$= L'_{n,\mathcal{A}}(\bar{\omega},\hat{\sigma},\boldsymbol{Y}) + \alpha_n \Big(L''_{n,\mathcal{A},\mathcal{A}}(\bar{\omega},\hat{\sigma},\boldsymbol{Y}) - \bar{L}''_{\mathcal{A},\mathcal{A}}(\bar{\omega},\bar{\sigma})\Big)u + \alpha_n \bar{L}''_{\mathcal{A},\mathcal{A}}(\bar{\omega},\bar{\sigma})u.$$

By the triangle inequality and Lemma 5, for any $C_n \to \infty$, $\|L'_{n,\mathcal{A}}(\omega,\hat{\sigma},\boldsymbol{Y})\|_2$ is bounded below by

$$\alpha_n \|\bar{L}_{4/4}''(\bar{\omega}, \bar{\sigma})u\|_2 - C_n(K_{\max}q_n^{1/2}n^{-1/2}\sqrt{\log n}) - C_n \|u\|_2(\alpha_n K_{\max}^2 q_n n^{-1/2}\sqrt{\log n})$$

with probability tending to 1. Thus, as argued in the proof of Lemma 6, $\alpha_n K_{\max} q_n^{1/2} n^{-1/2} \sqrt{\log n} = o(\alpha_n)$ and $\alpha_n K_{\max}^2 q_n n^{-1/2} \sqrt{\log n} = o(\alpha_n)$, then $\|L'_{n,\mathcal{A}}(\omega,\hat{\sigma},\boldsymbol{Y})\|_2 \geq \frac{1}{2}\alpha_n \|\bar{L}''_{\mathcal{A},\mathcal{A}}(\bar{\omega},\bar{\sigma})u\|_2$ with probability tending to 1. By Lemma 1(iv), $\|\bar{L}''_{\mathcal{A},\mathcal{A}}(\bar{\omega},\bar{\sigma})u\|_2 \geq \Lambda_{\min}^L(\bar{\omega},\bar{\sigma})\|u\|_2$. Therefore \bar{C}_2 can be taken as $3/\Lambda_{\min}^L(\bar{\omega},\bar{\sigma})$.

Proof 12 (of Lemma 8) Observe that $\operatorname{Var}(D_{\mathcal{A},ijkl}(\bar{\omega},\bar{\sigma},Y)) = \operatorname{E}(L''_{\mathcal{A},ijkl}(\bar{\omega},\bar{\sigma},Y)L''_{\mathcal{A},ijkl}(\bar{\omega},\bar{\sigma},Y)^T) - \bar{L}''_{\mathcal{A},ijkl}(\bar{\omega},\bar{\sigma})\bar{L}''_{\mathcal{A},ijkl}(\bar{\omega},\bar{\sigma})^T$. Thus it suffices to show that there exists a constant $M_5 > 0$, such that for all (i,j,k,l), $\lambda_{\max}(\operatorname{E}(L''_{\mathcal{A},ijkl}(\bar{\omega},\bar{\sigma},Y)L''_{\mathcal{A},ijkl}(\bar{\omega},\bar{\sigma},Y)^T)) \leq M_5$. We use the same notations as in the proof of Lemma 1(v).

Note that $L''_{\mathcal{A},ijkl}(\bar{\omega},\bar{\sigma},Y) = \tilde{X}^T \tilde{X}_{(ik,jl)} = Y_{ik} X_{jl} + Y_{jl} X_{ik}$. Thus $\mathrm{E}(L''_{\mathcal{A},ijkl}(\bar{\omega},\bar{\sigma},Y) L''_{\mathcal{A},ijkl}(\bar{\omega},\bar{\sigma},Y)^T)$ is given by $\mathrm{E}[Y_{ik}^2 X_{jl} X_{jl}^T] + \mathrm{E}[Y_{jl}^2 X_{ik} X_{ik}^T] + \mathrm{E}[Y_{ik} Y_{jl} (X_{jl} X_{jl}^T + X_{ik} X_{ik}^T)]$, and for $a \in \mathbb{R}^d$, $a^T \mathrm{E}_{\bar{\omega},\bar{\sigma}}(L''_{\mathcal{A},ijkl}(\bar{\omega},\bar{\sigma},Y) L''_{\mathcal{A},ijkl}(\bar{\omega},\bar{\sigma},Y)^T a = a_{jl}^T \mathrm{E}[Y_{ik}^2 \tilde{Y} \tilde{Y}^T] a_{jl} + a_{ik}^T \mathrm{E}[Y_{jl}^2 \tilde{Y} \tilde{Y}^T] a_{ik} + 2 a_{ik}^T \mathrm{E}[Y_{ik} Y_{jl} \tilde{Y} \tilde{Y}^T] a_{jl}.$ Since $\sum_{i=1}^p \sum_{k=1}^{K_i} \|a_{ik}\|_2^2 = 2 \|a\|_2^2 = 2$, and by Lemma 3 $\lambda_{\max}(\mathrm{E}[Y_{ik} Y_{jl} \tilde{Y} \tilde{Y}^T]) \leq M_4$ for any $1 \leq i < j \leq p$ and $1 \leq k \leq K_i$, $1 \leq l \leq K_j$, the conclusion follows.

Appendix B. Auxiliary results

Lemma 9 Let $X_{ij} \sim N(0, \sigma_i^2)$, i = 1, ..., m and j = 1, ..., n. For each $i, X_{i1}, ..., X_{in}$ are assumed to be i.i.d., but are arbitrarily dependent across i. Then for any sequence $C_n \to \infty$, with probability tending to 1, we have $\max_{1 \le i \le m} |n^{-1} \sum_{j=1}^n X_{ij}^2 - \sigma_i^2| \le C_n \sqrt{(\log m)/n}$.

Proof 13 Let $Z_{ij} = X_{ij}/\sigma_i$, then for fixed i and r = 2, 3, ..., we have

$$|E|n^{-1}(Z_{i1}^2 - 1)|^r \le \frac{2^{r-1}}{n^r} E(Z_{i1}^{2r} + 1) \le (2/n)^r r! = (2/n)^{r-2} \frac{4}{n^2} r!.$$

By Lemma 2.2.11 of Van Der Vaart & Wellner [9], taking M=2/n and v=8/n, it follows that $P\left(|n^{-1}\sum_{j=1}^n Z_{ij}^2-1|>x\right)\leq 2e^{-x^2/[2(8/n+2x/n)]}$. Since σ_i are bounded, Lemma 2.2.10 of Van Der Vaart & Wellner [9] implies that for some C>0, $E\left(\max_{1\leq i\leq m}|n^{-1}\sum_{j=1}^n X_{ij}^2-\sigma_i^2|\right)\leq C\sqrt{(\log m)/n}$, which implies the conclusion.

Lemma 10 Let $X_{ij} \stackrel{i.i.d.}{\sim} N(0, \sigma_{xi}^2)$ and $Y_{ij} \stackrel{i.i.d.}{\sim} N(0, \sigma_{yi}^2)$ for i = 1, ..., m and j = 1, ..., n, and X_{ij} and Y_{ij} are independent for all i. Further assume that $0 < \sigma_{xi}, \sigma_{yi} \le \sigma < \infty$. Then for any sequence $C_n \to \infty$, we have $\max_{1 \le i \le m} |n^{-1} \sum_{j=1}^n X_{ij} Y_{ij}| \le C_n \sqrt{(\log m)/n}$.

Proof 14 For fixed i we can observe that

$$E|n^{-1}X_{i1}Y_{i1}|^r = \frac{1}{n^r}E|X_{i1}|^rE|Y_{i1}|^r \le \frac{2^r\sigma^r}{n^r}\frac{(\Gamma(\frac{r+1}{2}))^2}{\pi} \le (2\sigma/n)^{r-2}\frac{4\sigma^2}{\pi n^2}r!.$$

By Lemma 2.2.11 of Van Der Vaart & Wellner [9], taking $M = 2\sigma/n$ and $v = 8\sigma^2/\pi n$, we have $P\left(|n^{-1}\sum_{j=1}^n X_{ij}Y_{ij}| > x\right) \le 2e^{-x^2/[2(8\sigma^2/\pi n + 2\sigma x/n)]}$. Then by Lemma 2.2.10 of Van Der Vaart & Wellner [9], for some C > 0, $E\left(\max_{1 \le i \le m} |n^{-1}\sum_{j=1}^n X_{ij}Y_{ij}|\right) \le C\sqrt{(\log m)/n}$, which implies the conclusion.

References

- [1] Onureena Banerjee, Laurent El Ghaoui, and Alexandre d'Aspremont. Model selection through sparse maximum likelihood estimation for multivariate gaussian or binary data. *Journal of Machine Learning Research*, 9(Mar):485–516, 2008.
- [2] Jerome Friedman, Trevor Hastie, and Robert Tibshirani. Sparse inverse covariance estimation with the graphical lasso. *Biostatistics*, 9(3):432–441, 2008.

- [3] Kshitij Khare, Sang-Yun Oh, and Bala Rajaratnam. A convex pseudolikelihood framework for high dimensional partial correlation estimation with convergence guarantees. *Journal of the Royal Statistical Society: Series B (Statistical Methodology)*, 77(4):803–825, 2015.
- [4] Mladen Kolar, Han Liu, and Eric P Xing. Graph estimation from multi-attribute data. *Journal of Machine Learning Research*, 15(1):1713–1750, 2014.
- [5] Nicolai Meinshausen and Peter Bühlmann. High-dimensional graphs and variable selection with the lasso. *The Annals of Statistics*, 34:1436–1462, 2006.
- [6] Jie Peng, Pei Wang, Nengfeng Zhou, and Ji Zhu. Partial correlation estimation by joint sparse regression models. *Journal of the American Statistical Association*, 486:735–746, 2009.
- [7] Adam J Rothman, Peter J Bickel, Elizaveta Levina, and Ji Zhu. Sparse permutation invariant covariance estimation. *Electronic Journal of Statistics*, 2:494–515, 2008.
- [8] Paul Tseng. Convergence of a block coordinate descent method for nondifferentiable minimization.

 Journal of Optimization Theory and Applications, 109(3):475–494, 2001.
- [9] Aad W Van Der Vaart and Jon A Wellner. Weak Convergence and Empirical Processes. Springer, 1996.
- [10] Ming Yuan and Yi Lin. Model selection and estimation in the Gaussian graphical model. *Biometrika*, 94(1):19–35, 2007.