X-Ray Lines from DM Annihilation at the keV Scale

Vedran Brdar,^{1,2} Joachim Kopp,¹ Jia Liu,^{1,3} and Xiao-Ping Wang^{1,4}

¹PRISMA Cluster of Excellence and Mainz Institute for Theoretical Physics,

Johannes Gutenberg-Universität Mainz, 55099 Mainz, Germany

²Max-Planck-Institut für Kernphysik, Saupfercheckweg 1, 69117 Heidelberg, Germany

³Enrico Fermi Institute, University of Chicago, Chicago, IL 60637, USA

⁴High Energy Physics Division, Argonne National Laboratory, Argonne, IL 60439, USA

(Dated: February 7, 2018)

In 2014, several groups have reported hints for a yet unidentified line in astrophysical X-ray signals from galaxies and galaxy clusters at an energy of 3.5 keV. While it is not unlikely that this line is simply a reflection of imperfectly modeled atomic transitions, it has renewed the community's interest in models of keV-scale dark matter, whose decay would lead to such a line. The alternative possibility of dark matter annihilation into monochromatic photons is far less explored, a lapse that we strive to amend in this paper. More precisely, we introduce a novel model of fermionic dark matter χ with $\mathcal{O}(\text{keV})$ mass, annihilating to a scalar state ϕ which in turn decays to photons, for instance via loops of heavy vector-like fermions. The resulting photon spectrum is box-shaped, but if χ and ϕ are nearly degenerate in mass, it can also resemble a narrow line. We discuss dark matter production via two different mechanisms – misalignment and freeze-in – which both turn out to be viable in vast regions of parameter space. We constrain the model using astrophysical X-ray data, and we demonstrate that, thanks to the velocity-dependence of the annihilation cross section, it has the potential to reconcile the various observations of the 3.5 keV line. We finally argue that the model can easily avoid structure formation constraints on keV-scale dark matter.

Many recent papers in astroparticle physics start out by exposing the waning of traditional dark matter (DM) candidates, especially the Weakly Interacting Massive Particle (WIMP) [1–3]. The present article is no exception. And while it is certainly too early to give up on the elegance of the thermal freeze-out mechanism for DM production, a look beyond is now more motivated than ever.

In this paper, we will dwell on the possibility that DM is a fermion with a mass of only a few keV. Such DM candidates, which often go by the name of "sterile neutrinos" are well known for their potential to improve predictions for small scale structure (see for instance ref. [4] and references therein), their clean observational signatures in the form of X-ray lines [4–9], and their tendency to evoke animated discussions among physicists [10–14]. Many such discussions were incited by recent claims for a vet-unidentified line at $\sim 3.5 \,\mathrm{keV}$ in the X-ray spectra from galaxies and galaxy clusters [8, 10–13, 15–33]. Whether the origin of this lines is indeed related to DM physics [14, 34–84], or simply to imperfect modeling of atomic physics effects [10, 13, 33, 85], the controversy surrounding it cannot belie the fact that precision observations of the X-ray sky are a prime tool to search for keV-scale DM. While the overwhelming majority of studies on this topic focus on line signals from DM *decay*, we will in the following explore the possibility that such signals arise from DM annihilation.

We will introduce a toy model in which keV-scale Dirac fermions χ annihilate to pairs of new real scalars ϕ , which in turn decay to photons, see fig. 1 (a). These photons will have a box-shaped spectrum, which can be indistinguishable from a monochromatic line within experimental resolutions if χ and ϕ are nearly degenerate in mass. We will see below that the model can also explain the observed DM relic abundance. At low energies, the phenomenology of our model is captured by an effective Lagrangian consisting of just the ϕ couplings to photons and χ :

$$\mathcal{L}_{\text{eff}} \supset \frac{\alpha}{4\pi\Lambda} F_{\mu\nu} F^{\mu\nu} \phi + y \phi \bar{\chi} \chi \,, \tag{1}$$

where y is a new dimensionless coupling constant, $F^{\mu\nu}$ is the electromagnetic field strength tensor, α is the electromagnetic fine structure constant, and Λ is the suppression scale of the dimension-5 interaction. We will see below that explaining the 3.5 keV line while satisfying all constraints requires $y \sim \text{few} \times 10^{-5}$ and $\Lambda \sim 10\text{--}100$ PeV.

Equation (1) can be completed to a renormalizable model for instance by introducing heavy vector-like leptons L with charge assignment (0, 1, -2) under $SU(3)_c \times$ $SU(2)_L \times U(1)_Y$:

$$\mathcal{L} \supset \bar{L}i \not\!\!D L - m_L \bar{L}L + y \phi \bar{\chi} \chi + g \phi \bar{L}L , \qquad (2)$$

where D^{μ} is the gauge covariant derivative, m_L is the mass of the heavy leptons, and g is the dimensionless $L-\phi$ coupling constant. In this UV completion,

$$\frac{1}{\Lambda} = \frac{4gm_L}{\mu^2} f(4m_L^2/\mu^2) \,, \tag{3}$$

where μ is the renormalization scale, which we take equal to m_{ϕ} , and the loop function corresponding to the diagram in fig. 1 (b) is given by [86]

$$f(\tau) = \begin{cases} 1 - (\tau - 1)(\csc^{-1}\sqrt{\tau})^2) & \tau \ge 1\\ 1 + \frac{\tau - 1}{4} \left[\log[\frac{1 + \sqrt{1 - \tau}}{1 - \sqrt{1 - \tau}}] - i\pi \right]^2 & \tau < 1 \end{cases}$$
(4)

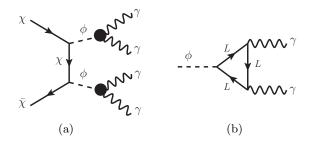


FIG. 1. (a) Feynman diagram for DM annihilation to photons via the intermediate scalar ϕ . Blobs represent the effective $\phi\gamma\gamma$ coupling from eq. (1). Diagram (b) shows a possible UV completion for this vertex, see eq. (2).

DM Annihilation. The cross section for the DM annihilation process $\bar{\chi}\chi \rightarrow \phi\phi$ depends on the relative mass difference $\delta \equiv (m_{\chi} - m_{\phi})/m_{\chi}$ of χ and ϕ and on the relative velocity $v_{\rm rel}$ of the annihilating DM particles. In the Milky Way, $v_{\rm rel} \sim 200 \,\rm km/sec$, while in galaxy clusters, $v_{\rm rel} \sim 1\,000 \,\rm km/sec$. If $|\delta| \ll v_{\rm rel}^2$, the annihilation cross section is

$$\sigma_{\rm ann} v_{\rm rel} = \frac{y^4 v_{\rm rel}^3}{16\pi m_{\gamma}^2} \,. \tag{5}$$

For $\delta \gg v_{\rm rel}^2$, we find

$$\sigma_{\rm ann} v_{\rm rel} = \frac{\sqrt{\delta}(2\delta(\delta+2)+3) \, y^4 v_{\rm rel}^2}{24\pi (1+\delta)^4 \, m_{\chi}^2} \,. \tag{6}$$

Note the different dependence on $v_{\rm rel}$ in these two limiting cases. A small value of δ could be naturally explained in a supersymmetric extension of the model, with χ and ϕ residing in the same supermultiplet [87–89].

The decay rate of ϕ to two photons is $\Gamma_{\phi \to \gamma\gamma} = \alpha^2 m_{\phi}^3 / [(4\pi)^3 \Lambda^2]$. For DM annihilation in the Milky Way, this implies that the morphology of the photon signal traces the distribution of DM only if $\Lambda \leq 2.5 \text{ PeV} \times (m_{\phi}/\text{keV})^3$. Then, the intermediate ϕ particles travel for $\lesssim 1 \text{ kpc}$ before decaying, so the wash-out of the annihilation signal due to their long lifetime is degenerate with the large uncertainties in the Milky Way's DM halo profile at radius $\lesssim 1 \text{ kpc}$ [90].

For $\delta \lesssim 10^{-5}-10^{-4}$ so that the photon signal from DM annihilation appears monochromatic within experimental energy resolutions, we compare the signals predicted by our model to data in fig. 2. The shaded exclusion regions in this plot are based on reinterpreting existing limits on DM *decay* to monochromatic photons by equating the photon flux in the two cases:

$$\frac{\Gamma_{\chi}}{4\pi m_{\chi}} \int dl \, d\Omega \, \rho_{\rm DM}(l,\Omega) = \frac{4}{16\pi m_{\chi}^2} \int dl \, d\Omega \, d^3 v_{\rm rel} \, \rho_{\rm DM}^2(l,\Omega) \, \sigma_{\rm ann} v_{\rm rel} \, f(l,\Omega,v_{\rm rel}) \,.$$
(7)

Here, Γ_{χ} is the DM decay rate, $\rho_{\rm DM}$ is the DM density, and $f(l, \Omega, v_{\rm rel})$ is the DM velocity distribution at

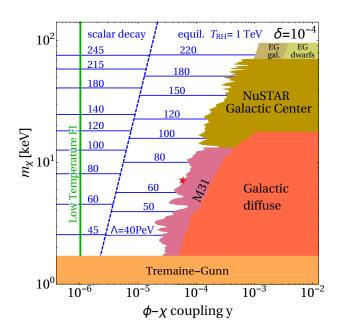


FIG. 2. Parameter space of the annihilating keV-scale DM models defined in eqs. (1) and (2). We show the relevant constraints as a function of the DM mass m_{χ} and the Yukawa coupling between χ and the mediator ϕ , assuming a degeneracy parameter of $\delta \equiv (m_{\chi} - m_{\phi})/m_{\chi} = 10^{-4}$. Shaded regions are excluded by X-ray observations of the Andromeda Galaxy (M31) [5], the Galactic Center ("NuSTAR Galactic Center") [91], the galactic ("Galactic diffuse") [7] and extragalactic ("EG. gal" and "EG. dwarfs") [6] diffuse X-ray background, and by Pauli blocking arguments ("Tremaine-Gunn") [92, 93]. The red star [94] corresponds to the excess of monochromatic X-rays at 3.5 keV observed in ref. [8, 15]. Horizontal blue lines indicate the suppression scale Λ of the $\phi\gamma\gamma$ coupling required to obtain the correct DM relic abundance via UV freeze-in, assuming $T_{\rm RH} = 1$ TeV. To the right of the dashed line, part of the initially produced abundance of χ gets transferred to ϕ via $\phi\phi$ \leftrightarrow $\bar{\chi}\chi$ at T \sim keV. The region to the right of the dashed line can also be reached via freeze-in through misalignment (see text). The vertical green band indicates where low temperature freeze-in via $\phi \phi \rightarrow \bar{\chi} \chi$ yields the correct relic abundance.

distance l along the line of sight in solid angle direction Ω . We obtain $f(l, \Omega, v_{\rm rel})$ numerically by evaluating Eddington's formula [95] (see [96] for possible shortcomings of this approach due to baryonic effects). The factor 4 on the right hand side of eq. (7) accounts for the number of photons produced in each annihilation $\bar{\chi}\chi \rightarrow \phi\phi \rightarrow 4\gamma$. For the limits based on diffuse extragalactic X-rays from galaxies and dwarf galaxies ("EG gal." and "EG dwarfs"), eq. (7) receives redshiftdependent corrections [97, 98]. Among these is a factor $\Delta^2(z) \equiv \Delta^2(0)/(1+z)^3$ [97, 99] that accounts for the stronger clumping of DM at late times in cosmological history. We conservatively choose $\Delta^2(0) = 10^6$ [100]. We moreover assume that the DM velocity distributions $f(l, \Omega, v_{\rm rel})$ of distant galaxies and dwarf galaxies follow

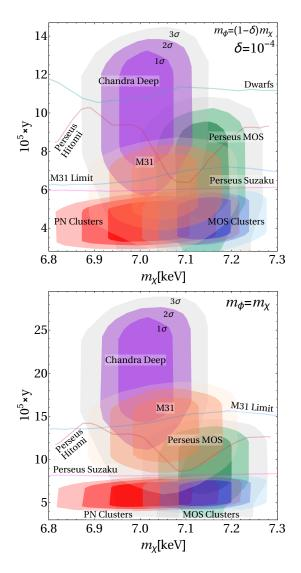


FIG. 3. Parameter regions of our annihilating DM scenario favored by observations of the 3.5 keV X-ray line $(1, 2, 3\sigma)$, and 90% CL exclusion limits from null results. We have assumed a degeneracy parameter of $\delta \equiv (m_{\chi} - m_{\phi})/m_{\chi} = 10^{-4}$ in the top panel. The bottom panel is for the case that the DM particle χ and the intermediate scalar ϕ are exactly degenerate. From the compilation in ref. [101], we adopt observations from stacked galaxy clusters using the MOS and PN instruments on the XMM Newton satellite [8], from the Perseus cluster alone [8], from the Andromeda Galaxy (M31) [15], and from the Chandra Deep Field [102]. Limits are based on non-observations in M31 [5], dwarf spheroidal galaxies [18], and the Perseus cluster [21, 85], and the regions above the solid lines are excluded.

those of the Milky Way and of Milky Way dwarfs, respectively.

Focusing specifically on the signal at 3.5 keV, fig. 3 demonstrates that our scenario can align the different observations and non-observations of the line. We have taken into account an uncertainty of roughly a factor of two in the DM velocity distribution for each astrophysical target, based on varying the parameters of the underly-

ing NFW profiles within the ranges found in the literature [14]. For cumulative data sets from several sources, we sum eq. (7) over all of them, weighted by the individual exposure times. For quasidegenerate DM and ϕ masses with $\delta = 10^{-4}$, we find that the 1σ confidence regions overlap for all observations except those from the Chandra Deep Field [102]. The alignment between different observations is thus marginally better than for decaying DM [101]. For $\delta = 10^{-4}$, eqs. (5) and (6) contribute roughly equally for galaxy clusters, while eq. (6) dominates for galaxies and dwarf galaxies. When compared to exclusion limits, our scenario fares better than decaying DM because the limit from dwarf galaxies is less relevant thanks to the strong dependence of the annihilation cross section on the DM velocity. We remark that future high-resolution observations of the 3.5 keV line [103, 104] could potentially distinguish our model from models of decaying DM and from astrophysical explanations of the line by studying the line shape.

Dark Matter Production. In the current literature, three major mechanisms are being discussed for the production of keV-scale DM: (i) non-resonant oscillations of active neutrinos ν_a to sterile neutrinos ν_s (Dodelson, Widrow [105]); (ii) resonant $\nu_a \rightarrow \nu_s$ oscillations (Shi, Fuller [106]); (iii) freeze-in of heavy particles [107, 108], followed by their decay to keV-scale ν_s [109–111]. The parameter space for mechanisms (i) and (ii) is heavily constrained by searches for X-ray lines [5–7, 91] and by structure formation [112–119] (see also [120]).

The model defined by eq. (1) and its UV-completion in eq. (2) (or minimal extensions thereof, see below) enable several new DM production mechanisms, all of them based on freeze-in of dark sector particles. For a numerical analysis, it is convenient to parameterize the DM abundance by the DM yield $Y \equiv n_{\rm DM}/S(T)$. Here, $S(T) \equiv 2\pi^2 g_*^S(T) T^3/45$ is the entropy density of the Universe at temperature T, and the number of effective relativistic degrees of freedom is g_*^S [121]. The Boltzmann equation governing freeze-in for a general process $AB \to CD$ can be written as [122–124]

$$\frac{dY}{dT} = -\frac{1}{512\pi^6 H(T) S(T)} \int_0^\infty ds \, d\Omega \, P_{AB} P_{CD} \\ \times \frac{\overline{|\mathcal{M}|^2}_{AB \to CD}}{\sqrt{s}} K_1(\sqrt{s}/T) \,. \tag{8}$$

Here, $H(T) \simeq 1.66\sqrt{g_*(T)}T^2/M_{\rm Pl}$ is the Hubble rate, g_* is the corresponding effective number of relativistic degrees of freedom (which for our purposes equals g_*^S), and $M_{\rm Pl}$ is the Planck mass. The squared matrix element $|\mathcal{M}|^2_{AB\to CD}$ (summed over initial and final state spins) describes the relevant particle physics, s is the center of mass energy, the modified Bessel function of the second kind $K_1(\sqrt{s}/T)$ describes Boltzmann suppression at high \sqrt{s} , and $P_{\rm AB} \equiv \sqrt{[s - (m_A + m_B)^2][s - (m_A - m_B)^2]/(4s)}$ is a kinematic factor. If more than one $2 \to 2$ process contributes to DM production, the right hand sides of eq. (8) should be summed over all relevant processes.

Ultraviolet (UV) Freeze-In Through the ϕ -Photon Couplings. The dominant DM production processes in the effective theory from eq. (1) are $\gamma f \to \phi f$ and $\bar{f}f \to \gamma \phi$ (where f denotes a SM fermion), followed by the decay $\phi \to \bar{\chi}\chi$. This decay can occur even if $m_{\phi} < 2m_{\chi}$ because quantum corrections can raise the effective mass of ϕ at high temperature. If ϕ has a selfcoupling of the form $\frac{\lambda}{4!}\phi^4$, these corrections are of order $(m_{\phi}^{\text{eff}})^2 \sim (\lambda/4!)(n_{\phi}/n_{\phi}^{\text{eq}})T^2$ [125], where, n_{ϕ} is the number density of ϕ , n_{ϕ}^{eq} is its value in thermal equilibrium, and λ is a dimensionless coupling constant. As the ϕ selfcoupling is not forbidden by any symmetry, it should be included in eqs. (1) and (2) anyway.

By integrating eq. (8) with the upper integration limit set to the reheating temperature after inflation, $T_{\rm RH}$, the DM yield is found to be

$$Y_{\rm UV} \simeq \frac{20\,400\,\alpha^3\,M_{\rm Pl}\,T_{\rm RH}}{16\cdot 1.66\cdot \pi^8 [g_*(T_{\rm RH})]^{3/2}\Lambda^2}.\tag{9}$$

Here, the infrared divergence in $\gamma f \rightarrow \phi f$ has been regularized by the effective photon mass in the plasma. The DM abundance today is then

$$\Omega h^2 \big|_{\rm UV} \simeq 105.31 \times \left(\frac{\rm PeV}{\Lambda}\right)^2 \left(\frac{T_{\rm RH}}{\rm TeV}\right) \left(\frac{100}{g_*(T_{\rm RH})}\right)^{\frac{3}{2}} \left(\frac{m_{\chi}}{\rm keV}\right). \tag{10}$$

The subscript "UV" in the above expressions indicates that the DM abundance is set at $T_{\rm RH}$ [124].

The blue lines in fig. 2 indicate the value of Λ needed to obtain the correct DM relic abundance today, $\Omega h^2 =$ 0.12 [126]. We see that a UV freeze-in scenario with $\Lambda \sim 65 \,\mathrm{PeV}$ could explain the 3.5 keV line. To the right of the dashed diagonal blue line, ϕ and χ come into mutual equilibrium via $\phi\phi$ \leftrightarrow $\bar{\chi}\chi$ after freeze-in is completed. This reduces the resulting DM abundance by a factor 0.8, and slightly smaller Λ is required to compensate. In this regime, it is imperative that ϕ decays only after ϕ and χ have decoupled again at $T \lesssim \text{keV}$. Otherwise, the DM abundance would be depleted too strongly. We have checked that this condition is always satisfied in the parameter regions not yet ruled out by X-ray constraints. A potential problem for parameter points to the right of the dashed line arises because the photons from $\phi \to \gamma \gamma$ decays at sub-keV temperatures could leave an observable imprint in the CMB or in the spectrum of extragalactic background light [127–129]. One way of avoiding these constraints is to postulate an additional decay mode for ϕ that is several order of magnitude faster than $\phi \to \gamma \gamma$, for instance a decay to pairs of light (\ll keV) fermions $\bar{\chi}'\chi'$. In this case, the coupling y in figs. 2 and 3 needs to be rescaled by a factor $[BR(\phi \to \gamma \gamma)]^{-1/4}$. To avoid ϕ decaying while still in equilibrium with χ , BR($\phi \rightarrow$ $\gamma\gamma$ $\gtrsim 2.1 \times 10^{-3} (\text{keV}/m)^{1/3} (y/10^{-4})^{16/9} (20 \,\text{PeV}/\Lambda)^{10/9}$ is required, where y is the yet unrescaled coupling plotted in figs. 2 and 3.

Note also that parameter points with $m_{\phi} \lesssim$ few hundred keV and $\Lambda \lesssim 20 \text{ PeV}$ (and correspondingly lower T_{RH} according to eq. (10)) are disfavored because ϕ production in stars could violate bounds on anomalous stellar energy loss [128, 130, 131].

Let us finally remark that in deriving eqs. (9) and (10) we have assumed that DM production starts only when reheating is completed and the Universe follows standard cosmology from $T_{\rm RH}$ onwards. It is, however, possible that reheating proceeds relatively slowly and the Universe maintains a temperature close to $T_{\rm RH}$ for a relatively long time at the end of inflation, while Hubble expansion and inflaton decay balance each other. In such a situation, more time is available for DM production and the resulting Ωh^2 is increased unless Λ is increased appropriately.

Freeze-In Through the Misalignment Mechanism. [132–134] At the end of inflation, the field ϕ may be in a coherent state, with the same expectation value $\langle \phi \rangle$ throughout the visible Universe. When the Hubble expansion rate H(T) drops below $m_{\phi}/3$, the field begins to oscillate about its potential minimum at $\phi = 0$. In the language of quantum field theory, such oscillations correspond to an abundance of ϕ particles. At later times, ϕ and χ come into thermal contact, and a fraction of the ϕ energy density is transferred to χ . (χ production via $\phi \rightarrow \bar{\chi}\chi$ is not possible here since the dark sector will never become hot enough for thermal corrections to raise m_{ϕ}^{eff} above $2m_{\chi}$.) The resulting relic abundance of χ is [55, 64]

$$\Omega h^2 \simeq 0.39 \times \left(\frac{T_{\rm RH}}{\rm TeV}\right) \left(\frac{\langle \phi \rangle_0}{10^{13} \,{\rm GeV}}\right)^2,$$
 (11)

where $\langle \phi \rangle_0$ is the initial value of the field. If the main production channel for dark sector particles is misalignment, Λ can be larger than for freeze-in through the ϕ -photon coupling.

Low Temperature Freeze-In. If the reheating temperature $T_{\rm RH}$ is larger than the cutoff scale of the effective theory, the computation of the DM abundance must be based on a UV completion of eq. (1), such as eq. (2). In this case, for not too small Yukawa coupling g, the scalar ϕ will be in thermal equilibrium with L and with SM particles. χ can then freeze in via $\phi \rightarrow \bar{\chi}\chi$ and $\phi\phi \rightarrow \bar{\chi}\chi$. The DM abundance is approximately

$$\Omega h^2 \simeq \begin{cases} 0.002 \times \left(\frac{y}{10^{-6}}\right)^2 \left(\frac{\lambda}{10^{-8}}\right)^{\frac{3}{2}} & (\text{FI via } \phi \to \bar{\chi}\chi) \\ 0.094 \times \left(\frac{y}{10^{-6}}\right)^4 & (\text{FI via } \phi \phi \leftrightarrow \bar{\chi}\chi) \end{cases}$$
(12)

The second line of eq. (12) corresponds to the narrow green band in fig. 2. In principle DM could also be produced directly in annihilations of heavy vector-like leptons, $\bar{L}L \rightarrow \bar{\chi}\chi$. However, for the large g and small m_L required to generate the correct relic abundance this way, ϕ particles would be efficiently produced in stars (unless $m_{\phi} \gtrsim \text{few} \times 100 \text{ keV}$), which is excluded [128, 130, 131].

As for UV freeze-in, ϕ needs to be depleted after χ production is over, for instance by introducing an invisible decay mode like $\phi \rightarrow \bar{\chi}' \chi'$. Note that ϕ particles abundant during Big Bang Nucleosynthesis (BBN) at $T \sim \text{MeV}$ do not violate the constraint on the effective number of neutrino species, $N_{\text{eff}} = 2.85 \pm 0.28$ [135]. The reason is that, by the time of BBN, the dark sector has been sufficiently diluted by entropy production in the SM sector, which occurs when heavy SM particles disappear from the primordial plasma.

Structure Formation. Some of the strongest constraints on keV-scale DM candidates are based on their potential impact on structure formation as observed using Lyman- α data [83, 112, 114, 117–119, 136–138] and counts of galaxies [115] and dwarf galaxies [114, 119]. Albeit suffering from systematic uncertainties that are difficult to control [116, 139], these observations are sensitive to the suppression of structure at small ($\leq Mpc$) scales caused by DM particles whose kinetic energy is not completely negligible yet when structure formation begins. For DM with an initially thermal momentum spectrum, a lower mass bound of $\gtrsim 4.65\,{\rm keV}$ at 95% CL has been quoted [118], while for sterile neutrinos produced through oscillations, the bound is significantly stronger [114, 118] and appears to be in conflict with attempts to explain the $3.5 \,\mathrm{keV}$ line in such scenarios.

In our model of annihilating DM, the initial momentum spectrum of χ depends on the DM production mechanism. For freeze-in via misalignment, it is very cold and therefore consistent with constraints. For UV freeze-

- G. Arcadi, M. Dutra, P. Ghosh, M. Lindner, Y. Mambrini, M. Pierre, S. Profumo, and F. S. Queiroz, *The Waning of the WIMP? A Review of Models, Searches, and Constraints*, arXiv:1703.07364.
- [2] M. Duerr, F. Kahlhoefer, K. Schmidt-Hoberg, T. Schwetz, and S. Vogl, How to save the WIMP: global analysis of a dark matter model with two s-channel mediators, arXiv:1606.07609.
- [3] N. Bernal, M. Heikinheimo, T. Tenkanen, K. Tuominen, and V. Vaskonen, *The Dawn of FIMP Dark Matter: A Review of Models and Constraints*, *Int. J. Mod. Phys.* A32 (2017), no. 27 1730023, [arXiv:1706.07442].
- [4] K. N. Abazajian, Detection of Dark Matter Decay in the X-ray, arXiv:0903.2040.
- [5] S. Horiuchi, P. J. Humphrey, J. Onorbe, K. N. Abazajian, M. Kaplinghat, and S. Garrison-Kimmel, Sterile neutrino dark matter bounds from galaxies of the Local Group, Phys. Rev. D89 (2014), no. 2 025017, [arXiv:1311.0282].
- [6] A. Boyarsky, A. Neronov, O. Ruchayskiy, and M. Shaposhnikov, Constraints on sterile neutrino as a dark matter candidate from the diffuse x-ray

in through the ϕ -photon coupling and for low temperature freeze-in, it is slightly harder than thermal because the freeze-in rate is biased towards higher energies. However, since the dark and visible sectors decouple at $T~\gtrsim~100\,{\rm GeV},$ the effective temperature of the dark sector is reduced by an entropy dilution factor $[g_*(100 \,{\rm GeV})/g_*(1 \,{\rm eV})]^{1/3} \simeq 2.9$ compared to the photon temperature, improving the situation. For χ production via $\phi \rightarrow \bar{\chi}\chi$, each DM particles receives only half the energy of the parent particle, reducing the DM temperature by another factor of two. For UV freeze-in there is moreover the possibility that the dark sector cools via self-interactions, $\phi\phi \to 4\phi$, mediated by the same quartic coupling $\frac{\lambda}{4!}\phi^4$ that enabled thermal corrections to m_{ϕ} . The corresponding increase in ϕ number density can be compensated by an appropriate adjustment of Λ , which controls the initial freeze-in. For $m_{\phi} \sim 7 \,\mathrm{keV}$, choosing $\lambda \sim 10^{-3}$ boosts the rate of $\phi \phi \to 4 \phi$ above the Hubble rate at $m_{\phi} \lesssim T \lesssim 100 \,\mathrm{keV}$. We have checked that the inverse process $4\phi \rightarrow \phi\phi$ never dominates over $\phi\phi \rightarrow 4\phi$, even when the dark sector turns non-relativistic.

Acknowledgments. We are grateful to Kenny Ng for providing the astrophysical J-factor underlying the NuSTAR limit in fig. 2. Moreover, we have greatly benefited from discussions with Andrew Long, Alexander Merle, Lian-Tao Wang, Neal Weiner, and Felix Yu. The authors have received funding from the German Research Foundation (DFG) under Grant Nos. EXC-1098, KO 4820/1–1, FOR 2239 and GRK 1581, and from the European Research Council (ERC) under the European Union's Horizon 2020 research and innovation programme (grant agreement No. 637506, " ν Directions"). JL acknowledges support by Oehme Fellowship.

background, Mon. Not. Roy. Astron. Soc. **370** (2006) 213-218, [astro-ph/0512509].

- [7] K. N. Abazajian, M. Markevitch, S. M. Koushiappas, and R. C. Hickox, *Limits on the Radiative Decay of Sterile Neutrino Dark Matter from the Unresolved Cosmic and Soft X-ray Backgrounds*, *Phys. Rev.* D75 (2007) 063511, [astro-ph/0611144].
- [8] E. Bulbul, M. Markevitch, A. Foster, R. K. Smith, M. Loewenstein, and S. W. Randall, *Detection of An* Unidentified Emission Line in the Stacked X-ray spectrum of Galaxy Clusters, Astrophys. J. 789 (2014) 13, [arXiv:1402.2301].
- [9] N. Sekiya, N. Y. Yamasaki, and K. Mitsuda, A Search for a keV Signature of Radiatively Decaying Dark Matter with Suzaku XIS Observations of the X-ray Diffuse Background, Publ. Astron. Soc. Jap. (2015) [arXiv:1504.02826].
- [10] T. E. Jeltema and S. Profumo, Dark matter searches going bananas: the contribution of Potassium (and Chlorine) to the 3.5 keV line, arXiv:1408.1699.
- [11] A. Boyarsky, J. Franse, D. Iakubovskyi, and O. Ruchayskiy, Comment on the paper "Dark matter searches going bananas: the contribution of Potassium

(and Chlorine) to the 3.5 keV line" by T. Jeltema and S. Profumo, arXiv:1408.4388.

- [12] E. Bulbul, M. Markevitch, A. R. Foster, R. K. Smith, M. Loewenstein, et al., Comment on "Dark matter searches going bananas: the contribution of Potassium (and Chlorine) to the 3.5 keV line", arXiv:1409.4143.
- [13] T. Jeltema and S. Profumo, Reply to Two Comments on "Dark matter searches going bananas the contribution of Potassium (and Chlorine) to the 3.5 keV line", arXiv:1411.1759.
- [14] J. M. Cline and A. R. Frey, Consistency of dark matter interpretations of the 3.5 keV x-ray line, Phys. Rev. D90 (2014), no. 12 123537, [arXiv:1410.7766].
- [15] A. Boyarsky, O. Ruchayskiy, D. Iakubovskyi, and J. Franse, Unidentified Line in X-Ray Spectra of the Andromeda Galaxy and Perseus Galaxy Cluster, Phys. Rev. Lett. 113 (2014) 251301, [arXiv:1402.4119].
- [16] S. Riemer-Sorensen, Questioning a 3.5 keV dark matter emission line, arXiv:1405.7943.
- [17] A. Boyarsky, J. Franse, D. Iakubovskyi, and O. Ruchayskiy, *Checking the dark matter origin of* 3.53 keV line with the Milky Way center, arXiv:1408.2503.
- [18] D. Malyshev, A. Neronov, and D. Eckert, Constraints on 3.55 keV line emission from stacked observations of dwarf spheroidal galaxies, Phys. Rev. D90 (2014) 103506, [arXiv:1408.3531].
- [19] M. R. Lovell, G. Bertone, A. Boyarsky, A. Jenkins, and O. Ruchayskiy, *Decaying dark matter: the case for* a deep X-ray observation of Draco, arXiv:1411.0311.
- [20] E. Carlson, T. Jeltema, and S. Profumo, Where do the 3.5 keV photons come from? A morphological study of the Galactic Center and of Perseus, arXiv:1411.1758.
- [21] T. Tamura, R. Iizuka, Y. Maeda, K. Mitsuda, and N. Y. Yamasaki, An X-ray Spectroscopic Search for Dark Matter in the Perseus Cluster with Suzaku, Publ. Astron. Soc. Jap. 67 (2015) 23, [arXiv:1412.1869].
- [22] D. Iakubovskyi, E. Bulbul, A. R. Foster, D. Savchenko, and V. Sadova, Testing the origin of 3.55 keV line in individual galaxy clusters observed with XMM-Newton, arXiv:1508.05186.
- [23] D. Iakubovskyi, Checking Potassium origin of new emission line at 3.5 keV with K XIX line complex at 3.7 keV, arXiv:1507.02857.
- [24] D. Iakubovskyi, Observation of the new line at 3.55 keV in X-ray spectra of galaxies and galaxy clusters, arXiv:1510.00358.
- [25] D. Savchenko and D. Iakubovskyi, Identification of the 3.55 keV emission line candidate objects across the sky, arXiv:1511.02698.
- [26] T. E. Jeltema and S. Profumo, Deep XMM Observations of Draco rule out a dark matter decay origin for the 3.5 keV line, arXiv:1512.01239.
- [27] O. Ruchayskiy, A. Boyarsky, D. Iakubovskyi, E. Bulbul, D. Eckert, J. Franse, D. Malyshev, M. Markevitch, and A. Neronov, Searching for decaying dark matter in deep XMM-Newton observation of the Draco dwarf spheroidal, arXiv:1512.07217.
- [28] M. H. Chan, Can decaying sterile neutrinos account for all dark matter?, Astrophys. Space Sci. 361 (2016), no. 4 116, [arXiv:1602.08168].
- [29] J. Franse et al., Radial Profile of the 3.55 keV line out to R_{200} in the Perseus Cluster, arXiv:1604.01759.

- [30] E. Bulbul, M. Markevitch, A. Foster, E. Miller, M. Bautz, M. Loewenstein, S. W. Randall, and R. K. Smith, Searching for the 3.5 keV Line in the Stacked Suzaku Observations of Galaxy Clusters, arXiv:1605.02034.
- [31] F. Hofmann, J. S. Sanders, K. Nandra, N. Clerc, and M. Gaspari, 7.1 keV sterile neutrino constraints from X-ray observations of 33 clusters of galaxies with Chandra ACIS, arXiv:1606.04091.
- [32] J. P. Conlon, F. Day, N. Jennings, S. Krippendorf, and M. Rummel, Consistency of Hitomi, XMM-Newton and Chandra 3.5 keV data from Perseus, arXiv:1608.01684.
- [33] C. Shah, S. Dobrodey, S. Bernitt, R. Steinbrügge, J. R. C. López-Urrutia, L. Gu, and J. Kaastra, Laboratory measurements compellingly support charge-exchange mechanism for the 'dark matter' ~3.5 keV X-ray line, arXiv:1608.04751.
- [34] K. Abazajian, G. M. Fuller, and W. H. Tucker, Direct detection of warm dark matter in the X-ray, Astrophys. J. 562 (2001) 593-604, [astro-ph/0106002].
- [35] P. Ko, Z. kang, T. Li, and Y. Liu, Natural X-ray Lines from the Low Scale Supersymmetry Breaking, arXiv:1403.7742.
- [36] F. S. Queiroz and K. Shinha, The Poker Face of the Majoron Dark Matter Model: LUX to keV Line, arXiv:1404.1400.
- [37] K. Babu and R. N. Mohapatra, 7 keV Scalar Dark Matter and the Anomalous Galactic X-ray Spectrum, arXiv:1404.2220.
- [38] F. Bezrukov and D. Gorbunov, Relic Gravity Waves and 7 keV Dark Matter from a GeV scale inflaton, arXiv:1403.4638.
- [39] H. M. Lee, Magnetic dark matter for the X-ray line at 3.55 keV, arXiv:1404.5446.
- [40] S. Chakraborty, D. K. Ghosh, and S. Roy, 7 keV Sterile neutrino dark matter in U(1)_R- lepton number model, JHEP 10 (2014) 146, [arXiv:1405.6967].
- [41] H. Ishida and H. Okada, 3.55 keV X-ray Line Interpretation in Radiative Neutrino Model, arXiv:1406.5808.
- [42] C.-Q. Geng, D. Huang, and L.-H. Tsai, X-ray Line from the Dark Transition Electric Dipole, arXiv:1406.6481.
- [43] N. Haba, H. Ishida, and R. Takahashi, ν_R dark matter-philic Higgs for 3.5 keV X-ray signal, arXiv:1407.6827.
- [44] J. M. Cline and A. R. Frey, Nonabelian dark matter models for 3.5 keV X-rays, arXiv:1408.0233.
- [45] K. Hamaguchi, M. Ibe, T. T. Yanagida, and N. Yokozaki, *Testing the Minimal Direct Gauge Mediation at the LHC*, arXiv:1403.1398.
- [46] K. Nakayama, F. Takahashi, and T. T. Yanagida, Anomaly-free flavor models for Nambu-Goldstone bosons and the 3.5 keV X-ray line signal, Phys.Lett. B734 (2014) 178–182, [arXiv:1403.7390].
- [47] P. D. Alvarez, J. P. Conlon, F. V. Day, M. C. D. Marsh, and M. Rummel, Observational consistency and future predictions for a 3.5 keV ALP to photon line, arXiv:1410.1867.
- [48] Z. Kang, FImP Miracle of Sterile Neutrino Dark Matter by Scale Invariance, arXiv:1411.2773.
- [49] A. Biswas, D. Majumdar, and P. Roy, Nonthermal Two Component Dark Matter Model for Fermi-LAT γ-ray

excess and 3.55 keV X-ray Line, arXiv:1501.02666.

- [50] A. Berlin, A. DiFranzo, and D. Hooper, A 3.55 keV Line from Exciting Dark Matter without a Hidden Sector, arXiv:1501.03496.
- [51] S. B. Roland, B. Shakya, and J. D. Wells, PeV Neutrinos and a 3.5 keV X-Ray Line from a PeV Scale Supersymmetric Neutrino Sector, arXiv:1506.08195.
- [52] D. Borah, A. Dasgupta, and S. Patra, Common Origin of 3.55 keV X-ray line and Gauge Coupling Unification with Left-Right Dark Matter, arXiv:1604.01929.
- [53] H. Ishida, K. S. Jeong, and F. Takahashi, 7 keV sterile neutrino dark matter from split flavor mechanism, arXiv:1402.5837.
- [54] D. P. Finkbeiner and N. Weiner, An X-Ray Line from eXciting Dark Matter, arXiv:1402.6671.
- [55] T. Higaki, K. S. Jeong, and F. Takahashi, The 7 keV axion dark matter and the X-ray line signal, Phys. Lett. B733 (2014) 25–31, [arXiv:1402.6965].
- [56] J. Jaeckel, J. Redondo, and A. Ringwald, A 3.55 keV hint for decaying axion-like particle dark matter, arXiv:1402.7335.
- [57] R. Krall, M. Reece, and T. Roxlo, Effective field theory and keV lines from dark matter, arXiv:1403.1240.
- [58] K. Nakayama, F. Takahashi, and T. T. Yanagida, The 3.5 keV X-ray line signal from decaying moduli with low cutoff scale, arXiv:1403.1733.
- [59] K. Kong, J.-C. Park, and S. C. Park, X-ray line signal from 7 keV axino dark matter decay, arXiv:1403.1536.
- [60] M. Frandsen, F. Sannino, I. M. Shoemaker, and O. Svendsen, X-ray Lines from Dark Matter: The Good, The Bad, and The Unlikely, arXiv:1403.1570.
- [61] K.-Y. Choi and O. Seto, X-ray line signal from decaying axino warm dark matter, arXiv:1403.1782.
- [62] M. Cicoli, J. P. Conlon, M. C. D. Marsh, and M. Rummel, A 3.55 keV Photon Line and its Morphology from a 3.55 keV ALP Line, arXiv:1403.2370.
- [63] C. E. Aisati, T. Hambye, and T. Scarna, Can a millicharged dark matter particle emit an observable gamma-ray line?, arXiv:1403.1280.
- [64] H. M. Lee, S. C. Park, and W.-I. Park, *Cluster X-ray line at* 3.5 keV from axion-like dark matter, *Eur. Phys. J.* C74 (2014) 3062, [arXiv:1403.0865].
- [65] C. Kolda and J. Unwin, X-ray lines from R-parity violating decays of keV sparticles, arXiv:1403.5580.
- [66] N. E. Bomark and L. Roszkowski, The 3.5 keV X-ray line from decaying gravitino dark matter, arXiv:1403.6503.
- [67] S. P. Liew, Axino dark matter in light of an anomalous X-ray line, arXiv:1403.6621.
- [68] R. Allahverdi, B. Dutta, and Y. Gao, keV Photon Emission from Light Nonthermal Dark Matter, arXiv:1403.5717.
- [69] S. Demidov and D. Gorbunov, SUSY in the sky or keV signature of sub-GeV gravitino dark matter, arXiv: 1404.1339.
- [70] E. Dudas, L. Heurtier, and Y. Mambrini, Generating X-ray lines from annihilating dark matter, arXiv:1404.1927.
- [71] J. M. Cline, Y. Farzan, Z. Liu, G. D. Moore, and W. Xue, 3.5 keV X-rays as the "21 cm line" of dark atoms, and a link to light sterile neutrinos, arXiv:1404.3729.
- [72] J. P. Conlon and F. V. Day, 3.55 keV photon lines

from axion to photon conversion in the Milky Way and M31, arXiv:1404.7741.

- [73] J. P. Conlon and A. J. Powell, A 3.55 keV line from DM → a → γ: predictions for cool-core and non-cool-core clusters, arXiv:1406.5518.
- [74] C.-W. Chiang and T. Yamada, 3.5-keV X-ray line from nearly-degenerate WIMP dark matter decays, arXiv:1407.0460.
- [75] A. Falkowski, Y. Hochberg, and J. T. Ruderman, Displaced Vertices from X-ray Lines, arXiv:1409.2872.
- [76] K. Cheung, W.-C. Huang, and Y.-L. S. Tsai, Non-abelian Dark Matter Solutions for Galactic Gamma-ray Excess and Perseus 3.5 keV X-ray Line, arXiv:1411.2619.
- [77] P. Agrawal, Z. Chacko, C. Kilic, and C. B. Verhaaren, A Couplet from Flavored Dark Matter, arXiv:1503.03057.
- [78] H. M. Lee, C. B. Park, and M. Park, Supersymmetric Higgs-portal and X-ray lines, Phys. Lett. B744 (2015) 218-224, [arXiv:1501.05479].
- [79] M. Heikinheimo, T. Tenkanen, K. Tuominen, and V. Vaskonen, Observational Constraints on Decoupled Hidden Sectors, Phys. Rev. D94 (2016), no. 6 063506, [arXiv:1604.02401].
- [80] C. A. Argüelles, V. Brdar, and J. Kopp, Production of keV Sterile Neutrinos in Supernovae: New Constraints and Gamma Ray Observables, arXiv:1605.00654.
- [81] C. Cosme, J. G. Rosa, and O. Bertolami, Scalar field dark matter with spontaneous symmetry breaking and the 3.5 keV line, arXiv:1709.09674.
- [82] J. Heeck and D. Teresi, Cold keV dark matter from decays and scatterings, Phys. Rev. D96 (2017), no. 3 035018, [arXiv:1706.09909].
- [83] K. J. Bae, A. Kamada, S. P. Liew, and K. Yanagi, Colder Freeze-in Axinos Decaying into Photons, arXiv:1707.02077.
- [84] S. Boulebnane, J. Heeck, A. Nguyen, and D. Teresi, Cold light dark matter in extended seesaw models, arXiv:1709.07283.
- [85] Hitomi Collaboration, F. A. Aharonian et al., *Hitomi* constraints on the 3.5 keV line in the Perseus galaxy cluster, Astrophys. J. 837 (2017), no. 1 L15, [arXiv:1607.07420].
- [86] W. J. Marciano, C. Zhang, and S. Willenbrock, *Higgs Decay to Two Photons*, *Phys. Rev.* D85 (2012) 013002, [arXiv:1109.5304].
- [87] N. Arkani-Hamed and N. Weiner, LHC Signals for a SuperUnified Theory of Dark Matter, JHEP 12 (2008) 104, [arXiv:0810.0714].
- [88] M. Baumgart, C. Cheung, J. T. Ruderman, L.-T. Wang, and I. Yavin, Non-Abelian Dark Sectors and Their Collider Signatures, JHEP 04 (2009) 014, [arXiv:0901.0283].
- [89] C. Cheung, J. T. Ruderman, L.-T. Wang, and I. Yavin, *Kinetic Mixing as the Origin of Light Dark Scales*, *Phys. Rev.* D80 (2009) 035008, [arXiv:0902.3246].
- [90] X. Chu, S. Kulkarni, and P. Salati, Dark matter indirect signals with long-lived mediators, JCAP 1711 (2017), no. 11 023, [arXiv:1706.08543].
- [91] K. Perez, K. C. Y. Ng, J. F. Beacom, C. Hersh, S. Horiuchi, and R. Krivonos, Almost closing the νMSM sterile neutrino dark matter window with NuSTAR, Phys. Rev. D95 (2017), no. 12 123002,

[arXiv:1609.00667].

- [92] S. Tremaine and J. E. Gunn, Dynamical Role of Light Neutral Leptons in Cosmology, Phys. Rev. Lett. 42 (1979) 407–410.
- [93] D. Iakubovskyi, Constraining properties of dark matter particles using astrophysical data. PhD thesis, Leiden University, February, 2013.
- [94] Red Star Belgrade is a multi-sport club from Belgrade being most famous for its football section that won the Champions League in the 1990/1991 season.
- [95] M. Lisanti, L. E. Strigari, J. G. Wacker, and R. H. Wechsler, *The Dark Matter at the End of the Galaxy*, *Phys. Rev.* D83 (2011) 023519, [arXiv:1010.4300].
- [96] F. Ferrer and D. R. Hunter, The impact of the phase-space density on the indirect detection of dark matter, JCAP 1309 (2013) 005, [arXiv:1306.6586].
- [97] D. Hooper and P. D. Serpico, Angular Signatures of Dark Matter in the Diffuse Gamma Ray Spectrum, JCAP 0706 (2007) 013, [astro-ph/0702328].
- [98] J. Kopp, J. Liu, and X.-P. Wang, Boosted Dark Matter in IceCube and at the Galactic Center, JHEP 04 (2015) 105, [arXiv:1503.02669].
- [99] L. Bergstrom, J. Edsjo, and P. Ullio, Spectral gamma-ray signatures of cosmological dark matter annihilation, Phys. Rev. Lett. 87 (2001) 251301, [astro-ph/0105048].
- [100] J. E. Taylor and J. Silk, The Clumpiness of cold dark matter: Implications for the annihilation signal, Mon. Not. Roy. Astron. Soc. 339 (2003) 505, [astro-ph/0207299].
- [101] K. N. Abazajian, Sterile neutrinos in cosmology, arXiv:1705.01837.
- [102] N. Cappelluti, E. Bulbul, A. Foster, P. Natarajan, M. C. Urry, M. W. Bautz, F. Civano, E. Miller, and R. K. Smith, Searching for the 3.5 keV Line in the Deep Fields with Chandra: the 10 Ms observations, arXiv:1701.07932.
- [103] E. Figueroa-Feliciano et al., Science with Micro-X: the TES microcalorimeter x-ray imaging rocket, Proc. SPIE 6266 (2006). see also http://space.mit.edu/micro-x.
- [104] S. Clark, JAXA, NASA approve replacement for failed Hitomi astronomy satellite, Space Flight Now (July 6, 2017). available from https://spaceflightnow.com/2017/07/06/jaxa-nasaapprove-replacement-for-failed-hitomi-astronomysatellite/.
- [105] S. Dodelson and L. M. Widrow, *Sterile-neutrinos as dark matter*, *Phys. Rev. Lett.* **72** (1994) 17–20, [hep-ph/9303287].
- [106] X.-D. Shi and G. M. Fuller, A New dark matter candidate: Nonthermal sterile neutrinos, Phys. Rev. Lett. 82 (1999) 2832-2835, [astro-ph/9810076].
- [107] L. J. Hall, K. Jedamzik, J. March-Russell, and S. M. West, Freeze-In Production of FIMP Dark Matter, JHEP 03 (2010) 080, [arXiv:0911.1120].
- [108] M. Klasen and C. E. Yaguna, Warm and cold fermionic dark matter via freeze-in, JCAP 1311 (2013) 039, [arXiv:1309.2777].
- [109] A. Merle, V. Niro, and D. Schmidt, New Production Mechanism for keV Sterile Neutrino Dark Matter by Decays of Frozen-In Scalars, JCAP 1403 (2014) 028, [arXiv:1306.3996].
- [110] A. Adulpravitchai and M. A. Schmidt, A Fresh Look at

keV Sterile Neutrino Dark Matter from Frozen-In Scalars, JHEP **01** (2015) 006, [arXiv:1409.4330].

- [111] J. König, A. Merle, and M. Totzauer, keV Sterile Neutrino Dark Matter from Singlet Scalar Decays: The Most General Case, JCAP 1611 (2016), no. 11 038, [arXiv:1609.01289].
- [112] M. Viel, G. D. Becker, J. S. Bolton, and M. G. Haehnelt, Warm dark matter as a solution to the small scale crisis: New constraints from high redshift Lyman-α forest data, Phys. Rev. D88 (2013) 043502, [arXiv:1306.2314].
- [113] A. Merle, A. Schneider, and M. Totzauer, Dodelson-Widrow Production of Sterile Neutrino Dark Matter with Non-Trivial Initial Abundance, JCAP 1604 (2016), no. 04 003, [arXiv:1512.05369].
- [114] A. Schneider, Astrophysical constraints on resonantly produced sterile neutrino dark matter, JCAP 1604 (2016), no. 04 059, [arXiv:1601.07553].
- [115] N. Menci, A. Merle, M. Totzauer, A. Schneider, A. Grazian, M. Castellano, and N. G. Sanchez, Fundamental physics with the Hubble Frontier Fields: constraining Dark Matter models with the abundance of extremely faint and distant galaxies, arXiv:1701.01339.
- [116] J. F. Cherry and S. Horiuchi, Closing in on Resonantly Produced Sterile Neutrino Dark Matter, arXiv:1701.07874.
- [117] V. Iršič et al., New Constraints on the free-streaming of warm dark matter from intermediate and small scale Lyman-α forest data, arXiv:1702.01764.
- [118] C. Yèche, N. Palanque-Delabrouille, J. Baur, and H. du Mas des Bourboux, Constraints on neutrino masses from Lyman-alpha forest power spectrum with BOSS and XQ-100, JCAP 1706 (2017), no. 06 047, [arXiv:1702.03314].
- [119] R. Murgia, A. Merle, M. Viel, M. Totzauer, and A. Schneider, "Non-cold" dark matter at small scales: a general approach, arXiv:1704.07838.
- [120] R. S. L. Hansen and S. Vogl, Thermalizing sterile neutrino dark matter, arXiv:1706.02707.
- [121] E. W. Kolb and M. S. Turner, The Early Universe, .
- [122] P. Gondolo and G. Gelmini, Cosmic abundances of stable particles: improved analysis., Nuclear Physics B 360 (Aug., 1991) 145–179.
- [123] J. Edsjo and P. Gondolo, Neutralino relic density including coannihilations, Phys. Rev. D56 (1997) 1879–1894, [hep-ph/9704361].
- [124] F. Elahi, C. Kolda, and J. Unwin, UltraViolet Freeze-in, JHEP 03 (2015) 048, [arXiv:1410.6157].
- [125] L. Dolan and R. Jackiw, Symmetry Behavior at Finite Temperature, Phys. Rev. D9 (1974) 3320–3341.
- [126] Planck Collaboration, P. A. R. Ade et al., Planck 2015 results. XIII. Cosmological parameters, arXiv:1502.01589.
- [127] D. Cadamuro, S. Hannestad, G. Raffelt, and J. Redondo, Cosmological bounds on sub-MeV mass axions, JCAP 1102 (2011) 003, [arXiv:1011.3694].
- [128] D. Cadamuro and J. Redondo, Cosmological bounds on pseudo Nambu-Goldstone bosons, JCAP 1202 (2012) 032, [arXiv:1110.2895].
- [129] D. Cadamuro, Cosmological limits on axions and axion-like particles. PhD thesis, Munich U., 2012. arXiv:1210.3196.
- [130] G. G. Raffelt, Astrophysical Axion Bounds Diminished

by Screening Effects, Phys. Rev. D33 (1986) 897.

- [131] G. G. Raffelt and D. S. P. Dearborn, Bounds on Hadronic Axions From Stellar Evolution, Phys. Rev. D36 (1987) 2211.
- [132] J. Preskill, M. B. Wise, and F. Wilczek, Cosmology of the Invisible Axion, Phys. Lett. **120B** (1983) 127–132.
- [133] A. E. Nelson and J. Scholtz, Dark Light, Dark Matter and the Misalignment Mechanism, Phys. Rev. D84 (2011) 103501, [arXiv:1105.2812].
- [134] P. Arias, D. Cadamuro, M. Goodsell, J. Jaeckel, J. Redondo, and A. Ringwald, WISPy Cold Dark Matter, JCAP **1206** (2012) 013, [arXiv:1201.5902].
- [135] R. H. Cyburt, B. D. Fields, K. A. Olive, and T.-H.
 Yeh, Big Bang Nucleosynthesis: 2015, Rev. Mod. Phys.
 88 (2016) 015004, [arXiv:1505.01076].
- [136] A. Merle and A. Schneider, Production of Sterile

Neutrino Dark Matter and the 3.5 keV line, arXiv:1409.6311.

- [137] J. Baur, N. Palanque-Delabrouille, C. Yèche, C. Magneville, and M. Viel, Lyman-alpha Forests cool Warm Dark Matter, in SDSS-IV Collaboration Meeting, July 20-23, 2015, 2015. arXiv:1512.01981.
- [138] K. J. Bae, A. Kamada, S. P. Liew, and K. Yanagi, Light Axinos from Freeze-in: production processes, phase space distributions, and Ly-α constraints, arXiv:1707.06418.
- [139] G. Kulkarni, J. F. Hennawi, J. Oñorbe, A. Rorai, and V. Springel, *Characterizing the Pressure Smoothing Scale of the Intergalactic Medium, Astrophys. J.* 812 (2015) 30, [arXiv:1504.00366].