Metastability of hard-core dynamics on bipartite graphs

Frank den Hollander*

Francesca R. Nardi[†]

Siamak Taati[‡]

September 24, 2018

Abstract

We study the metastable behaviour of a stochastic system of particles with hard-core interactions in a high-density regime. Particles sit on the vertices of a bipartite graph. New particles appear subject to a neighbourhood exclusion constraint, while existing particles disappear, all according to independent Poisson clocks. We consider the regime in which the appearance rates are much larger than the disappearance rates, and there is a slight imbalance between the appearance rates on the two parts of the graph. Starting from the configuration in which the weak part is covered with particles, the system takes a long time before it reaches the configuration in which the strong part is covered with particles. We obtain a sharp asymptotic estimate for the expected transition time, show that the transition time is asymptotically exponentially distributed, and identify the size and shape of the critical droplet representing the bottleneck for the crossover. For various types of bipartite graphs the computations are made explicit. Proofs rely on potential theory for reversible Markov chains, and on isoperimetric results. In a follow-up paper we will use our results to study the performance of random-access wireless networks.

Keywords: Interacting particle systems, bipartite graphs, potential theory, metastability, isoperimetric problems.

MSC2010: 60C05; 60K35; 60K37; 82C27.

Acknowledgment: The research in this paper was supported through ERC Advanced Grant 267356-VARIS and NWO Gravitation Grant 024.002.003-NETWORKS. The authors wish to thank A. van Enter for a helpful comment.

^{*}Mathematical Institute, Leiden University, Leiden, The Netherlands

[†]Department of Mathematics, University of Florence, Italy

[‡]Department of Mathematics, University of British Columbia, Vancouver, Canada

1	Introduction and main results 3 1.1 Background 3 1.2 Model 4 1.3 Three metastability theorems 6
2	Reversible Markov chains82.1 Connection with electric networks92.2 Sharp bounds for effective resistance102.3 Rough estimates for effective resistance112.4 Rough estimates for voltage11
3	Metastability in reversible Markov chains123.1A characterisation of metastability123.2Mean escape time and transition duration133.3Exponential law for escape times143.4Asymptotics for tail probabilities143.5Sharp asymptotics for effective resistance153.6Passage through the bottleneck16
4	Hard-core dynamics on bipartite graphs 17 4.1 Preparatory observations
5	Further preparation for sophisticated examples245.1Ordering and correlations245.2Paths and progressions255.3Absence of traps265.4Critical gate and progressions265.5Optimal paths close to the bottleneck27
6	Proof of the three metastability theorems286.1Mean crossover time: order of magnitude286.2Exponential law for crossover time286.3Critical gate28
7	Sophisticated examples: the isoperimetric problem297.1Reduction to edge isoperimetry297.1.1Even torus297.2Reduction to vertex isoperimetry317.2.1Doubled torus317.2.2Hypercube33
8	Sophisticated examples: key results338.1Hard-core on an even torus338.2Widom-Rowlinson on a torus348.3Graph girth and crossover time368.4Hard-core and Widom-Rowlinson on a hypercube37
A	Proofs38A.1Nash-Williams inequality38A.2Effective resistance versus critical resistance38A.3Estimates on voltage38A.4Characterisation of transience39A.5Mean escape time40A.6Rapid transition41A.7Renewal arguments41A.8Critical gate43A.9Critical resistance of standard paths45A.10No-trap condition via ordering46A.11Passing the bottleneck47A.12Identification of critical gate49A.13Isoperimetric problems50A.14Calculation of the critical size52

1 Introduction and main results

1.1 Background

A metastable state in a physical system is a quasi-equilibrium that persists on a short time scale but relaxes to an equilibrium on a long time scale, called a *stable state*. Such behaviour often shows up when the system resides in the vicinity of a configuration where its energy has a local minimum and is subjected to a small noise: in the short run the noise is unlikely to have a significant impact on the system, whereas in the long run the noise pulls the system away from the local minimum and triggers a rapid transition towards a global minimum. When and how this transition occurs depends on the depths of the energy valley around the metastable state and the shape of the bottleneck separating the metastable state from the stable state, called the set of *critical droplets*.

Metastability for interacting particle systems on *lattices* has been studied intensively in the past three decades. Representative papers — dealing with Glauber, Kawasaki and parallel dynamics (= probabilistic cellular automata) at low temperature — are [15], [42], [36], [3], [33], [14], [16], [31], [25], [13], [19], [4]. Various different approaches to metastability have been proposed, including:

- (I) The path-wise approach, summarised in the monograph by Olivieri and Vares [43], and further developed in [40], [17], [18], [23], [41], [24].
- (II) The *potential-theoretic approach*, initiated in [9], [10], [11] and summarised in the monograph by Bovier and den Hollander [12].

Recently, there has been interest in metastability for interacting particle systems on *graphs*, which is much more challenging because of lack of periodicity. See Dommers [20], Jovanovski [34], Dommers, den Hollander, Jovanovski and Nardi [21], den Hollander and Jovanovski [30], for examples. In these papers the focus is on Ising spins subject to a Glauber spin-flip dynamics. Particularly challenging are cases where the graph is *random*, because the key quantities controlling the metastable crossover depend on the realisation of the graph.

In the present paper, we study the metastable behaviour of a stochastic system of particles with hard-core interactions in a high-density regime. Particles sit on the vertices of a bipartite graph. New particles appear subject to a neighbourhood exclusion constraint, while existing particles disappear, all according to independent Poisson clocks. We consider the regime in which the appearance rates are much larger than the disappearance rates, and there is a slight imbalance between the appearance rates on the two parts of the graph. Starting from the configuration in which the weak part is covered with particles (= metastable state), the system takes a long time before it reaches the configuration in which the strong part is covered with particles (= stable state).

We develop an approach for the hard-core model on general bipartite graphs that reduces the description of metastability to understanding the isoperimetric properties of the graph. The Widom-Rowlinson model on a given graph fits into our setting as the hard-core model on an associated bipartite graph we call the doubled graph. Exploiting the isoperimetric properties of the graph, we are able to obtain a sharp asymptotic estimate for the expected transition time, show that the transition time is asymptotically exponentially distributed, and identify the size and shape of the critical droplet. Interesting examples include the *even torus*, the *doubled torus*, the *tree-like graphs* and the *hypercube*. The isoperimetric problem we deal with is non-standard, but in some cases it can be reduced to certain standard edge/vertex isoperimetric problems. In the case of the even torus and the doubled torus, we derive complete information on the isoperimetric problem and hence obtain a complete description of metastability. In the case of the tree-like graphs and the hypercube our understanding of the isoperimetric problem is less complete, but we are still able to obtain some relevant information on metastability. Proofs rely on potential theory for reversible Markov chains and on isoperimetric inequalities. In a follow-up paper we will use our results to study the performance of *random-access wireless networks* (see also [48]). This application is our main motivation.

Earlier work on the same model [41] focused on the case where the appearance rates are *balanced*, and lead to results in the high-density regime for the transition time between the two *stable* configurations in probability, in expected value and in distribution for finite lattices. The general framework in [41] was also exploited to derive results for the balanced hard-core model on non-bipartite graphs (e.g. the triangular lattice) [47] and for the Widom-Rowlison model [46].

The remainder of the paper is organised as follows. In Section 1.2 we define the model. In Section 1.3 we state and discuss three metastability theorems. In Section 2 we recall the main ingredients

of potential theory for reversible Markov chains, including the Nash-Williams inequalities for estimating effective resistance. In Section 3 we develop a formulation of metastability for a parametrized family of reversible Markov chains in an asymptotic regime. In Sections 4–5 we apply the framework of Sections 2–3 to hard-core dynamics. In Section 6 we give the proof of the three metastability theorems of Section 1.3. Section 8 describes in more detail what is implied by these theorems in various concrete examples. Section 7 is devoted to the study of certain isoperimetric problems that arise in the identification of the critical droplet. Finally, Appendix A provides the proofs of various claims made in Sections 2–7. These are collected at the end in order to smoothen the presentation.

1.2 Model

We consider a system of particles living on a (finite, simple, undirected) connected graph G = (V(G), E(G)), where V(G) is the set of vertices and E(G) is the set of edges between them. We refer to vertices as sites. Each site of the graph can carry 0 or 1 particle, but we impose the constraint that two adjacent sites cannot carry particles simultaneously. A (valid) configuration of the model is thus an assignment $x: V(G) \to \{0, 1\}$ such that, for each pair of adjacent sites i, j, either $x_i = 0$ or $x_j = 0$. Alternatively, a valid configuration can be identified by an independent set of the graph, i.e., a subset $x \subseteq V(G)$ of sites having no edges between them. We will use these two representations interchangeably, and with some abuse of notation use the same symbol to denote the map $x: V(G) \to \{0, 1\}$ or the subset $x \subseteq V(G)$. The set of valid configurations is denoted by $\mathscr{X} \subseteq \{0, 1\}^{V(G)}$.

The configuration of the system evolves according to a continuous-time Markov chain. Particles appear or disappear independently at each site, at fixed rates depending on the site and subject to the exclusion constraint. Namely, each site k has two associated Poisson clocks ξ_k^{b} and ξ_k^{d} , signalling the (attempted) birth and death of particles:

- Birth: Clock ξ_k^{b} has rate $\lambda_k > 0$. Every time ξ_k^{b} ticks, an attempt is made to place a particle at site k. If one of the neighbours of site k carries a particle, or if there is already a particle at k, then the attempt fails.
- Death: Clock ξ_k^d has rate 1. Every time ξ_k^d ticks, an attempt is made to remove a particle from site k. If the site is already empty, then nothing is changed.

All the clocks are assumed to be independent.

The parameter λ_k is called the *activity* or *fugacity* at site k. We are interested in the asymptotic regime where $\lambda_k \gg 1$. It is easy to verify that the distribution

$$\pi(x) \triangleq \frac{1}{Z} \prod_{k \in x} \lambda_k, \tag{1.1}$$

(where Z is the appropriate normalising constant) is the unique (reversible) equilibrium distribution for this Markov chain. Note that when $\lambda_k \gg 1$, the distribution π is mostly concentrated at configurations that are close to maximal packing.

We prefer to develop our theory in the discrete-time setting. Therefore, we simulate the above continuous-time Markov chain by means of a single Poisson clock ξ with rate $\gamma \triangleq \sum_{k \in V(G)} (\lambda_k + 1)$ and a discrete-time Markov chain (independent of the clock) in the standard fashion. In this case, the discrete-time Markov chain becomes a Gibbs sampler for the distribution π : a transition of the discrete-time chain is made by first picking a random site I with distribution $(i \mapsto \frac{1+\lambda_i}{\gamma})$, and afterwards resampling the state of site I according to π conditioned on the rest of the current configuration, i.e., according to $(0 \mapsto \frac{1}{1+\lambda_I}, 1 \mapsto \frac{\lambda_I}{1+\lambda_I})$ if the current configuration has no particle in the neighbourhood of I, and $(0 \mapsto 1, 1 \mapsto 0)$ otherwise. More explicitly, the transition probability from a configuration x to a configuration $y \neq x$ (both in \mathscr{X}) is given by

$$K(x,y) = \begin{cases} \lambda_i / \gamma & \text{if } x_i = 0, \ y_i = 1, \ \text{and } x_{V(G) \setminus \{i\}} = y_{V(G) \setminus \{i\}}, \\ 1 / \gamma & \text{if } x_i = 1, \ y_i = 0, \ \text{and } x_{V(G) \setminus \{i\}} = y_{V(G) \setminus \{i\}}, \\ 0 & \text{otherwise.} \end{cases}$$
(1.2)

The probability K(x, x) is simply chosen so as to make K a stochastic matrix.

In summary, the discrete-time chain $(X(n))_{n\in\mathbb{N}}$ (where $\mathbb{N} \triangleq \{0, 1, 2, \ldots\}$) and the continuous-time chain $(\hat{X}(t))_{t\in[0,\infty)}$ are connected via the coupling $\hat{X}(t) \triangleq X(\xi([0,t]))$, where ξ is a Poisson process

with rate γ independent of $(X(n))_{n \in \mathbb{N}}$. If T is a stopping time for the discrete-time chain and \hat{T} is the corresponding stopping time for the continuous-time chain, then we have the relation $\mathbb{E}[T] = \gamma \mathbb{E}[\hat{T}]$.

The above process is the dynamic version of the hard-core gas model. Throughout this paper, we assume that the underlying graph is bipartite, i.e., the sites of the graph can be partitioned into two disjoint sets U and V in such a way that every edge of the graph has one endpoint in U and the other endpoint in V. In the sequel, we will assume that $\lambda_k = \lambda$ for all $k \in U$ and $\lambda_k = \overline{\lambda}$ for all $k \in V$, where $\lambda, \overline{\lambda} \in \mathbb{R}^+$. A simple example of a bipartite graph on which the hard-core dynamics exhibits very strong metastable behaviour is the complete bipartite graph (Fig. 4a) in which every site in U is connected by an edge to every site in V: starting from the configuration u with particles at every site in U, the system must first remove every single particle from U in order to be able to place a particle on V and eventually reach the configuration v with particles at every site in V. A more interesting example is an even torus graph $\mathbb{Z}_m \times \mathbb{Z}_n$ (m and n even) with nearest-neighbour edges, in which case U and V can be chosen, respectively, to be the sets of sites with even and odd coordinates (Fig. 1a). A further class of interesting examples arises from the two-species Widom-Rowlinson model, which has an equivalent representation in our setting.

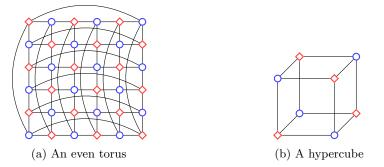


Figure 1: More examples of bipartite graphs.

The (dynamic) *Widom-Rowlinson* model (see e.g. Lebowitz and Gallavotti [37]) is similar. In this model there are two types of particles, red and blue. Again, each site of the graph can be occupied by at most one particle, which can be of either type, but the exclusion constraint acts between opposite types only: two particles of opposite colour cannot simultaneously sit on two neighbouring sites. The dynamics is governed by three families of independent Poisson clocks:

- Birth of red: Clock $\xi_k^{\rm rb}$ has rate $\lambda_r > 0$. Every time $\xi_k^{\rm rb}$ ticks, an attempt is made to place a red particle at site k. If one of the neighbours of site k carries a blue particle, or if there is already a particle on k, then the attempt fails.
- Birth of blue: Clock ξ_k^{bb} has rate $\lambda_b > 0$. Every time ξ_k^{bb} ticks, an attempt is made to place a blue particle at site k. If one of the neighbours of site k carries a red particle, or if there is already a particle on k, then the attempt fails.
- Death: Clock ξ_k^d has rate 1. Every time ξ_k^d ticks, an attempt is made to remove a particle from site k. If the site is already empty, then nothing is changed.

The Widom-Rowlinson model on a graph G = (V(G), E(G)) has a faithful representation in terms of the hard-core process on a bipartite graph $G^{[2]}$ obtained from G, which we call the *doubled* version of G (see Fig. 2). The graph $G^{[2]}$ has vertex set $V(G^{[2]}) \triangleq V(G) \times \{\mathbf{r}, \mathbf{b}\}$ with two parts $U^{[2]} \triangleq \{(k, \mathbf{r}): k \in V(G)\}$ and $V^{[2]} \triangleq \{(k, \mathbf{b}): k \in V(G)\}$, which are the coloured copies of V(G). There is an edge between a red site (i, \mathbf{r}) and a blue site (j, \mathbf{b}) if and only if either i = j or (i, j) is an edge in E(G) (Fig. 2). There are no edges between red sites nor between blue sites. The configurations of the Widom-Rowlinson model on G are in obvious one-to-one correspondence with the configurations of the hard-core model on $G^{[2]}$. Namely, a configuration x of the Widom-Rowlinson model corresponds to a configuration $x^{[2]}$ of the hard-core model on the doubled graph where $x_i = \mathbf{r}$ if and only if $x_{(i,\mathbf{r})} = \mathbf{1}$ and $x_i = \mathbf{b}$ if and only if $x_{(i,\mathbf{b})} = \mathbf{1}$. Furthermore, this correspondence is respected by the stochastic dynamics of the two models. So in short, studying the Widom-Rowlinson model on G amounts to studying the hard-core model on the doubled graph $G^{[2]}$.

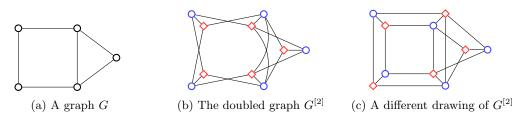


Figure 2: A graph and its doubled version.

1.3 Three metastability theorems

For the hard-core model on a bipartite graph (U, V, E), we write u for the configuration that has a particle at every site of U, and v for the configuration that has a particle at every site of V. For the activity parameters, we choose $\lambda_k = \lambda$ for $k \in U$ and $\lambda_k = \overline{\lambda}$ for $k \in V$, and we assume that

$$\bar{\lambda} = \varphi(\lambda) = \lambda^{1+\alpha+o(1)} \quad \text{as } \lambda \to \infty,$$
(1.3)

for some constant $0 < \alpha < 1$. In other words, the activities of the sites in V are slightly stronger than the sites in U. The symmetric scenario in which $\alpha = 0$ is treated in Nardi, Zocca and Borst [41]. In this paper, we focus on the case in which $|U| < (1 + \alpha) |V|$. This ensures that v has the largest stationary probability among all configurations. The opposite case can be treated similarly.

When $\lambda \to \infty$, we expect noticeable metastability when starting from u. Namely, although the configuration v takes up the overwhelmingly largest portion of the equilibrium probability mass, the process starting from u remains in the vicinity of u for a long time before the formation of a 'critical droplet' and the eventual transition to v. The choice $\lambda^{1+\alpha+o(1)}$ for $\varphi(\lambda)$ ensures that the size of the critical droplet is non-trivial (neither going to 0 nor to ∞ as $\lambda \to \infty$). With this choice, we may think of

$$H(x) \triangleq -|x_U| - (1+\alpha)|x_V| \tag{1.4}$$

(where $x_U \triangleq x \cap U$ and $x_V \triangleq x \cap V$) as an appropriate notion of *energy* or *height* of configuration x, although we should keep in mind that the probability $\pi(x)$ and the height H(x) are related only through the asymptotic equality $\pi(x) = \frac{1}{Z}\lambda^{-H(x)+o(1)}$. (In particular, note that the factor $\lambda^{o(1)}$ is allowed to go to ∞ as $\lambda \to \infty$.) This interpretation provides the connection with the usual setting of metastability on which the current paper is based. As it turns out, the factor $\lambda^{o(1)}$ does not alter the size or shape of the critical droplet, and only affects the transition time (see also Cirillo, Nardi and Sohier [18]).

On a typical transition path from u to v, the configurations near the bottleneck (i.e., those representing the critical droplet) solve a (non-standard) isoperimetric problem on the underlying bipartite graph. The isoperimetric cost of a set $A \subseteq V$ is defined as $\Delta(A) \triangleq |N(A)| - |A|$. The smallest possible isoperimetric cost for a set of cardinality s is denoted by $\Delta(s)$. A set that achieves this minimum is said to be isoperimetrically optimal. The isoperimetric problem associated with the graph (U, V, E) asks for the optimal values $\Delta(s)$ and the optimal sets. An isoperimetric numbering is a sequence a_1, a_2, \ldots, a_n of distinct elements in V such that for each $1 \leq i \leq n$, the set $A_i \triangleq \{a_1, a_2, \ldots, a_i\}$ is isoperimetrically optimal.

Our main results concern the hard-core model on a bipartite graph with the above choices of the relevant parameters, and rely on fairly general (though not necessarily easily verifiable) hypotheses regarding the isoperimetric properties of the underlying graph. These hypotheses are not the most general possible and can certainly be relaxed. Our goal is to show how they can be put to use in a few concrete examples: the torus $\mathbb{Z}_m \times \mathbb{Z}_n$ (where m and n are sufficiently large even numbers), the hypercube \mathbb{Z}_2^m , tree-like graphs and the doubled versions of these (see Fig. 1–2). In the case of the torus, where we have a rather complete understanding of the isoperimetric properties (via reduction to standard isoperimetric problems), we verify that all the required hypotheses are indeed satisfied. For the other examples, we are able to verify only some of the hypotheses, thereby obtaining only partial results. Complete descriptions remain contingent upon a better understanding of the corresponding isoperimetric problems.

Our first two theorems establish asymptotics for the mean and the distribution of the crossover time (i.e., the hitting time of v starting from u). Let s^* be the smallest positive integer maximising

 $g(s) \triangleq \Delta(s) - \alpha(s-1)$. We call s^* the *critical size*. Let \tilde{s} be the smallest integer larger than s^* such that $\Delta(\tilde{s}) \leq \alpha \tilde{s}$. We call \tilde{s} the *resettling size*. The required hypotheses for these two theorems are the following:

H0
$$|U| < (1+\alpha)|V|$$

H1 There exists an isoperimetric numbering of length at least \tilde{s} .

H2 For every $a \in V$, there exists an isoperimetric numbering of length at least \tilde{s} starting with a.

Clearly (H2) implies (H1). In fact, the following theorems require the stronger hypothesis (H2) but we have stated (H1) for future reference. The existence of the resettling size is ensured by hypothesis (H0). Let $\hat{T}_v \triangleq \{t \ge 0 : X(t) = v\}$ be the first hitting time of configuration v.

Theorem 1.1 (Mean crossover time: order of magnitude). Suppose that conditions (H0) and (H2) are satisfied. Then

$$\mathbb{E}_{u}[\hat{T}_{v}] \asymp \frac{\lambda^{\Delta(s^{*})+s^{*}-1}}{\bar{\lambda}^{s^{*}-1}} = \lambda^{\Delta(s^{*})-\alpha(s^{*}-1)+o(1)} \qquad as \ \lambda \to \infty,$$
(1.5)

where $f(\lambda) \asymp g(\lambda)$ means that f = O(g) and g = O(f) as $\lambda \to \infty$.

Theorem 1.2 (Exponential law for crossover time). Suppose that conditions (H0) and (H2) are satisfied. Then

$$\lim_{\lambda \to \infty} \mathbb{P}_u \left(\frac{\hat{T}_v}{\mathbb{E}_u[\hat{T}_v]} > t \right) = e^{-t} \qquad uniformly \ in \ t \in \mathbb{R}^+.$$
(1.6)

For the next theorem, we need a few extra definitions and hypotheses. Note that Theorem 1.1 provides only the order of magnitude of the mean crossover time $\mathbb{E}_u[\hat{T}_v]$ as $\lambda \to \infty$. A more accurate asymptotics (the pre-factor) requires a more detailed description of the bottleneck (the critical droplets), which in turn requires a better understanding of the isoperimetric properties of the underlying graph. More specifically, we need an understanding of the evolution of the set of occupied sites in V during the crossover from u to v. We call a sequence of sets $A_0, A_1, \ldots, A_n \subseteq V$ a progression from A_0 to A_n if $|A_i \triangle A_{i+1}| = 1$ for each $0 \le i < n$. A progression A_0, A_1, \ldots, A_n is isoperimetric if A_i is isoperimetrically optimal for each $0 \le i \le n$. An α -bounded progression is a progression A_0, A_1, \ldots, A_n such that $\Delta(A_i) - \alpha |A_i| \le \Delta(s^*) - \alpha s^*$ for each $0 \le i \le n$.

For our third theorem we need two more hypotheses:

- H3 | The critical size s^* is the unique maximiser of $g(s) \triangleq \Delta(s) \alpha(s-1)$ in $\{0, 1, \dots, \tilde{s}\}$.
- H4 There exist two families $\mathfrak{A}, \mathfrak{B}$ of subsets of V such that
 - (a) the elements of \mathfrak{A} and \mathfrak{B} are isoperimetrically optimal with $|A| = s^* 1$ for each $A \in \mathfrak{A}$ and $|B| = s^*$ for each $B \in \mathfrak{B}$,
 - (b) for each $A \in \mathfrak{A}$, there is an isoperimetric progression from \emptyset to A, consisting only of sets of size at most $s^* 1$.
 - (c) for each $B \in \mathfrak{B}$, there is an isoperimetric progression from B to a set of size \tilde{s} , consisting only of sets of size at least s^* ,
 - (d) for every α -bounded progression A_0, A_1, \ldots, A_n with $A_0 = \emptyset$ and $\Delta(A_n) \le \alpha |A_n|$, there is an index $0 \le k < n$ such that $A_k \in \mathfrak{A}$ and $A_{k+1} \in \mathfrak{B}$.

We interpret an element of \mathfrak{B} as a *critical droplet* on V. Given two families \mathfrak{A} and \mathfrak{B} satisfying (H4), we define two sets of configurations Q and Q^* as follows. The set Q^* consists of configurations y such that $y_V = A$ and $y_U = U \setminus N(B)$ for some $A \in \mathfrak{A}$ and $B \in \mathfrak{B}$ with $|B \setminus A| = 1$. A configuration x is in Q if it can be obtained from a configuration $y \in Q^*$ by adding a particle on U. We denote by $[Q, Q^*]$ the set of possible transitions $x \to y$ where $x \in Q$ and $y \in Q^*$. In other words, $[Q, Q^*]$ consists of pairs $(x, y) \in Q \times Q^*$ such that x and y differ by a single particle. The set $[Q, Q^*]$ is an example of what we call a *critical gate*. Observe that

$$|[Q,Q^*]| \triangleq \sum_{\substack{A \in \mathfrak{A} \\ |B \setminus A|=1}} \sum_{N(B) \setminus N(A)|} N(A)|.$$
(1.7)

Theorem 1.3 (Critical gate). Suppose that conditions (H0), (H2) and (H3) are satisfied. Suppose further that there are two families \mathfrak{A} and \mathfrak{B} of subsets of V satisfying (H4). Let $[Q, Q^*]$ be the abovementioned set of transitions associated to \mathfrak{A} and \mathfrak{B} . Then

(i) (Mean crossover time: sharp asymptotics)

$$\mathbb{E}_{u}[\hat{T}_{v}] = \frac{1}{|[Q,Q^{*}]|} \frac{\lambda^{\Delta(s^{*})+s^{*}-1}}{\bar{\lambda}^{s^{*}-1}} [1+o(1)] \qquad as \ \lambda \to \infty.$$
(1.8)

(ii) (Passage through the gate)

With probability approaching 1 as $\lambda \to \infty$, the random trajectory from u to v makes precisely one transition $x \to y$ from $[Q, Q^*]$, every configuration that follows the transition $x \to y$ has at least s^* particles on V, and every configuration preceding $x \to y$ has at most $s^* - 1$ particles on V. Moreover, the choice of the transition $x \to y$ is uniform among all possibilities in $[Q, Q^*]$.

Verifying condition (H4) in concrete examples can be quite difficult. However, sacrificing full generality, it is possible to give a rather explicit construction of families \mathfrak{A} and \mathfrak{B} and replace (H4) with two other hypotheses that are more restrictive but much easier to verify.

Let $0 \leq \kappa < 1/\alpha$ be an integer (e.g., $\kappa \triangleq \lfloor 1/\alpha \rfloor - 1$) and define

$$\mathfrak{A} \triangleq \{A \subseteq V : A \text{ is isoperimetrically optimal with } |A| = s^* - 1\}, \qquad (1.9)$$

$$\mathfrak{C} \triangleq \{ C \subseteq V : C \text{ is isoperimetrically optimal with } |A| = s^* + \kappa \}, \qquad (1.10)$$

$$\mathfrak{B} \triangleq \left\{ B \subseteq V : \begin{array}{c} \text{there exists an isoperimetric progression } B_0, B_1, \dots, B_n \\ B \subseteq V : \begin{array}{c} \text{with } B_0 \in \mathfrak{A}, B_n \in \mathfrak{C} \text{ and } B_1 = B \\ \text{such that } s^* - 1 < |B_i| < s^* + \kappa \text{ for } 0 < i < n \end{array} \right\}$$
(1.11)

Observe that $|B| = s^*$ for every $B \in \mathfrak{B}$. Consider the following hypotheses:

H5 (a)
$$\Delta(s^* + \kappa) \ge \Delta(s^* + \kappa - 1),$$

- (b) $\Delta(s^* + i) \ge \Delta(s^*)$ for $0 \le i < \kappa$,
- (c) $\Delta(s^*) = \Delta(s^* 1) + 1.$
- [H6] (a) For each $A \in \mathfrak{A}$, there is an isoperimetric progression from \emptyset to A, consisting only of sets of size at most $s^* 1$.
 - (b) For each $C \in \mathfrak{C}$, there is an isoperimetric progression from C to a set of size \tilde{s} , consisting only of sets of size at least s^* .

Proposition 1.4 (Identification of critical gate). Suppose that conditions (H0), (H1), (H3), (H5) and (H6) are satisfied. Then the families \mathfrak{A} and \mathfrak{B} described above satisfy condition (H4).

Theorems 1.1–1.3 are proved in Section 6 after the necessary preparations. Section 2 recalls some basic facts from potential theory for reversible Markov chains. Section 3 provides a characterisation of metastability in terms of recurrence of metastable states and passage through bottlenecks. In Sections 4–5 and 8 we specialise to hard-core dynamics on bipartite graphs and look at both 'simple examples' and 'sophisticated examples', for which we identify s^* , $\Delta(s^*)$ and $[Q, Q^*]$. Section 7 is devoted to the isoperimetric problems associated with the 'sophisticated examples' in Section 4. Proposition 1.4 is proved in Appendix A.12 using a detailed study of typical paths near the critical droplet in Section 5.5. Appendix A collects the proofs of all the propositions and lemmas appearing in Sections 2–7.

2 Reversible Markov chains

A useful tool for studying reversible Markov chains is their analogy with electric networks and potential theory. This analogy has been exploited in various contexts, most notably for the recurrence/transience problem. The use of potential theory in the study of metastability is pioneered by Bovier, Eckhoff, Gayrard and Klein [10] and is developed in detail in the monograph by Bovier and den Hollander [12]. We start by recalling the relevant aspects of the connection between electric networks and reversible Markov chains, while fixing our notation and terminology (see Section 2.1). Estimating the expected

hitting time of a target set reduces via the above analogy to estimating the effective resistance between the starting point and the target as well as the voltage at different points of the network. Sharp estimates for effective resistance can be obtained using the machinery of the Nash-Williams inequalities (see Section 2.2) or using the variational principles of Thomson and Dirichlet. A simpler estimate for effective resistance, capturing its order of magnitude, is given by "critical resistance", which is an abstract variant of the more standard notion of "communication height" often used in metastability theory (see Section 2.3). Critical resistance can also be used to provide rough bounds for voltage (see Section 2.4).

2.1 Connection with electric networks

In this section we fix the general notation and terminology and recall a few relevant facts about reversible Markov chains and their analogy with electric networks. The proofs and the background could be found in various sources, e.g. Doyle and Snell [22], Levin, Peres and Wilmer [38], Grimmett [26], Lyons and Peres [39], Aldous and Fill [1], Bovier and den Hollander [12].

We let $(X(n))_{n \in \mathbb{N}}$ be a discrete-time Markov chain with finite state space \mathscr{X} and transition matrix $K : \mathscr{X} \times \mathscr{X} \to [0, 1]$. We assume that K is *irreducible* and has a *reversible* stationary distribution π . We write \mathbb{P}_x and \mathbb{E}_x to denote probability and expectation conditioned on the event X(0) = x. The first *hitting time* of a set $A \subseteq \mathscr{X}$ is denoted by

$$T_A \triangleq \inf\{n \ge 0 : X(n) \in A\} . \tag{2.1}$$

When we disregard the case $X(0) \in A$, we write

$$T_A^+ \triangleq \inf\{n > 0 : X(n) \in A\} . \tag{2.2}$$

The first *passage time* through a transition $x \to y$ is likewise denoted by

$$T_{xy} \triangleq \inf\{n > 0 : X(n-1) = x \text{ and } X(n) = y\}.$$

$$(2.3)$$

An analogy is made between the above reversible Markov chain and an electric network with nodes labelled by the elements of \mathscr{X} in which node x is connected to node y by a resistor with *conductance* $c(x,y) \triangleq \pi(x)K(x,y) = \pi(y)K(y,x)$ (and *resistance* $r(x,y) = 1/c(x,y) \in (0,\infty]$). We write $x \sim y$ when c(x,y) > 0. The first basic connection between the two objects is that the function

$$h(x) \triangleq \mathbb{P}_x(T_A < T_B) \tag{2.4}$$

is the unique harmonic function with boundary conditions $h|_A \equiv 1$ and $h|_B \equiv 0$. Therefore $\mathbb{P}_x(T_A < T_B)$ coincides with the *voltage* $W_{A,B}(x)$ at node x if all the nodes in B are connected to the ground and all the nodes in A are connected to a unit voltage source.

The effective resistance and effective conductance between two sets $A, B \subseteq \mathscr{X}$ will be denoted by $\mathcal{R}(A \leftrightarrow B)$ and $\mathcal{C}(A \leftrightarrow B)$, respectively. An easy consequence of the above connection is the equality

$$\mathbb{P}_a(T_B < T_a^+) = \frac{1}{\pi(a)\mathcal{R}(a \leftrightarrow B)}$$
(2.5)

for every state $a \in \mathscr{X}$ and set $B \subseteq \mathscr{X}$ not containing a.

When T is a stopping time, we denote by $G_T(a, x)$ the expected number of visits to state x if the chain is started at state a and stopped at T, i.e.,

$$G_T(a, x) \triangleq \mathbb{E}_a \left[\# \text{ of visits to } x \text{ before } T \right].$$
 (2.6)

In case x = a, time 0 is also counted. The function G_T is the *Green function* associated with T. The second basic connection between a reversible Markov chain and its corresponding electric network is an electric interpretation of the Green functions associated to hitting times. Namely, it can be shown, for a state $a \in \mathscr{X}$ and a set $B \subseteq \mathscr{X}$ not containing a, that the function $h(x) \triangleq G_{T_B}(a, x)/\pi(x)$ is harmonic with boundary conditions $h|_a \equiv \mathcal{R}(a \leftrightarrow B)$ and $h|_B \equiv 0$. Therefore $G_{T_B}(a, x)/\pi(x)$ agrees with the voltage at x provided all the nodes in B are connected to the ground and a is connected to a unit current source. It follows that

$$G_{T_B}(a,x) = \mathcal{R}(a \leftrightarrow B)\pi(x)W_{a,B}(x), \qquad (2.7)$$

where $W_{a,B}(x) = \mathbb{P}_x(T_a < T_B)$ is the voltage at x when B is connected to the ground and a is connected to a unit voltage source. As an immediate corollary, we get the useful equality

$$\mathbb{E}_{a}[T_{B}] = \mathcal{R}(a \leftrightarrow B) \sum_{x} \pi(x) W_{a,B}(x), \qquad (2.8)$$

for every state $a \in \mathscr{X}$ and set $B \subseteq \mathscr{X}$ not containing a.

If t is a non-negative constant, then by reversibility we have the general identity

$$\pi(x)G_t(x,y) = \pi(y)G_t(y,x).$$
(2.9)

This identity remains valid for Green functions associated with hitting times:

$$\pi(x)G_{T_Z}(x,y) = \pi(y)G_{T_Z}(y,x)$$
(2.10)

for every two states $x, y \in \mathscr{X}$ and every set $Z \subseteq \mathscr{X}$. A similar reciprocity law holds for hitting order probabilities:

$$\mathcal{R}(x \leftrightarrow Z) \mathbb{P}_y(T_x < T_Z) = \mathcal{R}(y \leftrightarrow Z) \mathbb{P}_x(T_y < T_Z)$$
(2.11)

for every two states $x, y \in \mathscr{X}$ and every set $Z \subseteq \mathscr{X}$.

The notion of projection for electric networks is much more relaxed than the notion of projection for Markov chains. Namely, identifying two nodes with the same voltage (i.e., making a short circuit between them) we do not affect the voltage at other nodes. As a corollary, we have that the effective resistance $\mathcal{R}(A \leftrightarrow B)$ between two disjoint sets $A, B \subseteq \mathscr{X}$ remains unchanged when we contract Ainto a single node a and B into a single node b. This simplify some arguments.

2.2 Sharp bounds for effective resistance

The variational principles of Thomson and Dirichlet are the most common tools to obtain upper and lower bounds for effective resistance. An alternative combinatorial approach due to Nash-Williams often gives simple and useful estimates.

We consider a graph on the state set \mathscr{X} whose edges are the pairs (x, y) with c(x, y) > 0. Let $A, B \subseteq \mathscr{X}$ be disjoint. A *cut* separating A from B is a set $C \subseteq \mathscr{X}$ such that $A \subseteq C \subseteq B^{c}$. Given a cut C, we write $\partial C \triangleq \{(x, y) : x \in C, y \notin C \text{ and } c(x, y) > 0\}$ for the set of edges between C and C^{c} . The simplest form of the Nash-Williams inequality is the intuitive inequality

$$\mathcal{C}(A \leftrightarrow B) \le \mathcal{C}(C \leftrightarrow C^{\mathsf{c}}) \le |\partial C| \sup_{x \in C, y \notin C} c(x, y)$$
(2.12)

for every cut C separating A from B. A dual (and equally intuitive) inequality

$$\mathcal{R}(A \leftrightarrow B) \le r(\omega) \le |\omega| \sup_{e \in \omega} r(e) \tag{2.13}$$

holds for every path ω from A to B. These two inequalities are special cases of the more general Nash-Williams inequalities, but can also be derived from the Dirichlet and the Thomson variational principles.

While the above upper bound for effective conductance is sufficient for our purpose, we need a more accurate lower bound. The following extended version of the (dual) Nash-Williams inequality due to Berman and Konsowa [6] provides a method to obtain sharp lower bounds.

Proposition 2.1 (Extended dual Nash-Williams inequality). Let $A, B \subseteq \mathscr{X}$. Let $(\omega_i)_{i \in \mathbb{N}}$ be an arbitrary sequence of simple paths from A to B, with the property that no two paths ω_i and ω_j pass through a common edge in opposite directions. For each edge e, let n(e) denote the number of paths ω_k that pass through e. Then

$$\mathcal{C}(A \leftrightarrow B) \ge \sum_{k} \frac{1}{\sum_{e \in \omega_{k}} n(e)r(e)}.$$
(2.14)

The proof is similar to the proof of the standard Nash-Williams inequality, but for completeness, we include it in Appendix A.1. We note that the latter inequality is sharp: by allowing repetitions in the sequence $(\omega_i)_{i \in \mathbb{N}}$ we get arbitrarily close lower bounds for the conductance $\mathcal{C}(A \leftrightarrow B)$.

2.3 Rough estimates for effective resistance

The order of magnitude of effective resistance is captured by the notion of "critical resistance", which is much easier to evaluate. We define the *critical resistance* between two sets $A, B \subseteq \mathscr{X}$ as

$$\Psi(A,B) \triangleq \inf_{\omega:A \rightsquigarrow B} \sup_{e \in \omega} r(e), \qquad (2.15)$$

where the infimum is taken over all paths (sequences of distinct states) connecting A to B, and the supremum is over all edges (pairs of consecutive states) on the path. For a path ω , we refer to $\Psi(\omega) \triangleq \sup_{e \in \omega} r(e)$ as the critical resistance of ω .

Critical resistance is closely related to the notion of *communication height*, which is often used in the study of metastability in Metropolis dynamics (see Olivieri and Vares [43], Bovier and den Hollander [12]). The two notions are connected via the (imprecise) correspondence $\Psi(A, B) \approx e^{\beta \Phi(A,B)}$, where $\Phi(A, B)$ is the communication height between A and B and β is the inverse temperature. While somewhat less intuitive, the notion of critical resistance has two advantages. First, it is defined for individual Markov chains (rather than parametric families of Markov chains), and therefore can also be used in asymptotic regimes other than $\beta \to \infty$, in particular, when there is no clear-cut notion of energy. Second, while the height of a path ω is often defined as the maximum energy of a *state* on ω , the maximisation in the critical resistance is taken over *pairs of consecutive states* on ω . As noted in Cirillo, Nardi and Sohier [18], this turns out to be the appropriate definition for general (non-Metropolis) Markov chains.

The effective resistance $a, b \mapsto \mathcal{R}(a \leftrightarrow b)$ defines a metric on \mathscr{X} . The critical resistance, on the other hand, defines an ultra-metric on \mathscr{X} :

- $\Psi(x,y) \ge 0$ with equality if and only if x = y,
- (symmetry) $\Psi(x, y) = \Psi(y, x)$,
- (strong triangle inequality) $\Psi(x, z) \le \max{\{\Psi(x, y), \Psi(y, z)\}}.$

The following proposition shows that the two metrics $a, b \mapsto \mathcal{R}(a \leftrightarrow b)$ and $a, b \mapsto \Psi(a, b)$ are equivalent up to constants depending only on the graph (and not on the resistances r). Its proof can be found in Appendix A.2.

Proposition 2.2 (Equivalence of metrics). There exist a constant $k \ge 1$ such that, for every two sets $A, B \subseteq \mathcal{X}$,

$$\frac{1}{k}\Psi(A,B) \le \mathcal{R}(A \leftrightarrow B) \le k\Psi(A,B).$$
(2.16)

The constant k can be chosen to be $|\mathscr{X}|^2$.

To understand the geometry of Ψ , let us recall two basic facts. First, every triangle in a general ultra-metric space is isosceles, with two equal sides and a third side that is no larger than the other two (i.e., the three sides can be ordered as $a \leq b = c$). Second, suppose that \mathscr{T} is a minimal spanning tree on \mathscr{X} (where edge e is weighted by its resistance r(e)). Then, the Ψ -distance between two points $a, b \in \mathscr{X}$ is simply the maximal resistance of the unique path between a and b on \mathscr{T} . In other words, every path on \mathscr{T} is geodesic with respect to Ψ .

2.4 Rough estimates for voltage

In order to estimate the Green function via (2.7), we will also need rough estimates for the voltage. The following proposition corresponds to Bovier and den Hollander [12, Lemma 7.13(iii)]. Its proof can be found in Appendix A.3.

Proposition 2.3 (A priori estimate). Let $A, B \subseteq \mathscr{X}$ be two disjoint sets. For every node $x \in \mathscr{X} \setminus (A \cup B)$,

$$1 - \frac{\mathcal{R}(x \leftrightarrow A)}{\mathcal{R}(A \leftrightarrow B)} \le W_{A,B}(x) \le \frac{\mathcal{R}(x \leftrightarrow B)}{\mathcal{R}(A \leftrightarrow B)},$$
(2.17)

where $W_{A,B}(x) = \mathbb{P}_x(T_a < T_B)$ is the voltage at x when B is connected to the ground and A is connected to a unit voltage source.

Using the inequalities between effective resistance and critical resistance (Proposition 2.2), we obtain the following proposition as a corollary of the above two estimates.

Proposition 2.4 (A priori estimate). There is a constant $\bar{k} \ge 1$ such that, for every two disjoint sets $A, B \subseteq \mathscr{X}$ and every node $x \in \mathscr{X} \setminus (A \cup B)$,

$$1 - \bar{k} \frac{\Psi(x, A)}{\Psi(A, B)} \le W_{A,B}(x) \le \bar{k} \frac{\Psi(x, B)}{\Psi(A, B)}.$$
(2.18)

The constant \bar{k} can be chosen to be $|\mathscr{X}|^4$.

The following is a generalisation of the latter proposition. It expresses the intuition that small distance between two nodes implies small difference between their voltages. Its proof can be found in Appendix A.3.

Proposition 2.5 (A priori estimate). There is a constant $\bar{k} \ge 1$ such that, for every two disjoint sets $A, B \subseteq \mathscr{X}$ and every two nodes $x, y \in \mathscr{X}$,

$$|W_{A,B}(x) - W_{A,B}(y)| \le \bar{k} \frac{\Psi(x,y)}{\Psi(A,B)}.$$
(2.19)

The constant \bar{k} can be chosen to be $|\mathscr{X}|^4$.

3 Metastability in reversible Markov chains

In this section we discuss the metastable behaviour of reversible Markov chains in a certain asymptotic regime. Our treatment is based on Bovier and den Hollander [12, Chapters 7, 8 and 16], although our exposition is somewhat different. In Section 4 we will specialize to hard-core dynamics.

We consider a one-parameter family of discrete-time irreducible Markov chains $\{X_{\lambda}(t)\}_{t\in\mathbb{N}}$ on a finite state space \mathscr{X} with transition matrix K_{λ} and *reversible* stationary distribution π_{λ} . The parameter λ is assumed to be a real number. For hard-core dynamics, λ determines the activity parameter at each site. (For Glauber dynamics of the Ising model, λ would be the inverse temperature.) For brevity, we drop the subscript λ from $X_{\lambda}(t)$, K_{λ} and π_{λ} . We focus on the asymptotic regime $\lambda \to \infty$, where metastable phenomena are more prominent.

We will use the following notation for asymptotics:

- $f(\lambda) \prec g(\lambda)$ if $f(\lambda) = o(g(\lambda))$ as $\lambda \to \infty$,
- $f(\lambda) \preceq g(\lambda)$ if $f(\lambda) = O(g(\lambda))$ as $\lambda \to \infty$, and
- $f(\lambda) \simeq g(\lambda)$ if $f(\lambda) \preceq g(\lambda)$ and $g(\lambda) \preceq f(\lambda)$ as $\lambda \to \infty$.

For simplicity, we make a *smoothness* assumption. Namely, we assume that all the transition probabilities K(x, y) for different pairs (x, y) are asymptotically comparable, i.e., for every two pairs of states (x, y) and (x', y'), either $K(x, y) \prec K(x', y')$ or $K(x, y) \succeq K(x', y')$ as $\lambda \to \infty$, and for every two states x and y, either $\pi(x) \prec \pi(y)$ or $\pi(x) \succeq \pi(y)$ as $\lambda \to \infty$. These conditions are trivially satisfied for hard-core dynamics on a bipartite graph. For convenience, we also assume that the graph of probable transitions of K remains unchanged for all sufficiently large λ .

In Section 3.1 we characterise metastability in terms of recurrence of metastable states. In Section 3.2 we link the mean metastable transition time to the effective resistance of an associated electric network. In Section 3.3 we explain the ubiquity of the exponential limit law for the metastable transition time divided by its mean. In Section 3.4 we look at tail probabilities of the metastable transition time. In Section 3.5 we derive a sharp asymptotics for the effective resistance. In Section 3.6 we look at the passage through bottlenecks.

3.1 A characterisation of metastability

One way to formulate metastability (in the asymptotic regime $\lambda \to \infty$) is in terms of the recurrence behaviour of individual states. A metastable state behaves as a recurrent state on short time scales and as a transient state on long time scales. Other manifestations of metastability include a short transition period on the critical time scale and approximate exponentiality of the distribution of the transition time.

More specifically, when $\tau = \tau(\lambda)$ is a non-negative real-valued function, we say that a state $a \in \mathscr{X}$ is transient at time scale τ (or τ -transient, for short) when $G_{\tau}(a, a) \prec \tau$ as $\lambda \to \infty$ and recurrent at time scale τ (or τ -recurrent) when $G_{\tau}(a, a) \succeq \tau$ as $\lambda \to \infty$. In intuitive terms, state a is τ -recurrent if the Markov chain starting from a spends, on average, a non-negligible fraction of the time interval $[0, \tau)$ at a, and is τ -transient otherwise.

In the reversible setting, there is a more convenient way to characterise recurrence and transience on a time scale, namely, in terms of escape times. For $a \in \mathscr{X}$, define

$$J(a) \triangleq \{ x \neq a \colon \pi(x) \succeq \pi(a) \text{ as } \lambda \to \infty \},$$

$$J^{-}(a) \triangleq \{ x \colon \pi(x) \succ \pi(a) \text{ as } \lambda \to \infty \}.$$
(3.1)

Thus, J(a) is the set of states whose stationary probabilities are asymptotically not negligible compared to a, and $J^{-}(a)$ consists of those states whose stationary probabilities are asymptotically larger than the stationary probability of a. Whether a is τ -transient or not depends on whether the chain has sufficient time to reach $J^{-}(a)$ or not: once the chain is in $J^{-}(a)$, it will spend only a negligible portion of its time in a. We refer to the time taken to go from a to $J^{-}(a)$ as the *escape time* from a. The proof of the following proposition is given in Appendix A.4.

Proposition 3.1 (Charactersation of metastability). Suppose that $\tau = \tau(\lambda)$ is a non-negative real-valued function. For every state $a \in \mathscr{X}$, $G_{\tau}(a, a) \prec \tau$ if and only if $\mathbb{E}_{a}[T_{J^{-}(a)}] \prec \tau$ as $\lambda \to \infty$.

It follows from Proposition 3.1 that τ -transience is monotone in τ : if a state is transient at a time scale τ , then it is also transient at any time scale $\tau' \succeq \tau$. In particular, the recurrence behaviour of every state *a* undergoes a transition at the time scale $\tau_a \triangleq \mathbb{E}_a[T_{J^-(a)}]$: the state *a* is recurrent at any time scale $\tau \preceq \tau_a$ (a short time scale) and transient at any time scale $\tau \succ \tau_a$ (a long time scale). We call this the *metastability transition* of state *a*. We refer to a state *a* as a *metastable* state when its metastability transition is non-trivial, i.e., when $J^-(a) \neq \emptyset$ and $\tau_a \to \infty$ as $\lambda \to \infty$. Note that if $J^-(a)$ is empty, then the critical scale τ_a is ∞ (*a* is recurrent at any scale). Hence, in this case we call *a* a *stable* state.

Our main objective is to derive a sharp asymptotics for the mean and the distribution of the escape time $\tau_a = \mathbb{E}_a[T_{J^-(a)}]$, and to provide some information (albeit partial) about the typical escape trajectories. In case of the hard-core dynamics on a bipartite graph (satisfying certain conditions) we will provide such a description for the state in which the weak part of the graph U is covered with particles. This state turns out to be the "most stable" metastable state, i.e., the metastable state with the largest metastability scale. The transition from this metastable state to the stable state requires the formation of *critical droplets* whose size and shape are characterised by the solutions of an isoperimetric problem.

3.2 Mean escape time and transition duration

The proofs of the following two propositions are given in Appendix A.5. The mean escape time from a metastable state has the following rough asymptotics in terms of critical resistance.

Proposition 3.2 (Mean escape time: rough estimate). For every $a \in \mathscr{X}$, $\mathbb{E}_a[T_{J^-(a)}] \simeq \pi(a)$ $\Psi(a, J^-(a))$ as $\lambda \to \infty$.

(We use the convention $\Psi(x, \emptyset) \triangleq \infty$.) This estimate gives the order of the magnitude of the mean escape time, but fails to provide the pre-factor. On the other hand, replacing $J^{-}(a)$ with J(a), we have the following sharp estimate for the mean passage time from a to J(a) in terms of effective resistance.

Proposition 3.3 (Link between mean escape time and effective resistance). For every $a \in \mathscr{X}$, $\mathbb{E}_a[T_{J(a)}] = \pi(a)\mathcal{R}(a \leftrightarrow J(a))[1 + o(1)]$ as $\lambda \to \infty$.

In conjunction with a good estimate on effective resistance, the above two propositions can often be used to give a sharp asymptotic estimate (with a precise pre-factor) for the escape time from a metastable state. Indeed, suppose we know that, for every $x \in J(a) \setminus J^{-}(a)$, the critical resistance $\Psi(x, J^{-}(x))$ is asymptotically smaller than the critical resistance $\Psi(a, J(a))$. Then Propositions 3.3 and 3.2 immediately give $\mathbb{E}_a[T_{J^{-}(a)}] = \mathbb{E}_a[T_{J(a)}][1 + o(1)].$ We state this observation as the following corollary, which is proved in Appendix A.5. We say that a set $Z \subseteq \mathscr{X}$ is upward closed if $y \in Z$ whenever $\pi(y) \succeq \pi(x)$ for some $x \in Z$. In the following we may for instance set $Z = J^{-}(a)$ or $Z = \{v\}$, where v is the unique stable state.

Corollary 3.4 (Mean escape time: sharp estimate). Let $a \in \mathscr{X}$, and let $Z \subseteq J(a)$ be a nonempty upward closed set. Suppose that $\pi(x)\Psi(x, J^{-}(x)) \prec \pi(a)\Psi(a, J(a))$ for every $x \in J(a) \setminus Z$. Then $\mathbb{E}_{a}[T_{Z}] = \pi(a)\mathcal{R}(a \leftrightarrow J(a))[1 + o(1)]$ as $\lambda \to \infty$.

A typical aspect of metastability is the relatively short duration of the transition on the critical time scale: while the system spends a long time before leaving a metastable state and moving to a more stable state, the actual transition occurs on a relatively shorter time scale. To formulate this, let $T_a^{(k)} \triangleq \inf\{t > T^{(k-1)}: X(t) = a\}$ with $T_a^{(0)} = 0$ be the k-th return time of state a. Given $Z \not\supseteq a$, define $N_Z \triangleq \sup\{n > 0: T_a^{(n)} < T_Z\}$. The difference $T_Z - T_a^{(N_Z)}$ is the duration of the transition from a to Z. Note that, by the Markov property and time-homogeneity, $\mathbb{P}_a(T_Z - T_a^{(N_Z)} \in \cdot) = \mathbb{P}_a(T_Z \in \cdot | T_Z < T_a^+)$. The following corollary is proved in Appendix A.6.

Corollary 3.5 (Rapid transition). Let $a \in \mathscr{X}$, and let $Z \subseteq J(a)$ be a non-empty upward closed set. Suppose that $\pi(x)\Psi(x, J^{-}(x)) \prec \pi(a)\Psi(a, J(a))$ for every $x \in J(a) \setminus Z$. Then $\mathbb{E}_{a}[T_{Z} | T_{Z} < T_{a}^{+}] \prec \mathbb{E}_{a}[T_{Z}]$ as $\lambda \to \infty$.

3.3 Exponential law for escape times

If a is a metastable state (i.e., $J^{-}(a) \neq \emptyset$ and $\pi(a)\Psi(a, J^{-}(a))$ is large), then it can take a long time for the chain to pass from a to $J^{-}(a)$. Starting from a, the chain is much more likely to return back to a quickly than to pass through the bottleneck between a and $J^{-}(a)$. Each time the chain returns to a, the process starts afresh. The transition thus requires many repeated trials, each with a small success probability.

The hitting time of a rare event in a regenerative process approximately follows an exponential law (Keilson [35, Section 8]). The following proposition formulates a version of this phenomenon. See Appendix A.7 for its proof.

Proposition 3.6 (Exponential law for regenerative processes). Let δT be a positive random variable with finite mean and B a Bernoulli random variable with success probability $\varepsilon > 0$. Let $(\delta T_k, B_k)_{k \in \mathbb{Z}^+}$ be a sequence of independent copies of the pair $(\delta T, B)$. Define the associated renewal process by $T_0 \triangleq 0$ and $T_k \triangleq T_{k-1} + \delta T_k$ for $k \ge 1$. Set $N \triangleq \inf\{k: B_k = 1\}$, $\mu \triangleq \mathbb{E}[\delta T | B = 0]$, $\eta \triangleq \mathbb{E}[\delta T | B = 1]$ and $M \triangleq \mathbb{E}[T_N]$. Take ε , M, μ and η to be functions of a parameter $\lambda \in \mathbb{R}$. Then

$$\lim_{\lambda \to \infty} \mathbb{P}\left(\frac{T_N}{\mathbb{E}[T_N]} > t\right) = e^{-t} \qquad uniformly \ in \ t \in \mathbb{R}^+,$$
(3.2)

provided $\varepsilon = o(1)$ and $\varepsilon \frac{\eta}{\mu} = o(1)$ (or equivalently, $\varepsilon = o(1)$ and $\frac{\eta}{M} = o(1)$) as $\lambda \to \infty$.

An immediate consequence is the approximate exponential distribution for the escape time from a metastable state, stated in the following corollary. See Appendix A.7 for its proof.

Corollary 3.7 (Exponential escape time). Let $a \in \mathscr{X}$, and let $Z \subseteq J(a)$ be a non-empty upward closed set (see Sec. 3.2). Suppose that $\pi(a)\Psi(a, J(a)) \succ 1$, and $\pi(x)\Psi(x, J^{-}(x)) \prec \pi(a)\Psi(a, J(a))$ for every $x \in J(a) \setminus Z$. Then

$$\lim_{\lambda \to \infty} \mathbb{P}_a\left(\frac{T_Z}{\mathbb{E}_a[T_Z]} > t\right) = e^{-t} \qquad uniformly \ in \ t \in \mathbb{R}^+.$$
(3.3)

A similar statement holds for the continuous-time version of the process $\hat{X}(t) \triangleq X(\xi([0,t]))$ constructed via an independent Poisson process ξ with rate γ .

3.4 Asymptotics for tail probabilities

In the previous section, we saw that the tail probability of the escape time from a metastable state is asymptotically exponentially small, namely, $\mathbb{P}_a(T_Z > t \mathbb{E}_a[T_Z]) = e^{-t}[1 + o(1)]$ as $\lambda \to \infty$. In this section, we derive similar exponential upper bounds for the tail probabilities and conditional tail probabilities of more general hitting times using rougher but more flexible regeneration arguments. Such exponential upper bounds are one of the ingredients of the path-wise approach to metastability (see e.g. the paper by Manzo, Nardi, Olivieri and Scoppola [40]). The material of this section is not used in the rest of the current paper but will be needed in our follow-up paper.

Recall from Proposition 3.2 that $\mathbb{E}_a[T_{J^-(a)}] \approx \pi(a)\Psi(a, J^-(a))$ for each $a \in \mathscr{X}$. For $A \subseteq \mathscr{X}$, define

$$\Gamma(A) \triangleq \sup_{x \in A} \pi(x) \Psi(x, J^{-}(x)) .$$
(3.4)

and note that $\sup_{x \in A} \mathbb{E}_x[T_{A^c}] \leq \Gamma(A)$ as $\lambda \to \infty$. (Recall the convention $\Psi(x, \emptyset) \triangleq \infty$.) The following proposition is a variant of Theorem 3.1 in [40]. Its proof can be found in Appendix A.7.

Proposition 3.8 (Tail probabilities of exit time). Let $A \subseteq \mathscr{X}$ be an arbitrary non-empty set of states. There is a constant $\alpha < 1$ such that, for every function $\rho = \rho(\lambda) > 1$,

$$\sup_{x \in A} \mathbb{P}_x \left(T_{\partial A} > \rho \Gamma(A) \right) \preceq \alpha^{\rho} \qquad as \ \lambda \to \infty.$$
(3.5)

Examples of useful choices for ρ are $\rho \triangleq \lambda^{\delta}$ (for a small constant $\delta > 0$) and $\rho \triangleq \log \lambda$.

The above proposition can be used to bound the tail and expected value of the exit time of a set A conditioned on hitting a certain subset of ∂A upon exit. Set

$$\kappa = \kappa(\lambda) \triangleq \min\{K(a,b) : a, b \in \mathscr{X}, K(a,b) > 0\}.$$
(3.6)

Proposition 3.9 (Tail probabilities of conditional exit time). Let $A \subseteq \mathscr{X}$ be an arbitrary set of states. Consider an arbitrary partitioning of ∂A into two non-empty sets B_1 and B_2 . There is a constant $\alpha < 1$ (the one in Proposition 3.8) such that, for every function $\rho = \rho(\lambda) > 1$,

$$\sup_{x \in A} \mathbb{P}_x \left(T_{B_1} > \rho \Gamma(A) \, \big| \, T_{B_1} < T_{B_2} \right) \preceq \alpha^{\rho} \kappa^{-|A|} \qquad as \ \lambda \to \infty.$$
(3.7)

Proposition 3.10 (Conditional mean exit time). Let $A \subseteq \mathscr{X}$ be an arbitrary set of states. Consider an arbitrary partitioning of ∂A into two non-empty sets B_1 and B_2 . There is a constant $\alpha < 1$ (the one in Proposition 3.8) such that, for every function $\rho = \rho(\lambda) > 1$,

$$\sup_{x \in A} \mathbb{E}_x \left(T_{B_1} \mid T_{B_1} < T_{B_2} \right) \preceq \rho \Gamma(A) \qquad as \ \lambda \to \infty,$$
(3.8)

provided $\alpha^{\rho} \kappa^{-|A|} \to 0$ as $\lambda \to \infty$.

The proofs can be found in Appendix A.7.

3.5 Sharp asymptotics for effective resistance

As we saw earlier, a sharp estimate on the mean escape time requires a sharp estimate on effective resistance. Sharp asymptotics for effective resistance between two sets can be obtained through a detailed understanding of the bottleneck between them. The bottleneck between two sets is often described by a notion of *critical gate*, which pinpoints the critical transitions in a typical passage from one set to another. The notion of critical gate used below is not as general as it seems. For instance, it is not directly applicable to Glauber dynamics for the Ising model, but it suffices for our hard-core model.

Let $A, B \subseteq \mathscr{X}$ be two disjoint non-empty sets. We call a pair of disjoint sets $Q, Q^* \subseteq \mathscr{X}$ a *critical pair* between A and B when (see Fig. 3)

- a) $r(x,y) \simeq \Psi(A,B)$ for every $x \in Q$ and $y \in Q^*$ with $x \sim y$,
- b) $\Psi(A, x) \prec \Psi(A, B)$ for every $x \in Q$,
- c) $\Psi(y, B) \prec \Psi(A, B)$ for every $y \in Q^*$,
- d) every optimal path from A to B passes through a transition $x \to y$ with $x \in Q$ and $y \in Q^*$.

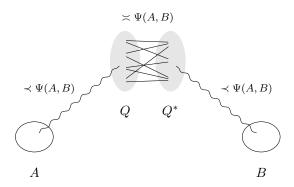


Figure 3: A critical gate $[Q, Q^*]$ between A and B.

By an optimal path from A to B, we mean a path whose critical resistance is of the same order as $\Psi(A, B)$, i.e., a path $\omega: A \sim B$ with $r(\omega) \asymp \sup_{e \in \omega} r(e) \asymp \Psi(A, B)$ as $\lambda \to \infty$. Observe that an optimal path $A \sim Q$ does not pass through Q^* , and an optimal path $Q^* \sim B$ does not pass through Q. If (Q, Q^*) is a critical pair between A and B, then we call the set

$$[Q, Q^*] \triangleq \{(x, y) \colon x \in Q, y \in Q^* \text{ and } x \sim y\}$$

$$(3.9)$$

of probable transitions between Q and Q^* the *critical gate* between A and B.

Given a critical gate $[Q, Q^*]$ between A and B, we define a set

$$S(A,Q,Q^*,B) \triangleq \left\{ x \in \mathscr{X} : \text{ there exists a path } \omega : A \rightsquigarrow x \text{ not passing } Q^* \right\},$$
(3.10)

which we think of as the set of states "behind the critical gate". We have used the notation $\Psi(\omega) \triangleq \sup_{e \in \omega} r(e)$ for the critical resistance of the path ω . Note that $\Psi(\omega) \asymp r(\omega)$. The following proposition is proved in Appendix A.8.

Proposition 3.11 (Characterisation of critical gate). Let $[Q, Q^*]$ be a critical gate between two disjoint non-empty sets $A, B \subseteq \mathscr{X}$ and $S \triangleq S(A, Q, Q^*, B)$. If $(x, y) \in S \times S^c$ and $x \sim y$, then either $r(x, y) \succ \Psi(A, B)$ or $(x, y) \in Q \times Q^*$.

In general, a critical gate between two sets A and B (as defined above) may or may not exist. Even when it exists, identifying a critical gate may require painstaking combinatorial analysis. However, once available, a critical gate provides a sharp estimate on the effective resistance between A and B. The following proposition is proved in Appendix A.8.

Proposition 3.12 (Effective resistance: sharp estimate using critical gate). Suppose that (Q, Q^*) is a critical pair between A and B. Then

$$\mathcal{C}(A \leftrightarrow B) = c(Q, Q^*) \left[1 + o(1)\right] \asymp \frac{1}{\Psi(A, B)} \qquad \text{as } \lambda \to \infty, \tag{3.11}$$

where as usual, $c(Q,Q^*) \triangleq \sum_{\substack{x \in Q \\ x \sim y}} \sum_{\substack{y \in Q^* \\ x \sim y}} c(x,y).$

3.6 Passage through the bottleneck

Let a be an arbitrary state and B a set not containing a. If a critical gate between a and B exists, then the passage from a to B is almost surely through the critical gate. The following proposition is proved in Appendix A.8.

Proposition 3.13 (Critical gate is bottleneck). Suppose that (Q, Q^*) is a critical pair between a and B, and $S \triangleq S(a, Q, Q^*, B)$ the set of states behind the critical gate. As $\lambda \to \infty$,

(i) $\mathbb{P}_a(T_{xy} \leq T_B) = o(1)$ for $(x, y) \in (S \times S^c) \setminus (Q \times Q^*)$ with $x \sim y$,

(ii)
$$\mathbb{P}_a(T_{yx} \leq T_B) = o(1)$$
 for $(x, y) \in S \times S^{\mathsf{c}}$ with $x \sim y$,

(iii)
$$\mathbb{P}_a(T_{xy} \le T_B) = \frac{c(x,y)}{c(Q,Q^*)} [1+o(1)] \text{ for } (x,y) \in Q \times Q^* \text{ with } x \sim y.$$

4 Hard-core dynamics on bipartite graphs

In this section, we apply the results in Sections 2–3 to describe the metastable behaviour of the hardcore process on bipartite graphs. We use the setting of Section 1.

After some preparatory observations (Section 4.1), we start by listing a few 'simple examples' for which the above tasks can be carried out via simple inspection (Section 4.2). For more 'sophisticated examples' the problem of identifying the critical resistance and the critical gate lead to a (non-standard) combinatorial isoperimetric problem (Section 4.3). One advantage of working with bipartite graphs is a natural ordering on the configuration space (Section 5.1). We exploit this ordering to identify the critical resistance (Section 5.2) and to prove the absence of trap states (Section 5.3) under certain assumptions on the solutions of the isoperimetric problem. After that we are ready to give the proof of Theorems 1.1–1.3 (Section 6). The identification of the critical gate requires a detailed combinatorial analysis of the configurations close to the critical droplet (Section 5.5). We illustrate the results with four more 'sophisticated examples', the hard-core model and the Widom-Rowlinson model on a torus, on a hypercube and on tree-like graphs (Section 8).

4.1 Preparatory observations

Recall that the underlying bipartite graph has two parts U and V. Particles are added to or removed from each site independently with constant rates and subject to the exclusion constraints prescribed by the graph. The rates of adding particles to empty sites in U and V are λ and $\overline{\lambda}$, respectively, and the rate of removing a particle from a site is 1. We assume that $\overline{\lambda} = \varphi(\lambda) = \lambda^{1+\alpha+o(1)}$ as $\lambda \to \infty$, where $0 < \alpha < 1$. We write u and v to denote the fully-packed configurations with particles at every site of U and V, respectively.

We let K be the transition kernel of the discrete-time version of the Markov chain, and $\gamma = (1 + \lambda) |U| + (1 + \bar{\lambda}) |V|$ the Poisson rate for the continuous-time Markov chain. The stationary distribution of the Markov chain is

$$\pi(x) = \frac{1}{Z} \lambda^{|x_U|} \bar{\lambda}^{|x_V|}, \qquad (4.1)$$

where $x_U = x \cap U$ and $x_V = x \cap V$ are the restrictions of the configuration x to U and V, respectively, and Z is the normalising constant. This has the asymptotic form

$$\pi(x) = \frac{1}{Z} \lambda^{-H(x)+o(1)} \quad \text{as } \lambda \to \infty,$$
(4.2)

where $H(x) \triangleq -|x_U| - (1+\alpha) |x_V|$ is the height or energy of configuration x. The conductance between two configurations $x, y \in \mathscr{X}$ is given by

$$c(x,y) = \frac{1}{\gamma} \max\{\pi(x), \pi(y)\} = \frac{1}{\gamma Z} \lambda^{-\min\{H(x), H(y)\} + o(1)}$$
(4.3)

when x and y differ at a single site, and 0 otherwise.

A transition between two distinct configurations x to y occurs by adding or removing a particle. We denote a transition corresponding to adding a particle by $x \xrightarrow{+\Psi} y$ or $x \xrightarrow{+\Psi} y$, depending on whether the particle is added to V or to U. If we do not want to emphasise where the new particle is placed, then we simply write $x \xrightarrow{+} y$. Transitions corresponding to removing a particle are denoted accordingly by $x \xrightarrow{-\Psi} y$, $x \xrightarrow{-\Psi} y$ or $x \xrightarrow{-} y$.

In the asymptotic regime $\lambda \to \infty$, the configuration v is a stable state, in the sense that it is recurrent on any time scale (see Section 3.1), as long as $|U| < (1 + \alpha) |V|$. Once the chain reaches the state v, it spends an overwhelming portion of its time at v. In particular, all the other states are transient on every time scale larger than $\sup_{x\neq v} \mathbb{E}_x[T_v]$. Among the other states, we expect u to be the most stable. Our aim is to describe the transition from u to v, at least for some characteristic choices of the underlying graph. To this end, we

- (i) identify $\Psi(u, J(u))$, the critical resistance between u and J(u),
- (ii) verify that the Markov chain has no *trap* state, i.e., every configuration $x \notin \{u, v\}$ satisfies $\pi(x)\Psi(x, J^{-}(x)) \prec \pi(u)\Psi(u, J(u))$ as $\lambda \to \infty$,

(iii) identify a critical gate between u and J(u).

Item (ii), together with Corollary 3.7, shows the exponentiality of the distribution of the transition time from u to v on the time scale $\pi(u)\Psi(u,v)$. Items (i–iii), together with Corollary 3.4 and Propositions 3.12–3.13, lead to a sharp asymptotic estimate for the expected transition time and the identification of the shape of the critical droplets.

4.2 Simple examples

Example 4.1 (Complete bipartite graph). The most pronounced example of metastability of the hard-core process occurs when the underlying graph is a *complete* bipartite graph $K_{m,n}$, i.e., |U| = m and |V| = n, and every site in U is connected by an edge to every site in V (Fig. 4a). The configuration space is $\mathscr{X} = 2^U \cup 2^V$. We assume that $m \leq (1 + \alpha)n$ to make sure that the configuration v is a stable state, in particular, $v \in J(u)$. Note that every path from u to v has a transition from a configuration with a single particle on U and no particle on V to the empty configuration \emptyset . Such a transition has the largest resistance $\frac{\gamma}{\lambda\pi(\emptyset)} = \gamma Z \lambda^{-1}$. Therefore the critical resistance between u and v is $\Psi(u, v) = \frac{\gamma}{\lambda\pi(\emptyset)}$. On the other hand, from any other configuration $x \notin \{u, v\}$ it is possible to add a new particle, which means that $\Psi(x, J^-(x)) \preceq \frac{\gamma}{\lambda\pi(x)}$.

$$\pi(x)\Psi(x,J^{-}(x)) \preceq \gamma \lambda^{-1} \prec \gamma \lambda^{-1} \frac{\pi(u)}{\pi(\varnothing)} = \pi(u)\Psi(u,v),$$
(4.4)

i.e., the chain has no trap. In particular,

$$\mathbb{E}_{u}[T_{v}] = \pi(u)\mathcal{R}(u\leftrightarrow v)[1+o(1)] \qquad \text{as } \lambda \to \infty$$
(4.5)

(Corollary 3.4) with an asymptotic exponential law for T_v and its continuous-time version \hat{T}_V (Corollary 3.7), and rapid transition from u to v (Corollary 3.5).

The effective resistance can now be accurately estimated by identifying the critical gate between u and v, but for the sake of exposition, let us estimate it by direct calculation. This is possible because of the high degree of symmetry in the graph. Let W be the voltage when u is connected to a unit voltage source and v is connected to the ground. By symmetry, all the configurations with $i \neq 0$ particles on U have the same voltage. Therefore, by the short-circuit principle, we can identify them with a single node, which we call $\binom{U}{i}$. Similarly, we can contract all the configurations with $j \neq 0$ particles on V with a single node $\binom{V}{j}$. We then obtain a new network with nodes

$$\left\{\binom{U}{m}, \binom{U}{l-1}, \dots, \binom{U}{1}, \varnothing, \binom{V}{1}, \binom{V}{2}, \dots, \binom{V}{n}\right\},\tag{4.6}$$

where $\binom{U}{i}$ is connected to $\binom{U}{i-1}$ by a resistor with conductance

$$c^*(\binom{U}{i}, \binom{U}{i-1}) = \sum_{\substack{x \in \binom{U}{i}}} \sum_{\substack{y \in \binom{U}{i-1}}} c(x, y) = i \binom{m}{i} \frac{\lambda^i}{Z \gamma},$$
(4.7)

and, similarly, $\binom{V}{j}$ is connected to $\binom{V}{j-1}$ by a resistor with conductance

$$c^*(\binom{V}{j},\binom{V}{j-1}) = j\binom{n}{j}\frac{\bar{\lambda}^j}{Z\gamma}.$$
(4.8)

We now have, by the series law,

$$\mathcal{R}(u \leftrightarrow v) = \mathcal{R}^*(\binom{U}{l} \leftrightarrow \binom{V}{m}) = \sum_{i=1}^m \frac{Z\gamma}{i\binom{m}{i}\lambda^i} + \sum_{j=1}^n \frac{Z\gamma}{j\binom{n}{j}\bar{\lambda}^j}.$$
(4.9)

As $\lambda \to \infty$, the dominant term is i = 1 (corresponding to removal of the last particle from U). Hence,

$$\mathcal{R}(u \leftrightarrow v) = \frac{Z \gamma}{m \lambda} [1 + o(1)]. \tag{4.10}$$

Alternatively, it is easy to see that if we let Q be the set of all configurations that have a single particle on U and $Q^* \triangleq \{\emptyset\}$, then $[Q, Q^*]$ is a critical gate between u and v, and we obtain (Proposition 3.12) that

$$C(u \leftrightarrow v) = c(Q, Q^*)[1 + o(1)] = m \frac{\lambda}{\gamma Z} [1 + o(1)].$$
 (4.11)

In conclusion,

$$\mathbb{E}_u[T_v] = \frac{1}{m} \gamma \,\lambda^{m-1}[1+o(1)] \qquad \text{as } \lambda \to \infty, \tag{4.12}$$

for the hitting time in the discrete-time setting and $\mathbb{E}_u[\hat{T}_v] = \frac{1}{m}\lambda^{m-1}[1+o(1)]$ for the hitting time in the continuous-time setting. Furthermore, we know that the trajectory from u to v almost surely involves a transition through exactly one of the m transitions $Q \to Q^*$, each occurring with probability 1/m (Proposition 3.13).

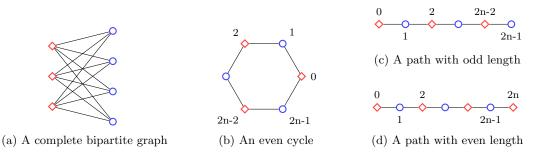


Figure 4: Some examples of bipartite graphs.

Example 4.2 (Even cycle). Suppose that the underlying graph is an even cycle \mathbb{Z}_{2n} (Fig. 4b) with $U = \{0, 2, \ldots, 2n - 2\}$ and $V = \{1, 3, \ldots, 2n - 1\}$. The critical transition when going from u to v in an optimal path is between a configuration with a single particle missing from a site in U and a configuration with two particles missing from two consecutive sites in U. After that, the Markov chain can go "downhill" by adding a particle to the freed site in V and continue alternating between moves $-\mathbf{U}$ and $+\mathbf{V}$ until the stable configuration v is reached. Thus, if Q is the set of configurations with a particle missing from a single site in U and Q^* is the set of configurations with particles missing from two consecutive sites in U, the critical gate is $[Q, Q^*]$. Assuming that there is no trap state (i.e., $\pi(x)\Psi(x, J^-(x)) \prec \pi(u)\Psi(u, v)$ for all $x \in J(u) \setminus \{v\}$), we find

$$\mathcal{R}(u \leftrightarrow v) = \frac{1}{2n} \gamma Z \lambda^{-(n-1)} [1 + o(1)] \quad \text{as } \lambda \to \infty,$$
(4.13)

which gives

$$\mathbb{E}_{u}[T_{v}] = \frac{1}{2n} \gamma \lambda [1 + o(1)], \qquad (4.14)$$
$$\mathbb{E}_{u}[\hat{T}_{v}] = \frac{1}{2n} \lambda [1 + o(1)],$$

in the discrete-time and continuous-time setting, respectively. The hitting times T_v and \hat{T}_v are again asymptotically exponentially distributed, and the Markov chain undergoes a rapid transition when going from u to v. Furthermore, the chain goes almost surely through exactly one of the critical transitions $Q \to Q^*$ when going from u to v, each chosen with probability $\frac{1}{2n}$.

To see that the chain has no trap, we note that any configuration in J(u) must have at least one particle on V. Thus from a configuration $x \in J(u) \setminus \{v\}$, it is either possible to add a new particle on V or first remove a particle from U and then add a new particle on V, so that $\pi(x)\Psi(x, J^{-}(x)) \preceq \gamma$ as $\lambda \to \infty$. **Example 4.3 (Path with odd length).** Consider a path with odd length (Fig. 4c), and let $U = \{0, 2, ..., 2n - 2\}$ and $V = \{1, 3, ..., 2n - 1\}$. Despite its simplicity, this example illustrates a phenomenon that is not present in the other examples considered in this paper. Namely, in this example the condition of absence of traps is not satisfied. As a result, the scaled crossover time from u to v does not converge to an exponential random variable but to the sum of n independent exponential random variables.

Indeed, consider the continuous-time process and assume that λ is very large. Starting from u, it takes a rate 1 exponential time for each particle on U to be removed. Once a particle is removed, it is quickly replaced by another particle in a time that is o(1) so that at an overwhelming majority of the times the system is at a maximally packed configuration. If the particle is removed from any site other than 2n - 2, the new particle arrives necessarily at the same position, while if the particle is removed from site 2n - 2, the replacing particle arrives with probability 1 - o(1) at site 2n - 1. In the next stage, after a time with approximate exponential distribution, a particle is removed from site 2n - 4 and is replaced with a particle at site 2n - 3. In the same fashion, after n such replacements, the Markov chain arrives at configuration v. Thus, in the limit $\lambda \to \infty$, the crossover time \hat{T}_v starting from u becomes a sum of n independent exponential random variables each with rate 1.

Let us sketch how this can be made precise using the machinery of the previous sections. For $k \in \{0, \ldots, n-1\}$, let q_k denote the configuration with particles on $\{2i : i < 2(n-k)\} \cup \{2i+1 : i \geq 2(n-k)\}$, and let q_k^* be the configuration obtained from q_k by removing a particle from 2(n-k-1). Observe that $q_0 = u$ and set $q_n \triangleq v$. One can verify that $\Psi(q_k, J(q_k)) = r(q_k, q_k^*) = \gamma/\pi(q_k)$ and that $(\{q_k\}, \{q_k^*\})$ is a critical pair between q_k and $J(q_k)$. Therefore, Corollary 3.4 and Proposition 3.12 imply that $\mathbb{E}_{q_k}[T_{J(q_k)}] = \gamma[1 + o(1)]$ and Corollary 3.7 shows that starting from q_k , the hitting time $T_{J(q_k)}/\gamma$ is asymptotically exponentially distributed with rate 1. Proposition 3.13 and the fact that $K(q_k^*, q_{k+1}) = \bar{\lambda}/\gamma = 1 - o(1)$ imply that $\mathbb{P}_{q_k}(T_{J(q_k)} = T_{q_{k+1}}) = 1 - o(1)$. It follows that as $\lambda \to \infty$, the scaled crossover time T_{q_n}/γ converges in distribution to a sum of n independent exponential random variables with rate 1 corresponding to the segments $T_{q_{k+1}} - T_{q_k}$.

Example 4.4 (Path with even length and even endpoints). The hard-core process on a path with *even* length (Fig. 4d) has quite a different behaviour. Let $U = \{0, 2, ..., 2n\}$ and $V = \{1, 3, ..., 2n-1\}$, so both endpoints of the path belong to U. In this case, the trajectory from u to v is closer to the hard-core model on an even cycle (Example 4.2). We similarly find that

$$\mathbb{E}_{u}[\hat{T}_{v}] = \frac{1}{2n}\lambda[1+o(1)] \qquad \text{as } \lambda \to \infty, \tag{4.15}$$

 \bigcirc

with an asymptotic exponential law for T_v .

Example 4.5 (Even cyclic ladder). Let the underlying graph be the cyclic ladder $\mathbb{Z}_{2n} \times \mathbb{Z}_2$ (Fig. 5a) with $U \triangleq \{(i, j): i + j = 0 \pmod{2}\}$ and $V \triangleq \{(i, j): i + j = 1 \pmod{2}\}$. Every site in the graph has three neighbours. Let Q be the set of configurations that are obtained from u by removing two particles from the neighbourhood of a site $k \in V$, and Q^* the set of configurations that are obtained from u by removing three particles from the neighbourhood of a site $k \in V$. We may verify that $[Q, Q^*]$ is a critical gate, and that the Markov chain has no trap. There are 6n possible transitions $Q \to Q^*$, each having resistance $\gamma Z \lambda^{-(n-2)}$. It follows that state u undergoes a metastability transition with

$$\mathbb{E}_{u}[\hat{T}_{v}] = \frac{1}{6n} \lambda^{2} [1 + o(1)] \qquad \text{as } \lambda \to \infty,$$
(4.16)

and from u the distribution of $\hat{T}_v/\mathbb{E}_u[\hat{T}_v]$ converges to an exponential random variable with unit rate. Furthermore, the transition occurs within a relatively shorter period and goes (almost surely) through exactly one of the moves $Q \to Q^*$, each with probability $\frac{1}{6n}$.

Example 4.6 (Widom-Rowlinson on an even cycle). As discussed earlier, the Widom-Rowlinson model on a graph is equivalent to the hard-core model on the doubled version of that graph. This example reduces to Example 4.5 after we note that the doubled graph of a cycle \mathbb{Z}_{2n} is isomorphic to a cyclic ladder (Fig. 5).

Note that in each of the above examples, the expected transition time $\mathbb{E}_u[\hat{T}_v]$ and the critical gate are independent of the parameter α . This is not consistent with the physical intuition of a critical




Figure 5: A doubled even cycle is isomorphic to a cyclic ladder.

droplet as a point of balance between the cost of removing particles from U and the gain of placing particles on V. Such physical intuition becomes the key to identifying the critical gate when the underlying graph has a more geometric structure. We will keep as our guiding example an even torus $\mathbb{Z}_m \times \mathbb{Z}_n$.

4.3 Sophisticated examples

The problem of identifying the critical gate between u and v (or u and J(u)) gives rise to a combinatorial isoperimetric problem. The reason for the appearance of an isoperimetric problem can be intuitively understood as follows. When λ is large, the Markov chain tends to remain at configurations of particles that are close to maximal packing arrangements. Whenever one or more particles disappear from the graph, other particles quickly replace them, though potentially on different sites. Since the disappearance of particles is a much slower process, the typical trajectories tend to go through configurations that require the removal of the least possible number of particles. The system thus tends to make the transition from u to v by growing a droplet of closely-packed particles on V in such a way as to require the removal of less particles from U. In particular, near the bottleneck between u and v (i.e., close to the largest necessary deviation), the system typically goes through maximal packing configurations that are as efficient as possible, playing the role of *critical droplet*. Near the bottleneck, the system solves the optimisation problem of maximal packing with a constraint on the number of particles on V, i.e., the size of the critical droplet.

Let us therefore define

$$\Delta(x) \triangleq |U \setminus x_U| - |x_V| = |U| - |x| \qquad \text{for } x \in \mathscr{X},$$

$$\Delta(A) \triangleq |N(A)| - |A| \qquad \text{for } A \subseteq V,$$

$$\Delta(s) \triangleq \inf\{\Delta(A) \colon A \subseteq V \text{ and } |A| = s\}$$

$$= \inf\{\Delta(x) \colon x \in \mathscr{X} \text{ and } |x_V| = s\} \qquad \text{for } s \in \mathbb{N}.$$
(4.17)

Note that the stationary probability of a configuration $x \in \mathscr{X}$ with $s \triangleq |x_V|$ can be written as

$$\pi(x) = \pi(u) \frac{\bar{\lambda}^{|x_V|}}{\lambda^{|U \setminus x_U|}} = \pi(u) \bar{\lambda}^s \lambda^{-s - \Delta(x)}, \qquad (4.18)$$

which is bounded from above by

$$\pi(u)\bar{\lambda}^s\lambda^{-s-\Delta(s)} = \pi(u)\lambda^{-\Delta(s)+\alpha s+o(1)}$$
(4.19)

as $\lambda \to \infty$. We call $\Delta(A)$ and $\Delta(x)$ the *isoperimetric cost* of A and x. The *(bipartite) isoperimetric problem* asks for the sets A of fixed cardinality that minimise the cost $\Delta(A)$. We say that A is (isoperimetrically) *optimal* if $\Delta(A) = \Delta(|A|)$. More generally, we say that A is ε -optimal when $\Delta(A) \leq \Delta(|A|) + \varepsilon$. Similarly, we call a configuration $x \varepsilon$ -optimal when $\Delta(x) \leq \Delta(|x_V|) + \varepsilon$.

Let us also introduce some terminology to describe evolutions of subsets of V. A sequence of subsets $A_0, A_1, \ldots, A_n \subseteq V$ is called a *progression* from A_0 to A_n if $|A_i \triangle A_{i+1}| = 1$ for each $0 \le i < n$. A progression A_0, A_1, \ldots, A_n is *nested* if $A_0 \subseteq A_1 \subseteq \cdots \subseteq A_n$ and *isoperimetric* if A_i is isoperimetrically optimal for each $0 \le i \le n$. A nested isoperimetric progression from $A_0 = \emptyset$ to A_n is associated with a sequence a_1, a_2, \ldots, a_n of distinct elements in V with $A_k \triangleq \{a_1, a_2, \ldots, a_k\}$. We call such a sequence an *isoperimetric numbering* of (some) elements of V.

The relevance of the isoperimetric problem will be further clarified in the following sections. For now, we mention four non-trivial examples of graphs for which we know (partial) solutions for the isoperimetric problem.

Example 4.7 (Even torus). Rather than the isoperimetric problem on the torus $\mathbb{Z}_m \times \mathbb{Z}_n$, we describe the solutions of the isoperimetric problem on the infinite lattice $\mathbb{Z} \times \mathbb{Z}$. These solutions would be valid for the torus as long as the sets that we are considering are small enough that they cannot wrap around the torus. The solutions are obtained via reduction to the standard edge isoperimetric problem whose solutions are well known [27, 2]. The argument for the reduction is given in Section 7.1.1.

The lattice $\mathbb{Z} \times \mathbb{Z}$ with the nearest neighbour edges is bipartite with $U = \{(a, b): a+b=0 \pmod{2}\}$ and $V = \{(a, b): a+b=1 \pmod{2}\}$. The isoperimetric function $s \mapsto \Delta(s)$ on $\mathbb{Z} \times \mathbb{Z}$ is given by

$$\Delta(\ell^2 + i) = 2(\ell + 1) \qquad \text{for } \ell > 0 \text{ and } 0 < i \le \ell, \tag{4.20}$$

$$\Delta(\ell(\ell+1)+j) = 2(\ell+1)+1 \qquad \text{for } \ell \ge 0 \text{ and } 0 < j \le \ell+1, \tag{4.21}$$

and $\Delta(0) = 0$, which can also be written in a concise algebraic form

$$\Delta(s) = \left\lceil 2\sqrt{s} \right\rceil + 1 \tag{4.22}$$

for s > 0. The optimal sets A realising $\Delta(|A|)$ are the following:

- A set $A \subseteq V$ with $|A| = \ell^2$ is optimal if and only if it consists of a tilted square of size ℓ (see Fig. 6a, Eq. (4.21) and Sec. 7.1.1).
- A set $A \subseteq V$ with $|A| = \ell^2 + i$ with $0 < i \le \ell$ is optimal if and only if it consists of a tilted square of size ℓ plus a row of *i* elements along one of the four sides of the square (see Fig. 6b, Eq. (4.20) and Sec. 7.1.1).
- A set $A \subseteq V$ with $|A| = \ell(\ell+1) + j$ with $0 < j \le \ell$ is optimal if and only if it consists of a tilted $\ell \times (\ell+1)$ rectangle plus a row of j elements along one of the four sides of the rectangle (see Fig. 6c, Eq. (4.21) and Sec. 7.1.1).

We point out that some of the optimal sets described above can be generated by suitable isoperimetric numberings. Indeed, if we number the elements of V in an spiral fashion as in Fig. 7a, then every initial segment of this numbering is an optimal set. Note, however, that some optimal sets will not be captured by such a numbering. For instance, the example in Fig. 7b cannot be extended to an optimal set one element larger.

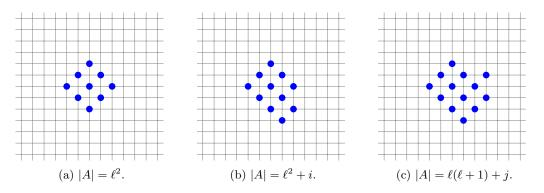


Figure 6: Solutions of the bipartite isoperimetric problem on the lattice/torus.

Example 4.8 (Doubled torus). As in the previous example, we concentrate on the infinite lattice $\mathbb{Z} \times \mathbb{Z}$ rather than the torus $\mathbb{Z}_m \times \mathbb{Z}_n$. The solutions for small cardinalities will coincide up to translations.

Consider the doubled lattice, which is a bipartite graph with parts $U \triangleq \mathbb{Z} \times \mathbb{Z} \times \{\mathbf{r}\}$ and $V \triangleq \mathbb{Z} \times \mathbb{Z} \times \{\mathbf{b}\}$. Note that the set of neighbours of a set $A \times \{\mathbf{b}\} \subseteq V$ is $(A \cup N(A)) \times \{\mathbf{r}\}$, where N(A) denotes the neighbourhood of A in the original lattice. In particular, the bipartite isoperimetric cost of a set $A \times \{\mathbf{b}\}$ is simply $|N(A) \setminus A|$, which is the size of the *vertex boundary* of A in $\mathbb{Z} \times \mathbb{Z}$. This is

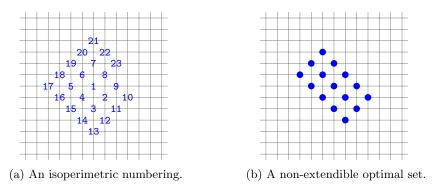


Figure 7: The bipartite isoperimetric problem on the lattice/torus via isoperimetric numberings.

indeed the case for every doubled graph (Observation 7.3). It follows that the bipartite isoperimetric problem on the doubled lattice is equivalent to the *vertex isoperimetric problem* on the lattice.

The vertex isoperimetric problem on the lattice has been addressed by Wang and Wang [45], who found optimal sets of every cardinality. Their solutions are given by an isoperimetric numbering that identifies an infinite nested family of optimal sets. Fig. 8a illustrates an isoperimetric numbering similar to but somewhat different from that of Wang and Wang.

The isoperimetric function $s \mapsto \Delta(s)$ on the doubled lattice can now be given by

$$\Delta(\ell^{2} + (\ell - 1)^{2} + i) = \begin{cases} 4\ell & \text{if } i = 0, \\ 4\ell + 1 & \text{if } 1 \le i < \ell, \\ 4\ell + 2 & \text{if } \ell \le i < 2\ell, \\ 4\ell + 3 & \text{if } 2\ell \le i < 3\ell, \\ 4\ell + 4 & \text{if } 3\ell \le i < 4\ell. \end{cases}$$

$$(4.23)$$

and $\Delta(0) = 0$. Note that every positive integer can be written in a unique way as $\ell^2 + (\ell - 1)^2 + i$ with $\ell > 0$ and $0 \le i < 4\ell$.

Characterising all the optimal sets is more complicated. Vainsencher and Bruckstein [44] have obtained a characterisation of the optimal sets with certain cardinalities, namely, those with $i \in \{0, \ell - 1, 2\ell - 1, 3\ell - 1\}$ in (4.23). A characterisation of the optimal sets of other cardinalities is still missing. See Section 7.2.1 for further details and some conjectures.

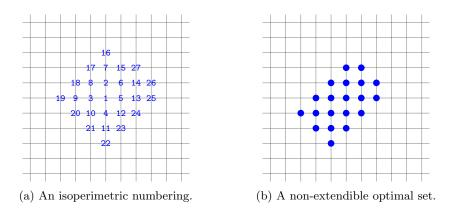


Figure 8: The isoperimetric problem on the doubled lattice/torus via isoperimetric numberings.

Example 4.9 (Tree-like regular graphs and their doubled graphs). Consider a *d*-regular graph G in which every cycle has length at least ℓ , where $d \ge 2$ and ℓ is large. Such a graph locally looks like a tree, in particular, every ball of radius $r < \ell/2$ in G induces a tree.

First, suppose that G is bipartite with two parts U and V. If G were an infinite d-regular tree, then every non-empty finite set $A \subseteq V$ would satisfy $|N(A)| \ge (d-1)|A| + 1$ with equality if and only if $A \cup N(A)$ is connected. This follows by induction or by a double counting argument. The same holds for a finite tree-like regular graph as long as $|A| < \ell/2$. In particular, $\Delta(s) = (d-2)s + 1$ for $0 < s < \ell/2$. Any sequence a_1, a_2, \ldots, a_m with $m < \ell/2$, satisfying $N(a_i) \cap N(\{a_1, \ldots, a_{i-1}\}) \neq \emptyset$ for $1 < i \leq m$, would make an isoperimetric numbering.

Next, let us consider the isoperimetric problem on the doubled graph $G^{[2]}$ with $U \triangleq V(G) \times \{\mathbf{r}\}$ and $V \triangleq V(G) \times \{\mathbf{b}\}$. In this case, we can easily verify that every $\emptyset \neq \overline{A} \triangleq A \times \{\mathbf{b}\} \subseteq V$ with $|A| < \ell - 1$ satisfies $|N^{[2]}(\overline{A})| - |\overline{A}| = |N(A) \setminus A| \ge (d-2) |A| + 2$ with equality if and only if A is connected in G. In particular, $\Delta(s) = (d-2)s + 2$ for $0 < s < \ell - 1$. An isoperimetric numbering of length $\ell - 2$ is obtained by any sequence $(a_1, \mathbf{b}), (a_2, \mathbf{b}), \ldots, (a_{\ell-2}, \mathbf{b}) \in V$ satisfying the condition that a_i is connected to $\{a_1, \ldots, a_{i-1}\}$ for each $1 < i \le \ell - 2$.

Example 4.10 (Hypercube and doubled hypercube). The *d*-dimensional hypercube is a graph H_d whose vertices are the binary words $w \in \{0, 1\}^d$ and in which two vertices a and b are connected by an edge if they disagree at exactly one coordinate, i.e., if their Hamming distance is 1. The bipartite isoperimetric problem on the doubled graph $H_d^{[2]}$ is equivalent to the vertex isoperimetric problem on H_d (Observation 7.3).

The hypercube H_d itself is bipartite with $U \triangleq \{w: \|w\| = 0 \pmod{2}\}$ and $V \triangleq \{w: \|w\| = 1 \pmod{2}\}$, where $\|w\|$ denotes the number of 1s in w. It is interesting to note that the doubled hypercube $H_d^{[2]}$ is isomorphic to the (d+1)-dimensional hypercube H_{d+1} (Observation 7.4). Therefore, the solution of the vertex isoperimetric problem on hypercubes. If $A \subseteq V(H_d)$ is an optimal set for the vertex isoperimetric problem on H_d , then the set $\hat{A} \triangleq \{wa: w \in A \text{ and } \|wa\| = 1 \pmod{2}\}$ is optimal for the bipartite isoperimetric problem on H_{d+1} and vice versa.

For the vertex isoperimetric problem on H_d , Harper [28] provided an isoperimetric numbering of the entire graph (see also Bezrukov [8], Harper [29]). This numbering is obtained by ordering the elements of $\{0, 1\}^d$ first according to the number of 1s, and then according to the reverse lexicographic order among the words with the same number of 1s. More specifically, the vertices of H_d are numbered according to the total order \leq , where $w \leq w'$ when ||w|| < ||w'||, or when ||w|| = ||w'|| and there is a $k \in \{1, 2, \ldots, d\}$ such that $w_i = w'_i$ for i < k and $w_k = 1$ and $w'_k = 0$. Bezurukov [7] has obtained a characterisation of the optimal sets of some but not all cardinalities.

For every $0 \le r \le d$, the Hamming balls

$$B_r^{(d)}(w) \triangleq \{w': w \text{ and } w' \text{ disagree on at most } r \text{ coordinates}\}$$

$$(4.24)$$

around vertices $w \in \{0, 1\}^d$ are the optimal sets of cardinality $\sum_{i=0}^r \binom{d}{i}$. In particular, we have $\Delta_{d+1}\left(\sum_{i=0}^r \binom{d}{i}\right) = \binom{d}{r+1}$, where Δ_{d+1} denotes the bipartite isoperimetric cost in H_{d+1} , or equivalently, the vertex isoperimetric cost in H_d . In Section 7.2.2, we will derive a recursive expression for the value of $\Delta_{d+1}(s)$ for general s.

5 Further preparation for sophisticated examples

Before we proceed with the 'sophisticated examples' of Section 4.3, we need some further preparation.

5.1 Ordering and correlations

An advantage of working with bipartite graphs is that the space of valid hard-core configurations on a bipartite graph admits a natural partial ordering. The transition kernel of the hard-core process is monotone with respect to this ordering and its unique stationary distribution is positively associated. Furthermore, two hard-core processes whose parameters satisfy appropriate inequalities can be coupled in such a way as to ensure that one always dominates the other. This ordering has earlier been exploited in the equilibrium setting by van den Berg and Steif [5].

For two configurations $x, y \in \mathscr{X}$, we write $x \sqsubseteq y$ if $x_U \supseteq y_U$ and $x_V \subseteq y_V$. The relation \sqsubseteq is a partial order and turns \mathscr{X} into a lattice. The supremum $x \lor y$ and infimum $x \land y$ of two configurations $x, y \in \mathscr{X}$ are given by

$$(x \lor y)_V \triangleq x_V \cup y_V \quad \text{and} \quad (x \lor y)_U \triangleq x_U \cap y_U, (x \land y)_V \triangleq x_V \cap y_V \quad \text{and} \quad (x \land y)_U \triangleq x_U \cup y_U.$$
(5.1)

For every two finite sets A, B we clearly have

$$|A \cup B| + |A \cap B| = |A| + |B|.$$
(5.2)

It follows that the stationary distribution of the hard-core process satisfies

$$\pi(x \lor y)\pi(x \land y) = \pi(x)\pi(y) \quad \text{for all } x, y \in \mathscr{X}.$$
(5.3)

By the theorem of Fortuin, Kasteleyn and Ginibre (see e.g. Grimmett [26, Section 4.2]), the above condition guarantees that π is positively associated, i.e., $\pi(A \cap B) \ge \pi(A)\pi(B)$ for every two increasing events $A, B \subseteq \mathscr{X}$. We will, however, use the condition in (5.3) directly.

The monotonicity of the transition kernel K can be seen via a direct coupling: given two configurations $x, x' \in \mathscr{X}$ where $x \sqsubseteq x'$, it is easy (e.g. via the construction described in Section 1.2) to construct two copies of the Markov chain $\{X(n)\}_{n \in \mathbb{N}}$ and $\{X'(n)\}_{n \in \mathbb{N}}$ with X(0) = x and X'(0) = x' such that almost surely $X(n) \sqsubseteq X'(n)$ for all $n \in \mathbb{N}$.

Let us mention an extension of the latter observation that we will need in a follow-up paper. Let $(\lambda_1, \bar{\lambda}_1)$ and $(\lambda_2, \bar{\lambda}_2)$ be two choices for the activity parameters of the sites in U and V, and assume that $\lambda_1 \geq \lambda_2$ and $\bar{\lambda}_1 \leq \bar{\lambda}_2$. Given $x^{(1)}, x^{(2)} \in \mathscr{X}$ satisfying $x^{(1)} \sqsubseteq x^{(2)}$, we can construct a coupling $\{(\hat{X}^{(1)}(t), \hat{X}^{(2)}(t))\}_{t \in [0,\infty)}$ of the continuous-time hard-core processes with parameters $(\lambda_1, \bar{\lambda}_1)$ and $(\lambda_2, \bar{\lambda}_2)$, respectively, in such a way that almost surely $\hat{X}^{(1)}(t) \sqsubseteq \hat{X}^{(2)}(t)$ for all $t \in [0, \infty)$. Namely, we use the same clocks ξ_k^{d} for the death of particles in both systems and we couple the birth clocks $\xi_k^{\mathsf{b},1}$ and $\hat{\xi}_k^{\mathsf{b},2}$ used for $\hat{X}^{(1)}$ and $\hat{X}^{(2)}$ such that $\xi_k^{\mathsf{b},1} \supseteq \xi_k^{\mathsf{b},2}$ for $k \in U$ and $\xi_k^{\mathsf{b},1} \subseteq \xi_k^{\mathsf{b},2}$ for $k \in V$.

5.2 Paths and progressions

Heuristically, we expect the transition from u to v to happen through the formation and growth of a droplet of particles on V. Such a growth process can be described by a progression from \emptyset to V.

Progressions correspond to paths in the configuration space \mathscr{X} in a natural way. First, if $\omega \triangleq \omega(0) \to \omega(1) \to \cdots \to \omega(n)$ is a path in \mathscr{X} , then the sequence A_0, A_1, \ldots, A_m obtained after removing repetitions from $\omega_V(0), \omega_V(1), \ldots, \omega_V(n)$ is a progression. We call this progression the *trace* of ω on V. Conversely, given a progression A_0, A_1, \ldots, A_m , we can construct a path ω in the following fashion (see Fig. 9). The path ω consists of segments corresponding to transitions $A_{i-1} \to A_i$ for $i = 1, 2, \ldots, m$. At the beginning of the segment corresponding to $A_{i-1} \to A_i$, the path is at the configuration with particles on A_{i-1} and $U \setminus N(A_{i-1})$. If $A_{i-1} \subsetneq A_i$, the path then proceeds by removing particles one by one from the neighbours of the unique site $a_i \in A_i \setminus A_{i-1}$ and then placing a particle at a_i . If $A_{i-1} \supsetneq A_i$, the path ω does the reverse: it first removes the particle that is on the unique site $a_i \in A_{i-1} \setminus A_i$ and then places particles on the neighbours of a_i , one after another. Observe that the trace of the path ω thus obtained is precisely the progression A_0, A_1, \ldots, A_m . In particular, there are indices $0 = k_0 < k_1 < \cdots < k_m = n$ such that $\omega_V(k_i) = A_i$ and $\omega_U(k_i) = U \setminus N(A_i)$. We call the sequence $\omega(k_0), \omega(k_1), \ldots, \omega(k_m)$ the backbone of ω .

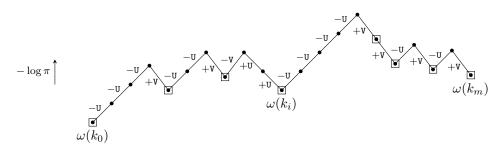


Figure 9: The path associated to a typical progression. The configurations in the backbone are marked with squares.

The path associated to a progression is *locally optimal*, in the sense that the critical resistance of the segment $\omega(k_{i-1}) \to \omega(k_{i-1}+1) \to \cdots \to \omega(k_i)$ corresponding to $A_{i-1} \to A_i$ achieves $\Psi(\omega(k_{i-1}), \omega(k_i))$. When the progression is isoperimetric, the critical resistance of the associated path has a sharp upper bound in terms of the isoperimetric function $\Delta(s)$.

Lemma 5.1 (Critical resistance of an isoperimetric progression). Let A_0, A_1, \ldots, A_m be an isoperimetric progression, and set $s_{\min} \triangleq \min\{|A_i| : 0 \le i \le m\}$ and $s_{\max} \triangleq \max\{|A_i| : 0 \le i \le m\}$. The critical resistance of the associated path ω satisfies

$$\Psi(\omega) \le \frac{\gamma}{\pi(u)} \frac{\lambda^{\Delta(s^{\dagger})+s^{\dagger}-1}}{\bar{\lambda}^{s^{\dagger}-1}} = \frac{\gamma}{\pi(u)} \lambda^{\Delta(s^{\dagger})-\alpha(s^{\dagger}-1)+o(1)} \qquad as \ \lambda \to \infty,$$
(5.4)

where s^{\dagger} is a maximiser of the function $g(s) \triangleq \Delta(s) - \alpha(s-1)$ over the set $\{s_{\min}+1, s_{\min}+2, \ldots, s_{\max}\}$. Furthermore, the equality holds provided the progression is nested and $N(A_1) \not\subseteq N(A_0)$.

See Appendix A.9 for the proof.

We say that a path $\omega = \omega(0) \to \omega(1) \to \cdots \to \omega(n)$ is monotone when $\omega(i) \sqsubseteq \omega(i+1)$ for each *i*, in other words, when ω consists only of transitions of the type $-\mathsf{U}$ (i.e., removing of a particle from *U*) and $+\mathsf{V}$ (i.e., adding a particle to *V*). Observe that the trace of a monotone path is a nested progression. Conversely, the path associated to a nested progression is monotone. We call the path associated to a nested isoperimetric progression a *standard* path. Clearly, the configurations in the backbone of a standard path are isoperimetrically optimal. Moreover, every configuration *x* on a standard path that is not part of the backbone satisfies $\Delta(s) \leq \Delta(x) \leq \Delta(s+1) + 1$ where $s \triangleq |x_V|$. An argument for the following lemma can be found in Appendix A.9.

Lemma 5.2 (Optimality of standard paths). Every standard path is optimal.

Assuming the existence of sufficiently long isoperimetric numberings, Lemmas 5.1 and 5.2 can be combined to identify the critical resistance between u and J(u).

Proposition 5.3 (Identification of the critical resistance). Let $\tilde{s} > 0$ be an integer such that $\Delta(\tilde{s}) \leq \alpha \tilde{s}$, and let s^* be a maximiser of the function $g(s) \triangleq \Delta(s) - \alpha(s-1)$ over the set $\{1, \ldots, \tilde{s}\}$. Suppose that an isoperimetric numbering of at least \tilde{s} vertices in V exists. Then the critical resistance between u and J(u) is given by

$$\Psi(u,J(u)) = \frac{\gamma}{\pi(u)} \frac{\lambda^{\Delta(s^*)+s^*-1}}{\bar{\lambda}^{s^*-1}} = \frac{\gamma}{\pi(u)} \lambda^{\Delta(s^*)-\alpha(s^*-1)+o(1)} \qquad as \ \lambda \to \infty.$$
(5.5)

5.3 Absence of traps

In this section we provide a general condition for the absence of traps (i.e., $\pi(x)\Psi(x, J^{-}(x)) \prec \pi(u)\Psi(u, J(u))$ for every $x \in \mathscr{X} \setminus \{u, v\}$). The argument provided in Appendix A.10 is an adaptation of the one for Glauber dynamics of the Ising model (see Bovier and den Hollander [12, Section 17.3.1]), and crucially relies on the presence of a partial ordering on the configuration space with respect to which the stationary distribution satisfies the FKG condition (5.3). Although the following proposition does not cover all the possible cases, it is simple and requires only a simple assumption.

Proposition 5.4 (Absence of traps). Assume that $|U| < (1 + \alpha) |V|$. Suppose further that, for every $j \in V$, there is a standard path $\omega : u \sim J(u)$ such that the first particle that ω places on V is at j. Then every configuration $x \notin \{u, v\}$ satisfies $\pi(x)\Psi(x, J^{-}(x)) \prec \pi(u)\Psi(u, J(u))$ as $\lambda \to \infty$.

The hypothesis of Proposition 5.4 can be rewritten in terms of isoperimetric numberings, hence providing an isoperimetric criterion for the absence of traps.

Corollary 5.5 (Absence of traps via isoperimetric numberings). Suppose that hypotheses (H0) and (H2) are satisfied (see Sec. 1.3). Then every configuration $x \notin \{u, v\}$ satisfies $\pi(x)\Psi(x, J^{-}(x)) \prec \pi(u)\Psi(u, J(u))$ as $\lambda \to \infty$.

5.4 Critical gate and progressions

Once we establish the absence of traps, we can use Corollary 3.4 to write the mean crossover time $\mathbb{E}_u[T_v]$ in terms of the effective resistance $\mathcal{R}(u \leftrightarrow J(u))$. As we saw in Proposition 3.12, a sharp estimate for the effective resistance $\mathcal{R}(u \leftrightarrow J(u))$ can be obtained if we are able to identify the critical gate between u and J(u).

The purpose of hypothesis (H4) in Section 1.3 was to describe the critical gate between u and J(u) in terms of the isoperimetric properties of the underlying graph. The following proposition clarifies this connection and is verified in Appendix A.12.

Proposition 5.6 (Critical gate in terms of progressions). Suppose that hypotheses (H1), (H3) and (H4) (see Sec. 1.3) are satisfied, and let Q and Q^* be the described sets of configurations. Then, the pair (Q, Q^*) is a critical pair (in the sense of Sec. 3.5) between u and J(u).

5.5 Optimal paths close to the bottleneck

In order to identify the critical gate between u and J(u), we need an understanding of the optimal paths from u to J(u) at and around the bottleneck. In this section, we demonstrate that the configurations close to the bottleneck in every such optimal path have to be almost isoperimetrically optimal. We state the lemmas in general setting, but the reader should keep the even torus (Example 4.7) as a guiding example.

We assume that there is a standard path between u and J(u), and we let s^* be as in Proposition 5.3. We use the shorthand

$$d\Delta(s) \triangleq \Delta(s) - \Delta(s^*), \qquad ds \triangleq s - s^*,$$
(5.6)

for $s \in \mathbb{N}$. We verify that, near the bottleneck, every basic step of an optimal path is through an isoperimetrically optimal configuration.

Let $\omega = \omega(0) \to \omega(1) \to \cdots \to \omega(n)$ be a path on the configuration space. We call $\omega(k)$ a basic step of ω when $\omega(k-1)$ or when $\omega(k+1)$ has less particles than $\omega(k)$. Note that if $\omega(k-1)$ has less particles than $\omega(k)$, then we get $r(\omega(k-1), \omega(k)) = \frac{\gamma}{\pi(\omega(k))}$, and similarly, if $\omega(k+1)$ has less particles than $\omega(k)$, then $r(\omega(k), \omega(k+1)) = \frac{\gamma}{\pi(\omega(k))}$. Therefore, in either case, the critical resistance of ω satisfies $\Psi(\omega) \geq \frac{\gamma}{\pi(\omega(k))}$.

The following three lemmas indicate the isoperimetric optimality of basic configurations in an optimal path $u \rightsquigarrow J(u)$ when it passes the bottleneck. The proofs can be found in Appendix A.11.

Lemma 5.7 (Optimality close the bottleneck). Let $\omega: u \sim J(u)$ be an arbitrary optimal path, and let x be a basic configuration in ω with s particles on V. Suppose that $d\Delta(s) + \varepsilon \geq \alpha(ds + 1)$ for some $\varepsilon \geq 0$. Then x is isoperimetrically ε -optimal. In particular, x is optimal when $s < s^* + 1/\alpha - 1$ and $\Delta(s) \geq \Delta(s^*)$.

Lemma 5.8 (Optimality close the bottleneck). Let $\omega: u \rightsquigarrow J(u)$ be an arbitrary optimal path, and let x be the first configuration in ω that has s + 1 particles on V. Suppose that $\Delta(s+1) \ge \Delta(s)$ and $d\Delta(s) + \varepsilon \ge \alpha(ds+1)$ for some $\varepsilon \ge 0$. Then x is isoperimetrically ε -optimal. In particular, x is optimal when $s < s^* + 1/\alpha - 1$ and $\Delta(s+1) \ge \Delta(s) \ge \Delta(s^*)$.

Let $t^* \triangleq |U| - s^* - \Delta(s^*)$ denote the number of particles on U in an isoperimetrically optimal configuration that has s^* particles on V.

Lemma 5.9 (Optimality close the bottleneck). Let $\omega: u \sim J(u)$ be an arbitrary optimal path and assume that $s^* \geq 2$ and $\Delta(s^*) = \Delta(s^* - 1) + \delta$ for some $\delta \geq 0$. Let $\omega(q)$ be a basic configuration in ω with at least s^* particles on V. Let $\omega(p)$ (with p < q) be the last basic configuration before $\omega(q)$ with less than $s^* - 1$ particles on V. Then the next basic configuration after $\omega(p)$ has $s^* - 1$ particles on V and at least $t^* + 2$ particles on U. In particular, it is isoperimetrically ($\delta - 1$)-optimal.

The next proposition combines the above three lemmas to describe an isoperimetric constraint on the optimal paths $u \sim J(u)$, which in some cases will help us identify the critical gate. See Fig. 10 for an illustration.

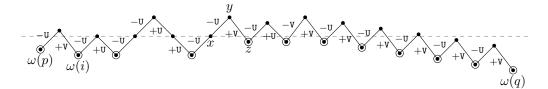


Figure 10: An example of an optimal path near the bottleneck. In this example, $|z_V| = s^*$ and $\Delta(s^*) = \Delta(s^* - 1) + 1$. The circled configurations are isoperimetrically optimal. There are no basic configurations beyond the dashed line.

Proposition 5.10 (Constraint on optimal paths). Assume that hypotheses (H1) and (H3) are satisfied. Let κ be an integer satisfying $0 \le \kappa < 1/\alpha$. (For instance, we can take $\kappa \triangleq \lceil 1/\alpha \rceil - 1$.) Suppose that $\Delta(s^* + \kappa) \ge \Delta(s^* + \kappa - 1)$, $\Delta(s^* + i) \ge \Delta(s^*)$ for $0 \le i < \kappa$, and $\Delta(s^*) = \Delta(s^* - 1) + \delta$ for some $\delta \ge 1$. Then every optimal path $u \rightsquigarrow J(u)$ contains a segment $x \xrightarrow{-\mathsf{u}} y \xrightarrow{+\mathsf{v}} z$ with the following properties:

- (a) z is an isoperimetrically optimal configuration with $|z_V| = s^*$,
- (b) x is an isoperimetrically δ -optimal configuration and $A \triangleq x_V$ is an isoperimetrically $(\delta 1)$ optimal set,
- (c) there is an isoperimetric progression B_0, B_1, \ldots, B_ℓ with $B_0 = z_V$ and $|B_\ell| = s^* + \kappa$ such that $|B_i| \ge s^*$ for all *i*.

See Appendix A.11 for the proof.

As we saw in Proposition 5.6, finding two families $\mathfrak{A}, \mathfrak{B}$ satisfying hypothesis (H4) of Section 1.3 allows us to identify the critical gate between u and J(u). With the help of Proposition 5.10, we can replace hypothesis (H4) with hypotheses (H5) and (H6) and prove Proposition 1.4. See Appendix A.12 for the proof of Proposition 1.4.

6 Proof of the three metastability theorems

6.1 Mean crossover time: order of magnitude

Proof of Theorem 1.1. As discussed in Section 1.2, we chose to work with the discrete-time version of the Markov chain, so we estimate $\mathbb{E}_u[T_v]$ and use the relation $\mathbb{E}_u[T_v] = \gamma \mathbb{E}_u[\hat{T}_v]$. We apply Corollary 3.4 with $a \triangleq u$ and $Z \triangleq \{v\}$ to get

$$\mathbb{E}_{u}[T_{v}] = \pi(u)\mathcal{R}(u \leftrightarrow J(u))[1+o(1)] \qquad \text{as } \lambda \to \infty.$$
(6.1)

The assumption of absence of traps used in Corollary 3.4 follows from Corollary 5.5 and hypotheses (H0) and (H2). From Proposition 2.2, we know that $\mathcal{R}(u \leftrightarrow J(u)) \simeq \Psi(u, J(u))$ as $\lambda \to \infty$. Proposition 5.3 together with (H2) gives

$$\Psi(u,J(u)) = \frac{\gamma}{\pi(u)} \frac{\lambda^{\Delta(s^*)+s^*-1}}{\bar{\lambda}^{s^*-1}} = \frac{\gamma}{\pi(u)} \lambda^{\Delta(s^*)-\alpha(s^*-1)+o(1)} \quad \text{as } \lambda \to \infty.$$
(6.2)

The claim follows.

6.2 Exponential law for crossover time

Proof of Theorem 1.2. Apply Corollary 3.7 with $a \triangleq u$ and $Z \triangleq \{v\}$. The assumption of absence of traps used in Corollary 3.7 follows from Corollary 5.5 and hypotheses (H0) and (H2). To see that the other assumption $\pi(u)\Psi(u, J(u)) \succ 1$ holds, recall that the underlying graph is assumed to be connected. Therefore, the first move of every path $\omega : u \rightsquigarrow J(u)$ is of the type -U (i.e., removing a particle from U) and

$$\Psi(u, J(u)) \succeq r(u, \omega(1)) = \frac{\gamma}{\pi(u)} \quad \text{as } \lambda \to \infty,$$
(6.3)

using (4.3). Hence, $\pi(u)\Psi(u, J(u)) \succeq \gamma \succ 1$.

6.3 Critical gate

Proof of Theorem 1.3.

(i) As in the proof of Theorem 1.1, we estimate $\mathbb{E}_u[T_v]$ and use the relation $\mathbb{E}_u[T_v] = \gamma \mathbb{E}_u[\hat{T}_v]$ to get a corresponding estimate for $\mathbb{E}_u[\hat{T}_v]$. Hypotheses (H0) and (H2) imply the absence of traps via Corollary 5.5, so we can apply Corollary 3.4 with $a \triangleq u$ and $Z \triangleq \{v\}$, to get

$$\mathbb{E}_{u}[T_{v}] = \pi(u)\mathcal{R}(u \leftrightarrow J(u))[1+o(1)] \qquad \text{as } \lambda \to \infty.$$
(6.4)

To estimate $\mathcal{R}(u \leftrightarrow J(u))$, we identify a critical gate between $\{u\}$ and J(u) and apply Proposition 3.12. Since conditions (H1), (H3) and (H4) are satisfied, Proposition 5.6 implies that the sets Q and Q^* form a critical pair between $\{u\}$ and J(u). Therefore

$$\mathcal{R}(u \leftrightarrow J(u)) = \frac{1 + o(1)}{c(Q, Q^*)},\tag{6.5}$$

where $c(Q, Q^*) \triangleq \sum_{x \in Q} \sum_{y \in Q^*} c(x, y)$. On the other hand, whenever $x \in Q$ and $y \in Q^*$ and $x \sim y$,

the configuration y is obtained from x by removing a particle from U, and furthermore, $y_V = A$ and $y_U = U \setminus N(B)$ for some $A \in \mathfrak{A}$ and $B \in \mathfrak{B}$ with $|B \setminus A| = 1$. Therefore, $|x_V| = |A| = s^* - 1$ and $|x_U| = |U \setminus N(B)| + 1 = |U| - |N(B)| + 1 = |U| - s^* - \Delta(s^*) + 1$. Therefore

$$c(x,y) = \frac{1}{\gamma}\pi(x) = \frac{1}{\gamma}\pi(u)\frac{\bar{\lambda}^{|x_V|}}{\lambda^{|U\setminus x_U|}} = \frac{1}{\gamma}\pi(u)\frac{\bar{\lambda}^{s^*-1}}{\lambda^{s^*+\Delta(s^*)-1}}.$$
(6.6)

Combining (6.4), (6.5) and (6.6), the result follows.

(ii) We apply Proposition 3.13 with $a \triangleq u$ and $B \triangleq \{v\}$. From Proposition 5.6 and using (H1), (H3) and (H4), we know that (Q, Q^*) is a critical pair between $\{u\}$ and J(u). Corollary 5.5 and hypotheses (H0) and (H2) imply the absence of traps. Observe that in absence of traps, a critical pair between $\{u\}$ and J(u) is also a critical pair between $\{u\}$ and $\{v\}$. The result now follows after we observe from (6.6) that for all pairs $x \in Q$ and $y \in Q^*$ with $x \sim y$, the conductance c(x, y) has the same value.

7 Sophisticated examples: the isoperimetric problem

The bipartite isoperimetric problem introduced in Section 4.3 belongs to a general class of combinatorial isoperimetric problems. An isoperimetric problem on a graph asks for a set of vertices with a given cardinality that has the smallest boundary. Depending on how we measure the size of the boundary of a set (called the *isoperimetric cost*), we get various versions of the isoperimetric problem. In this section, we study the bipartite isoperimetric problem for the examples of graphs considered in Section 4.3 by reducing the problem to classical isoperimetric problems for which more information is available. In Section 7.1, we derive the solutions of the bipartite isoperimetric problem on the torus by reducing it to the edge isoperimetric problem. In Section 7.2, we study cases in which the bipartite isoperimetric problem can be reduced to the vertex isoperimetric problem.

7.1 Reduction to edge isoperimetry

7.1.1 Even torus

The aim of this section is to derive the solutions of the bipartite isoperimetric problem on an even torus, which are described in Example 4.7. For simplicity, we first consider the bipartite isoperimetric problem on the infinite lattice $\mathbb{Z} \times \mathbb{Z}$. We follow the approach of den Hollander, Nardi and Troiani [32] to reduce the problem to the standard edge isoperimetric problem on the lattice. The edge isoperimetric problem on the two-dimensional square lattice was solved by Harary and Harborth [27], and later independently (and more completely) by Alonso and Cerf [2].

Let us start by recalling the edge isoperimetric problem on graphs. Consider a locally finite graph G. The *edge boundary* of a set $A \subseteq V(G)$, denoted by ∂A , is the set of edges between A and its complement. The *edge isoperimetric problem* on G is the isoperimetric problem in which $|\partial A|$ is counted as the the isoperimetric cost of A.

Now, let G be bipartite with parts U and V, and assume that G is r-regular. For a finite set $A \subseteq V$, we get the identity

$$r|N(A)| = r|A| + \left|\partial \left(A \cup N(A)\right)\right| \tag{7.1}$$

by counting the edges incident to N(A) in two ways. As a result, we get the following convenient representation of the bipartite isoperimetric cost (see Fig. 11a).

Observation 7.1 (Isoperimetric cost in regular graphs). Let G = (U, V, E) be an r-regular bipartite graph. Then $\Delta(A) = \frac{1}{r} |\partial(A \cup N(A))|$ for every $A \subseteq V$. In words, the bipartite isoperimetric cost of A is the same as the edge isoperimetric cost of $A \cup N(A)$ up to a constant factor.

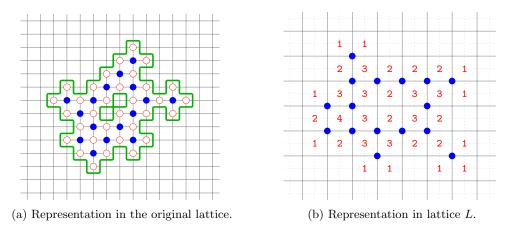


Figure 11: An example of a set $A \subseteq V$. The elements of A are represented as solid blue circles, and the elements of N(A) as red circles. The isoperimetric cost $\Delta(A)$ is the total length of the green contours, which are the dual representation of $\partial(A \cup N(A))$. Number k represents an element of $N_k(A)$.

Let us next return to the infinite lattice $\mathbb{Z} \times \mathbb{Z}$, which is 4-regular and bipartite, with parts $U = \{(a,b): a+b=0 \pmod{2}\}$ and $V = \{(a,b): a+b=1 \pmod{2}\}$. According to Observation 7.1, minimising the isoperimetric cost $\Delta(A)$ for $A \subseteq V$ amounts to minimising the size of the edge boundary $\partial(A \cup N(A))$. Let us partition N(A) into four sets $N_1(A)$, $N_2(A)$, $N_3(A)$, $N_4(A)$, where $N_k(A)$ consists of those elements in N(A) that have precisely k neighbours in A. Clearly,

$$\left|\partial (A \cup N(A))\right| = 3 \left|N_1(A)\right| + 2 \left|N_2(A)\right| + \left|N_3(A)\right|.$$
(7.2)

Let us next consider the graph L obtained from the odd sites V by putting an edge between (a, b) and (a', b') if and only if |a' - a| = |b' - b| = 1 (see Fig. 11b). Observe that L is isomorphic to the original lattice $\mathbb{Z} \times \mathbb{Z}$. Divide the set $N_2(A)$ further into two sets $N_{1100}(A)$ and $N_{1010}(A)$, according to whether the two neighbours in A are connected by an edge of L or not, i.e.,

$$N_{1100} \triangleq \{ p \in N_2(A) \colon N(p) \cap A = \{i, j\} \text{ and } (i, j) \in E(L) \},\$$

$$N_{1010} \triangleq \{ p \in N_2(A) \colon N(p) \cap A = \{i, j\} \text{ and } (i, j) \notin E(L) \}.$$
 (7.3)

Denoting the edge boundary of $A \subseteq V = V(L)$ in L by $\partial_L A$, we have the identity

$$2\left|\partial_{L}A\right| = 2\left|N_{1}(A)\right| + 2\left|N_{1100}(A)\right| + 4\left|N_{1010}(A)\right| + 2\left|N_{3}(A)\right|,\tag{7.4}$$

which is obtained by counting, in two different ways, the number of triangles (e, e', e''), where $e \in \partial_L A$, $e' \in \partial (A \cup N(A))$ and $e'' \in \partial A$.

Combining(7.2) and (7.4), we get

$$\Delta(A) = \frac{1}{4} \left| \partial \left(A \cup N(A) \right) \right| = \frac{1}{2} \left| \partial_L A \right| + \frac{1}{4} \left(\left| N_1(A) \right| - 2 \left| N_{1010}(A) \right| - \left| N_3(A) \right| \right)$$
(7.5)

for every finite $A \subseteq V$.

It can be verified by direct inspection that every non-empty set $A \subseteq V$ that is optimal with respect to the edge boundary in L satisfies $|N_1(A)| - 2|N_{1010}(A)| - |N_3(A)| = 4$. We claim that the same equality holds when A is optimal with respect to the bipartite isoperimetric cost Δ .

Lemma 7.2 (Optimality). Let $A \subseteq V$ be a non-empty finite set that is optimal with respect to the bipartite isoperimetric cost Δ . Then $N_{1010}(A) = \emptyset$ and $|N_1(A)| - |N_3(A)| = 4$.

A proof of the above lemma can be found in Appendix A.13.

In conclusion, we have the equality

$$\Delta(A) = \frac{1}{2} \left| \partial_L A \right| + 1 \tag{7.6}$$

for every non-empty $A \subseteq V$ that is optimal either with respect to the edge boundary in L or with respect to the bipartite isoperimetric cost Δ . It follows that the solutions of the bipartite isoperimetric problem on the lattice $\mathbb{Z} \times \mathbb{Z}$ coincide with the solutions of the edge isoperimetric problem on the lattice L. The edge boundary of an optimal set with s vertices has size $2\lceil 2\sqrt{s} \rceil$ and the optimal sets in L are those described in Example 4.7. Thus, $\Delta(s) = \lceil 2\sqrt{s} \rceil + 1$ for s > 0 and the optimal sets with respect to Δ are as described in Example 4.7.

Finally, we argue that the solutions of the bipartite isoperimetric problem on an even torus $\mathbb{Z}_m \times \mathbb{Z}_n$ are the same (modulo translations) as the solutions for the infinite lattice $\mathbb{Z} \times \mathbb{Z}$ as long as the size of the set is small compared to m and n. To see why, it is enough to note that if A has less than $\frac{1}{4} \min\{m, n\}$ vertices, then it cannot "sense" the distinction between $\mathbb{Z}_m \times \mathbb{Z}_n$ and $\mathbb{Z} \times \mathbb{Z}$. More precisely, let A be an optimal set in $\mathbb{Z}_m \times \mathbb{Z}_n$ with $|A| < \frac{1}{4} \min\{m, n\}$. Then, the pre-image of A under the canonical projection from $\mathbb{Z} \times \mathbb{Z}$ to $\mathbb{Z}_m \times \mathbb{Z}_n$ can be partitioned into countably many sets A'_i (for $i \in \mathbb{Z} \times \mathbb{Z}$) such that each A'_i is a translated copy of A and the sets $A'_i \cup N(A'_i)$ are disjoint. In particular, that $|A'_i| = |A|$ and $\Delta(A'_i) = \Delta(A)$. Conversely, if A' is an optimal set in $\mathbb{Z} \times \mathbb{Z}$ with $|A| < \frac{1}{4} \min\{m, n\}$, then $A' \cup N(A')$ is connected (see the proof of Lemma 7.2). It is easy to see that the canonical projection of $\mathbb{Z} \times \mathbb{Z}$ onto $\mathbb{Z}_m \times \mathbb{Z}_n$ maps every connected set with less than $\min\{m, n\}$ elements injectively. In particular, if A denotes the projection of A', then A is simply a translated copy of A and we have |A| = |A'| and $\Delta(A) = \Delta(A')$.

7.2 Reduction to vertex isoperimetry

In the vertex isoperimetric problem, the size of the boundary of a set A is measured as $|N(A) \setminus A|$. The bipartite isoperimetric problem on a doubled graph $G^{[2]}$ is equivalent to the vertex isoperimetric problem on the original graph G.

Observation 7.3 (Reduction to vertex isoperimetry). Let G be a locally finite graph and let $G^{[2]}$ be its doubled version. Let $U \triangleq V(G) \times \{\mathsf{r}\}$ and $V \triangleq V(G) \times \{\mathsf{b}\}$ be the two parts of $G^{[2]}$. Then $\Delta(A \times \{\mathsf{b}\}) = |N_G(A) \setminus A|$ for every $A \subseteq V(G)$, i.e., the bipartite isoperimetric cost of $A \times \{\mathsf{b}\}$ in $G^{[2]}$ coincides with the vertex isoperimetric cost of A in G.

Observation 7.4 (Doubled version of bipartite graphs). The doubled version of a bipartite graph G is isomorphic to the Cartesian product $G \times \mathbb{Z}_2$, where \mathbb{Z}_2 is the graph with two vertices and an edge between them.

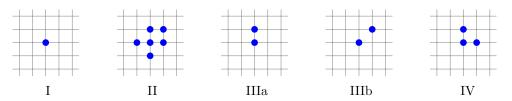
The doubled version of a non-bipartite graph is similar, except that it has a "Möbius twist" along each odd cycle (see Fig. 2 and Fig. 5).

7.2.1 Doubled torus

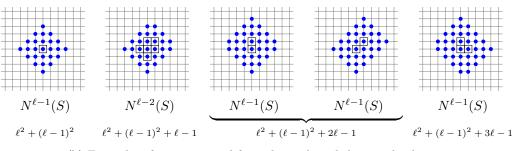
According to Observation 7.3, the bipartite isoperimetric problem on a doubled torus is equivalent to the vertex isoperimetric problem on a torus. Since we will be concerned only with sets that are small in comparison with the dimensions of the torus, we may consider the infinite lattice $\mathbb{Z} \times \mathbb{Z}$ instead. As mentioned in Example 4.8, Wang and Wang [45] have produced an isoperimetric numbering for the vertex isoperimetric problem on $\mathbb{Z} \times \mathbb{Z}$. Vainsencher and Bruckstein [44] have provided a characterisation of the optimal sets of certain *critical* cardinalities. A complete characterisation of the optimal sets for the remaining cardinalities is beyond the scope of this paper. In this section, we propose a conjecture that, if true, will allow us to obtain sharp asymptotics for the metastable transition in the Widom-Rowlinson model on a torus.

Every positive integer s has a unique representation $s = \ell^2 + (\ell - 1)^2 + r$ where $\ell > 0$ and $0 \le r < 4\ell$. Note that $4\ell = (\ell - 1) + \ell + \ell + (\ell + 1)$. We call a number $s = \ell^2 + (\ell - 1)^2 + r$ critical if $r \in \{0, \ell - 1, 2\ell - 1, 3\ell - 1\}$. Observe from (4.23) that $\Delta(s)$ is non-decreasing with $\Delta(s + 1) > \Delta(s)$ if and only if s is a critical cardinality. It follows that an optimal set A has a critical cardinality if and only if it is also *co-optimal*, meaning that it has maximum cardinality among all sets B with $\Delta(B) = \Delta(A)$. A set that is both optimal and co-optimal is called *Pareto optimal*.

For $A \subseteq \mathbb{Z} \times \mathbb{Z}$ and $k \ge 0$, let $N^k(A)$ denote the set of sites within graph distance k from A, i.e., the ball of radius k around A. Vainsencher and Bruckstein [44] have shown that a non-empty set is Pareto optimal if and only if it has the form $N^k(S)$ for $k \ge 0$ and a set S that is obtained by translation and rotation from one of the basic forms in Fig. 12a. We call the set S the seed of $N^k(S)$.



(a) The seeds generating the Pareto optimal sets (up to rotations and translations).



(b) Examples of sets generated from the seeds and their cardinalities.

Figure 12: Every Pareto optimal set (i.e., an optimal set with a crtical cardinality) on the lattice is generated by a seed.

Pareto optimal sets of consecutive types can be connected via nested isoperimetric progressions.

Observation 7.5 (Existence of connecting progressions).

- (a) Let S and S' be seeds of type I and II of Fig. 12a, respectively, and suppose that $N(S) \subseteq S'$. Then, for every $\ell \geq 2$, there is a nested isoperimetric progression from $N^{\ell-1}(S)$ to $N^{\ell-2}(S')$.
- (b) Let S and S' be seeds of type II and III of Fig. 12a, respectively, and suppose that $S \subseteq N(S')$. Then, for every $\ell \geq 2$, there is a nested isoperimetric progression from $N^{\ell-2}(S)$ to $N^{\ell-1}(S')$.
- (c) Let S and S' be seeds of type III and IV of Fig. 12a, respectively, and suppose that $S \subseteq S'$. Then, for every $\ell \ge 1$, there is a nested isoperimetric progression from $N^{\ell-1}(S)$ to $N^{\ell-1}(S')$.
- (d) Let S and S' be seeds of type IV and I of Fig. 12a, respectively, and suppose that $S \subseteq N(S')$. Then, for every $\ell \ge 1$, there is a nested isoperimetric progression from $N^{\ell-1}(S)$ to $N^{\ell}(S')$.

As an immediate consequence, we find that Pareto optimal sets are achieved via isoperimetric numberings.

Observation 7.6 (Pareto optimal sets via optimal numberings). Every Pareto optimal set is of the form $A = \{a_1, a_2, \ldots, a_n\}$ for some unbounded isoperimetric numbering a_1, a_2, \ldots

In order to identify the critical gate for the Widom-Rowlinson model on a torus, we will also need some information about all isoperimetric progressions connecting Pareto optimal sets of consecutive types. This requires a better understanding of the optimal sets with non-critical cardinalities, which we do not have. Nonetheless, we make the following conjecture.

Conjecture 7.7 (Property of connecting progressions).

- (a) Let B_0, B_1, \ldots, B_n be an isoperimetric progression with $|B_0| = \ell^2 + (\ell 1)^2 + \ell 1$ and $|B_n| = \ell^2 + (\ell 1)^2 + 2\ell 1$ and $|B_0| < |B_i| < |B_n|$ for 0 < i < n. Let S_0 be the seed of B_0 and S_n the seed of B_n , so that $B_0 = N^{\ell-2}(S_0)$ and $B_n = N^{\ell-1}(S_n)$. Then, $S_0 \subseteq N(S_n)$ and $B_0 \subseteq B_1 \subseteq B_n$.
- (b) Let B_0, B_1, \ldots, B_n be an isoperimetric progression with $|B_0| = \ell^2 + (\ell 1)^2 + 3\ell 1$ and $|B_n| = (\ell + 1)^2 + \ell^2$ and $|B_0| < |B_i| < |B_n|$ for 0 < i < n. Let S_0 be the seed of B_0 and S_n the seed of B_n , so that $B_0 = N^{\ell-1}(S_0)$ and $B_n = N^{\ell}(S_n)$. Then, $S_0 \subseteq N(S_n)$ and $B_0 \subseteq B_1 \subseteq B_n$.

7.2.2 Hypercube

According to Observations 7.3 and 7.4, the bipartite isoperimetric problem on the (d+1)-dimensional hypercube H_{d+1} is equivalent to the vertex isoperimetric problem on the *d*-dimensional hypercube H_d . In this section, we present a recursive expression for the vertex isoperimetric function on the hypercube.

As mentioned in Example 4.10, from Harper's isoperimetric numbering [28], we can immediately see that $\Delta_{d+1}\left(\sum_{i=0}^{r-1} \binom{d}{i}\right) = \binom{d}{r}$ for $0 < r \leq d$. (Recall: Δ_{d+1} is the vertex isoperimetric function of the *d*-dimensional hypercube H_d .) More generally, we can use the numbering to obtain a recursive expression for Δ_{d+1} .

Proposition 7.8 (Isoperimetric function of the hypercube). For $0 \le k \le {d \choose r}$, we can write

$$\Delta_{d+1}\left(\sum_{i=0}^{r-1} \binom{d}{i} + k\right) = \binom{d}{r} + \psi_d(r,k) - k , \qquad (7.7)$$

where $\psi_d(r,k)$ satisfies the recursion

$$\psi_d(r,k) = \begin{cases} \psi_{d-1}(r-1,k) & \text{if } 0 < r < d \text{ and } 0 < k \le \binom{d-1}{r-1}, \\ \binom{d-1}{r} + \psi_{d-1}\left(r,k - \binom{d-1}{r-1}\right) & \text{if } 0 < r < d \text{ and } \binom{d-1}{r-1} < k \le \binom{d}{r}, \\ 0 & \text{otherwise.} \end{cases}$$
(7.8)

The proof can be found in Appendix A.13.

8 Sophisticated examples: key results

After having collected in Section 5 the relevant tools, we are now ready to apply our results to the 'sophisticated examples' in Section 4.3: torus, doubled torus, tree-like graphs, hypercube. In the case of the torus where a complete solution of the isoperimetric problem is known, we obtain a complete picture of the metastable transition from u to v. In the case of the doubled torus, the complete picture relies on the validity of Conjecture 7.7. In other cases we still obtain an incomplete picture.

8.1 Hard-core on an even torus

In this section, we combine our results to give a description of the metastable transition of the hardcore dynamics on an even torus $\mathbb{Z}_m \times \mathbb{Z}_n$. We assume $0 < \alpha < 1$, $2/\alpha \notin \mathbb{Z}$ and $m, n \gg 1/\alpha$. Putting together the result in the paper, we are able to give a complete picture of the transition from u to v: exponential distribution for the crossover time, sharp estimate for the expected crossover time, and a detailed description of the critical droplet.

As discussed in Example 4.7 (and proved in Section 7.1.1), the isoperimetric function of $\mathbb{Z}_m \times \mathbb{Z}_n$ is given by $\Delta(s) = \lceil 2\sqrt{s} \rceil + 1$ as long as $s \ll m, n$. The proof of the following lemma can be found in Appendix A.14.

Lemma 8.1 (Critical size: torus). Suppose $0 < \alpha < 1$ and $2/\alpha \notin \mathbb{Z}$, and let $\Delta(s)$ be the isoperimetric function of a torus $\mathbb{Z}_m \times \mathbb{Z}_n$ with even $m, n \gg 1/\alpha$. Then, the function $g(s) = \Delta(s) - \alpha(s-1)$ has a unique maximum on $\mathbb{N} \triangleq \{0, 1, \ldots\}$ at $s^* \triangleq \ell^*(\ell^* - 1) + 1$, where $\ell^* \triangleq \lceil 1/\alpha \rceil$.

Finding the exact value of resettling size \tilde{s} (i.e., the smallest s for which $\Delta(s) \leq \alpha s$) is not necessary. It is sufficient to note that \tilde{s} exists (the inequality is achieved for instance for $s > 8/\alpha^2$) and is independent of m and n (as long as $m, n \gg 1/\alpha$).

Hypothesis (H0) is clearly satisfied. The existence of isoperimetric numberings of length at least \tilde{s} was demonstrated in Example 4.7 (as long as $\tilde{s} \ll m, n$). Hence hypothesis (H1) and (by translation symmetry) hypothesis (H2) are both satisfied. Therefore, Theorems 1.1 and 1.2 establish the asymptotic exponentiality of the crossover time and provide the estimate

$$\mathbb{E}_{u}[\hat{T}_{v}] \asymp \frac{\lambda^{\ell^{*}(\ell^{*}+1)+1}}{\bar{\lambda}^{\ell^{*}(\ell^{*}-1)}} = \lambda^{2\ell^{*}+1-\alpha\ell^{*}(\ell^{*}-1)+o(1)} \quad \text{as } \lambda \to \infty,$$
(8.1)

for its mean, where $\ell^* \triangleq \lceil 1/\alpha \rceil$.

A more accurate estimate on the mean crossover time as well as a description of the critical droplet is provided by Theorem 1.3, which relies on hypotheses (H3) and (H4). Hypothesis (H3) is already verified in Lemma 8.1. Proposition 1.4 reduces the verification of (H4) to the verification of simpler conditions (H5) and (H6). Choose $\kappa \triangleq \lceil 1/\alpha \rceil - 1 = \ell^* - 1$. Conditions (H5.a) and (H5.b) follow from the monotonicity of $\Delta(s) = \lceil 2\sqrt{s} \rceil + 1$, and (H5.c) is evident via direct calculation $\Delta(s^*) = 2\ell^* + 1$ and $\Delta(s^* - 1) = 2\ell^*$. In order to verify (H6), observe that $s^* - 1 = \ell^*(\ell^* - 1)$ and $s^* + \kappa = (\ell^*)^2$. From the characterisation of the isoperimetrically optimal sets in Example 4.7, we find that

- \mathfrak{A} consists precisely of tilted $(\ell^* 1) \times \ell^*$ rectangles, and
- \mathfrak{C} consists precisely of tilted $\ell^* \times \ell^*$ squares

of elements of V. Conditions (H6.a) and (H6.b) follow immediately from the existence of isoperimetric numberings of length at least \tilde{s} and symmetry.

In order to identify the family \mathfrak{B} , recall from Example 4.7 that each isoperimetrically optimal set B with $|B| = s^* = (\ell^* - 1)\ell^* + 1$ consists of an element of $A \in \mathfrak{A}$ (i.e., an $(\ell^* - 1) \times \ell^*$ tilted rectangle) and an extra site b along one of the four sides of the rectangle (see Fig. 6c). Observe that if b is along a longer edge of A, then B can be extended via a nested isoperimetric progression to an element of \mathfrak{C} (i.e., an $\ell^* \times \ell^*$ tilted rectangle), whereas if b is along a shorter edge of A, then every isoperimetric progression from B to \mathfrak{C} must pass through \mathfrak{A} . Therefore,

 𝔅 consists precisely of tilted (ℓ* − 1) × ℓ* rectangles plus an extra element along one of the two longer sides of the rectangle.

A typical transition through the critical gate $[Q, Q^*]$ is depicted in Figure 13.

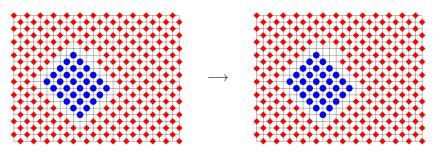


Figure 13: A typical transition through the critical gate for the torus. The critical length ℓ^* is assumed to be 6. The 'hole' is along one of the two long edges of the rectangle. Once a two-site 'hole' is produced, with probability close to 1 a (blue) particle appears very quickly in the opened-up space.

Counting the number of possible transitions in the critical gate using (1.7), we get

$$|[Q, Q^*]| = |V| \times 2 \times 2\ell^* \times 2 = 4mn\ell^* .$$
(8.2)

Theorem 1.3 thus gives the sharp estimate

$$\mathbb{E}_{u}[\hat{T}_{v}] = \frac{1}{4mn\ell^{*}} \frac{\lambda^{\ell^{*}(\ell^{*}+1)+1}}{\bar{\lambda}^{\ell^{*}(\ell^{*}-1)}} [1+o(1)] \qquad \text{as } \lambda \to \infty,$$
(8.3)

for the expected crossover time.

8.2 Widom-Rowlinson on a torus

As observed in Section 1.2, the Widom-Rowlinson dynamics on the torus $\mathbb{Z}_m \times \mathbb{Z}_n$ is equivalent to the hard-core dynamics on the doubled torus. We assume that $0 < \alpha < 1$, $4/\alpha \notin \mathbb{Z}$ and $m, n \gg 1/\alpha$. The isoperimetric function $\Delta(s)$ on the doubled is provided in Example 4.8, using the equivalence of the bipartite isoperimetric problem on a doubled torus and the vertex isoperimetric problem on the torus and the known result about the vertex isoperimetric problem on the torus. We shall obtain the exponentiality of the distribution of the crossover time and the order of magnitude of its expected value. A sharp asymptotic for the expected crossover time and a description of the critical droplet are obtained assuming Conjecture 7.7 regarding the solutions of the vertex isoperimetric problem on $\mathbb{Z} \times \mathbb{Z}$ is true.

The proof of the following lemma appears in Appendix A.14.

Lemma 8.2 (Critical size: doubled torus). Suppose $0 < \alpha < 1$ and $4/\alpha \notin \mathbb{Z}$, and let $\Delta(s)$ be the isoperimetric function of the doubled version of a torus $\mathbb{Z}_m \times \mathbb{Z}_n$ with $m, n \gg 1/\alpha$. Then the function $g(s) = \Delta(s) - \alpha(s-1)$ has a unique maximum on \mathbb{N} at

$$s^* \triangleq \begin{cases} (\ell^*)^2 + (\ell^* - 1)^2 + \ell^* & \text{if } \ell^* > 1/\alpha, \\ (\ell^*)^2 + (\ell^* - 1)^2 + 3\ell^* & \text{if } \ell^* < 1/\alpha, \end{cases}$$
(8.4)

where $\ell^* \triangleq [1/\alpha]$ is the closest integer to $1/\alpha$.

As in the previous section, finding the exact value of resettling size \tilde{s} (i.e., the smallest s for which $\Delta(s) \leq \alpha s$) is not necessary. It is sufficient to observe that \tilde{s} exists (the inequality is achieved for instance for $s > (2/\alpha + 1)^2 + (2/\alpha)^2 - 1$) and is independent of m and n (as long as $m, n \gg 1/\alpha$).

Hypothesis (H0) is clearly satisfied. The existence of isoperimetric numberings of length at least \tilde{s} was demonstrated in Example 4.8 (as long as $\tilde{s} \ll m, n$). As a result, hypothesis (H1) and (by translation symmetry) hypothesis (H2) are both satisfied. Theorems 1.1 and 1.2 thus establish the asymptotic exponentiality of the crossover time and provide the estimate

$$\mathbb{E}_{u}[\hat{T}_{v}] \asymp \begin{cases} \frac{\lambda^{(\ell^{*}+1)^{2}+(\ell^{*})^{2}+\ell^{*}+1}}{\bar{\lambda}^{(\ell^{*})^{2}+(\ell^{*}-1)^{2}+\ell^{*}-1}} & \text{if } \ell^{*} > 1/\alpha, \\ \\ \frac{\lambda^{(\ell^{*}+1)^{2}+(\ell^{*})^{2}+3\ell^{*}+3}}{\bar{\lambda}^{(\ell^{*})^{2}+(\ell^{*}-1)^{2}+3\ell^{*}-1}} & \text{if } \ell^{*} < 1/\alpha, \end{cases}$$

$$(8.5)$$

for its mean, where $\ell^* \triangleq [1/\alpha]$ is the closest integer to $1/\alpha$.

A more accurate estimate on the mean crossover time as well as a description of the critical droplet is provided by Theorem 1.3, which relies on hypotheses (H3) and (H4). Hypothesis (H3) is already verified in Lemma 8.2. Proposition 1.4 reduces the verification of (H4) to the verification of simpler conditions (H5) and (H6). Choose $\kappa \triangleq \lceil 1/\alpha \rceil - 1$, which coincides with either ℓ^* or $\ell^* - 1$, depending on whether the fractional part of $1/\alpha$ is smaller or larger than 1/2. Conditions (H5.a) and (H5.b) follow from the monotonicity of $\Delta(s)$. Condition (H5.c) becomes evident once we note that $\Delta(s) = \Delta(s-1) + 1$ whenever $s = \ell^2 + (\ell - 1)^2 + \ell$ or $s = \ell^2 + (\ell - 1)^2 + 3\ell$.

To proceed, let us consider the two cases $\ell^* > 1/\alpha$ and $\ell^* < 1/\alpha$ separately.

Case 1: $\ell^* > 1/\alpha$. So, $s^* = (\ell^*)^2 + (\ell^* - 1)^2 + \ell^*$ and $\kappa = \ell^* - 1$. In order to verify (H6), observe that $s^* - 1 = (\ell^*)^2 + (\ell^* - 1)^2 + \ell^* - 1$ and $s^* + \kappa = (\ell^*)^2 + (\ell^* - 1)^2 + 2\ell^* - 1$ are critical cardinalities of types II and III (see Fig. 12). From the characterisation of Pareto optimal sets in Section 7.2.1, we find that

- \mathfrak{A} consists precisely of sets $N^{\ell^*-2}(S)$ where S is a seed of type II, and
- \mathfrak{C} consists precisely of sets $N^{\ell^*-1}(S')$ where S' is a seed of type III.

Conditions (H6.a) and (H6.b) follow from Observation 7.6.

Assuming Conjecture 7.7 is true, and using Observation 7.5, we obtain a characterisation of \mathfrak{B} .

• \mathfrak{B} consists precisely the sets B with $|B| = s^*$ such that $N^{\ell^*-2}(S) \subseteq B \subseteq N^{\ell^*-1}(S')$ for some seeds S and S' of type II and III where $S \subseteq N(S')$.

A typical transition through the critical gate $[Q, Q^*]$ is depicted in Figure 14a.

Counting the number of possible transitions in the critical gate using (1.7), we get

$$|[Q, Q^*]| = |V| \times 4 \times 3\ell^* \times 2 = 24mn\ell^* .$$
(8.6)

Theorem 1.3 thus gives the sharp estimate

$$\left| \mathbb{E}_{u}[\hat{T}_{v}] = \frac{1}{24mn\ell^{*}} \frac{\lambda^{(\ell^{*}+1)^{2} + (\ell^{*})^{2} + \ell^{*}+1}}{\bar{\lambda}^{(\ell^{*})^{2} + (\ell^{*}-1)^{2} + \ell^{*}-1}} [1 + o(1)] \right| \qquad \text{as } \lambda \to \infty,$$
(8.7)

for the expected crossover time.

Case 2: $\ell^* < 1/\alpha$. So, $s^* = (\ell^*)^2 + (\ell^* - 1)^2 + 3\ell^*$ and $\kappa = \ell^*$. In order to verify (H6), observe that $s^* - 1 = (\ell^*)^2 + (\ell^* - 1)^2 + 3\ell^* - 1$ and $s^* + \kappa = (\ell^* + 1)^2 + (\ell^*)^2$ are critical cardinalities of types IV and I (see Fig. 12). From the characterisation of Pareto optimal sets in Section 7.2.1, we find that

- \mathfrak{A} consists precisely of sets $N^{\ell^*-1}(S)$ where S is a seed of type IV, and
- \mathfrak{C} consists precisely of sets $N^{\ell^*}(S')$ where S' is a seed of type I.

Conditions (H6.a) and (H6.b) follow from Observation 7.6.

Assuming Conjecture 7.7 is true, and using Observation 7.5, we obtain a characterisation of \mathfrak{B} .

• \mathfrak{B} consists precisely the sets B with $|B| = s^*$ such that $N^{\ell^* - 1}(S) \subseteq B \subseteq N^{\ell^*}(S')$ for some seeds S and S' of type IV and I where $S \subseteq N(S')$.

A typical transition through the critical gate $[Q, Q^*]$ is depicted in Figure 14b.

Counting the number of possible transitions in the critical gate using (1.7), we get

$$|[Q,Q^*]| = |V| \times 4 \times (\ell^* + 1) \times 2 = 8mn(\ell^* + 1).$$
(8.8)

Theorem 1.3 thus gives the sharp estimate

$$\mathbb{E}_{u}[\hat{T}_{v}] = \frac{1}{8mn(\ell^{*}+1)} \frac{\lambda^{(\ell^{*}+1)^{2}+(\ell^{*})^{2}+3\ell^{*}+3}}{\bar{\lambda}^{(\ell^{*})^{2}+(\ell^{*}-1)^{2}+3\ell^{*}-1}} [1+o(1)] \qquad \text{as } \lambda \to \infty,$$
(8.9)

for the expected crossover time.

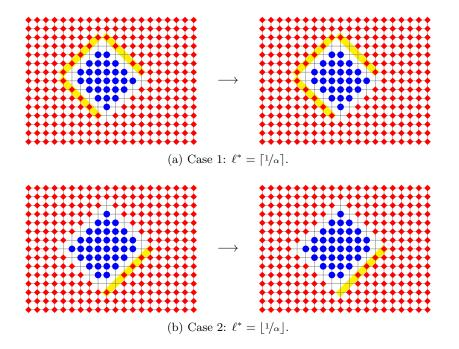


Figure 14: Typical transitions through the critical gate for the doubled torus. The critical length ℓ^* in both cases is assumed to be 4. The 'hole' can be anywhere in the highlighted region. Once a two-site 'hole' is produced, with probability close to 1 a blue particle appears very quickly in the opened-up space.

8.3 Graph girth and crossover time

In Example 4.9, we noted that the optimal isoperimetric cost in a regular bipartite graph with large girth grows linearly for small cardinalities. Likewise, the optimal isoperimetric cost in a doubled

version of a bipartite graph with large girth is linear when restricted to small cardinalities. Since $g(s) = \Delta(s) - \alpha(s-1)$ has no critical point when $\Delta(s)$ is linear, we obtain lower bounds for the order of magnitude of the crossover time of the hard-core dynamics and Widom-Rowlinson dynamics on a (bipartite) regular graph in terms of the girth of the graph.

First, let us consider a *d*-regular bipartite graph in which the length of each cycle is at least ℓ . We know from Example 4.9 that $\Delta(s) = (d-2)s + 1$ for $0 < s < \ell/2$. Therefore, $g(s) = \Delta(s) - \alpha(s-1) = (d-2-\alpha)s + 1 + \alpha$. If d = 2 (i.e., if the graph is a cycle), the critical size and the resettling size are $s^* = \tilde{s} = 1$. The hypotheses (H0)–(H4) are trivially satisfied with $\mathfrak{A} = \{\emptyset\}$ and $\mathfrak{B} = \{\{b\} : b \in V\}$ and $|[Q, Q^*]| = 2|V|$. Therefore, in this case, we recover the result of Example 4.2. If, on the other hand, d > 2, the function g(s) is increasing for $0 < s < \ell/2$ and can achieve its maximum only at $s \ge \lfloor \ell/2 \rfloor$. While Theorem 1.1 is not applicable (condition (H1) may not be satisfied), direct application of Proposition 3.2 and Lemmas 5.1–5.2 leads to the following lower bound for the expected crossover time.

Proposition 8.3 (Lower bound for expected crossover time: hard-core). Let G = (U, V, E) be a d-regular bipartite graph with d > 2 in which the length of each cycle is at least ℓ . Then the crossover time from u to v on G satisfies

$$\mathbb{E}_{u}[\hat{T}_{v}] \succeq \frac{\lambda^{\Delta(s_{\ell})+s_{\ell}-1}}{\bar{\lambda}^{s_{\ell}-1}} = \frac{\lambda^{(d-2-\alpha)s_{\ell}+1+\alpha}}{\bar{\lambda}^{s_{\ell}-1}} \qquad as \ \lambda \to \infty,$$
(8.10)

where $s_{\ell} \triangleq |\ell/2|$.

For the Widom-Rowlinson model on a *d*-regular graph we get a similar lower bound on the expected crossover time from the all-red to all-blue configuration in terms of the graph girth. Recall that the Widom-Rowlinson dynamics on a graph *G* is equivalent to the hard-core dynamics on the doubled graph $G^{[2]}$. In Example 4.9, we saw that $\Delta(s) = (d-2)s + 2$ for $0 < s < \ell - 1$. Therefore, $g(s) = \Delta(s) - \alpha(s-1) = (d-2-\alpha)s + 2 + \alpha$. If d = 2 (i.e., when the graph is a cycle), we again have $s^* = \tilde{s} = 1$. The hypotheses (H0)–(H4) are again trivially satisfied with $\mathfrak{A} = \{\varnothing\}$ and $\mathfrak{B} = \{\{b\} : b \in V\}$ and $|[Q, Q^*]| = 3 |V|$. Therefore, in this case, we recover the result of Example 4.6 even when the cycle is not even. If, on the other hand, d > 2, the function g(s) is increasing for $0 < s < \ell - 1$ and can achieve its maximum only at $s \ge \ell - 1$. Therefore, we get a similar lower bound for the expected crossover time using Proposition 3.2.

Proposition 8.4 (Lower bound for expected crossover time: Widom-Rowlinson). Let G be a d-regular graph with d > 2 in which the length of each cycle is at least ℓ , and $G^{[2]} = (U, V, E)$ its doubled version. Then, the crossover time from u to v on $G^{[2]}$ satisfies

$$\mathbb{E}_{u}[\hat{T}_{v}] \succeq \frac{\lambda^{\Delta(s_{\ell})+s_{\ell}-1}}{\bar{\lambda}^{s_{\ell}-1}} = \frac{\lambda^{(d-2-\alpha)s_{\ell}+2+\alpha}}{\bar{\lambda}^{s_{\ell}-1}} \qquad as \ \lambda \to \infty,$$
(8.11)

where $s_{\ell} \triangleq \ell - 1$.

8.4 Hard-core and Widom-Rowlinson on a hypercube

As we saw in Example 4.10, the doubled version of a *d*-dimensional hypercube H_d is isomorphic to a (d+1)-dimensional hypercube H_{d+1} , hence the Widom-Rowlinson dynamics on H_d is essentially the same as the hard-core dynamics on H_{d+1} . As before, we assume that $0 < \alpha < 1$.

Condition (H0) is satisfied for every doubled graph. From Example 4.10, we know that the sites of H_d admit a complete (vertex) isoperimetric numbering. By symmetry, every site in H_d is the starting point of an isoperimetric numbering. Therefore, conditions (H1) and (H2) are satisfied. The asymptotic exponentiality of the crossover time follows immediately from Theorem 1.2. The conclusion of Theorem 1.1 is also true, but in this case, finding the critical size s^* is more challenging because the function $g(s) \triangleq \Delta(s) - \alpha(s-1)$ is known only implicitly (see Proposition 7.8). We state this is an open question.

Question 8.5 (Critical size: hypercube). Let $\Delta(s)$ denote the (vertex) isoperimetric function for the hypercube H_d . Which value s maximizes the function $g(s) \triangleq \Delta(s) - \alpha(s-1)$? What is the value of the maximum?

If we further assume that α is irrational, then hypothesis (H3) will also be satisfied. We do not know the status of conditions (H4) or (H5)–(H6).

Question 8.6 (Critical gate: hypercube). Are conditions (H5) and (H6) satisfied for the hypercube? If not, how about condition (H4)?

A Proofs

A.1 Nash-Williams inequality

Proof of Proposition 2.1. The proof is similar to the proof of the (dual) Nash-Williams inequality. Let $W \triangleq W_{A,B}$ be the voltage function when B is connected to the ground and A is connected to a unit voltage source (i.e., W is harmonic on $\mathscr{X} \setminus (A \cup B)$ with boundary condition $W|_A \equiv 1$ and $W|_B \equiv 0$). Let I be the corresponding current flow. By definition,

$$\mathcal{C}(A \leftrightarrow B) = (\operatorname{div} I)(A) \triangleq \sum_{x \in A} (\operatorname{div} I)(x).$$
(A.1)

Write $dW(x, y) \triangleq W(y) - W(x)$ for the relative voltage of two nodes. By the conservation of energy (also known as the adjointness of $\theta \mapsto \operatorname{div} \theta$ and $f \mapsto \mathrm{d}f$; see e.g. Lyons and Peres [39], Section 2.4), we have

$$\mathcal{C}(A \leftrightarrow B)^2 = \frac{1}{2} \sum_{x,y} c(x,y) \left(\mathrm{d}W(x,y) \right)^2 \ge \sum_k \sum_{e \in \omega_k} \frac{1}{n(e)} c(e) \left(\mathrm{d}W(e) \right)^2.$$
(A.2)

By the Cauchy-Schwartz inequality, for each k we can write

$$\left(\sum_{e \in \omega_k} \frac{1}{n(e)} c(e) \left(\mathrm{d}W(e) \right)^2 \right) \left(\sum_{e \in \omega_k} n(e) r(e) \right) \ge \left(\sum_{e \in \omega_k} \sqrt{\frac{c(e)}{n(e)}} \mathrm{d}W(e) \sqrt{n(e) r(e)} \right)^2 = \left(\sum_{e \in \omega_k} \mathrm{d}W(e) \right)^2 = 1.$$
(A.3)

The claim follows.

A.2 Effective resistance versus critical resistance

Proof of Proposition 2.2. The right-hand inequality is immediate from the dual Nash-Williams inequality (2.13) by choosing k to be the length of the longest path on the graph. The left-hand inequality follows from the simplified Nash-Williams inequality (2.12). Namely, let

$$C \triangleq \{x \colon \Psi(x, A) < \Psi(A, B)\}.$$
(A.4)

Then, by the strong triangle inequality, $r(x, y) \ge \Psi(A, B)$ for every $x \in C$ and $y \notin C$. Therefore,

$$\mathcal{C}(A \leftrightarrow B) \le \mathcal{C}(C \leftrightarrow C^{\mathsf{c}}) \le |\partial C| \sup_{x \in C, y \notin C} c(x, y) \le |\partial C| \frac{1}{\Psi(A, B)}.$$
(A.5)

Therefore, the left inequality in (2.16) holds when k is at least the size of the largest cut on the graph. \Box

A.3 Estimates on voltage

Proof of Proposition 2.3. By the short-circuit principle, we may assume that A and B are singletons, i.e., $A = \{a\}$ and $B = \{b\}$ for some nodes a and b. We have

$$W_{A,B}(x) = \mathbb{P}_x(T_a < T_b) \le \frac{\mathbb{P}_x(T_a < T_b)}{\mathbb{P}_a(T_x < T_b)} = \frac{\mathcal{R}(x \leftrightarrow b)}{\mathcal{R}(a \leftrightarrow b)},\tag{A.6}$$

where the last equality uses the reciprocity equality in (2.11). The other inequality follows symmetrically, by noting that $W_{A,B}(x) = 1 - \mathbb{P}_x(T_b < T_a)$.

Proof of Proposition 2.5. For brevity, we write W(x) instead of $W_{A,B}(x)$. If $x, y \in A \cup B$, then the claim is trivial. If x or y is in $A \cup B$ and the other is not, then the conclusion follows directly from Proposition 2.4. So, assume that $x, y \in \mathscr{X} \setminus (A \cup B)$. We verify that

$$W(x) \le W(y) + \bar{k} \frac{\Psi(x, y)}{\Psi(A, B)}.$$
(A.7)

The opposite inequality follows by symmetry.

By the ultra-metric inequality, we have $\Psi(A, B) \leq \max\{\Psi(y, A), \Psi(x, y), \Psi(x, B)\}$. If $\Psi(x, y) \geq \Psi(A, B)$, then the claim is trivial. There remain two cases.

Case 1: $\Psi(y, A) \ge \Psi(A, B)$. By conditioning on the order of the occurrence of T_A , T_B and T_y , we can write

$$W(x) = \mathbb{P}_x(T_A < T_B) \le \mathbb{P}_x(T_y < T_A < T_B) + \mathbb{P}_x(T_A < T_y).$$
(A.8)

The first term can be estimated as

$$\mathbb{P}_x(T_y < T_A < T_B) = \mathbb{P}_x(T_y < T_{A \cup B}) \mathbb{P}_y(T_A < T_B) \le \mathbb{P}_y(T_A < T_B) = W(y).$$
(A.9)

For the second term, by Proposition 2.4,

$$\mathbb{P}_x(T_A < T_y) \le \bar{k} \frac{\Psi(x, y)}{\Psi(A, y)} \le \bar{k} \frac{\Psi(x, y)}{\Psi(A, B)}.$$
(A.10)

It follows that

$$W(x) \le W(y) + \bar{k} \frac{\Psi(x, y)}{\Psi(A, B)}.$$
(A.11)

Case 2: $\Psi(x, B) \ge \Psi(A, B)$. By a symmetric reasoning as in the first case,

$$1 - W(y) = \mathbb{P}_y(T_B < T_A) \le \mathbb{P}_y(T_x < T_B < T_A) + \mathbb{P}_y(T_B < T_x).$$
(A.12)

Again, the first term reduces to

$$\mathbb{P}_{y}(T_{x} < T_{B} < T_{A}) = \mathbb{P}_{y}(T_{x} < T_{A \cup B}) \mathbb{P}_{x}(T_{B} < T_{A}) \le \mathbb{P}_{x}(T_{B} < T_{A}) = 1 - W(x).$$
(A.13)

Similarly, for the second term, we get

$$\mathbb{P}_{y}(T_{B} < T_{x}) \leq \bar{k} \frac{\Psi(x,y)}{\Psi(B,x)} \leq \bar{k} \frac{\Psi(x,y)}{\Psi(A,B)}.$$
(A.14)

Therefore

$$1 - W(y) \le 1 - W(x) + \bar{k} \frac{\Psi(x, y)}{\Psi(A, B)},$$
(A.15)

which again gives

$$W(x) \le W(y) + \bar{k} \frac{\Psi(x, y)}{\Psi(A, B)}.$$
(A.16)

A.4 Characterisation of transience

Proof of Proposition 3.1. First, suppose that $\mathbb{E}_a[T_{J^-(a)}] \prec \tau$. By conditioning, we have

$$G_{\tau}(a,a) = \sum_{s,b} \mathbb{P}_{a} \left(T_{J^{-}(a)} = s, X(s) = b \right) \mathbb{E}_{a} \left[\# \text{ of visits to } a \text{ before } \tau \mid T_{J^{-}(a)} = s, X(s) = b \right]$$

$$\leq \sum_{s=0}^{\infty} \sum_{b \in J^{-}(a)} \mathbb{P}_{a} \left(T_{J^{-}(a)} = s, X(s) = b \right) (s + G_{\tau - s}(b, a))$$

$$\leq \sum_{s=0}^{\infty} \mathbb{P}_{a} (T_{J^{-}(a)} = s) \cdot s + \sum_{b \in J^{-}(a)} G_{\tau}(b, a)$$
(A.17)

as $\lambda \to \infty$. The first sum on the righthand side is simply $\mathbb{E}_a[T_{J^-(a)}]$, which is $\prec \tau$. For the second sum, we recall that $\pi(a)G_{\tau}(a,b) = \pi(b)G_{\tau}(b,a)$, by reversibility and since $\pi(a) \prec \pi(b) \preceq 1$, we again obtain $G_{\tau}(b,a) \prec G_{\tau}(a,b) \preceq \tau$. Put together, we find that $G_{\tau}(a,a) \prec \tau$ as $\lambda \to \infty$.

Conversely, assume that $G_{\tau}(a, a) \prec \tau$. Let $A \subseteq \mathscr{X}$ be the set of states that can be reached from a without passing through $J^{-}(a)$. Note that $\pi(b) \preceq \pi(a)$ for each $b \in A$. Therefore, by the reciprocity identify in (2.10), we have that

$$G_{T_{J^{-}(a)}}(a,b) \preceq G_{T_{J^{-}(a)}}(b,a) \leq G_{T_{J^{-}(a)}}(a,a).$$
(A.18)

Now we can write

$$G_{T_{J^{-}(a)}}(a,a) = \sum_{t=0}^{\infty} \mathbb{P}_{a} \left(X(t) = a, T_{J^{-}(a)} > t \right)$$

$$= \sum_{t=0}^{\tau-1} \mathbb{P}_{a} \left(X(t) = a, T_{J^{-}(a)} > t \right) + \sum_{t=\tau}^{\infty} \sum_{b \in A} \mathbb{P}_{a} \left(X(\tau) = b, X(t) = a, T_{J^{-}(a)} > t \right)$$

$$\leq G_{\tau}(a,a) + \sum_{t=\tau}^{\infty} \sum_{b \in A} \mathbb{P}_{a} \left(X(\tau) = b, T_{J^{-}(a)} > \tau \right) \mathbb{P}_{b} \left(X(t-\tau) = a, T_{J^{-}(a)} > t - \tau \right)$$

$$\leq G_{\tau}(a,a) + \mathbb{P}_{a}(T_{J^{-}(a)} > \tau) \sum_{b \in A} G_{T_{J^{-}(a)}}(b,a)$$

$$\leq G_{\tau}(a,a) + |A| \mathbb{P}_{a}(T_{J^{-}(a)} > \tau) G_{T_{J^{-}(a)}}(a,a), \qquad (A.19)$$

which implies

$$G_{T_{J^{-}(a)}}(a,a) \le \frac{1}{1 - |A| \mathbb{P}_{a}(T_{J^{-}(a)} > \tau)} G_{\tau}(a,a)$$
(A.20)

whenever $|A| \mathbb{P}_a(T_{J^-(a)} > \tau) < 1$. On the other hand, we note that

$$G_{\tau}(a,a) \succeq \sum_{b \in A} G_{\tau}(a,b) = \sum_{k=0}^{\tau-1} \mathbb{P}_a(T_{J^-(a)} > k) \ge \tau \cdot \mathbb{P}_a(T_{J^-(a)} > \tau) , \qquad (A.21)$$

hence,

$$\mathbb{P}_a(T_{J^-(a)} > \tau) \preceq \frac{1}{\tau} G_\tau(a, a) \prec 1.$$
(A.22)

Therefore, as $\lambda \to \infty$, we have $G_{T_{J^{-}(a)}}(a, a) \preceq G_{\tau}(a, a) \prec \tau$. Finally,

$$\mathbb{E}_{a}[T_{J^{-}(a)}] = \sum_{b \in A} G_{T_{J^{-}(a)}}(a, b) \preceq G_{\tau}(a, a) \prec \tau.$$
(A.23)

A.5 Mean escape time

Proof of Proposition 3.2. We know from (2.7) that

$$G_{T_{J^-(a)}}(a,x) = \mathcal{R}(a \leftrightarrow J^-(a))\pi(x) \mathbb{P}_x(T_a < T_{J^-(a)})$$
$$= \pi(a)\mathcal{R}(a \leftrightarrow J^-(a))\frac{\pi(x)}{\pi(a)} \mathbb{P}_x(T_a < T_{J^-(a)}), \tag{A.24}$$

for every $x \in \mathscr{X}$. For $x \notin J(a) \cup \{a\}$, we have, by definition, that $\pi(x) \prec \pi(a)$ as $\lambda \to \infty$, whereas for $x \in J(a) \setminus J^{-}(a)$, we have $\pi(x) \asymp \pi(a)$. Therefore

$$G_{T_{J^{-}(a)}}(a,x) = \begin{cases} \pi(a)\mathcal{R}(a \leftrightarrow J^{-}(a)), & \text{if } x = a, \\ \pi(a)\mathcal{R}(a \leftrightarrow J^{-}(a)) \, o(1), & \text{if } x \notin J(a) \cup \{a\}, \\ \pi(a)\mathcal{R}(a \leftrightarrow J^{-}(a)) \, O(1), & \text{if } x \in J(a) \setminus J^{-}(a), \\ 0, & \text{if } x \in J^{-}(a), \end{cases}$$
(A.25)

which gives

$$\mathbb{E}_{a}[T_{J^{-}(a)}] = \sum_{x} G_{T_{J^{-}(a)}}(a, x) \asymp \pi(a) \Psi(a, J^{-}(a))$$
(A.26)

as $\lambda \to \infty$.

Proof of Proposition 3.3. This is similar to the proof of Proposition 3.2. Starting from

$$G_{T_{J(a)}}(a,x) = \pi(a)\mathcal{R}(a \leftrightarrow J(a))\frac{\pi(x)}{\pi(a)} \mathbb{P}_x(T_a < T_{J(a)}),$$
(A.27)

this time we can write

$$G_{T_{J(a)}}(a,x) = \begin{cases} \pi(a)\mathcal{R}(a \leftrightarrow J(a)), & \text{if } x = a, \\ \pi(a)\mathcal{R}(a \leftrightarrow J(a)) o(1), & \text{if } x \notin J(a) \cup \{a\}, \\ 0, & \text{if } x \in J(a), \end{cases}$$
(A.28)

as $\lambda \to \infty$. It follows

$$\mathbb{E}_a[T_{J(a)}] = \sum_x G_{T_{J(a)}}(a, x) = \pi(a)\mathcal{R}(a \leftrightarrow J(a))[1 + o(1)]$$
(A.29)

as $\lambda \to \infty$.

Proof of Corollary 3.4. Let $Z_0 = J(a)$, and recursively define

$$Z_{k+1} \triangleq J^{-}(Z_k) \triangleq \{ y : \pi(y) \succ \pi(x) \text{ for some } x \in Z_k \}.$$
(A.30)

Since the chain is finite, we must have $\emptyset \neq Z_n \subseteq Z$ for some n. By conditioning, we have

$$\mathbb{E}_a[T_{Z_{k+1}}] = \mathbb{E}\left[\mathbb{E}_a[T_{Z_{k+1}} \mid T_{Z_k}, X(T_{Z_k})]\right],\tag{A.31}$$

where

$$\mathbb{E}_{a}\left[T_{Z_{k+1}} \mid T_{Z_{k}}, X(T_{Z_{k}})\right] = T_{Z_{k}} + \mathbb{E}_{X(T_{Z_{k}})}[T_{Z_{k+1}}]$$

$$\leq T_{Z_{k}} + \mathbb{E}_{X(T_{Z_{k}})}[T_{J^{-}(X(T_{Z_{k}}))}] = T_{Z_{k}} + \pi(a)\Psi(a, J(a))o(1).$$
(A.32)

Therefore

$$\mathbb{E}_{a}[T_{Z_{k+1}}] = \mathbb{E}_{a}[T_{Z_{k}}] + \pi(a)\Psi(a, J(a))o(1)$$
(A.33)

and the claim follows by induction.

A.6 Rapid transition

Proof of Corollary 3.5. Recall from (2.7) that $G_{T_Z}(a,a) = \pi(a)\mathcal{R}(a \leftrightarrow Z) \geq \pi(a)\mathcal{R}(a \leftrightarrow J(a))$. Combined with Corollary 3.4, we get

$$\mathbb{E}_{a}[T_{Z} - T_{a}^{(N_{Z})}] \leq \mathbb{E}_{a}[T_{Z}] - G_{T_{Z}}(a, a) = \pi(a)\mathcal{R}(a \leftrightarrow Z)o(1)$$
(A.34)

as $\lambda \to \infty$.

A.7 Renewal arguments

Proof of Proposition 3.6. Replacing δT_k with $\delta T_k/\mu$, we may assume that $\mu = 1$. Note that $M = (1/\varepsilon - 1)\mu + \eta$, which gives

$$1 = \left(\frac{1}{\varepsilon} - 1\right)\frac{\mu}{M} + \frac{\eta}{M} = \frac{1}{\varepsilon}\left(1 - \varepsilon + \varepsilon\frac{\eta}{\mu}\right)\frac{\mu}{M}.$$
 (A.35)

Letting $\lambda \to \infty$, we get $\varepsilon M = 1 + o(1)$ and $\eta/M = o(1)$.

Let $G(\theta) \triangleq \mathbb{E}[e^{i\theta\delta T} | B = 0]$ and $H(\theta) \triangleq \mathbb{E}[e^{i\theta\delta T} | B = 1]$ be the characteristic functions of δT conditional on B = 0 and B = 1. The characteristic function of T_N can be written as

$$F(\theta) \triangleq \mathbb{E}[e^{i\theta T_N}] = \sum_{n\geq 1} (1-\varepsilon)^{n-1} \varepsilon G(\theta)^{n-1} H(\theta) = \frac{\varepsilon H(\theta)}{1-(1-\varepsilon)G(\theta)}.$$
 (A.36)

Therefore the characteristic function of T_N/M is

$$F(\theta/M) = \mathbb{E}[e^{i\theta \frac{T_N}{M}}] = \frac{\varepsilon H(\theta/M)}{1 - (1 - \varepsilon)G(\theta/M)}.$$
(A.37)

It remains to show that $F(\theta/M) \to \tilde{F}(\theta)$ as $\lambda \to \infty$, where $\tilde{F}(\theta) \triangleq \frac{1}{1-i\theta}$ is the characteristic function of an exponential random variable with rate 1.

To estimate $H(\theta/M)$, we note that, conditional on B = 1, $\delta T/M$ is a positive random variable whose expected value $\frac{\eta}{M}$ tends to 0. Therefore $\delta T/M$ converges in distribution to a unit mass at 0, and hence $H(\theta/M) = 1 + o(1)$.

For $G(\theta/M)$, we need a more accurate estimate. We note that, conditional on B = 0, δT is a positive random variable with mean 1. Therefore $G(\theta)$ is continuously differentiable with G'(0) = i, and a Taylor approximation gives $G(\theta) = 1 + i\theta + o(\theta)$ as $\theta \to 0$. It follows that, for each $\theta \in \mathbb{R}$, $G(\theta/M) = 1 + i\frac{1}{M}\theta + o(\frac{1}{M}) = 1 + i\varepsilon\theta + o(\varepsilon)$ as $\lambda \to \infty$.

Altogether, for each $\theta \in \mathbb{R}$, we get

$$F(\theta/M) = \frac{\varepsilon[1+o(1)]}{1-(1-\varepsilon)\left(1+\mathrm{i}\varepsilon\theta+o(\varepsilon)\right)} \to \frac{1}{1-\mathrm{i}\theta}$$
(A.38)

as $\lambda \to \infty$. Therefore T_N/M converges in distribution to an exponential random variable with rate 1. Finally, since the exponential distribution $t \to e^{-t}$ is continuous, the convergence in (3.2) is uniform.

Proof of Corollary 3.7. Let $\delta T \triangleq T^+_{\{a\}\cup Z}$ be the first hitting time of $\{a\} \cup Z$, and choose $B \triangleq 1$ if $T_Z < T^+_a$ and $B \triangleq 0$ otherwise. From Corollary 3.4, it follows $M = \mathbb{E}_a[T_Z] \asymp \pi(a)\Psi(a, Z) = \pi(a)\Psi(a, J(a)) \to \infty$ as $\lambda \to \infty$. It follows that $\varepsilon = \mathbb{P}_a(T_Z < T^+_a) = \frac{1}{\pi(a)\mathcal{R}(a \leftrightarrow Z)} \asymp \frac{1}{M} = o(1)$. Furthermore, $\frac{\eta}{M} = o(1)$ by Corollary 3.5, where $\eta = \mathbb{E}_a[T_Z \mid T_Z < T^+_a]$. The claim follows from Proposition 3.6.

To verify the continuous-time statement, we note that

$$\varepsilon' \triangleq \mathbb{P}_{a}(\hat{T}_{Z} < \hat{T}_{a}^{+}) = \mathbb{P}_{a}(T_{Z} < T_{a}^{+}),$$

$$M' \triangleq \mathbb{E}_{a}[\hat{T}_{Z}] = \frac{1}{\gamma} \mathbb{E}_{a}[T_{Z}],$$

$$\eta' \triangleq \mathbb{E}_{a}[\hat{T}_{Z} \mid \hat{T}_{Z} < \hat{T}_{a}^{+}] = \frac{1}{\gamma} \mathbb{E}_{a}[T_{Z} \mid T_{Z} < T_{a}^{+}],$$
(A.39)

the last two equalities following by simple calculations, and apply again Proposition 3.6.

Proof of Proposition 3.8. Let $\beta > 0$ be a constant such that $\sup_{x \in A} \mathbb{E}_x [T_{\partial A}] \leq \beta \Gamma(A)$ for all sufficiently large λ . By the Markov inequality, we have

$$\mathbb{P}_x\left(T_{\partial A} > m\Gamma(A)\right) \le \frac{\beta}{m} \tag{A.40}$$

 \square

for every $x \in A$ and every constant $m \ge 1$. Chopping time into intervals of length $m\Gamma(A)$ and applying this inequality iteratively we get, via the Markov property and time homogeneity, that

$$\mathbb{P}_x\left(T_{\partial A} > nm\Gamma(A)\right) \le \left(\frac{\beta}{m}\right)^n \tag{A.41}$$

for $n = 1, 2, \dots$ Setting $n = \lfloor \frac{1}{m} \rho \rfloor$ we obtain

$$\mathbb{P}_x\left(T_{\partial A} > \rho\Gamma(A)\right) \le \left(\frac{\beta}{m}\right)^{\left\lfloor\frac{1}{m}\rho\right\rfloor} \asymp \left(\frac{\beta}{m}\right)^{\frac{1}{m}\rho}.$$
(A.42)

Setting $m \triangleq \beta e$ gives the smallest value for $\left(\frac{\beta}{m}\right)^{\frac{1}{m}}$, hence the sharpest inequality (A.42). The claim follows for $\alpha \triangleq e^{-\frac{1}{\beta e}}$.

Proof of Proposition 3.9. For $x \in A$, we can write

$$\mathbb{P}_{x}\left(T_{B_{1}} > \rho\Gamma(A) \,\middle|\, T_{B_{1}} < T_{B_{2}}\right) = \frac{\mathbb{P}_{x}\left(T_{B_{2}} > T_{B_{1}} > \rho\Gamma(A)\right)}{\mathbb{P}_{x}(T_{B_{1}} < T_{B_{2}})} \le \frac{\mathbb{P}_{x}\left(T_{\partial A} > \rho\Gamma(A)\right)}{\mathbb{P}_{x}(T_{B_{1}} < T_{B_{2}})} \tag{A.43}$$

By Proposition 3.8, we have $\mathbb{P}_x(T_{\partial A} > \rho \Gamma(A)) \preceq \alpha^{\rho}$ for some constant $\alpha > 0$ independent of ρ . Let w be a simple path from x to B_1 that does not pass through ∂A . The length of w is at most |A| and so $\mathbb{P}_x(T_{B_1} < T_{B_2}) \geq \mathbb{P}_x(X$ follows $w) \geq \kappa^{|A|}$. The claim follows. \Box

Proof of Proposition 3.10. We have

$$\mathbb{E}_{x}\left[T_{B_{1}} \mid T_{B_{1}} < T_{B_{2}}\right] = \sum_{t \ge 0} \mathbb{P}_{x}\left(T_{B_{1}} > t \mid T_{B_{1}} < T_{B_{2}}\right)$$
(A.44)

$$=\sum_{i=0}^{\infty}\sum_{j=0}^{\lceil\rho\Gamma(A)\rceil-1}\mathbb{P}_x\left(T_{B_1}>i\lceil\rho\Gamma(A)\rceil+j\,|\,T_{B_1}< T_{B_2}\right).$$
(A.45)

Using the bound in Proposition 3.9 iteratively, we get, via the Markov property and time homogeneity, that

$$\mathbb{P}_x\left(T_{B_1} > i\lceil\rho\Gamma(A)\rceil + j \mid T_{B_1} < T_{B_2}\right) \preceq \left(\alpha^{\rho} \kappa^{-|A|}\right)^i, \qquad (A.46)$$

which gives

$$\mathbb{E}_x\left[T_{B_1} \mid T_{B_1} < T_{B_2}\right] \preceq \rho \Gamma(A) \sum_{i=0}^{\infty} \left(\alpha^{\rho} \kappa^{-|A|}\right)^i = \rho \Gamma(A) \frac{1}{1 - \alpha^{\rho} \kappa^{-|A|}} \asymp \rho \Gamma(A) \tag{A.47}$$

as $\lambda \to \infty$.

A.8 Critical gate

Proof of Proposition 3.11. Suppose that $r(x, y) \leq \Psi(A, B)$. Since $x \in S$, there is a path $A \rightsquigarrow x$ with $\Psi(A \rightsquigarrow x) \leq \Psi(A, B)$ that does not pass Q^* . Continuing this path with the transition $x \to y$, we obtain another path $A \rightsquigarrow x \to y$ with $\Psi(A \rightsquigarrow x \to y) \leq \Psi(A, B)$ that does not hit Q^* , except possibly at y. But, since y is assumed to be outside S, it must be in Q^* . By assumption, $\Psi(y, B) \prec \Psi(A, B)$, which means that there is a path $y \rightsquigarrow B$ with $\Psi(y \rightsquigarrow B) \prec \Psi(A, B)$. Gluing this path with $A \rightsquigarrow x \to y$, we get an optimal path $A \rightsquigarrow x \to y \sim B$, which, by definition, must pass through the critical gate. It follows that x must be in Q, because $A \rightsquigarrow x$ does not pass Q^* and $y \rightsquigarrow B$ does not pass Q.

Proof of Proposition 3.12. The upper bound follows from the simplified Nash-Williams inequality in (2.12). For the lower bound, we use the extended dual Nash-Williams inequality (Proposition 2.1).

To get the upper bound, let $S \triangleq S(A, Q, Q^*, B)$ be the set of states behind the critical gate. By the simplified Nash-Williams inequality in (2.12) and Proposition 3.11, we have

$$\mathcal{C}(A \leftrightarrow B) \le \mathcal{C}(S \leftrightarrow S^{\mathsf{c}}) = c(S, S^{\mathsf{c}}) = c(Q, Q^*) + o(\frac{1}{\Psi(A, B)}) = c(Q, Q^*) \left[1 + o(1)\right]$$
(A.48)

as $\lambda \to \infty$.

Next we verify the lower bound. For each $x \in Q$ and $y \in Q^*$ with $x \sim y$, let $\omega_{x,y}$ be an optimal path $A \rightsquigarrow x \to y \rightsquigarrow B$ whose parts $A \rightsquigarrow x$ and $y \rightsquigarrow B$ are also optimal. Thus, the transition $x \to y$ is the unique transition on $\omega_{x,y}$ whose resistance has the highest order of magnitude as $\lambda \to \infty$. For each pair (a, b) with $a \sim b$, let n(a, b) denote the number of pairs (x, y) such that $\omega_{x,y}$ passes through $a \to b$. By the extended dual Nash-Williams inequality (Proposition 2.1), we have

$$\mathcal{C}(A \leftrightarrow B) \ge \sum_{\substack{x \in Q \\ x \sim y}} \sum_{\substack{y \in Q^* \\ x \sim y}} \frac{1}{\sum_{(a,b) \in \omega_{x,y}} n(a,b)r(a,b)}.$$
(A.49)

But

$$\sum_{(a,b)\in\omega_{x,y}} n(a,b)r(a,b) = r(x,y) + o(\Psi(A,B))$$
(A.50)

as $\lambda \to \infty$. Hence

$$\mathcal{C}(A \leftrightarrow B) \ge \sum_{\substack{x \in Q \\ x \sim y}} \sum_{\substack{y \in Q^* \\ x \sim y}} c(x, y) \left[1 + o(1)\right]$$
(A.51)

as $\lambda \to \infty$.

Proof of Proposition 3.13. Let $N_{T_B}(x \to y)$ denote the number of times the chain moves through transition $x \to y$ until T_B . Using (2.7), we have

$$\mathbb{E}_a[N_{T_B}(x \to y)] = G_{T_B}(a, x)K(x, y) = \mathcal{R}(a \leftrightarrow B) \mathbb{P}_x(T_a < T_B)c(x, y).$$
(A.52)

According to Proposition 3.12, we have the estimate $\mathcal{R}(a \leftrightarrow B) = \frac{1+o(1)}{c(Q,Q^*)}$ as $\lambda \to \infty$. Therefore

$$\mathbb{E}_{a}[N_{T_{B}}(x \to y)] = \mathbb{P}_{x}(T_{a} < T_{B})\frac{c(x, y)}{c(Q, Q^{*})}[1 + o(1)]$$
(A.53)

as $\lambda \to \infty$.

- (i) Suppose that $(x, y) \in (S \times S^{\mathsf{c}}) \setminus (Q \times Q^*)$ with $x \sim y$. Then, according to the Proposition 3.11, we have $c(x, y) \prec \frac{1}{\Psi(a,B)} \approx c(Q, Q^*)$. Therefore $\mathbb{E}_a[N_{T_B}(x \to y)] = o(1)$ as $\lambda \to \infty$. That $\mathbb{P}_a(T_{xy} < T_B) = o(1)$ follows from the Markov inequality.
- (ii) Suppose that $(x, y) \in S \times S^{c}$ with $x \sim y$. Exchanging x and y in (A.53), we have

$$\mathbb{E}_{a}[N_{T_{B}}(y \to x)] = \mathbb{P}_{y}(T_{a} < T_{B})\frac{c(x,y)}{c(Q,Q^{*})}[1 + o(1)].$$
(A.54)

We consider two cases. If $y \notin Q^*$, then we have (by Proposition 3.11) that $c(x,y) \prec \frac{1}{\Psi(a,B)} \approx c(Q,Q^*)$. Therefore $\mathbb{P}_a(T_{yx} < T_B) \leq \mathbb{E}_a[N_{T_B}(y \to x)] = o(1)$. If, on the other hand, $y \in Q^*$, then, by definition, $\Psi(y,B) \prec \Psi(a,B)$. It follows from Proposition 2.4 that

$$\mathbb{P}_{y}(T_{a} < T_{B}) \le O(1)\frac{\Psi(y, B)}{\Psi(a, B)} = o(1)$$
(A.55)

as $\lambda \to \infty$. Therefore again $\mathbb{P}_a(T_{yx} < T_B) \leq \mathbb{E}_a[N_{T_B}(y \to x)] = o(1)$.

(iii) By assumption, $\Psi(a, x) \prec \Psi(a, B)$. Using Proposition 2.4, we get

$$\mathbb{P}_x(T_a < T_B) \ge 1 - O(1) \frac{\Psi(a, x)}{\Psi(a, B)} = 1 - o(1).$$
(A.56)

Therefore

$$\mathbb{E}_{a}[N_{T_{B}}(x \to y)] = \frac{c(x, y)}{c(Q, Q^{*})}[1 + o(1)]$$
(A.57)

as $\lambda \to \infty$. By the Markov inequality,

$$\mathbb{P}_{a}(T_{xy} < T_{B}) \le \frac{c(x,y)}{c(Q,Q^{*})} [1 + o(1)]$$
(A.58)

as $\lambda \to \infty$. To see that the equality must hold, we combine the latter inequality with the result of the first part to write

$$1 \le \sum_{\bar{x} \in S} \sum_{\bar{y} \in S^{c}} \mathbb{P}_{a}(T_{\bar{x}\bar{y}} < T_{B}) \le o(1) + \sum_{\bar{x} \in Q} \sum_{\bar{y} \in Q^{*}} \frac{c(\bar{x}, \bar{y})}{c(Q, Q^{*})} [1 + o(1)] = 1 + o(1).$$
(A.59)

We conclude that

$$\mathbb{P}_{a}(T_{xy} < T_{B}) = \frac{c(x,y)}{c(Q,Q^{*})}[1 + o(1)]$$
(A.60)

as $\lambda \to \infty$.

A.9 Critical resistance of standard paths

Proof of Lemma 5.1. Let $\omega(k_0), \omega(k_1), \ldots, \omega(k_m)$ be the backbone of ω . Let us identify the critical resistance of the segment $\omega^{(i)} \triangleq \omega(k_{i-1}) \to \omega(k_{i-1}+1) \to \cdots \to \omega(k_i)$ corresponding to $A_{i-1} \to A_i$. Set $s \triangleq \max\{|A_{i-1}|, |A_i|\}$. By symmetry, we can assume that $A_i \supseteq A_{i-1}$, in which case $s = |A_i|$. Based on whether $N(A_i) \subseteq N(A_{i-1})$ or not, we have two possibilities:

When $N(A_i) \not\subseteq N(A_{i-1})$ (Case 2), we have

$$\Psi(\omega^{(i)}) = r(x, y) = \frac{\gamma}{\pi(x)} = \frac{\gamma}{\pi(u)} \frac{\lambda^{\Delta(x) + |x_V|}}{\bar{\lambda}^{|x_V|}}$$
(A.62)

Observing that $|x_V| = s - 1$ and $\Delta(x) = \Delta(\omega(k_i)) = \Delta(s)$, we get

$$\Psi(\omega^{(i)}) = r(x,y) = \frac{\gamma}{\pi(u)} \frac{\lambda^{\Delta(s)+s-1}}{\bar{\lambda}^{s-1}} = \frac{\gamma}{\pi(u)} \lambda^{\Delta(s)-\alpha(s-1)+o(1)} .$$
(A.63)

When $N(A_i) \subseteq N(A_{i-1})$ (Case 1), we similarly get

$$\Psi(\omega^{(i)}) = r\left(\omega(k_{i-1}), \omega(k_i)\right) = \frac{\gamma}{\pi(u)} \frac{\lambda^{\Delta(s)+s}}{\bar{\lambda}^s} \prec \frac{\gamma}{\pi(u)} \frac{\lambda^{\Delta(s)+s-1}}{\bar{\lambda}^{s-1}} = \frac{\gamma}{\pi(u)} \lambda^{\Delta(s)-\alpha(s-1)+o(1)} .$$
(A.64)

Letting i run over $\{1, 2, ..., n\}$ and maximizing $g(s) = \Delta(s) - \alpha(s-1)$, we find that

$$\Psi(\omega) = \sup_{i} \Psi(\omega^{(i)}) \le \frac{\gamma}{\pi(u)} \frac{\lambda^{\Delta(s^{\dagger}) + s^{\dagger} - 1}}{\bar{\lambda}^{s^{\dagger} - 1}} = \frac{\gamma}{\pi(u)} \lambda^{\Delta(s^{\dagger}) - \alpha(s^{\dagger} - 1) + o(1)} .$$
(A.65)

Next, suppose that the progression is nested, that is, $A_0 \subsetneq A_1 \subsetneq \cdots \subsetneq A_m$. Observe that the segment $\omega^{(i)}$ that achieves the maximum of $\Psi(\omega^{(i)})$ cannot be of the first type in (A.61), unless i = 1 and $N(A_1) \subseteq N(A_0)$. So, assume that $N(A_1) \subseteq N(A_0)$, and let s^{\dagger} be a maximiser of g(s) over $\{|A_i|: 0 < i \le m\} = \{s_{\min} + 1, \ldots, s_{\max}\}$. Let $0 < i \le m$ be such that $s^{\dagger} = |A_i|$. Since $|A_i| > |A_{i-1}|$, we find from (A.63) that

$$\Psi(\omega^{(i)}) = \frac{\gamma}{\pi(u)} \frac{\lambda^{\Delta(s^{\dagger})+s^{\dagger}-1}}{\bar{\lambda}^{s^{\dagger}-1}} = \frac{\gamma}{\pi(u)} \lambda^{\Delta(s^{\dagger})-\alpha(s^{\dagger}-1)+o(1)} .$$
(A.66)

This means that the equality in (A.65) is achieved.

Proof of Lemma 5.2. Let $\omega \triangleq \omega(0) \to \omega(1) \to \cdots \to \omega(n)$ be a standard path and $A_0 \subsetneq A_1 \subsetneq \cdots \subsetneq A_m$ the associated nested isoperimetric progression. Let $\sigma : \omega(0) \rightsquigarrow \omega(n)$ be an arbitrary path from $\omega(0)$ to $\omega(n)$. We show that $\Psi(\sigma) \succeq \Psi(\omega)$ as $\lambda \to \infty$. It would then follow that $\Psi(\omega(0), \omega(n)) \asymp \Psi(\omega)$, that is, ω is optimal.

For $0 < i \le m$, let $\omega^{(i)} \triangleq \omega(k_{i-1}) \to \omega(k_{i-1}+1) \to \cdots \to \omega(k_i)$ be the segment of ω corresponding to $A_{i-1} \to A_i$. As observed in the proof of Lemma 5.1, the segment $\omega^{(i)}$ has one of the two forms in (A.61). Let $s \triangleq |A_i|$. We show that $\Psi(\sigma) \succeq \Psi(\omega^{(i)})$.

When following σ , the number of particles on V goes from $|A_0|$ to $|A_m|$, each step having at most one more particle on V than the previous step. Therefore, there are configurations on σ that have exactly s particles on V. Let $\sigma(\ell)$ be the first configuration on σ with s particles on V. Since $s > |A_0|$, we have $\ell \ge 1$ and the transition $\sigma(\ell - 1) \rightarrow \sigma(\ell)$ is of the type $+\mathbf{V}$ (i.e., adding a particle on V).

When segment $\omega^{(i)}$ satisfies Case 1 of (A.61), the resistance of the transition $\sigma(\ell - 1) \rightarrow \sigma(\ell)$ is at least as large as the critical resistance of $\omega^{(i)}$, because

$$r(\sigma(\ell-1), \sigma(\ell)) = \frac{\gamma}{\pi(\sigma(\ell))} \succeq \frac{\gamma}{\pi(\omega(k_i))} = r(\omega(k_{i-1}), \omega(k_i)) = \Psi(\omega^{(i)}) , \qquad (A.67)$$

where the inequality follows from the isoperimetric optimality of $\omega(k_i)$.

On the other hand, when $\omega^{(i)}$ satisfies Case 2 of (A.61), we have $N(A_i) \not\subseteq N(A_{i-1})$, hence $\ell \geq 2$. There are two possibilities for the transition $\sigma(\ell-2) \to \sigma(\ell-1)$:

$$\sigma(\ell-2) \bullet + \sigma(\ell-1) \circ \sigma(\ell-1) \circ \sigma(\ell-1) \circ \sigma(\ell-2) \bullet \sigma(\ell)$$
Case 1 Case 2
$$(A.68)$$

The first case is when $\sigma(\ell - 1)$ is obtained from $\sigma(\ell - 2)$ by adding a particle. Then the resistance of the transition $\sigma(\ell - 2) \rightarrow \sigma(\ell - 1)$ is strictly larger than $\Psi(\omega^{(i)}) = r(x, y)$. Namely,

$$r(\sigma(\ell-2),\sigma(\ell-1)) = \frac{\gamma}{\pi(\sigma(\ell-1))} = \frac{\gamma}{\pi(\sigma(\ell))}\bar{\lambda} \succ \frac{\gamma}{\pi(\omega(k_i))}\frac{\bar{\lambda}}{\bar{\lambda}} = \frac{\gamma}{\pi(x)} = r(x,y) .$$
(A.69)

The second case is when $\sigma(\ell - 1)$ is obtained from $\sigma(\ell - 2)$ by removing a particle. This particle must be removed from U, for otherwise $\sigma(\ell - 2)$ would already have s particles on V, which contradicts the choice of $\sigma(\ell)$. In this case the resistance of the transition $\sigma(\ell - 2) \rightarrow \sigma(\ell - 1)$ is still no smaller than $\Psi(\omega^{(i)}) = r(x, y)$, because

$$r(\sigma(\ell-2), \sigma(\ell-1)) = \frac{\gamma}{\pi(\sigma(\ell-2))} = \frac{\gamma}{\pi(\sigma(\ell))} \frac{\bar{\lambda}}{\bar{\lambda}} \succeq \frac{\gamma}{\pi(\omega(k_i))} \frac{\bar{\lambda}}{\bar{\lambda}} = \frac{\gamma}{\pi(x)} = r(x, y) .$$
(A.70)

Thus, in both cases we get that the critical resistance of σ is at least $\Psi(\omega^{(i)}) = r(x, y)$.

In conclusion, $\Psi(\sigma) \succeq \Psi(\omega^{(i)})$. Running *i* over $\{1, 2, ..., m\}$, we find that $\Psi(\sigma) \succeq \Psi(\omega)$. Since σ was arbitrary, ω is optimal.

Proof of Proposition 5.3. Since the graph is connected and $V \neq \emptyset$, the neighbourhood N(a) of every site $a \in V$ is non-empty. The claim thus follows immediately from Lemmas 5.1 and 5.2.

A.10 No-trap condition via ordering

Proof of Proposition 5.4. Consider $x \notin \{u, v\}$. Let $i \in U$ and $j \in V$ be two adjacent sites that are not occupied in x. Such sites exist. Indeed, $N(U \setminus x_U) \not\subseteq x_V$, otherwise the graph would not be connected. By assumption, there is a standard path $u = \omega(0) \to \omega(1) \to \cdots \to \omega(m) \in J(u)$ whose first particle on V is on site j. Note that this path starts by removing particles from neighbours of j until it is possible to place a particle on site j. Since re-ordering the removal of these particles from U does not affect the condition of being a standard path, we may assume that the first particle to be removed is from site i.

We construct a path $\sigma: x \rightsquigarrow y$ from x to a configuration $y \in J^-(x)$ that verifies the claim $\pi(x)\Psi(x,J^-(x)) \prec \pi(u)\Psi(u,J(u))$. The idea is to follow the moves of the path ω . Specifically, for $k = 0, 1, \ldots, m$, define $\sigma'(k) \triangleq x \lor \omega(k)$. The sequence $x = \sigma'(0), \sigma'(1), \ldots, \sigma'(m)$ potentially has repeated elements. For instance, $\sigma'(1) = \sigma'(0)$ because x has no particle on i. Removing the repeated elements from this sequence, we obtain a path $\sigma(0) \to \sigma(1) \to \cdots \to \sigma(\bar{m})$, which we claim has the right property. Observe that this indeed makes a path: $\sigma'(k)$ and $\sigma'(k+1)$ differ in at most one position.

We will verify that

(i)
$$\pi(\sigma'(m)) \succ \pi(x)$$
,

(ii) $\pi(x)r(\sigma'(k), \sigma'(k+1)) \prec \pi(u)r(\omega(k), \omega(k+1))$ for each $k = 0, 1, \dots, m-1$ such that $\sigma'(k)$ and $\sigma'(k+1)$ are not the same.

Claim (i) means that $y \triangleq \sigma'(m)$ is in $J^{-}(x)$. Claim (ii) implies that

$$\pi(x)\Psi(x,J^{-}(x)) \preceq \sup_{0 \le \ell < \bar{m}} \pi(x)r(\sigma(\ell),\sigma(\ell+1))$$

$$\prec \sup_{0 \le k < m} \pi(u)r(\omega(k),\omega(k+1)) = \pi(u)\Psi(u,J(u))$$
(A.71)

as $\lambda \to \infty$, which proves the proposition.

To verify the above claims, we note that

$$r(\omega(k), \omega(k+1)) = \frac{\gamma}{\max\left\{\pi(\omega(k)), \pi(\omega(k+1))\right\}} = \begin{cases} \frac{\gamma}{\pi(\omega(k))}, & \text{if } \omega(k) \xrightarrow{-\mathbf{U}} \omega(k+1), \\ \frac{\gamma}{\pi(\omega(k+1))}, & \text{if } \omega(k) \xrightarrow{+\mathbf{V}} \omega(k+1), \end{cases}$$
(A.72)

$$r(\sigma'(k), \sigma'(k+1)) = \frac{\gamma}{\max\left\{\pi(\sigma'(k)), \pi(\sigma'(k+1))\right\}} = \begin{cases} \frac{\gamma}{\pi(\sigma'(k))} & \text{if } \omega(k) \xrightarrow{-\mathbf{U}} \omega(k+1), \\ \frac{\gamma}{\pi(\sigma'(k+1))} & \text{if } \omega(k) \xrightarrow{+\mathbf{V}} \omega(k+1) \end{cases}$$
(A.73)

provided $\sigma'(k)$ and $\sigma'(k+1)$ are not the same. Claim (ii) boils down to verifying that

$$\frac{\pi(u)}{\pi(\omega(k))} \succ \frac{\pi(x)}{\pi(\sigma'(k))} = \frac{\pi(x)}{\pi(x \lor \omega(k))}$$
(A.74)

for k = 1, 2, ..., m (recall: $\sigma'(0) = \sigma'(1)$). The same inequality for k = m also proves Claim (i), because $\frac{\pi(u)}{\pi(\omega(m))} \leq 1$. Finally, using the identity

$$\pi(x \lor \omega(k))\pi(x \land \omega(k)) = \pi(x)\pi(\omega(k)) \tag{A.75}$$

(see Section 5.1), the proof of the inequality in (A.74) reduces to the proof of the following claim. The configuration $x \wedge \omega(k)$ roughly keeps track of the moves that we are "saving" by starting the path from x rather than u.

Claim: For k = 1, 2, ..., m, $\pi(x \land \omega(k)) \prec \pi(u)$ as $\lambda \to \infty$.

Argument. Let s denote the number of particles that $x \wedge \omega(k)$ has on V. We consider three separate cases.

Case 1: s = 0.

The configuration $x \wedge \omega(k)$ has no particle on V. Moreover, the choice of ω ensures that $x \wedge \omega(k)$ has no particle on site $i \in U$. It immediately follows that $\pi(x \wedge \omega(k)) \prec \pi(u)$.

Case 2:
$$0 < s < |\omega_V(m)|$$
.

Let k_1 be the first integer for which $\omega(k_1)$ has s particles on V. Since ω is a standard path, $\omega(k_1)$ is isoperimetrically optimal. Therefore

$$\pi(x \wedge \omega(k)) = \pi(u)\bar{\lambda}^s \lambda^{-\Delta(x \wedge \omega(k))-s} \preceq \pi(u)\bar{\lambda}^s \lambda^{-\Delta(s)-s} = \pi(\omega(k_1)) \prec \pi(u).$$
(A.76)

(For the latter inequality, recall that $\omega(k_1) \notin J(u)$.)

Case 3: $s = |\omega_V(m)|$.

This is impossible. Indeed, every particle that $x \wedge \omega(k)$ has on V is also present in $\omega(m)$. But, by the choice ω , $\omega(m)$ has a particle on site $j \in V$ on which x has no particle. Therefore $x \wedge \omega(k)$ has strictly less particles on V than $\omega(m)$.

This concludes the proof.

A.11 Passing the bottleneck

Proof of Lemma 5.7. Suppose that x is a basic configuration in ω with $|x_V| = s$ particles on V. By the remark before the lemma, we have

$$\Psi(\omega) \ge \frac{\gamma}{\pi(x)} = \frac{\gamma}{\pi(u)} \frac{\lambda^{|U \setminus x_U|}}{\bar{\lambda}^{|x_V|}} = \frac{\gamma}{\pi(u)} \lambda^{\Delta(x) - \alpha|x_V| + o(1)}.$$
(A.77)

Writing $\Delta(x) = \Delta(s) + \Delta(x) - \Delta(s)$, $\Delta(s) = \Delta(s^*) + d\Delta(s)$ and $s = s^* + ds$, and using the assumption we obtain

$$\Psi(\omega) \geq \frac{\gamma}{\pi(u)} \lambda^{\Delta(s^*) - \alpha(s^* - 1) + o(1)} \lambda^{\Delta(x) - \Delta(s) + d\Delta(s) - \alpha(ds + 1)}$$

$$\geq \frac{\gamma}{\pi(u)} \lambda^{\Delta(s^*) - \alpha(s^* - 1) + o(1)} \lambda^{\Delta(x) - \Delta(s) - \varepsilon}.$$
(A.78)

On the other hand, since ω is optimal, we know by Lemma 5.3 that

$$\Psi(\omega) = \Psi(u, J(u)) = \frac{\gamma}{\pi(u)} \lambda^{\Delta(s^*) - \alpha(s^* - 1) + o(1)}.$$
(A.79)

It follows that $\Delta(x) - \Delta(s) - \varepsilon \leq 0$, i.e., x is ε -optimal. To see the latter claim, note that any configuration that is ε -optimal for some $\varepsilon < 1$ is, in fact, optimal.

Proof of Lemma 5.8. Suppose that $x = \omega(k)$ is the first configuration in ω with $|x_V| = s + 1$ particles on V. This means that $\omega(k)$ has one more particle on V compared to $\omega(k-1)$. Observe that k must be at least 2 for otherwise we get a contradiction with the connectedness of the graph. There are two possibilities for $\omega(k-2)$:

In the first case, $\omega(k-2)$ has one less particle than $\omega(k-1)$. This means that $\omega(k-1)$ is a basic step on ω . Since $\omega(k-1)$ has s particles on V and $d\Delta(s) + \varepsilon \ge \alpha(ds+1)$, Lemma 5.7 implies that $\omega(k-1)$ is isoperimetrically ε -optimal. Therefore, $\Delta(\omega(k)) = \Delta(\omega(k-1)) - 1 \le \Delta(s) + \varepsilon - 1$. Using the assumption $\Delta(s+1) \ge \Delta(s)$, we obtain that $x = \omega(k)$ is $(\varepsilon - 1)$ -optimal.

In the second case, $\omega(k-2)$ has one more particle than $\omega(k-1)$. By the choice of $x = \omega(k)$, this extra particle is on U. Otherwise $\omega(k-2)$ would already have s+1 particles on V. Now, $\omega(k-2)$ is a basic configuration on ω with s particles on V. Therefore the assumption $d\Delta(s) + \varepsilon \ge \alpha(ds+1)$ and Lemma 5.7 imply that $\omega(k-2)$ is isoperimetrically ε -optimal. Therefore $\Delta(\omega(k)) = \Delta(\omega(k-2)) \le \Delta(s) + \varepsilon$. By assumption, we also have $\Delta(s+1) \ge \Delta(s)$. Hence $\Delta(\omega(k)) \le \Delta(s+1) + \varepsilon$, which means that $\omega(k)$ is ε -optimal.

Proof of Lemma 5.9. Let $\omega(i)$ be the next basic configuration after $\omega(p)$. Since $\omega(p)$ is the last basic configuration before $\omega(q)$ having less than $s^* - 1$ particles on V, $\omega(i)$ must have $s^* - 1$ particles on V. We have either of the following two possibilities when going from $\omega(p)$ to $\omega(i)$ on ω :



Suppose that $\omega(i)$ has $t = t^* + dt$ particles on U. Then $\omega(p)$ has at most t + 1 particles on U.

By the remark before Lemma 5.7, the critical resistance of ω satisfies

$$\Psi(\omega) \ge \frac{\gamma}{\pi(\omega(p))} = \frac{\gamma}{\pi(u)} \frac{\lambda^{|U \setminus \omega_U(p)|}}{\bar{\lambda}^{|\omega_V(p)|}} = \frac{\gamma}{\pi(u)} \lambda^{\Delta(\omega(p)) - \alpha|\omega_V(p)| + o(1)}$$
(A.81)

as $\lambda \to \infty$. Substituting $\Delta(\omega(p)) \ge |U| - (t^* + dt + 1) - (s^* - 2) = \Delta(s^*) - dt + 1$ and $|\omega_V(p)| = s^* - 2$, we get

$$\Psi(\omega) \ge \frac{\gamma}{\pi(u)} \lambda^{\Delta(s^*) - \alpha(s^* - 1) + 1 + \alpha - \mathrm{d}t + o(1)}$$
(A.82)

as $\lambda \to \infty$. But, since ω is optimal, we know from Lemma 5.3 that

$$\Psi(\omega) = \Psi(u, J(u)) = \frac{\gamma}{\pi(u)} \lambda^{\Delta(s^*) - \alpha(s^* - 1) + o(1)}.$$
(A.83)

It follows that $dt \ge 1 + \alpha$. Since dt is integer, $dt \ge 2$, which proves the first claim. In particular,

$$\Delta(\omega(i)) = |U| - (t^* + dt) - (s^* - 1) = \Delta(s^*) + 1 - dt \le \Delta(s^*) - 1 = \Delta(s^* - 1) + \delta - 1, \quad (A.84)$$

ich means $\omega(i)$ is $(\delta - 1)$ -optimal.

which means $\omega(i)$ is $(\delta - 1)$ -optimal.

Proof of Proposition 5.10. Let ω be an optimal path from u to J(u). By definition, $s^* \geq 1$. Let us first assume that $s^* \geq 2$. Let $\omega(q)$ be the first basic configuration in ω that has $s^* + \kappa$ particles on V. Let $\omega(p)$ (with p < q) be the last basic configuration before $\omega(q)$ with $s^* - 2$ particles on V. Finally, let $\omega(r)$ (with p < r < q) be the last (not necessarily basic) configuration before $\omega(q)$ having $s^* - 1$ particles on V. Set $y \triangleq \omega(r)$, $x \triangleq \omega(r-1)$ and $z \triangleq \omega(r+1)$.

Clearly, z is a basic configuration with s^* particles on V and $y \xrightarrow{+v} z$. By Lemmas 5.7 and 5.8, every basic configuration in the segment $\omega(r+1) \rightarrow \omega(r+2) \rightarrow \cdots \rightarrow \omega(q)$ is isoperimetrically optimal. Let $\omega(k_0), \omega(k_1), \ldots, \omega(k_\ell)$ be the subsequence of these basic configurations obtained after removing the repetitions, and set $B_i \triangleq \omega_V(k_i)$. The sequence B_0, B_1, \ldots, B_ℓ satisfies the required properties in part (c).

Let $\omega(t)$ (with $p < t \leq r < q$) be the first basic configuration after $\omega(p)$. Then $\omega(t)$ has $s^* - 1$ particles on V and, according to Lemma 5.9, is isoperimetrically $(\delta - 1)$ -optimal. Note that every configuration $\omega(i)$ with $t \leq i \leq r$ has exactly $s^* - 1$ particles on V. Therefore $\omega_V(i) = \omega_V(t)$ is an isoperimetrically $(\delta - 1)$ -optimal set. In particular, x_V is isoperimetrically $(\delta - 1)$ -optimal. We argue that $x \xrightarrow{-\mathtt{U}} y$. Indeed, otherwise, we would have $x \xrightarrow{+} y$, which means that y is a basic configuration with $\Delta(y) = \Delta(s^*) + 1$. It would then follow that

$$\Psi(\omega) \ge r(x,y) = \frac{\gamma}{\pi(y)} = \frac{\gamma}{\pi(u)} \lambda^{\Delta(y) - \alpha|y_V| + o(1)}$$
$$= \frac{\gamma}{\pi(u)} \lambda^{\Delta(s^*) + 1 - \alpha(s^* - 1) + o(1)} \succ \Psi(u, J(u)),$$
(A.85)

where the latter inequality follows from Proposition 5.3. This contradicts the optimality of ω . Since $x \xrightarrow{-\mathtt{U}} y \xrightarrow{+\mathtt{V}} z$ and z is isoperimetrically optimal, we also get $\Delta(x) = \Delta(z) = \Delta(s^*) = \Delta(s^* - 1) + \delta$, which means x is isoperimetrically δ -optimal.

If $s^* = 1$, we set $t \triangleq 0$ and choose r $(t \le r < q)$ to be the last configuration before $\omega(q)$ having no particle on V. Note that r > t for otherwise the graph will not be connected. In this case, $\omega(t) = u$ is optimal and the rest of the argument goes without change.

A.12Identification of critical gate

Proof of Proposition 5.6. Using Hypothesis (H1) and Proposition 5.3, we have

$$\Psi(u,J(u)) = \frac{\gamma}{\pi(u)} \frac{\lambda^{\Delta(s^*)+s^*-1}}{\bar{\lambda}^{s^*-1}} \cdot = \frac{\gamma}{\pi(u)} \lambda^{\Delta(s^*)-\alpha(s^*-1)+o(1)} \quad \text{as } \lambda \to \infty.$$
(A.86)

We verify that the pair (Q, Q^*) satisfies the four conditions for being a critical pair (Sec. 3.5) between $A \triangleq \{u\}$ and $B \triangleq J(u)$.

First, observe that for every $x \in Q$ and $y \in Q^*$ with $x \sim y$, we have

$$r(x,y) = \frac{\gamma}{\pi(x)} = \frac{\gamma}{\pi(u)} \frac{\lambda^{\Delta(s^*)+s^*-1}}{\bar{\lambda}^{s^*-1}} = \Psi(u,J(u)) , \qquad (A.87)$$

hence the first condition is satisfied.

Let $x \in Q$ and $y \in Q^*$ be such that $x \xrightarrow{-\mathtt{U}} y$. By definition, there exist $A \in \mathfrak{A}$ and $B \in \mathfrak{B}$ such that $y_V = A$ and $y_U = U \setminus N(B)$. Let i be the unique element of $B \setminus A$. Then, $x_V = y_V$ and $x_U = y_U \cup \{j_0\}$ for some $j_0 \in N(i) \setminus N(A)$. (Note that $N(i) \setminus N(A)$ is non-empty. Otherwise, $\Delta(B) = \Delta(A) - 1$, which gives $g(s^* - 1) > g(s^*)$. The latter inequality clearly cannot happen if $s^* > 1$. On the other hand, when $s^* = 1$, the set $N(i) \setminus N(A) = N(i)$ cannot be empty, because the graph is assumed to be connected.) Let j_1, j_2, \ldots, j_d be an enumeration of $N(i) \setminus \{j_0\}$.

According to (H4.b), there is an isoperimetric progression from \emptyset to A, consisting only of sets of size at most $s^* - 1$. Let ω be the path associated to such a progression. Then, by Lemma 5.1,

$$\Psi(\omega) \le \frac{\gamma}{\pi(u)} \frac{\lambda^{\Delta(s^{\dagger})+s^{\dagger}-1}}{\bar{\lambda}^{s^{\dagger}-1}} = \frac{\gamma}{\pi(u)} \lambda^{\Delta(s^{\dagger})-\alpha(s^{\dagger}-1)+o(1)} \qquad \text{as } \lambda \to \infty, \tag{A.88}$$

where s^{\dagger} is the maximiser of g(s) over $\{1, 2, \ldots, s^* - 1\}$. Since $g(s^{\dagger}) < g(s^*)$, we find that $\Psi(\omega) \prec \Psi(u, J(u))$. Let ω' be the path from u to x, obtained by first following ω and then removing particles from j_1, j_2, \ldots, j_d one after another. The resistance of the new transitions are all smaller than r(x, y). Therefore, $\Psi(u, x) \preceq \Psi(\omega') \prec \Psi(u, J(u))$.

Showing that $\Psi(y, J(u)) \prec \Psi(u, J(u))$ is similar. According to (H4.c), there is an isoperimetric progression from B to a set of size \tilde{s} , consisting only of sets of size at least s^* . Let ω be the path associated to such a progression. Then, by Lemma 5.1,

$$\Psi(\omega) \le \frac{\gamma}{\pi(u)} \frac{\lambda^{\Delta(s^{\dagger})+s^{\dagger}-1}}{\bar{\lambda}^{s^{\dagger}-1}} = \frac{\gamma}{\pi(u)} \lambda^{\Delta(s^{\dagger})-\alpha(s^{\dagger}-1)+o(1)} \qquad \text{as } \lambda \to \infty, \tag{A.89}$$

where s^{\dagger} is the maximiser of g(s) over $\{s^* + 1, s^* + 2, \dots, \tilde{s}\}$. Using (H3) we know that $g(s^{\dagger}) < g(s^*)$, from which it follows that $\Psi(\omega) \prec \Psi(u, J(u))$. Let ω' be the path from y to J(u), obtained by first placing a particle on i and then following ω . Note that

$$r(\omega'(0),\omega'(1)) = \frac{\gamma}{\pi(\omega(0))} = \frac{\gamma}{\pi(u)} \frac{\lambda^{\Delta(s^*)+s^*}}{\bar{\lambda}^{s^*}} = \frac{\gamma}{\pi(u)} \lambda^{\Delta(s^*)-\alpha s^*+o(1)} \prec r(x,y) .$$
(A.90)

Therefore, $\Psi(u, x) \preceq \Psi(\omega') \prec \Psi(u, J(u))$.

Lastly, let ω be an optimal path from u to J(u). The trace of ω on V (see Section 5.2) is a progression A_0, A_1, \ldots, A_m with $A_0 = \emptyset$ and $\Delta(A_m) \leq \alpha |A_m|$. Let us verify that this progression is α -bounded in the sense that $\Delta(A_i) - \alpha |A_i| \leq \Delta(s^*) - \alpha s^*$ for each $0 \leq i \leq m$. Indeed, suppose that $\Delta(A_i) - \alpha(|A_i| - 1) > \Delta(s^*) - \alpha(s^* - 1) = g(s^*)$ for some $0 \leq i \leq m$. From (H3), we know that $i \geq 1$. Let $\omega(k)$ be the first configuration in ω such that $\omega_V(k) = A_i$. Since $i \geq 1$ and the graph is connected, we have $k \geq 2$. There are two possibilities for the two transitions leading to $\omega(k)$:

As in the proof of Lemma 5.2, we can verify that in either case,

$$r(\omega(k-2),\omega(k-1)) \succeq \frac{\gamma}{\pi(u)} \lambda^{\Delta(A_i) - \alpha(|A_i| - 1) + o(1)}$$

$$\succ \frac{\gamma}{\pi(u)} \lambda^{\Delta(s^*) - \alpha(s^* - 1) + o(1)} \asymp \Psi(u, J(u)) , \qquad (A.92)$$

which is a contradiction. Since A_0, A_1, \ldots, A_m is α -bounded, according to (H4.d), there exists an index $0 < i \leq m$ such that $A_{i-1} \in \mathfrak{A}$ and $A_i \in \mathfrak{B}$. Let $\omega(k)$ be the first configuration in ω such that $\omega_V = A_i$. Then, the two transitions leading to $\omega(k)$ are of the second type in (A.91), where $x \triangleq \omega(k-2) \in Q$ and $y \triangleq \omega(k-1) \in Q^*$.

We conclude that (Q, Q^*) is a critical pair between u and J(u).

Proof of Proposition 1.4. Condition (H4.a) is clearly satisfied. Condition (H4.b) is the same as (H6.a). Condition (H4.c) follows from (H6.b) and the definition of \mathfrak{B} .

Condition (H4.d) follows from Proposition 5.10. Namely, let A_0, A_1, \ldots, A_n be an α -bounded progression (i.e., a progression satisfying $\Delta(A_i) - \alpha |A_i| \leq \Delta(s^*) - \alpha s^*$) with $A_0 = \emptyset$ and $\Delta(A_n) \leq \alpha |A_n|$. Let ω be the path associated to this progression (see Section 5.2).

Since $\Delta(A_n) \leq \alpha |A_n|$, the path ends at a configuration $\omega(N) \in J(u)$. Furthermore, as in the proof of Lemma 5.1 (and using Proposition 5.3), we can verify that ω is optimal (in the sense of Section 3.5). Proposition 5.10 and (H5) now ensure that there is a $0 \leq k < n$ such that $A_k \in \mathfrak{A}$ and $A_{k+1} \in \mathfrak{B}$. \Box

A.13 Isoperimetric problems

Proof of Lemma 7.2. The proof follows Cirillo and Nardi [17, Lemma 6.16]. Let us refer to the two principal directions of the lattice L as *horizontal* and *vertical*. We say that A is *convex* when its intersection with every horizontal or vertical line induces a (connected) path in L. We first show that

A is convex and connected in L. We afterwards verify that every finite convex and connected set satisfies $N_{1010}(A) = \emptyset$ and $|N_1(A)| - |N_3(A)| = 4$.

First, let us verify that $A \cup N(A)$ is connected in the original lattice. If not, then A can be partitioned into two sets A_1 and A_2 such that $A_1 \cup N(A_1)$ and $A_2 \cup N(A_2)$ are disjoint. We can then shift A_2 to obtain a set A'_2 that is still disjoint from A_1 , but satisfies $N(A'_2) \cap N(A_1) \neq \emptyset$. It follows that $\Delta(A_1 \cup A'_2) < \Delta(A)$, which contradicts the optimality of A.

Next, let $\overline{A} \subseteq V$ be the smallest rectangular region in L having horizontal and vertical sides that contains A. Consider the following construction that enlarges A (Fig. 15). Set $B_0 \triangleq A$. To construct B_t from B_{t-1} , find a vertex $k_t \in V \setminus B_{t-1}$ that is adjacent in L to at least two elements of B_{t-1} and set $B_t \triangleq B_{t-1} \cup \{k_t\}$. It is easy to see that this construction stops precisely when $B_t = \overline{A}$. Furthermore, $\Delta(B_{t-1}) \ge \Delta(B_t)$ with equality if and only if $N_L(k_t) \cap B_{t-1} = \{i, j\}$ where $N(i) \cap N(j) \neq \emptyset$ (i.e., B_{t-1} has exactly two elements adjacent in L to k_t , and those two elements form a right triangle with k_t). The latter happens for every t precisely when A is convex. It follows that $\Delta(A) \ge \Delta(\overline{A})$ with equality if and only if A is convex.

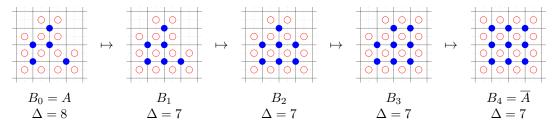


Figure 15: Enlarging a set $A \subseteq V$ into the encompassing rectangle.

We next argue that A is in fact connected in L. Indeed, suppose that A is not connected. Let A_1, A_2, \ldots, A_k be the connected components of A. Since A is convex and $A \cup N(A)$ is connected in the original lattice, we can re-order the sets A_1, A_2, \ldots, A_k in such a way that the two sets $N(A_1 \cup \cdots \cup A_{k-1})$ and N(k) share exactly one element (Fig. 16). However, since A is convex, we can shift A_k to obtain a set A'_k disjoint from $A_1 \cup \cdots \cup A_{k-1}$ such that $N(A'_k)$ and $N(A_1 \cup \cdots \cup A_{k-1})$ share at least two elements. It follows that $\Delta(A_1 \cup \cdots \cup A_{k-1} \cup A'_2) < \Delta(A)$, which is a contradiction.

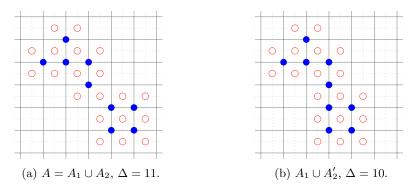


Figure 16: Optimal sets are connected in L. The isoperimetric cost of a convex disconnected set can be decreased by shifting one of the components.

A convex and connected set in L is easily seen to satisfy $N_{1010}(A) = \emptyset$. Let L' be the graph with vertex set U and with an edge between (a, b) and (a', b') if and only if |a' - a| = |b' - b| = 1. This is the lattice dual to L. Since A is connected and convex, the elements of $N_1(A) \cup N_2(A) \cup N_3(A)$ induce a simple cycle in L', which is the contour encompassing A. We denote this cycle by c(A). Since A is convex and connected, there is a natural one-to-one correspondence between the edges of c(A) and the edges of the contour $c(\overline{A})$ encompassing the rectangle \overline{A} . Let us label the vertices of $c(\overline{A})$ with pairs in $\{1, 2, 3\}^2$ as follows (see Fig. 17). Let x be a vertex of $c(\overline{A})$, and let (y, x) and (x, z) be two two edges incident to x. Let (y', x') and (x'', z'') be the edges of c(A) corresponding to (y, x) and (x, z), respectively. If $x' \in N_i(A)$ and $x'' \in N_j(A)$, then we label x with (i, j). Note that the only possible labels are (1, 1), (2, 2), (3, 1) and (1, 3), and that the four corners of $c(\overline{A})$ are precisely the vertices with label (1, 1). Counting reveals that $|N_1(A)| - |N_3(A)| = 4$.

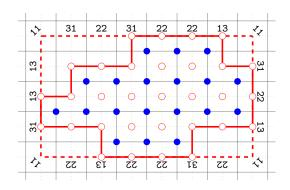


Figure 17: The labeling of the vertices of $c(\overline{A})$.

Proof of Proposition 7.8. Let $S(d,m) \subseteq \{0,1\}^d$ denote the set consisting of the *m* first elements of Harper's isoperimetric ordering of the vertices of H_d . Observe that $S(d, \sum_{i=0}^{r-1} {d \choose i})$ consists precisely of the words $w \in \{0,1\}^d$ with ||w|| < r. For $0 \le k \le {d \choose r}$, we have

$$S\left(d,\sum_{i=0}^{r-1} \binom{d}{i} + k\right) = S\left(d,\sum_{i=0}^{r-1} \binom{d}{i}\right) \cup L(d,r,k)$$
(A.93)

where L(d, r, k) consists of the first k elements of the set $\{w \in \{0, 1\}^d : ||w|| = r\}$ according to the reverse lexicographic ordering.

The sets L(d, r, k) satisfy the recursion

$$L(d,r,k) = \begin{cases} \mathbf{1}L(d-1,r-1,k) & \text{if } 0 < k \le \binom{d-1}{r-1}, \\ \mathbf{1}L(d-1,r-1,\binom{d-1}{r-1}) \cup \mathbf{0}L(d-1,r,k-\binom{d-1}{r-1}) & \text{if } \binom{d-1}{r-1} < k \le \binom{d}{r}, \end{cases}$$
(A.94)

whenever $0 < r \leq d$.

Observe that for $0 < r \le d$, the vertex boundary of $S(d, \sum_{i=0}^{r-1} {d \choose i})$ is simply the set $L(d, r, {d \choose r}) = \{w \in \{0, 1\}^d : \|w\| = r\}$ which has cardinality ${d \choose r}$. Hence, $\Delta_{d+1}(\sum_{i=0}^{r-1} {d \choose i}) = {d \choose r}$. For $0 \le k \le {d \choose r}$, the boundary of $S(d, \sum_{i=0}^{r-1} {d \choose i})$ can be divided into those elements w with $\|w\| = r$ and those with $\|w\| = r + 1$. The first part is simply the set $B_1(d, r, k) \triangleq \{w \in \{0, 1\}^d : \|w\| = r\} \setminus L(d, r, k)$ and has cardinality ${d \choose r} - k$. The second part is $B_2(d, r, k) \triangleq N(L(d, r, k)) \cap \{w \in \{0, 1\}^d : \|w\| = r + 1\}$. The elements of $B_2(d, r, k)$ are the words obtained from the elements of L(d, r, k) by turning a 0 into a 1. Denoting the cardinality of $B_2(d, r, k)$ by $\psi_d(r, k)$, the recursion (7.8) follows easily from (A.94). \Box

A.14 Calculation of the critical size

Proof of Lemma 8.1. Using the explicit expressions (4.20) and (4.21) for $\Delta(s)$, for s > 1 we have

$$g(s) - g(s-1) = \begin{cases} 1 - \alpha & \text{if } s = \ell^2 + 1 \text{ or } s = \ell(\ell+1) + 1 \text{ for some } \ell > 0, \\ -\alpha & \text{otherwise.} \end{cases}$$
(A.95)

Since $-\alpha < 0 < 1 - \alpha$, it follows that every maximiser of g(s) must be of the form $s = \ell^2 + 1$ or $s = \ell(\ell + 1) + 1$ for some $\ell > 0$. Let $g_1(\ell) \triangleq g(\ell^2 + 1) = 2(\ell + 1) - \alpha\ell^2$ and $g_2(\ell) \triangleq g(\ell(\ell + 1) + 1) = 2(\ell + 1) + 1 - \alpha\ell(\ell + 1)$. These are quadratic functions. Since $2/\alpha \notin \mathbb{Z}$, the function g_1 has a unique maximiser at $\ell_1 \triangleq [1/\alpha]$, i.e., the closest integer to $1/\alpha$. Similarly, since $1/\alpha \notin \mathbb{Z}$, the function g_2 has a unique maximiser at $\ell_2 \triangleq \lfloor 1/\alpha \rfloor$, which is the closest integer to $1/\alpha - 1/2$. Note that either $\ell_1 = \ell_2$ or $\ell_1 = \ell_2 + 1$. In either case, it is straightforward to verify that $g_1(\ell_1) < g_2(\ell_2)$. We find that $s^* \triangleq \ell_2(\ell_2 + 1) + 1$ is the unique maximiser of g(s). Finally, observe that $\ell^* = \lceil 1/\alpha \rceil = \lfloor 1/\alpha \rfloor + 1 = \ell_2 + 1$. \Box

Proof of Lemma 8.2. Using the expression (4.23) for $\Delta(s)$, for s > 1 we have

$$g(s) - g(s-1) = \begin{cases} 1 - \alpha & \text{if } s = \ell^2 + (\ell - 1)^2 + r \text{ with } r \in \{1, \ell, 2\ell, 3\ell\}, \\ -\alpha & \text{otherwise.} \end{cases}$$
(A.96)

since $-\alpha < 0 < 1 - \alpha$, it follows that every maximiser of g(s) must be of the form $s = \ell^2 + (\ell - 1)^2 + r$ for some $\ell > 0$ and $r \in \{1, \ell, 2\ell, 3\ell\}$. Let us thus consider the functions

$$g_1(\ell) \triangleq g(\ell^2 + (\ell - 1)^2 + 1) = 4\ell + 1 - \alpha(\ell^2 + (\ell - 1)^2), \qquad (A.97)$$

$$g_{1+k}(\ell) \triangleq g(\ell^2 + (\ell-1)^2 + k\ell) = 4\ell + 1 + k - \alpha(\ell^2 + (\ell-1)^2 + k\ell - 1), \qquad (A.98)$$

for k = 1, 2, 3. The maximum of a concave quadratic function over integers is achieved at the closest integer to its critical point. Since $4/\alpha \notin \mathbb{Z}$, the maximisers of g_1 , g_2 , g_3 and g_4 are unique: the maximums are respectively achieved at

$$\ell_1^* \triangleq \left[\frac{1}{\alpha} + \frac{1}{2}\right] , \qquad \ell_2^* \triangleq \left[\frac{1}{\alpha} + \frac{1}{4}\right] , \qquad \ell_3^* \triangleq \left[\frac{1}{\alpha}\right] , \qquad \ell_4^* \triangleq \left[\frac{1}{\alpha} - \frac{1}{4}\right] , \qquad (A.99)$$

where [a] denotes the closest integer to a. Let $\{1/\alpha\}$ denote the fractional part of $1/\alpha$. We consider four cases:

Case 1: $0 < \{1/\alpha\} < 1/4$. In this case, $\ell_2^* = \ell_3^* = \ell_4^* = \lfloor 1/\alpha \rfloor < \lceil 1/\alpha \rceil = \ell_1^*$. Observe that $\ell^* = \lfloor 1/\alpha \rfloor$. We have

$$g_1(\ell_1^*) = g\big((\ell^*+1)^2 + (\ell^*)^2 + 1\big) = 4(\ell^*+1) + 1 - \alpha\big((\ell^*+1)^2 + (\ell^*)^2\big) , \qquad (A.100)$$

$$g_2(\ell_2^*) = g((\ell^*)^2 + (\ell^* - 1)^2 + \ell^*) = 4\ell^* + 2 - \alpha((\ell^*)^2 + (\ell^* - 1)^2 + \ell^* - 1), \qquad (A.101)$$

$$g_3(\ell_3^*) = g((\ell^*)^2 + (\ell^* - 1)^2 + 2\ell^*) = 4\ell^* + 3 - \alpha((\ell^*)^2 + (\ell^* - 1)^2 + 2\ell^* - 1), \qquad (A.102)$$

$$g_4(\ell_4^*) = g\big((\ell^*)^2 + (\ell^* - 1)^2 + 3\ell^*\big) = 4\ell^* + 4 - \alpha\big((\ell^*)^2 + (\ell^* - 1)^2 + 3\ell^* - 1\big).$$
(A.103)

A straightforward calculation shows that

$$g_1(\ell_1^*) < g_2(\ell_2^*) < g_3(\ell_3^*) < g_4(\ell_4^*) , \qquad (A.104)$$

where for the first inequality, we have used $3 - \alpha(3\ell^* + 1) < 0$, and for the others, we have used $1 - \alpha\ell^* > 0$. Hence, in this case g(s) has a unique maximiser at $s^* = (\ell^*)^2 + (\ell^* - 1)^2 + 3\ell^*$. Case 2: $1/4 < \{1/\alpha\} < 1/2$. In this case, $\ell_3^* = \ell_4^* = \lfloor 1/\alpha \rfloor < \lceil 1/\alpha \rceil = \ell_1^* = \ell_2^*$. Observe that again $\ell^* = \lfloor 1/\alpha \rfloor$. We have

$$g_1(\ell_1^*) = g\big((\ell^* + 1)^2 + (\ell^*)^2 + 1\big) = 4(\ell^* + 1) + 1 - \alpha\big((\ell^* + 1)^2 + (\ell^*)^2\big), \qquad (A.105)$$

$$g_2(\ell_2^*) = g\big((\ell^*+1)^2 + (\ell^*)^2 + \ell^* + 1\big) = 4(\ell^*+1) + 2 - \alpha\big((\ell^*+1)^2 + (\ell^*)^2 + \ell^*\big), \qquad (A.106)$$

$$g_3(\ell_3^*) = g((\ell^*)^2 + (\ell^* - 1)^2 + 2\ell^*) = 4\ell^* + 3 - \alpha((\ell^*)^2 + (\ell^* - 1)^2 + 2\ell^* - 1), \qquad (A.107)$$

$$g_4(\ell_4^*) = g\big((\ell^*)^2 + (\ell^* - 1)^2 + 3\ell^*\big) = 4\ell^* + 4 - \alpha\big((\ell^*)^2 + (\ell^* - 1)^2 + 3\ell^* - 1\big).$$
(A.108)

In this case, we have

$$g_1(\ell_1^*) < g_2(\ell_2^*)$$
, $g_3(\ell_3^*) < g_4(\ell_4^*)$, $g_1(\ell_1^*) < g_3(\ell_3^*)$, $g_2(\ell_2^*) < g_4(\ell_4^*)$, (A.109)

where the first two inequalities follow from $1-\alpha\ell^* > 0$ and the last two inequalities from $2-\alpha(2\ell^*+1) < 0$. Hence, g(s) again has a unique maximiser at $s^* = (\ell^*)^2 + (\ell^*-1)^2 + 3\ell^*$. Case 3: $1/2 < \{1/\alpha\} < 3/4$. In this case, $\ell_4^* = \lfloor 1/\alpha \rfloor < \lceil 1/\alpha \rceil = \ell_1^* = \ell_2^* = \ell_3^*$. In this case, $\ell^* = \lceil 1/\alpha \rceil$. Therefore, we have

$$g_1(\ell_1^*) = g((\ell^*)^2 + (\ell^* - 1)^2 + 1) = 4\ell^* + 1 - \alpha((\ell^*)^2 + (\ell^* - 1)^2), \qquad (A.110)$$

$$g_2(\ell_2^*) = g((\ell^*)^2 + (\ell^* - 1)^2 + \ell^*) = 4\ell^* + 2 - \alpha((\ell^*)^2 + (\ell^* - 1)^2 + \ell^* - 1), \qquad (A.111)$$

$$g_3(\ell_3^*) = g((\ell^*)^2 + (\ell^* - 1)^2 + 2\ell^*) = 4\ell^* + 3 - \alpha((\ell^*)^2 + (\ell^* - 1)^2 + 2\ell^* - 1), \qquad (A.112)$$

$$g_4(\ell_4^*) = g\big((\ell^* - 1)^2 + (\ell^* - 2)^2 + 3(\ell^* - 1)\big) = 4\ell^* - \alpha\big((\ell^* - 1)^2 + (\ell^* - 2)^2 + 3\ell^* - 4\big) .$$
 (A.113)

With straightforward calculation we obtain

$$g_1(\ell_1^*) < g_2(\ell_2^*)$$
, $g_3(\ell_3^*) < g_2(\ell_2^*)$, $g_4(\ell_4^*) < g_2(\ell_2^*)$, (A.114)

where the first inequality follows from $1 - \alpha(\ell^* - 1) > 0$, the second from $1 - \alpha\ell^* < 0$, and the third from $2 - \alpha(2\ell^* - 1) > 0$. Hence, in this case, the unique maximiser of g(s) is $s^* = (\ell^*)^2 + (\ell^* - 1)^2 + \ell^*$.

Case 4: $3/4 < \{1/\alpha\} < 1$. In this case, $\lfloor 1/\alpha \rfloor < \lceil 1/\alpha \rceil = \ell_1^* = \ell_2^* = \ell_3^* = \ell_4^*$. In this case, we again have $\ell^* = \lceil 1/\alpha \rceil$. Therefore,

$$g_1(\ell_1^*) = g\big((\ell^*)^2 + (\ell^* - 1)^2 + 1\big) = 4\ell^* + 1 - \alpha\big((\ell^*)^2 + (\ell^* - 1)^2\big) , \qquad (A.115)$$

$$e(\ell_2^*) = g((\ell^*)^2 + (\ell^* - 1)^2 + \ell^*) = 4\ell^* + 2 - \alpha((\ell^*)^2 + (\ell^* - 1)^2 + \ell^* - 1),$$
(A.116)

$$e(\ell_2^*) = g((\ell^*)^2 + (\ell^* - 1)^2 + 2\ell^*) = 4\ell^* + 2 - \alpha((\ell^*)^2 + (\ell^* - 1)^2 + 2\ell^* - 1),$$
(A.117)

$$g_3(\ell_3^*) = g((\ell^*)^2 + (\ell^* - 1)^2 + 2\ell^*) = 4\ell^* + 3 - \alpha((\ell^*)^2 + (\ell^* - 1)^2 + 2\ell^* - 1), \qquad (A.117)$$

$$g_4(\ell_4^*) = g((\ell^*)^2 + (\ell^* - 1)^2 + 3\ell^*) = 4\ell^* + 4 - \alpha((\ell^*)^2 + (\ell^* - 1)^2 + 3\ell^* - 1).$$
(A.118)

Similar calculation leads to

$$g_1(\ell_1^*) < g_2(\ell_2^*)$$
, $g_4(\ell_4^*) < g_3(\ell_3^*) < g_2(\ell_2^*)$, (A.119)

where the first inequality follows from $1 - \alpha(\ell^* - 1) > 0$, the other two from $1 - \alpha\ell^* < 0$. Hence, the unique maximiser of g(s) in this case is $s^* = (\ell^*)^2 + (\ell^* - 1)^2 + \ell^*$.

References

- D. Aldous and J. A. Fill. Reversible Markov Chains and Random Walks on Graphs. Unfinished monograph, 2002 (recompiled 2014). [http://www.stat.berkeley.edu/~aldous/RWG/ book.html].
- [2] L. Alonso and R. Cerf. The three dimensional polyominoes of minimal area. The Electronic Journal of Combinatorics, 3(1), 1996.
- [3] G. Ben Arous and R. Cerf. Metastability of the three-dimensional Ising model on a torus at very low temperatures. *Electronic Journal of Probability*, 1(10), 1996.
- [4] J. Beltrán and C. Landim. Tunneling and metastability of continuous time Markov chains. Journal of Statistical Physics, 140(6):1065–1114, 2010.
- [5] J. van den Berg and J. E. Steif. Percolation and the hard-core lattice gas model. Stochastic Processes and their Applications, 49:179–197, 1994.
- [6] K. A. Berman and M. H. Konsowa. Random paths and cuts, electrical networks, and reversible Markov chains. SIAM Journal of Discrete Mathematics, 3(3):311–319, 1990.
- [7] S. L. Bezrukov. On the construction of solutions of a discrete isoperimetric problem in Hamming space. *Mathematics of the USSR-Sbornik*, 63(1), 1989.
- [8] S. L. Bezrukov. Isoperimetric problems in discrete spaces. In Extremal Problems in Finite Sets, volume 3 of Bolyai Society Mathematical Studies, pages 59–91, 1994.
- [9] A. Bovier, M. Eckhoff, V. Gayrard, and M. Klein. Metastability and small eigenvalues in Markov chains. Journal of Physics A: Mathematical and General, 33(46):L447–L451, 2000.
- [10] A. Bovier, M. Eckhoff, V. Gayrard, and M. Klein. Metastability in stochastic dynamics of disordered mean-field models. *Probability Theory and Related Fields*, 119(1):99–161, 2001.
- [11] A. Bovier, M. Eckhoff, V. Gayrard, and M. Klein. Metastability and low lying spectra in reversible Markov chains. *Communications in Mathematical Physics*, 228(2):219–255, 2002.
- [12] A. Bovier and F. den Hollander. Metastability: A Potential-Theoretic Approach. Springer, 2015.
- [13] A. Bovier, F. den Hollander, and F. R. Nardi. Sharp asymptotics for Kawasaki dynamics on a finite box with open boundary. *Probability Theory and Related Fields*, 135(2):265–310, 2006.
- [14] A. Bovier and F. Manzo. Metastability in Glauber dynamics in the low temperature limit: beyond exponential asymptotics. *Journal of Statistical Physics*, 107(3–4):757–779, 2002.
- [15] M. Cassandro, A. Galves, E. Olivieri, and M. E. Vares. Metastable behavior of stochastic dynamics: A pathwise approach. *Journal of Statistical Physics*, 35(5–6):603–634, 1984.

- [16] E. N. M. Cirillo and F. R. Nardi. Metastability for a stochastic dynamics with a parallel heat bath updating rule. *Journal of Statistical Physics*, 110(1–2):183–217, 2003.
- [17] E. N. M. Cirillo and F. R. Nardi. Relaxation height in energy landscapes: An application to multiple metastable states. *Journal of Statistical Physics*, 150:1080–1114, 2013.
- [18] E. N. M. Cirillo, F. R. Nardi, and J. Sohier. Metastability for general dynamics with rare transitions: Escape time and critical configurations. *Journal of Statistical Physics*, 161:365–403, 2015.
- [19] E. N. M. Cirillo, F. R. Nardi, and C. Spitoni. Metastability for reversible probabilistic cellular automata with self-interaction. *Journal of Statistical Physics*, 132(3):431–471, 2008.
- [20] S. Dommers. Metastability of the Ising model on random regular graphs at zero temperature. Probability Theory and Related Fields, 167(1):305–324, 2017.
- [21] S. Dommers, F. den Hollander, O. Jovanovski, and F. R. Nardi. Metastability for Glauber dynamics on random graphs. Annals of Applied Probability, To appear, 2016.
- [22] P. G. Doyle and J. L. Snell. Random Walks and Electric Networks. The Mathematical Association of America, 1984.
- [23] R. Fernandez, F. Manzo, F. R. Nardi, and E. Scoppola. Asymptotically exponential hitting times and metastability: a pathwise approach without reversibility. *Eletronic Journal of Probability*, 20(122), 2015.
- [24] R. Fernandez, F. Manzo, F. R. Nardi, E. Scoppola, and J. Sohier. Conditioned, quasi-stationary, restricted measures and escape from metastable states. *The Annals of Applied Probability*, 26(2):760–793, 2016.
- [25] A. Gaudillière, E. Olivieri, and E. Scoppola. Nucleation pattern at low temperature for local Kawasaki dynamics in two dimensions. *Markov Processes and Related Fields*, 11(4):553–628, 2005.
- [26] G. Grimmett. Probability on Graphs. Cambridge University Press, 2010.
- [27] F. Harary and F. Harborth. Extremal animals. Journal of Combinatorics, Information and System, 1:1–8, 1976.
- [28] L. H. Harper. Optimal numberings and isoperimetric problems on graphs. Journal of Combinatorial Theory, 1:385–393, 1966.
- [29] L. H. Harper. Global Methods for Combinatorial Isoperimetric Problems. Cambridge University Press, 2004.
- [30] F. den Hollander and O. Jovanovski. Metastability on the hierarchical lattice. *Journal of Physics A: Theoretical and Mathematical*, 50:305001, 2017.
- [31] F. den Hollander, F. R. Nardi, E. Olivieri, and E. Scoppola. Droplet growth for three-dimensional Kawasaki dynamics. Probability Theory and Related Fields, 125(2):153–194, 2003.
- [32] F. den Hollander, F. R. Nardi, and A. Troiani. Kawasaki dynamics with two types of particles: Stable/metastable configurations and communication heights. *Journal of Statistical Physics*, 145:1423–1457, 2011.
- [33] F. den Hollander, E. Olivieri, and E. Scoppola. Metastability and nucleation for conservative dynamics. *Journal of Mathematical Physics*, 41(3):1424–1498, 2000.
- [34] O. Jovanovski. Metastability for the Ising model on the hypercube. *Journal of Statistical Physics*, 167(1):135–159, 2017.
- [35] J. Keilson. Markov Chain Models Rarity and Exponentiality. Springer-Verlag, 1979.
- [36] R. Kotecký and E. Olivieri. Shapes of growing droplets—a model of escape from a metastable phase. Journal of Statistical Physics, 75(3–4):409–506, 1994.

- [37] J. L. Lebowitz and G. Gallavotti. Phase transitions in binary lattice gases. Journal of Mathematical Physics, 12(7):1129–1133, 1971.
- [38] D. A. Levin, Y. Peres, and E. L. Wilmer. Markov Chains and Mixing Times. American Mathematical Society, 2008.
- [39] R. Lyons and Y. Peres. Probability on Trees and Networks. Cambridge University Press, 2016.
- [40] F. Manzo, F. R. Nardi, E. Olivieri, and E. Scoppola. On the essential features of metastability: Tunnelling time and critical configurations. *Journal of Statistical Physics*, 115(1/2):591–642, 2004.
- [41] F. R. Nardi, A. Zocca, and S. C. Borst. Hitting times asymptotics for hard-core interactions on grids. Journal of Statistical Physics, 162(2):522–576, 2015.
- [42] E. J. Neves and R. H. Schonmann. Critical droplets and metastability for a Glauber dynamics at very low temperatures. *Communications in Mathematical Physics*, 137(2):209–230, 1991.
- [43] E. Olivieri and M. E. Vares. Large Deviations and Metastability. Cambridge University Press, 2004.
- [44] D. Vainsencher and A. M. Bruckstein. On isoperimetrically optimal polyforms. *Theoretical Computer Science*, 406:146–159, 2008.
- [45] D.-L. Wang and P. Wang. Discrete isoperimetric problems. SIAM Journal on Applied Mathematics, 32(4):860–870, 1977.
- [46] A. Zocca. Low-temperature behavior of the multicomponent Widom-Rowlison model on finite square lattices. *Preprint*, 2017. [arXiv:1701.09185].
- [47] A. Zocca. Tunneling of the hard-core model on finite triangular lattices. *Preprint*, 2017. [arXiv:1701.07004].
- [48] A. Zocca, S. C. Borst, J. S. H. van Leeuwaarden, and F. R. Nardi. Delay performance in randomaccess grid networks. *Performance Evaluation*, 70(10):900–915, 2013.