The time-dependent $C\!P$ asymmetry in $B^0 o K_{ m res}\gamma o \pi^+\pi^-K^0_S\gamma$ decays

a,bS. Akar, bE. Ben-Haim, cJ. Hebinger, cE. Kou and dF.-S. Yu

^a University of Cincinnati, Cincinnati, OH, United States
 ^bLPNHE, Sorbonne Université, Paris Diderot Sorbonne Paris Cité, CNRS/IN2P3, Paris, France
 ^cLAL, Université Paris-Sud, CNRS/IN2P3, Université Paris-Saclay, Orsay, France
 ^dSchool of Nuclear Science and Technology, Lanzhou University, Lanzhou 730000, China

Abstract

The time-dependent CP asymmetry in $B^0 \to K_{\rm res} \gamma \to \pi^+ \pi^- K_S^0 \gamma$ is sensitive to the photon polarisation in the quark level process $b \to s \gamma$. While this polarisation is predominantly left-handed in the standard model, it could be modified by the existence of new physics contributions that may possess different CP properties. In this paper, we derive the CP violation formulae for $B^0 \to K_{\rm res} \gamma \to \pi^+ \pi^- K_S^0 \gamma$ including the most dominant intermediate states. We propose a new observable that could be measured in a time-dependent amplitude analysis of $B^0 \to \pi^+ \pi^- K_S^0 \gamma$ decays, providing a stringent contraint on the photon polarisation. We discuss the future prospects for obtaining such constraints from measurements at Belle II and LHCb.

1 Introduction

The exclusive $b \to s\gamma$ process is one of the most sensitive observables to new physics in B physics: unlike many other b-hadron decays, it is described in the standard model (SM) by a single operator, the electro-magnetic type $\bar{s}\sigma_{\mu\nu}(1+\gamma_5)bF^{\mu\nu}$, which minimises the uncertainties from hadronic effects. In the era of the LHC and the upgraded B-factory experiment, Belle II, an interesting opportunity opens to investigate the circular-polarisation of the photon in $b \to s\gamma$ process and gain additional insight into its nature. In the standard model, the photon polarisation of $b \to s\gamma$ is predicted to be predominantly left-handed (γ_L) due to the operator mentioned above. Several new-physics models contain new particles that couple differently from the SM, inducing an opposite chirality operator $\bar{s}\sigma_{\mu\nu}(1-\gamma_5)bF^{\mu\nu}$; these models predict an enhanced right-handed photon contribution (γ_R) . Examples of such new physics models are given in Refs. [1–4]. The photon polarisation in $b \to s\gamma$ transitions is therefore a fundamental property of the SM, and its experimental determination may provide information on physics beyond the SM.

Photon polarisation measurement is a challenge in *B* physics, and much effort has been put into it in recent years. Two types of methods to determine photon polarisation have been proposed and carried out: measuring the angular distribution of the recoil particles (see [5–13] for theoretical proposals and [14–16] for experimental results), and measuring the time-dependent *CP* asymmetry (Refs. [17–20] and [?,21–24] for theory and experiment, respectively). In this article, we discuss the second method.

Obtaining information on photon polarisation from the time-dependent CP asymmetry measurement is illustrated with the promising mode $B \to K_{\rm res} \gamma \to (n\pi) K_S^0 \gamma$, where $K_{\rm res}$ is a kaonic resonance and $n\pi$ designates either π^0 or $\pi^+\pi^-$. The illustration is depicted in Fig 1. The time-dependent CP asymmetry originates from the interference of the $B \to K_{\rm res} \gamma \to (n\pi) K_S^0 \gamma$ and $\overline{B} \to \overline{K}_{\rm res} \gamma \to (n\pi) K_S^0 \gamma$ amplitudes, one of which emerges as a result of B- \overline{B} oscillation. The key point is that interference occurs only when photons coming from B and \overline{B} amplitudes are circularly polarised in the same direction. Let us

Figure 1: Schematic description of the time-dependent CP asymmetry of $B \to K_{\rm res} \gamma \to (n\pi) K_s^0 \gamma$. The factors $f_-(t)$ and $f_+(t)$ are the time-dependent oscillation and non-oscillation probabilities, respectively, of a B^0 or a \overline{B}^0 meson. The q and p are the $B-\overline{B}$ oscillation parameters, which correspond to $q/p \simeq (V_{tb}^*V_{td})/(V_{tb}V_{td}^*) = e^{-2i\beta}$ in the SM. The coefficients c and c' represent the ratio of the standard operator contribution $\overline{s}\sigma_{\mu\nu}(1+\gamma_5)bF^{\mu\nu}$ and that of the non-standard one $\overline{s}\sigma_{\mu\nu}(1-\gamma_5)bF^{\mu\nu}$, respectively. In the SM, $c'/c \simeq m_s/m_b(\simeq 0)$ leading to an expected CP asymmetry to be almost zero.

define the rate of \overline{B} (B) mesons decaying into left- (right-) handed photons to be c, and the rate of \overline{B} (B) into right- (left-) handed photons to be c'. The former process is induced by the standard operator contribution $\overline{s}\sigma_{\mu\nu}(1+\gamma_5)bF^{\mu\nu}$, and the latter is induced by the non-standard operator $\overline{s}\sigma_{\mu\nu}(1-\gamma_5)bF^{\mu\nu}$. Knowing that in the SM $c'/c \simeq m_s/m_b \simeq 0$, that is, the left- (right-) handed photon is nearly forbidden for a B (\overline{B}) meson decay, the interference of B and \overline{B} is expected to be nearly zero. Therefore, observation of non-zero CP asymmetry signals new physics. Once non-zero CP asymmetry is observed, one can further determine the "photon polarisation", by measuring the ratio of c'/c using as input the oscillation parameters $q/p \simeq (V_{tb}^*V_{td})/(V_{tb}V_{td}^*) = e^{-2i\beta}$ in the SM. In this article, the notation used for the weak B^0 - \overline{B}^0 mixing phase is β rather than its equivalent, ϕ_1 . Its numerical value is obtained from $\sin 2\beta$ measurements determined in other modes [25], such as $B^0 \to J/\psi K_s^0$.

The simplest decay mode to study in this regard is $B^0 \to K^{*0}(892)\gamma \to K_S^0\pi^0\gamma$, for which the first measurements of the mixing-induced CP violation were reported by the BABAR [21] and Belle [22] experiments: $S_{K_S^0\pi^0\gamma} = -0.03 \pm 0.29 \pm 0.03$ and $S_{K_S^0\pi^0\gamma} = -0.32^{+0.36}_{-0.33} \pm 0.05$, respectively. As these measurements are statistically limited, they can be significantly improved by the Belle II experiment, which plans to accumulate a data sample 50 times as large as those accumulated by the first-generation B factories.

In this paper, we discuss two methods to obtain information on the photon polarisation via the measurement of the mixing-induced CP violation in the decay $B^0 \to K_{\rm res} \gamma \to \rho^0 K_S^0 \gamma \to \pi^+ \pi^- K_S^0 \gamma$. The main difficulty comes from the fact that the final state $\pi^+ \pi^- K_S^0$ can originate not only from the CP eigenstate $\rho^0 K_S^0$ but also from other intermediate states. In order to disentangle these contributions, such as $K^{*\pm} \pi^{\mp}$, a detailed amplitude analysis is required. Such an analysis has been pioneered by the Belle collaboration [23] and extended by the BABAR collaboration [26].

In this paper, motivated by these developments, we re-visit the method to obtain the mixing-induced CP asymmetry in $B^0 \to K_{\rm res} \gamma \to \pi^+ \pi^- K_s^0 \gamma$ decays to gain more insight on the photon polarisation. One essential ingredient of the method is the way to relate the B and \overline{B} decay amplitudes for left- and right-handed photons in the final state, considering the dominant intermediate decay modes

$$K_1(1270), \quad K_1(1400) \qquad (J^P = 1^+),$$

 $K^*(1410), \quad K^*(1680) \qquad (J^P = 1^-),$
 $K_2^*(1430) \qquad (J^P = 2^+),$

for the kaonic resonances and

$$B^{0} \to K_{\text{res}} \gamma \to (\rho^{0} K_{S}^{0}) \gamma \to K_{S}^{0} (\pi^{+} \pi^{-}) \gamma,$$

$$B^{0} \to K_{\text{res}} \gamma \to (K^{*+} \pi^{-}) \gamma \to (K_{S}^{0} \pi^{+}) \pi^{-} \gamma,$$

$$B^{0} \to K_{\text{res}} \gamma \to ((K \pi)_{0}^{+} \pi^{-}) \gamma \to (K_{S}^{0} \pi^{+}) \pi^{-} \gamma,$$

for the $K\pi$ or $\pi\pi$ intermediate states. The notation $(K\pi)_0$ designates the $K\pi$ S-wave. In

practice the relation between amplitudes is obtained by studying the transformation of each intermediate state by parity (\mathcal{P}) and charge conjugation (\mathcal{C}) .

In Sec. 2 we introduce the time-dependent CP asymmetry formulae for $B^0 \to K_{\rm res} \gamma \to \pi^+ \pi^- K_S^0 \gamma$ decays. In Sec. 3 we derive the CP-sign for the decay amplitudes with different intermediate states, which is required in order to extract the CP asymmetry. Using these results we derive the time-dependent CP asymmetry expression for $B^0 \to K_{\rm res} \gamma \to \pi^+ \pi^- K_S^0 \gamma$ and $B^0 \to K_{\rm res} \gamma \to \rho^0 K_S^0 \gamma$ decays in Sec. 4. In Sec. 5 we present two methods to obtain information on the photon polarisation. Finally, in Sec. 6 we discuss the future prospects for these measurements at Belle II, and we conclude in Sec. 7.

2 Time-dependent $C\!P$ asymmetry for $B^0 o \pi^+\pi^-K^0_S\gamma$

In the limit where the rate $\Gamma_{\pi^+\pi^-K^0_S\gamma}(t)$ comes only from the amplitude for $B^0 \to K_{\rm res} \gamma \to \rho^0 K^0_S \gamma$ decays, we define the time-dependent CP asymmetry as

$$\frac{\overline{\Gamma}_{\rho^0 K_S^0 \gamma}(t) - \Gamma_{\rho^0 K_S^0 \gamma}(t)}{\overline{\Gamma}_{\rho^0 K_S^0 \gamma}(t) + \Gamma_{\rho^0 K_S^0 \gamma}(t)} \equiv \mathcal{S}_{\rho^0 K_S^0 \gamma} \sin(\Delta m t) - \mathcal{C}_{\rho^0 K_S^0 \gamma} \cos(\Delta m t), \tag{1}$$

with

$$S_{\rho^0 K_S^0 \gamma} = \frac{2 \operatorname{Im} \left(\frac{q}{p} \int \sum_{\lambda = L, R} \left[M_{\lambda}^{*\rho^0 K_S^0} \overline{M}_{\lambda}^{\rho^0 K_S^0} \right] dp \right)}{\int \sum_{\lambda = L, R} \left[\left| \overline{M}_{\lambda}^{\rho^0 K_S^0} \right|^2 + \left| M_{\lambda}^{\rho^0 K_S^0} \right|^2 \right] dp}, \tag{2}$$

$$C_{\rho^{0}K_{S}^{0}\gamma} = -\frac{\int \sum_{\lambda=L,R} \left[\left| \overline{M}_{\lambda}^{\rho^{0}K_{S}^{0}} \right|^{2} - \left| M_{\lambda}^{\rho^{0}K_{S}^{0}} \right|^{2} \right] dp}{\int \sum_{\lambda=L,R} \left[\left| \overline{M}_{\lambda}^{\rho^{0}K_{S}^{0}} \right|^{2} + \left| M_{\lambda}^{\rho^{0}K_{S}^{0}} \right|^{2} \right] dp},$$
(3)

where $M_{\lambda}^{\rho^0 K_S^0}$ and $\overline{M}_{\lambda}^{\rho^0 K_S^0}$ correspond to the $B^0 \to K_{\rm res} \gamma \to \rho^0 K_S^0 \gamma$ and $\overline{B}{}^0 \to \overline{K}_{\rm res} \gamma \to \rho^0 K_S^0 \gamma$ decay amplitudes, respectively, with the left- and right-handed photon polarisation, designated by $\lambda = L, R$. For simplicity, we first consider the contribution of a single kaonic resonance during the development of the formalism used in this article. This simplification is justified in Sec. 4 where it is shown that, depending on the considered phase-space region, the mixing-induced CP-violation parameter expression does not depend on the kaonic resonance quantum numbers. The definitions of the considered integration regions are detailed in sections 4 and 5. In this article we adopt the convention $CP|B^0\rangle = +|\overline{B}^0\rangle$. This convention is equivalent to $C|B^0\rangle = -|\overline{B}^0\rangle$. The mass eigenstates are defined as $|B_{1/2}\rangle = p|B^0\rangle \pm q|\overline{B}^0\rangle$ with

$$\frac{q}{p} = +\sqrt{\frac{M_{12}^* - \frac{i}{2}\Gamma_{12}^*}{M_{12} - \frac{i}{2}\Gamma_{12}}},\tag{4}$$

and the mass difference is taken such that

$$\Delta m = M_2 - M_1 = -2\text{Re}\left(\frac{q}{p}(M_{12} - i\frac{\Gamma_{12}}{2})\right).$$
 (5)

From the expression for $S_{\rho^0 K_S^0 \gamma}$ in Eq. (2), the numerator is zero, and no mixing-induced CP violation is expected, unless the B^0 and \overline{B}^0 can both decay into final states with the same photon polarisation λ . If the interference is non-zero, mixing-induced CP violation may have observable effects. The dependence of the CP parameters from the measurement of $S_{\rho^0 K_S^0 \gamma}$ on the CP signs inherited by the decay of the kaonic resonances is studied in Sec. 3.

As discussed in Sec. 1, other intermediate states than $\rho^0 K_S^0$ are expected in $B^0 \to K_{\rm res} \gamma \to \pi^+ \pi^- K_S^0 \gamma$ decays, and these need to be carefully separated. Including all contributions, the time-dependent CP asymmetry expression becomes

$$\frac{\overline{\Gamma}_{\pi^+\pi^-K_S^0\gamma}(t) - \Gamma_{\pi^+\pi^-K_S^0\gamma}(t)}{\overline{\Gamma}_{\pi^+\pi^-K_S^0\gamma}(t) + \Gamma_{\pi^+\pi^-K_S^0\gamma}(t)} \equiv \mathcal{S}_{\pi^+\pi^-K_S^0\gamma}\sin(\Delta mt) - \mathcal{C}_{\pi^+\pi^-K_S^0\gamma}\cos(\Delta mt), \tag{6}$$

with

$$S_{\pi^{+}\pi^{-}K_{S}^{0}\gamma} = \frac{2\operatorname{Im}\left(\frac{q}{p}\int\sum_{\lambda=L,R}\left[M_{\lambda}^{*}\overline{M}_{\lambda}\right]dp\right)}{\int\sum_{\lambda=L,R}\left[\left|\overline{M}_{\lambda}\right|^{2}+\left|M_{\lambda}\right|^{2}\right]dp},$$
(7)

$$C_{\pi^{+}\pi^{-}K_{S}^{0}\gamma} = -\frac{\int \sum_{\lambda=L,R} \left[\left|\overline{M}_{\lambda}\right|^{2} - \left|M_{\lambda}\right|^{2}\right] dp}{\int \sum_{\lambda=L,R} \left[\left|\overline{M}_{\lambda}\right|^{2} + \left|M_{\lambda}\right|^{2}\right] dp}.$$
 (8)

The B^0 and $\overline{B}{}^0$ decay amplitudes, M_{λ} and \overline{M}_{λ} , respectively, are now sums over the three considered intermediate states

$$M_{\lambda} = M_{\lambda}^{\rho^0 K_S^0} + M_{\lambda}^{K^{*+}\pi^-} + M_{\lambda}^{(K\pi)_0^+\pi^-}, \tag{9}$$

$$\overline{M}_{\lambda} = \overline{M}_{\lambda}^{\rho^{0} K_{S}^{0}} + \overline{M}_{\lambda}^{K^{*-} \pi^{+}} + \overline{M}_{\lambda}^{(K\pi)_{0}^{-} \pi^{+}}. \tag{10}$$

3 Relations between amplitudes

In this section, we derive the CP sign, establishing relations among the four amplitudes M_L , M_R , \overline{M}_L and \overline{M}_R . For each resonance K_{res} , the decay amplitude M_λ (\overline{M}_λ) can be written as the sum of products $M_\lambda = \sum_i A_\lambda \times \mathcal{A}^i_\lambda$ ($\overline{M}_\lambda = \sum_i \overline{A}_\lambda \times \overline{\mathcal{A}}^i_\lambda$), where A_λ (\overline{A}_λ) is the decay amplitude of B^0 (\overline{B}^0) to $K_{\text{res}}\gamma$ ($\overline{K}_{\text{res}}\gamma$), and \mathcal{A}^i_λ ($\overline{\mathcal{A}}^i_\lambda$) is the decay amplitude of K_{res} ($\overline{K}_{\text{res}}\gamma$) to the intermediate state i:

$$M_{\lambda} = M_{\lambda}^{\rho^{0}K_{S}^{0}} + M_{\lambda}^{K^{*+}\pi^{-}} + M_{\lambda}^{(K\pi)_{0}^{+}\pi^{-}} = A_{\lambda} \times \left(\mathcal{A}_{\lambda}^{\rho^{0}K_{S}^{0}} + \mathcal{A}_{\lambda}^{K^{*+}\pi^{-}} + \mathcal{A}_{\lambda}^{(K\pi)_{0}^{+}\pi^{-}} \right), (11)$$

$$\overline{M}_{\lambda} = \overline{M}_{\lambda}^{\rho^0 K_S^0} + \overline{M}_{\lambda}^{K^{*-}\pi^+} + \overline{M}_{\lambda}^{(K\pi)_0^-\pi^+} = \overline{A}_{\lambda} \times \left(\overline{\mathcal{A}}_{\lambda}^{\rho^0 K_S^0} + \overline{\mathcal{A}}_{\lambda}^{K^{*-}\pi^+} + \overline{\mathcal{A}}_{\lambda}^{(K\pi)_0^-\pi^+} \right). \tag{12}$$

We keep λ in the strong decay amplitude, $\mathcal{A}_{\lambda}^{i}$, though, as discussed later in this section, the squared amplitude does not depend on λ .

3.1 $B \to K_{\rm res} \gamma$ amplitudes

First, we consider the B decay part. In the SM, the $B(\overline{B}) \to K_{\rm res}(\overline{K}_{\rm res})\gamma$ transition comes from the penguin diagram with a top quark and a W boson in the loop. These interactions can be written by the matrix elements

$$\overline{A}_R = \langle \overline{K}_{res} \gamma_R | \mathcal{H}^- | \overline{B} \rangle, \quad \overline{A}_L = \langle \overline{K}_{res} \gamma_L | \mathcal{H}^+ | \overline{B} \rangle,$$
 (13)

$$A_R = \langle K_{\text{res}} \gamma_R | \mathcal{H}^{+\dagger} | B \rangle, \quad A_L = \langle K_{\text{res}} \gamma_L | \mathcal{H}^{-\dagger} | B \rangle,$$
 (14)

where the effective Hamiltonians, at leading order in QCD, are

$$\mathcal{H}^{+} = -\frac{G_F}{\sqrt{2}} \frac{e}{16\pi^2} V_{tb} V_{ts}^* m_b c \left[\overline{s} \sigma^{\mu\nu} (1 + \gamma_5) b F_{\mu\nu} \right], \tag{15}$$

$$\mathcal{H}^{-} = -\frac{G_F}{\sqrt{2}} \frac{e}{16\pi^2} V_{tb} V_{ts}^* m_b c' \left[\bar{s} \sigma^{\mu\nu} (1 - \gamma_5) b F_{\mu\nu} \right], \tag{16}$$

and

$$c = -\frac{1}{2}F_2(m_t), \quad c' = -\frac{1}{2}F_2(m_t) \frac{m_s}{m_b},$$
 (17)

where F_2 is the Inami-Lim function that includes the top quark loop contribution [27]. The c' contribution, which is proportional to a small factor m_s/m_b , is often neglected in the literature. Including the one-loop QCD correction to this contribution, c becomes simply the Wilson coefficient $C_{7\gamma}^{(0)\text{eff}}$. By including the right-handed contributions from new physics, the c' coefficient can be affected as mentioned in the introduction. Note that for $\bar{b} \to \bar{s}\gamma$ transitions, the Hamiltonians are given by the Hermitian conjugate

$$\mathcal{H}^{+\dagger} = -\frac{G_F}{\sqrt{2}} \frac{e}{16\pi^2} V_{tb}^* V_{ts} m_b c^* \left[\overline{b} \sigma^{\mu\nu} (1 - \gamma_5) s F_{\mu\nu} \right], \tag{18}$$

$$\mathcal{H}^{-\dagger} = -\frac{G_F}{\sqrt{2}} \frac{e}{16\pi^2} V_{tb}^* V_{ts} m_b c'^* \left[\overline{b} \sigma^{\mu\nu} (1 + \gamma_5) s F_{\mu\nu} \right]. \tag{19}$$

We can also find the relations among the B decay amplitudes $A_{L,R}$ and $\overline{A}_{L,R}$ by applying the parity (\mathcal{P}) and charge-conjugation (\mathcal{C}) operators. We first consider the case where K_{res} is a $J^P = 1^+$ state. Inserting the unit matrix $\mathcal{P}^{\dagger}\mathcal{P}$ yields

$$\overline{A}_{R} = \langle \overline{K}_{res} \gamma_{R} | \mathcal{P}^{\dagger} \mathcal{P} \mathcal{H}^{-} \mathcal{P}^{\dagger} \mathcal{P} | \overline{B} \rangle
= \eta^{\mathcal{P}}(B) \eta^{\mathcal{P}}(K_{res}) \eta^{\mathcal{P}}(\gamma) (-1)^{j_{0} - j_{1} - j_{2}} \left(\frac{c'}{c} \right) \langle \overline{K}_{res} \gamma_{L} | \mathcal{H}^{+} | \overline{B} \rangle
= + \left(\frac{c'}{c} \right) \overline{A}_{L},$$
(20)

¹Apart from the term that is proportional to m_s , the right handed contribution, c', also receives some small contributions from the charm quark loop (see Refs. [28–33] for more details).

where j_i is the total spin of the initial (i = 0) and the final (i = 1, 2) particles, and $\eta^{\mathcal{P}}(X)$ is the intrinsic parity of particle X. Here we used $\mathcal{P} \bar{s} \sigma^{\mu\nu} (1 - \gamma_5) b F_{\mu\nu} \mathcal{P}^{\dagger} = + \bar{s} \sigma^{\mu\nu} (1 + \gamma_5) b F_{\mu\nu}$. Similarly the relation between $A_{L,R}$ and $\bar{A}_{L,R}$ can be obtained by applying a \mathcal{C} transformation. Inserting the unit matrix $\mathcal{C}^{\dagger} \mathcal{C}$ yields

$$\overline{A}_{R} = \langle \overline{K}_{res} \gamma_{R} | \mathcal{C}^{\dagger} \mathcal{C} \mathcal{H}^{-} \mathcal{C}^{\dagger} \mathcal{C} | \overline{B} \rangle
= \eta^{\mathcal{C}}(B) \eta^{\mathcal{C}}(K_{res}) \eta^{\mathcal{C}}(\gamma) \left(\frac{c'}{c^{*}} \right) \langle K_{res} \gamma_{R} | -\mathcal{H}^{+\dagger} | B \rangle
= + \left(\frac{c'}{c^{*}} \right) A_{R},$$
(21)

where $\eta^{\mathcal{C}}(X)$ is the charge-conjugation eigenvalue of particle X. Here we used $\mathcal{C}\overline{s}\sigma_{\mu\nu}(1-\gamma_5)bF^{\mu\nu}\mathcal{C}^{\dagger}=-\overline{b}\sigma_{\mu\nu}(1-\gamma_5)sF^{\mu\nu}$. The phase convention of the \mathcal{C} transformation of K_{res} is chosen to be $\mathcal{C}|K_{\text{res}}\rangle=-|\overline{K}_{\text{res}}\rangle$ throughout this article. For the amplitudes of B mesons decaying into $J^P=1^+$ kaonic states we finally obtain:

$$\overline{A}_R = + \left(\frac{c'}{c}\right) \overline{A}_L, \quad A_R = + \left(\frac{c^*}{c'^*}\right) A_L, \quad \overline{A}_R = + \left(\frac{c'}{c'^*}\right) A_L,
\overline{A}_R = + \left(\frac{c'}{c^*}\right) A_R, \quad \overline{A}_L = + \left(\frac{c}{c'^*}\right) A_L.$$
(22)

Following the same formalism, for the $J^P = 1^-$ and $J^P = 2^+$ kaonic states we obtain:

$$\overline{A}_R = -\left(\frac{c'}{c}\right) \overline{A}_L, \quad A_R = -\left(\frac{c^*}{c'^*}\right) A_L, \quad \overline{A}_R = -\left(\frac{c'}{c'^*}\right) A_L,
\overline{A}_R = +\left(\frac{c'}{c^*}\right) A_R, \quad \overline{A}_L = +\left(\frac{c}{c'^*}\right) A_L.$$
(23)

$3.2 \quad K_{ m res} ightarrow \pi^+ \pi^- K^0_{\scriptscriptstyle S} \; { m amplitudes}$

First, we find a relation between \mathcal{A}^i_{λ} and $\overline{\mathcal{A}}^i_{\lambda}$, which are related by the \mathcal{C} transformation. The amplitude $\overline{\mathcal{A}}^i_{\lambda}$ corresponds to the same point in phase space as \mathcal{A}^i_{λ} , since we are interested in the interference between the two. To start, the amplitude of the decay $K_{\text{res}} \to \rho^0 K_S^0$ can be written in terms of the product of the matrix elements:

$$\mathcal{A}_{\lambda}^{\rho^0 K_S^0} = \langle \pi^+(p_1)\pi^-(p_2)|\mathcal{H}_s'|\rho^0\rangle\langle\rho^0 K_S^0(p_3)|\mathcal{H}_s|K_{\text{res}}\rangle, \tag{24}$$

$$\overline{\mathcal{A}}_{\lambda}^{\rho^0 K_S^0} = \langle \pi^+(p_1)\pi^-(p_2)|\mathcal{H}_s'|\rho^0\rangle\langle\rho^0 K_S^0(p_3)|\mathcal{H}_s|\overline{K}_{res}\rangle, \tag{25}$$

where \mathcal{H}_s and \mathcal{H}_s' are the Hamiltonians describing the two corresponding strong decays. Applying a \mathcal{C} transformation gives

$$\mathcal{A}_{\lambda}^{\rho^{0}K_{S}^{0}} = \langle \pi^{+}(p_{1})\pi^{-}(p_{2})|\mathcal{C}^{\dagger}\mathcal{C}\mathcal{H}_{s}'\mathcal{C}^{\dagger}\mathcal{C}|\rho^{0}\rangle\langle\rho^{0}K_{S}^{0}(p_{3})|\mathcal{C}^{\dagger}\mathcal{C}\mathcal{H}_{s}\mathcal{C}^{\dagger}\mathcal{C}|K_{\text{res}}\rangle
= \langle \pi^{-}(p_{1})\pi^{+}(p_{2})|\mathcal{H}_{s}'|\rho^{0}\rangle\langle\rho^{0}K_{S}^{0}(p_{3})|\mathcal{H}_{s}|\overline{K}_{\text{res}}\rangle
= -\langle \pi^{-}(p_{2})\pi^{+}(p_{1})|\mathcal{H}_{s}'|\rho^{0}\rangle\langle\rho^{0}K_{S}^{0}(p_{3})|\mathcal{H}_{s}|\overline{K}_{\text{res}}\rangle,$$
(26)

where \mathcal{H}_s and \mathcal{H}_s' are invariant under charge conjugation. In this development we used $\mathcal{C}|\rho^0\rangle = -|\rho^0\rangle$, $\mathcal{C}|K_s^0\rangle = -|K_s^0\rangle$, related to the approximation $CP|K_s^0\rangle = |K_s^0\rangle$, and

 $C|K_{\rm res}\rangle = -|\overline{K}_{\rm res}\rangle$, according to the convention given above. In the second line of Eq. (26), the C transformation swaps the π^+ and π^- momenta. Since $\rho^0 \to \pi^+\pi^-$ is a P-wave decay, interchanging p_1 and p_2 leads to an overall minus sign in the third line of Eq. (26). Thus, writing explicitly the momentum assignment of $\pi^+\pi^-K_S^0$ we obtain

$$\mathcal{A}_{\lambda}^{\rho^{0}K_{S}^{0}}(p_{1}, p_{2}, p_{3}) = \overline{\mathcal{A}}_{\lambda}^{\rho^{0}K_{S}^{0}}(p_{2}, p_{1}, p_{3})
= -\overline{\mathcal{A}}_{\lambda}^{\rho^{0}K_{S}^{0}}(p_{1}, p_{2}, p_{3}).$$
(27)

The amplitude describing the $K_{\rm res} \to K^*\pi$ process can be written as

$$\mathcal{A}_{\lambda}^{K^{*+}\pi^{-}} = \langle K_{S}^{0}(p_{3})\pi^{+}(p_{1})|\mathcal{H}_{s}'|K^{*+}\rangle\langle K^{*+}\pi^{-}(p_{2})|\mathcal{H}_{s}|K_{\text{res}}\rangle,
\overline{\mathcal{A}}_{\lambda}^{K^{*-}\pi^{+}} = \langle K_{S}^{0}(p_{3})\pi^{-}(p_{2})|\mathcal{H}_{s}'|K^{*-}\rangle\langle K^{*-}\pi^{+}(p_{1})|\mathcal{H}_{s}|\overline{K}_{\text{res}}\rangle,$$
(28)

and applying the \mathcal{C} transformation results in

$$\mathcal{A}_{\lambda}^{K^{*+}\pi^{-}}(p_{1}, p_{2}, p_{3}) = \langle K_{S}^{0}(p_{3})\pi^{+}(p_{1})|\mathcal{C}^{\dagger}\mathcal{C}\mathcal{H}'_{s}\mathcal{C}^{\dagger}\mathcal{C}|K^{*+}\rangle\langle K^{*}\pi^{-}(p_{2})|\mathcal{C}^{\dagger}\mathcal{C}\mathcal{H}_{s}\mathcal{C}^{\dagger}\mathcal{C}|K_{\text{res}}\rangle
= \langle K_{S}^{0}(p_{3})\pi^{-}(p_{1})|\mathcal{H}'_{s}|K^{*-}\rangle\langle K^{*-}\pi^{+}(p_{2})|\mathcal{H}_{s}|\overline{K}_{\text{res}}\rangle
= \overline{\mathcal{A}}_{\lambda}^{K^{*-}\pi^{+}}(p_{2}, p_{1}, p_{3}),$$
(29)

where the momentum assignment is explicitly written for clarity. This reflects the general strong-interaction dynamics, where no simple relation allows to interchange p_1 and p_2 when the π^+ and π^- are swapped. Thus, the relation between $\mathcal{A}_{\lambda}^{K^{*+}\pi^-}(p_1, p_2, p_3)$ and $\overline{\mathcal{A}}_{\lambda}^{K^{*-}\pi^+}(p_1, p_2, p_3)$ is unknown, except for the trivial case where $p_1 = p_2$. A similar conclusion applies when considering the process $K_{\text{res}} \to (K\pi)_0\pi$.

It is possible to obtain relations between \mathcal{A}_L^i and \mathcal{A}_R^i and between $\overline{\mathcal{A}}_L^i$ and $\overline{\mathcal{A}}_R^i$. Indeed, since the decay of the kaonic resonances only depend on the strong interaction, the former and the latter relations are expected to be the same. Furthermore, since decays with left-and right-handed photons do not interfere, only relations between products of amplitudes with the same photon polarisation are needed. The explicit computation for three kaonic resonances shows that, after integrating over the decay angles, these products do not depend on the left or right polarisation of the resonances:

$$\mathcal{A}_{R}^{*i}\mathcal{A}_{R}^{j} = \mathcal{A}_{L}^{*i}\mathcal{A}_{L}^{j}, \quad \overline{\mathcal{A}}_{R}^{*i}\overline{\mathcal{A}}_{R}^{j} = \overline{\mathcal{A}}_{L}^{*i}\overline{\mathcal{A}}_{L}^{j}, \tag{30}$$

where $i, j = \rho^0 K_s^0, K^{*\pm} \pi^{\mp}, (K\pi)_0^{\pm} \pi^{\mp}.$

4 Expression of the time-dependent *CP* asymmetry

The expressions of the mixing-induced CP violation parameters, $\mathcal{S}_{\rho^0 K_S^0 \gamma}$ and $\mathcal{S}_{\pi^+\pi^- K_S^0 \gamma}$, given in Eqs. (2) and (7), respectively, can be rewritten using the relations between the amplitudes describing $B^0 \to K_{\text{res}} \gamma \to \pi^+ \pi^- K_S^0 \gamma$ decays, obtained in Sec. 3. The aim is to express $\mathcal{S}_{\rho^0 K_S^0 \gamma}$ and $\mathcal{S}_{\pi^+\pi^- K_S^0 \gamma}$ in terms of amplitudes corresponding to a single B-flavour

(choosing B^0) and a single polarisation (choosing $\lambda = L$). The squared B^0 and \overline{B}^0 amplitudes, $|M_{\lambda}|^2$ and $|\overline{M}_{\lambda}|^2$, respectively, are written for a single $K_{\rm res}$ contribution as

$$|M_{\lambda}|^{2} = \left| M_{\lambda}^{\rho^{0} K_{S}^{0}} \right|^{2} + \left| M_{\lambda}^{K^{*+}\pi^{-}} \right|^{2} + \left| M_{\lambda}^{(K\pi)_{0}^{+}\pi^{-}} \right|^{2} + 2\operatorname{Re}\left(M_{\lambda}^{*\rho^{0} K_{S}^{0}} M_{\lambda}^{K^{*+}\pi^{-}} \right) + 2\operatorname{Re}\left(M_{\lambda}^{*\rho^{0} K_{S}^{0}} M_{\lambda}^{(K\pi)_{0}^{+}\pi^{-}} \right) ,$$

$$+2\operatorname{Re}\left(M_{\lambda}^{*K^{*+}\pi^{-}} M_{\lambda}^{(K\pi)_{0}^{+}\pi^{-}} \right) , \tag{31}$$

$$\left|\overline{M}_{\lambda}\right|^{2} = \left|\overline{M}_{\lambda}^{\rho^{0}K_{S}^{0}}\right|^{2} + \left|\overline{M}_{\lambda}^{K^{*-}\pi^{+}}\right|^{2} + \left|\overline{M}_{\lambda}^{(K\pi)_{0}^{-}\pi^{+}}\right|^{2} + 2\operatorname{Re}\left(\overline{M}_{\lambda}^{*\rho^{0}K_{S}^{0}}\overline{M}_{\lambda}^{(K\pi)_{0}^{-}\pi^{+}}\right) + 2\operatorname{Re}\left(\overline{M}_{\lambda}^{*\rho^{0}K_{S}^{0}}\overline{M}_{\lambda}^{(K\pi)_{0}^{-}\pi^{+}}\right),$$

$$+2\operatorname{Re}\left(\overline{M}_{\lambda}^{*K^{*-}\pi^{+}}\overline{M}_{\lambda}^{(K\pi)_{0}^{-}\pi^{+}}\right),$$
(32)

and the cross term by

$$M_{\lambda}^{*}\overline{M}_{\lambda} = M_{\lambda}^{*\rho^{0}K_{S}^{0}}\overline{M}_{\lambda}^{\rho^{0}K_{S}^{0}} + M_{\lambda}^{*K^{*+}\pi^{-}}\overline{M}_{\lambda}^{K^{*-}\pi^{+}} + M_{\lambda}^{*(K\pi)_{0}^{+}\pi^{-}}\overline{M}_{\lambda}^{(K\pi)_{0}^{-}\pi^{+}}$$

$$+ \left[M_{\lambda}^{*\rho^{0}K_{S}^{0}}\overline{M}_{\lambda}^{K^{*-}\pi^{+}} + M_{\lambda}^{*K^{*+}\pi^{-}}\overline{M}_{\lambda}^{\rho^{0}K_{S}^{0}} \right]$$

$$+ \left[M_{\lambda}^{*\rho^{0}K_{S}^{0}}\overline{M}_{\lambda}^{(K\pi)_{0}^{-}\pi^{+}} + M_{\lambda}^{*(K\pi)_{0}^{+}\pi^{-}}\overline{M}_{\lambda}^{\rho^{0}K_{S}^{0}} \right]$$

$$+ \left[M_{\lambda}^{*K^{*+}\pi^{-}}\overline{M}_{\lambda}^{(K\pi)_{0}^{-}\pi^{+}} + M_{\lambda}^{*(K\pi)_{0}^{+}\pi^{-}}\overline{M}_{\lambda}^{K^{*-}\pi^{+}} \right],$$

$$(33)$$

where the shortened notation $|M_{\lambda}|^2$ and $|\overline{M}_{\lambda}|^2$ are used instead of $|M_{\lambda}(p_1, p_2, p_3)|^2$ and $|\overline{M}_{\lambda}(p_1, p_2, p_3)|^2$, respectively.

The next step consists in replacing, in Eqs. (32) and (33), the \overline{B}^0 decay amplitudes by those corresponding to the B^0 decay. This is done by using the results obtained in Sec. 3 for the CP signs of the B decay part, in Eqs. (22) and (23), and the K_{res} decay part, in Eqs. (27) and (29). For $\lambda = L$ we obtain

$$\left|\overline{M}_{L}(p_{1}, p_{2}, p_{3})\right|^{2} = \left|\frac{c}{c^{\prime *}}\right|^{2} \left[\left|M_{L}^{\rho^{0} K_{S}^{0}}(p_{2}, p_{1}, p_{3})\right|^{2} + \left|M_{L}^{K^{*+} \pi^{-}}(p_{2}, p_{1}, p_{3})\right|^{2} + \left|M_{L}^{(K\pi)_{0}^{+} \pi^{-}}(p_{2}, p_{1}, p_{3})\right|^{2} + 2\operatorname{Re}\left(M_{L}^{*\rho^{0} K_{S}^{0}}(p_{2}, p_{1}, p_{3})M_{L}^{K^{*+} \pi^{-}}(p_{2}, p_{1}, p_{3})\right) + 2\operatorname{Re}\left(M_{L}^{*\rho^{0} K_{S}^{0}}(p_{2}, p_{1}, p_{3})M_{L}^{(K\pi)_{0}^{+} \pi^{-}}(p_{2}, p_{1}, p_{3})\right) + 2\operatorname{Re}\left(M_{L}^{K^{*+} \pi^{-}}(p_{2}, p_{1}, p_{3})M_{L}^{(K\pi)_{0}^{+} \pi^{-}}(p_{2}, p_{1}, p_{3})\right)\right] = \left|\frac{c}{c^{\prime *}}\right|^{2} \left|M_{L}(p_{2}, p_{1}, p_{3})\right|^{2},$$

$$(34)$$

and

$$M_L^*(p_1, p_2, p_3)\overline{M}_L(p_1, p_2, p_3) = \left(\frac{c}{c'^*}\right)M_L^*(p_1, p_2, p_3)M_L(p_2, p_1, p_3).$$
 (35)

Furthermore, we express all the amplitudes in term of one polarisation, choosing $\lambda = L$. To do so, we obtain relations between left and right amplitudes using Eq. (30), together

with Eqs. (22) and (23)

$$M_{R}^{*}(p_{1}, p_{2}, p_{3})\overline{M}_{R}(p_{1}, p_{2}, p_{3}) = M_{L}^{*}(p_{1}, p_{2}, p_{3})\overline{M}_{L}(p_{1}, p_{2}, p_{3})$$

$$|M_{R}(p_{1}, p_{2}, p_{3})|^{2} = \left|\frac{c}{c'}\right|^{2} |M_{L}(p_{1}, p_{2}, p_{3})|^{2}$$

$$\left|\overline{M}_{R}(p_{1}, p_{2}, p_{3})\right|^{2} = \left|\frac{c'}{c}\right|^{2} \left|\overline{M}_{L}(p_{1}, p_{2}, p_{3})\right|^{2}.$$
(36)

Using these relations, Eq. (7) can be re-written as

$$S_{\pi^{+}\pi^{-}K_{S}^{0}\gamma} = 4\operatorname{Im}\left(\frac{q}{p}\frac{cc'}{|c|^{2} + |c'|^{2}}\right)$$

$$\times \frac{\int \sum_{i,j} \left[M_{L}^{*i}(p_{1}, p_{2}, p_{3})M_{L}^{j}(p_{2}, p_{1}, p_{3})\right]dp}{\int \sum_{i,j} \left[M_{L}^{*i}(p_{1}, p_{2}, p_{3})M_{L}^{j}(p_{1}, p_{2}, p_{3}) + M_{L}^{*i}(p_{2}, p_{1}, p_{3})M_{L}^{j}(p_{2}, p_{1}, p_{3})\right]dp}\right)$$

$$= 4\operatorname{Im}\left(\frac{q}{p}\frac{cc'}{|c|^{2} + |c'|^{2}}\right)$$

$$\times \frac{\int \sum_{i,j} \left[\mathcal{A}^{*i}(p_{1}, p_{2}, p_{3})\mathcal{A}^{j}(p_{2}, p_{1}, p_{3})\right]dp}{\int \sum_{i,j} \left[\mathcal{A}^{*i}(p_{1}, p_{2}, p_{3})\mathcal{A}^{j}(p_{1}, p_{2}, p_{3}) + \mathcal{A}^{*i}(p_{2}, p_{1}, p_{3})\right]dp}\right), \quad (37)$$

where i, j run over $\rho^0 K_s^0, K^{*+}\pi^-, (K\pi)_0^+\pi^-$. Here we also used the fact that the weak-decay part of the total amplitude can be factored out, as $M_L^{*i}(p_1, p_2, p_3) = A_L \mathcal{A}^{*i}(p_1, p_2, p_3)$, and thus cancels out in the ratio. The notation $\mathcal{A}^{*i}(p_1, p_2, p_3)$ corresponds to the strong part of the amplitude, averaged over the K_{res} helicity states. Similarly, Eq. (8) can be re-written as

$$C_{\pi^{+}\pi^{-}K_{S}^{0}\gamma} = \frac{\int \sum_{i} \left[\left| \mathcal{A}^{i}(p_{1}, p_{2}, p_{3}) \right|^{2} - \left| \mathcal{A}^{i}(p_{2}, p_{1}, p_{3}) \right|^{2} \right] dp}{\int \sum_{i} \left[\left| \mathcal{A}^{i}(p_{1}, p_{2}, p_{3}) \right|^{2} \right] + \left| \mathcal{A}^{i}(p_{2}, p_{1}, p_{3}) \right|^{2} dp},$$
(38)

where the phase-space dp represents the two Dalitz-plot variables and the $K\pi\pi$ invariant mass.

We emphasise that the expressions of $S_{\pi^+\pi^-K_S^0\gamma}$ and $C_{\pi^+\pi^-K_S^0\gamma}$ obtained in Eqs. (37) and (38), respectively, are independent of the intermediate kaonic resonance. Furthermore, the interferences of $J^P = 1^+, 1^-, 2^+$ kaonic resonances cancel out after integrating over the polar and the azimuthal angles of the photon direction with respect to the $K\pi\pi$ decay plane (i.e. θ and ϕ in [8]). This means that Eq. (37) can be extended to yield the value of $S_{\pi^+\pi^-K_S^0\gamma}$ including the contributions from all kaonic resonances by simply replacing the numerator and the denominator of the last line of Eq. (37) by the sum of them for

 $J^P=1^+,1^-,2^+$. Thus, Eq. (37) can be used by experimental studies in two ways: i) if the different kaonic resonances can be distinguished experimentally, the amplitudes in Eq. (37) can be considered as those of a given kaonic resonance decaying into the corresponding isobars; ii) if the kaonic resonances are not distinguished experimentally, then the amplitudes can be considered as sums over all the kaonic resonances decaying into the corresponding isobars.

Expanding the sum over the hadronic amplitudes in the expression of $S_{\pi^+\pi^-K_S^0\gamma}$ in Eq. (37), we obtain

$$\sum_{i,j} \left[\mathcal{A}^{*i}(p_{1}, p_{2}, p_{3}) \mathcal{A}^{j}(p_{2}, p_{1}, p_{3}) \right] = \mathcal{A}^{*\rho^{0} K_{0}^{0}}(p_{1}, p_{2}, p_{3}) \mathcal{A}^{\rho^{0} K_{0}^{0}}(p_{2}, p_{1}, p_{3}) \\
+ \mathcal{A}^{*K^{*+}\pi^{-}}(p_{1}, p_{2}, p_{3}) \mathcal{A}^{K^{*+}\pi^{-}}(p_{2}, p_{1}, p_{3}) \\
+ \mathcal{A}^{*(K\pi)_{0}^{+}\pi^{-}}(p_{1}, p_{2}, p_{3}) \mathcal{A}^{K^{*+}\pi^{-}}(p_{2}, p_{1}, p_{3}) \\
+ \mathcal{A}^{*\rho^{0} K_{0}^{0}}(p_{1}, p_{2}, p_{3}) \mathcal{A}^{K^{*+}\pi^{-}}(p_{2}, p_{1}, p_{3}) \\
+ \mathcal{A}^{*K^{*+}\pi^{-}}(p_{1}, p_{2}, p_{3}) \mathcal{A}^{\rho^{0} K_{0}^{0}}(p_{2}, p_{1}, p_{3}) \\
+ \mathcal{A}^{*K^{*+}\pi^{-}}(p_{1}, p_{2}, p_{3}) \mathcal{A}^{\rho^{0} K_{0}^{0}}(p_{2}, p_{1}, p_{3}) \\
+ \mathcal{A}^{*(K\pi)_{0}^{+}\pi^{-}}(p_{1}, p_{2}, p_{3}) \mathcal{A}^{(K\pi)_{0}^{+}\pi^{-}}(p_{2}, p_{1}, p_{3}) \\
+ \mathcal{A}^{*K^{*+}\pi^{-}}(p_{1}, p_{2}, p_{3}) \mathcal{A}^{(K\pi)_{0}^{+}\pi^{-}}(p_{2}, p_{1}, p_{3}) \\
+ \mathcal{A}^{*(K\pi)_{0}^{+}\pi^{-}}(p_{1}, p_{2}, p_{3}) \mathcal{A}^{(K\pi)_{0}^{+}\pi^{-}}(p_{2}, p_{1}, p_{3}) \\
+ \mathcal{A}^{*(K\pi)_{0}^{+}\pi^{-}}(p_{1}, p_{2}, p_{3}) \mathcal{A}^{(K\pi)_{0}^{+}\pi^{-}}(p_{2}, p_{1}, p_{3}) \\
+ \mathcal{A}^{*(K\pi)_{0}^{+}\pi^{-}}(p_{1}, p_{2}, p_{3}) \mathcal{A}^{(K\pi)_{0}^{+}\pi^{-}}(p_{2}, p_{1}, p_{3}) \\
- 2\text{Re} \left(\mathcal{A}^{*\rho^{0}K_{0}^{0}}(p_{1}, p_{2}, p_{3}) \mathcal{A}^{(K\pi)_{0}^{+}\pi^{-}}(p_{1}, p_{2}, p_{3}) \right) \\
+ \mathcal{A}^{*K^{*+}\pi^{-}}(p_{1}, p_{2}, p_{3}) \mathcal{A}^{(K\pi)_{0}^{+}\pi^{-}}(p_{1}, p_{2}, p_{3}) \right) \\
+ \mathcal{A}^{*K^{*+}\pi^{-}}(p_{1}, p_{2}, p_{3}) \mathcal{A}^{(K\pi)_{0}^{+}\pi^{-}}(p_{1}, p_{2}, p_{3}) \right) \\
+ \mathcal{A}^{*K^{*+}\pi^{-}}(p_{1}, p_{2}, p_{3}) \mathcal{A}^{(K\pi)_{0}^{+}\pi^{-}}(p_{2}, p_{1}, p_{3}) \\
+ \mathcal{A}^{*K^{*+}\pi^{-}}(p_{1}, p_{2}, p_{3}) \mathcal{A}^{(K\pi)_{0}^{+}\pi^{-}}(p_{2}, p_{1}, p_{3}) \right) \\
+ \mathcal{A}^{*K^{*+}\pi^{-}}(p_{1}, p_{2}, p_{3}) \mathcal{A}^{(K\pi)_{0}^{+}\pi^{-}}(p_{2}, p_{1}, p_{3}) \\
+ \mathcal{A}^{*K^{*+}\pi^{-}}(p_{1}, p_{2}, p_{3}) \mathcal{A}^{(K\pi)_{0}^{+}\pi^{-}}(p_{2}, p_{1}, p_{3}) \right)$$

and

$$\sum_{i,j} \left[\mathcal{A}^{*i}(p_{1}, p_{2}, p_{3}) \mathcal{A}^{j}(p_{1}, p_{2}, p_{3}) \right]^{2} + \left| \mathcal{A}^{K^{*}+\pi^{-}}(p_{1}, p_{2}, p_{3}) \right|^{2} + \left| \mathcal{A}^{K^{*}+\pi^{-}}(p_{1}, p_{2}, p_{3}) \right|^{2} + \left| \mathcal{A}^{(K\pi)_{0}^{+}\pi^{-}}(p_{1}, p_{2}, p_{3}) \right|^{2} + 2\operatorname{Re} \left(\mathcal{A}^{*\rho^{0}K_{S}^{0}}(p_{1}, p_{2}, p_{3}) \mathcal{A}^{K^{*}+\pi^{-}}(p_{1}, p_{2}, p_{3}) \right) + 2\operatorname{Re} \left(\mathcal{A}^{*\rho^{0}K_{S}^{0}}(p_{1}, p_{2}, p_{3}) \mathcal{A}^{(K\pi)_{0}^{+}\pi^{-}}(p_{1}, p_{2}, p_{3}) \right) + 2\operatorname{Re} \left(\mathcal{A}^{*K^{*}+\pi^{-}}(p_{1}, p_{2}, p_{3}) \mathcal{A}^{(K\pi)_{0}^{+}\pi^{-}}(p_{1}, p_{2}, p_{3}) \right).$$

The minus signs in Eq. (40) originate from the relation in Eq. (27). On the other hand, as shown in Sec. 3, there is no general symmetry relation between $\mathcal{A}^{K^{*+}\pi^{-}}(p_1, p_2, p_3)$ and

 $\mathcal{A}^{K^{*+}\pi^{-}}(p_2, p_1, p_3)$, and similarly for $(K\pi)_0$. Thus the second, third, sixth and seventh terms in Eq. (40) cannot be further simplified.

From Eqs. (40) and (41), it follows that in a time-dependent amplitude analysis, the CP asymmetry measurement can be directly related to the photon polarisation for the $\rho^0 K_s^0$ amplitude as

$$S_{\rho^0 K_S^0 \gamma} = -\frac{2\operatorname{Im}\left(\frac{q}{p}cc'\right)}{\left|c\right|^2 + \left|c'\right|^2},\tag{42}$$

which means that the time-dependent CP asymmetry of $B^0 \to \rho^0 K_S^0 \gamma$ decays has an opposite sign of that of $B^0 \to \pi^0 K_S^0 \gamma$ decays (see Appendix A), i.e. $\mathcal{S}_{\rho^0 K_S^0 \gamma} = -\mathcal{S}_{\pi^0 K_S^0 \gamma}$. Note that since both decay channels arise from the same quark-level transition, $b \to s \gamma$, and that all the hadronic effects cancel out in this formula, this equality is valid at a high precision.

5 Proposed experimental strategies

In this section two methods are described to obtain information on photon polarisation from mixing-induced CP violation parameter measurements. The first, suitable in the context of limited-size data samples, like those used by the BABAR and Belle collaborations, is described in Sec. 5.1. Using a similar logic to that employed by BABAR and Belle, this is the first time that a clear theoretical development of the CP-violation parameters expression is proposed in this context. Then, in Sec. 5.2, we propose a novel method that is better suited to a larger data-sample, as expected in the Belle II experiment.

5.1 Phase-space integrated analysis

A time-dependent amplitude analysis to extract the CP asymmetries for individual resonances is currently not feasible at the B factories due to the limited sizes of the available data samples. Indeed, only the CP asymmetry of the full $K\pi\pi$ system is measured [23,24]. After integration over the whole Dalitz plane of the $K\pi\pi$ system, the expressions of the time-dependent CP asymmetry parameters can be expressed as

$$S_{\pi^{+}\pi^{-}K_{S}^{0}\gamma} = \frac{2\operatorname{Im}\left(\frac{q}{p}cc'\right)}{|c|^{2} + |c'|^{2}} \frac{\int_{\text{tot}} \operatorname{Re}\left(\mathcal{A}^{*}(p_{1}, p_{2}, p_{3})\mathcal{A}(p_{2}, p_{1}, p_{3})\right)dp}{\int_{\text{tot}} |\mathcal{A}(p_{1}, p_{2}, p_{3})|^{2}dp}, \tag{43}$$

$$C_{\pi^+\pi^-K_S^0\gamma} = 0. (44)$$

As shown in Fig. 2 and Fig. 3, the imaginary part of $\mathcal{A}^*(p_1, p_2, p_3)\mathcal{A}(p_2, p_1, p_3)$ cancels after integration over the whole Dalitz plane and thus does not appear in the numerator of Eq. (43). Furthermore, the factor 2 in the numerator of Eq. (43) originates from the fact that $\int_{\text{tot}} |\mathcal{A}(p_1, p_2, p_3)|^2 dp = \int_{\text{tot}} |\mathcal{A}(p_2, p_1, p_3)|^2 dp$. Then, the mixing-induced CP

asymmetry of the $\rho^0 K_s^0$ mode, given in Eq. (42), is obtained via the dilution factor

$$\mathcal{D} \equiv \frac{S_{\pi^{+}\pi^{-}K_{S}^{0}\gamma}}{S_{\rho^{0}K_{S}^{0}\gamma}}$$

$$= -\frac{\int_{\text{tot}} \text{Re} \left(\mathcal{A}^{*}(p_{1}, p_{2}, p_{3})\mathcal{A}(p_{2}, p_{1}, p_{3})\right) dp}{\int_{\text{tot}} \left|\mathcal{A}(p_{1}, p_{2}, p_{3})\right|^{2} dp},$$

$$(45)$$

where

$$\operatorname{Re}\left(\mathcal{A}^{*}(p_{1}, p_{2}, p_{3})\mathcal{A}(p_{2}, p_{1}, p_{3})\right) = -\left|\mathcal{A}^{\rho^{0}K_{S}^{0}}(p_{1}, p_{2}, p_{3})\right|^{2}$$

$$-2\operatorname{Re}\left(\mathcal{A}^{*\rho^{0}K_{S}^{0}}(p_{1}, p_{2}, p_{3})\mathcal{A}^{K^{*+}\pi^{-}}(p_{1}, p_{2}, p_{3})\right)$$

$$-2\operatorname{Re}\left(\mathcal{A}^{*\rho^{0}K_{S}^{0}}(p_{1}, p_{2}, p_{3})\mathcal{A}^{(K\pi)_{0}^{+}\pi^{-}}(p_{1}, p_{2}, p_{3})\right)$$

$$+\operatorname{Re}\left(\mathcal{A}^{*K^{*+}\pi^{-}}(p_{1}, p_{2}, p_{3})\mathcal{A}^{K^{*+}\pi^{-}}(p_{2}, p_{1}, p_{3})\right)$$

$$+\operatorname{Re}\left(\mathcal{A}^{*(K\pi)_{0}^{+}\pi^{-}}(p_{1}, p_{2}, p_{3})\mathcal{A}^{(K\pi)_{0}^{+}\pi^{-}}(p_{2}, p_{1}, p_{3})\right)$$

$$+\operatorname{Re}\left(\mathcal{A}^{*K^{*+}\pi^{-}}(p_{1}, p_{2}, p_{3})\mathcal{A}^{(K\pi)_{0}^{+}\pi^{-}}(p_{2}, p_{1}, p_{3})\right)$$

$$+\operatorname{Re}\left(\mathcal{A}^{*(K\pi)_{0}^{+}\pi^{-}}(p_{1}, p_{2}, p_{3})\mathcal{A}^{(K\pi)_{0}^{+}\pi^{-}}(p_{2}, p_{1}, p_{3})\right) ,$$

and

$$|\mathcal{A}(p_{1}, p_{2}, p_{3})|^{2} = \left| \mathcal{A}^{\rho^{0} K_{S}^{0}}(p_{1}, p_{2}, p_{3}) \right|^{2} + \left| \mathcal{A}^{K^{*+}\pi^{-}}(p_{1}, p_{2}, p_{3}) \right|^{2} + \left| \mathcal{A}^{(K\pi)_{0}^{+}\pi^{-}}(p_{1}, p_{2}, p_{3}) \right|^{2} + 2\operatorname{Re} \left(\mathcal{A}^{*\rho^{0} K_{S}^{0}}(p_{1}, p_{2}, p_{3}) \mathcal{A}^{K^{*+}\pi^{-}}(p_{1}, p_{2}, p_{3}) \right) + 2\operatorname{Re} \left(\mathcal{A}^{*\rho^{0} K_{S}^{0}}(p_{1}, p_{2}, p_{3}) \mathcal{A}^{(K\pi)_{0}^{+}\pi^{-}}(p_{1}, p_{2}, p_{3}) \right).$$

$$(47)$$

Note that the last term in Eq. (41), which represents the interference between the $K^{*+}\pi^-$ and $(K\pi)_0^+\pi^-$ amplitudes, does not appear in Eq. (47). This is due to the fact that this term cancels after integration over the Dalitz plane, as the interference between P- and S-waves is a linear combination of odd- and even-order Legendre polynomials.

The measurement of the dilution factor of Eq. (45) can be performed via a time-integrated analysis. As proposed in Refs. [23, 24], in order to obtain the best sensitivity for \mathcal{D} , its value can be measured from an amplitude analysis of $B^+ \to K_{\rm res}^+ \gamma \to K^+ \pi^- \pi^+ \gamma$ decays,² assuming isospin symmetry. Indeed, a larger data sample is expected for the final state $K^+\pi^-\pi^+\gamma$ comparing to the neutral isospin partner $K_S^0\pi^-\pi^+\gamma$, due to a larger branching fraction, as well as better experimental reconstruction and selection efficiencies.

²Charge conjugation is implicit here.

From the detailed expressions in Eq. 46 and 47, which are explicitly given for the first time in this paper, it is clear that the expression of $S_{\pi^+\pi^-K_S^0\gamma}$, given in Eq. (37), and hence of the dilution factor, are valid across the whole $K\pi\pi$ phase space and can be integrated. On the other hand, as the sensitivity to the CP parameters is higher for larger values of the dilution factor, an optimised integration region needs to be considered. For instance, the $K_1(1270)$ has a larger branching fraction to $\rho^0 K_S^0$, which leads to a larger dilution factor comparing to higher-spin resonances. Thus, an optimised set of cuts in the $m_{K\pi\pi}$ spectrum needs to be considered when measuring the dilution factor. Note that any requirements on the phase space must be symmetric under $\pi^+ \leftrightarrow \pi^-$ interchange.

We emphasise that the measurement of the dilution factor \mathcal{D} , which does not require the study of CP asymmetries but only that of the intermediate resonance amplitudes, can be obtained independently, for instance from the LHCb experiment, benefiting from a larger data sample of $B^+ \to K^+\pi^-\pi^+\gamma$ decays comparing to the B factories.

5.2 Time-dependent amplitude analysis

Considering that a larger data sample is available, as that expected in Belle II, we assume that a time-dependent amplitude analysis of $B^0 \to K_{\rm res} \gamma \to \pi^+ \pi^- K_s^0 \gamma$ decays becomes feasible. In this section, we show that considering different regions of the $K\pi\pi$ Dalitz plane separately, provides more information that significantly improves the sensitivity to new-physics contributions to the photon polarisation.

The expression of $S_{\pi^+\pi^-K_S^0\gamma}$ can be re-written with the integration being performed over a region in the Dalitz plane, δp , such as

$$S_{\pi^{+}\pi^{-}K_{S}^{0}\gamma}^{\delta p} = 4\operatorname{Im}\left(\frac{q}{p}\frac{\xi}{1+|\xi|^{2}}\frac{\int_{\delta p}\mathcal{A}_{123}^{*}\mathcal{A}_{213}dp}{\int_{\delta p}|\mathcal{A}_{123}|^{2}+|\mathcal{A}_{213}|^{2}dp}\right),\tag{48}$$

using, for simplicity, the conventions

$$\mathcal{A}_{123}^{*}\mathcal{A}_{213} = \sum_{i,j} \left[\mathcal{A}^{*i}(p_{1}, p_{2}, p_{3}) \mathcal{A}^{j}(p_{2}, p_{1}, p_{3}) \right],
|\mathcal{A}_{123}|^{2} + |\mathcal{A}_{213}|^{2} = \sum_{i,j} \left[\mathcal{A}^{*i}(p_{1}, p_{2}, p_{3}) \mathcal{A}^{j}(p_{1}, p_{2}, p_{3}) + \mathcal{A}^{*i}(p_{2}, p_{1}, p_{3}) \mathcal{A}^{j}(p_{2}, p_{1}, p_{3}) \right],
\frac{\xi}{1 + |\xi|^{2}} = \frac{cc'}{|c|^{2} + |c'|^{2}},$$

where we introduced the notation $\xi \equiv c'/c^*$ as the ratio of right- to left-handed amplitudes, and where the expression of the amplitudes are taken from Eqs. (40) and (41). Writing the hadronic decay amplitude as

$$\mathcal{A}_{123} = |\mathcal{A}_{123}| e^{i\delta_{123}^p}, \qquad \mathcal{A}_{213} = |\mathcal{A}_{213}| e^{i\delta_{213}^p},$$
 (49)

the real and imaginary parts of the hadronic contribution in Eq. (48) can be expressed as

$$\frac{\int_{\delta p} |\mathcal{A}_{123}^* |\mathcal{A}_{213}|^2 dp}{\int_{\delta p} |\mathcal{A}_{123}|^2 + |\mathcal{A}_{213}|^2 dp} = \underbrace{\int_{\delta p} |\mathcal{A}_{123}| |\mathcal{A}_{213}| \cos(\delta_{213}^p - \delta_{123}^p) dp}_{\equiv a^{\delta p}} + i \underbrace{\int_{\delta p} |\mathcal{A}_{123}|^2 + |\mathcal{A}_{213}|^2 dp}_{= \frac{\delta p}{\delta p}} + i \underbrace{\int_{\delta p} |\mathcal{A}_{123}| |\mathcal{A}_{213}| \sin(\delta_{213}^p - \delta_{123}^p) dp}_{= \frac{\delta p}{\delta p}}, \tag{50}$$

so that Eq. (48) can be re-written as

$$S_{\pi^{+}\pi^{-}K_{S}^{0}\gamma}^{\delta p} = 4\operatorname{Im}\left(\frac{q}{p}\frac{\xi}{1+|\xi|^{2}}\right)a^{\delta p} + 4\operatorname{Re}\left(\frac{q}{p}\frac{\xi}{1+|\xi|^{2}}\right)b^{\delta p}$$

$$= \frac{4}{1+|\xi|^{2}}\left(a^{\delta p}\left[\operatorname{Im}\xi\cos2\beta - \operatorname{Re}\xi\sin2\beta\right] + b^{\delta p}\left[\operatorname{Re}\xi\cos2\beta + \operatorname{Im}\xi\sin2\beta\right]\right)$$

$$= \frac{4}{1+|\xi|^{2}}\left(\operatorname{Re}\xi\left[b^{\delta p}\cos2\beta - a^{\delta p}\sin2\beta\right] + \operatorname{Im}\xi\left[a^{\delta p}\cos2\beta + b^{\delta p}\sin2\beta\right]\right).$$

$$(51)$$

Thus, measuring the real and imaginary parts of the hadronic part in Eq. (50) in different regions of the Dalitz plane provides a more precise determination of ξ . Indeed, in a similar way as in Ref. [34], it is possible to define symmetric regions of the Dalitz plane: I above the bisector line $m_{13} - m_{23}$ and \bar{I} below. In these symmetric regions, the relations

$$\mathbf{a}^I = \mathbf{a}^{\overline{I}}, \quad \text{and} \quad \mathbf{b}^I = -\mathbf{b}^{\overline{I}},$$
 (52)

hold, from which the following relations are obtained:

$$S^{+} \equiv S_{\pi^{+}\pi^{-}K_{S}^{0}\gamma}^{I} + S_{\pi^{+}\pi^{-}K_{S}^{0}\gamma}^{\overline{I}} = \frac{8}{1 + |\xi|^{2}} \left(\operatorname{Im}\xi \cos 2\beta - \operatorname{Re}\xi \sin 2\beta \right) a^{I},$$
 (53)

$$S^{-} \equiv S_{\pi^{+}\pi^{-}K_{S}^{0}\gamma}^{I} - S_{\pi^{+}\pi^{-}K_{S}^{0}\gamma}^{\overline{I}} = \frac{8}{1 + |\xi|^{2}} \left(\operatorname{Re}\xi \cos 2\beta + \operatorname{Im}\xi \sin 2\beta \right) b^{I}.$$
 (54)

From Eqs. (53) and (54) it follows that by measuring separately the time-dependent CP asymmetries in the regions I and \overline{I} it becomes possible to independently constrain the real and imaginary parts of ξ . Note that Eq. (53) is strictly equivalent to Eq. (43), and that $\mathcal{D} = -2a^I$. Using Eqs. (53) and (54), Re ξ and Im ξ are expressed as

$$\frac{\operatorname{Re}\xi}{1+|\xi|^2} = \frac{1}{8} \left(\frac{\mathcal{S}^-}{b^I} \cos 2\beta - \frac{\mathcal{S}^+}{a^I} \sin 2\beta \right), \tag{55}$$

$$\frac{\operatorname{Im}\xi}{1+|\xi|^2} = \frac{1}{8} \left(\frac{\mathcal{S}^-}{b^I} \sin 2\beta + \frac{\mathcal{S}^+}{a^I} \cos 2\beta \right). \tag{56}$$

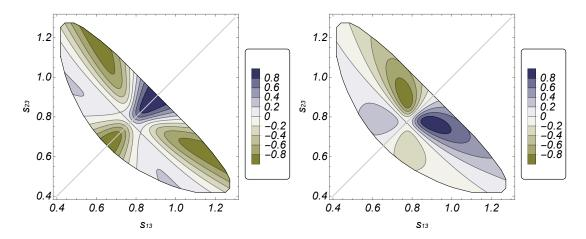


Figure 2: Normalised distributions of the real (left) and imaginary (right) parts of Eq. (50) with $K_1(1270) \to K^*\pi \to \pi^+\pi^-K_S^0$ decay amplitudes. While the real part $(a^{\delta p})$ is symmetric with respect to the Dalitz-plane bisector, the imaginary part $(b^{\delta p})$ exhibits an anti-symmetric pattern. The axes correspond to $s_{13} = m_{\pi^+K_S^0}^2$ and $s_{23} = m_{\pi^-K_S^0}^2$ in GeV^2/c^4 . A similar behaviour is observed for all kaonic resonances.

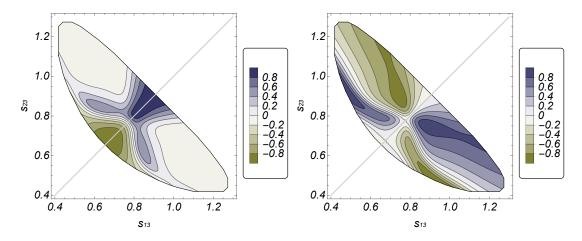


Figure 3: Normalised distributions of the real (left) and imaginary (right) parts of Eq. (50) with $K_1(1270) \to \pi^+\pi^-K_S^0$ decay amplitudes, including all the intermediate resonances. The axes correspond to $s_{13} = m_{\pi^+K_S^0}^2$ and $s_{23} = m_{\pi^-K_S^0}^2$ in GeV²/ c^4 . A similar behaviour is observed for all kaonic resonances.

Similarly to Sec. 5.1, the hadronic parameters, \mathbf{a}^I and \mathbf{b}^I , need to be obtained from an amplitude analysis of $B^+ \to K_{\mathrm{res}}^+ \gamma \to K^+ \pi^- \pi^+ \gamma$ decays. The partition scheme of the Dalitz plane must be optimised as a function of the amplitude content in the different regions and the available data sample. From the anti-symmetric relation shown in Eq. (27), it follows that the integrals of Eq. (50) with the $\rho^0 K_S^0$ amplitude are real and independent

of the integration region, with the values

$$a_{\rho^0 K_S^0}^{\delta p} = -\frac{1}{2} \quad \text{and} \quad b_{\rho^0 K_S^0}^{\delta p} = 0.$$
 (57)

On the contrary, as shown in Fig. 2, the real and imaginary parts of Eq. (50) with the $K^*\pi$ amplitude vary as a function of the Dalitz-plane position. Furthermore, it clearly appears that the real (imaginary) part of the $K^*\pi$ amplitude exhibits a symmetric (anti-symmetric) distribution with respect to the Dalitz plane bisector. Similar behaviour is observed for the $(K\pi)_0\pi$ amplitude. As shown in Fig. 3, when including the amplitudes of all the intermediate states, these symmetry properties with respect to the Dalitz plane bisector remain.

6 Constraints on new physics and future prospects

Finally, the constraints on c'/c, which can be obtained from the time-dependent measurement of $B^0 \to \pi^+\pi^- K_S^0 \gamma$ decays, are discussed. The common name of c'/c is C'_7/C_7 ; we use this notation hereafter.

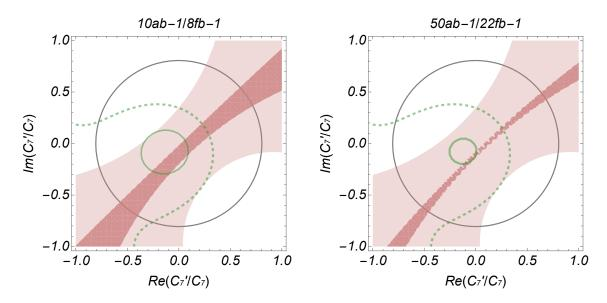


Figure 4: Constraints on Re (C'_7/C_7) and Im (C'_7/C_7) at the three standard-deviations level. The light red region is the constraint obtained from the current measurement of time-dependent CP asymmetry in $B^0 \to \pi^0 K_S^0 \gamma$ decays, $S_{\pi^0 K_S^0 \gamma} = -0.15 \pm 0.20$ [25], overlaid with the constraint (dark red) obtained from the expected precision at Belle II with integrated luminosities of $10 \,\mathrm{ab}^{-1}$ (left) and $50 \,\mathrm{ab}^{-1}$ (right). The dashed green contour is the constraint obtained from the angular coefficients of $B \to K^* e^+ e^-$ decays at $q^2 \to 0$, measured by LHCb [14], $A_T^{(2)} = -0.23 \pm 0.24$ and $A_T^{\mathrm{im}} = 0.14 \pm 0.23$, overlaid with the contraint (full green line) obtained from the expected precision at LHCb Run II (8 fb⁻¹) and Run III (22 fb⁻¹). The grey circular contour is the constraint obtained from the branching fraction measurement of the inclusive $B \to X_s \gamma$ processes with $\mathcal{B}(B \to X_s \gamma)_{\mathrm{exp}}^{E_{\gamma} > 1.6 \mathrm{GeV}} = 3.27 \pm 0.14$ [25] and $\mathcal{B}(B \to X_s \gamma)_{\mathrm{th}}^{E_{\gamma} > 1.6 \mathrm{GeV}} = 3.36 \pm 0.23$ [35].

Currently, the most stringent constraints on C_7'/C_7 are obtained from the time-dependent CP asymmetry in $B \to K_S \pi^0 \gamma$ decays, the angular coefficients of $B \to K^* e^+ e^-$ decays at $q^2 \to 0$, $A_T^{(2)}$ and A_T^{Im} , and the branching fraction of the inclusive $B \to X_s \gamma$ process. In Fig. 4, we show the constraints on $\operatorname{Re}(C_7'/C_7)$ and $\operatorname{Im}(C_7'/C_7)$ at the three standard-deviations level, obtained from the available measurements. The figure also shows the constraints that can be obtained with the expected precision at Belle II with datasets of $10 \, \mathrm{ab^{-1}}$ (foreseen by the year ~ 2023) and $50 \, \mathrm{ab^{-1}}$ (~ 2027) and at LHCb with datasets of $8 \, \mathrm{fb^{-1}}$ (current) and $22 \, \mathrm{fb^{-1}}$ (~ 2023). The expected constraints are obtained by using the current central values of the observables, and assuming the measurements to be limited by the statistical uncertainties. As it is well known, $\mathcal{S}_{\pi^0 K_S^0 \gamma}$ provides a precise determination of C_7'/C_7 , even though it cannot disentangle its real part from its imaginary part.

Next, let us show the expected constraint from $S_{\pi^+\pi^-K_S^0\gamma}$, integrating over the whole Dalitz plane, as described in Sec. 5.1. The determination of Re (C'_7/C_7) and Im (C'_7/C_7) via $S_{\pi^+\pi^-K_S^0\gamma}$ depends on the value of the dilution factor, hence on the amplitudes of intermediate states and on the integration region. In Fig. 5, we show the constraints for different values of the dilution factor, $\mathcal{D} = \{1, 0.6, 0.3\}$. For the sake of demonstration, the central values are arbitrarily chosen as $S_{\pi^+\pi^-K_S^0\gamma} = \{0.15, 0.09, 0.05\}$, to facilitate the comparison with the constraints on C'_7/C_7 from $S_{\pi^0K_S^0\gamma}$ as shown in Fig. 4. The experimental uncertainties are obtained by scaling the statistical uncertainty, $\sigma(S_{\pi^+\pi^-K_S^0\gamma}) = 0.25$, from the latest BABAR analysis [24] with a dataset of $\sim 0.5 \text{ ab}^{-1}$, to the precision expected with

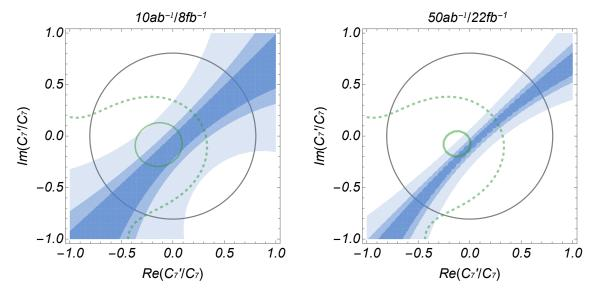


Figure 5: Prospects for constraining, at the three standard-deviations level, Re (C_7'/C_7) and Im (C_7'/C_7) from a measurement of $\mathcal{S}_{\pi^+\pi^-K_S^0\gamma}$, integrating over the whole Dalitz plane. The colour changes from dark blue to light blue for decreasing values of the dilution factor $\mathcal{D} = \{1, 0.6, 0.3\}$. For each of these, a central value of $\mathcal{S}_{\pi^+\pi^-K_S^0\gamma}$ is chosen arbitrarily to be, respectively, $\mathcal{S}_{\pi^+\pi^-K_S^0\gamma} = \{0.15, 0.09, 0.05\}$, and the current experimental uncertainty is scaled by the increase of integrated luminosity. The grey and green contours are described in Fig. 4.

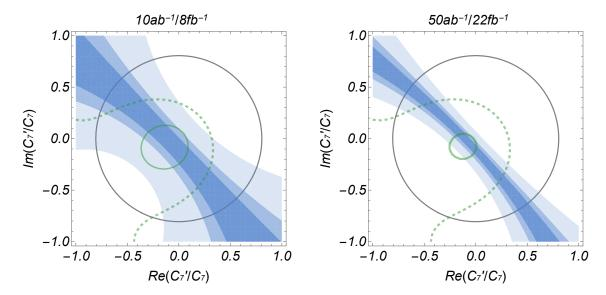


Figure 6: Prospects for constraining, at the three standard-deviations level, Re (C_7'/C_7) and Im (C_7'/C_7) from the proposed observable \mathcal{S}^- . The colour changes from dark blue to light blue for increasing values of the hadronic parameter $\mathbf{b}^I = \{-0.5, -0.3, -0.15\}$. The corresponding values of $\mathcal{S}^- = \{0.30, 0.18, 0.10\}$ are chosen to match those used for $\mathcal{S}_{\pi^+\pi^-K_S^0\gamma}$ in Fig. 5, with similar uncertainties. The uncertainty on the hadronic parameter \mathbf{b}^I is accounted for, assuming $\sigma(\mathbf{b}^I) = \sigma(\mathcal{D})/\sqrt{2}$. All uncertainties are further scaled according to the increase of integrated luminosity. The grey and green contours are described in Fig. 4.

integrated luminosities of $10\,\mathrm{ab}^{-1}$ and $50\,\mathrm{ab}^{-1}$ at Belle II. The uncertainty on the dilution factor, $\sigma(\mathcal{D}) = 0.18$ [24], is scaled in the same way. Note that $\mathcal{D} = 1$ corresponds to the case where the intermediate mode $B^0 \to \rho^0 K_S^0 \gamma$ dominates and the effect of other resonances is negligible. The contributions of the other intermediate modes, i.e. $B^0 \to K^*\pi\gamma$ and $B^0 \to (K\pi)_0\pi\gamma$, decrease the value of \mathcal{D} , resulting in looser constraints on C_7'/C_7 . This result shows the importance of carefully optimising the phase space region in the measurement of $\mathcal{S}_{\pi^+\pi^-K_S^0\gamma}$ to ensure the best interplay between the dilution factor and the number of events.

Let us now consider the proposed observable S^- of Eq. (54), representing the difference of the time-dependent CP asymmetries measured in two regions of the Dalitz plane. The observable S^+ in Eq. (53) yields a similar constraint as that from the integrated analysis, which is shown in Fig. 5. On the contrary, S^- leads to a different kind of constraint; an example is shown in Fig. 6, with the central values $S^- = \{0.30, 0.18, 0.10\}$, chosen to match those of $S_{\pi^+\pi^-K_S^0\gamma}$ in Fig. 5, and with the hadronic parameter values $\mathbf{b}^I = \{-0.5, -0.3, -0.15\}$. The uncertainties on S^- are obtained assuming $\sigma(S^I) = \sigma(S^{\overline{I}}) = \sqrt{n}\sigma(S_{\pi^+\pi^-K_S^0\gamma})$, where n=2 corresponds to the number of Dalitz-plane regions, and neglecting the correlations between S^I and $S^{\overline{I}}$. The uncertainties on \mathbf{b}^I are obtained assuming $\sigma(\mathbf{b}^I) = \sigma(\mathbf{a}^I) = \sigma(\mathcal{D})/\sqrt{n}$. The relation $\sigma(\mathbf{b}^I) = \sigma(\mathbf{a}^I)$ is obtained assuming that the uncertainty on the magnitude of the hadronic decay is similar to that on the arc-length corresponding to the phase difference.

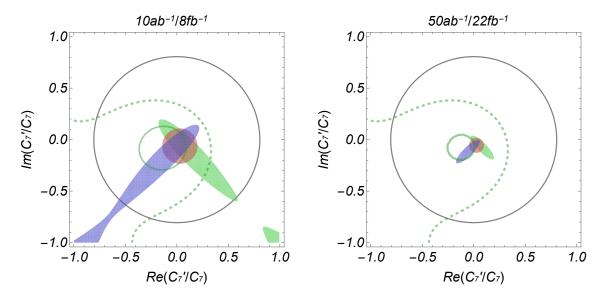


Figure 7: Prospects for constraints on $\operatorname{Re}(C'_7/C_7)$ and $\operatorname{Im}(C'_7/C_7)$, at the three standard-deviations level, obtained from the two observables \mathcal{S}^- and \mathcal{S}^+ . The central value of \mathcal{S}^- is chosen arbitrarily, while its uncertainty is estimated using results from Ref. [24]. Three sets of central values, yielding different contraints on $\operatorname{Re}(C'_7/C_7)$ and $\operatorname{Im}(C'_7/C_7)$, are chosen: $\{\mathcal{S}^+,\mathcal{S}^-,\mathbf{a}^I,\mathbf{b}^I\}=\{0.17,0.13,-0.5,-0.15\}$ (blue), $\{0.13,0.04,-0.3,-0.3\}$ (red) and $\{0.13,-0.03,-0.15,-0.5\}$ (green). The uncertainties are taken as $\sigma(S^I)=\sigma(S^{\overline{I}})=\sqrt{n}\sigma(\mathcal{S}_{\pi^+\pi^-K^0_S\gamma})$, and $\sigma(\mathbf{a}^I)=\sigma(\mathbf{b}^I)=\sigma(\mathcal{D})/\sqrt{n}$, where n=2 corresponds to the number of Dalitz-plane regions. All the uncertainties are further scaled according to the increase of integrated luminosity. The grey and green contours are described in Fig. 4.

It is remarkable that the constraint on C'_7/C_7 obtained from \mathcal{S}^- is orthogonal to that from \mathcal{S}^+ . From Eqs. (53) and (54), it is clear that this orthogonality does not depend on the values chosen for this demonstration. Thus, by combining the two observables it is possible to obtain stringent constraints on both the real and imaginary parts of C'_7/C_7 . On the other hand, it is not possible to obtain such contraints from a time-dependent analysis of $B^0 \to \pi^0 K_S^0 \gamma$ decays, where \mathcal{S}^- and \mathcal{S}^+ are not defined.

We finally show, in Fig. 7, an example of the combined constraints from Eqs. (53) and (54). As before, the central values of \mathcal{S}^+ , \mathcal{S}^- , \mathbf{a}^I and \mathbf{b}^I are chosen arbitrarily, and the uncertainties are estimated from the BABAR measurements of $\mathcal{S}_{\pi^+\pi^-K_S^0\gamma}$ and \mathcal{D} [24]. The sets of central values used in Fig. 7 are $\{\mathcal{S}^+, \mathcal{S}^-, \mathbf{a}^I, \mathbf{b}^I\} = \{0.17, 0.13, -0.5, -0.15\}$, $\{0.13, 0.04, -0.3, -0.3\}$ and $\{0.13, -0.03, -0.15, -0.5\}$. Even though the obtained constraints depend on the hadronic parameters, it is clear that combining the information from \mathcal{S}^+ and \mathcal{S}^- measured in $B^0 \to \pi^+\pi^-K_S^0\gamma$ decays allows to independently constrain both Re (C_7'/C_7) and Im (C_7'/C_7) .

7 Conclusion

In this paper, we derive the formula for the time-dependent CP asymmetry of $B^0 \to K_{res}\gamma \to [\rho^0 K_S^0, K^{*+}\pi^-, (K\pi)_0^+\pi^-]\gamma \to \pi^+\pi^-K_S^0\gamma$; it is the first time that this formula is derived including all these intermediate states. As it turns out, the formula is the same for all K_{res} states with $J^P = (1^+, 1^-, 2^+)$. This allows to extract the time-dependent CP asymmetry $S_{\rho^0 K_S^0 \gamma}$ by measuring the phase-space integrated $S_{\pi^+\pi^-K_S^0 \gamma}$ and the dilution factor \mathcal{D} . The constraint from this measurement on the C'_7/C_7 complex plane is similar to that obtained from the measurement of $S_{\pi^0 K_S^0 \gamma}$; it corresponds to a diagonal band. The dilution factor can be obtained from the charged decay mode $B^+ \to \pi^+\pi^-K^+\gamma$, which benefits from a higher branching fraction and a better detection efficiency compared to the neutral decay mode. In particular, the LHCb experiment is currently in the best position to provide additional information on \mathcal{D} .

We also show that performing a time-dependent amplitude analysis of $B^0 \to \pi^+\pi^- K_s^0 \gamma$ decays gives access to a new observable, S^- , which allows, when combined with S^+ , to obtain stringent constraints on both the real and imaginary parts of C_7'/C_7 . This is the main result of this paper. Such an analysis is not currently feasible due to the limited size of the available data samples, whereas it will become accessible with the dataset expected from the Belle II experiment. We present prospects for the determination of C_7'/C_7 from a time-dependent analysis of $B^0 \to \pi^+\pi^- K_s^0 \gamma$ decays at Belle II, considering two approaches: a phase-space integrated analysis and an amplitude analysis using information from the $K_s^0\pi^+\pi^-$ Dalitz-plane.

The analysis of $B^0 \to \pi^+\pi^- K_S^0 \gamma$ decays should provide stringent constraints on the photon polarisation in the upcoming years. In particular, the constraints on C_7'/C_7 from this measurement are complementary to those obtained from the time-dependent CP asymmetry of $B^0 \to \pi^0 K_S^0 \gamma$ and the angular analysis of $B \to K^* e^+ e^-$ at low q^2 .

Acknowledgements

We would like to thank François Le Diberder, David London and Michael D. Sokoloff for fruitful discussions concerning this paper and their valuable comments and advice. This work was supported, in part, by the U.S. National Science Foundation.

A The time-dependent CP asymmetry in $B^0 o K^{*0}\gamma o \pi^0 K^0_S \gamma$ and $B^0_s o \phi \gamma o K^+ K^- \gamma$

For comparison, we include the CP formulae for the $B^0 \to K^{*0} \gamma \to \pi^0 K_s^0 \gamma$ and $B_s^0 \to \phi \gamma \to K^+ K^- \gamma$ in this appendix.

Let us obtain the amplitude relations, as done in Sec. 3. The relations between the right and left handed amplitudes in Eq. (23) hold also in the cases of $B^0 \to K^{*0}\gamma$ and $B^0_s \to \phi \gamma$ decays. For the strong amplitude $K^{*0} \to \pi^0 K^0_s$, the $\mathcal C$ transformation leads to

$$\mathcal{A}_{\lambda}^{\pi^{0}K_{S}^{0}} = \langle K_{S}^{0}(p_{1})\pi^{0}(p_{2})|\mathcal{H}_{s}'|K^{*}\rangle$$
$$= \langle K_{S}^{0}(p_{1})\pi^{0}(p_{2})|\mathcal{H}_{s}'|\overline{K}^{*}\rangle,$$

where we assigned $\mathcal{C}|K^{*0}\rangle=-|\overline{K}^{*0}\rangle$ for consistency. For $\phi\to K^+K^-$

$$\mathcal{A}_{\lambda}^{\prime K^{+}K^{-}} = \langle K^{+}(p_{1})K^{-}(p_{2})|\mathcal{H}_{s}^{\prime}|\phi\rangle$$

$$= -\langle K^{-}(p_{1})K^{+}(p_{2})|\mathcal{H}_{s}^{\prime}|\phi\rangle$$

$$= \langle K^{-}(p_{2})K^{+}(p_{1})|\mathcal{H}_{s}^{\prime}|\phi\rangle,$$

where the last line is explained by the fact that the ϕ decays trough a p-wave. For the parity transformation, Eq. (30) holds here as well. Using these relations, for $B^0 \to K^* \gamma$ and $B_s^0 \to \phi \gamma$ decays we find

$$M_L^{*\pi^0 K_S^0} \overline{M}_L^{\pi^0 K_S^0} = \left(\frac{c}{c'^*}\right) \left| M_L^{\pi^0 K_S^0} \right|^2,$$
 (58)

$$M_L^{*K^+K^-} \overline{M}_L^{K^+K^-} = \left(\frac{c}{c'^*}\right) \left| M_L^{K^+K^-} \right|^2,$$
 (59)

and Eq. (36) holds here as well. As a result, we find for $B^0 \to K^* \gamma$

$$C_{\pi^0 K_S^0 \gamma} = 0, \quad S_{\pi^0 K_S^0 \gamma} = \frac{2 \text{Im} \left(\frac{q}{p} c c'\right)}{|c|^2 + |c'|^2}.$$
 (60)

For the $B_s^0 \to \phi \gamma \to K^+ K^- \gamma$ decay, Eq. (6) has an additional term due to the large $\Delta \Gamma_s$ with respect to $\Delta \Gamma_d$ [25] such that

$$\frac{\overline{\Gamma}(t) - \Gamma(t)}{\overline{\Gamma}(t) + \Gamma(t)} \equiv \frac{S_{K^+K^-} \sin(\Delta m t) - C_{K^+K^-} \cos(\Delta m t)}{\cosh \frac{\Delta \Gamma_s t}{2} - \mathcal{A}_{K^+K^-\gamma}^{\Delta} \sinh \frac{\Delta \Gamma_s t}{2}},$$
(61)

where $\mathcal{A}_{K^+K^-\gamma}^{\Delta}$ is given by

$$\mathcal{A}_{K^{+}K^{-}\gamma}^{\Delta} = \frac{2\operatorname{Re}\left(\frac{q}{p}\sum_{\lambda=L,R}\left[M_{\lambda}^{*}\overline{M}_{\lambda}\right]\right)}{\sum_{\lambda=L,R}\left[\left|\overline{M}_{\lambda}\right|^{2} + \left|M_{\lambda}\right|^{2}\right]}.$$
(62)

Then, we find

$$C_{K^{+}K^{-}\gamma} = 0, \quad S_{K^{+}K^{-}\gamma} = \frac{2\operatorname{Im}\left(\frac{q_{s}}{p_{s}}c_{d}c'_{d}\right)}{|c_{d}|^{2} + |c'_{d}|^{2}}, \quad \mathcal{A}_{K^{+}K^{-}\gamma}^{\Delta} = \frac{2\operatorname{Re}\left(\frac{q_{s}}{p_{s}}c_{d}c'_{d}\right)}{|c_{d}|^{2} + |c'_{d}|^{2}}, \quad (63)$$

where q_s/p_s indicates the $B_s^0 - \overline{B}_s^0$ mixing phase and c_d indicates the coefficient of the $b \to d\gamma$ transition amplitude. Integration over the whole phase space is implicit. The first measurement of $\mathcal{A}_{K^+K^-\gamma}^{\Delta}$ was obtained by the LHCb collaboration [36]. This result was recently superseded by an updated analysis also including the first measurements of $\mathcal{S}_{K^+K^-\gamma}$ and $\mathcal{C}_{K^+K^-\gamma}$ [?].

References

- [1] D. Becirevic, E. Kou, A. Le Yaouanc and A. Tayduganov, Future prospects for the determination of the Wilson coefficient $C'_{7\gamma}$, JHEP **08** (2012) 090 [1206.1502].
- [2] E. Kou, C.-D. Lu and F.-S. Yu, Photon polarisation in the $b \to s\gamma$ processes in the Left-Right Symmetric Model, JHEP 12 (2013) 102 [1305.3173].
- [3] N. Haba, H. Ishida, T. Nakaya, Y. Shimizu and R. Takahashi, Search for new physics via photon polarisation of $b \to s\gamma$, JHEP **03** (2015) 160 [1501.00668].
- [4] A. Paul and D. M. Straub, Constraints on new physics from radiative B decays, 1608.02556.
- [5] M. Gronau, Y. Grossman, D. Pirjol and A. Ryd, Measuring the photon polarisation in $B \to K\pi\pi\gamma$, Phys. Rev. Lett. 88 (2002) 051802 [hep-ph/0107254].
- [6] M. Gronau and D. Pirjol, *Photon polarisation in radiative B decays*, *Phys. Rev.* **D66** (2002) 054008 [hep-ph/0205065].
- [7] E. Kou, A. Le Yaouanc and A. Tayduganov, Determining the photon polarisation of the $b \to s \gamma$ using the $B \to K_1(1270) \gamma \to (K\pi\pi) \gamma$ decay, Phys. Rev. **D83** (2011) 094007 [1011.6593].
- [8] E. Kou, A. Le Yaouanc and A. Tayduganov, Angular analysis of $B \to J/\psi K_1$: towards a model independent determination of the photon polarization with $B \to K_1 \gamma$, Phys. Lett. **B763** (2016) 66 [1604.07708].
- [9] F. Bishara and D. J. Robinson, Probing the photon polarisation in $B \to K^* \gamma$ with conversion, JHEP **09** (2015) 013 [1505.00376].
- [10] L. Oliver, J. C. Raynal and R. Sinha, Note on new interesting baryon channels to measure the photon polarisation in b → sγ, Phys. Rev. D82 (2010) 117502
 [1007.3632].

- [11] F. Kruger and J. Matias, Probing new physics via the transverse amplitudes of $B^0 \to K^{*0}(\to K^-\pi^+)l^+l^-$ at large recoil, Phys. Rev. **D71** (2005) 094009 [hep-ph/0502060].
- [12] D. Becirevic and E. Schneider, On transverse asymmetries in $B \to K^*\ell^+\ell^-$, Nucl. Phys. **B854** (2012) 321 [1106.3283].
- [13] T. Mannel and S. Recksiegel, Flavor changing neutral current decays of heavy baryons: The case $\Lambda(b) \to \Lambda \gamma$, J. Phys. **G24** (1998) 979 [hep-ph/9701399].
- [14] LHCb collaboration, Angular analysis of the $B^0 \to K^{*0}e^+e^-$ decay in the low-q² region, JHEP **04** (2015) 064 [1501.03038].
- [15] LHCb collaboration, Observation of Photon polarisation in the $b \to s\gamma$ Transition, Phys. Rev. Lett. 112 (2014) 161801 [1402.6852].
- [16] LHCb collaboration, First observation of the radiative decay $\Lambda_b^0 \to \Lambda \gamma$, 1904.06697.
- [17] D. Atwood, M. Gronau and A. Soni, Mixing induced CP asymmetries in radiative B decays in and beyond the standard model, Phys. Rev. Lett. 79 (1997) 185 [hep-ph/9704272].
- [18] D. Atwood, T. Gershon, M. Hazumi and A. Soni, Mixing-induced CP violation in $B \to P(1)P(2)\gamma$ in search of clean new physics signals, Phys. Rev. **D71** (2005) 076003 [hep-ph/0410036].
- [19] D. Atwood, T. Gershon, M. Hazumi and A. Soni, Clean Signals of CP-violating and CP-conserving New Physics in $B \to PV\gamma$ Decays at B Factories and Hadron Colliders, hep-ph/0701021.
- [20] F. Muheim, Y. Xie and R. Zwicky, Exploiting the width difference in $B_s \to \phi \gamma$, Phys. Lett. **B664** (2008) 174 [0802.0876].
- [21] BaBar collaboration, Measurement of Time-Dependent CP Asymmetry in $B^0 \to K_S^0 \pi^0 \gamma$ Decays, Phys. Rev. **D78** (2008) 071102 [0807.3103].
- [22] Belle collaboration, Time-Dependent CP Asymmetries in $B^0 \to K_S^0 \pi^0 \gamma$ transitions, Phys. Rev. **D74** (2006) 111104 [hep-ex/0608017].
- [23] Belle collaboration, Time-dependent CP Asymmetries in $B^0 \to K_S^0 \rho^0 \gamma$ Decays, Phys. Rev. Lett. **101** (2008) 251601 [0806.1980].
- [24] BaBar collaboration, Time-dependent analysis of $B^0 \to K_S^0 \pi^- \pi^+ \gamma$ decays and studies of the $K^+ \pi^- \pi^+$ system in $B^+ \to K^+ \pi^- \pi^+ \gamma$ decays, Phys. Rev. **D93** (2016) 052013 [1512.03579].
- [25] HFLAV collaboration, Averages of b-hadron, c-hadron, and τ -lepton properties as of summer 2016, Eur. Phys. J. C77 (2017) 895 [1612.07233].

- [26] S. Akar, Study of $B \to K\pi\pi\gamma$ decays with the BABAR Experiment: the photon helicity and the resonant structure of the $K\pi\pi$ system, Ph.D. thesis, Paris U., VI-VII, 2013.
- [27] T. Inami and C. S. Lim, Effects of Superheavy Quarks and Leptons in Low-Energy Weak Processes $k(L) \to \mu^- \mu^+, K^+ \to \pi^+ \nu \overline{\nu}$ and $K^0 \leftrightarrow \overline{K}^0$, Prog. Theor. Phys. **65** (1981) 297.
- [28] B. Grinstein, Y. Grossman, Z. Ligeti and D. Pirjol, The Photon polarization in $B \to X\gamma$ in the standard model, Phys. Rev. **D71** (2005) 011504 [hep-ph/0412019].
- [29] B. Grinstein and D. Pirjol, The CP asymmetry in $B^0(t) \to K_S \pi^0 \gamma$ in the standard model, Phys. Rev. **D73** (2006) 014013 [hep-ph/0510104].
- [30] A. Khodjamirian, R. Ruckl, G. Stoll and D. Wyler, QCD estimate of the long distance effect in $B \to K^* \gamma$, Phys. Lett. **B402** (1997) 167 [hep-ph/9702318].
- [31] P. Ball and R. Zwicky, Time-dependent CP Asymmetry in $B \to K^* \gamma$ as a (Quasi) Null Test of the Standard Model, Phys. Lett. **B642** (2006) 478 [hep-ph/0609037].
- [32] A. Khodjamirian, T. Mannel, A. A. Pivovarov and Y. M. Wang, Charm-loop effect in $B \to K^{(*)}\ell^+\ell^-$ and $B \to K^*\gamma$, JHEP **09** (2010) 089 [1006.4945].
- [33] M. Matsumori and A. I. Sanda, The Mixing-induced CP asymmetry in $B \to K^* \gamma$ decays with perturbative QCD approach, Phys. Rev. **D73** (2006) 114022 [hep-ph/0512175].
- [34] A. Giri, Y. Grossman, A. Soffer and J. Zupan, Determining gamma using $B^{\pm} \to DK^{\pm}$ with multibody D decays, Phys. Rev. **D68** (2003) 054018 [hep-ph/0303187].
- [35] M. Misiak et al., Updated NNLO QCD predictions for the weak radiative B-meson decays, Phys. Rev. Lett. 114 (2015) 221801 [1503.01789].
- [36] LHCb collaboration, First experimental study of photon polarization in radiative B_s^0 decays, Phys. Rev. Lett. 118 (2017) 021801 [1609.02032].