# Persistent Local Systems

Robert MacPherson<sup>1</sup> and Amit Patel \* <sup>2</sup>

<sup>1</sup>School of Mathematics, Institute for Advanced Study <sup>2</sup>Department of Mathematics, Colorado State University

#### Abstract

In this paper, we give lower bounds for the homology of the fibers of a map to a manifold. Using new sheaf theoretic methods, we show that these lower bounds persist over whole open sets of the manifold and that they are stable under perturbations of the map. This generalizes certain ideas of persistent homology to higher dimensions.

## 1 Introduction

In this paper, we consider a continuous mapping  $f : X \to M$  of a topological space X to a manifold M. We think of f as a family of fibers  $f^{-1}p \subseteq X$  parameterized by points p in M. We are interested in topological properties of these fibers that are stable under small perturbations of the map f. Besides being of mathematical interest in its own right, this stability requirement is important for applications, where f may be subject to perturbations from measurement noise or computational error. Stability is particularly appealing for data analysis as data is inherently noisy.

We study the homology groups of the fibers  $H_j(f^{-1}p)$  and their dimensions, the Betti numbers  $\beta_j(f^{-1}p)$ . We are mainly interested in lower bounds on the Betti numbers that continue to hold for small perturbations of f. Lower bounds are important because linearly independent elements of  $H_j(f^{-1}p)$  that remain linearly independent under small perturbations are regarded as interesting features of the family. The stability requirement is a serious one: even when  $\beta_j(f^{-1}p)$  is large, there can exist perturbations  $\tilde{f}$ arbitrarily close to f such that  $\beta_j(\tilde{f}^{-1}p) = 0$ .

**Conventions.** In this introduction, we fix a map  $f : X \to M$ , where M is a manifold, a metric d on M, and an orientation of M. All homology groups are with field coefficients and of fixed degree j and all open sets are path-connected.

<sup>\*</sup>This research was partially supported by NSF grant CCF 1717159

**Persistent Dimension.** The simplest statement of the type of result in this paper is the following. For every open set  $U \subseteq M$ , we will associate, in a few paragraphs below, a nonnegative integer  $\mathcal{P}(U)$  called the *persistent dimension* of U which has the following properties:

- 1. Betti number lower bound:  $\beta_j(f^{-1}p) \ge \mathcal{P}(U)$  for all  $p \in U$ . That is,  $\mathcal{P}(U)$  is a lower bound for the Betti numbers of all the fibers over U.
- 2. Stability: For all sufficiently small  $\epsilon \ge 0$  and for all perturbed  $\tilde{f}$  that is  $\epsilon$ -close to f, we have  $\beta_j(\tilde{f}^{-1}p) \ge \mathcal{P}(U)$  for all  $p \in U$  that is at least  $\epsilon$  away from the boundary of U. In other words,  $\mathcal{P}(U)$  is still a lower bound for the Betti numbers of the fibers if U is shrunk by  $\epsilon$ .

The metric in which we ask  $\tilde{f}$  to be  $\epsilon$ -close to f is  $\sup_{x \in X} d(fx, \tilde{f}x)$ . By the second property, it follows that for all  $p \in U$ , there is an  $\epsilon$  so that for all  $\tilde{f}$  that is  $\epsilon$  close to f,  $\beta_j(\tilde{f}^{-1}p) \ge \mathcal{P}(U)$ . In other words, the lower bounds on Betti numbers provided by  $\mathcal{P}(U)$  are meaningful in the presence of small enough error in the determination of f.

We would like to say that the  $\mathcal{P}(U)$ -dimension part of  $H_j(f^{-1}p)$  guaranteed by the first property forms a family over U. To do that, we need to recall the idea of a local system.

**Local Systems.** A local system  $\mathcal{L}$  over a space U, also called a locally constant sheaf over U, is a "family" of vector spaces parameterized by points in U. It may be defined as the following data:

- 1. a vector space  $\mathcal{L}_p$  for every point  $p \in U$  called the stalk of  $\mathcal{L}$  at p, and
- 2. an isomorphism  $\mathcal{L}_{\gamma} : \mathcal{L}_p \to \mathcal{L}_q$  for every homotopy class  $\gamma$  of paths from p to q called the monodromy along  $\gamma$ .

Local systems over U form a category: morphisms  $\mathcal{L} \to \mathcal{L}'$  are sets of linear maps  $\mathcal{L}_p \to \mathcal{L}'_p$  for each  $p \in U$  that commute with the monodromy maps. The isomorphisms  $\mathcal{L}_\gamma$  are required to be compatible with composition of paths. In other words, a local system is a functor from the fundamental groupoid of U to the category of vector spaces, and a morphism of local systems is a natural transformation of functors. If U' is a subset of U, a local system  $\mathcal{L}$  over U restricts to a local system  $\mathcal{L}|_{U'}$  over U' by throwing away all the data that does not lie in U'. If U is path-connected, the vector spaces  $\mathcal{L}_p$  all have the same dimension and if further U is simply connected, then they may all be identified with a single vector space V so that all the maps  $L_\gamma$  are the identity on V.

**Persistent Local Systems.** For every path-connected open set  $U \subseteq M$ , we will construct (see Example 5.3 followed by Example 7.2) a local system  $\mathcal{L}(U)$  over U called the *persistent local system* over U with the following properties:

1. Relation to homology of fibers: For every point  $p \in U$ , the stalk  $\mathcal{L}(U)_p$  of  $\mathcal{L}(U)$  at p is naturally a subquotient of  $H_j(f^{-1}p)$ , the j-th homology of the fiber over p; see Example 7.2. Recall a subquotient of  $H_j(f^{-1}p)$  is a quotient  $\frac{B}{A}$  where  $A \subseteq B \subseteq H_j(f^{-1}p)$  are subgroups.

2. Stability: For every perturbed  $\tilde{f}$  that is  $\epsilon$  close to f,  $\mathcal{L}(U)|_{U^{\epsilon}}$  is naturally a subquotient of  $\tilde{\mathcal{L}}(U^{\epsilon})$  where  $U^{\epsilon}$  is the interior of the subset of U consisting of points that are at least a distance  $\epsilon$  from the boundary of U,  $\mathcal{L}(U)|_{U^{\epsilon}}$  is the restriction of  $\mathcal{L}(U)$  to  $U^{\epsilon}$ , and  $\tilde{\mathcal{L}}(U^{\epsilon})$  is the persistent local system over  $U^{\epsilon}$  constructed from  $\tilde{f}$ ; see the discussion after Corollary 9.2.

We define  $\mathcal{P}(\mathbf{U})$ , the persistent dimension of  $\mathbf{U}$ , to be the dimension of the stalks of  $\mathcal{L}(\mathbf{U})$ . The two properties of the persistent dimension above follow from the two properties of a persistent local system since the dimension of any vector space V is bounded from below by the dimension any subquotient of V.

**Sheaves and Cosheaves.** It is not surprising that sheaf theory is a useful tool to study these questions. It was introduced by Leray 75 years ago precisely to study the homology of the fibers of a map. We develop the sheaf theory we need (constructible sheaves and cosheaves) in Sections 3 and 4. Local systems are equivalent to certain types of sheaves (see Definition 3.2) and cosheaves (see Definition 4.2).

The j-th Leray homology cosheaf of a map  $f: X \to M$  (see Example 4.4) is a cosheaf  $\underline{F}_j$  under M that contains the information of the j-th homology of the fibers  $H_j(f^{-1}p)$ , for all points  $p \in M$ , all woven together into one algebraic object. In the cellular setting, it is amenable to computation [15]. The j-th Leray relative homology sheaf of f (see Example 3.3) is a similar dual object  $\overline{F}_j$  over M.

The Case  $M = \mathbb{R}$  and Persistent Homology. If the manifold M is the space of real numbers, then there is a remarkably simple construction of the persistent local systems  $\mathcal{L}(U)$ . Let  $\underline{F}$  be the Leray cosheaf of f and  $\underline{F}|_{U}$  be its restriction to U. Then  $\mathcal{L}(U)$  can be characterized as the largest local system contained in  $\underline{F}|_{U}$  as a direct summand. If  $\overline{F}$  is the Leray sheaf,  $\mathcal{L}(U)$  can also be characterized as the largest local system contained in  $\overline{F}|_{U}$  as a direct system contained in  $\overline{F}|_{U}$  as a direct summand.

So  $\mathcal{L}(\mathbf{U})$  constructed in this way satisfies the two properties *Relation to homology* of the fibers and *Stability*. This construction and these properties of it were already known to the persistent homology community [3, 1]. Since U is path-connected and simply connected, the stalks of the local system  $\mathcal{L}(\mathbf{U})$  are all identified with a single vector space V.

Most of the persistent homology literature focuses on a special case of our situation. There is a space Y with a function  $h: Y \to \mathbb{R}$  and we are interested in the homology of the sublevel sets  $h^{-1}(-\infty, r]$  as a function of r. For every pair  $r \leq s$ , the image of the homomorphism  $H_j(h^{-1}(-\infty, r]) \to H_j(h^{-1}(-\infty, s])$  is called the *persistent vector space* associated to the interval (r, s) [7]. The collection of all dimensions of persistent vector spaces, called the *rank function* of h, uniquely defines what is called the *barcode* or the *persistence diagram* of h [5, 4, 14]. This special case translates into a case of ours by concocting a function  $f: X \to \mathbb{R}$  such that the sublevel sets of h are the fibers of f. Take  $X = \{(y, r) \in Y \times \mathbb{R} \mid h(y) \leq r\}$  and f(y, r) = r. The persistent vector space of h for an interval (r, s) is the persistent local system of f over (r, s). In this way, the persistent local system behaves very much like the well known rank function in persistent homology.

There is work on the persistent homology of circle valued functions  $f: Y \to \mathbb{S}^1$  [2]. We believe the persistent local systems of f are closely related to their invariant.

**This paper.** This paper was motivated by our desire to generalize this very beautiful theory of persistent vector spaces to functions with values in any manifold. One might ask, why not just do the same thing – The construction of the persistent local system  $\mathcal{L}(\mathbf{U})$ , for the case  $\mathbf{M} = \mathbb{R}$  above, makes sense for any manifold  $\mathbf{M}$ . However, it does not work. The result does not satisfy the stability condition. This is the first indication of many aspects of the problem that are much more complicated for higher dimensional manifolds than for  $\mathbb{R}$ . In fact, one can show that there can be no construction of persistent local systems  $\mathcal{L}(\mathbf{U})$  that depends only on  $\overline{\mathsf{F}}$ , gives the "right" answer for fibrations, and satisfies stability (see Example 10.2); the situation is similar for  $\underline{\mathsf{F}}$  (see Example 10.1).

Our construction of persistent local systems uses both the cosheaf  $\overline{\mathsf{F}}$  and the sheaf  $\underline{\mathsf{F}}$  plus a map between them  $\mathsf{F}:\overline{\mathsf{F}}\to\underline{\mathsf{F}}$  (see Example 5.3) constructed from the orientation class of  $\mathsf{M}$ . We call this data a *bisheaf*. In terms of computability, a bisheaf is not much more complicated than a sheaf or a cosheaf. However, since the map  $\mathsf{F}$  mixes objects from different categories, the theory of bisheaves is complicated. For example, bisheaves form an interesting category (see Definition 5.2), but unlike sheaves and cosheaves, it is not an abelian category (e.g. no zero object).

Given the bisheaf  $F : \overline{F} \to \underline{F}$ , the construction of the persistent local system  $\mathcal{L}(U)$  proceeds in four steps. Here is an outline:

- 1. Restrict the bisheaf to  $\mathbf{U}, \mathbf{F}|_{\mathbf{U}} : \overline{\mathbf{F}}|_{\mathbf{U}} \to \underline{\mathbf{F}}|_{\mathbf{U}}$ .
- 2. Construct a canonical subsheaf  $\mathsf{Epi}(\overline{\mathsf{F}}|_{U}) \hookrightarrow \underline{\mathsf{F}}|_{U}$ ; see Definition 3.6.
- 3. Construct a canonical quotient cosheaf  $\underline{F}|_U \twoheadrightarrow \mathsf{Mono}(\underline{F}|_U)$ ; see Definition 4.8.
- 4. Then  $\mathcal{L}(U)$  is the image of the composition  $\mathsf{Epi}(\overline{\mathsf{F}}|_U) \hookrightarrow \overline{\mathsf{F}}|_U \to \underline{\mathsf{F}}|_U \to \mathsf{Mono}(\underline{\mathsf{F}}|_U)$ ; see Proposition 5.6.

We would have liked the persistent local systems  $\mathcal{L}(\mathbf{U})$  to satisfy a stacky functoriality in U as in [17]. What is true is a rather weaker statement: if U' is a subset of U, then  $\mathcal{L}(\mathbf{U})|_{\mathbf{U}'}$  is naturally a subquotient of  $\mathcal{L}(\mathbf{U}')$ . The solution we found to this is the *isobisheaf stack* (see Definition 7.1) which has all the functorial properties we need. We believe that the category of bisheaves, the Epi and Mono constructions, and isobisheaf stacks are interesting new tools of sheaf theory. We hope they will be useful in other contexts.

Acknowledgments. The second author thanks Vidit Nanda and Oliver Vipond for carefully reading the first versions of this paper. The second author also thanks Justin Curry for helpful comments on Appendices A and B. Finally, we thank our anonymous reviewers.

# 2 Constructible Maps

We start by defining the class of spaces and maps we will be working with. The class we consider is chosen to be general enough to include all the maps that generally come up in geometry and applied mathematics, but controlled enough to allow the powerful technology of constructible sheaf theory.

**Definition 2.1:** [13] A **Thom-Mather space** is a triple  $(X, S, \mathcal{J})$  satisfying the following nine axioms:

- 1. X is a Hausdorff, locally compact, and second-countable topological space.
- 2. S is a set of path-connected, locally closed subsets of X such that X is the disjoint union of the elements of S.

The elements of S are called the *strata* of X. We call S the stratification of the Thom-Mather space.

- 3. Each stratum of X is a topological manifold (in the induced topology) provided with a  $C^{\infty}$  smoothness structure.
- 4. The set S is locally finite. That is, each point  $x \in X$  has an open neighborhood that intersects finitely many strata.
- 5. The set S satisfies the condition of the frontier: if  $R, S \in S$  and S has a non-empty intersection with the closure of R, then S is a subset of the closure of R. In this case, we say S is on the frontier of R.

The axiom of the frontier makes S a poset with  $S \leq R$  iff S is on the frontier of R.

6.  $\mathcal{J}$  is a triple  $\{(T_S), (\pi_S), (\rho_S)\}$ , where for each  $S \in S$ ,  $T_S$  is an open neighborhood of S in X,  $\pi_S : T_S \to S$  is a continuous retraction onto S, and  $\rho_S : T_S \to [0, \infty)$  is a continuous function.

The open set  $T_S \subseteq X$  is called the *tubular neighborhood* of S in X,  $\pi_S$  is called the *local retraction* of  $T_S$  onto S, and  $\rho_S$  is called the *tubular function* of S. We call  $\mathcal{J}$  the *control data* of the Thom-Mather space.

7. For each stratum  $S \in S$ ,  $S = \{x \in T_S \mid \rho_S(x) = 0\}$ .

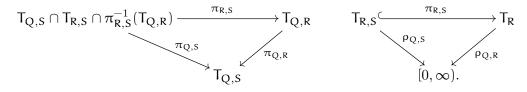
For two strata  $R, S \in S$ , let  $T_{R,S} = T_R \cap S$ ,  $\pi_{R,S} = \pi_R | T_{R,S} : T_{R,S} \to R$ , and  $\rho_{R,S} = \rho_R | T_{R,S} : T_{R,S} \to [0,\infty)$ . It is possible that  $T_{R,S}$  is empty, in which case these maps are the empty mappings.

8. For any strata  $R, S \in S$ , the mapping

$$(\pi_{\mathsf{R},\mathsf{S}},\rho_{\mathsf{R},\mathsf{S}}):\mathsf{T}_{\mathsf{R},\mathsf{S}}\to\mathsf{R}\times(0,\infty)$$

is a smooth submersion.

9. For any strata  $Q, R, S \in S$ , the following diagrams commute:



Let  $(X, S, \mathcal{J})$  be a Thom-Mather space. Choose a stratum  $S \in S$  and a topological ball  $B \subseteq S$  open in S. For a value  $r \in (0, \infty)$ , let

$$B_r = \{x \in T_S \mid \rho_S(x) < r \text{ and } \pi_S(x) \in B\}.$$

We call  $B_r$  a *basic open* of  $(X, S, \mathcal{J})$  *associated* to the stratum S. Let  $Basic(X, S, \mathcal{J})$  be the poset of all basic opens over all strata  $S \in S$  and over all  $r \in (0, \infty)$  ordered by inclusion. The union of the open sets in  $Basic(X, S, \mathcal{J})$  is X. For any two  $U, V \in Basic(X, S, \mathcal{J})$  with  $x \in U \cap V$ , there is a set  $W \in Basic(X, S, \mathcal{J})$  such that  $x \in W$  and  $W \subseteq U \cap V$ . This makes  $Basic(X, S, \mathcal{J})$  a basis for the topology on X.

**Definition 2.2:** Let X and Y be Hausdorff, locally compact, and second countable topological spaces. A continuous map  $f : Y \to X$  is  $(\mathcal{S}, \mathcal{J})$ -constructible if there is a Thom-Mather space  $(X, \mathcal{S}, \mathcal{J})$  such that for every pair  $V \subseteq U$  in  $\text{Basic}(X, \mathcal{S}, \mathcal{J})$  associated to a common stratum, the inclusions

 $\left(Y,Y-f^{-1}(U)\right) \hookrightarrow \left(Y,Y-f^{-1}(V)\right) \hspace{1cm} f^{-1}(V) \hookrightarrow f^{-1}(U)$ 

are homotopy equivalences. A continuous map  $f : Y \to X$  is **constructible** if it is  $(\mathcal{S}, \mathcal{J})$ -constructible for some Thom-Mather space  $(X, \mathcal{S}, \mathcal{J})$ .

**Example 2.3:** The following classes of maps are all constructible: (a) Real algebraic maps, (b) real analytic maps that are "controlled at infinity," (c) piecewise linear maps that are "controlled at infinity," and (d) an open dense set of proper smooth maps.

Here "controlled at infinity" means that the map  $Y \to X$  factorizes in the category of analytic (resp. PL spaces) as follows:  $Y \subset Z \to X$  where  $Y \subset Z$  is an inclusion of an open set, Z - Y is analytic (resp. PL) subspace of Z, and  $Z \to X$  is proper. Proper maps are automatically controlled at infinity: set Z = Y. Algebraic maps are always similarly controlled at infinity.

In all four cases, the proof has three steps:

- 1. Construct a Whitney stratified structure on the map  $Y \to X$  in which Y is a union of strata, using [16] in cases (a), (b), and (c) and [8] in case (d).
- 2. Choose the Thom-Mather data on X to be the one obtained from the Whitney stratification of X in [13].
- 3. Use *moving the wall* from [10, Chapter 4 page 70] to show the required homotopy equivalences.

**Remark 2.4:** We expect almost any map defined by a finite process to be constructible. Non-constructible examples, like the inclusion of a Cantor set into a manifold, come from infinite or iterative processes.

We will not require the smooth structure of a Thom-Mather space until Section 8. For the next few sections, all we require is a topological stratified space. Recall the open cone C(X) on a topological space X is the quotient space  $\frac{X \times [0, \infty)}{X \times \{0\}}$ . Its cone point, denoted  $\bullet \in C(X)$ , is the point  $\frac{X \times \{0\}}{X \times \{0\}}$ . **Definition 2.5:** [9] An n-dimensional (topological) stratified space X is an n-step filtration

$$\emptyset = X_{-1} \subseteq \cdots \subseteq X_n = X$$

of a second countable, locally compact, Hausdorff space where for each d and each point  $p \in X_d - X_{d-1}$ , there is a compact (n-d-1)-dimensional stratified space L and a filtration preserving homeomorphism

$$h: \mathbb{R}^d \times C(L) \to U$$

such that U is an open neighborhood of p and  $h(0, \bullet) = p$ . Here  $\mathbb{R}^d$  is interpreted as a filtered space with just one step and  $\bullet$  is the cone point of C(L). We call ha *local parameterization* of the stratified space. Each path-connected component of  $X_d - X_{d-1}$  is a **d-stratum**. It will be convenient to write a stratified space as a tuple (X, S) where S is its set of strata.

Let (X, S) be an n-dimensional stratified space. The local parameterizations imply that each d-stratum is a topological d-manifold and that the condition of the frontier is satisfied. This makes S a poset. We call an open set  $U \subseteq X$  an *S*-basic open if it is the image of a local parameterization  $h : \mathbb{R}^d \times C(L) \to X$ . An *S*-basic open is *associated* to the unique stratum in *S* containing the topological ball  $h(\mathbb{R}^d \times \bullet)$ . Let  $\mathsf{Basic}(X,S) \subseteq \mathsf{Open}(X)$  be the poset of *S*-basic opens ordered by inclusion. The set  $\mathsf{Basic}(X,S)$  is a basis for the topology on *X*. Note that every finite dimensional Thom-Mather space  $(X,S,\mathcal{J})$  is a stratified space (X,S) and  $\mathsf{Basic}(X,S,\mathcal{J}) \subseteq \mathsf{Basic}(X,S)$ . However, not every open set in  $\mathsf{Basic}(X,S)$  belongs to  $\mathsf{Basic}(X,S,\mathcal{J})$ .

For the purpose of proving stability (see Theorem 9.1), it will be convenient to work with a triangulation of a Thom-Mather space as opposed to working directly with a Thom-Mather space. Recall a pair  $(K, K_0)$  of simplicial complexes is a simplicial complex K and a subcomplex  $K_0 \subseteq K$ . The geometric realization  $|K - K_0|$  of the pair is the geometric realization |K| take-away the subspace  $|K_0| \subseteq |K|$ .

**Definition 2.6:** A stratified space  $(X, \mathcal{K})$  is a **triangulation** if there is a simplicial pair  $(K, K_0)$  and a homeomorphism  $\phi : |K - K_0| \to X$  such that each stratum of  $\mathcal{K}$  is the image of a simplex in  $K - K_0$ . A stratified space  $(X, \mathcal{S})$  is **triangulable** if there is a triangulation  $(X, \mathcal{K})$  such that for each stratum  $\sigma \in \mathcal{K}$  there is a stratum  $S \in S$  where  $\sigma \subseteq S$ .

We use  $\sigma$  and  $\tau$  to denote strata of a triangulation  $(X, \mathcal{K})$ . The *open star* of a stratum  $\sigma \in \mathcal{K}$  is the subposet st  $\sigma := \{\tau \in \mathcal{K} \mid \sigma \leq \tau\} \subseteq \mathcal{K}$ . Note that every open star st  $\sigma$  is a  $\mathcal{K}$ -basic open associated to the stratum  $\sigma$ .

**Proposition 2.7** ([11]): Every Thom-Mather space  $(X, S, \mathcal{J})$  is triangulable.

Throughout this paper, M will denote a topological m-manifold without boundary. A topological manifold is a locally Euclidean, second-countable, and Hausdorff space.

## 3 Sheaves

In this section, we develop the theory of constructible sheaves. We introduce the notions of an episheaf and epification which we will use to study the fibers of a constructible map. On a technical level, the main new device is the use of basic open sets.

For a topological space X, let Open(X) be its poset of open sets ordered by inclusion  $V \subseteq U$ . An *open cover* of an open set  $U \subseteq X$  is a subposet  $U \subseteq Open(X)$  of open sets whose union is U and for every  $U_i, U_j \in U, U_i \cap U_j$  is a union of elements in U. Let Ab be the category of abelian groups.

**Definition 3.1:** A sheaf (of abelian groups) over X is a contravariant functor

$$\overline{\mathsf{F}}:\mathsf{Open}(X)\to\mathsf{Ab}$$

satisfying the following property. For every open set  $U \subseteq X$  and for every open cover U of U, the universal map  $\overline{F}(U) \rightarrow \lim \overline{F}|_U$  is an isomorphism. A **sheaf map** is a natural transformation of functors  $\overline{\alpha} : \overline{F} \rightarrow \overline{G}$ .

**Definition 3.2:** Let (X, S) be a stratified space. A sheaf  $\overline{F}$  over X is S-constructible if for every pair of S-basic opens  $V \subseteq U$  associated to a common stratum, the map

$$\overline{\mathsf{F}}(\mathsf{V} \subseteq \mathsf{U}) : \overline{\mathsf{F}}(\mathsf{U}) \to \overline{\mathsf{F}}(\mathsf{V})$$

is an isomorphism. If  $\overline{\mathsf{F}}(\mathsf{V} \subseteq \mathsf{U})$  is an isomorphism for *every* pair of S-basic opens  $\mathsf{V} \subseteq \mathsf{U}$ , then  $\overline{\mathsf{F}}$  is a **local system**. A sheaf  $\overline{\mathsf{F}}$  over X is **constructible** if there is a stratified space (X, S) for which  $\overline{\mathsf{F}}$  is S-constructible. Let  $\mathsf{Sh}(X, S)$  be the category of S-constructible sheaves over X and sheaf maps. Let  $\mathsf{Sh}(X)$  be the category of constructible sheaves over X and sheaf maps.

When defining an S-constructible sheaf over X, it is enough to specify a well behaved contravariant functor on a subposet of  $\mathsf{Open}(X)$ . Let  $\mathsf{A} \subseteq \mathsf{Basic}(X, S)$  be any subposet that is a basis for the topology on X. For example, if  $(X, S, \mathcal{J})$  is a Thom-Mather space, then we may let A be  $\mathsf{Basic}(X, S, \mathcal{J})$ . Let  $\mathsf{F} : \mathsf{A} \to \mathsf{Ab}$  be a contravariant functor such that for every pair  $\mathsf{J} \subseteq \mathsf{I}$  associated to a common stratum, the map  $\mathsf{F}(\mathsf{J} \subseteq \mathsf{I})$  is an isomorphism. Then  $\mathsf{F}$  uniquely generates (up to an isomorphism) an S-constructible sheaf  $\overline{\mathsf{F}}$  as follows. For an arbitrary open set  $\mathsf{U} \subseteq \mathsf{X}$ , let  $\mathsf{A}(\mathsf{U}) \subseteq \mathsf{A}$  be the subposet consisting of all open sets contained in  $\mathsf{U}$ . Let  $\overline{\mathsf{F}}(\mathsf{U}) := \lim \mathsf{F}|_{\mathsf{A}(\mathsf{U})}$ . Note that if  $\mathsf{U} \in \mathsf{A}$ , then  $\overline{\mathsf{F}}(\mathsf{U})$  is canonically isomorphic to  $\mathsf{F}(\mathsf{U})$ . For an arbitrary pair of open sets  $V \subseteq \mathsf{U} \subseteq \mathsf{X}$ , let  $\overline{\mathsf{F}}(\mathsf{V} \subseteq \mathsf{U})$  be the universal morphism between the two limits. See Appendix A for a check that  $\overline{\mathsf{F}}$  is indeed an S-constructible sheaf.

Given a sheaf map  $\overline{\alpha} : \overline{F} \to \overline{G}$  between two S-constructible sheaves, its image im  $\overline{\alpha}$  is an S-constructible sheaf equipped with a canonical inclusion im  $\overline{\alpha} \hookrightarrow \overline{G}$  as follows. Let  $H : \text{Basic}(X, S) \to Ab$  be the contravariant functor that assigns to each S-basic open U the group  $H(U) := \text{im } \overline{\alpha}(U)$ . For  $V \subseteq U$ , the map  $H(V \subseteq U)$  is the map  $\overline{G}(V \subseteq U)$  restricted to im  $\overline{\alpha}(U)$ . If both  $V \subseteq U$  are associated to a common stratum, then  $H(V \subseteq U)$  is an isomorphism. Extend H to a sheaf  $\overline{H}$  over X using the procedure in the previous paragraph. For any open set  $U \subseteq X$ , the universal morphism  $\overline{H}(U) \to \overline{G}(U)$  is injective. The coimage, kernel, and cokernel of  $\overline{\alpha}$  are defined similarly. **Example 3.3:** Let  $f : Y \to X$  be an  $(\mathcal{S}, \mathcal{J})$ -constructible map. Define  $\overline{F}_*$  as the S-constructible sheaf generated by assigning to each  $U \in \mathsf{Basic}(X, \mathcal{S}, \mathcal{J})$  the relative singular homology group

$$\overline{\mathsf{F}}_*(\mathsf{U}) := \mathsf{H}_*(\mathsf{Y}, \mathsf{Y} - \mathsf{f}^{-1}(\mathsf{U}); \mathbb{Z}).$$

For two  $(\mathcal{S}, \mathcal{J})$ -basic opens  $V \subseteq U$  associated to a common stratum, the map

$$\overline{\mathsf{F}}_*(\mathsf{V} \subseteq \mathsf{U}) : \overline{\mathsf{F}}_*(\mathsf{U}) \to \overline{\mathsf{F}}_*(\mathsf{V})$$

is, by definition of an  $(\mathcal{S}, \mathcal{J})$ -constructible map, an isomorphism. Thus  $\overline{\mathsf{F}}_*$  is an  $\mathcal{S}$ -constructible sheaf.

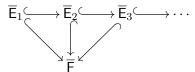
**Definition 3.4:** An S-constructible sheaf  $\overline{F}$  over X is an **episheaf** if for every pair of S-basic opens  $V \subseteq U$ , the map  $\overline{F}(V \subseteq U) : \overline{F}(U) \to \overline{F}(V)$  is surjective.

**Proposition 3.5:** Consider a sheaf map  $\overline{\alpha} : \overline{E} \to \overline{F}$  in Sh(X, S). If  $\overline{E}$  is an episheaf, then im  $\overline{\alpha}$  is an S-constructible episheaf.

*Proof.* By construction of im  $\overline{\alpha}$ , we need only look at the following commutative diagram for any pair of S-basic opens  $V \subseteq U$ :

The restriction of  $\overline{F}(V \subseteq U)$  to the image of  $\overline{\alpha}(U)$  is a surjection onto the image of  $\overline{\alpha}(V)$ . Thus im  $\overline{\alpha}$  is an episheaf.

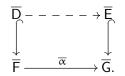
Let  $\overline{\mathsf{F}}$  be an S-constructible sheaf over X. A sub-episheaf of  $\overline{\mathsf{F}}$  is an inclusion  $\overline{\mathsf{E}} \hookrightarrow \overline{\mathsf{F}}$  of an S-constructible episheaf  $\overline{\mathsf{E}}$ . The zero sheaf  $\overline{\mathsf{0}} \hookrightarrow \overline{\mathsf{F}}$  is the smallest sub-episheaf of  $\overline{\mathsf{F}}$ . For any two sub-episheaves  $\overline{\mathsf{E}}_1, \overline{\mathsf{E}}_2 \hookrightarrow \overline{\mathsf{F}}$ , their internal sum  $\overline{\mathsf{E}}_1 \uplus \overline{\mathsf{E}}_2$ , which assigns to each open set U the smallest subgroup of  $\overline{\mathsf{F}}(\mathsf{U})$  containing both  $\overline{\mathsf{E}}_1(\mathsf{U})$  and  $\overline{\mathsf{E}}_2(\mathsf{U})$ , is also a sub-episheaf. Let P be the poset of sub-episheaves of  $\overline{\mathsf{F}}$  ordered by inclusion. For any chain



in P, the sub-episheaf  $\biguplus \overline{\mathsf{E}}_i$  contains them all. By Zorn's Lemma, P has a maximal element and therefore  $\overline{\mathsf{F}}$  has a maximal sub-episheaf. Consider a sheaf map  $\overline{\alpha}:\overline{\mathsf{F}}\to\overline{\mathsf{G}}$  in  $\mathsf{Sh}(X,S)$ . Suppose  $\overline{\mathsf{D}}\hookrightarrow\overline{\mathsf{F}}$  and  $\overline{\mathsf{E}}\hookrightarrow\overline{\mathsf{G}}$  are maximal sub-episheaves. By Proposition 3.5, the image of the composition

$$\overline{\mathsf{D}} \longrightarrow \overline{\mathsf{F}} \xrightarrow{\overline{\alpha}} \overline{\mathsf{G}}$$

is a sub-episheaf of  $\overline{G}$ . My maximality of  $\overline{E}$ , this image is contained in  $\overline{E}$  thus inducing a map  $\overline{D} \to \overline{E}$  that makes the following diagram commute:



Thus the assignment to each S-constructible sheaf its maximal sub-episheaf is functorial.

**Definition 3.6:** The **epification** of S-constructible sheaves over X is the functor

$$\mathsf{Epi}:\mathsf{Sh}(X,\mathbb{S})\to\mathsf{Sh}(X,\mathbb{S})$$

that sends each sheaf to its maximal sub-episheaf. Let  $\overline{\eta}$ : Epi  $\Rightarrow$  id<sub>Sh(X,S)</sub> be the inclusion natural transformation.

#### 4 Cosheaves

Cosheaves are "dual" to their better known cousins, sheaves. In this section, whose parallel structure to the last one reflects that "duality," we develop the theory of constructible cosheaves. We introduce the notions of a monocosheaf and monofication.

**Definition 4.1:** A cosheaf (of abelian groups) under X is a covariant functor

$$\underline{\mathsf{F}}: \mathsf{Open}(\mathsf{X}) \to \mathsf{Ab}$$

satisfying the following property. For every open set  $U \subseteq X$  and for every open cover U of U, the universal map colim  $\underline{F}|_U \to \underline{F}(U)$  is an isomorphism. A cosheaf map is a natural transformation of functors  $\underline{\alpha} : \underline{F} \to \underline{G}$ .

**Definition 4.2:** Let (X, S) be a stratified space. A cosheaf <u>F</u> under X is S-constructible if for every pair of open sets  $V \subseteq U$  in Basic(X, S) associated to a common stratum, the map

$$\underline{\mathsf{E}}(\mathsf{V} \subseteq \mathsf{U}) : \underline{\mathsf{E}}(\mathsf{V}) \to \underline{\mathsf{E}}(\mathsf{U})$$

is an isomorphism. A cosheaf  $\underline{F}$  under X is **constructible** if it is S-constructible for some stratified space (X, S). If  $\underline{F}(V \subseteq U)$  is an isomorphism for *every* pair of S-basic opens  $V \subseteq U$ , then  $\underline{F}$  is a **colocal system**. Let Cosh(X, S) be the category of Sconstructible cosheaves under X and cosheaf maps. Let Cosh(X) be the category of constructible cosheaves under X and cosheaf maps.

When defining an S-constructible cosheaf under X, it is enough to specify a well behaved covariant functor on a subposet of Open(X). Let  $A \subseteq \text{Basic}(X, S)$  be any subposet that is a basis for the topology on X. For example, if  $(X, S, \mathcal{J})$  is a Thom-Mather space, then we may let A be  $\text{Basic}(X, S, \mathcal{J})$ . Let  $F : A \to Ab$  be a covariant functor such that for every pair  $J \subseteq I$  associated to a common stratum, the map  $F(J \subseteq I)$  is an isomorphism. Then F uniquely generates (up to an isomorphism) an S-constructible cosheaf  $\underline{F}$  as follows. For an arbitrary open set  $U \subseteq X$ , let  $A(U) \subseteq A$  be the subposet consisting of all open sets in U. Let  $\underline{F}(U) := \operatorname{colim} F|_{A(U)}$ . Note that is  $U \in A$ , then  $\underline{F}(U)$  is canonically isomorphic to F(U). For an arbitrary pair of open sets  $V \subseteq U \subseteq X$ , let  $\underline{F}(V \subseteq U)$  be the universal morphism between the two colimits. See Appendix B for a check that  $\underline{F}$  is indeed an S-constructible cosheaf.

Given a cosheaf map  $\overline{\alpha} : \underline{F} \to \underline{G}$  between two S-constructible cosheaves, its image im  $\underline{\alpha}$  is an S-constructible cosheaf equipped with a canonical inclusion im  $\underline{\alpha} \hookrightarrow \overline{G}$  as follows. Let  $H : \text{Basic}(X, S) \to Ab$  be the covariant functor that assigns to each S-basic open U the group  $H(U) := \text{im } \underline{\alpha}(U)$ . For  $V \subseteq U$ , the map  $H(V \subseteq U)$  is the map  $\underline{G}(V \subseteq U)$  restricted to im  $\underline{\alpha}(V)$ . If both  $V \subseteq U$  are associated to a common stratum, then  $H(V \subseteq U)$  is an isomorphism. Extend H to a cosheaf  $\underline{H}$  under X using the procedure in the previous paragraph. For any open set  $U \subseteq X$ , the universal morphism  $\underline{H}(U) \to \underline{G}(U)$  is injective. The coimage, kernel, and cokernel of  $\underline{\alpha}$  are defined similarly.

**Example 4.3:** Let  $f : Y \to X$  be a  $(\mathcal{S}, \mathcal{J})$ -constructible map. Define  $\underline{F}^*$  as the  $\mathcal{S}$ -constructible cosheaf generated by assigning to each  $U \in \mathsf{Basic}(X, \mathcal{S}, \mathcal{J})$  the singular relative cohomology group

$$\underline{\mathsf{F}}^*(\mathsf{U}) := \mathsf{H}^*(\mathsf{Y}, \mathsf{Y} - \mathsf{f}^{-1}(\mathsf{U}); \mathbb{Z}).$$

For two  $(S, \mathcal{J})$ -basic opens  $V \subseteq U$  associated to a common stratum, the map

$$\underline{F}^*(V \subseteq U) : \underline{F}^*(V) \to \underline{F}^*(U)$$

is, by definition of an  $(\mathcal{S}, \mathcal{J})$ -constructible map, an isomorphism. Thus  $\underline{\mathsf{F}}^*$  is an  $\mathcal{S}$ -constructible cosheaf.

**Example 4.4:** Let  $f : Y \to X$  be a  $(\mathcal{S}, \mathcal{J})$ -constructible map. Define  $\underline{F}_*$  as the  $\mathcal{S}$ -constructible cosheaf generated by assigning to each  $U \in \mathsf{Basic}(X, \mathcal{S}, \mathcal{J})$  the singular homology group

$$\underline{\mathsf{F}}_*(\mathsf{U}) := \mathsf{H}_*(\mathsf{f}^{-1}(\mathsf{U});\mathbb{Z}).$$

For two (S, J)-basic opens  $V\subseteq U$  associated to a common stratum, the map

$$\underline{\mathsf{F}}_*(\mathsf{V}\subseteq\mathsf{U}):\underline{\mathsf{F}}_*(\mathsf{V})\to\underline{\mathsf{F}}_*(\mathsf{U})$$

is, by definition of an  $(S, \mathcal{J})$ -constructible map, an isomorphism. Thus  $\underline{\mathsf{F}}_*$  is a S-constructible cosheaf.

**Example 4.5:** Let (M, S) be a stratified space where M is an m-manifold without boundary and S consists of a single stratum namely M. Note that an open set is an S-basic open iff it is an open topological m-ball. The *local orientation cosheaf* under M is the S-constructible cosheaf  $\underline{O}$  generated by assigning to each open topological m-ball  $U \subseteq M$  the top dimensional singular relative cohomology group

$$\underline{O}(U) := H^{\mathfrak{m}}\big(M, M - U; \mathbb{Z}\big) \cong \mathbb{Z}$$

For two m-balls  $V \subseteq U$ , the map

$$\underline{O}(V \subseteq U) : \underline{O}(V) \rightarrow \underline{O}(U)$$

is an isomorphism. Thus  $\underline{O}$  is an S-constructible cosheaf. Moreover,  $\underline{O}$  is a colocal system. The manifold M is *orientable* if  $\underline{O}(M) \cong \mathbb{Z}$ . If M is orientable, then an *orientation* of M is the choice of a generator of  $\underline{O}(M)$ . The poset of all m-balls Basic(M, S) is a covering of M. By the cosheaf axiom, the universal map  $\text{colim } \underline{O}|_{\text{Basic}(M,S)} \to \underline{O}(M)$  is an isomorphism. If M is orientable, then the map  $\underline{O}(U \subseteq M)$  is an isomorphism for all m-balls U.

**Definition 4.6:** An S-constructible cosheaf  $\underline{M}$  under X is a **monocosheaf** if for every pair of S-basic opens  $V \subseteq U$ , the map  $\underline{M}(V \subseteq U) : \underline{M}(V) \to \underline{M}(U)$  is injective.

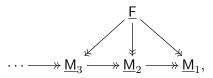
**Proposition 4.7:** Consider a cosheaf map  $\underline{\alpha} : \underline{\mathsf{F}} \to \underline{\mathsf{M}}$  in  $\mathsf{Cosh}(X, \mathbb{S})$ . If  $\underline{\mathsf{M}}$  is a monocosheaf, then the image of  $\underline{\alpha}$  is an S-constructible monocosheaf.

*Proof.* By construction of im  $\overline{\alpha}$ , we need only look at the following commutative diagram for any pair of S-basic opens  $V \subseteq U$ :

$$\underbrace{\underline{F}(\mathbf{U}) \xleftarrow{\underline{F}(\mathbf{V} \subseteq \mathbf{U})} \underline{F}(\mathbf{V})}_{\underline{\alpha}(\mathbf{U})} \underbrace{\frac{\underline{F}(\mathbf{V} \subseteq \mathbf{U})}{\mathbf{M}(\mathbf{U}) \xleftarrow{\underline{M}(\mathbf{V} \subseteq \mathbf{U})}} \underline{M}(\mathbf{V})}$$

The restriction of  $\underline{M}(V \subseteq U)$  to the image of  $\underline{\alpha}(V)$  is an injection into the image of  $\underline{\alpha}(U)$ . Thus im  $\underline{\alpha}$  is a monocosheaf.


Let  $\underline{F}$  be an S-constructible cosheaf under X. A *quotient-monocosheaf* of  $\underline{F}$  is a surjection  $\underline{F} \twoheadrightarrow \underline{M}$  to an S-constructible monocosheaf  $\underline{M}$ . The zero cosheaf  $\underline{F} \to \underline{0}$  is the largest quotient-monocosheaf of  $\underline{F}$  because its kernel is all of  $\underline{F}$ . For any two quotient-monocosheaves  $\underline{F} \twoheadrightarrow \underline{M}_1$  and  $\underline{F} \twoheadrightarrow \underline{M}_2$ , let  $\underline{K}_1, \underline{K}_2 \subseteq \underline{F}$  be their kernels. Then  $\underline{F} \twoheadrightarrow \underline{F}/\underline{K}_1 \cap \underline{K}_2$ , which assigns to each open set U the quotient  $\underline{F}(\underline{U})/\underline{K}_1(\underline{U}) \cap \underline{K}_2(\underline{U})$ , is a quotient-monocosheaf of  $\underline{F}$ . Let P be the poset of kernels of quotient-monocosheaves of  $\underline{F}$  ordered by containment. For any chain of quotient-monocosheaves



the corresponding chain of kernels in P has, by taking intersections, a minimal element in P. By Zorn's Lemma, P has a minimal element and therefore  $\underline{\mathsf{F}}$  has a minimal quotient-monocosheaf. Consider a cosheaf map  $\underline{\alpha} : \underline{\mathsf{F}} \to \underline{\mathsf{G}}$  in  $\mathsf{Cosh}(X, S)$  and suppose  $\underline{\mathsf{F}} \twoheadrightarrow \underline{\mathsf{M}}$  and  $\underline{\mathsf{G}} \twoheadrightarrow \underline{\mathsf{N}}$  are minimal quotient-monocosheaves. By Proposition 4.7, the image of the composition

$$\underline{\mathsf{F}} \xrightarrow{\underline{\alpha}} \underline{\mathsf{G}} \longrightarrow \underline{\mathsf{N}}$$

is a quotient-monocosheaf of <u>F</u>. By minimality of <u>M</u>, the kernel of <u>F</u>  $\rightarrow$  <u>M</u> is contained in the kernel of the above composition inducing a map <u>M</u>  $\rightarrow$  <u>N</u> that makes the following diagram commute:



Thus the assignment to each S-constructible cosheaf its minimal quotient-monocosheaf is functorial.

**Definition 4.8:** The **monofication** of S-constructible cosheaves under X is the functor

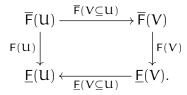
Mono : 
$$Cosh(X, S) \rightarrow Cosh(X, S)$$

that sends each cosheaf to its minimal quotient-monocosheaf. Let  $\underline{\eta}$ :  $\mathrm{id}_{\mathsf{Cosh}(X)} \Rightarrow \mathsf{Mono}$  be the quotient natural transformation.

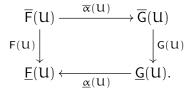
#### 5 Bisheaves

We now have both a sheaf theoretic and a cosheaf theoretic approach to studying the fibers of a constructible map. As mentioned in Section 1, neither of these alone is enough to produce the stability results we want. We now combine the two approaches with the ideas of a bisheaf and an isobisheaf.

**Definition 5.1:** Let  $\text{COpen}(X) \subseteq \text{Open}(X)$  be the subposet consisting of path-connected open sets. A **bisheaf** around X is a triple  $\overline{F} := (\overline{F}, \underline{F}, F)$  where  $\overline{F}$  is a sheaf over X,  $\underline{F}$  is a cosheaf under X, and  $F := \{F(U) : \overline{F}(U) \to \underline{F}(U)\}_{U \in \text{COpen}(X)}$  is a set of maps satisfying the following property. For for each pair of open sets  $V \subseteq U$  in COpen(X), the following diagram commutes:



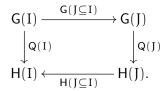
A bisheaf map  $\overline{\alpha} : \overline{F} \to \overline{G}$  is a pair of maps  $(\overline{\alpha}, \underline{\alpha})$  where  $\overline{\alpha} : \overline{F} \to \overline{G}$  is a sheaf map and  $\underline{\alpha} : \underline{G} \to \underline{F}$  is a cosheaf map satisfying the following property. For every path-connected open set  $U \subseteq X$ , the following diagram commutes:



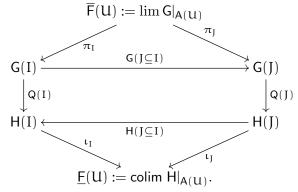
**Definition 5.2:** A bisheaf  $\overline{F} = (\overline{F}, \underline{F}, F)$  around X is S-constructible if both  $\overline{F}$  and  $\underline{F}$  are S-constructible. A bisheaf is constructible if it is S-constructible for some

stratification (X, S). Let Bish(X, S) be the category of S-constructible bisheaves around X and bisheaf maps. Let Bish(X) be the category of constructible bisheaves around X and bisheaf maps.

When defining an S-constructible bisheaf  $\overline{E} = (\overline{F}, \underline{F}, F)$  around X, it is enough to specify the sheaf, cosheaf, and maps between them on a subposet of  $\mathsf{Open}(X)$ . Let  $A \subseteq \mathsf{Basic}(X, S)$  be any subposet that is a basis for the topology on X. For example, if  $(X, S, \mathcal{J})$  is a Thom-Mather space, then we may let A be  $\mathsf{Basic}(X, S, \mathcal{J})$ . Let  $G : A \to Ab$  be a contravariant functor such that for each pair  $J \subseteq I$  associated to a common stratum, the map  $G(J \subseteq I)$  is an isomorphism. Let  $H : A \to Ab$  be a covariant functor such that for each pair  $J \subseteq I$  associated to a common stratum, the map  $H(J \subseteq I)$  is an isomorphism. Let  $\{Q(J)\}_{J \in A}$  be a set of maps  $Q(J) : G(J) \to H(J)$  such that for every  $J \subseteq I$ , the following diagram commutes:



Given this data, we define  $\overline{E}$  as follows. For an arbitrary open set  $U \subseteq X$ , let  $A(U) \subseteq A$  be the subposet consisting of all open sets contained in U. The S-constructible sheaf  $\overline{F}$  is generated by setting  $\overline{F}(U) := \lim G|_A$  as we did in Section 3. The S-constructible cosheaf  $\underline{F}$  is generated by setting  $\underline{F}(U) := \operatorname{colim} H|_A$  as we did in Section 4. Suppose U is path-connected. For every pair of open sets  $J \subseteq I$  in A(U), the following diagram, where  $\pi_J$  is the canonical map from the limit and  $\iota_J$  is the canonical map to the colimit, commutes:



Define  $F(U) : \overline{F}(U) \to \underline{F}(U)$  as any composition, for example  $\iota_J \circ Q(J) \circ \pi_J$ , from the limit to the colimit. Note that if U is the disjoint union of infinitely many path-connected components, then there is no canonical map from the limit to the colimit.

**Example 5.3:** Let  $f : Y \to M$  be a  $(\mathcal{S}, \mathcal{J})$ -constructible map to an oriented mmanifold M. Recall the relative homology sheaf  $\overline{\mathsf{F}}_{*+\mathfrak{m}}$  of f and the ordinary homology cosheaf  $\underline{\mathsf{F}}_{*}$  of f; see Examples 3.3 and 4.4 respectively. Then there is a constructible bisheaf

$$\overline{\underline{F}}_* := \left(\overline{F}_{*+m}, \underline{F}_*, \{F_*(U)\}\right)$$

around M where, for each  $(\mathcal{S}, \mathcal{J})$ -basic open U, F(U) is a cap product constructed as follows.

Recall the local orientation cosheaf  $\underline{O}$  of M; see Example 4.5. Fix an orientation  $o \in \underline{O}(M)$ . Let  $U \subseteq M$  be an  $(S, \mathcal{J})$ -basic open and suppose U is associated to a stratum  $S \in S$ . Choose an  $(S, \mathcal{J})$ -basic open  $U' \subsetneq U$  that is also associated to S. Then the the inclusion

$$\left(f^{-1}(\boldsymbol{U}),f^{-1}(\boldsymbol{U})-f^{-1}(\boldsymbol{U}')\right) \hookrightarrow \left(Y,Y-f^{-1}(\boldsymbol{U}')\right)$$

induces, by excision, an isomorphism on their relative singular (co)homology groups. The inclusion

$$(\mathbf{Y}, \mathbf{Y} - \mathbf{f}^{-1}(\mathbf{U})) \hookrightarrow (\mathbf{Y}, \mathbf{Y} - \mathbf{f}^{-1}(\mathbf{U}'))$$

induces, by definition of a constructible map, an isomorphism on their singular relative (co)homology groups. Thus the singular cap product

$$\mathsf{H}_{*+\mathfrak{m}}\big(f^{-1}(\boldsymbol{U}), f^{-1}(\boldsymbol{U}) - f^{-1}(\boldsymbol{U}')\big) \otimes \mathsf{H}^{\mathfrak{m}}\big(f^{-1}(\boldsymbol{U}), f^{-1}(\boldsymbol{U}) - f^{-1}(\boldsymbol{U}')\big) \stackrel{\frown}{\longrightarrow} \mathsf{H}_{*}\big(f^{-1}(\boldsymbol{U})\big) \stackrel{\frown}{\longrightarrow} \mathsf{H}_{*}\big(f^{-1}(\boldsymbol{U}), f^{-1}(\boldsymbol{U}) - f^{-1}(\boldsymbol{U}')\big) \stackrel{\frown}{\longrightarrow} \mathsf{H}_{*}\big(f^{-1}(\boldsymbol{U}), f^{-1}(\boldsymbol{U}), f^{-$$

gives rise to a map

$$\overline{\mathsf{F}}_{*+\mathfrak{m}}(\mathsf{U})\otimes\underline{\mathsf{F}}^{\mathfrak{m}}(\mathsf{U}) \xrightarrow{\frown} \underline{\mathsf{F}}_{*}(\mathsf{U})$$

where  $\underline{\mathsf{F}}^{\mathsf{m}}$  is the cosheaf of relative cohomology groups; see Example 4.3. For any pair of  $(\mathfrak{S}, \mathfrak{J})$ -basic opens  $V \subseteq U$ , we have the following diagram where the vertical maps are induced by inclusion:

$$\overline{\mathsf{F}}_{*+\mathfrak{m}}(\mathsf{U}) \otimes \underline{\mathsf{E}}^{\mathfrak{m}}(\mathsf{U}) \xrightarrow{\frown} \underline{\mathsf{F}}_{*}(\mathsf{U})$$

$$\stackrel{\mathfrak{i}}{\downarrow} \qquad \stackrel{\mathfrak{j}}{\uparrow} \qquad \stackrel{\mathfrak{k}}{\overset{\frown}{\mathsf{F}}_{*+\mathfrak{m}}(\mathsf{V}) \otimes \underline{\mathsf{E}}^{\mathfrak{m}}(\mathsf{V}) \xrightarrow{\frown} \underline{\mathsf{F}}_{*}(\mathsf{V}).$$

For any  $\mu \in \overline{F}_{*+m}(U)$  and  $c \in \underline{F}^m(V)$ , the cap product satisfies

$$k(\mathfrak{i}(\mu) \frown c) = \mu \frown \mathfrak{j}(c). \tag{1}$$

Let  $o_U := \underline{O}^{-1}(U \subseteq M)(o)$  and  $o_V := \underline{O}^{-1}(V \subseteq M)(o)$ . The map f induces pull-backs

$$f^{\mathfrak{m}}_{\mathfrak{U}}:\underline{O}(\mathfrak{U})\to \underline{F}^{\mathfrak{m}}(\mathfrak{U}) \qquad \qquad f^{\mathfrak{m}}_{V}:\underline{O}(V)\to \underline{F}^{\mathfrak{m}}(V).$$

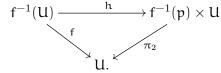
By Equation 1, the following diagram commutes:

$$\begin{array}{c|c} \overline{\mathsf{F}}_{*+m}(\mathsf{U}) & \stackrel{\mathfrak{i}}{\longrightarrow} \overline{\mathsf{F}}_{*+m}(\mathsf{V}) \\ \frown \mathsf{f}^{\mathfrak{m}}_{\mathsf{U}}(\mathsf{o}_{\mathsf{U}}) & & & & \downarrow \frown \mathsf{f}^{\mathfrak{m}}_{\mathsf{V}}(\mathsf{o}_{\mathsf{V}}) \\ & & & & \underbrace{\mathsf{E}}_{*}(\mathsf{U}) \longleftrightarrow \overset{k}{\longleftarrow} \underline{\mathsf{E}}_{*}(\mathsf{V}). \end{array}$$

This triple of data, over all  $(S, \mathcal{J})$ -basic opens, generates the S-constructible bisheaf  $\overline{\underline{F}}_*$ .

**Proposition 5.4:** Let  $f: Y \to M$  be a  $(S, \mathcal{J})$ -constructible map to an oriented mmanifold M and  $\overline{E}_*$  its bisheaf as constructed in Example 5.3. For a top dimensional stratum  $S \in S$ , suppose the restriction  $f|_{f^{-1}(S)} : f^{-1}(S) \to S$  is a fiber bundle over S. Then for any S-basic open  $U \subseteq M$  associated to S, the cap product  $F_*(U) : \overline{F}_{*+m}(U) \to$  $\underline{F}_*(U)$  is an isomorphism.

*Proof.* Choose a point  $p \in U$ . Since U is contractible,  $f|_{f^{-1}(S)}$  is a trivial bundle over U. This means that there is a homeomorphism h that makes the following diagram commute:



The projection  $\pi_1: f^{-1}(p) \times U \to f^{-1}(p)$  is an m-disk bundle over  $f^{-1}(p)$  putting us in the setting of the Thom isomorphism. The element  $\frown f^m_U(o_U) \in \underline{F}^m(U)$  is a Thom class making the cap product

$$\overline{\mathsf{F}}_{*+\mathfrak{m}}(u) \xrightarrow{\frown \mathsf{f}^{\mathfrak{m}}_{u}(\mathfrak{o}_{u})} \underline{\mathsf{F}}(u)$$

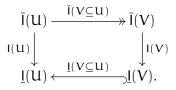
the Thom isomorphism. Alternatively, we may view  $\overline{F}_{*+m}(U)$  as the homology of the m-fold suspension of  $f^{-1}(p)$  making the cap product the suspension isomorphism.  $\Box$ 

**Definition 5.5:** An S-constructible bisheaf  $\underline{\overline{I}} = (\overline{I}, \underline{I}, I)$  around X is an **isobisheaf** if  $\overline{I}$  is an episheaf and  $\underline{I}$  is a monocosheaf.

Let Loc(X) be the full subcategory of Sh(X) consisting of local systems. Let Coloc(X) be the full subcategory of Cosh(X) consisting of colocal systems. The two categories Loc(X) and Coloc(X) are equivalent. The equivalence takes an S-constructible local system  $\overline{F}$  to the S-constructible colocal system  $\underline{F}$  generated by assigning to every S-basic open U the group  $\overline{F}(U)$  and by assigning to every pair  $V \subseteq U$  of S-basic opens the map  $\overline{F}^{-1}(V \subseteq U)$ . Similarly, the equivalence takes an S-constructible colocal system  $\underline{G}$  to the S-constructible local system  $\overline{G}$  generated by assigning to every S-basic open U the group  $\underline{F}(U)$  and by assigning to every pair  $V \subseteq U$  of S-basic open U the group  $\underline{F}(U)$  and by assigning to every pair  $V \subseteq U$  of S-basic open  $\underline{F}(U)$  and by assigning to every pair  $V \subseteq U$  of S-basic open  $\underline{F}(U)$  and by assigning to every pair  $V \subseteq U$  of S-basic open U the group  $\underline{F}(U)$  and by assigning to every pair  $V \subseteq U$  of S-basic opens the map  $\underline{F}^{-1}(V \subseteq U)$ .

**Proposition 5.6:** Let  $\overline{I} = (\overline{I}, \underline{I}, I)$  be an S-constructible isobisheaf around X. Then the image im I, generated by the images of  $\{I(U)\}$  over all S-basic opens, is a colocal system under X and the coimage coim I, generated by the coimages of  $\{I(U)\}$  over all S-basic opens, is a local system over X. Furthermore, im I is equivalent to coim I.

*Proof.* For a pair of S-basic opens  $V \subseteq U$ , consider the following commutative diagram:

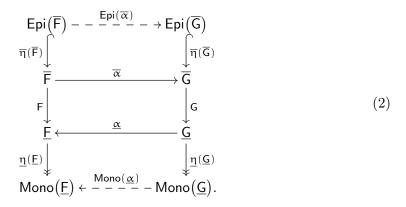


We first show that  $\underline{I}(V \subseteq U)$  restricts to an isomorphism from im I(V) to im I(U). For any element  $c \in \text{im } I(V)$ , there is, by surjectivity of  $\overline{I}(V \subseteq U)$ , an element  $a \in \overline{I}(U)$  such that  $c = I(V) \circ \overline{I}(V \subseteq U)(a)$ . This means that  $\underline{I}(V \subseteq U)$  restricts to a homomorphism from im I(V) to im I(U). Suppose d = I(U)(a). Then there is a  $c \in \underline{I}(V)$ , namely  $c = I(V) \circ \overline{I}(V \subseteq U))(a)$ , such that  $d = \underline{I}(V \subseteq U)(c)$ . This means that the restriction is surjective. By injectivity of  $\underline{I}(V \subseteq U)$ , the restriction is also injective. These images and the maps between them generate the colocal system im I.

We now show that  $\overline{I}(V \subseteq U)$  quotients to an isomorphism from coim I(U) to coim I(V). For any element  $a \in \ker I(U)$ ,  $\overline{I}(V \subseteq U)(a)$  is, by injectivity of  $\underline{I}(V \subseteq U)$ , an element of ker I(V). This means that  $\overline{I}(V \subseteq U)$  quotients to a homomorphism from coim I(U) to coim I(V). For any  $a \in \overline{I}(U)$ , if  $\overline{I}(V \subseteq U)(a)$  is in ker I(V), then  $a \in \ker I(U)$ . This means that the quotient map is injective. By surjectivity of  $\overline{I}(V \subseteq U)$ , the quotient map is also surjective. These coimages and the maps between them generate the local system coim I.

By the first isomorphism theorem, im I(U) is isomorphic to coim I(U) for every U. The colocal system im I is therefore equivalent to the local system coim I.

Let  $\overline{F}$  be an S-constructible bisheaf over X. Epification of  $\overline{F}$  and monofication of  $\underline{F}$  results in an isobisheaf  $Iso(\underline{F}) := (Epi(\overline{F}), Mono(\underline{F}), Iso(F) := \underline{\eta}(\underline{F}) \circ F \circ \overline{\eta}(\overline{F}))$ ; see Diagram 2. Consider a bisheaf map  $\overline{\alpha} : \overline{F} \to \overline{G}$  in Bish(X, S). The universal property of episheaves and monocosheaves induces a map of isobisheaves:



Thus the assignment to each bisheaf its isobisheaf is functorial.

Definition 5.7: The isofication of S-constructible bisheaves around X is the functor

Iso : 
$$Bish(X, S) \rightarrow Bish(X, S)$$

that sends its bisheaf  $\overline{\underline{F}}$  to its isobisheaf  $\mathsf{Iso}(\overline{\underline{F}})$ . Let  $\underline{\overline{\eta}} = (\overline{\eta}, \underline{\eta}) : \mathrm{id}_{\mathsf{Bish}(X, \mathcal{S})} \Rightarrow \mathsf{Iso}$  be the natural transformation induced by  $\overline{\eta}$  and  $\eta$ .

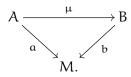
# 6 Étale Opens

The idea of an étale open was introduced by Grothendieck in algebraic geometry 60 years ago as a natural generalization of an open set. For us, it is important to have

persistent local systems  $\mathcal{L}(U)$  (see Section 1) not only for open sets U, but for étale opens as well. While it is true that the image im U of an étale open of M is an open subset of M, it is not true that  $\mathcal{L}(\operatorname{im} U)$  contains all the information of  $\mathcal{L}(U)$ . In fact  $\mathcal{L}(\operatorname{im} U)$  can vanish while  $\mathcal{L}(U)$  is still large. If  $M = \mathbb{R}$ , then every path-connected étale open is a path-connected open set. This is another way in which the 1-dimensional case is much simpler.

In this section we develop the notion of an étale open of a manifold M without boundary. In the last section, we saw that every constructible bisheaf around M has associated to it a local system over M. Now, we pull-back the bisheaf along any étale open  $a : A \to M$  then use the same procedure to compute its persistent local system over A. This gives us our collection of local systems one for every étale open of M which constitutes finer information about the bisheaf.

**Definition 6.1:** An étale open of M is a continuous map  $a : A \to M$  from a Hausdorff, second countable space A to M that is locally a homeomorphism for every point of A. An étale map  $\mu : a \to b$  is a continuous map  $\mu : A \to B$  such that the following diagram commutes:



Let  $\mathsf{Etale}(\mathsf{M})$  be the category of étale opens of  $\mathsf{M}$ . The initial object of  $\mathsf{Etale}(\mathsf{M})$  is the empty étale open  $\emptyset : \emptyset \to \mathsf{M}$  and the terminal object is the identity étale open  $\mathrm{id}_{\mathsf{M}} : \mathsf{M} \to \mathsf{M}$ . Note that every open set of  $\mathsf{M}$  is an étale open.

Given a stratified space (M, S) and any étale open  $a : A \to M$ , the stratification S pulls-back along a to a stratification  $a^*S$  (see Definition 2.5) of A as follows. The filtration  $\emptyset \subseteq M_0 \subseteq \cdots \subseteq M_n = M$  that gives rise to S lifts to a filtration  $\emptyset \subseteq A_0 \subseteq \cdots \subseteq A_n = A$  where  $A_i = a^{-1}(M_i)$ . Every point  $a \in A$  has a neighborhood U such that the restriction  $a|_U : U \to a(U)$  is a homeomorphism. Since the point a(p) is locally an open cone over a lower-dimensional stratified space.

**Definition 6.2:** Let (M, S) be a stratified manifold. An étale open  $a : A \to M$  is S-constructible if for every stratum  $S \in S$ ,  $a^{-1}(S)$  is empty or the restriction  $a|_{a^{-1}(S)} : a^{-1}(S) \to S$  is a covering space. Let  $\mathsf{Etale}(M, S)$  be the category of S-constructible étale opens.

**Proposition 6.3:** Let  $(M, \mathcal{K})$  be a triangulation of a manifold M. For any étale open  $\mathfrak{a} : A \to M$ , there is an étale map  $\mu : \mathfrak{a} \to \mathfrak{b}$  to an  $\mathcal{K}$ -constructible étale open  $\mathfrak{b}$  satisfying the following universal property. For any étale map  $\nu : \mathfrak{a} \to \mathfrak{c}$ , where  $\mathfrak{c}$  is a  $\mathcal{K}$ -constructible étale open, there is a unique étale map  $\eta : \mathfrak{b} \to \mathfrak{c}$  that makes the following diagram commute:



*Proof.* The map a takes the poset of strata  $a^{\star} \mathcal{K}$  to the poset of strata  $\mathcal{K}$ . Denote by  $\tilde{\mathfrak{a}}:\mathfrak{a}^{\star}\mathcal{K}\to\mathcal{K}$  this poset map. Let  $\mathsf{E}:=\bigsqcup_{\sigma\in\mathfrak{a}^{\star}\mathcal{K}}\mathsf{st}\ \tilde{\mathfrak{a}}(\sigma)$  be the disjoint union of open stars of strata in  $\mathcal{K}$  and denote by  $e: E \to M$  the map that takes each point  $x \in E$ to its original copy in M. Note that there may be many strata in  $\mathfrak{a}^{\star}\mathcal{K}$  that map to a single stratum  $\tau \in \mathcal{K}$ . In this case, E has n copies of st  $\tau$  where n is the number of strata in  $\mathfrak{a}^{\star}\mathcal{K}$  that map to  $\tau$ . We now glue together the pieces of E. Consider two points  $x, y \in E$  and suppose  $x \in \sigma_1$  and  $y \in \sigma_2$  for strata  $\sigma_1, \sigma_2 \in \mathfrak{a}^* \mathcal{K}$ . Let us say x and y are related,  $x \sim y$ , if e(x) = e(y) and  $\sigma_1 \leq \sigma_2$  or  $\sigma_2 \leq \sigma_1$ . The relation  $\sim$  is reflexive and symmetric but not transitive. Take the transitive closure of  $\sim$ , let  $D := E/\sim$  be the quotient space, and let  $d: D \to M$  the quotient of e. Note that every point  $x \in D$  has an open neighborhood U such that the restriction  $d|_{U}: U \to d(U)$ is a homeomorphism. In other words, d is a local homeomorphism. Furthermore, for every stratum  $\tau \in \mathcal{K}$ ,  $d^{-1}(\tau)$  is either empty or a covering space over  $\tau$ . However, D may not be Hausdorff; see the example in Figure 1. We remedy this problem by taking a second quotient as follows. Let us say two points  $p, q \in D$  are related,  $p \approx q$ , if there is a path  $\gamma: [0,1] \to D$  satisfying the following two properties:  $\gamma(0) = p$  and  $\gamma(1) = q$ , and  $d \circ \gamma(t) = d \circ \gamma(1-t)$  for all  $0 \leq t \leq 1/2$ . The relation  $\approx$  is reflexive and symmetric but not transitive. Take the transitive closure of  $\approx$ , let  $B := D/\approx$ , and let  $b: B \to M$  be the induced continuous map. The map b is a  $\mathcal{K}$ -constructible étale open. Let  $\mu: A \to B$  be the composition of the continuous inclusion  $A \to D$  followed by the quotient map  $D \rightarrow B$ .

We now prove the universal property. Suppose c is a  $\mathcal{K}$ -constructible étale open and  $\nu : \mathfrak{a} \to \mathfrak{c}$  is given. For every stratum  $\tau \in \mathfrak{b}^* \mathcal{K}$ ,  $\mu^{-1}(\tau)$  is non-empty, by construction of b. Furthermore, every stratum of  $\mathfrak{a}^* \mathcal{K}$  contained in  $\mu^{-1}(\tau)$  maps, via  $\nu$ , to a single stratum in  $\mathfrak{c}^* \mathcal{K}$  because otherwise, C could not be Hausdorff. Let  $\eta : B \to C$  be the unique map induced by sending every stratum  $\tau \in \mathfrak{b}^* \mathcal{K}$  to the stratum  $\nu \circ \mu^{-1}(\tau)$ . For any open set  $U \subseteq C$ ,  $\nu^{-1}(U)$  is open because  $\nu$  is continuous. Since  $\mu$  is the composition of an open inclusion followed by a quotient map,  $\mu$  maps  $\nu^{-1}(U)$  to an open set. This makes  $\eta$  continuous.

**Example 6.4:** Consider the triangulation  $\mathcal{K}$  of  $\mathbb{R}^2$  illustrated in Figure 1. Let  $\mathfrak{a} : A \to \mathbb{R}^2$  be the étale open in red. Then its universal  $\mathcal{K}$ -constructible étale open  $\mathfrak{b} : \mathfrak{B} \to \mathbb{R}^2$  is in yellow.

Given an S-constructible bisheaf  $\overline{E} = (\overline{F}, \underline{F}, F)$  around M and an étale open  $\mathfrak{a} : A \to M$ , we may pull  $\overline{E}$  back to a  $\mathfrak{a}^*S$ -constructible bisheaf  $\mathfrak{a}^*\overline{E} = (\mathfrak{a}^*\overline{F}, \mathfrak{a}^*\underline{F}, \mathfrak{a}^*F)$  around A as follows. Choose a subposet  $A \subseteq \text{Basic}(A, \mathfrak{a}^*S)$  such that A is a basis for the topology on A and  $\mathfrak{a}(J)$  is an S-basic open for all  $J \in A$ . Let  $G : A \to Ab$  be the contravariant functor that assigns to each open set J the object  $G(J) := \overline{F}(\mathfrak{a}(J))$  and to every pair  $J \subseteq I$  the morphism  $\overline{F}(\mathfrak{a}(J) \subseteq \mathfrak{a}(I))$ . Let  $H : A \to Ab$  be the covariant functor that assigns to each open set J the object  $\underline{F}(\mathfrak{a}(J))$  and to every pair  $J \subseteq I$  the morphism  $\underline{F}(\mathfrak{a}(J) \subseteq \mathfrak{a}(I))$ . Let  $\{Q(J)\}_{J \in A}$  be the set of maps  $Q(J) := G(J) \to H(J)$  where  $Q(J) := F(\mathfrak{a}(J))$ . This data, as discussed in Section 5, generates the bisheaf  $\mathfrak{a}^*\overline{E}$ . For a morphism  $\mu : \mathfrak{a} \to \mathfrak{b}$  of étale opens, the two bisheaves  $\mathfrak{a}^*\overline{E}$  and  $\mu^*\mathfrak{b}^*\overline{E}$  around A are isomorphic.

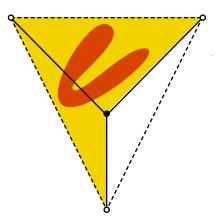


Figure 1: Consider the triangulation  $\mathcal{K}$  of the plane  $\mathbb{R}^2$  above. The yellow étale open is the universal  $\mathcal{K}$ -constructible étale open containing the red étale open.

## 7 Isobisheaf Stacks

We finally get to the central construction of this paper: isobisheaf stacks. Given a constructible bisheaf over a manifold M, we now have a local system for each étale open of M. Here we assemble these local systems into a stack. The advantage is that the isobisheaf stack has good functorial properties which are useful, for example, in proving stability. The whole construction of the persistent local systems can be thought of this way:

$$\begin{cases} \mathrm{Maps} \\ X \to M \end{cases} \longrightarrow \begin{cases} \mathrm{Bisheaves} \\ \mathrm{around} \ M \end{cases} \longrightarrow \begin{cases} \mathrm{Isobisheaf \ stacks} \\ \mathrm{around} \ M \end{cases} \longrightarrow \begin{cases} \mathrm{Local \ systems \ for} \\ \mathrm{each \ étale \ open \ of} \ M \end{cases} .$$

**Definition 7.1:** Let (M, S) be a stratified manifold. An S-constructible isobisheaf stack  $\overline{\underline{\mathcal{F}}}$  around M is the assignment to Etale(M) the following data satisfying the following axiom:

- To each étale open  $a : A \to M, \overline{\underline{\mathcal{F}}}(a)$  is an  $a^*S$ -constructible isobisheaf  $(\overline{\mathsf{F}}_a, \underline{\mathsf{F}}_a, \mathsf{F}_a)$ .
- To each étale map  $\mu: \mathfrak{a} \to \mathfrak{b}, \, \overline{\underline{\mathcal{F}}}(\mu): \mu^{\star} \overline{\underline{\mathcal{F}}}(\mathfrak{b}) \to \overline{\underline{\mathcal{F}}}(\mathfrak{a})$  is a bisheaf map

$$\begin{array}{cccc}
\mu^{\star}\overline{\mathsf{F}}_{b} & \xrightarrow{\overline{\mathcal{F}}(\mu)} & \overline{\mathsf{F}}_{a} \\
\mu^{\star}\mathsf{F}_{b} & & & \downarrow \mathsf{F}_{a} \\
\mu^{\star}\underline{\mathsf{F}}_{b} & & & \underbrace{\mathcal{F}}(\mu) & \underbrace{\mathsf{F}}_{a} \\
\end{array} \tag{3}$$

where  $\overline{\mathcal{F}}(\mu)$  is injective and  $\underline{\mathcal{F}}(\mu)$  is surjective for all open sets.

• For each pair of étale maps  $\mu : a \to b$  and  $\nu : b \to c$ ,  $\overline{\underline{\mathcal{F}}}(\nu \circ \mu) = \mu^* \overline{\underline{\mathcal{F}}}(\nu) \circ \overline{\underline{\mathcal{F}}}(\mu)$ .

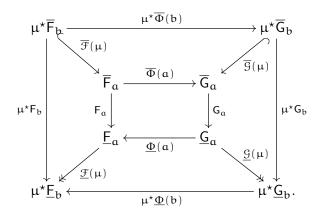
By Proposition 5.6, the colocal system im  $F_a$  under M is equivalent to the local system coim  $\underline{\overline{\mathcal{F}}}(a)$  over M. Let im  $\underline{\overline{\mathcal{F}}}(a) := \text{im } F_a$  be the **persistent colocal system** of  $\underline{\overline{\mathcal{F}}}$ under a and let coim  $\underline{\overline{\mathcal{F}}}(a) := \text{coim } \underline{\overline{\mathcal{F}}}(a)$  be the **persistent local system** of  $\underline{\overline{\mathcal{F}}}$  over a.

Let  $\overline{\underline{\mathcal{F}}}$  be an S-constructible isobisheaf around M and  $\overline{\underline{\mathcal{G}}}$  a  $\mathcal{T}$ -constructible isobisheaf around M where S and  $\mathcal{T}$  may be different. A **map of constructible isobisheaf** stacks  $\overline{\underline{\Phi}} : \overline{\underline{\mathcal{F}}} \to \overline{\underline{\mathcal{G}}}$  is the following data satisfying the following axiom:

• To each étale open  $\mathfrak{a}: A \to M, \, \overline{\underline{\Phi}}(\mathfrak{a}): \overline{\underline{\mathcal{F}}}(\mathfrak{a}) \to \overline{\underline{\mathcal{G}}}(\mathfrak{a})$  is a bisheaf map

Note there are no conditions on  $\overline{\Phi}(\mathfrak{a})$  and  $\underline{\Phi}(\mathfrak{a})$  other than that the diagram commutes for every open set of A.

• For each étale map  $\mu : \mathfrak{a} \to \mathfrak{b}$ , the following diagram commutes for every open set of A:



Let Stack(X) be the category consisting of isobisheaf stacks around M, each constructible with respect to some stratification of M, and constructible isobisheaf stack maps.

Given an S-constructible isobisheaf stack  $\overline{\underline{\mathcal{F}}}$  around M, we have a persistent colocal system im  $\overline{\underline{\mathcal{F}}}(\mathfrak{a})$  for each étale open  $\mathfrak{a} : A \to M$ . For an étale map  $\mu : \mathfrak{a} \to \mathfrak{b}$ , the two colocal systems im  $\overline{\underline{\mathcal{F}}}(\mathfrak{a})$  and im  $\overline{\underline{\mathcal{F}}}(\mathfrak{b})$  are related by Diagram 3. Let  $\underline{l} := \text{im} \left( \mathsf{F}_{\mathfrak{a}} \circ \overline{\overline{\mathcal{F}}}(\mu) \right)$  and  $\underline{\mathsf{K}} := \underline{l} \cap \ker \underline{\mathcal{F}}(\mu)$ . Then

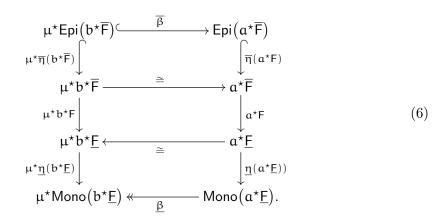
$$\operatorname{im} \mu^{\star} \overline{\underline{\mathcal{T}}}(b) \overset{/\underline{\mathsf{K}}}{\longleftarrow} \underline{\mathrm{I}}^{\underline{\mathsf{C}}} \longrightarrow \operatorname{im} \overline{\underline{\mathcal{T}}}(a).$$

In other words, the data im  $\mu^* \overline{\underline{\mathcal{F}}}(b)$  persists in im  $\overline{\underline{\mathcal{F}}}(a)$  as a quotient of a sub-colocal system. Given a stack map  $\Phi : \underline{\overline{\mathcal{F}}} \to \underline{\overline{\mathcal{G}}}$  and an étale open a, the two colocal systems im  $\overline{\underline{\mathcal{F}}}(a)$  and im  $\underline{\overline{\mathcal{G}}}(a)$  are related by Diagram 4. Thus

$$\operatorname{im} \underline{\overline{\mathcal{F}}}(\mathfrak{a}) \stackrel{\underline{/\underline{K}}}{\longleftarrow} \underline{\mathrm{I}} \stackrel{\underline{\mathrm{I}}}{\longrightarrow} \operatorname{im} \underline{\overline{\mathcal{G}}}(\mathfrak{a}). \tag{5}$$

where  $\underline{\mathsf{K}}$  and  $\underline{\mathsf{I}}$  are defined similarly. As we will see in Section 9, this observation implies that persistent colocal systems satisfy the property *Stability* of Section 1.

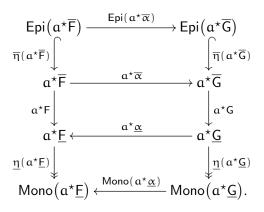
**Example 7.2:** A constructible bisheaf  $\overline{F}$  over a manifold M gives rise to a constructible isobisheaf stack  $\overline{\underline{\mathcal{F}}}$  as follows. For each étale open  $\mathfrak{a} : A \to M$ , let  $\overline{\underline{\mathcal{F}}}(\mathfrak{a}) := \mathsf{Iso}(\mathfrak{a}^*\overline{\underline{F}})$ . For an étale map  $\mu : \mathfrak{a} \to \mathfrak{b}$ , we have the following commutative diagram where the top and bottom horizontal maps are induced by the universal property of Epi and Mono respectively:



Both  $\mu^* \mathsf{Epi}(b^*\overline{\mathsf{F}})$  and  $\mathsf{Epi}(a^*\overline{\mathsf{F}})$  are sub-episheaves of  $\mu^* b^*\overline{\mathsf{F}} \cong a^*\overline{\mathsf{F}}$  and the latter is maximal. This makes the sheaf map  $\overline{\beta}$  injective on every open set. Both  $\mu^*\mathsf{Mono}(b^*\underline{\mathsf{F}})$  and  $\mathsf{Mono}(a^*\underline{\mathsf{F}})$  are quotient-monocosheaves of  $\mu^* b^*\underline{\mathsf{F}} \cong a^*\underline{\mathsf{F}}$  and the later is minimal. This makes the cosheaf map  $\beta$  surjective on every open set. Let  $\overline{\underline{\mathcal{F}}}(\mu) := (\overline{\beta}, \beta)$ .

Note that if the bisheaf  $\overline{E}$  is constructed from a constructible map f as in Example 5.3, then every persistent colocal system is a subquotient of the homology of the fibers of f. In other words, persistent colocal systems satisfy property *Relation to homology of fibers* of Section 1.

A bisheaf map  $\overline{\alpha}:\overline{E}\to\overline{G}$  gives rise to a map of isobisheaf stacks  $\overline{\Phi}:\overline{\mathcal{F}}\to\overline{\mathcal{G}}$  as follows. Recall Diagram 2. For each étale open  $\mathfrak{a}:A\to M$ , replace the bisheaf  $\overline{\overline{E}}$  in Diagram 2 with  $\mathfrak{a}^*\overline{\underline{F}}$  and replace the bisheaf  $\overline{\underline{G}}$  with  $\mathfrak{a}^*\overline{\underline{G}}$  to get the following diagram:



For each étale open  $\mathfrak{a}: A \to M$ , let  $\overline{\Phi}(\mathfrak{a}) := \mathsf{Epi}(\mathfrak{a}^*\overline{\alpha})$  and let  $\underline{\Phi}(\mathfrak{a}) := \mathsf{Mono}(\mathfrak{a}^*\overline{\alpha})$ .

**Proposition 7.3:** Let  $(M, \mathcal{K})$  be a triangulation of a manifold  $M, \overline{F}$  an  $\mathcal{K}$ -constructible bisheaf over M, and  $\overline{\mathcal{F}}$  its  $\mathcal{K}$ -constructible isobisheaf stack. For an étale open  $\mathfrak{a} : A \to M$ , let  $\mu : \mathfrak{a} \to \mathfrak{b}$  be the universal étale map to a  $\mathcal{K}$ -constructible étale open  $\mathfrak{b}$  in the sense of Proposition 6.3. Then  $\overline{\mathcal{F}}(\mathfrak{a}) \cong \mu^* \overline{\mathcal{F}}(\mathfrak{b})$ .

*Proof.* Since every stratum of  $\mathcal{K}$  is contractible, every stratum of  $\mathfrak{a}^*\mathcal{K}$  is also contractible. The bisheaf  $\mathfrak{a}^*\overline{\mathsf{F}}$  is completely determined (up to an isomorphism) by the assignment to each stratum  $\sigma \in \mathfrak{a}^*\mathcal{K}$  the map  $\overline{\mathsf{E}}(\mathsf{st}\ \mathfrak{a}(\sigma)) : \overline{\mathsf{F}}(\mathsf{st}\ \mathfrak{a}(\sigma)) \to \underline{\mathsf{F}}(\mathsf{st}\ \mathfrak{a}(\sigma))$  and to each relation  $\sigma \leq \tau$  the bisheaf map  $(\overline{\mathsf{F}}(\mathsf{st}\ \mathfrak{a}(\tau) \subseteq \mathsf{st}\ \mathfrak{a}(\sigma)), \underline{\mathsf{F}}(\mathsf{st}\ \mathfrak{a}(\tau) \subseteq \mathsf{st}\ \mathfrak{a}(\sigma))$ . For convenience, we will simply identity  $\mathfrak{a}^*\overline{\mathsf{E}}$  with this stratum-wise assignment. The bisheaf  $\mathfrak{b}^*\overline{\mathsf{F}}$  is determined similarly since every stratum of  $\mathfrak{b}^*\mathcal{K}$  is contractible. Consider Diagram 6. We prove the claim by showing that  $\overline{\beta}$  is surjective and  $\underline{\beta}$  is injective.

For very stratum  $\sigma \in b^*\mathcal{K}$ , there is, by universality of b, at least one stratum  $\sigma' \in a^*\mathcal{K}$  such that  $\mu(\sigma') = \sigma$ . Consider the following sub-episheaf  $\overline{\mathsf{E}}$  of  $b^*\overline{\mathsf{F}}$ . For each stratum  $\sigma \in b^*\mathcal{K}$ , let

$$\overline{\mathsf{E}}(\mathsf{st}\;\sigma) := \biguplus_{\{\sigma' \in \mathfrak{a}^*\mathcal{K} \mid \mu(\sigma') \subseteq \sigma\}} \mathsf{Epi}\big(\mathfrak{a}^*\overline{\mathsf{F}}\big)(\mathsf{st}\;\sigma') \subseteq \overline{\mathsf{F}}\big(\mathsf{st}\;\mathfrak{b}(\sigma)\big)$$

and for each  $\sigma \leq \tau$ , let  $\overline{\mathsf{E}}(\mathsf{st} \ \tau \subseteq \mathsf{st} \ \sigma) \rightarrow \overline{\mathsf{E}}(\mathsf{st} \ \tau)$  be the restriction of the map  $\overline{\mathsf{F}}(\mathsf{st} \ \mathsf{b}(\tau) \subseteq \mathsf{st} \ \mathsf{b}(\sigma))$ . Note that  $\overline{\mathsf{E}}(\mathsf{st} \ \tau \subseteq \mathsf{st} \ \sigma)$  is surjective. The pull-back  $\mu^{\star}\overline{\mathsf{E}}$  is a sub-episheaf of  $\mathfrak{a}^{\star}\overline{\mathsf{F}}$  containing  $\mathsf{Epi}(\mathfrak{a}^{\star}\overline{\mathsf{F}})$ . By maximality of  $\mathsf{Epi}(\mathfrak{a}^{\star}\overline{\mathsf{F}}), \overline{\beta}$  is surjective.

The dual argument shows that  $\underline{\beta}$  is injective. Consider the following quotientmonocosheaf <u>M</u> of  $b^{*}\underline{F}$ . For each stratum  $\sigma \in b^{*}\mathcal{K}$ , let

$$\underline{\mathsf{M}}(\mathsf{st}\ \sigma) := \frac{\underline{\mathsf{F}}\big(\mathsf{st}\ \mathfrak{b}(\sigma)\big)}{\bigcap_{\{\sigma' \in \mathfrak{a}^{\star}\mathcal{K} \mid \mu(\sigma') \subseteq \sigma\}} \ker \underline{\eta}(\mathfrak{a}^{\star}\underline{\mathsf{F}})(\mathsf{st}\ \sigma')}$$

and for each each  $\sigma \leq \tau$ , let  $\underline{\mathsf{M}}(\mathsf{st} \ \tau \subseteq \mathsf{st} \ \sigma) : \underline{\mathsf{M}}(\mathsf{st} \ \tau) \to \underline{\mathsf{M}}(\mathsf{st} \ \sigma)$  be the map  $\underline{\mathsf{F}}(\mathsf{st} \ \mathsf{b}(\tau) \subseteq \mathsf{st} \ \mathsf{b}(\sigma))$  quotient the intersection of the kernels. Note that  $\underline{\mathsf{M}}(\mathsf{st} \ \tau \subseteq \mathsf{st} \ \sigma)$  is injective. The pull-back  $\mu^{\star}\underline{\mathsf{M}}$  is a quotient-monocosheaf of  $\mathfrak{a}^{\star}\underline{\mathsf{F}}$  smaller than  $\mathsf{Mono}(\mathfrak{a}^{\star}\underline{\mathsf{F}})$ . By minimality of  $\mathsf{Mono}(\mathfrak{a}^{\star}\underline{\mathsf{F}})$ ,  $\beta$  is surjective.

#### 8 Dilation

In this section, we begin the task of proving stability of the isobisheaf stack of a map. Dilation is an operation that coarsens or smooths the data of a constructible bisheaf.

Let K be a simplicial complex. The *first subdivision* of K is the simplicial complex  $K^1$  whose (open) simplices are chains  $[\sigma_{i_0} \leq \cdots \leq \sigma_{i_n}]$  of simplices in K. The face relation  $[\sigma_{i_0} \leq \cdots \leq \sigma_{i_n}] \leq [\sigma_{j_0} \leq \cdots \leq \sigma_{j_m}]$  in  $K^1$  is the subchain relation. Similarly, the *second subdivision* of K is the simplicial complex  $K^2$  whose (open) simplices are chains

$$\left\lfloor [\sigma_{i_0} \leqslant \cdots \leqslant \sigma_{i_n}] \leqslant \cdots \leqslant [\sigma_{j_0} \leqslant \cdots \leqslant \sigma_{j_m}] \right\rfloor$$

of simplices in  $K^1$ . The face relation in  $K^2$  is the subchain relation.

**Definition 8.1:** The **dilation** of a simplicial complex K is the simplicial map  $\Sigma$ :  $K^2 \to K^1$  defined by sending each vertex  $\left[ [\sigma_{i_0} \leqslant \cdots \leqslant \sigma_{i_n}] \right] \in K^2$  to the vertex  $[\sigma_{i_0}] \in K^1$ . Thus each simplex

$$\left[[\sigma_{\mathfrak{i}_0}\leqslant\cdots\leqslant\sigma_{\mathfrak{i}_l}]\leqslant\cdots\leqslant[\sigma_{\mathfrak{j}_0}\leqslant\cdots\leqslant\sigma_{\mathfrak{j}_m}]\leqslant\cdots\leqslant[\sigma_{k_0}\leqslant\cdots\leqslant\sigma_{k_n}]\right]\in\mathsf{K}^2$$

maps to the simplex  $[\sigma_{k_0} \leq \cdots \leq \sigma_{j_0} \leq \cdots \leq \sigma_{i_0}] \in K^1$ . Note that for a simplex  $\tau \in K$ ,

$$\Sigma^{-1}([\tau]) = \mathsf{cl} \mathsf{st} [[\tau]] - \bigcup_{\sigma < \tau} \{\mathsf{cl} \mathsf{st} [[\sigma]]\}.$$

Here cl st  $[[\tau]]$  means the closure of the open star of  $[[\tau]]$  in K<sup>2</sup>. See Figure 2.

Let  $(X, \mathcal{K})$  be a triangulation and  $\phi : |K - K_0| \to X$  the associated homeomorphism from a simplicial pair  $(K, K_0)$ . We subdivide  $(X, \mathcal{K})$  by subdividing  $(K, K_0)$  and pushingforward along  $\phi$ . Denote by  $(X, \mathcal{K}^i)$  the i-th subdivision of  $(X, \mathcal{K})$ . The simplicial dilation map  $\Sigma : K^2 \to K^1$  gives rise to a continuous dilation map  $\Sigma : (X, \mathcal{K}^2) \to (X, \mathcal{K}^1)$ .

A  $\mathcal{K}^1$ -constructible bisheaf  $\overline{F}$  around a manifold M pulls back along the dilation map to produce a  $\mathcal{K}^2$ -constructible bisheaf  $\Sigma^*\overline{F}$  around M generated by the following assignments. Consider any pair  $V \subseteq U$  of  $\mathcal{K}^2$ -basic opens. Suppose V is associated to a stratum  $\tau$  and U to a stratum  $\sigma$ . Then  $\sigma \leq \tau$  and therefore  $\Sigma(\sigma) \leq \Sigma(\tau)$ . The  $\mathcal{K}^2$ -constructible sheaf  $\Sigma^*\overline{F}$  is generated by  $\Sigma^*\overline{F}(U) := \overline{F}(\mathsf{st}\ \Sigma(\sigma))$  and  $\Sigma^*\overline{F}(V \subseteq U)$ is the map  $\overline{F}(\mathsf{st}\ \Sigma(\tau) \subseteq \mathsf{st}\ \Sigma(\sigma))$ . The  $\mathcal{K}^2$ -constructible cosheaf  $\Sigma^*\underline{F}$  is generated by  $\Sigma^*\underline{F}(U) := \underline{F}(\mathsf{st}\ \Sigma(\sigma))$  and  $\Sigma^*\underline{F}(V \subseteq U)$  is the map  $\underline{F}(\mathsf{st}\ \Sigma(\tau) \subseteq \mathsf{st}\ \Sigma(\sigma))$ . Let  $\Sigma^*F(U) :=$  $F(\mathsf{st}\ \Sigma(\sigma))$ .

**Proposition 8.2:** Let  $(\mathcal{M}, \mathcal{K})$  be a triangulation and  $\overline{\underline{F}}$  a  $\mathcal{K}^1$ -constructible bisheaf. Then there is a canonical bisheaf map  $\overline{\underline{\alpha}} : \Sigma^* \overline{\underline{F}} \to \overline{\underline{F}}$ .

*Proof.* By the above construction of  $\Sigma^*\overline{E}$ , it is enough to specify  $\overline{\alpha}$  on the open stars of each stratum of  $\mathcal{K}^2$ . For each  $\tau \in \mathcal{K}^2$ , we have st  $\tau \subseteq$  st  $\Sigma(\tau)$ . Since  $\Sigma^*\overline{F}(\mathsf{st }\tau)$  is canonically isomorphic to  $\overline{F}(\mathsf{st }\Sigma(\tau))$ , let  $\overline{\alpha}(\mathsf{st }\tau)$  be the map generated by the map  $\overline{F}(\mathsf{st }\tau \subseteq \mathsf{st }\Sigma(\tau))$ . Since  $\Sigma^*\underline{F}(\mathsf{st }\tau)$  is canonically isomorphic to  $\underline{F}(\mathsf{st }\Sigma(\tau))$ , let  $\underline{\alpha}(\mathsf{st }\tau)$ be generated by the map  $\underline{F}(\mathsf{st }\tau \subseteq \mathsf{st }\Sigma(\tau))$ .

**Definition 8.3:** Let  $(M, \mathcal{K})$  be a triangulation of a manifold and  $\mathfrak{a} : A \to M$  a  $\mathcal{K}$ -constructible étale open. The **shrinking** of  $\mathfrak{a}$  is the  $\mathcal{K}^2$ -constructible étale open  $\dot{\mathfrak{a}} : \dot{A} \to M$  that is obtained by pulling back  $\mathfrak{a}$  along the continuous dilation map  $\Sigma : (M, \mathcal{K}^2) \to (M, \mathcal{K}^1)$ :

$$\begin{array}{c} \dot{A} - - - \stackrel{\mu}{-} - \rightarrow A \\ \stackrel{i}{\stackrel{i}{\stackrel{\alpha}{\rightarrow}}} & \downarrow^{\alpha} \\ \stackrel{\mu}{\xrightarrow{}} M \xrightarrow{\Sigma} M. \end{array}$$

For example, suppose M is 2-dimensional. If a is a 2-stratum of K as in Figure 2, then  $\dot{a}$  is the white region in the interior.

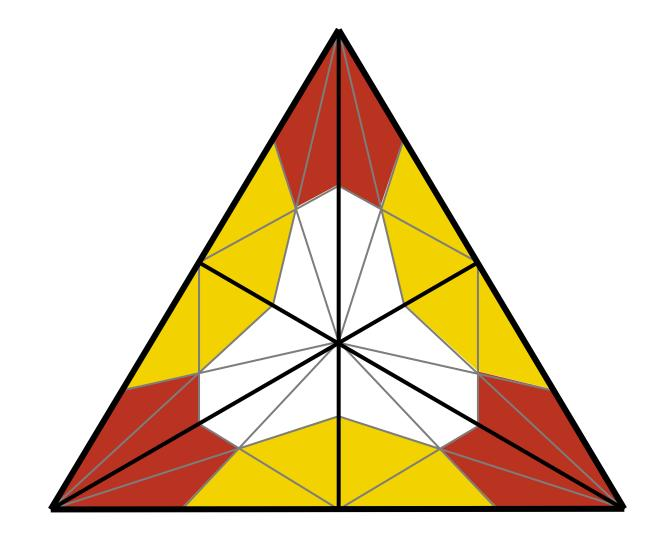


Figure 2: The dilation of the 2-simplex K is the simplicial map  $\Sigma : K^2 \to K^1$  where  $K^1$  is its first subdivision and  $K^2$  its second subdivision. For each vertex (resp. edge)  $\tau \in K$ ,  $\Sigma^{-1}([\tau])$  is colored in red (resp. yellow).

**Proposition 8.4:** Let  $(M, \mathcal{K})$  be a triangulation of a manifold,  $\overline{\underline{F}}$  a  $\mathcal{K}$ -constructible bisheaf,  $a : A \to M$  a  $\mathcal{K}$ -constructible étale open, and  $\mu : \dot{a} \to a$  the canonical étale map from the shrinking of a. Then the two persistent colocal systems im  $\mu^* \mathsf{lso}(a^* \overline{\underline{F}})$  and im  $\mathsf{lso}(\dot{a}^* \Sigma^* \overline{\underline{F}})$  under  $\dot{A}$  are isomorphic.

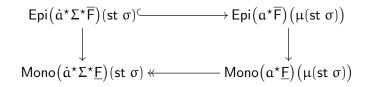
*Proof.* The dilation map  $\Sigma : (M, \mathcal{K}^2) \to (M, \mathcal{K}^1)$  pulls-back to a surjective  $\mathfrak{a}^* \mathcal{K}^1$ -constructible map  $\Lambda : (\dot{A}, \dot{\mathfrak{a}}^* \mathcal{K}^2) \to (A, \mathfrak{a}^* \mathcal{K}^1)$ . The isobisheaf

$$\operatorname{Epi}(\dot{a}^{\star}\Sigma^{\star}\overline{F}) \hookrightarrow \dot{a}^{\star}\Sigma^{\star}\overline{F} \to \dot{a}^{\star}\Sigma^{\star}\underline{F} \twoheadrightarrow \operatorname{Mono}(\dot{a}^{\star}\Sigma^{\star}\underline{F})$$

is the pull-back along  $\Lambda$  of the isobisheaf

$$\operatorname{Epi}(\mathfrak{a}^{\star}\overline{\mathsf{F}}) \hookrightarrow \mathfrak{a}^{\star}\overline{\mathsf{F}} \to \mathfrak{a}^{\star}\underline{\mathsf{F}} \twoheadrightarrow \operatorname{Mono}(\mathfrak{a}^{\star}\underline{\mathsf{F}}).$$

For each simplex  $\sigma \in \dot{a}^{\star} \mathcal{K}^2$ ,  $\Lambda(st \sigma) \supseteq \mu(st \sigma)$ . Thus we have the following diagram



which induces an isomorphism between the two vertical images. Therefore im  $\mu^* Iso(a^*\overline{E})$  and im  $Iso(\dot{a}^*\Sigma^*\overline{E})$  are isomorphic.

#### 9 Stability

Let M be a compact oriented m-manifold and  $\mathfrak{W}(X, M)$  the set of all constructible maps  $X \to M$  as in Definition 2.2. For each open set  $U \subseteq X \times M$ , let

$$\mathsf{T}_{\mathsf{U}} := \big\{ \mathsf{f} \in \mathfrak{W}(\mathsf{X}, \mathsf{M}) \mid \mathsf{graph}(\mathsf{f}) \subseteq \mathsf{U} \big\}.$$

The collection  $\{T_U\}$  over all open sets U forms the basis for the Whitney topology on  $\mathfrak{W}(X, M)$ .

**Theorem 9.1:** Every map  $f \in \mathfrak{W}(X, M)$  has an open neighborhood  $\mathcal{U} \subseteq \mathfrak{W}(X, M)$  such that for every map  $g \in \mathcal{U}$ , their bisheaves  $\overline{\underline{F}}_*$  and  $\overline{\underline{G}}_*$  are related by canonical bisheaf maps in Bish(M):

$$\overline{\underline{F}}_* \leftarrow \Sigma^* \overline{\underline{F}}_* \to \overline{\underline{G}}_*.$$

Note that f and g need not be constructible with respect to the same stratification and therefore  $\overline{E}_*$  and  $\overline{G}_*$  may not be constructible with respect to the same stratification. Recall  $\Sigma : M \to M$  is the dilation map with respect to some triangulation of M and Bish(M) is the category of all constructible bisheaves over M.

*Proof.* Suppose f is  $(S, \mathcal{J})$ -constructible making  $\overline{\mathbb{F}}_*$  an S-constructible bisheaf. By Proposition 2.7, there is a triangulation  $(\mathcal{M}, \mathcal{K})$  of  $(\mathcal{M}, S, \mathcal{J})$  and this triangulation can be chosen so that the open star of each stratum in  $\mathcal{K}$  is contained in an  $(S, \mathcal{J})$ -basic

open. This makes  $\overline{\underline{F}}_*$  a  $\mathcal{K}^1$ -constructible bisheaf and  $\Sigma^* \overline{\underline{F}}$  a  $\mathcal{K}^2$ -constructible bisheaf. The bisheaf map  $\Sigma^* \overline{\underline{F}}_* \to \overline{\underline{F}}_*$  follows from Proposition 8.2.

Every second-countable, Hausdorff space is metrizable. Choose a metric on M. For each stratum  $\sigma \in \mathcal{K}$ , we have st  $[[\sigma]] \subseteq$  st  $\sigma$ . By compactness of M,  $\mathcal{K}$  is finite. Let

$$\rho := \min_{\sigma \in \mathcal{K}} \mathsf{Haus}(\mathsf{st} [[\sigma]], \mathsf{st} \sigma)$$
(7)

where Haus is the Hausdorff distance between the two sets. The set

$$\mathbf{U} := \left\{ \mathbf{f}' \in \mathfrak{W}(\mathbf{X}, \mathbf{M}) \middle| \sup_{\mathbf{x} \in \mathbf{X}} \mathsf{dist}\big(\mathbf{f}(\mathbf{x}), \mathbf{f}'(\mathbf{x})\big) < \rho \right\}$$
(8)

is an open neighborhood of f in  $\mathfrak{W}(X, M)$ .

Choose a map  $g \in \mathcal{U}$  and suppose it is  $(\mathcal{S}', \mathcal{J}')$ -constructible making  $\overline{\underline{G}}_*$  an  $\mathcal{S}'$ constructible bisheaf. Choose a triangulation  $(\mathcal{M}, \mathcal{L})$  of  $(\mathcal{M}, \mathcal{S}', \mathcal{J}')$ . For each  $\tau \in \mathcal{L}$ ,
we assume there is a

$$\sigma = \left[ [\sigma_{\mathfrak{i}_0} \leqslant \cdots \leqslant \sigma_{\mathfrak{i}_l}] \leqslant \cdots \leqslant [\sigma_{\mathfrak{j}_0} \leqslant \cdots \leqslant \sigma_{\mathfrak{j}_m}] \leqslant \cdots < [\sigma_{k_0} < \cdots < \sigma_{k_n}] \right] \in \mathfrak{K}^2$$

such that st  $\tau \subseteq$  st  $\sigma$ . If this is not the case, subdivide  $\mathcal{L}$  until this is true. Note that there may be many  $\sigma$  satisfying this relation. In this case, choose the unique top dimensional simplex  $\sigma$ . We have the following inclusions:

$$\mathsf{st}\ \tau \subseteq \mathsf{st}\ \sigma \subseteq \mathsf{st}\ \big[[\sigma_{\mathfrak{i}_0} \leqslant \cdots \leqslant \sigma_{\mathfrak{i}_l}]\big] \subseteq \mathsf{st}\ \big[[\sigma_{\mathfrak{i}_0}]\big] \subseteq \mathsf{st}\ \sigma_{\mathfrak{i}_0}.$$

Choose an  $(S, \mathcal{J})$ -basic open  $U \subseteq M$  containing st  $\sigma_{i_0}$  such that both open sets are associated to a common stratum in S. Choose an  $(S', \mathcal{J}')$ -basic open  $V \subseteq M$  contained in st  $\tau$  such that both open sets are associated to a common stratum in S'. The above inclusions imply an inclusion  $i: g^{-1}(V) \to f^{-1}(U)$ . Recall  $\Sigma([[\sigma_{i_0}]]) = [\sigma_{i_0}]$ . Thus we have the following commutative diagram of solid arrows:

$$\begin{split} H_{*+m} \big( X, X - f^{-1}(U) \big) & \stackrel{\cong}{\longrightarrow} \overline{F}_{*+m}(\text{st } \sigma_{i_0}) \xrightarrow{\cong} \Sigma^{\star} \overline{F} \big( \text{st } \big[ [\sigma_{i_0}] \big] \big) \\ & \downarrow^{i_{*+m}} & \downarrow^{i_{\overline{\alpha}}(\text{st } \tau)} \\ H_{*+m} \Big( X, X - g^{-1}(V) \Big) & \stackrel{\cong}{\longrightarrow} \overline{G}_{*+m}(\text{st } \tau) \\ & \downarrow^{\frown} & \downarrow^{G_{*}(\text{st } \tau)} \\ H_{*} \Big( g^{-1}(V) \Big) & \stackrel{\cong}{\longrightarrow} \underbrace{G}_{*}(\text{st } \tau) \\ & \downarrow^{i_{*}} & \stackrel{i_{\underline{\alpha}}(\text{st } \tau)}{\downarrow^{i_{\underline{\alpha}}}(\text{st } \tau)} \\ H_{*} \Big( f^{-1}(U) \Big) & \stackrel{\cong}{\longleftarrow} \underbrace{F}_{*} \Big( \varphi(\text{st } \sigma_{i_0}) \Big) & \stackrel{\cong}{\longleftarrow} \Sigma^{\star} \underline{F} \Big( \text{st } \big[ [\sigma_{i_0}] \big] \Big) \Big) \end{split}$$

The bisheaf map  $\Sigma^*\overline{\underline{F}}_* \to \overline{\underline{G}}_*$  is generated by defining, for each  $\tau \in \mathcal{L}$ , the unique maps  $\overline{\alpha}(\operatorname{st} \tau)$  and  $\underline{\alpha}(\operatorname{st} \tau)$  that make the above diagram commute.

**Corollary 9.2:** Every map  $f \in \mathfrak{W}(X, M)$  has an open neighborhood  $\mathcal{U} \subseteq \mathfrak{W}(X, M)$  such that for each map  $g \in \mathcal{U}$  their isobisheaf stacks  $\overline{\mathcal{F}}_*$  and  $\overline{\mathcal{G}}_*$  are related by canonical stack maps in Stack(M):

$$\overline{\underline{\mathcal{F}}}_* \leftarrow \Sigma^* \overline{\underline{\mathcal{F}}}_* \to \overline{\underline{\mathcal{G}}}_*.$$

*Proof.* A bisheaf map gives rise to a canonical map of isobisheaf stacks as constructed in Example 7.2. The two stack maps follow from the two bisheaf maps of Theorem 9.1.  $\Box$ 

We now discuss how Theorem 9.1 and Corollary 9.2 imply the property of *Stability* for persistent local systems mentioned in Section 1. For every map  $f \in \mathfrak{W}(X, M)$ , there is a triangulation  $(M, \mathcal{K})$  such that f is  $\mathcal{K}$ -constructible. Choose a metric on M and recall  $\rho > 0$  of Equation 7. Note that  $\rho$  is a measure of the coarseness of  $\mathcal{K}$ . The finer the triangulation, the smaller  $\rho$  gets. Given any any étale open  $\mathfrak{a} : A \to M$ , the metric on M lifts to a metric on A. Define the distance between  $\mathfrak{a}$  and its shrinking  $\dot{\mathfrak{a}}$  as the Hausdorff distance between A and  $\dot{A}$  along the inclusion  $\dot{A} \hookrightarrow A$ . The Hausdorff distance between  $\mathfrak{a}$  and  $\dot{\mathfrak{a}}$  is at most  $\rho$ . Let  $\overline{\mathcal{F}}_*$  be the isobisheaf stack associated to f and let  $\overline{\mathcal{G}}_*$  be the isobisheaf stack associated to any  $\mathfrak{g} \in \mathfrak{W}(X, M)$  such that  $\sup_{x \in X} \mathfrak{d}(\mathfrak{f}x, \mathfrak{g}x) < \rho$ . By Corollary 9.2 and Equation 5, the persistent colocal system im  $\mathbb{F}_{\mathfrak{a}}$  restricted to  $\dot{A}$  is a subquotient of im  $\mathbb{G}_{\dot{\mathfrak{a}}}$ .

#### 10 Examples

We have carefully chosen three examples to illustrate key behaviors of persistent (co)local systems.

**Example 10.1:** Let  $\mathbb{R}^2$  be the plane parameterized by polar coordinates  $(\mathbf{r}, \theta)$  and  $\mathbb{S}$  the stratification of  $\mathbb{R}^2$  consisting of the following two strata: the origin (0,0) is the 0-stratum and  $\mathbb{R}^2 - \{(0,0)\}$  is the 2-stratum. The stratification  $\mathbb{S}$  is a Whitney stratification [13, §5] of the plane thus admitting control data  $(\mathbb{R}^2, \mathbb{S}, \mathcal{J})$  [13, §7]. Let  $\mathbb{S}^1$  be the circle parameterized by  $[0, 2\pi)$  and let  $X := [0, \infty) \times \mathbb{S}^1 \times \mathbb{S}^1$ . Define the map  $f: X \to \mathbb{R}^2$  as  $f(\mathbf{r}, \phi, \theta) = (\mathbf{r}, \theta)$ . The map f is  $(\mathcal{S}, \mathcal{J})$ -constructible.

We now examine the bisheaf  $\overline{E}_1$  of f in dimension one as constructed in Example 5.3. Let  $V \subseteq U \subseteq \mathbb{R}^2$  be two  $(S, \mathcal{J})$ -basic opens where U is associated to the 0-stratum and V to the 2-stratum. Since all of  $\mathbb{R}^2$  is an S-basic open,  $\overline{E}_1$  is, by [6, Proposition 4.11] and [6, Theorem 6.1], uniquely determined (up to an isomorphism) by the following commutative diagram:

$$\label{eq:F3} \begin{split} \overline{\mathsf{F}}_3(\boldsymbol{u}) &\cong 0 \xrightarrow{\quad 0 \quad } \mathbb{Z} \cong \overline{\mathsf{F}}_3(V) \\ & \downarrow \qquad \qquad \downarrow^{\mathrm{id}} \\ \underline{\mathsf{F}}_1(\boldsymbol{u}) &\cong \mathbb{Z} \oplus \mathbb{Z} \xleftarrow{\quad 1 \mapsto (1,0)} \mathbb{Z} \cong \underline{\mathsf{F}}_1(V). \end{split}$$

The restriction  $f|_{f^{-1}(V)} : f^{-1}(V) \to V$  is a fiber bundle. By Proposition 5.4,  $F_1(V)$  is an isomorphism.

Now consider the isobisheaf stack  $\overline{\mathcal{F}}_1$  of the bisheaf  $\overline{\mathbb{F}}_1$  as constructed in Example 7.2. For any étale open  $\mathfrak{a} : A \to \mathbb{R}^2$  that covers the origin, im  $\overline{\mathcal{F}}_1(\mathfrak{a}) = 0$ . For any étale open  $\mathfrak{b} : \mathbb{B} \to \mathbb{R}^2$  that avoids the origin, im  $\overline{\mathcal{F}}_1(\mathfrak{b})$  is the constant colocal system  $\mathbb{Z}$ .

Note that  $H_1(f^{-1}(0))$  is isomorphic to  $\mathbb{Z} \oplus \mathbb{Z}$  but im F(U) is zero indicating that  $H_1(f^{-1}(0))$  is not stable. Indeed, we can make an arbitrarily small perturbation to f, with respect to the Euclidean metric on  $\mathbb{R}^2$ , so that the pre-image of the origin is empty.

**Example 10.2:** Let  $\mathbb{R}^2$  be the plane parameterized by polar coordinates  $(\mathbf{r}, \theta)$  and S the stratification of  $\mathbb{R}^2$  consisting of the following two strata: the origin (0,0) is the 0-stratum and  $\mathbb{R}^2 - \{(0,0)\}$  is the 2-stratum. The stratification S is a Whitney stratification of the plane thus admitting control data  $(\mathbb{R}^2, S, \mathcal{J})$ . Let  $\mathbb{S}^1$  be the circle parameterized by  $[0, 2\pi)$ , let  $X := [0, \infty) \times \mathbb{S}^1 \times \mathbb{S}^1$ , and let  $X_0 := \{0\} \times \mathbb{S}^1 \times \mathbb{S}^1$ . Define the map  $f : X/X_0 \to \mathbb{R}^2$  as  $f(\mathbf{r}, \phi, \theta) = (\mathbf{r}, \theta)$ . The map f is  $(S, \mathcal{J})$ -constructible.

We now examine the bisheaf  $\overline{E}_1$  of f in dimension one as constructed in Example 5.3. Let  $V \subseteq U \subseteq \mathbb{R}^2$  be two  $(\mathcal{S}, \mathcal{J})$ -basic opens where U is associated to the 0-stratum and V to the 2-stratum. Since all of  $\mathbb{R}^2$  is an S-basic open,  $\overline{E}_1$  is, by [6, Proposition 4.11] and [6, Theorem 6.1], uniquely determined (up to an isomorphism) by the following commutative diagram:

The restriction  $f|_{f^{-1}(V)} : f^{-1}(V) \to V$  is a fiber bundle. By Proposition 5.4,  $F_1(V)$  is an isomorphism.

Now consider the isobisheaf stack  $\overline{\mathcal{F}}_1$  of the bisheaf  $\overline{\mathbb{F}}_1$  as constructed in Example 7.2. For any étale open  $\mathfrak{a} : \mathbb{A} \to \mathbb{R}^2$  that covers the origin, im  $\overline{\mathcal{F}}_1(\mathfrak{a}) = 0$ . For any étale open  $\mathfrak{b} : \mathbb{B} \to \mathbb{R}^2$  that avoids the origin, im  $\overline{\mathcal{F}}_1(\mathfrak{b})$  is the constant persistent colocal system  $\mathbb{Z}$ .

**Example 10.3:** Let X<sub>0</sub> be the torus parameterized by  $[0, 2\pi) \times [0, 2\pi)$  and

$$\mathsf{D} := \{ (\mathsf{r}, \theta) \subseteq \mathbb{R}^2 \mid \mathsf{r} \leq 1 \text{ and } 0 \leq \theta < 2\pi \}$$

the closed disk of radius one. Once again, we are using polar coordinates to label points in the plane. Let  $x \in X_0$  be the distinguished point (0,0). Let A and B be two copies of D. Glue the boundary of A to  $X_0$  along the map  $\phi_A : (1,\theta) \to (\theta,0)$  and glue the boundary of B to  $X_0$  along the map  $\phi_B : (1,\theta) \to (0,\theta)$ . Call the resulting space  $X := X_0 \cup_{\Phi_A} A \cup_{\Phi_B} B$ .

Let  $\mathbb{S}^2 := \mathbb{R}^2 \cup \{\infty\}$  be the 2-sphere with the following stratification. Let  $S_0 \subset \mathbb{S}^2$  be the point (1,0),  $S_1 \subset \mathbb{S}^2$  the arc  $\{(1,\theta) \mid 0 < \theta < 2\pi\}$ ,  $S_2$  the connected component of  $\mathbb{S}^2 - S_1$  containing the origin, and  $S_3$  the connected component of  $\mathbb{S}^2 - S_1$  containing the origin, and  $S_3$  the connected component of  $\mathbb{S}^2 - S_1$  containing infinity. The poset  $S := \{S_0, S_1, S_2, S_3\}$  is a Whitney stratification of  $\mathbb{S}^2$  thus admitting control data  $(\mathbb{S}^2, S, \mathcal{J})$ . Finally, define  $f : X \to \mathbb{S}^2$  as the  $(S, \mathcal{J})$ -constructible map that takes x to  $S_0$ , the interior of A homeomorphically to  $S_2$ , the interior of B homeomorphically to  $S_3$ , and the torus  $X_0$  to the circle  $S_0 \cup S_1$  as shown in Figure 3.

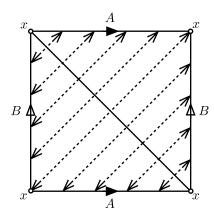
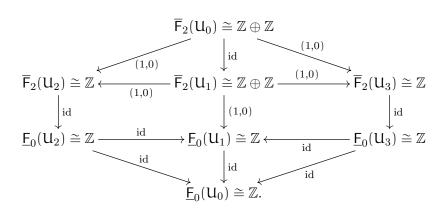


Figure 3: Here we have an illustration of the torus  $X_0$  as a square with opposite sides glued. The boundary of the disk A is glued to the torus along the horizontal circle and the boundary of B is glued to the torus along the vertical circle as indicated. The map f takes x to  $X_0$  and takes the two circles  $(0, \theta)$  and  $(\theta, 0)$  around the circle  $S_0 \cup S_1$ . For a point p in the rest of the torus  $X_0$ , project p away from the diagonal to one of the circles and apply f.

Now consider the bisheaf  $\overline{E}_0$  of f in dimension zero as constructed in Example 5.3. Let  $U_0 \subseteq \mathbb{S}^2$  be an  $(\mathcal{S}, \mathcal{J})$ -basic open associated to the stratum  $S_0$ ,  $U_1 \subseteq U_0$  an  $(\mathcal{S}, \mathcal{J})$ -basic open associated to the stratum  $S_1$ ,  $U_2 \subseteq U_1$  an  $(\mathcal{S}, \mathcal{J})$ -basic open associated to the stratum  $S_2$ , and  $U_3 \subseteq U_1$  an  $(\mathcal{S}, \mathcal{J})$ -basic open associated to the stratum  $S_3$ . All four strata are contractible and therefore  $\overline{E}_0$  is uniquely determined (up to an isomorphism) by the following commutative diagram:



The restrictions  $f|_{f^{-1}(U_2)} : f^{-1}(U_2) \to U_2$  and  $f|_{f^{-1}(U_3)} : f^{-1}(U_3) \to U_3$  are fiber bundles. By Proposition 5.4,  $F_0(U_2)$  and  $F_0(U_3)$  are isomorphisms. Let  $\overline{\underline{\mathcal{F}}}_0$  be the isobisheaf stack of  $\overline{\underline{\mathsf{F}}}_0$  as constructed in Example 7.2. For any étale open  $\mathfrak{a} : A \to \mathbb{S}^2$ , im  $\overline{\underline{\mathcal{F}}}_0(\mathfrak{a})$  is the constant persistent colocal system  $\mathbb{Z}$ .

We now construct a second constructible map  $h: X \to S^2$ . Let S' be the stratification on  $S^2$  consisting of the origin as the 0-stratum  $S'_1$  and  $S^2 - S'_1$  as the 2-stratum  $S'_2$ . Once again,  $(S^2, S')$  is a Whitney stratification and therefore admits control data  $(S^2, S', J')$ . Define h as the map that takes the interior of B homeomorphically to  $S'_2$  and the rest of X to the origin  $S'_1$ . Now consider the bisheaf  $\overline{H}_0$  of h in dimension 0

as constructed in Example 5.3. Let  $U \subseteq \mathbb{S}^2$  be an S-basic open associated to  $S'_1$  and  $V \subseteq U$  an S-basic open associated to  $S'_2$ . Then  $\overline{H}_0$  is uniquely determined (up to an isomorphism) by the following commutative diagram:

$$\begin{split} \overline{H}_2(U) &\cong \mathbb{Z} \xrightarrow{\quad 0 \quad } \overline{H}_2(V) \cong \mathbb{Z} \\ & \downarrow^0 \qquad \qquad \downarrow^{\mathrm{id}} \\ \underline{H}_0(U) &\cong \mathbb{Z} \xleftarrow{\quad \mathrm{id} \quad } \underline{H}_0(V) \cong \mathbb{Z}. \end{split}$$

The support of a class in  $\overline{H}_2(U)$  is the torus  $X_0$  whereas the support of a class in  $\overline{H}_2(V)$  is in the interior of B. Thus the top horizontal map is zero. The left vertical map is the cap product with the pullback of the orientation to  $\underline{H}^2(U)$ . This pullback is zero making the cap product zero. Let  $\overline{\underline{\mathcal{H}}}_0$  be the isobisheaf stack of  $\overline{\underline{H}}_0$  as constructed in Example 7.2. For any étale open  $\mathfrak{a} : A \to \mathbb{S}^2$  that covers the origin, im  $\overline{\underline{\mathcal{H}}}_0(\mathfrak{a})$  is zero because the cap product over U is zero. This zero is explained by the fact that we may perturb h by an arbitrarily small amount, with respect to any metric on  $\mathbb{S}^2$  as in the proof of Theorem 9.1, so that the pre-image of the origin is empty.

By Theorem 9.1, f has an open neighborhood  $W \subseteq \mathfrak{W}(X, \mathbb{S}^2)$  such that for each map  $g \in W$  their bisheaves are related by canonical bisheaf maps

$$\overline{\underline{F}}_0 \leftarrow \Sigma^{\star} \overline{\underline{F}}_0 \rightarrow \overline{\underline{G}}_0$$

By Corollary 9.2, their isobisheaf stacks are related by canonical stack maps

$$\overline{\underline{\mathcal{F}}}_0 \leftarrow \Sigma^{\star} \overline{\underline{\mathcal{F}}}_0 \to \overline{\underline{\mathcal{G}}}_0$$

Consider the étale open id :  $\mathbb{S}^2 \to \mathbb{S}^2$ . The shrinking of id is id itself. This means that the persistent colocal system im  $\overline{\underline{\mathcal{F}}}_0(\mathrm{id})$  is a subquotient of im  $\overline{\underline{\mathcal{G}}}_0(\mathrm{id})$ . However, im  $\overline{\underline{\mathcal{H}}}_0(\mathrm{id}) = 0$  and therefore h cannot be in the open set W. Our stability theorem is inherently local.

#### References

- BENDICH, P., EDELSBRUNNER, H., MOROZOV, D., AND PATEL, A. Homology and robustness of level and interlevel sets. *Homology Homotopy and Applications* 15, 1 (2013), 51–72.
- [2] BURGHELEA, D., AND DEY, T. K. Topological persistence for circle-valued maps. Discrete & Computational Geometry 50, 1 (Jul 2013), 69–98.
- [3] CARLSSON, G., DE SILVA, V., AND MOROZOV, D. Zigzag persistent homology and real-valued functions. In *Proceedings of the Twenty-fifth Annual Sympo*sium on Computational Geometry (New York, NY, USA, 2009), SCG '09, ACM, pp. 247–256.
- [4] CARLSSON, G., AND ZOMORODIAN, A. The theory of multidimensional persistence. Discrete & Computational Geometry 42, 1 (Jul 2009), 71–93.

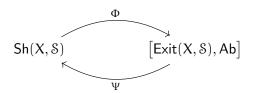
- [5] COHEN-STEINER, D., EDELSBRUNNER, H., AND HARER, J. Stability of persistence diagrams. Discrete & Computational Geometry 37, 1 (2007), 103–120.
- [6] CURRY, J., AND PATEL, A. Classification of constructible cosheaves. *Theory and* Applications of Categories 35, 27 (2020), 1012–1047.
- [7] EDELSBRUNNER, H., LETSCHER, D., AND ZOMORODIAN, A. Topological persistence and simplification. Discrete & Computational Geometry 28, 4 (2002), 511–533.
- [8] GIBSON, C., WIRTHMÜLLER, K., PLESSIS, A. A. D., AND LOOIJENGA, E. J. N. Topological Stability of Smooth Mappings, vol. 552 of Lecture Notes in Mathematics. Springer Verlag, 1976.
- [9] GORESKY, M., AND MACPHERSON, R. Intersection homology theory. *Topology* 19, 2 (1980), 135 – 162.
- [10] GORESKY, M., AND MACPHERSON, R. Stratified Morse Theory. Springer Verlag, Ergebnisse series, 1980.
- [11] GORESKY, R. M. Triangulation of stratified objects. Proceedings of the American Mathematical Society 72, 1 (1978), 193–200.
- [12] LURIE, J. Higher Algebra. September 2017.
- [13] MATHER, J. Note on topological stability. Bulletin of the American Mathematical Society 49, 4 (October 2012), 475–506.
- [14] PATEL, A. Generalized persistence diagrams. Journal of Applied and Computational Topology 1, 3 (Jun 2018), 397–419.
- [15] SHEPARD, A. A cellular description of the derived category of a stratified space. PhD thesis, Brown University, May 1985.
- [16] SHIOTA, M. Geometry of Sumanalytic and Semialgebraic Sets, vol. 150 of Progress in Mathematics. Birkhäuser Basel, 1997.
- [17] TREUMANN, D. Exit paths and constructible stacks. Compositio Mathematica 145 (2009), 1504–1532.

# A Sheafification

Fix a stratified space (X, S) as in Definition 2.5. The poset Basic(X, S) of all S-basic opens is a basis for the topology on X. Choose a sub-basis  $A \subseteq Basic(X, S)$  and consider a contravariant functor  $F : A \to Ab$  such that for every pair  $J \subseteq I$  of S-basic opens associated to a common stratum, the map  $F(J \subseteq I)$  is an isomorphism. We call such a contravariant functor F an S-constructible contravariant functor. Given such an F, we may extend it to an S-constructible sheaf  $\overline{F}$  over X as follows. For any open set  $U \subseteq X$ , denote by  $A(U) \subseteq A$  be the subposet consisting of all open sets contained in U. Let  $\overline{F}(U) := \lim F|_{A(U)}$ . For every pair of open sets  $V \subseteq U$ , the inclusion  $A(V) \subseteq A(U)$  induces a canonical map  $\overline{F}(V \subseteq U)$  between the two limits. In this section, we use the equivalence between the category of S-constructible sheaves Sh(X,S) and the category of functors [Exit(X,S), Ab] from the exit path category Exit(X,S) to show that  $\overline{F}$  is an S-constructible sheaf as in see Definition 3.2.

An exit path in (X, S) is a continuous map  $\gamma : [0, 1] \to X$  such that the dimension of the stratum containing the point  $\gamma(t)$  is non-decreasing with increasing t. Two exit paths  $\alpha, \beta : [0, 1] \to X$ , where  $\alpha(0) = \beta(0)$  and  $\alpha(1) = \beta(1)$ , are equivalent if, roughly speaking, there is a homotopy of exit paths taking  $\alpha$  to  $\beta$ . See [6, Definition 4.5] for a precise definition of equivalence in the dual setting of entrance paths, [17, Definition 7.4] for equivalence in the 2-category setting, and [12, Definition A.6.2] for equivalence in the  $\infty$ -category setting. The exit path category Exit(X, S) consists of points of X as objects and a morphism from x to x' is an equivalence class of exit paths starting at x and ending at x'.

The category Sh(X, S) of S-constructible sheaves over X is equivalent to the category of functors [Exit(X, S), Ab]. See [6, Theorem 6.1] for the equivalence in the dual setting of constructible cosheaves, [17, Theorem 7.14] for the 2-category setting, and [12, Theorem A.9.3] for the  $\infty$ -category setting. There are two functors



in this equivalence, but we only need  $\Psi$ , which we now describe on an object H: Exit $(X, S) \to Ab$ . For an open set  $U \subseteq X$ , denote by  $\text{Exit}(U, S|_U)$  the full subcategory of Exit(X, S) restricted to the stratified space  $(U, S|_U)$ . Then  $\Psi(H)(U) := \lim_{\text{Exit}(U, S|_U)} H$ . For every pair of open sets  $V \subseteq U$ ,  $\Psi(H)(V \subseteq U)$  is the universal homomorphism between the two limits.

**Proposition A.1:** Let  $A \subseteq \mathsf{Basic}(X, S)$  be a sub-basis and  $F : A \to Ab$  an S-constructible contravariant functor. Then the contravariant functor  $\overline{F} : \mathsf{Open}(X) \to \mathsf{Ab}$ , as constructed above from F, is an S-constructible sheaf.

*Proof.* First, we construct a functor  $H : \text{Exit}(X, S) \to Ab$  from F. Next, we show that the two contravariant functors  $\Psi(H), \overline{F} : \text{Open}(X) \to Ab$  are naturally isomorphic thus proving  $\overline{F}$  is an S-constructible sheaf.

For a point  $x \in X$ , let H(x) be the colimit of F over all open sets containing x. For an open set  $I \in A$  containing x, denote by  $H(x \in I) : F(I) \to H(x)$  the canonical homomorphism to the colimit. Note that if I is associated to the stratum containing x, then  $H(x \in I)$  is an isomorphism. Now consider an exit path  $\alpha$  in (X, S) that meets at most two strata and satisfies the following condition. Suppose the point  $\alpha(0)$  lies on a stratum  $S_1 \in S$  and the point  $\alpha(1)$  lies on a stratum  $S_2 \in S$ . Then we require that there is an S-basic open  $I \in A$  associated to  $S_1$  containing the path  $\alpha$ . Define  $H(\alpha) : H(\alpha(0)) \to H(\alpha(1))$  as the following composition:

$$\mathsf{H}(\alpha(0)) \xrightarrow{\mathsf{H}(\alpha(0)\in I)^{-1}} \mathsf{F}(I) \xrightarrow{\mathsf{H}(\alpha(1)\in I)} \mathsf{H}(\alpha(1)).$$

The homomorphism  $H(\alpha)$  is independent of the choice of I; see proof of [6, Theorem 6.1]. An arbitrary exit path  $\beta$  in (X, S) can be written as a composition of simpler exit paths each satisfying the conditions imposed on  $\alpha$  above. The homomorphism  $H(\beta)$  is simply the composition of homomorphisms associated to each of these simpler exit paths. Furthermore, if  $\beta'$  is a second exit path equivalent to  $\beta$ , then  $H(\beta) = H(\beta')$ ; see proof of [6, Theorem 6.1].

We now build a natural isomorphism  $\mu : \Psi(\mathsf{H}) \Rightarrow \overline{\mathsf{F}}$ . Suppose  $\mathbf{I} \in \mathsf{A}$  is associated to a stratum  $S \in S$ . Then, by [6, Proposition 4.11], every point  $\mathbf{x} \in \mathbf{I} \cap S$  is initial in  $\mathsf{Exit}(\mathbf{I}, S|_{\mathbf{I}})$ . This implies  $\Psi(\mathsf{H})(\mathbf{I})$  is canonically isomorphic to  $\mathsf{H}(\mathbf{x})$ , which is canonically isomorphic to  $\mathsf{F}(\mathbf{I})$ , which is canonically isomorphic to  $\overline{\mathsf{F}}(\mathbf{I})$ . Let  $\mu(\mathbf{I}) : \Psi(\mathsf{H})(\mathbf{I}) \to \overline{\mathsf{F}}(\mathbf{I})$ be this canonical isomorphism. For every pair  $\mathbf{J} \subseteq \mathbf{I}$  in  $\mathsf{A}$ , there is, by [6, Proposition 4.11], a unique exit path  $\alpha$  in  $\mathbf{I}$  from  $\mathbf{x} \in \mathbf{I} \cap S$  to  $\mathbf{y} \in \mathbf{J} \cap S'$ , where  $\mathbf{S}'$  is the stratum associated to  $\mathbf{J}$ . Combined with the fact that both  $\mathbf{x}$  and  $\mathbf{y}$  are initial in  $\mathsf{Exit}(\mathbf{I}, S|_{\mathbf{I}})$  and  $\mathsf{Exit}(\mathbf{J}, S|_{\mathbf{I}})$ , respectively, the following diagram commutes:

$$\begin{split} \Psi(\mathsf{H})(\mathrm{I}) & \xrightarrow{\Psi(\mathsf{H})(J \subseteq \mathrm{I})} \Psi(\mathsf{H})(J) \\ & \cong \downarrow^{\mu(\mathrm{I})} & \cong \downarrow^{\mu(J)} \\ & \overline{\mathsf{F}}(\mathrm{I}) & \xrightarrow{\overline{\mathsf{F}}(J \subseteq \mathrm{I})} & \overline{\mathsf{F}}(J). \end{split}$$

Now let  $U \subseteq X$  be an arbitrary open set. Since  $\Psi(\mathsf{H})$  satisfies the gluing axiom and  $\mathsf{A}(\mathsf{U})$  is an open cover of  $\mathsf{U}$ , the universal homomorphism  $\Psi(\mathsf{H})(\mathsf{U}) \to \lim \Psi(\mathsf{H})|_{\mathsf{A}(\mathsf{U})}$  is an isomorphism. Furthermore, there is a canonical isomorphism  $\lim \Psi(\mathsf{H})|_{\mathsf{A}(\mathsf{U})} \to \overline{\mathsf{F}}(\mathsf{U})$  because both groups are limits over naturally isomorphic diagrams  $\Psi(\mathsf{H})|_{\mathsf{A}(\mathsf{U})}$  and  $\overline{\mathsf{F}}|_{\mathsf{A}(\mathsf{U})}$ , respectively. Thus for every pair of open sets  $V \subseteq \mathsf{U}$ , the following diagram commutes:

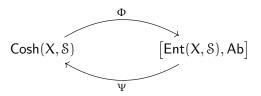
$$\begin{split} \Psi(\mathsf{H})(\mathsf{U}) & \xrightarrow{\Psi(\mathsf{H})(\mathsf{V} \subseteq \mathsf{U})} \Psi(\mathsf{H})(\mathsf{V}) \\ & \cong \downarrow \mu(\mathsf{U}) & \cong \downarrow \mu(\mathsf{V}) \\ & \overline{\mathsf{F}}(\mathsf{U}) & \xrightarrow{\overline{\mathsf{F}}(\mathsf{V} \subseteq \mathsf{U})} & \overline{\mathsf{F}}(\mathsf{V}). \end{split}$$

Therefore,  $\overline{\mathsf{F}}$  is canonically isomorphic to  $\Psi(\mathsf{H})$ .

# **B** Cosheafification

Fix a stratified space (X, S) as in Definition 2.5. The poset Basic(X, S) of all S-basic opens is a basis for the topology on X. Choose a sub-basis  $A \subseteq Basic(X, S)$  and consider a covariant functor  $F : A \to Ab$  such that for every pair  $J \subseteq I$  of S-basic opens associated to a common stratum, the map  $F(J \subseteq I)$  is an isomorphism. We call such a covariant functor F an S-constructible covariant functor. Given such an F, we may extend it to an S-constructible cosheaf <u>F</u> under X as follows. For any open set  $U \subseteq X$ , denote by  $A(U) \subseteq A$  be the subposet consisting of all open sets contained in U. Let  $\underline{F}(U) := \operatorname{colim} F|_{A(U)}$ . For every pair of open sets  $V \subseteq U$ , the inclusion  $A(V) \subseteq A(U)$ induces a canonical map  $\underline{F}(V \subseteq U)$  between the two colimits. In this section, we use the equivalence between the category of S-constructible cosheaves  $\operatorname{Cosh}(X, S)$  and the category of functors  $[\operatorname{Ent}(X, S), Ab]$  from the entrance path category  $\operatorname{Ent}(X, S)$  to show that  $\underline{F}$  is an S-constructible cosheaf as in Definition 3.2. The entrance path category  $\operatorname{Ent}(X, S)$  is simply the opposite of the exit path category  $\operatorname{Exit}(X, S)$  from Appendix A.

The category Cosh(X, S) of S-constructible cosheaves under X is equivalent to the category of functors [Ent(X, S), Ab]; see [6, Theorem 6.1]. There are two functors



in this equivalence, but we only need  $\Psi$ , which we now describe on an object H: Ent(X, S)  $\rightarrow$  Ab. For an open set  $U \subseteq X$ , denote by Ent(U, S|U) the full subcategory of Ent(X, S) restricted to the stratified space  $(U, S|_U)$ . Then  $\Psi(H)(U) := \text{colim}_{Ent(U,S|_U)}H$ . For every pair of open sets  $V \subseteq U$ ,  $\Psi(H)(V \subseteq U)$  is the universal homomorphism between the two colimits.

**Proposition B.1:** Let  $A \subseteq \text{Basic}(X, S)$  be a sub-basis and  $F : A \to Ab$  an S-constructible covariant functor. Then the covariant functor  $\underline{F} : \text{Open}(X) \to Ab$ , as constructed above from F, is an S-constructible cosheaf.

*Proof.* First, we construct a functor  $H : Ent(X, S) \to Ab$  from F. Next, we show that the two covariant functors  $\Psi(H), \underline{F} : Open(X) \to Ab$  are naturally isomorphic thus proving  $\underline{F}$  is an S-constructible cosheaf.

We now construct a functor  $H : Ent(X, S) \to Ab$  from the covariant functor F given above. For a point  $x \in X$ , let H(x) be the limit of F over all open sets containing x. For an open set  $I \in A$  containing x, denote by  $H(x \in I) : H(x) \to F(I)$  the canonical homomorphism from the limit. Note that if I is associated to the stratum containing x, then  $H(x \in I)$  is an isomorphism. Now consider an entrance path  $\alpha$  in (X, S) that meets at most two strata and satisfies the following condition. Suppose the point  $\alpha(0)$  lies on a stratum  $S_2 \in S$  and the point  $\alpha(1)$  lies on a stratum  $S_1 \in S$ . Then we require that there is an S-basic open  $I \in A$  associated to  $S_1$  containing the path  $\alpha$ . Define  $H(\alpha) : H(\alpha(0)) \to H(\alpha(1))$  as the following composition

$$\mathsf{H}(\alpha(0)) \xrightarrow{\mathsf{H}(\alpha(0)\in I)} \mathsf{F}(I) \xrightarrow{\mathsf{H}(\alpha(1)\in I)^{-1}} \mathsf{H}(\alpha(1)).$$

The homomorphism  $H(\alpha)$  is independent of the choice of I; see proof of [6, Theorem 6.1]. An arbitrary entrance path  $\beta$  in (X, S) can be written as a composition of simpler entrance paths each satisfying the conditions imposed on  $\alpha$  above. The homomorphism  $H(\beta)$  is simply the composition of homomorphisms associated to each of these simpler entrance paths. Furthermore, if  $\beta'$  is a second entrance path equivalent to  $\beta$ , then  $H(\beta) = H(\beta')$ ; see proof of [6, Theorem 6.1].

We now build a natural isomorphism  $\mu : \underline{\mathsf{E}} \Rightarrow \Psi(\mathsf{H})$ . Suppose  $\mathbf{I} \in \mathsf{A}$  is associated to a stratum  $S \in S$ . Then, by [6, Proposition 4.11], every point  $\mathbf{x} \in \mathbf{I} \cap S$  is final in  $\mathsf{Ent}(\mathbf{I}, S|_{\mathbf{I}})$ . This implies  $\Psi(\mathsf{H})(\mathbf{I})$  is canonically isomorphic to  $\mathsf{H}(\mathbf{x})$ , which is canonically isomorphic to  $\mathsf{F}(\mathbf{I})$ , which is canonically isomorphic to  $\underline{\mathsf{E}}(\mathbf{I})$ . Let  $\mu(\mathbf{I}) : \underline{\mathsf{E}}(\mathbf{I}) \to \Psi(\mathsf{H})(\mathbf{I})$ be this canonical isomorphism. For every pair  $\mathbf{J} \subseteq \mathbf{I}$  in  $\mathsf{A}$ , there is, by [6, Proposition 4.11], a unique entrance path  $\alpha$  in I from  $\mathbf{y} \in \mathbf{J} \cap S'$  to  $\mathbf{x} \in \mathbf{I} \cap S$ , where S' is the stratum associated to J. Combined with the fact that both  $\mathbf{x}$  and  $\mathbf{y}$  are final in  $\mathsf{Ent}(\mathbf{I}, S|_{\mathbf{I}})$  and  $\mathsf{Ent}(\mathbf{J}, S|_{\mathbf{J}})$ , respectively, the following diagram commutes:

$$\begin{array}{c} \underline{\mathsf{F}}(J) \xrightarrow{\underline{\mathsf{F}}(J \subseteq I)} & \underline{\mathsf{F}}(I) \\ \cong & \downarrow \mu(J) & \cong & \downarrow \mu(I) \\ \Psi(\mathsf{H})(J) \xrightarrow{\Psi(\mathsf{H})(J \subseteq I)} & \Psi(\mathsf{H})(I). \end{array}$$

Now let  $U \subseteq X$  be an arbitrary open set. Since  $\Psi(H)$  satisfies the gluing axiom and A(U) is an open cover of U, the universal homomorphism  $\operatorname{colim} \Psi(H)|_{A(U)} \to \Psi(H)(U)$  is an isomorphism. Furthermore, there is a canonical isomorphism  $\operatorname{colim} \Psi(H)|_{A(U)} \to \underline{F}(U)$  because both groups are colimits over naturally isomorphic diagrams  $\Psi(H)|_{A(U)}$  and  $\underline{F}|_{A(U)}$ , respectively. Thus for every pair of open sets  $V \subseteq U$ , the following diagram commutes:

$$\underbrace{\underline{F}(V) \xrightarrow{\underline{F}(V \subseteq U)} \underline{F}(U)}_{\cong \downarrow \mu(V)} \xrightarrow{\cong \downarrow \mu(U)} \underbrace{\cong \downarrow \mu(U)}_{\Psi(H)(V)} \underbrace{\Psi(H)(V \subseteq U)}_{\Psi(H)(U)} \Psi(H)(U).$$

Therefore,  $\underline{\mathsf{F}}$  is canonically isomorphic to  $\Psi(\mathsf{H})$ .