Gyrokinetic theory of the nonlinear saturation of toroidal Alfvén eigenmode

Zhiyong Qiu¹, Liu Chen^{1,2} and Fulvio Zonca^{3,1}

¹Institute for Fusion Theory and Simulation and Department of Physics, Zhejiang University, Hangzhou, P.R.C

²Department of Physics and Astronomy, University of California, Irvine CA 92697-4575, U.S.A.

 3 ENEA, Fusion and Nuclear Safety Department, C. R. Frascati, Via E. Fermi 45, 00044 Frascati (Roma), Italy

Abstract.

Nonlinear saturation of toroidal Alfvén eigenmode (TAE) via ion induced scatterings is investigated in the short-wavelength gyrokinetic regime. It is found that the nonlinear evolution depends on the thermal ion β value. Here, β is the plasma thermal to magnetic pressure ratio. Both the saturation levels and associated energetic-particle transport coefficients are derived and estimated correspondingly.

1. Introduction

In burning plasmas of next generation devices such as ITER [1], energetic particles (EP), e.g. fusion-alpha particles, contribute significantly to the total power density and, consequently, could drive shear Alfvén wave (SAW) instabilities [2–6]. SAW instabilities, in turn, can lead to enhanced EP transport, degradation of plasma performance and, possibly, damaging of plasma facing components [7–9]. Due to equilibrium magnetic field geometries and plasma nonuniformities, SAW instabilities manifest themselves as EP continuum modes (EPM) [5] and/or various discretized Alfvén eigenmodes (AE); e.g., the well-known toroidal Alfvén eigenmode (TAE) [10]. The EP anomalous transport rate is related to TAE amplitude and spectrum [11], and thus, in-depth understanding of the nonlinear dynamics of TAE is crucial for assessing the performance of future burning plasmas [6–8].

Most numerical investigations on TAE nonlinear dynamics focused on EP phase space dynamics induced by a single-toroidal-mode-number TAE [12-16]. There are some literatures on the effects of mode couplings on the TAE nonlinear dynamics [17-25].Hahm et al. [18] studied the TAE downward spectral cascading and eventually saturation induced by nonlinear ion Compton scattering. The nonlinearly saturated spectrum and overall electromagnetic perturbation amplitude are derived, and the resulting bulk ion heating rate was also obtained in a later publication [26]. References 19 and 20, meanwhile, demonstrated and analyzed TAE saturation via enhanced continuum damping due to nonlinearly narrowed SAW continuum gap. The spontaneous excitation of axisymmetric zero frequency zonal structures (ZFZS) via modulational instability is investigated in Ref. 22; and further extended to include the important effects of resonant EPs [24] and the fine-scale radial structures [25]. Recently, a new decay channel of TAE into a geodesic acoustic mode (GAM) and a kinetic TAE (KTAE) is proposed and analyzed [27]. It is shown that this nonlinear decay process can lead to effective TAE saturation and thermal ion heating via GAM Landau damping; i.e., an effective α -channeling process [28, 29]. All the various nonlinear processes described so far may play similar important roles in situations of practical interest, depending on the plasma parameters. This makes the analysis complicated, since the various processes must be accounted for on the same footing. Furthermore, plasma conditions in present day machines and next generation devices are different, and correspond to different dominant nonlinear processes that must be considered in practical applications. Clarifying these issues is one aim of the present work and will be addressed in the following.

The theory presented in Ref. 18 considered that there exists many TAEs $(O(n^2q))$, with n being the characteristic toroidal mode number of most unstable TAE and qthe safety factor), located at different radial positions with slightly shifted frequencies due to local equilibrium parameters. Furthermore, a low- β regime was assumed, i.e., $\beta \ll \epsilon^2$, such that, in each triad interaction, a pump TAE decay into another TAE within the toroidicity induced SAW continuum gap and an electrostatic fluctuation near the ion sound wave (ISW) frequency range. Here, β is the plasma thermal to magnetic pressure ratio, and $\epsilon \equiv r/R_0$ is the inverse aspect ratio, with r and R_0 being the minor and major radii of the torus. More specifically, we note that TAEs are characterized by parallel wavenumber $|k_{\parallel}| \simeq 1/(2qR_0)$, and, thus, two counter-propagating TAEs with radially overlapped mode structures can couple and generate an ISW fluctuation with a much lower frequency and $|k_{\parallel}| \simeq 1/(qR_0)$. As the TAEs cascades toward lower frequencies, the wave energy is, eventually, absorbed via enhanced continuum damping near the lower SAW accumulation point. The original theory [18] adopted the nonlinear drift kinetic approach and considered the long wavelength MHD limit with $\omega/\Omega_{ci} \gg k_{\perp}^2 \rho_i^2 \ddagger$, which corresponds to $(T_i/T_E)/(q^2\epsilon) \ll \omega/\Omega_{ci}$ for TAEs excited by well-circulating EPs. The corresponding nonlinear couplings are due to the parallel ponderomotive force from the $\hat{\mathbf{b}} \cdot \delta \mathbf{J} \times \delta \mathbf{B}$ nonlinearity. Here, Ω_{ci} is the ion gyro-frequency, k_{\perp} is the perpendicular wavenumber, ρ_i is the ion Larmor radius, T_E and T_i are the EP and bulk ion temperature, $\hat{\mathbf{b}}$ is the unit vector along the equilibrium magnetic field, and $\delta \mathbf{J}$ and $\delta \mathbf{B}$ are the perturbed TAE current and magnetic field, respectively. In next generation devices and plasmas of fusion interest, however, plasma parameters are such that the short wavelength $k_{\perp}^2 \rho_i^2 > \omega/\Omega_{ci}$ regime applies [6, 30], and, one needs, instead, to adopt the nonlinear gyrokinetic approach [30]. This consideration is the primary motivation for the present analysis.

In the present work, we generalize the drift-kinetic theory of TAE saturation via ion induced scattering [18] to the fusion plasma relevant short wavelength regime using nonlinear gyrokinetic theory [31]. Both low- and high- β regimes are considered. In the lower β limit, our analysis, following closely that of Ref. 18, shows that in the gyrokinetic regime, the nonlinear coupling coefficients are much bigger than those predicted in Ref. 18. As a consequence, our theory predicts lower levels of TAE saturation and EP transport. In the higher- β limit, since the nonlinear coupling is maximized for ISW frequency larger than the TAE frequency mismatch with the SAW continuum, the physics picture becomes different. That is, the TAE decays directly into an ISW fluctuation and a propagating lower kinetic TAE (LKTAE) [32]. Expressions for the nonlinear saturation levels in both regimes are derived, and then applied to estimate the corresponding EP transport rates for future burning plasmas.

The rest of the paper is organized as follows. In Sec. 2, the theoretical model is given, which is then used to derive the nonlinear parametric dispersion relation in Sec. 3. The nonlinear TAE spectrum evolution and the saturation level in the lower- β limit are derived in Sec. 4.1. The TAE saturation level in the higher- β limit, meanwhile, is derived in Sec. 4.2. Corresponding EP transport rates in both regimes are evaluated in Sec. 5 based on the quasilinear approach. Finally, a conclusion is given in Sec. 6.

2. Theoretical model

To investigate the nonlinear TAE spectrum evolution, we adopt the standard nonlinear perturbation theory, and consider a toroidal Alfvén mode (TAM) [32] $\Omega_0 = (\omega_0, \mathbf{k}_0)$ interacting with another TAM $\Omega_1 = (\omega_1, \mathbf{k}_1)$ and generating an ISW fluctuation $\Omega_S = (\omega_S, \mathbf{k}_S)$. Here, TAMs represent SAW instabilities in the TAE frequency range, strongly affected by toroidal effects [32,33], including TAE, KTAE, as well as EPM. Thus, the nonlinear equations derived in Sec. 3 can be applied to both TAE spectral energy transfer in the lower- β limit, where Ω_0 and Ω_1 correspond, respectively, to test and background TAEs; and TAE decaying into LKTAE in the higher- β limit, where Ω_1 and Ω_0 correspond, respectively, to the pump TAE and LKTAE sideband§. The scalar potential $\delta\phi$ and parallel vector potential δA_{\parallel} are used as the field variables, and one has, $\delta\phi = \delta\phi_0 + \delta\phi_1 + \delta\phi_S$, with the subscripts 0, 1 and S denoting Ω_0 , Ω_1 and Ω_S , respectively. Furthermore, $\delta\psi \equiv \omega \delta A_{\parallel}/(ck_{\parallel})$ is introduced as an alternative field

[‡] To be more precise, $\omega/\Omega_{ci} \gg k_r k_\theta \rho_i^2$, as we shown in Sec. 3.3.

[§] Note that, in this work, Ω_1 and Ω_0 correspond to the pump and sideband waves, contrary to usual notations.

variable, and one has $\delta \psi = \delta \phi$ in the ideal MHD limit. Without loss of generality, $\Omega_0 = \Omega_1 + \Omega_S$ is adopted as the frequency/wavenumber matching condition. For effective spectral transfer by ion induced scattering, we have $|\omega_S| \sim O(v_{it}/qR_0)$; i.e., the ISW fluctuation frequency is comparable to thermal ion transit frequency. Therefore, Ω_0 and Ω_1 are counter-propagating TAMs, with $\omega_0 \simeq \omega_1$ and $k_{\parallel,0} \simeq -k_{\parallel,1}$. Here, $k_{\parallel} \equiv (nq - m)/(qR_0)$ is the wavenumber parallel to equilibrium magnetic field.

For high-*n* TAMs, we adopt the following ballooning mode representation in the (r, θ, ϕ) field-aligned flux coordinates [34]

$$\delta\phi_0 = A_0 e^{i(n_0\phi - \hat{m}_0\theta - \omega_0 t)} \sum_j e^{-ij\theta} \Phi_0(x - j) + c.c.,$$

$$\delta\phi_1 = A_1 e^{i(n_1\phi - \hat{m}_1\theta - \omega_1 t)} \sum_j e^{-ij\theta} \Phi_1(x - j + \delta_1) + c.c.$$

Here, $m = \hat{m} + j$ with \hat{m} being the reference poloidal mode number, $x = n_0 q - \hat{m}_0 \simeq n_0 q'(r_0)(r - r_0)$, r_0 is the TAE localization position with $|n_0q(r_0) - \hat{m}_0| \simeq 1/2$, Φ is the fine radial structure associated with k_{\parallel} and magnetic shear, $\delta_1 \equiv (n_1 - n_0)q + \hat{m}_0 - \hat{m}_1 \mp 1$ is a small normalized radial shift accounting for possible misalignment of TAM radial mode structure \parallel , and A is the mode amplitude. The ISW Ω_S , on the other hand, can be written as

$$\delta\phi_S = A_S e^{i(n_S\phi - m_S\theta - \omega_S t)} \Phi_S.$$

 Φ_S is determined by Φ_0 and Φ_1 [35]. Noting that, for ISM, the corresponding typical distance between mode rational surfaces is much wider than that of TAEs, i.e., $1/|n_Sq'(r_S)| \gg 1/|n_0q'(r_0)|, 1/|n_1q'(r_1)|$ as noted earlier $n_S \ll n_0, n_1$, we typically have $|n_Sq(r_S) - m_S| \simeq 1$ and $|\delta_1| \ll 1$.

The governing equations describing the nonlinear interactions among Ω_0 , Ω_1 and Ω_S , can then be derived from quasi-neutrality condition

$$\frac{n_0 e^2}{T_i} \left(1 + \frac{T_i}{T_e} \right) \delta \phi_k = \sum_s \langle q J_k \delta H_k \rangle_s \,, \tag{1}$$

and nonlinear gyrokinetic vorticity equation

$$\frac{c^{2}}{4\pi\omega_{k}^{2}}B\frac{\partial}{\partial l}\frac{k_{\perp}^{2}}{B}\frac{\partial}{\partial l}\delta\psi_{k} + \frac{e^{2}}{T_{i}}\left\langle(1-J_{k}^{2})F_{0}\right\rangle\delta\phi_{k}
-\sum_{s}\left\langle\frac{q}{\omega_{k}}J_{k}\omega_{d}\delta H_{k}\right\rangle_{s}
= -i\frac{c}{B_{0}\omega_{k}}\sum_{\mathbf{k}=\mathbf{k}'+\mathbf{k}''}\hat{\mathbf{b}}\cdot\mathbf{k}''\times\mathbf{k}'\left[\frac{c^{2}}{4\pi}k_{\perp}''^{2}\frac{\partial_{l}\delta\psi_{k'}\partial_{l}\delta\psi_{k''}}{\omega_{k'}\omega_{k''}}\right.
+\left\langle e(J_{k}J_{k'}-J_{k''})\delta L_{k'}\delta H_{k''}\right\rangle\right].$$
(2)

Here, $J_k \equiv J_0(k_{\perp}\rho)$ with J_0 being the Bessel function of zero index, $\rho = v_{\perp}/\Omega_c$, Ω_c is the cyclotron frequency, F_0 is the equilibrium particle distribution function, \sum_s is the summation on different particle species, $\omega_d = (v_{\perp}^2 + 2v_{\parallel}^2)/(2\Omega_c R_0) (k_r \sin \theta + k_{\theta} \cos \theta)$ is the magnetic drift frequency, l is the length along the equilibrium magnetic field line, $\delta L_k \equiv \delta \phi_k - k_{\parallel} v_{\parallel} \delta \psi_k / \omega_k$; and other notations are standard. The dominant nonlinear terms in the vorticity equation are Maxwell and Reynolds stresses; i.e., the first and

^{||} The \mp sign is to be chosen according to the leading order value of $(n_1 - n_0)q + \hat{m}_0 - \hat{m}_1$ being ± 1 according to the parallel wave number matching condition.

second terms on the right hand side of equation (2), respectively¶. Furthermore, $\langle \cdots \rangle$ indicates velocity space integration and δH is the nonadiabatic particle response, which can be derived from nonlinear gyrokinetic equation [31]:

$$(-i\omega + v_{\parallel}\partial_l + i\omega_d)\,\delta H_k = -i\omega_k \frac{q}{m} Q F_0 J_k \delta L_k - \frac{c}{B_0} \sum_{\mathbf{k}=\mathbf{k}'+\mathbf{k}''} \mathbf{\hat{b}} \cdot \mathbf{k}'' \times \mathbf{k}' J_{k'} \delta L_{k'} \delta H_{k''}.$$
(3)

Here, $QF_0 = (\omega \partial_E - \omega_*)F_0$ with $E = v^2/2$, $\omega_*F_0 = \mathbf{k} \cdot \hat{\mathbf{b}} \times \nabla F_0/\Omega_c$ is related to the expansion free energy. In this work, we assume that the TAE drive is from EPs while neglect the pressure gradient of bulk plasmas. On the other hand, for EPs we assume $QF_{0,E} \simeq -\omega_{*,E}F_{0,E}$, for EP drive strong enough to drive TAE unstable [36].

3. Parametric decay instability

In this section, the equations describing the nonlinear evolution of Ω_0 due to interactions with Ω_1 are derived. They are very closely related to those of Ref. 30 for parametric decay of KAWs in uniform plasmas, with differences due to the peculiar features associated with the toroidal geometry. The derivation follows the standard procedure of a nonlinear perturbation theory. At the leading order, linear particle responses to TAMs and ISW are derived, which are then used at the next order in the small amplitude expansion to derive the nonlinear equations describing ion sound mode generation by beating of Ω_0 and Ω_1 . Finally, the equations describing nonlinear evolution of Ω_0 due to the Ω_S and Ω_1 coupling is derived.

Separating $\delta H_{k,s} = \delta H_{k,s}^L + \delta H_{k,s}^{NL}$, the linear particle responses to the electrostatic ISW can be derived noting the $\omega_S \sim O(v_i/(qR_0))$ ordering for effective ion induced scattering. One obtains

$$\delta H_{S,e}^L = 0, \tag{4}$$

$$\delta H_{S,i}^{L} = \frac{e}{T_i} F_0 \frac{\omega_S}{\omega_S - k_{\parallel,S} v_{\parallel}} J_S \delta \phi_S.$$
⁽⁵⁾

Small magnetic drift orbit width ordering $(|\omega_{d,S}| \ll |v_{it}/(qR_0)|)$ and $|\omega_{*,S}| \ll |\omega_S|$ are also used here. Linear particles responses to the high-*n* TAMs can also be derived noting the $k_{\parallel,T}v_{te} \gg \omega_T \gg k_{\parallel,T}v_i \gg \omega_{d,i}, \omega_{d,e}$ ordering. At the leading order one obtains

$$\delta H_{T,e}^L = -\frac{e}{T_e} F_0 \delta \psi_T, \tag{6}$$

$$\delta H_{T,i}^L = \frac{e}{T_i} F_0 J_T \delta \phi_T. \tag{7}$$

Equations (4) to (7) are used below in the nonlinear analysis at the next order in the small amplitude expansion.

3.1. Nonlinear ion sound wave fluctuation generation

The predominantly electrostatic ISW fluctuation generation can be derived from quasineutrality condition, with the nonlinear particle responses derived from nonlinear

 \P More precisely, the Reynolds stress is recovered from the long wavelength limit of the second term on the right hand side of equation (2) [6]. gyrokinetic equation. For electrons with $k_{\parallel,S}v_e \gg \omega_S, \omega_{d,S}$, the nonlinear gyrokinetic equation becomes

$$v_{\parallel}\partial_{l}\delta H_{S,e}^{NL} = -\frac{c}{B_{0}}\sum \hat{\mathbf{b}} \cdot \mathbf{k}'' \times \mathbf{k}'\delta L_{k'}\delta H_{k'',e}$$
$$\simeq -\hat{\Lambda}\frac{e}{T_{e}}F_{0}v_{\parallel}\left(\frac{k_{\parallel,1^{*}}}{\omega_{1^{*}}} - \frac{k_{\parallel,0}}{\omega_{0}}\right)\delta\phi_{0}\delta\psi_{1^{*}},$$

with $\hat{\Lambda} \equiv (c/B_0)\hat{\mathbf{b}} \cdot \mathbf{k_0} \times \mathbf{k_{1^*}}$, and the superscript "*" in the subscripts denoting the corresponding quantity of the complex conjugate component. Noting that $\omega_{1^*} \simeq -\omega_0$, $k_{\parallel,1^*} \simeq k_{\parallel,0}$, and that $k_{\parallel,S} \simeq 2k_{\parallel,0}$, one then has

$$\delta H_{S,e}^{NL} = -i\frac{\hat{\Lambda}}{\omega_0} \frac{e}{T_e} F_0 \delta \psi_0 \delta \psi_{1^*}.$$
(8)

Nonlinear ion response to Ω_S , on the other hand, can be derived, noting the $\omega_S \sim k_{\parallel,S} v_{it} \gg \omega_{d,S}$ ordering

$$\delta H_{S,i}^{NL} = -i\frac{\hat{\Lambda}}{\omega_0} \frac{e}{T_i} F_0 \frac{k_{\parallel,S} v_{\parallel}}{\omega_S - k_{\parallel,S} v_{\parallel}} J_0 J_1 \delta \phi_0 \delta \phi_{1^*}.$$
⁽⁹⁾

Substituting $\delta H_{S,i}$ and $\delta H_{S,e}$ into quasi-neutrality condition, one then obtains the nonlinear Ω_S equation

$$\mathscr{E}_S \delta \phi_S = i \frac{\hat{\Lambda}}{\omega_0} \beta_1 \delta \phi_0 \delta \phi_{1^*}. \tag{10}$$

Here, $\mathscr{E}_S \equiv 1 + \tau + \tau \Gamma_S \xi_S Z(\xi_S)$ is the linear dispersion function of Ω_S , with $\tau \equiv T_e/T_i$, $\Gamma_S \equiv \langle J_S^2 F_0/n_0 \rangle, \xi_S \equiv \omega_S/(k_{\parallel,S} v_{it})$ and $Z(\xi_S)$ being the well known plasma dispersion function, defined as

$$Z(\xi_S) \equiv \frac{1}{\sqrt{\pi}} \int_{-\infty}^{\infty} \frac{e^{-y^2}}{y - \xi_S} dy.$$

Furthermore, $\beta_1 \equiv \sigma_0 \sigma_1 + \tau \hat{F}_1 (1 + \xi_S Z(\xi_S))$, with $\hat{F}_1 \equiv \langle J_0 J_1 J_S F_0 / n_0 \rangle$, $\sigma_k \equiv 1 + \tau - \tau \Gamma_k$, and $\sigma_k \neq 1$ corresponding to breaking of ideal MHD constraint and generation of finite parallel electric field by kinetic effects, which is typically not important for TAEs in the SAW continuum gap, while, on the other hand, is crucial for LKTAEs. The σ_T 's, with the subscript "T" denoting TAMs, are systematically kept in this paper to be consistent with the notations of Ref. 30, where the equations presented in Sec. 3 are originally derived for parametric decay of KAWs with arbitrary perpendicular wavenumber in uniform plasmas.

3.2. Nonlinear TAM equations

Nonlinear particle responses to Ω_0 , can be derived similarly. Noting that Ω_S could be heavily ion Landau damped, the linear behavior ~ $\delta\phi_S$ can be of the same order of the formally nonlinear response ~ $\delta\phi_0\delta\phi_{1^*}$. Thus, one needs to include both linear and nonlinear responses while deriving the nonlinear particle responses to Ω_0 , which can be readily derived as [30]⁺

$$\delta H_{0,e}^{NL} = -\frac{\hat{\Lambda}^2}{\omega_0^2} \frac{e}{T_e} F_0 \sigma_1^2 \sigma_0 |\delta\phi_1|^2 \delta\phi_0, \qquad (11)$$

⁺ Please, note the slightly different normalization used here and in Ref. 30, mostly connected with the definition of $\hat{\Lambda}$.

$$\delta H_{0,i}^{NL} = i \frac{\hat{\Lambda}}{\omega_0} \frac{e}{T_i} F_0 \frac{k_{\parallel,S} v_{\parallel}}{\omega_S - k_{\parallel,S} v_{\parallel}} \left[J_1 J_S \delta \phi_S \delta \phi_1 - i(\hat{\Lambda}/\omega_0) J_1^2 J_0 |\delta \phi_1|^2 \delta \phi_0 \right].$$

$$(12)$$

Substituting equations (11) and (12) into the quasi-neutrality condition, equation (1), one has

$$\delta\psi_0 = \left(\sigma_0 + \sigma_0^{(2)}\right)\delta\phi_0 + D_0\delta\phi_1\delta\phi_S,\tag{13}$$

in which,

$$\begin{aligned} \sigma_0^{(2)} &\equiv \hat{\Lambda}^2 \left[-\sigma_1^2 \sigma_0 + \tau \hat{F}_2 \left(1 + \xi_S Z(\xi_S) \right) \right] |\delta \phi_1|^2 / \omega_0^2, \\ D_0 &\equiv i \hat{\Lambda} \tau \hat{F}_1 \left[1 + \xi_S Z(\xi_S) \right] / \omega_0, \\ \hat{F}_2 &\equiv \left\langle J_0^2 J_1^2 (F_0 / n_0) \right\rangle. \end{aligned}$$

The nonlinear vorticity equation of Ω_0 , is

$$\left[\frac{1-\Gamma_0+\alpha_0^{(2)}/\omega_0^2}{b_0}\delta\phi_0-\frac{k_{\parallel,0}^2V_A^2}{\omega_0^2}\delta\psi_0\right] = \frac{D_2}{b_0}\delta\phi_1\delta\phi_S,\tag{14}$$

with

$$\begin{aligned} \alpha_0^{(2)} &= \hat{\Lambda}^2 \left(\hat{F}_2 - \hat{F}_1 \right) (1 + \xi_S Z(\xi_S)) \, |\delta \phi_1|^2, \\ D_2 &= -i \hat{\Lambda} \left[\hat{F}_1 (1 + \xi_S Z(\xi_S)) - \Gamma_S \xi_S Z(\xi_S) - \Gamma_1 \right] / \omega_0. \end{aligned}$$

Substituting equation (13) into equation (14), one then obtains the nonlinear eigenmode equation of Ω_0 :

$$\left(\mathscr{E}_0 + \mathscr{E}_0^{NL}\right)\delta\phi_0 = -\left(D_2\omega_0^2/b_0 + k_{\parallel,0}^2 V_A^2 D_0\right)\delta\phi_1\delta\phi_S.$$
(15)

Here, $\mathscr{E}_0 \equiv \mathscr{E}_T(\mathbf{\Omega}_0)$ is the linearized wave operator of $\mathbf{\Omega}_0$ [10, 32, 37, 39], with \mathscr{E}_T defined as $\mathscr{E}_T \equiv k_{\parallel,T}^2 V_A^2 \sigma_T - (1 - \Gamma_T) \omega_T^2 / b_T$, and $\mathscr{E}_0^{NL} \equiv -\alpha_0^{(2)} / b_0 + k_{\parallel,0}^2 V_A^2 \sigma_0^{(2)}$. The TAM eigenmode dispersion relation can then be derived noting the $V_A^2 \propto 1 - 2\epsilon_0 \cos\theta$ dependence on poloidal angle θ [10, 32, 37, 39] with $\epsilon_0 = 2(r/R_0 + \Delta')$ and Δ' being Shafranov shift. Meanwhile, $\sigma^{(2)}$ and $\alpha^{(2)}$ correspond, respectively, to the contribution of nonlinear particle response to ISW on ideal MHD constraint breaking and Reynolds stress.

The right hand side of equation (15) can be simplified using the expressions of \mathcal{E}_k and σ_k , and one has

$$\left(\mathscr{E}_0 + \mathscr{E}_0^{NL}\right)\delta\phi_0 = i\frac{\omega_0\hat{\Lambda}\beta_2}{b_0\tau}\delta\phi_1\delta\phi_S,\tag{16}$$

with $\beta_2 \equiv \beta_1/\sigma_0 - \mathscr{E}_S$. Substituting equation (10) into (16), we obtain

$$\left(\mathscr{E}_0 + \mathscr{E}_0^{NL}\right)\delta\phi_0 = -\frac{\bar{\Lambda}^2\beta_1\beta_2}{b_0\tau\mathscr{E}_S}|\delta\phi_1|^2\delta\phi_0.$$
(17)

Equation (17) describes the nonlinear evolution of Ω_0 due to the nonlinear interactions with Ω_1 . Ion Compton scattering related to ion Landau damping of the ISW fluctuation may play an important role for TAE saturation, and consistently, we rewrite the coefficients explicitly as functions of \mathscr{E}_S :

$$\mathscr{E}_0^{NL} = -\frac{\hat{\Lambda}^2}{b_0} |\delta\phi_1|^2 \left(\hat{G}_1 + \hat{G}_2 \mathscr{E}_S\right),$$

with

$$\hat{G}_1 = (1 - \Gamma_0)\sigma_1^2 - \sigma_S \hat{G}_2,
\hat{G}_2 = \left(\hat{F}_2 - \hat{F}_1 - (1 - \Gamma_0)\tau \hat{F}_2/\sigma_0\right) / (\tau \Gamma_S).$$

On the other hand,

$$\frac{\beta_1\beta_2}{\tau\mathscr{E}_S} = \hat{H}_1 + \hat{H}_2\mathscr{E}_S + \frac{\hat{H}_3}{\mathscr{E}_S},$$

with

$$\begin{aligned} \hat{H}_1 &= \left(\sigma_0 \sigma_1 - \hat{F}_1 \sigma_S / \Gamma_S\right) \left(2\hat{F}_1 / \Gamma_S - \sigma_0\right) / (\tau \sigma_0) \\ \hat{H}_2 &= \hat{F}_1 \left(\hat{F}_1 / \Gamma_S - \sigma_0\right) / (\tau \sigma_0 \Gamma_S), \\ \hat{H}_3 &= \left(\sigma_0 \sigma_1 - \hat{F}_1 \sigma_S / \Gamma_S\right)^2 / (\tau \sigma_0). \end{aligned}$$

The nonlinear Ω_0 eigenmode dispersion relation, can then be derived, by multiplying both sides of equation (17) with Φ_0^* , noting that \mathscr{E}_S varies much slower than $|\Phi_0|^2$ and $|\Phi_1|^2$ in radial direction, and averaging over the radial length $1/(n_0q') \ll \delta \ll 1/(n_Sq')$. One then has

$$\left(\hat{\mathscr{E}}_{0} - \Delta_{0}|A_{1}|^{2} - \chi_{0}\mathscr{E}_{S}|A_{1}|^{2}\right)A_{0} = -\frac{\hat{C}_{0}}{\mathscr{E}_{S}}|A_{1}|^{2}A_{0},$$
(18)

in which, $\hat{\mathscr{E}}_0$ is the linear Ω_0 eigenmode dispersion relation, defined as $\hat{\mathscr{E}}_0 = \int |\Phi_0|^2 \mathscr{E}_0 dr$. The coefficients, Δ_0 , χ_0 and \hat{C}_0 , corresponding respectively to nonlinear frequency shift, ion Compton scattering and shielded-ion scattering, are given as

$$\Delta_0 = \langle \langle \hat{\Lambda}^2 (\hat{G}_1 - \hat{H}_1) / b_0 \rangle \rangle, \tag{19}$$

$$\chi_0 = \langle \langle \hat{\Lambda}^2 (\hat{G}_2 - \hat{H}_2) / b_0 \rangle \rangle, \tag{20}$$

$$\hat{C}_0 = \langle \langle \hat{\Lambda}^2 \hat{H}_3 / b_0 \rangle \rangle, \tag{21}$$

with

$$\langle \langle \cdots \rangle \rangle \equiv \int (\cdots) |\Phi_0|^2 |\Phi_1|^2 dr$$
 (22)

accounting for the contribution of TAE fine scale mode structures. Note that, because of this, equation (22) takes into account the selection rule on mode numbers that can be most effectively coupled via δ_1 ; that is, the small normalized radial shift that accounts for the possible misalignment of TAM pump and decay modes. The one-toone correspondence to $\Delta_{A_-}^{(2)}$, $\chi_{A_-}^{(2)}$ and C_k of Ref. 30 are straightforward. χ_0 can be further simplified, and yields

$$\chi_0 = \langle \langle \hat{\Lambda}^2 \left(\hat{F}_2 - \hat{F}_1^2 / \Gamma_S \right) / (\tau b_0 \sigma_0 \Gamma_S) \rangle \rangle, \tag{23}$$

which is positive definite from Schwartz inequality [30].

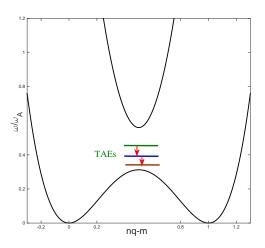


Figure 1. TAE parametric decay in low- β limit.

3.3. Parametric decay instability

Equation (18) can be considered as the equation describing nonlinear parametric decay of a pump TAE (Ω_1) into TAE/LKTAE (Ω_0) and ISW (Ω_S) daughter waves [30, 38], and we immediately obtain the nonlinear parametric dispersion relation

$$\left(\hat{\mathscr{E}}_{0} - \Delta_{0}|A_{1}|^{2} - \chi_{0}\mathscr{E}_{S}|A_{1}|^{2}\right) = -\frac{C_{0}}{\mathscr{E}_{S}}|A_{1}|^{2},$$
(24)

which can be solved for the condition of Ω_1 spontaneous decay. The low- and high- β regimes, will be discussed, respectively, in sections 3.3.1 and 3.3.2.

3.3.1. Low- β limit: ion Compton scattering induced TAE cascading In the low- β ($\beta \ll \epsilon^2$) limit, equation (24) describes the pump TAE (Ω_1) decay into a sideband TAE (Ω_0) in the SAW continuum gap and an ISW (Ω_s), as shown in Fig. 1. Since Ω_S could be heavily ion Landau damped, depending on plasma parameters such as τ , two parameter regimes with distinct decay mechanisms shall be discussed separately.

For typical tokamak parameters with $\tau \sim O(1)$, Ω_S is heavily ion Landau damped, and becomes a quasi-mode. One obtains, from the imaginary part of equation (24),

$$\gamma + \gamma_0 = \frac{|A_1|^2}{\partial_{\omega_0} \hat{\mathscr{E}}_{0,R}} \left(\frac{\hat{C}_0}{|\mathscr{E}_S|^2} + \chi_0 \right) \mathscr{E}_{S,I}.$$
(25)

In deriving equation (25), $\hat{\mathscr{E}}_0 \simeq i(\gamma + \gamma_0)\partial_{\omega_0}\hat{\mathscr{E}}_{0,R}$ expansion is taken, with $\gamma_0 \equiv -\hat{\mathscr{E}}_{0,I}/\partial_{\omega_0}\mathscr{E}_{0,R}$ being the damping rates of Ω_0 , and the subscript "R" and "I" denoting real and imaginary parts. The two terms on the right hand side of equation (25) correspond to, respectively, the shielded-ion and nonlinear ion Compton scatterings, and $\mathscr{E}_{S,I}$ is the imaginary part of Ω_S dispersion function. Noting that \hat{C}_0 and χ_0 are both positive definite, and that $\mathscr{E}_{S,I} = \sqrt{\pi}\tau\Gamma_S\xi_S \exp(-\xi_S^2)$ with $\xi_S = (\omega_0 - \omega_1)/(|k_{\parallel,S}v_{it}|)$, we then have, the parametric instability $\gamma > 0$ requires $\omega_1 > \omega_0$, i.e., the parametric decay can spontaneously occur only when the pump TAE frequency is higher than that of the sideband. Thus, the parametric decay

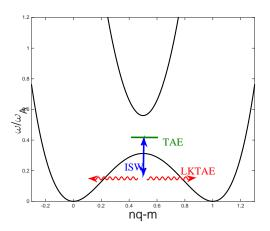


Figure 2. TAE parametric decay in high- β limit.

process leads to, power transfer from higher to lower frequency part of the spectrum, i.e., downward spectrum cascading [18, 30]. The threshold condition, is again, given by $\gamma = 0$ for nonlinear drive via ion induced scattering to overcome Ω_0 dissipation.

For $\tau \gg 1$, on the other hand, Ω_S is weakly damped, and both Ω_S and Ω_0 are normal modes of the system. Consequently the higher order terms Δ_0 and χ_0 can be neglected. The resonant decay process can be analyzed following the standard approach, and will be neglected here.

3.3.2. High- β limit: TAE decay into LKTAE In the high- β ($\beta \geq \epsilon^2$) limit, the sideband Ω_0 is a propagating LKTAE in the lower continuum, as shown in Fig. 2. Equations (10) and (16) can be directly applied here, while noting that $\hat{\mathscr{E}}_0$ in equation (16) is now the LKTAE eigenmode dispersion relation, which can be written as [32,39]

$$\bar{\mathscr{E}}_{0} = -\frac{\pi k_{\theta}^{2} \rho_{i}^{2} \omega_{A}^{2}}{2^{2\hat{\xi}+1} b_{0} \Gamma^{2}(\hat{\xi}+1/2)} \left[\frac{2\sqrt{2}\Gamma(\hat{\xi}+1/2)}{\hat{\alpha}\Gamma(\hat{\xi})} + \delta W_{f} \right],$$

with the bar $(\cdot \overline{\cdot} \cdot)$ denoting high- β limit. Furthermore, $\Gamma(\hat{\xi})$ and $\Gamma(\hat{\xi} + 1/2)$ are Euler gamma functions, $\hat{\xi} \equiv 1/4 - \Gamma_{+}\Gamma_{-}/(4\sqrt{\Gamma_{-}\hat{s}^{2}\hat{\rho}_{K}^{2}})$, $\Gamma_{\pm} \equiv \omega^{2}/\omega_{A}^{2}(1 \pm \epsilon_{0}) - 1/4$, $\omega_{A}^{2} \equiv V_{A}^{2}/(q^{2}R_{0}^{2})$, $\hat{\alpha}^{2} = 1/(2\sqrt{\Gamma_{-}\hat{s}^{2}\hat{\rho}_{K}^{2}})$, $\hat{s} \equiv r\partial_{r}q/q$ is the magnetic shear, δW_{f} playing the role of a potential energy, and $\hat{\rho}_{K}^{2} \equiv (k_{\theta}^{2}\rho_{i}^{2}/2)[3/4 + \tau(1 - i\delta_{e})]$ denotes kinetic effects associated with finite ion Larmor radii and electron Landau damping.

Note that, ISW frequency is higher for $T_e \gg T_i$ and in this "high- β limit", resonant decay into weakly ion Landau damped ISW is preferred. Neglecting higher order terms associated with Ω_S , equations (10) and (16) can be simplified as:

$$\bar{\mathscr{E}}_S \delta \phi_S = i \frac{\hat{\Lambda}}{\omega_0} \sigma_0 \sigma_1 \delta \phi_0 \delta \phi_{1^*}, \qquad (26)$$

$$\bar{\hat{\mathscr{E}}}_0 \delta \phi_0 = i \frac{\omega_0 \hat{\Lambda}}{b_0} (\Gamma_S - \Gamma_1) \delta \phi_1 \delta \phi_S.$$
⁽²⁷⁾

The parametric dispersion relation for a pump TAE (Ω_1) decaying into an ISW (Ω_S) and an LKTAE (Ω_0) is then

$$\bar{\mathscr{E}}_{S}\hat{\mathscr{E}}_{0} = -\langle\langle\sigma_{0}\sigma_{1}\hat{\Lambda}^{2}(\Gamma_{S}-\Gamma_{1})/b_{0}\rangle\rangle|A_{1}|^{2}, \qquad (28)$$

which can be solved following the standard procedure of resonant decay instabilities, and yields:

$$(\gamma + \gamma_0)(\gamma + \gamma_S) = \frac{\langle \langle \sigma_0 \sigma_1 \hat{\Lambda}^2 (\Gamma_S - \Gamma_1) / b_0 \rangle \rangle |A_1|^2}{\partial_{\omega_0} \bar{\hat{\mathcal{E}}}_{0.R} \partial_{\omega_S} \bar{\hat{\mathcal{E}}}_{S.R}}.$$
(29)

Note that short radial scale averaging in equation (29) introduces selection rules for the decay mode number, similar to the discussion following equation (22) above.

4. TAE nonlinear saturation due to ion induced scattering

As discussed in Sec. 3.3, spontaneous power transfer from Ω_1 to Ω_0 leads to the TAE scattering to the lower frequency fluctuation spectrum in the low- β limit, and to LKTAE in the high- β limit. In both cases, nonlinear saturation of the TAE fluctuation spectrum is eventually achieved. The TAE nonlinear saturation process and the resulting saturation level in low- and high- β limit, are analyzed in sections 4.1 and 4.2.

4.1. Low- β limit: spectral transfer due to ion induced scattering

In a realistic burning plasma with typical toroidal mode number $n \ge O(10)$ and finite q, many (~ $O(n^2q)$) TAEs are excited by EPs with comparable linear growth rate [40]. Each TAE, can thus, interact with the turbulence "bath" of background TAEs, leading to nonlinear saturation and spectrum transfer, as illustrated in Fig. 3 and discussed in Ref. 18. In the rest of section 4.1, we will investigate the TAE spectrum evolution, following closely the analysis of Ref. 18. The wave kinetic equation describing the spectrum evolution is derived in section 4.1.1, which is then solved in section 4.1.2 for the saturated spectrum and overall magnetic perturbation amplitude.

4.1.1. Nonlinear wave-kinetic equation for TAE spectrum evolution The above discussed nonlinear TAE spectral transfer, can be described by wave kinetic equation. Equation (18) describing the test TAE Ω_0 interacting with a background TAE Ω_1 , can be generalized as

$$\hat{\mathscr{E}}_k A_k = \sum_{k_1} \left(\Delta_0 + \chi_0 \mathscr{E}_S - \frac{\hat{C}_0}{\mathscr{E}_S} \right) |A_{k_1}|^2 A_k, \tag{30}$$

with the subscript " k_1 " denoting background TAEs, and the summation over k_1 denoting all the background TAEs within strong interaction region, i.e., counterpropagating and radially overlapping with Ω_k , and the frequency difference $|\omega_k - \omega_{k_1}|$ comparable with ion transit frequency $(|v_i/(qR_0)|)$. In equation (30), the k subscript denotes a generic test TAE, and \sum_{k_1} runs on all background modes, including k itself. Furthermore, consistent with equation (25), we have neglected the nonlinear frequency shift. Multiplying equation (30) by A_{k^*} , and taking the imaginary part, we then obtain the wave kinetic equation describing TAE nonlinear evolution due to interaction with turbulence bath of TAEs:

$$(\partial_t - 2\gamma_{L,k}) I_k$$

$$= \frac{2}{\partial_{\omega_k} \hat{\mathscr{E}}_{k,R}} \sum_{k_1} \frac{1}{k_{\perp,1}^2} \left(\frac{\hat{C}}{|\mathscr{E}_S|^2} + \chi_0 \right) \mathscr{E}_{S,i} I_{k_1} I_k,$$
(31)

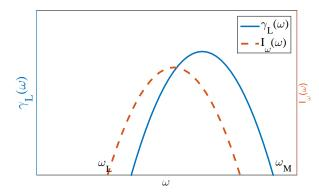


Figure 3. TAE linear growth rate γ_L and saturated spectrum I_{ω} dependence on ω .

with $I_k \equiv |\nabla_{\perp} A_k|^2$ and $\gamma_{L,k} \equiv -\hat{\mathscr{E}}_{k,I}/(\partial_{\omega_k}\hat{\mathscr{E}}_{k,R})$ being the linear growth/damping rate of Ω_k .

Denoting TAEs with their eigenfrequencies, i.e., $I_k \to I_\omega$, the summation over " k_1 " can be replaced by integration over " ω ", given many background TAEs within the strong interaction range with Ω_ω (continuum limit):

$$\left(\partial_t - 2\gamma_L(\omega)\right)I_\omega = \frac{2}{\partial_\omega \mathscr{E}_{\omega,R}} \int_{\omega_L}^{\omega_M} d\omega' V(\omega, \omega') I_{\omega'} I_\omega, \tag{32}$$

with $I_{\omega} = \sum_{k} I_k \delta(\omega' - \omega_k)$ being the continuum version of I_k , ω_M being the highest frequency for TAE to be linearly unstable, ω_L being the lowest frequency for $I_{\omega_L} > 0$ as shown in Fig. 3, and one has $\omega_M - \omega_L \simeq O(\epsilon)\omega_T$, comparable with the TAE gap width. Furthermore ω_L is linearly stable, and is driven nonlinearly. On the other hand, the integration kernel $V(\omega, \omega')$ is defined as

$$V(\omega, \omega') \equiv \frac{1}{k_{\perp,\omega'}^2} \left(\frac{\hat{C}}{|\mathscr{E}_S|^2} + \chi_0 \right) \mathscr{E}_{S,i}.$$

4.1.2. Nonlinear saturation spectrum and magnetic fluctuation level The nonlinear saturation condition can then be obtained from $\partial_t I_{\omega} = 0$ as:

$$\gamma_L(\omega) = -\frac{1}{\partial_\omega \mathscr{E}_{\omega,R}} \int_{\omega_L}^{\omega_M} d\omega' V(\omega, \omega') I_{\omega'}.$$
(33)

Noting that, for burning plasmas with most unstable TAEs characterized by toroidal mode number $n \gtrsim O(10)$, and that $|\omega_M - \omega_L| \gg |v_{it}/(qR_0)|$ for the process to be important, $I_{\omega'}$ varies in ω' much slower than $V(\omega, \omega')$. Expanding $I_{\omega'} = I_{\omega} - \omega_S \partial_{\omega} I_{\omega}$, the integral equation then becomes a differential equation, and we have

$$\gamma_L(\omega) = -\frac{1}{\partial_\omega \mathscr{E}_{\omega,R}} \int_{\omega-\omega_M}^{\omega-\omega_L} d\omega_S V(\omega_S) \left(I_\omega - \omega_S \partial_\omega I_\omega\right)$$
$$= -\frac{1}{\partial_\omega \mathscr{E}_{\omega,R}} \left[U_0 I_\omega - U_1 \partial_\omega I_\omega\right]. \tag{34}$$

Here, U_0 and U_1 are defined as, respectively,

$$U_0 \equiv \int_{\omega - \omega_M}^{\omega - \omega_L} d\omega_S V(\omega_S), \tag{35}$$

$$U_1 \equiv \int_{\omega - \omega_M}^{\omega - \omega_L} d\omega_S \omega_S V(\omega_S).$$
(36)

For the ion Compton scattering process to be important, one requires $\omega_M - \omega_L \gg v_{it}/(qR_0)$, which corresponds to $\beta \ll \epsilon_0^2$. Noting that $V(\omega_S) \propto \mathscr{E}_{S,i}$ is an odd function of ω_S varying on the scale of $v_{it}/(qR_0)$, U_0 becomes vanishingly small as $|\omega - \omega_L|, |\omega - \omega_M| \geq v_{it}/(qR_0)$. Equation (34) can then be simplified, and yields

$$I_{\omega} \simeq \int^{\omega} d\omega \partial_{\omega} \mathscr{E}_{\omega,R} \frac{\gamma_L(\omega)}{U_1(\omega)}$$

$$\simeq I_M(\omega_M) - \frac{1}{\overline{U_1}} \int_{\omega}^{\omega_M} \gamma_L(\omega) \partial_{\omega} \mathscr{E}_{\omega,R} d\omega, \qquad (37)$$

with $I_M(\omega_M) \equiv I_{\omega}(\omega = \omega_M)$. Note that, in equation (37), we have imposed boundary condition at $\omega = \omega_M$, and $\overline{U_1}$ is moved out of the integration due to the fact that $\mathscr{E}_{S,i}$ and, thus, $V(\omega_S)$ decays exponentially with $|\omega_S|$; thus, $U_1(\omega)$ is essentially constant under the integration sign. For $|\omega - \omega_L|, |\omega - \omega_M| \gg v_{it}/(qR_0)$, the integral limits in equation (36) can be replaced by $\pm \infty$, and we have

$$\overline{U}_{1} \simeq \frac{1}{k_{\perp}^{2}} \left(\frac{\hat{C}}{|\mathscr{E}_{S}|^{2}} + \chi_{0} \right) \int_{-\infty}^{\infty} d\omega_{S} \omega_{S} \mathscr{E}_{S,i}$$
$$\simeq \frac{\pi^{3/2}}{2k_{\perp}^{2}} \left(\frac{\hat{C}}{|\mathscr{E}_{S}|^{2}} + \chi_{0} \right) k_{\parallel,S}^{2} v_{it}^{2}.$$
(38)

The value of I_{ω} at ω_M , $I_M(\omega_M)$, on the other hand, can be determined noting that for $|\omega - \omega_M| \ll |k_{\parallel,S}v_{it}|$, the lower and upper integral limits of equations (35) and (36), can be replaced by roughly, 0 and ∞ , and one has

$$\begin{split} U_0(\omega_M) &\simeq \frac{1}{k_\perp^2} \left(\frac{\hat{C}}{|\mathscr{E}_S|^2} + \chi_0 \right) \int_0^\infty d\omega_S \mathscr{E}_{S,i}, \\ &= \overline{U_1} / (k_{\parallel,S} v_{it}), \\ U_1(\omega_M) &\simeq \frac{1}{k_\perp^2} \left(\frac{\hat{C}}{|\mathscr{E}_S|^2} + \chi_0 \right) \int_0^\infty d\omega_S \omega_S \mathscr{E}_{S,i}. \\ &= \overline{U_1} / 2. \end{split}$$

 $I_M(\omega_M)$ can then be derived from equation (34), noting that $|U_0I_{\omega}/(U_1\partial_{\omega}I_{\omega})| \sim |(\omega_M - \omega_L)/(k_{\parallel,S}v_{it})| \gg 1$, and one has

$$I_{\omega} = \frac{2k_{\parallel,S} v_{it} \omega_M \gamma_L(\omega_M)}{\overline{U_1}} - \frac{1}{\overline{U_1}} \int_{\omega}^{\omega_M} \gamma_L(\omega) \partial_{\omega} \mathscr{E}_{\omega,R} d\omega.$$

The overall TAE intensity at saturation, can be derived by integrating the intensity over the fluctuation population zone, and we have

$$I_{S} \equiv \int_{\omega_{L}}^{\omega_{M}} I_{\omega} d\omega \simeq -\frac{\overline{\gamma_{L}}}{\overline{U_{1}}} \int_{\omega_{L}}^{\omega_{M}} (\omega - \omega_{L}) \partial_{\omega} \mathscr{E}_{\omega,R} d\omega$$
$$\simeq \frac{\overline{\gamma_{L}}}{\overline{U_{1}}} \omega_{T}^{3} \epsilon_{eff}^{2}, \tag{39}$$

with $\epsilon_{eff} \equiv 1 - \omega_M/\omega_L \sim O(\epsilon)$ following Ref. 18. In deriving equation (39), we replaced the TAE linear growth rate γ_L with its spectrum averaged value, $\gamma_L(\omega) \simeq \overline{\gamma_L}$, which is validated by the fact that, for burning plasma relevant parameter regimes, a broad TAE spectrum with comparable linear growth rate can be driven unstable [6,41]. In deriving the final expression of equation (39), $\partial_{\omega} \mathscr{E}_{\omega,R} \sim -2\omega$ is used. The contribution of I_M is of order $\gamma_L(\omega_M)k_{\parallel,S}v_{it}/((\omega_M - \omega_L)\overline{\gamma_L})$ smaller than the other term, and is neglected.

The saturation level of the magnetic fluctuations, can then be obtained, noting $|\delta B_r|^2 = |k_{\theta} \delta A_{\parallel}|^2 = |ck_{\theta} k_{\parallel}/(\omega k_r)|^2 I_S$,

$$|\delta B_r|^2 \simeq \frac{c^2 \epsilon^2 \epsilon_{eff}^2}{2\pi^{3/2}} \frac{\omega_T \overline{\gamma}_L k_r^2}{(\hat{C}/|\mathscr{E}_S|^2 + \chi_0) \Omega_{ci}^2 \rho_{it}^2}$$
(40)

with $|k_{\theta,T}/k_{r,T}| \simeq \epsilon$ for TAEs in the inertial layer assumed. For $b \leq 1$, one has

$$\hat{C}_0 \sim \chi_0 \sim \frac{c^2}{B_0^2} \tau k_r^2 k_\theta^2 b \tag{41}$$

and $|\mathscr{E}_S| \sim O(1)$, and thus,

$$\left|\frac{\delta B_r}{B_0}\right|^2 \sim \frac{\epsilon^4 \epsilon_{eff}^2}{2\tau \pi^{3/2}} \frac{\overline{\gamma}_L}{\omega_T} \frac{\omega_T^2 / \Omega_{ci}^2}{k_\theta^4 \rho_{it}^4}.$$
(42)

The saturation level, $\delta B_r/B_0$, is smaller than the prediction of Ref. 18 by $\epsilon(\omega/\Omega_{ci})/(k_{\theta}^2\rho_{it}^2)$ due to the enhanced coupling in the kinetic regime [30]. Noting that, for most unstable modes driven by EPs, one has typically, $k_{\theta}\rho_{d,E} \sim O(1)^*$, which gives $k_{\theta}^2\rho_{it}^2 \sim (T_i/T_E)/q^2$, with $\rho_{d,E} \sim (T_E/T_i)^{1/2}q\rho_{it}$ being the EP magnetic drift orbit width and T_E being the characteristic EP energy. Thus, the saturation level predicted in the present work applies as $T_i/(\epsilon T_E q^2) \gg \omega/\Omega_{ci}$; while the expression given by Ref. 18 can be used in the opposite limit. The saturation level given in equation (42), can then be simplified and yield the following scaling

$$\left|\frac{\delta B_r}{B_0}\right|^2 \sim \frac{m_i}{8\tau\pi^{3/2}e^2\mu_0} \frac{\overline{\gamma}_L}{\omega_T} \frac{T_E^2}{T_i^2} q^2 N_0^{-1} \epsilon^6 R_0^{-2} \sim 1.2 * 10^{15} A_m q^2 N_0^{-1} \epsilon^6 R_0^{-2} \frac{T_E^2}{T_i^2} \frac{\overline{\gamma}_L}{\omega_T},$$
(43)

with $A_m = m_i/m_p$ being the mass ratio of thermal ion to proton, and N_0 being the thermal plasma density. For typical burning plasmas parameters, the saturation level can be estimated as $|\delta B_r/B_0| \sim 10^{-4} - 10^{-3}$. In obtaining the above saturation level, ITER like parameters are used, i.e., $B_0 \sim 5$ Tesla, $T_E \sim 3.5$ MeV, $T_i \sim 10$ KeV, $R_0 \sim 6$ m, $N_0 \sim 10^{20} m^{-3}$, $q \sim 3$, $\epsilon \sim 1/6 - 1/3$ and $\overline{\gamma}_L/\omega_T \sim 10^{-2}$.

4.2. High- β limit: TAE saturation via coupling to KTAE

In high- β limit, the pump TAE decays into an ISW and a small scale LKTAE in the continuum. The resulting TAE saturation level, can be derived following the analysis of Ref. 27, where TAE decay into GAM and LKTAE is analyzed. For the simplicity of discussion, following the discussion of section 3.3.2, we assume Ω_S is weakly ion Landau damped. The equation for the feedback of Ω_0 and Ω_S to the unstable pump TAE Ω_1 , is derived as

$$\overline{\mathscr{E}}_1 \delta \phi_1 = i \frac{\omega_1}{b_1} \hat{\Lambda} (\Gamma_S - \Gamma_0) \delta \phi_0 \delta \phi_{S^*}.$$
(44)

^{*} Here, for simplicity of discussion while without loss of generality, well circulating EPs are assumed.

The three-wave nonlinear dynamic equations can then be derived from equations (26), (27) and (44) as

$$(\partial_t + \gamma_S)A_S = \hat{\alpha}_S A_0 A_{1^*},\tag{45}$$

$$(\partial_t + \gamma_0)A_0 = \hat{\alpha}_0 A_1 A_S, \tag{46}$$

$$(\partial_t - \gamma_1)A_1 = \hat{\alpha}_1 A_0 A_{S^*}, \tag{47}$$

with γ_1 being the linear growth rate of the linearly unstable pump TAE due to, e.g., EP drive, $\hat{\alpha}_S \equiv (\int \Phi_0 \Phi_{1*} dr)^{-1} \int dr \Phi_0 \Phi_{1*} \hat{\Lambda} \sigma_0 \sigma_1 / (\omega_0 \partial_{\omega_s} \bar{\mathscr{E}}_{S,R}), \quad \hat{\alpha}_0 \equiv \omega_0 \int dr |\Phi_0|^2 |\Phi_1|^2 dr \hat{\Lambda} (\Gamma_S - \Gamma_1) / (b_0 \partial_{\omega_0} \bar{\mathscr{E}}_{0,R})$ and $\hat{\alpha}_1 \equiv \omega_1 \int dr |\Phi_0|^2 |\Phi_1|^2 dr \hat{\Lambda} (\Gamma_S - \Gamma_0) / (b_1 \partial_{\omega_1} \bar{\mathscr{E}}_{1,R})$. The above coupled equations, describing the nonlinear evolution of the driven-dissipative system, may exhibit rich dynamics such as limit-cycle behaviors, period-doubling and route to chaos as possible indication of the existence of attractors [42]. In this work, focusing on TAE nonlinear saturation and related transport, the TAE saturation level can then be estimated from the fixed point solution, and one has

$$|A_1|^2 = \gamma_0 \gamma_S / (\hat{\alpha}_S \hat{\alpha}_0). \tag{48}$$

Note that, the present analysis, assuming ISW being weakly ion Landau damped, can be readily generalized to ISW heavily ion Landau damped parameter regime, by taking $\gamma_S \simeq v_{it}/(qR_0)$. The corresponding magnetic fluctuation amplitude, can then be estimated as

$$\left|\frac{\delta B_r}{B_0}\right|^2 \simeq \frac{c^2 k_\theta^2 k_{\parallel}^2}{\hat{\alpha}_S \hat{\alpha}_0 B_0^2} \frac{\gamma_0 \gamma_S}{\omega_1^2}.$$
(49)

The magnitudes of $\hat{\alpha}_S$ and $\hat{\alpha}_0$, can be estimated in the $b \leq 1$ limit, following the analysis of Ref. 27, and one obtains

$$\left|\frac{\delta B_r}{B_0}\right|^2 \simeq \frac{2\gamma_0 \gamma_S}{\omega_0 \omega_S} \frac{\epsilon^2 k_{\parallel,0}^2}{k_{\theta,1}^2} \tag{50}$$

$$\sim 6.5 * 10^{10} A_m \frac{\gamma_0 \gamma_S}{\omega_0 \omega_S} \epsilon^2 R_0^{-2} B_0^{-2} T_E.$$
(51)

The TAE saturation level in the high- β limit, can be estimated as $|\delta B_r/B_0| \sim 10^{-4}$ for typical ITER-like parameters, assuming $\gamma_0/\omega_0 \sim 10^{-2}$ and $\gamma_S/\omega_S \sim 1$.

The obtained TAE saturation level (and spectrum) given by equations (40) and (49) in both low- and high- β limit, can be applied to derive the ion heating rate from ion Compton scattering rate (nonlinear Landau damping) [26] and the EP transport coefficient [11] in the corresponding parameter regime. As an application, presented in Sec. 5 is an estimation of EP transport coefficient using quasilinear transport theory and assuming well circulating EPs with relatively small magnetic drift orbit width. The ion heating rate is not derived here, while interested readers may readily derive it following the procedure of Ref. 26, using the saturated TAE amplitude given in equations (40) and (49).

5. Consequences on EP transport

The EP transport coefficient, can be estimated from quasilinear transport theory [11]. For simplicity of discussion, well-circulating EPs with small drift orbit ($k_{\theta}\rho_{d,E} \leq 1$) is assumed, while a more general approach is presented in Refs. 43–45. Considering transport time scale is much longer than the characteristic EP transit time and spatial scale is much larger than resonant EP magnetic drift orbit width, the quasilinear equation for EP equilibrium distribution function evolution is [11]

$$\partial_t F_{0,E} = -\frac{c}{B_0} \sum_{\mathbf{k}=\mathbf{k}'+\mathbf{k}''} \hat{\mathbf{b}} \cdot \mathbf{k}'' \times \mathbf{k}' J_{k'} \delta L_{k'} \delta H_{k''}, \qquad (52)$$

with $\overline{(\cdots)}$ denoting bounce averaging, $\mathbf{k} = \mathbf{k}' + \mathbf{k}'' = k_Z \hat{\mathbf{r}}$ selecting phase space zonal structure [46] modulations in the radial direction, and δH being the linear EP response to \mathbf{k}'' , consistent with the quasilinear ordering. For well circulating EPs, δH_k can be derived by transforming into drift orbit center coordinates, and one obtains \sharp

$$\delta H_k = -\frac{e}{m} Q_k F_0 J_k \delta L_k \sum_{l,p} \frac{J_l(\lambda_k) J_p(\lambda_k) e^{-i(l-p)(\theta-\theta_{0r})}}{\omega_k - k_{\parallel} v_{\parallel} + l\omega_{tr}},$$
(53)

with $\hat{\lambda}_k = k_{\perp} \hat{v}_d / \omega_{tr}$ denoting finite drift orbit width effects, and $\theta_{0r} \equiv \tan^{-1}(k_r/k_\theta)$. Substituting equation (53) into equation (52), one then has,

$$\partial_t F_{0,E} = i \frac{c}{B_0} \frac{e}{m} k_\theta \frac{\partial}{\partial r} \left[J_k^2 |\delta L_k|^2 \sum_l J_l^2(\hat{\lambda}_k) \right] \\ \times \left(\frac{1}{\omega_k - k_{\parallel} v_{\parallel} + l\omega_{tr}} - \frac{1}{\omega_k^* - k_{\parallel} v_{\parallel} + l\omega_{tr}} \right) Q_k F_0 \right].$$

Noting that

$$\left(\frac{1}{\omega_k - k_{\parallel,k}v_{\parallel} + l\omega_{tr}} - \frac{1}{\omega_k^* - k_{\parallel,k}v_{\parallel} + l\omega_{tr}}\right) - 2i\pi\delta(\omega_k - k_{\parallel}v_{\parallel} + l\omega_{tr})$$

and that $\delta L_k \simeq (1 - k_{\parallel} v_{\parallel} / \omega_k) \delta \phi_k$, one then has

$$\partial_t N_{0,E} \simeq -\partial_r D_{Res} \partial_r N_{0,E},$$
(54)

with $N_{0,E}$ being the equilibrium EP density, and the resonant EP radial diffusion rate given as

$$D_{Res} \equiv \left\langle 2\pi \sum_{l} |\delta V_{Er,l}|^2 J_l^2(\hat{\lambda}_k) \delta(\omega - k_{\parallel} v_{\parallel} + l\omega_{tr}) \frac{F_0}{N_{0,E}} \right\rangle,$$
(55)

and $|\delta V_{Er,l}|^2 \equiv c^2 k_{\theta}^2 J_k^2 |\delta \phi_k|^2 l^2 \omega_{tr}^2 / (B_0^2 \omega_k^2)$ being the resonant EP radial electric-field drift velocity. For EPs with small magnetic drift orbits, $k_{\theta} \rho_{d,E} \lesssim 1$, $l = \pm 1$ transit harmonic resonances dominate, and the EP radial transport coefficient is very similar to that describing zero frequency zonal flow generation by EP driven TAEs [24] (equation (10) therein), with the underlying mechanism that zonal structures are linearly un-damped structures related to nonlinear equilibria. It is also straightforward to find out that, $J_l^2(\hat{\lambda}_k)\delta(\omega - k_{\parallel}v_{\parallel} + l\omega_{tr})$ is proportional to the linear growth rate of TAE, and this reflects the fundamental property that resonant particle transport and wave-particle power transfer (resonant excitation) are intimately related [6].

The circulating EP transport coefficient induced by the saturated TAE spectrum in the short wavelength $k_{\theta}^2 \rho_i^2 / \epsilon \gg \omega / \Omega_{ci}$ limit, can be derived by substituting

 $[\]sharp$ For the derivation of equation (53), interested readers may refer to Ref. 24 and references therein.

equations (40) or (49) into equation (55). Noting $|\delta\phi|^2 = \omega^2 \delta B_r^2 / (c^2 k_{\theta}^2 k_{\parallel}^2)$, one then obtains

$$D_{Res} \simeq \frac{1}{4} \frac{V_A}{k_{\parallel,0}} \left| \frac{\delta B_r}{B_0} \right|^2.$$
(56)

In deriving the EP diffusion rate, equation (56), resonant EP transit time, $\omega_{tr,Res}^{-1}$, is taken as the de-correlation time. Substituting equation (43) into (56), one then has, the scaling law for TAE induced EP diffusion rate in the low- β limit

$$D_{Res} \sim 1.3 * 10^{31} A_m^{1/2} \epsilon^6 q^3 N_0^{-3/2} R_0^{-1} \frac{T_E^2}{T_i^2} \frac{\overline{\gamma}_L}{\omega_T}.$$
(57)

For ITER-like parameters, the circulating EP diffusion rate can be estimated as $D_{Res} \sim 1-10^2 m^2/s$, for $\epsilon \sim 1/6-1/3$. Note that, this coefficient is valid for circulating particles in the lower- β limit, as ion induced scattering is the dominant mechanism for TAE nonlinear saturation. The corresponding result for the higher- β limit, meanwhile, can be obtained similarly from equation (56) with δB_r given by equation (49), and one has $D_{Res} \sim 1m^2/s$. For potential predictive applications, calibration using results from large scale simulations [47] and/or test particle simulations [48] is required, and this will be carried out in a future publication.

6. Conclusions and Discussions

In conclusion, the TAE saturation in the burning plasma related short wavelength limit $(k_{\theta}^2 \rho_i^2 / \epsilon \gg \omega / \Omega_{ci})$ is analyzed, using nonlinear gyrokinetic equation. In the low- β limit, with $\beta \ll \epsilon^2$, a TAE may decay into another TAE with lower frequency due to ion induced scattering. The nonlinear equation describing a test TAE nonlinear evolution due to interacting with a background TAE is derived, which is then generalized to including all the background TAEs that are strongly interacting with the test TAE for burning plasmas with most unstable TAEs characterized by typically $n \gtrsim 10$ [6–8,41]. It is shown that the damping of the generated ISW due to ion induced scattering plays a key role in the nonlinear decay process, and the spontaneous decay requires that the secondary generated TAEs have a lower frequency, leading to the downward TAE spectral transfer and finally saturation due to enhanced coupling to SAW continuum. The wave kinetic equation describing TAE spectral transfer is derived from the imaginary part of the nonlinear TAE equation, which is then solved for the nonlinear saturated spectrum. In the high- β limit, with $\beta \gg \epsilon^2$, the TAE may directely decay into a lower KTAE in the continuum, and the corresponding parametric dispersion relation as well as result TAE saturation level is also derived. The related EP transport coefficient is derived using quasilinear transport theory [11], assuming, as illustration, well circulating EPs with small drift orbits, that the transport time scale is slower than particle transit time, and that the corresponding spatial scale is longer than EP magnetic drift orbit.

For the processes discussed in this paper to occur and dominate over other mechanisms, several constraint on plasma parameters are required. First, $k_{\theta}^2 \rho_{it}^2 / \epsilon > \omega / \Omega_{ci}$ for the nonlinear coupling in the kinetic regime to dominate over that due to parallel ponderomotive force. Second, for the process discussed in Sec. 3.3.1 to occur, $\beta \ll \epsilon^2$ is required for the high frequency secondary SAW mode due to this nonlinear ion induced scattering process to be a gap TAE. This $\beta \ll \epsilon^2$ regime is also assumed for solving the wave-kinetic equation for the saturated TAE spectrum. Meanwhile,

for the process discussed in Sec. 3.3.2 to be dominant, $\beta \gg \epsilon^2$ is required for the high frequency sideband to be a LKTAE with the frequency lower than the lower accumulational point frequency of toroidicity induced gap.

As a final remark, the nonlinear ion induced scattering discussed here, has a cross-section comparable to other processes in the short wavelength $k_{\theta}^2 \rho_{it}^2 / \epsilon > \omega / \Omega_{ci}$ limit, e.g., ZFZS generation [22] and/or decaying into a GAM and a kinetic TAE (KTAE) [27]. Thus, the TAE saturation can be quite sensitive to the threshold condition of different channels; i.e., it depends on the considered plasma parameter regime and, typically, multiple nonlinear physics processes are responsible for it.

Acknowledgements

This work is supported by the National Key R&D Program of China under Grant No. 2017YFE0301900, the National Science Foundation of China under grant Nos. 11575157 and 11875233, EUROfusion Consortium under grant agreement No. 633053 and US DoE GRANTS.

References

- Tomabechi K, Gilleland J, Sokolov Y, Toschi R and Team I 1991 Nuclear Fusion 31 1135
- Kolesnichenko Y I 1967 At. Energ 23 289
- [3] Mikhailovskii A 1975 Zh. Eksp. Teor. Fiz 68 25
- [4] Rosenbluth M and Rutherford P 1975 Phys. Rev. Lett. 34 1428
- [5]Chen L 1994 Physics of Plasmas 1 1519-1522
- Chen L and Zonca F 2016 Review of Modern Physics 88 015008 [6]
- ITER Physics Expert Group on Energetic Particles Heating and Current Drive and ITER Physics [7]Basis Editors 1999 Nuclear Fusion 39 2471
- [8] Fasoli A, Gormenzano C, Berk H, Breizman B, Briguglio S, Darrow D, Gorelenkov N, Heidbrink W, Jaun A, Konovalov S, Nazikian R, Noterdaeme J M, Sharapov S, Shinohara K, Testa D, Tobita K, Todo Y, Vlad G and Zonca F 2007 Nuclear Fusion 47 S264
- [9] Ding R, Pitts R, Borodin D, Carpentier S, Ding F, Gong X, Guo H, Kirschner A, Kocan M, Li J, Luo G N, Mao H, Qian J, Stangeby P, Wampler W, Wang H and Wang W 2015 Nuclear Fusion 55 023013
- [10] Cheng C, Chen L and Chance M 1985 Ann. Phys. 161 21
- [11] Chen L 1999 Journal of Geophysical Research: Space Physics 104 2421–2427 ISSN 2156-2202
- Todo Y, Sato T, Watanabe K, Watanabe T and Horiuchi R 1995 Physics of Plasmas 2 2711-2716 [12]
- [13] Lang J, Fu G Y and Chen Y 2010 Physics of Plasmas 17 042309
- [14] Zhu J, Fu G and Ma Z 2013 Physics of Plasmas 20 072508
- [15] Briguglio S, Wang X, Zonca F, Vlad G, Fogaccia G, Di Troia C and Fusco V 2014 Physics of Plasmas 21 112301
- Zhu J, Ma Z and Fu G 2014 Nuclear Fusion 54 123020
- Spong D, Carreras B and Hedrick C 1994 Physics of plasmas 1 1503-1510 [17]
- [18] Hahm T S and Chen L 1995 Phys. Rev. Lett. 74(2) 266-269
- [19] Zonca F, Romanelli F, Vlad G and Kar C 1995 Phys. Rev. Lett. 74 698
- Chen L, Zonca F, Santoro R and Hu G 1998 Plasma physics and controlled fusion 40 1823 [20]
- [21]Todo Y, Berk H and Breizman B 2010 Nuclear Fusion 50 084016
- Chen L and Zonca F 2012 Phys. Rev. Lett. 109(14) 145002 [22]
- Qiu Z, Chen L and Zonca F 2013 Europhysics Letters 101 35001 [23]
- [24]Qiu Z, Chen L and Zonca F 2016 Physics of Plasmas (1994-present) 23 090702
- Qiu Z, Chen L and Zonca F 2017 Nuclear Fusion 57 056017 [25]
- Hahm T S 2015 Plasma Science and Technology 17 534 [26]
- Qiu Z, Chen L, Zonca F and Chen W 2018 Phys. Rev. Lett. 120 135001 [27]
- [28]Fisch N J and Rax J M 1992 Phys. Rev. Lett. 69(4) 612-615
- [29]Fisch N and Herrmann M 1994 Nuclear Fusion 34 1541
- Chen L and Zonca F 2011 Europhysics Letters 96 35001 [30]
- [31]Frieman E A and Chen L 1982 Physics of Fluids 25 502-508
- [32] Zonca F and Chen L 1996 Physics of Plasmas 3 323-343

- [33] Chen L and Zonca F 1995 Physica Scripta 1995 81
- [34] Connor J, Hastie R and Taylor J 1978 Phys. Rev. Lett. 40 396
- [35] Qiu Z, Chen L and Zonca F 2016 Nuclear Fusion 56 106013
- [36] Fu G Y and Van Dam J W 1989 Physics of Fluids B 1 1949–1952
- [37] Zonca F and Chen L 1993 Physics of Fluids B: Plasma Physics 5 3668-3690
- [38] Qiu Z, Chen L and Zonca F 2014 JPS Conference Proceedings 1 015007
- [39] Zonca F and Chen L 2014 Physics of Plasmas **21** 072121
- [40] Chen L and Zonca F 2007 Nuclear Fusion 47 S727
- [41] Wang T, Qiu Z, Zonca F, Briguglio S, Fogaccia G, Vlad G and Wang X 2018 Physics of Plasmas 25 062509
- [42] Russell D A, Hanson J D and Ott E 1980 Phys. Rev. Lett. 45(14) 1175-1178
- [43] Falessi M V and Zonca F 2018 Physics of Plasmas 25 032306
- [44] Chen L and Zonca F 2018 "Physics of alfvén waves and energetic particles", "Springer Monograph" in preparation
- [45] Falessi M and Zonca F 2018 "Transport theory of phase space zonal structures", submitted to Physics of Plasmas
- [46] Zonca F, Chen L, Briguglio S, Fogaccia G, Vlad G and Wang X 2015 New Journal of Physics 17 013052
- [47] Zhang W, Lin Z and Chen L 2008 Phys. Rev. Lett. 101 095001
- [48] Feng Z, Qiu Z and Sheng Z 2013 Physics of Plasmas (1994-present) 20 122309