Cooperation for Public Goods Driven by Noise

Jeroen Bruggeman, Rudolf Sprik, Rick Quax*
August 13, 2022

Abstract

Cooperation for public goods poses a dilemma, where individuals are tempted to free ride on others' contributions. Classic solutions involve costly feedback mechanisms with rewards and punishments, but there are important collective actions based on simple and cheap cues only, for example unplanned protests and revolts, as well as cooperation in other species. This is explained by an Ising model with asymmetric spin values representing defection and cooperation, and the assumption that when people share a goal in an uncertain situation, they tend to conform to their local majority. Then a critical level of noise, such as rumors that cause misunderstandings about the situation or provocations by opponents, causes the onset of collective action. The model thereby provides a parsimonious explanation without recourse to accurate monitoring, high network connectivity, reliable transmission of information, advanced cognition with memory, pro-social norms, incentives or leaders. It can incorporate leaders, though, and can express incentives and norms in terms of (local) fields to show that additional mechanisms are necessary when noise is below the critical level.

People may want to realize or preserve public goods, for example democracy and clean air, but because contributors are disadvantaged in the face of free riders, there is a dilemma [1, 2, 3, 4, 5]. Solutions offered by the literature are more expensive than the contributions to the public good due

^{*}Jeroen Bruggeman: Department of Sociology, University of Amsterdam, Nieuwe Achtergracht 166, 1018 WV Amsterdam, Netherlands. Corresponding author: j.p.bruggeman@uva.nl. Rudolf Sprik: van der Waals-Zeeman Institute, Institute of Physics, University of Amsterdam, Science Park 904, 1098 XH Amsterdam, Netherlands. Rick Quax: Informatics Institute, Faculty of Science, University of Amsterdam, Science Park 904, 1098 XH Amsterdam, Netherlands.

to costly feedback mechanisms, in particular individual rewards and punishments, called selective incentives [4]. But there are important collective actions where the costs hardly exceed the contributions, for example unplanned protests and revolts [6, 7, 8], spontaneous help at disasters and street fights. Moreover, there are species lacking human cognition that produce collective goods nevertheless, for example buffalo herd bulls who chase a lion together [9]. Therefore a general question is how cooperation for public goods can be achieved by simple communication only, for example visual signals. We adapt an Ising model [10, 11, 12, 13, 14] to answer it, and show that cooperation can break out "by accident." This offers a new perspective on collective action, which also makes possible to investigate under what conditions additional mechanisms are necessary.

Costly feedback is widely applied in often repeated situations, for example to assure that citizens pay taxes. To deliver effective—not just selective—incentives may often be taken for granted, but in groups larger than two this readily becomes more difficult than it seems, and a (second order) dilemma of its own: Individuals have to be monitored [15] and their behavior compared to norms about (in)appropriate behavior [16], they have to be socialized in these norms in the first place [17], and for reputations [18] to be shared and acted upon, gossip has to be transmitted reliably [19], which requires a well-connected network [20]. Finally, some individuals should be capable and willing to deliver the right incentives [16], and have the resources to do so. It may take a long (evolutionary) time to develop the full package, while urgent problems are left unsolved.

Our focus is on cooperation for public goods when costly feedback provisions are unavailable, and information about the consequences of collective action is incomplete at best. When people in such uncertain situations have a shared goal, or believe they have, they tend defect or cooperate following their local majority [21, 22]. Conformism is a heuristic that is widespread among humans [23], and becomes stronger under uncertainty, fear and when people identify more strongly with a group or its goal(s) [24]. Among protesters, for example, it can be observed by them showing the same symbols and shouting synchronously [25]. In all likelihood it is partly genetic because it is also found in other species. For our model, conformism is the main behavioral assumption.

One might think that people in dire situations, for example a dictatorship, are extra motivated to self-organize into collective action. Without costly mechanisms, however, this is not the case, as Alexis de Tocqeville [26] famously noticed. He argued that protests break out, in contrast, when oppression slightly weakens and some people get the idea that they might change the status quo, later corroborated by historical research [27, 28]. To explain this observation, social turmoil at conflicts, disasters and weakening oppression is quantified in terms of noise in individuals' information about the situation. Noise consists of false, ambiguous, contradictory, exaggerated or irrelevant information, for example in rumors, provocations or physical movement. It causes both uncertainty what to do and a sense of urgency, which show up in "trembling hands" [29] that sometimes result in someone accidentally behaving in a non-conform way. Noise is different from a systematic and enduring bias, for example the ideology of an autocratic regime. An example of noise is the self-immolation of a street vendor in December 2010, which (together with other noise) set off the Tunesian revolution. Other examples are the revolutions in East Germany [6] and Romania in 1989 and in Egypt and Syria in 2011 [30]. They did not break out when citizens found themselves in a bad situation, which they were already for quite some time, but when noise—mainly rumors from other countries—made them believe that they could change it [6, 30]. Finally, because oppressors tend to remove opposition leaders, the explanation should not depend on leadership but incorporate it if present.

Model

In the proposed model, individuals have two behavioral options, defect (D) and cooperate (C), 0 < D < C, and all defect at the start. The average degree of cooperation among n individuals is described by an order parameter, $M = 1/n \sum_{i=1}^{n} S_i$, where the behavioral variable S_i can take the value $S_i = C$ or $S_i = -D$. Evolutionary game theory analyzes costs and benefits, but (long) before there are benefits, individuals have to decide to cooperate or defect. Under uncertainty, and with unknown actions by opponents that may affect costs and benefits, individuals can't estimate their payoffs accurately. After all, conflicts also have losers, often to their own surprise. In these situations individuals huddle and conform to others.

To model this behavior, we minimize a Hamiltonian [31]. It expresses both conformism and expected payoffs together as biased conformism, with a bias $S_0 = (C - D)/2$ elaborated below. We assume that people are aware of this bias, at least qualitatively, and perceive some collective actions as more promising than others. In the literature, a public good is often defined as the sum total of contributions multiplied by a synergy factor $k \geq 1$ [5]. Everyone gets a 1/n share of the public good, and for cooperators their share is diminished by their contribution. Translated to our model, a defector's payoff (without opponents' unexpected counteractions) equals aC(M + D) for some $a \geq 1$ that scales with, or is equivalent to, the synergy factor. With

the bias incorporated, $P_D = (S_0 + aC)(M + D)$, and a cooperator's payoff equals $P_C = P_D - C(C + D)$. The reason for this particular cost term is to assure that if there is no bias, and $S_0 = 0$ and a = 1, the payoff when everybody cooperates is the same as when everybody defects. The direct relation between payoffs and order parameter M is much simpler than the series of intermediate matrix operations in another, symmetric, Ising model of cooperation that was published recently [32, 33].

We now introduce the Hamiltonian by an example without noise. Say two people want to move a heavy table that a single person can only budge; let D = 1/2 and C = 1. The two individuals expect to be dissatisfied when leaving the table where it is, satisfied when the table is easily moved through a concerted effort, but are tempted to free ride while the other budges. When they simultaneously try to maximize their satisfaction while paying attention to, and communicating with, each another, they will collectively minimize the Hamiltonian $H = -S_iS_j$. By representing values of H as altitudes in a landscape, illustrated qualitatively in Fig. 1(a), the road from initial defection (H = -1/4) to full cooperation (H = -1) is hindered by a hill in between (H = 1/2). Their challenge is to get over it collectively.

If there are n > 2 individuals who want to realize a public good, and each of them pays attention to others close by in space or socially, the same landscape argument applies. The group of people who take an interest in the public good is modeled as a connected network with weighted asymmetric ties A_{ij} denoting i paying attention to j. Consistent with models of social influence that yield good experimental predictions [34], the adjacency matrix is row-normalized, yielding cell values $a_{ij} = A_{ij} / \sum_j A_{ij}$, hence $\sum_j a_{ij} = 1$. These considerations are expressed in the conventional Ising model [10, 11, 12, 13, 14],

$$H = -\sum_{i \neq j}^{n} a_{ij} S_i S_j, \tag{1}$$

which has two novelties: the two possible values of S_i are asymmetric, to express the asymmetry of defection versus cooperation, and the adjacency matrix is row-normalized.

Individuals are not deterministic conformist but stochastic, and there is a chance that they change their behavior in a non-conformist way, even if this increases H. This chance increases with the amount of noise, T, or temperature in the original model. At any given level of noise, the chance to change behavior varies randomly across individuals, which expresses heterogeneity among them.

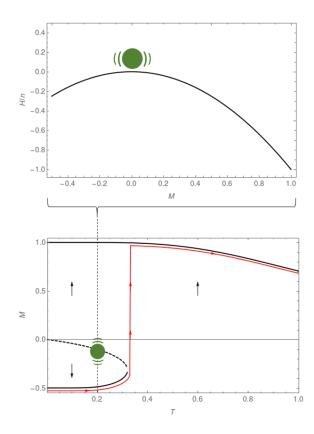
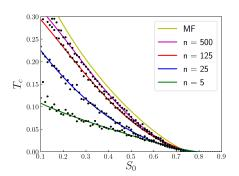


Figure 1: Cooperation for public goods. (a) Mean expected dissatisfaction H/n and level of cooperation M. When all defect, H/n is at a local minimum (left), but to proceed to the global minimum where all cooperate (right), participants are hindered by a hill. (b) Mean field analysis with $S = \{1, -1/2\}$ shows two stable states below T_c , one with mostly cooperators (top) and another with mostly defectors (bottom). A metastable state in between (dotted line) corresponds to the hill top in Fig. 1(a). Above T_c only one state remains, where with increasing noise, cooperators are joined by increasing numbers of defectors.



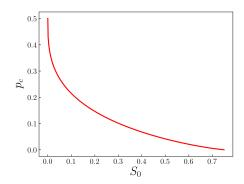


Figure 2: Consequences of shifting S_0 . (a) Numerical simulations on four networks ($n = 5; 25; 125; 500; \Delta = 0.75$) with density = 0.8, and a comparison to the mean field analysis. With increasing S_0 , less noise is necessary to turn defectors into cooperators. Also for smaller networks less noise is necessary. (b) The proportion of defectors p_c at T_c decreases with increasing S_0 .

Results

The general result is that at low noise, cooperation does not get off the ground, but it does emerge at a critical noise level T_c . This pattern is illustrated by the red line in Fig. 1(b). If noise keeps increasing way beyond T_c , cooperators co-exist with increasing numbers of defectors (Fig. 1b), until the two behaviors become equally frequent. High levels of noise can be caused by a regime that inundates the public with ever new false information [8] or provocations. If in actuality cooperation then collapses completely is an issue for further study. Otherwise collective action ends when the public good is achieved, the participants run out of steam, or others intervene.

Rewriting the asymmetric Ising model in a symmetric form enables a direct comparison with results in the literature for symmetric models, and makes possible to accommodate other behavioral (i.e. spin) values than the ones chosen for the examples. The asymmetric model with values $S = \{C, -D\}$ can be reformulated as a symmetric model with an offset, or bias, $S_0 = (C - D)/2$ and an increment $\Delta = (C + D)/2$:

$$S = \{C, -D\} \to \{S_0 + \Delta, S_0 - \Delta\}$$
 (2)

Accordingly, the values chosen in the examples, $S = \{1, -1/2\}$, imply $\Delta = 0.75$ and $S_0 = 0.25$.

Substitution of S_0 and \hat{S}_i choosen from $\{\Delta, -\Delta\}$ in H yields:

$$H = -\sum_{ij} a_{ij} (S_0 + \hat{S}_i)(S_0 + \hat{S}_j).$$
(3)

Expanding H in orders of S_0 yields:

$$H = -\sum_{ij} a_{ij} \hat{S}_i \hat{S}_j - S_0 \left(\sum_{ij} a_{ij} \hat{S}_i + \sum_{ij} a_{ij} \hat{S}_j \right) - S_0^2 \sum_{ij} a_{ij}.$$
 (4)

The first term in the expansion $H_{sym} = -\sum_{ij} a_{ij} \hat{S}_i \hat{S}_j$ is a symmetric model with the same adjacency matrix as the original asymmetric model. The second term $H_{loc} = -S_0(\sum_{ij} a_{ij} \hat{S}_i + \sum_{ij} a_{ij} \hat{S}_j)$ is proportional to S_0 and can be interpreted as a local field that modifies H_{sym} . The contribution of this local field can be expressed in terms of row and column sums of a_{ij} as:

$$H_{loc} = -S_0 \sum_{i} \left(\sum_{j} a_{ij} + \sum_{j} a_{ji} \right) \hat{S}_i.$$
 (5)

For row-normalized adjacency matrices, with $\sum_{j} a_{ij} = 1$ for all rows i, H_{loc} becomes:

$$H_{loc}^{row} = -S_0 \sum_{i} \left(\sum_{j} a_{ij} \right) \hat{S}_i - S_0 \sum_{i} \hat{S}_i, \tag{6}$$

where the first term is a local field varying for each \hat{S}_i , and the second term is a homogeneous external field independent of a_{ij} . The third term in the expansion of H is independent of the values of \hat{S} and is a constant depending on a_{ij} only. Hence it does not play a role in the minimization of H. For a connected network with row-normalization, the last expression can be further simplified to:

$$H_{loc}^{row} = -2S_0 \sum_{i} \hat{S}_i. \tag{7}$$

The asymmetry in S is then equivalent to a symmetric system with an external field $2S_0$.

The expected value of M as function of T can be obtained by the mean field (MF) approximation [31], based on the assumption of very large network size. The interaction energy is approximated by the energy of one spin in the mean field of its neighbors, $M = \langle S \rangle$. The value for M can now be expressed in closed form in terms of the probabilities given by the exponential of the Hamiltonian energy and T as:

$$M = \frac{(S_0 - \Delta)e^{\frac{(S_0 - \Delta)M}{T}} + (S_0 + \Delta)e^{\frac{(S_0 + \Delta)M}{T}}}{e^{\frac{(S_0 - \Delta)M}{T}} + e^{\frac{(S_0 + \Delta)M}{T}}}.$$
 (8)

This reduces to an implicit relation,

$$\frac{M}{\Delta} = \frac{S_0}{\Delta} + \tanh\left(\frac{\Delta^2}{T}\frac{M}{\Delta}\right),\tag{9}$$

where only dimensionless ratios of M, S_0 and T with Δ remain in the expression. The mean degree $\langle k \rangle$, defined for binary ties, does not occur in it because the adjacency matrix is row-normalized and the mean weighted outdegree $\langle k_w \rangle = 1$.

By analyzing the intersection of the line defined by $M/\Delta - S_0/\Delta$ and the tanh term on the right hand side of Eq. 9, the possible values for M at a given T can be found. For $T > T_c$ there is one stable 'high noise' solution and for $T < T_c$ there are two stable solutions and one unstable solution. At $T = T_c$ the two stable solutions merge and the intersecting line coincides with the tangent line touching the tanh function (Fig. 1b). At that point a closed relation for T_c in terms of S_0 and Δ can be found as:

$$\frac{S_0}{\Delta} = \frac{\sqrt{\frac{\gamma - 1}{\gamma + 1}} (\gamma + 1)\gamma - \cosh^{-1}(\gamma)}{\gamma^2},\tag{10}$$

where $\gamma = \sqrt{\frac{\Delta^2}{T_c}}$. Eq. 10 is used in the mean field result plotted in Fig. 2(a). It shows that if S_0 increases while keeping Δ constant, less agitation, or noise, is required to motivate defectors to cooperate. The same tendency holds for decreasing n (Fig. 2a), shown by numerical simulations with the Glauber algorithm [31]. When Δ decreases to $\Delta = S_0$, defection loses all appeal.

From the MF approximation follows the proportion of defectors p_c and cooperators $1 - p_c$ at given S_0 and pertaining T_c , after a time long enough for the system to settle down (or a great many sweeps of the algorithm in a numerical approach). The proportion of cooperators $1 - p_c$ is called *critical mass* in the literature [35], and can be inferred from the value of M_c at the phase transition:

$$M_c = p_c(S_0 - \Delta) + (1 - p_c)(S_0 + \Delta). \tag{11}$$

The MF analysis of T_c yields:

$$\frac{M_c}{\Delta} = \frac{-\cosh^{-1}(\gamma)}{\gamma^2}.$$
 (12)

Note that the \cosh^{-1} function in eq. 12 only gives a result when $\gamma > 1$, and sets a limit to T_c for given Δ . For the choice $\Delta = 0.75$, the maximum value of $T_c = \Delta^2 = 0.565$. Solving for p_c yields:

$$p_c = \frac{1}{2} - \frac{S_0}{2\Delta} + \frac{1}{2} \frac{\cosh^{-1}(\gamma)}{\gamma^2},\tag{13}$$

used for Fig. 2(b). It shows that the proportion of defectors p_c at T_c decreases with increasing S_0 . In contrast to critical mass theory, however, the Ising model has no assumptions about initiative takers or leaders who win over the rest [35], rational decision making [35] or learning [36]. Leaders can be incorporated in the model, though. When they are conceptualized as early cooperators who receive much attention, i.e. the nodes with the highest indegree, simulations point out that they can win over the defectors at lower T_c than cooperators with low indegree can.

Finally, the selective incentives and pro-social norms left out at the beginning can be incorporated by expressing them as (local) fields, which foster cooperation when $T < T_c$:

$$H = -\sum_{i,j=1}^{n} a_{ij} S_i S_j - \sum_{i} h_i S_i.$$
 (14)

These local fields also indicate the additional costs of cooperation over and above the contributions.

Conclusion

People tend to attribute big changes in history to big historical figures, but the presented Ising model shows that ordinary citizens without additional cooperative mechanisms can change the course of history as well. The model provides the most parsimonious explanation to date, as no pro-social institutions, continual monitoring, high connectivity, reliable transmission, sophisticated cognition, long-term memory, selective incentives, peer pressure, charismatic leaders or mutual trust are assumed. Because the model's assumptions on cognition and information are general, it might also apply to other species. We do not question, however, that during mobilization and protests, symbols, practices, norms and some level of organization are developed and used [7, 28] that foster identification with the group or its goals [7, 30] and enhance group resilience [8]. Yet these factors do not answer our research question, and do not explain how the dilemma of collective action is solved.

The simple Ising model can be a baseline for more complicated situations. Leaders can be incorporated as early cooperators with high indegree without affecting the parsimony of the model. At the price of decreasing parsimony, selective incentives and norms can be expressed as (local) fields, a notion that in this application coincides with fields in sociology [37]. Another case in point is changing S_0 , as a result of protesters' moral anger, preparatory organizing [28] or opponents' counter acting. Shifting S_0 has consequences for

the critical mass and the tipping point, detailed out above (Fig. 2). Further elaborations of the model may feature local variation of noise, conformism or topology.

Acknowledgement

Thank you to Raheel Dhattiwala, Don Weenink, and Alex van Venrooij for comments.

Author contributions

JB wrote the paper; made the asymmetric Ising model and its application. RS related it to the symmetric model; RQ did the mean field analysis.

Competing interests

The authors declare no competing interests

References

- [1] Gavrilets S (2015) Collective action problem in heterogeneous groups. Philosophical Transactions of the Royal Society B 370:20150016.
- [2] Hardin G (1968) The tragedy of the commons. Science 162:1243–1248.
- [3] Ostrom E (2009) A general framework for analyzing sustainability of social-ecological systems. *Science* 325:419–422.
- [4] Olson M (1965) The Logic of Collective Action: Public Goods and the Theory of Groups. (Harvard University Press, Harvard, Mass).
- [5] Perc M, et al. (2017) Statistical physics of human cooperation. *Physics Reports* 687:1–51.
- [6] Lohmann S (1994) The dynamics of informational cascades: the Monday demonstrations in Leipzig, East Germany, 1989–91. World Politics 47:42–101.
- [7] Tilly C (2002) Stories, Identities, and Political Change. (Rowman and Littlefield, Lanham).
- [8] Tufekci Z (2017) Twitter and Tear Gas: The Power and Fragility of Networked Protest. (Yale University Press, New Haven).

- [9] Estes R (1991) The Behavior Guide to African Mammals. (University of California Press Berkeley, London, UK).
- [10] Castellano C, Fortunato S, Loreto V (2009) Statistical physics of social dynamics. *Reviews of Modern Physics* 81:591.
- [11] Dorogovtsev SN, Goltsev AV, Mendes JF (2008) Critical phenomena in complex networks. *Reviews of Modern Physics* 80:1275.
- [12] Stauffer D, Solomon S (2007) Ising, Schelling and self-organising segregation. European Physical Journal B 57:473–479.
- [13] Galam S, Gefen Y, Shapir Y (1982) Sociophysics: A new approach of sociological collective behaviour: mean-behaviour description of a strike. *Journal of Mathematical Sociology* 9(1):1–13.
- [14] Weidlich W (1971) The statistical description of polarization phenomena in society. British Journal of Mathematical and Statistical Psychology 24:251–266.
- [15] Rustagi D, Engel S, Kosfeld M (2010) Conditional cooperation and costly monitoring explain success in forest commons management. Science 330:961–965.
- [16] Fehr E, Fischbacher U (2003) The nature of human altruism. Nature 425:785.
- [17] Gavrilets S, Richerson PJ (2017) Collective action and the evolution of social norm internalization. *Proceedings of the National Academy of Sciences* 114:6068–6073.
- [18] Nowak MA, Sigmund K (2005) Evolution of indirect reciprocity. Nature 437:1291-1298.
- [19] Panchanathan K, Boyd R (2004) Indirect reciprocity can stabilize cooperation without the second-order free rider problem. *Nature* 432:499–502.
- [20] Barabási AL (2016) Network Science. (Cambridge University Press, Cambridge, UK).
- [21] Wu JJ, Li C, Zhang BY, Cressman R, Tao Y (2014) The role of institutional incentives and the exemplar in promoting cooperation. *Scientific Reports* 4:6421.

- [22] Van den Berg P, Wenseleers T (2018) Uncertainty about social interactions leads to the evolution of social heuristics. *Nature Communications* 9: 2151.
- [23] Boyd R (2018) A Different Kind of Animal: How Culture Transformed our Species. (Princeton University Press, Princeton, NJ).
- [24] Akerlof G, Kranton R (2005) Identity and the economics of organizations. *Journal of Economic Perspectives* 19:9–32.
- [25] McNeill, WH (1995) Keeping Together in Time: Dance and Drill in Human History. (Harvard University Press, Cambridge, Mass).
- [26] de Tocqueville A (1856) L'ancien régime et la révolution. (Michel Lévy Frères, Paris).
- [27] Skocpol T (1979) States and social revolutions: A comparative analysis of France, Russia and China. (Cambridge University Press, Cambridge, UK).
- [28] Goldstone JA (2001) Toward a fourth generation of revolutionary theory. Annual Review of Political Science 4:139–187.
- [29] Dion D, Axelrod R (1988) The further evolution of cooperation. *Science* 242:1385–1390.
- [30] Hussain MM, Howard PN (2013) What best explains successful protest cascades? ICTs and the fuzzy causes of the Arab Spring. *International Studies Review* 15:48–66.
- [31] Barrat A, Barthelemy M, Vespignani A (2008) Dynamical Processes on Complex Networks. (Cambridge University Press, New York).
- [32] Adami C, Hintze A (2018) Thermodynamics of evolutionary games *Physical Review E* 97: 062136.
- [33] Sarkar S, Benjamin C (2018) Triggers for cooperative behavior in the thermodynamic limit: a case study in Public goods game. https://arxiv.org/abs/1804.06465.
- [34] Friedkin NE, Johnsen EC (2011) Social Influence Network Theory: A Sociological Examination of Small Group Dynamics. (Cambridge University Press, Cambridge, MA).

- [35] Marwell G, Oliver P (1993) The Critical Mass in Collective Action. (Cambridge University Press, Cambridge, MA).
- [36] Macy MW (1991) Chains of cooperation: Threshold effects in collective action. *American Sociological Review* 56:730–747.
- [37] Bourdieu P, Wacquant LJ (1992) An Invitation to Reflexive Sociology. (University of Chicago Press, Chicago).