Hybrid magnetized stars within the Field Correlator Method

Mariani M.^{1,3}, Orsaria M.G.^{1,3}, Ranea-Sandoval I.F.^{1,3} & Guilera O.M.^{2,4,5}

¹ Grupo de Gravitación, Astrofísica y Cosmología, Facultad de Ciencias Astronómicas y Geofísicas,

- Universidad Nacional de La Plata, Paseo del Bosque S/N (1900), La Plata, Argentina.
- ² Facultad de Ciencias Astronómicas y Geofísicas, Universidad Nacional de La Plata, Paseo del Bosque S/N (1900), La Plata, Argentina.
- ³ CONICET, Godoy Cruz 2290, 1425, Buenos Aires, Argentina.
- ⁴ Instituto de Astrofísica de La Plata, CONICET, Argentina.
- ⁵ Instituto de Astrofísica, Pontificia Universidad Católica de Chile, Santiago, Chile.

Contact / mmariani@fcaglp.unlp.edu.ar

Resumen / Presentamos resultados preliminares del estudio de los efectos de campos magnéticos intensos en estrellas híbridas. Para la descripción de la fase hadrónica, utilizamos la aproximación de campo medio relativista. Para la materia de quarks, empleamos el formalismo del Field Correlator Method. Construida la ecuación de estado, discutimos la anisotropía de las presiones debido a la presencia del campo magnético. Finalmente, calculamos la estructura de las estrellas compactas utilizando las ecuaciones de estado híbridas magnetizadas y sus modos de oscilación relacionados con la emisión de ondas gravitacionales.

Abstract / We present preliminary results of the study of intense magnetic fields effects on hybrid stars. For the description of the hadronic phase, we use the relativistic mean field approximation. For the quark matter phase, we employ the Field Correlator Method formalism. Once the the equation of state is built, we discuss the pressure anisotropy due the presence of the strong magnetic field. Finally, we calculate the structure of the compact stars using magnetized hybrid equations of state and their oscillation modes related with the emission of gravitational waves.

Keywords / stars: magnetars — asteroseismology — equation of state

1. Introduction

Neutron stars (NSs) or hybrid stars (HSs) are extremely compact ($M \sim 1.4 \, M_{\odot}, R \sim 10 \, \text{km}$) remnants of highmass stars. In their inner cores, matter is compressed to densities larger than $10^{15} \, \text{g/cm}^3$ so new exotic particles like mesons, hyperons and/or deconfined quarks could appear. The discovery of the 2 M_{\odot} pulsars PSR J1614-2230 Demorest et al. (2010) and PSR J0348-0432 Antoniadis & et al. (2013) has imposed restrictions to the equation of state (EoS) needed to describe matter inside compact objects and has forced astrophysics to rethink the internal composition of NSs.

On the other hand, it is well known that at the surface of NSs there exist magnetic fields (MFs) of the order of 10^{11-13} Gauss (the "classical pulsars"). However, there is evidence of NSs with ultra strong MFs, called "magnetars", in which the surface MF could be higher than 10^{14-15} G.

In addition, the recent direct detections of gravitational waves (GWs) have made GW astronomy become highly relevant. In this way, it is known that the NS oscillation modes are directly related to its interior composition (Vásquez Flores & Lugones, 2014). In particular, non-radial oscillation modes may emit GWs. For this reason, the study of non-radial pulsations and their associated GW emission could shed some light on the behavior of matter inside NSs.

2. Hybrid EoS and phase transition

We model cold HSs using a hybrid-magnetized EOS by combining the magnetized BPS EoS for the crust (Lai & Shapiro, 1991), the magnetic non-linear relativistic mean field model (Rabhi et al., 2009) for the outer hadronic core and a magnetized version of the Field Correlator Method (FCM) EoS of quark matter for the inner core (Simonov & Trusov, 2007; Strickland et al., 2012). We consider a chemical potential, μ_b , dependent magnetic field in the z-direction given by (Dexheimer et al., 2012):

$$B(\mu_b) = B_{\text{surface}} + B_{\text{center}} [1 - e^{\beta \frac{(\mu_b - m_n)^{\alpha}}{m_n}}]$$
(1)

where $\alpha = 2.5$, $\beta = -4.08 \ 10^{-4}$ are fixed parameters and m_n is the nucleon mass.

The FCM quark model is characterized by two parameters: the gluon condensate, G_2 , and the large distance static $\bar{q}q$ potential, V_1 .

As we are studying cold hybrid stars, the only leptons present in neutron star matter in chemical equilibrium are electrons and muons.

To build the phase transition between hadronic and quark matter, we use the Maxwell construction in which no mixed phase exists and there is a sharp discontinuity. Electric charge is conserved locally and β -equilibrium condition, which establishes equilibrium among weak interaction processes, is also taken into account.

We study two different MF configurations (consis-

tent with a "classical pulsar", A1 and B1 cases, and with a "magnetar", A2 and B2 cases) and two sets of the FCM parameters. Details of the parameter values for each case are given in Table 1.

Considering these conditions, it is possible to construct hybrid EoS which determine the particle population of magnetized HSs, as shown in Fig. 1. It can be seen that the MF shifts the phase transition to high densities. This is more noticeable by comparing B1 and B2 cases in which a Δ^- appears in the hadronic phase as the phase transition to quark matter occurs later. The strong MF also increases the electron population in the quark phase.

One of the strong MF effects is to produce an anisotropy on the pressure, related to its axial direction (Menezes et al., 2015, 2018):

$$P_{\parallel} = P_{matter} - \epsilon_{matter} - \frac{B^2}{2} \,, \tag{2}$$

$$P_{\perp} = P_{matter} - \epsilon_{matter} + \frac{B^2}{2} - \mathcal{M}B, \qquad (3)$$

where $\mathcal{M} = -\frac{\partial\Omega}{\partial B}$ (Ω is the Grand canonical potential) is the matter magnetization and ϵ_{matter} is the matter energy density. As we will explain in detail later, we have considered an average of the pressure tensor components to obtain the total pressure of the system.

Table 1: Parameters values and labels for each studied case.

Case	B_{surface}	B_{center}	V_1	G_2
	[Gauss]	[Gauss]	[MeV]	$[GeV^4]$
A1	$1.0 10^{13}$	$1.0 10^{15}$	15	0.006
A2	$1.0 10^{15}$	$5.0 \ 10^{18}$	15	0.006
B1	$1.0 10^{13}$	$1.0 10^{15}$	20	0.006
B2	$1.0 10^{15}$	$5.0 10^{18}$	20	0.006

In the top panel of Fig. 2, we show the resulting hybrid EoS for the four cases considered.

3. Hybrid star structure

Once the hybrid EoS is obtained, we construct the family of stationary stellar configurations. The Tolman-Oppenheimer-Volkoff (TOV) equations are the relativistic structure equations of hydrostatic equilibrium and mass conservation for a spherically symmetric spacetime. These equations determine the mass-radius relationship for each family of stars.

In our case, the MF breaks the spherical symmetry. Including the breaking of the spherical symmetry in a consistent way would lead to 2D calculations. To avoid this complication, we have considered the total pressure as the average of the pressure contributions in different directions, maintaining in this way the isotropy of the system (Dexheimer et al., 2012). With this choice, we are able to use TOV equations without any change and study the effect on the M-R relationships for magnetized HS. We present our results in Fig.2.

In addition, we study stellar polar pulsations within the relativistic Cowling approximation (Vásquez Flores

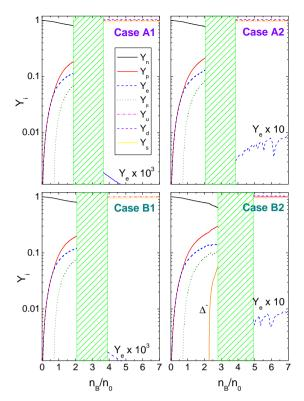


Figure 1: Particle populations as a function of baryon number density in nuclear density units $(n_0 = 0.16 \text{ fm}^{-3})$. The left region of each panel corresponds to the hadronic phase and the right one shows the quark phase population. The green area represents the jump in the density corresponding to the phase transition.

& Lugones, 2014; Sotani et al., 2011; Ranea-Sandoval et al., 2018) where metric perturbations are neglected. In Fig. 3 we present the frequencies of the fundamental (f) and first pressure (p_1) modes as a function of the stellar mass. The four cases show non distinguishable frequencies. As the frequency calculations are possible only for the -purely hadronic- stable stars, because the appearance of quark matter immediately destabilizes the star, and as the MF increases for higher densities, these results are consequence of the negligible effect of the low MF in the hadronic phase.

4. Conclusions and discussion

We have calculated magnetic hybrid EoSes and we have obtained stable magnetars that reach 2 M_{\odot} for the maximum mass star. According to these results, the magnetic field would increase the maximum mass star of the stable branch of the HSs family in comparison to the classical pulsars. This is a consequence of a late phase transition from hadronic to quark matter in the magnetized neutron star matter.

Regarding the FCM parameters, the increase of V_1 produces an increase in the maximum mass of the last stable star. Remains to analyze the effect of a G_2 variation.

For the four cases studied, the appearance of the quark matter destabilizes the star. In this way, all the

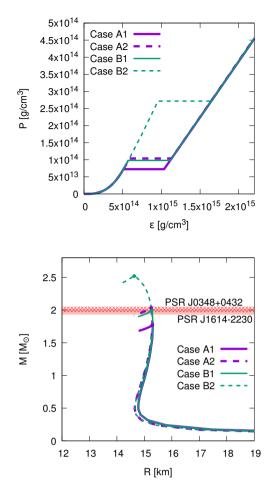


Figure 2: Hybrid EoSes (top panel) and M-R relationship (bottom) for the four cases. In the EoS curves, the constant pressure regions correspond to the transition phase. It can be seen that the effect of the strong MF delays the phase transition and stiffens the EoSes. In the M-R curves, the rounded dot indicates where the quark mater core appears. After the peaks, towards smaller radii, the stars become unstable. The horizontal bars are the measured masses of the 2 M_{\odot} pulsars with their corresponding errors. It can be seen that the magnetars reach higher maximum masses than the classical pulsars.

stable stars obtained are pure hadronic stars.

From the analysis of the oscillation modes, as we have explained before, it turns out that all the cases studied show very similar frequencies values. These results suggest that the detection of f and p_1 modes would not be enough to distinguish between classical pulsars or magnetars. Nevertheless, as these are a preliminary results, it is necessary to study new values for the model parametrizations, consider the existence of a mixed hadron-quark phase and calculate other frequency oscillation modes, as the g-mode.

Acknowledgements: MM, MGO and IFRS acknowledge support from Universidad Nacional de La Plata and CONICET under Grants G140, G157 and PIP-0714. OMG thanks ANPCyT and UNLP for financial support under Grants PICT 2006-0053 and G157.

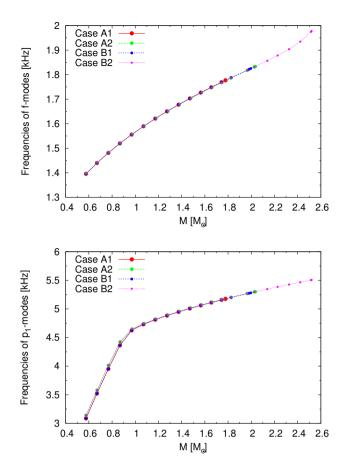


Figure 3: Frequencies of f (top panel) and p_1 (bottom) modes for the four cases. The results are almost coincident due to the low MF along the hadronic phase.

References

- Antoniadis J., et al. 2013, Science, 340, 448
- Demorest P. B., et al., 2010, Nature, 467, 1081
- Dexheimer V., Negreiros R., Schramm S., 2012, European Physical Journal A, 48, 189
- Lai D., Shapiro S. L., 1991, ApJ, 383, 745
- Menezes D. P., Pinto M. B., Providência C., 2015, PhRvC, 91, 065205
- Menezes D. P., Pinto M. B., Providência C., 2018, PhRvC, 97, 029904
- Rabhi A., et al., 2009, Journal of Physics G Nuclear Physics, 36, 115204
- Ranea-Sandoval I. F., et al., 2018, Journal of Cosmology and Astro-Particle Physics, 2018, 031
- Simonov Y. A., Trusov M. A., 2007, Soviet Journal of Experimental and Theoretical Physics Letters, 85, 598
- Sotani H., et al., 2011, PhRvD, 83, 024014 Strickland M., Dexheimer V., Menezes D. P., 2012, PhRvD,
- 86, 125032 Vásquez Flores C., Lugones G., 2014, Classical and Quantum Gravity, 31, 155002