### Runaway Young Stars near the Orion Nebula

AIDAN MCBRIDE<sup>1</sup> AND MARINA KOUNKEL<sup>1</sup>

<sup>1</sup>Department of Physics and Astronomy, Western Washington University, 516 High St, Bellingham, WA 98225

## ABSTRACT

The star forming region of the Orion Nebula (ONC) is ideal to study the stellar dynamics of young stars in a clustered environment. Using *Gaia* DR2 we search for the pre-main sequence stars with unusually high proper motions that may be representative of a dynamical ejection from unstable young triple systems or other close three-body encounters. We identify twenty-six candidate stars that are likely to have had such an encounter in the last 1 Myr. Nine of these stars could be traced back to the densest central-most region of the ONC, the Trapezium, while five others have likely interactions with other OB-type stars in the cluster. Seven stars originate from other nearby populations within the Orion Complex that coincidentally scattered towards the ONC. A definitive point of origin cannot be identified for the remaining sources. These observations shed light on the frequency of the ejection events in young clusters.

*Keywords:* Young massive clusters (2049), Pre-main sequence stars (1290), Stellar dynamics (1596), Three-body problem (1695), Proper motions (1295)

### 1. INTRODUCTION

Star clusters are very dynamical regions that contain significantly larger density of stars in a small volume compared to the more diffuse field. As such, stars are much more likely to encounter one another in dense clusters, which could lead to unstable 3-body interactions. This is especially true of the young clusters, as they have not yet settled into a stable configuration, both due to intracluster dynamics, but also in recently formed unstable multiple systems (Reipurth et al. 2010; Schoettler et al. 2019). Such interactions should result in a excitation of velocity of an ejected star, although most are expected to be weak, and would not become unbound from their cluster. Only the strongest interactions would produce runaway stars.

The early proper motion studies in the Orion date back throughout the 20th century (e.g., Strand 1958; McNamara 1976; Jones & Walker 1988) relied on the astrometry from the photometric plates that have been observed over the course of up to 80 years. However, as the ONC is located near the galactic anticenter, its proper motions are very small, and without distance measurements for the individual sources it was difficult to distinguish true members from the field stars. And even with the long temporal baseline, at the resolution of those surveys, it was difficult to precisely measure proper motion of the individual stars. Later, with the launch of Hipparcos, it became possible to track the absolute astrometry of the stars to measure proper motions and parallax simultaneously. But at the distance of the ONC, it was only able to make measurements only for a handful of OB stars in the region, with the relatively poor precision. Despite this, several massive young runaways have been identified in the past. Some notable examples include the pair  $\mu$  Col and AE Aur which have been ejected from the Orion Nebula Cluster (ONC; Blaauw 1961), and HD 30112 and 43112 which have been ejected from the  $\lambda$  Ori cluster (Hoogerwerf et al. 2001).

In addition to the proper motions derived from optical observations, significant effort has been made to obtain astrometry in radio regime. The source BN was first identified as runaway through radio interferometry by Plambeck et al. (1995), may have been ejected from the Trapezium (Tan 2004), or have been part of a decaying multiple system (Rodríguez et al. 2005), has triggered an explosive outflow from passing in close proximity to source I, and this resulted in runaways from the site of the explosion (e.g. Luhman et al. 2017).

Other proper motions survey in radio have also been conducted. (Dzib et al. 2017) collated the observations of the inner ONC over the baseline of almost 30 years with VLA, reaching precision in proper motions of a few mas yr<sup>-1</sup>. Additionally, (Kounkel et al. 2017b) have performed a survey of the Orion Complex with VLBA. Due to low sensitivity, only 26 non-thermally emitting stars were detected with a ~0.1 mas yr<sup>-1</sup> precision, and 3 of these stars (V1961 Ori, V1321 Ori, and Brun 334) were identified as runaways. Similar degree of precision was recently achieved in proper motions derived from the optical and near-infrared from space and ground-based adaptive optics data towards the ONC (Kim et al. 2019).

Gaia is a successor to Hipparcos, significantly improving on both the precision and sensitivity of the measurements of parallax and proper motion measurements. Its second data release (Gaia Collaboration et al. 2018) contains 1.3 billion stars with information on their parallax and proper motions up to G of ~21 mag. It has allowed to constrain the characteristic dynamical state of number of star-forming regions, including the Orion (Kounkel et al. 2018, e.g.,), and can be used to search for runaways among young stars (e.g., KPNO 15 and 2MASS J04355209+2255039 in Taurus Luhman 2018).

In this paper we search for stars that have been ejected through a 3-body interaction using *Gaia* DR2 in the ONC, which is the most massive nearby young cluster and the origin of most previously known ejection events.

#### 2. SELECTION OF CANDIDATE EJECTED STARS

Ejected stars can be identified by having discrepant proper motions from the cluster mean, however it is necessary to distinguish all of the candidates from the older field stars that have larger velocity dispersion compared to what is found in a young cluster. To do that, we collated a list of confirmed young stars towards the Orion A molecular cloud (of which the ONC is a part of) from the literature (Table 1, references are in the caption), including those that were identified from near-IR excess, from X-ray emission, confirmed spectroscopically, or by other means. This catalog consists of 5988 stars, of which 3078 are Class I or Class II, and 2910 are Class III. Not all of these sources are detectable with *Gaia*; some may also have poor astrometry and/or photometry due to surrounding nebulosity or nearby companions leading to inaccurately measured parallaxes. The various criteria of youth combined are reliable on the  $3\sigma$ level, with 1-2% contamination from the main sequence stars (Figure 1). This catalog is not necessarily complete with every single member that has formed within the Orion A, due to the limited field of view of the individual surveys, different sensitivity limits, and various selection effects. However, this catalog should include most of the young stellar objects that have been previously identified towards this region.

To further clean the sample from the contamination, we also required an independent photometric confirmation of youth for these stars. We downloaded *Gaia* DR2 data towards the ONC, we used the initial cuts to encompass the cluster, centered at (J2000)  $\alpha = 83.833^{\circ}$ ,  $\delta = -5.391^{\circ}$ , with a search radius of 2° and parallax  $2 < \pi < 5$ , which fully encompasses the cluster. We further restricted this sample using the photometric cuts

$$\begin{split} M_G < 2.46 \times |G_{BP} - G_{RP}| + 2.76; 0.3 < |G_{BP} - G_{RP}| < 1.8 \\ M_G < 2.8 \times |G_{BP} - G_{RP}| + 2.16; 1.8 < |G_{BP} - G_{RP}| \end{split}$$

from Kounkel et al. (2018) to remove the low mass main sequence stars (Figure 1), which selected 4025 stars (Figure 1b). This selection is sufficient to remove the low mass stars older than 15–20 Myr. For the final sample we require the intersection between the photometric selection and the membership list, limiting the sample to 1867 stars.

Most stars in the ONC are dynamically cold, well within the dispersion velocity of the cluster. While there are likely to be a significant number of stars that have been ejected from unstable triple systems, most of them are expected to have have ejection velocities <2 km s<sup>-1</sup> [reipurth2010], thus they are difficult to distinguish from other stars that did not have such a dynamical interaction. Moreover, simply moving through the potential well would cause these stars to accelerate, thus, any signature that the ejection might have imprinted on their kinematics would quickly become even less pronounced.

However, some sources towards the ONC have high velocity proper motions, in excess of 10 km s<sup>-1</sup> from the cluster mean (Figure 2). Excluding the contamination from the old field stars that do have large velocity dispersion, for the young stars to achieve such speeds, a strong dynamical scattering would be required.

The filters described above are effective at separating out older stars. However, even though the original selection young stars comes from the studies of the Orion A, there may be contamination from other nearby young populations. When young stars are formed, they are dynamically cold, and the dispersion velocity of these populations remains on the order of just a few km s<sup>-1</sup> for several tens if not hundreds of Myr, and the stars within them can be identified as part of a coherent comoving group (Kounkel & Covey 2019). All of the young stellar populations with ages less than  $\sim 70$  Myr have proper motions in both  $\alpha$  and  $\delta$  close to zero, thus, none of them would appear to have intrinsically high proper motions in the reference frame of the ONC. Thus, for a confirmed young star to be accelerated to such speeds relative to the mean velocity, the likeliest mechanism is through a 3-body interaction that resulted in an ejection event, although some of these ejected stars may originate from the nearby populations.

We selected sources as having high proper motions if they were found outside of the box

Table 1. Known members of the Orion A from the literature.

α	δ	Ref. <sup>a</sup>	Gaia DR2	$\mu_{lpha}$	$\mu_{\delta}$	π	$\mathrm{RV}^{\mathrm{b}}$	High	Simbad
(J2000)	(J2000)		Source ID	$(mas yr^{-1})$	$(mas yr^{-1})$	(mas)	$(\mathrm{km\;s^{-1}})$	PM?	ID
83.1837	-5.4979	1	3209418886078218240	$4.429 \pm 0.256$	$-13.911 \pm 0.214$	$2.473 \pm 0.148$		r	[RHS2000] 1-121
83.7948	-6.5790	4 9	3016942018355671168	$-7.525 \pm 0.131$	$-0.775 \pm 0.126$	$3.476 \pm 0.071$	$48.742 \pm 2.142$	n	BD-06 1239
83.3687	-6.0351	1 5	3017208241906028032	$1.263\pm0.141$	$0.447\pm0.127$	$2.167\pm0.084$	$26.551\pm1.581$		V723 Ori

Only a portion shown here. Full table is available in an electronic form.

<sup>a</sup> 1: Kounkel et al. (2018) 2: Großschedl et al. (2019) 3: Fang et al. (2009) 4: Fang et al. (2013) 5: Hsu et al. (2012) 6: Hsu et al. (2013) 7: Kounkel et al. (2016) 8: Hasenberger et al. (2016) 9: Pillitteri et al. (2013) 10: Fang et al. (2017)17 11: Megeath et al. (2012) 12: Kounkel et al. (2017a) 13: Rebull et al. (2006) 14: Fűrész et al. (2008) 15: Getman et al. (2005) 16: Hillenbrand (1997) 17: Da Rio et al. (2010) 18: Da Rio et al. (2012) 19: Kuhn et al. (2014) 20: Getman et al. (2014a) 21: Getman et al. (2014b) 22: Sicilia-Aguilar et al. (2005)

<sup>b</sup> Weighted average from Kounkel et al. (2016) and Kounkel et al. (2019)

$$-5 \text{ mas yr}^{-1} < \mu_{\alpha} < 6 \text{ mas yr}^{-1}$$
  
 $-8 \text{ mas yr}^{-1} < \mu_{\delta} < 7 \text{ mas yr}^{-1}$ 

These cuts are able to exclude not only the sources with the kinematics within the velocity population of the ONC, but also any of the other identified populations towards the Orion Complex. This identified 26 sources (Figure 3). This selection is somewhat conservative, and there are other systems outside of the dispersion velocity of the ONC that can also be considered bona fide runaways.

There are also 9 stars outside of the  $2^{\circ}$  search radius, along L1641, that meet these criteria, although we do not focus on them due to some difference in kinematics along the Orion A filament and a less comprehensive membership list.

# 3. EVALUATION OF CANDIDATES

We attempt to characterize the origin of for all of the identified high proper motion sources. Given the speed of these stars, traveling through the potential well of a cluster should not alter the measured proper motions relative to the initial ejection significantly, thus a uniform traceback is an acceptable approximation of their path. We first convert proper motions to the cluster rest frame by subtracting the average kinematics of the ONC in both  $\mu_{\alpha}$  and  $\mu_{\delta}$ . We then project the apparent position of the stars back in time, incorporating errors in proper motions, searching for likely candidates of the interactions which have resulted in ejection. If such a candidate of origin could be identified for a given ejected star, we stop the projection at the timestep where the interaction has been likely to take place. Otherwise, the path of the star is projected back for 1 Myr. Unless otherwise specified, the spectral types are from Hillenbrand

(1997). We further include the discussion of the specific youth signatures of the identified sources, which include a presence of a protoplanetary disk (Rebull et al. 2006; Megeath et al. 2012; Großschedl et al. 2019), Li I absorption and/or accretion from H $\alpha$  emission consistent with either classical or weak-lined T Tauri star (CTTS or WTTS Sicilia-Aguilar et al. 2005; Fűrész et al. 2008; Fang et al. 2009, 2013; Hsu et al. 2012; Kounkel et al. 2016; Fang et al. 2017; Kounkel et al. 2017a), X-ray properties (Getman et al. 2005; Pillitteri et al. 2013; Kuhn et al. 2014; Getman et al. 2014a,b; Hasenberger et al. 2016), low log g Kounkel et al. (2018) or high bollometric luminosity ( $L_{bol}$  Hillenbrand 1997; Da Rio et al. 2010, 2012; Hsu et al. 2013).

Eight of the 26 identified sources have high unit weight error (RUWE) <sup>1</sup>, which shows that they are not wellfit by the astrometric five parameter solution, such as in cases if they are astrometric binaries or extended sources. These sources also have higher uncertainties in their parameters, and while in all cases they are inconsistent with having low proper motions within the cluster dispersion velocity, they should be treated with caution until *Gaia* DR3. We identify them in the text for the further follow up.

## 3.1. Sources originating from Trapezium

Nine high proper motion stars appear to originate from the Trapezium region. As the central and most massive region in the ONC, it appears to be at rest in the cluster reference frame, allowing for a robust identification of it as a site of origin. This region contains several OB stars that have numerous companions (e.g. Costero 2019), some of which could have ended up in an

<sup>&</sup>lt;sup>1</sup> http://www.rssd.esa.int/doc\_fetch.php?id=3757412

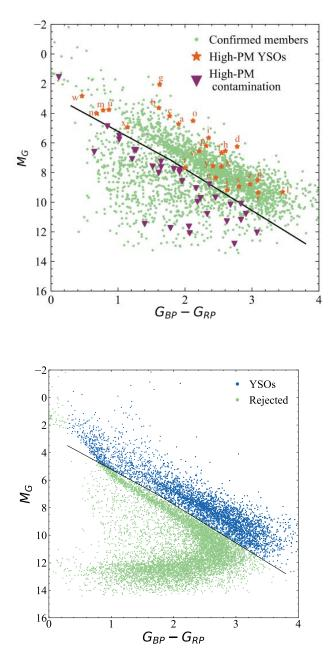


Figure 1. Top: HR diagram of confirmed Orion A YSOs. High proper motion sources are shown in red. Some known cluster members have bad photometry or poor parallaxes, and thus appear to be underluminous.  $\sim 1-2\%$  of the sources may be contamination from the field main sequence stars that lie below the photometric cut (39 stars below the photometric cut in a sample of 2995 sources that have *Gaia* astronetry and meet spatial cuts). The labels identify the high proper motion sources in the description throughout Section 3. Bottom: HR diagram with the photometric cuts used to distinguish between the query-selected YSOs and the field main sequence stars.

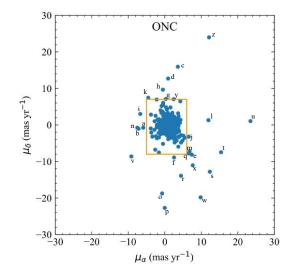


Figure 2. Proper motion distributions from observations of the ONC The box shows the cut to select high proper motion sources. The labels identify the high proper motion sources in the description throughout Section 3. At the distance of the ONC, 1 mas  $yr^{-1} \sim 2$  km s<sup>-1</sup>.

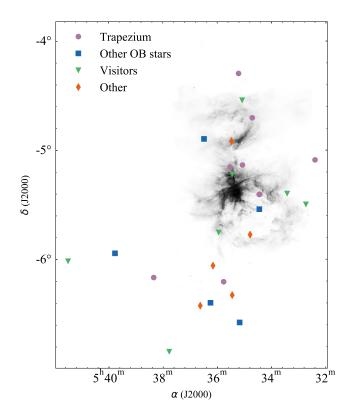


Figure 3. Distribution of the high proper motion sources (colored according to their apparent point of origin), projected against the Spitzer  $8\mu$ m background (Megeath et al. 2012).

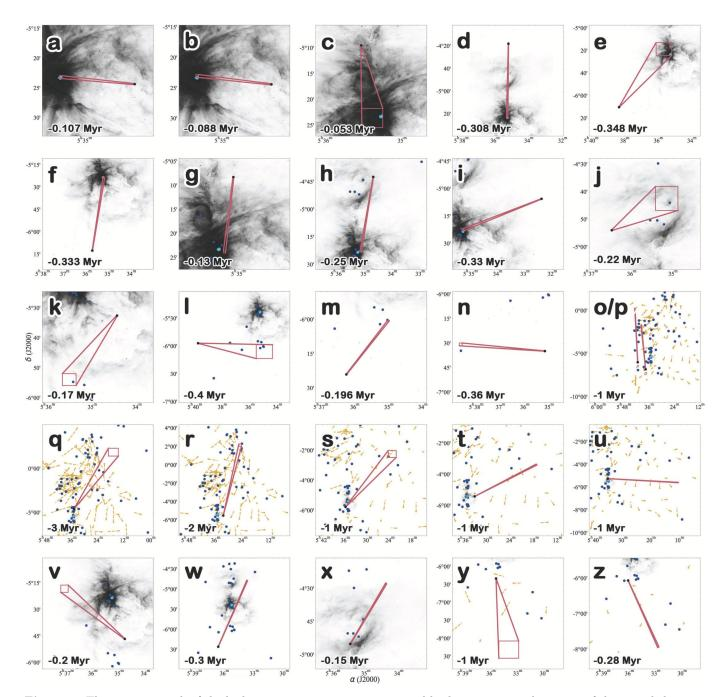


Figure 4. The apparent path of the high proper motion sources projected back in time over the course of the period shown in the bottom left corner of each image. The cone shows the uncertainty in the path. The sources are projected against the Spitzer  $\mu$ m background (Megeath et al. 2012)for a reference of their position. Blue points show known OB stars in the region, cyan shows the Trapezium stars when applicable. Yellow dashed lines show the characteristic trace-back projection of the parts of the Orion Complx outside of the ONC for the corresponding duration, with the yellow dot corresponding to the current position (Kounkel et al. 2018).

unstable configuration and been ejected. Moreover, as the most dynamical region in the ONC, close encounters between stars that have not been formed together as a part of a multiple system are also likely.

Brun 259 (Figure 4a; K7, WTTS) and V1961 Ori (Figure 4b; G9IV-V, Li I absorption) are both notable, as they both have similar trajectories, comparable speeds ( $\sim 10 \text{ km s}^{-1}$ ), and separated by only 17". Most likely they have been ejected concurrently,  $\sim 0.1$  Myr ago. V1961 Ori has been previously identified as a runaway (Kounkel et al. 2017b), and is also a known spectroscopic binary (Kounkel et al. 2019).

V360 Ori (Figure 4c; known binary, spectral types M0.5+M1.5 Daemgen et al. 2012, accreting disk, high RUWE) has been ejected most recently out of the stars in the sample ( $\sim 0.05$  Myr ago). The remaining three – 2MASS J05351295-0417499 (Figure 4d low log g), 2MASS J05382070-0610007 (Figure 4e, disk-bearing, high RUWE), and Haro 4-379 (Figure 4f, K7.5 Hsu et al. 2012, X-ray and Li I) – would have had a strong encounter over 0.3 Myr ago.

V1321 Ori (Figure 4g, previously identified runaway, Kounkel et al. 2017b, K0V,Li I), V1440 Ori (Figure 4h, Li I), and CRTS J053223.9-050523) (Figure 4i, M2 Rebull et al. 2000, disk-bearing) do not project directly back to the  $\theta^1$  Ori stars of the Trapezium in the cluster reference frame, but are likely to have originated from this region as well.

#### 3.2. Interactions With other OB Stars

When a path of an ejected star is projected back in time, an OB star along that path is more likely to be a progenitor compared to a low mass star. This is because, due to their mass, OB stars have a higher multiplicity fraction, and an interaction with a massive system is more likely to impart a higher ejection velocity to the companion. Additionally, an OB star would have a smaller kickback velocity. While they do not necessarily have to be entirely comoving with the cluster mean velocity, because they are likely to sit somewhat deeper in the potential well, we treat them as stationary.

V836 Ori (Figure 4j, M3.7 Fang et al. 2017, accreting disk, high RUWE) can be directly projected to the OB star HD36958 near the NGC 1977 region.

Several stars appear to originate from NGC 1980 region in the south of the ONC. V1116 Ori (Figure 4k, M3, low log g and high  $L_{bol}$ , high RUWE) can be projected to  $\iota$  Ori. ESO-HA 1713 (Figure 4l, disk-bearing, high RUWE) could potentially have interacted with one of several OB stars in this region - HD36959, HD36960, HD37025, or HD37209. Parenago 2374 (Figure 4m high  $L_{bol}$ ) projects to HD36959. BD-06 1239 (Figure 4n, F5.5 Fang et al. 2013, Li I and X-ray) comes from L1641 region, near the vicinity of HD 37481.

## 3.3. Visitors to the ONC

Several stars have very high proper motions, even compared to the rest of the sample, and they tend to move towards the ONC, not away from it. For us to see them in the vicinity of the ONC would imply that they either have just been ejected, or that they originate from outside of the ONC, from the nearby star forming regions. While it is difficult to determine the exact system from which they have been ejected, we can estimate the general region from which they come from.

The sources in Parenago 2600 (Figure 4o, F8.5 Hsu et al. 2013, high  $L_{bol}$ ) and Gaia DR2 3017044689550345856 (Figure 4p, low log g) both appear to be coming from either  $\sigma$  Ori cluster, or from Ori OB1b region, likely to have been ejected ~ 1 Myr ago.

A number of stars appear to originate from Orion D: sources 2MASS J05350504-0432334 (Figure 4q, low log g, WTTS, high RUWE) and 2MASS J05324407-0529523 (Figure 4r, a known spectroscopic binary Kounkel et al. 2019, low log g), are likely to originate from the northern part of the Ori OB1a, possibly from the 25 Ori cluster, ~1.5–2 Myr ago. While V1589 Ori (Figure 4s, accreting disk, high RUWE) passes near the dense core of the cluster, it is more likely to originate from  $\eta$  Ori. 2MASS J05332561-0523541 (Figure 4t WTTS) and Brun 711 (Figure 4u, G3IV-V, WTTS) appear to come from the mid-to-south portion of the Orion D.

### 3.4. Remaining Sources

For the remaining 5 stars, we are unable to identify a definitive point of origin, as they could have interacted with any of the low mass stars along their projected path.

V774 Ori (Figure 4v, M1.3e Kounkel et al. 2017a, Li I and X-ray), and BD-06 1256 (Figure 4w, A8.0 Hsu et al. 2013, Li I and X-ray) probably originate from near the center of the ONC. BD-06 1256 appears to be the most massive of the high proper motion sample from its placement on the HR diagram.

V1739 Ori (Figure 4x low log g) could have potentially interacted with several stars in the NGC 1977 region without definitively projecting to any massive stars, or else originate from outside of the cluster. V799 Ori (Figure 4y, M1.5 Fang et al. 2009, disk-bearing WTTS with X-ray, high RUWE) is originating from central L1641. Both are known spectroscopic binaries (Kounkel et al. 2019).

2MASS J05360962-0603316 (Figure 4z, WTTS) is the fastest star identified, with a velocity of approximately

58 km s<sup>-1</sup>. It has either just recently been ejected locally from the northern portion of L1641, or possibly from outside of the Orion Complex, although it is unclear as to from where.

# 4. DISCUSSION AND CONCLUSIONS

Using Gaia DR2, we have identified 26 stars in the vicinity of the ONC that were involved in a 3-body ejection event within the previous 1-2 Myr. Nine of them can be projected back towards the Trapezium, the most dynamical region of the ONC, 5 stars can be projected back towards other various OB stars in the region, and 5 stars do not have a progenitor that could be definitively identified. The 7 other stars, while still young, appear to originate from outside of the ONC, from other regions that are also part of the Orion Complex.

The average fraction of disk-bearing stars in the ONC in the full catalog of 5988 stars, with the sources with disks identified by Megeath et al. (2012) and Großschedl et al. (2019) is  $\sim 50\%$  (which is consistent with e.g., Mamajek 2009), though the extinction results in a bias against reliable measurements of parallaxes and proper motions with *Gaia* compared to their diskless and less dusty counterparts. Thus out of 1871 stars in the final sample, only  $\sim 40\%$  have disks. Out of the high proper motion stars, 7 out of 26 are disk-bearing: (V360 Ori, 2MASS J05382070-0610007, CRTS J053223.9-050523, V836 Ori, ESO-HA 1713, V1589 Ori, and V799 Ori), though, 7 do originate from the older populations that have been more likely to naturally dissipate their disks over time. Excluding these sources, 6 out of remaining 19 have disks, for a disk fraction of 32 + /-13%. Therefore, while ejected stars are somewhat more likely to be ripped from their protoplanetary disk in the process of a strong dynamical interaction compared to the stars in a more quiescent state, the difference is not stark.

All of the identified ejected stars have high proper motions, moving with speeds in excess of 10–60 km s<sup>-1</sup>. Interactions that result in lower velocity ejections are more common. But even with the unprecedented precision of *Gaia* DR2, if the resulting speed is within the velocity dispersion of the cluster, it is difficult to identify them in a statistical manner compared to chance alignments. To do so, it is necessary to involve distances and radial velocities in the analysis. However, precision in parallax does not compare to the precision of the position of stars in the plane of the sky, and while the ONC is one of the best surveyed young clusters with radial velocity information available for a large number of stars, the measurements are not available for all members. Nonetheless, 26 stars that were involved in some of the most extreme dynamical interactions in the region are not an insignificant part of the total membership list, representing  $\sim 1.4\%$  of the full sample that was analyzed. Even though this census of the ejected stars may be incomplete due to the cuts imposed on the initially selected data, this shows that 3-body interactions within dense clusters are not uncommon.

Of even greater interest are the stars that are 'visiting' the ONC. The only reason why it was possible to identify them is because they are projected in the vicinity of this cluster and thus they have benefited from being analyzed and had their youth confirmed alongside the bona fide cluster members. But because the ejected stars do not necessarily have a preferred direction to scatter, and the area in the vicinity of the ONC is only a small patch in the surroundings of these nearby populations, it is quite likely many more stars have been scattered in the direction where they are not easily identifiable. This also may have implications for the ONC, in that there might have been several even higher velocity stars, but that they have already traveled outside of our search radius, thus our catalog is most likely not complete.

However, the ONC is one of the best studied nearby young clusters, and there were many surveys to identify its members through several different techniques. Such extensive membership lists may not necessarily be available in other star forming regions. Contamination from the older field stars is of significant concern when it comes to identifying high proper motion members, and thus prior membership information is necessary for a robust identification. With Gaia DR2 recently there was significant success in identifying members of young populations through clustering analysis (e.g., Kounkel et al. 2018), but such an approach works only for finding stars with representative kinematics to their parent population; it is not suitable for searching for ejected stars. Similarly, with knowing distances to the individual stars it is now possible to find populations of young stars through their position on the HR diagram (Zari et al. 2018), but such an approach is not entirely free of contamination. More effort would be needed to be able to robustly perform such an analysis in the future.

# 5. ACKNOWLEDGEMENTS

This work has made use of data from the European Space Agency (ESA) mission *Gaia* (https://www.cosmos.esa.int/gaia), processed by the *Gaia* Data Processing and Analysis Consortium (DPAC, https://www.cosmos.esa.int/web/gaia/dpac/consortium). Funding for the DPAC has been provided by national institutions, in particular the institutions participating in the *Gaia* Multilateral Agreement.

- Blaauw, A. 1961, BAN, 15, 265
- Costero, R. 2019, arXiv e-prints, arXiv:1906.11956
- Da Rio, N., Robberto, M., Hillenbrand, L. A., Henning, T., & Stassun, K. G. 2012, ApJ, 748, 14
- Da Rio, N., Robberto, M., Soderblom, D. R., et al. 2010, ApJ, 722, 1092
- Daemgen, S., Correia, S., & Petr-Gotzens, M. G. 2012, A&A, 540, A46
- Dzib, S. A., Loinard, L., Rodríguez, L. F., et al. 2017, ApJ, 834, 139
- Fang, M., Kim, J. S., van Boekel, R., et al. 2013, ApJS, 207, 5
- Fang, M., van Boekel, R., Wang, W., et al. 2009, A&A, 504, 461
- Fang, M., Kim, J. S., Pascucci, I., et al. 2017, AJ, 153, 188
- Fűrész, G., Hartmann, L. W., Megeath, S. T., Szentgyorgyi,
  A. H., & Hamden, E. T. 2008, ApJ, 676, 1109
- Gaia Collaboration, Brown, A. G. A., Vallenari, A., et al. 2018, A&A, 616, A1
- Getman, K. V., Feigelson, E. D., Grosso, N., et al. 2005, ApJS, 160, 353
- Getman, K. V., Feigelson, E. D., & Kuhn, M. A. 2014a, ApJ, 787, 109
- Getman, K. V., Feigelson, E. D., Kuhn, M. A., et al. 2014b, ApJ, 787, 108
- Großschedl, J. E., Alves, J., Teixeira, P. S., et al. 2019, A&A, 622, A149
- Hasenberger, B., Forbrich, J., Alves, J., et al. 2016, A&A, 593, A7
- Hillenbrand, L. A. 1997, AJ, 113, 1733
- Hoogerwerf, R., de Bruijne, J. H. J., & de Zeeuw, P. T. 2001, A&A, 365, 49
- Hsu, W.-H., Hartmann, L., Allen, L., et al. 2012, ApJ, 752, 59
- —. 2013, ApJ, 764, 114
- Jones, B. F., & Walker, M. F. 1988, AJ, 95, 1755
- Kim, D., Lu, J. R., Konopacky, Q., et al. 2019, AJ, 157, 109Kounkel, M., & Covey, K. 2019, arXiv e-prints,
  - arXiv:1907.07709

Kounkel, M., Hartmann, L., Calvet, N., & Megeath, T. 2017a, AJ, 154, 29 Kounkel, M., Hartmann, L., Tobin, J. J., et al. 2016, ApJ, 821.8 Kounkel, M., Hartmann, L., Loinard, L., et al. 2017b, ApJ, 834, 142 Kounkel, M., Covey, K., Suárez, G., et al. 2018, AJ, 156, 84 Kounkel, M., Covey, K., Moe, M., et al. 2019, arXiv e-prints, arXiv:1903.10523 Kuhn, M. A., Feigelson, E. D., Getman, K. V., et al. 2014, ApJ, 787, 107 Luhman, K. L. 2018, AJ, 156, 271 Luhman, K. L., Robberto, M., Tan, J. C., et al. 2017, ApJL, 838, L3 Mamajek, E. E. 2009, in American Institute of Physics Conference Series, Vol. 1158, American Institute of Physics Conference Series, ed. T. Usuda, M. Tamura, & M. Ishii, 3-10 McNamara, B. J. 1976, AJ, 81, 375 Megeath, S. T., Gutermuth, R., Muzerolle, J., et al. 2012, AJ, 144, 192 Pillitteri, I., Wolk, S. J., Megeath, S. T., et al. 2013, ApJ, 768, 99 Plambeck, R. L., Wright, M. C. H., Mundy, L. G., & Looney, L. W. 1995, ApJL, 455, L189 Rebull, L. M., Hillenbrand, L. A., Strom, S. E., et al. 2000, AJ, 119, 3026 Rebull, L. M., Stauffer, J. R., Megeath, S. T., Hora, J. L., & Hartmann, L. 2006, ApJ, 646, 297 Reipurth, B., Mikkola, S., Connelley, M., & Valtonen, M. 2010, ApJL, 725, L56 Rodríguez, L. F., Poveda, A., Lizano, S., & Allen, C. 2005, ApJL, 627, L65 Schoettler, C., Parker, R. J., Arnold, B., et al. 2019, arXiv e-prints, arXiv:1905.10317 Sicilia-Aguilar, A., Hartmann, L. W., Szentgyorgyi, A. H., et al. 2005, AJ, 129, 363 Strand, K. A. 1958, ApJ, 128, 14 Tan, J. C. 2004, ApJL, 607, L47 Zari, E., Hashemi, H., Brown, A. G. A., Jardine, K., & de

Zeeuw, P. T. 2018, A&A, 620, A172