Study of Nontrivial Magnetism in 3d-5d Transition Metal based Double Perovskites

Shreemoyee Ganguly*

Department of Basic Science and Humanities, University of Engineering and Management, University Area, Kolkata 700 160, India

Sayantika Bhowal[†]

School of Physical Sciences, Indian Association for the Cultivation of Science, Jadavpur, Kolkata 700 032, India and

Current address: Department of Physics & Astronomy,

University of Missouri, Columbia, Missouri 65211, USA

(Dated: January 7, 2020)

The coexistence of the strongly correlated 3d transition metal (TM) atom and the strong spinorbit coupling (SOC) of 5d TM atom is potential to host exotic physical phenomena. In the present work, we have studied the magnetism resulting from such a coexistence in La₂CoIrO₆(LCIO), a representative of bulk 3d-5d double perovskites. In order to gain further insight into the effect of Co-d states on the Ir-d states, comparisons are carried out with the isostructural La₂ZnIrO₆, where nonmagnetic Zn atom replaces the Co atom. An in-depth analysis of the magnetic states in the framework of first principles calculation, using Landau theory and magnetic multipole analysis shows that the magnetism at the two constituent TM atoms in LCIO are driven by two different magnetic order parameters, viz., the spin moment as the primary order parameter responsible for the broken time-reversal state in Co and the higher order multipole: triakontadipole for the Ir magnetic state. A tight-binding analysis with the Ir- t_{2g} orbitals, further, indicate that the Ir-d states are hardly affected by the Co-d states, in agreement with the multipole analysis. The computed heirarchy of the relevant multipoles in the present work can be probed in neutron diffraction measurements, motivating further experiments in this direction.

I. INTRODUCTION

5d transition metal oxides (TMOs) have recieved considerable attention in recent times due to the strong spinorbit coupling (SOC) of the heavy 5d transition metal (TM) element which provides the platform to explore plethora of exotic phases ranging from relativistic Mott insulating state¹ to topologically non-trivial phases²⁻⁵ with possible applications in spintronics and quantum computations. The larger extension of the 5d orbitals renders a relatively weaker correlation in the 5d TMOs compared to their 3d counterparts. This leads to an ongoing research, attempting to combine the strong correlation of the 3d TM and strong SOC of 5d TM by forming 3d-5d hetero-structures^{6,7}. Double perovskites, having the general formula $B_2TT'O_6$ with a 3d TM ion T as one of the constituent species along with the 5d TM ion T offer the possibility for such studies even within the bulk structure.

In the present work, we have studied magnetism in La_2CoIrO_6 (LCIO), an example of 3d-5d double perovskite systems where both the 3d (Co: d^7) and 5d TM (Ir: d^5) ions are magnetically active. While the spin is a good quantum number in 3d TMs, the presence of magnetic moments in d^5 iridates in the presence of a strong SOC i.e., without the spin as a valid quantum number, is an intriguing phenomenon. The understanding of this phenomenon relies on the identification of the order parameter that primarily drives the magnetism at the constituent atoms. In this context, the identification of the primary order parameters (POP) for the two magnetic 3d and 5d TM constituents can be valuable to understand the impact of the 3d magnetic states on the magnetism of the 5d TM atom as well. Several experimental and theoretical studies^{8–13}, addressing the crystalline and the magnetic structures of LCIO, exist in the literature. A canted antiferromagnetic (AFM) structure of LCIO, where both Co and Ir sublattices are AFM, is predicted from the neutron powder diffraction (NPD) experiments⁹. However, a deeper understanding of the magnetic ground state of LCIO, in particular the role of the magnetic order parameters in driving the magnetism in the system is still lacking.

The importance of the identification of the magnetic order parameter in the spin-orbit coupled systems like iridates lies in their unconventional magnetism, depiction of which using a model is a difficult $task^{14}$. The $j_{\text{eff}} = 1/2 \mod^1 \text{ proposed in } 2008 \text{ is the most success-}$ ful model explaining the behaviour of Ir^{4+} . According to this model, the six-fold (including spin) degenerate t_{2g} states of an Ir⁴⁺ ion in an octahedral environment split into completely filled $j_{\text{eff}} = 3/2$ quartet, and a halffilled $j_{\text{eff}} = 1/2$ doublet, which further splits into completely filled lower and completely empty upper Hubbard band by the Coulomb interaction. Interestingly while this model predicts a large total moment of 1 μ_B for Ir^{4+} (a spin moment of 0.33 μ_B and an orbital moment of 0.67 μ_B) for a broken time-reversal (TR) symmetric state, the actual value for Ir moment in Sr_2IrO_4 , which is regarded as the archetypical "spin-orbit Mott" insulator, is found to be much lower, both experimentally (0.208) $\mu_B/\mathrm{Ir})^{15}$ as well as from the first principle calculations (a spin moment of 0.08 μ_B/Ir and an orbital moment of 0.24 $\mu_B/\text{Ir})^{14,16}$. This discrepancy, as explained in

an earlier work ¹⁴, by one of us, follows from the fact that the source of the broken TR symmetry in Sr_2IrO_4 , is a higher order magnetic multipole moment originating from the entanglement of spin and orbital magnetic orders¹⁴. The ordered spin magnetic moments are found to be merely secondary order parameter (SOP) induced by the higher order multipole which happens to be the POP.

In view of this, it is important to identify the POP for the individual 3d and 5d species Co and Ir in LCIO which, in turn, can elucidate the influence of the these two magnetic species on each other. In the present work, fixed spin moment calculation in the light of Landau theory and explicit multipole analysis of LCIO are carried out to understand the relative hierarchy and the roles of the different magnetic order parameters in driving the magnetic state in the system. Our calculation shows that LCIO is a striking example, where the magnetism in the two different species are driven by the two different order parameters, viz., spin moment at the Co site and the higher-order multipole of rank five (triakontadipole) at the Ir site. In order to gain further insight into the role of the Co ion on the magnetism of the Ir ion, we have also studied and compared the magnetism with the isostructural double perovskite iridate La_2ZnIrO_6 (LZIO), where Zn^{2+} is magnetically inactive in contrast to Co in LCIO. The results of the multipole analysis are corroborated by our tight-binding model analysis, addressing the impact of the Co-d states on the Ir-d states.

The remainder of the paper are organized as follows. A detailed description of the computational techniques and multipole analysis are given in section II, followed by the structural details of the double perovskite iridates LCIO and LZIO in section III. The results of our calculations are discussed in section IV. In this section, we have first analyzed and compared the basic electronic structure, viz., crystal field splittings, TM-O covalencies, and the magnetic ground states of LCIO and LZIO. This is followed by the fixed spin moment calculations, the results of which are illustrated using extended Landau free energy analysis, and the magnetic multipole analysis to determine the POP for Co and Ir magnetic states. The influence of the Co-d states on the Ir-d states is further studied within the tight-binding analysis. Finally a summary of our work is presented in Sec. V.

II. COMPUTATIONAL DETAILS

In order to investigate the hierarchy of the different magnetic multipoles of LCIO, first the electronic structure is obtained through first principles calculation based on density functional theory (DFT) with the local density approximation (LDA). In this study, we have used the augmented plane wave plus local orbitals (APW+lo) method as implemented in the ELK code¹⁷. Self consistency is achieved within DFT+SOC+U approach with a k-mesh $6 \times 6 \times 4$, where the SOC is treated second varia-

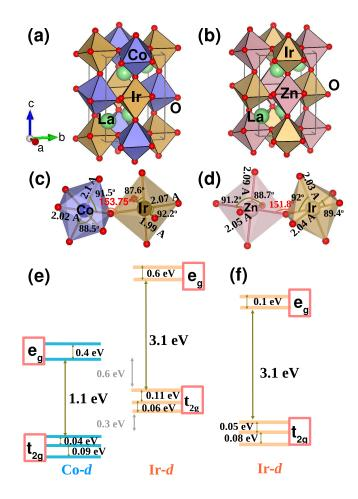


FIG. 1: Structural details and crystal field splitting. The monoclinic crystal structures of (a) LCIO and (b) LZIO. The distorted IrO_6 and MO_6 (M = Co, Zn) octahedra in the respective structures are shown in (c) and (d). The various bond angles and bond lengths of the octahedra are also indicated. The resulting crystal field splittings are illustrated for the (e) Co-d and Ir-d states in LCIO and (f) Ir-d states in LZIO.

tionally. The Coulomb correlation parameter U is chosen to be 5 eV at the Co site in LCIO and 3 eV at the Ir site in both LCIO and LZIO in accordance with trends followed in literature^{9,14}. With these choices of the U parameters, a reasonable description of the magnetic properties of LCIO and LZIO can be obtained. In this approach for a given value of U, the intra-atomic exchange coupling energy (J_H) is calculated using a screened Coulomb potential (Yukawa potential), as implemented in the code $ELK^{18,19}$. This approach calculates the ratio of the Slater integrals in a much more accurate way than other implementaions of DFT+U approach where both U and J_H need to be specified. The computed values of J_H are 1.03 eV for Co and 0.94 eV for Ir. The localized limit was adopted for the double counting correction.

Multipole analysis: In order to carry out the multipole analysis of the obtained stable solutions, we expand the rotationally invariant local Coulomb interaction in terms of the multipole tensors in the mean field limit¹⁹, a brief description of which is given in the Appendix. In the present study, with Co-d and Ir-d orbitals, the density matrix D ($D = \langle d_n d_n^{\dagger} \rangle$) has 100 independent elements. Here d_n^{\dagger} and d_n are the creation and the annhilation operators respectively for the Ir-d and Co-d states. This information, carried by the density matrix, can be transformed to the expectation values of the multipole tensor moments $w^{kpr} = Tr\Gamma^{kpr}D$, where the multipole tensor operator Γ^{kpr} is an Hermitian matrix operator²⁰. The indices are determined by coupling of the spin and the orbital angular momenta, eg., : $0 \le k \le 2l = 4$, $0 \le p \le 2s = 1$, and $|k-p| \le r \le |k+p|$. There are 18 such multipole tensors w^{kpr} which together have 100 tensor components, corresponding to l = 2 (d-states). Out of these 18 multipole tensors, only 9 of them break the TR symmetry. These tensor moments have very nice correspondance to the physical entities charge, magnetization and spin current. The moments w^{kpr} that correspond to k even and p = 0, k even and p = 1, k odd and p = 0, and k odd and p = 1 are proportional to moment expansions of the charge, magnetization, current and spin-current respectively. Amongst these only the moments associated with magnetization and current break the TR symmetry and are thus considered in our present work.

Further, to have a quantitative estimate of the crystal field splitting and hopping parameters, we have employed the muffin-tin orbital (MTO) based Nth order MTO (NMTO)^{21–23} downfolding method as implemented in the Stuttgart code keeping either both Ir-*d* and Co-*d* states or only Ir-*d* states in the basis, integrating out the high energy degrees of freedom.

III. STRUCTURAL DETAILS

Both LCIO and LZIO crystallize in the monoclinic structure with the space group $P2_1/n^{11,12}$. The crystal structures consist of corner sharing IrO_6 and MO_6 (M = Co, Zn) octahedra, alternating along each of the crystallographic axes as shown in Fig 1(a) and (b) respectively. The unit cell contains two formula units, which means two Ir atoms and two M (= Co, Zn) atoms are present in the unit cell of LCIO and LZIO. The monoclinic symmetry of the structures allows the rotation of the IrO₆ octahedra with \angle Ir-O-M \sim 154° and \sim 152° for LCIO and LZIO [See Fig 1(c) and (d)] respectively. The Ir-O bond lengths are also not equal for both the iridates, and the variation is larger in LCIO ($\sim 1.99-2.07$ Å) compared to LZIO ($\sim 2.03-2.04$ Å). The distortion of the IrO_6 octahedra splits the Irt_{2q} states completely into three non-degenerate states as will be discussed in the next section.

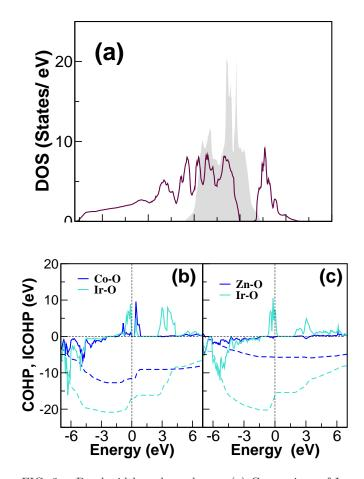


FIG. 2: Band-width and covalency. (a) Comparison of Ird projected densities of states (DOS) in LCIO (solid line) and LZIO (shaded region) in absence of magnetism and SOC, indicating a smaller band-width in LZIO compared to LCIO. COHPs (solid line) and integrated COHPs (ICOHP) (dotted line) for the M-O (M = Co, Zn) and the Ir-O bonds in (b) LCIO and (c) LZIO. A stronger Ir-O covalency compared to Co (Zn)-O is evident from these plots, as expected.

IV. RESULTS AND DISCUSSIONS

A. Crystal field splitting and covalency

Crystal field splitting: As we have discussed earlier, both Co and Ir atoms are in the octahedral network. In absence of magnetism and SOC, an estimation of the crystal field splittings at the Co-d and Ir-d states in LCIO [see Fig 1 (e)], shows that the t_{2g} - e_g splitting is stronger at the Ir site (~ 3.1 eV) than the Co site (~ 1.1 eV), as expected due to the extended 5d orbitals of Ir. From the energetics given in Fig 1 (e), it is clear that the Ir t_{2g} states are lying within the energy gap of Co- t_{2g} and Co- e_g states, viz., at an energy ~ 0.3 eV higher than the Co- t_{2g} states and ~ 0.6 eV below the Co- e_g states. For comparison the crystal field splitting at the Ir-d states in LZIO is depicted in Fig 1 (f). Although the t_{2g} - e_g splitting is found to be similar to LCIO, the smaller distortion of the IrO₆ octahedra in LZIO leads to a weaker non-cubic crystal field compared to LCIO.

Further, the plot of the densities of states (DOS), depicted in Fig 2 (a), clearly shows that the band-width is narrower in LZIO compared to LCIO. This may be attributed to the presence of the Co-d states in LCIO that hybrize with the Ir-d states via the oxygen atoms as discussed later. The smaller band-width and weaker noncubic crystal field in LZIO compared to LCIO indicates a stronger effective SOC in LZIO than LCIO.

Covalency: In order to get a quantitative understanding of the strength of covalency of the Ir-O and M-O (M = Co and Zn for LCIO and LZIO respectively) bonds, we have computed the crystal orbital Hamiltonian population (COHP) as implemented in the Stuttgart tightbinding linear muffin-tin orbital (TB-LMTO) code.²⁴ The COHP and the integrated COHP (ICOHP) give the information of the nature of a specific bond between a pair of atoms and the integrated value of the strength of such interactions respectively. The results of our calculation which are presented in Fig. 2 (b) and (c), show the off-site COHP and the energy integrated COHP (ICOHP) per bond for the nearest neighbor Ir-O and M(= Co, Zn)-O in LCIO and LZIO respectively. These COHP plots represent the energy resolved visualization of the chemical bonding between Ir-O atoms, and M (M = Co, Zn) -O atoms. In COHP, the DOS is weighted by the Hamiltonian matrix elements. The off-site COHP represents the covalent contribution to the bonds.²⁵ In Fig 2 (c) and (d), the bonding contribution for which the system undergoes a lowering in energy is represented by a negative value of COHP, while the antibonding contribution, which raises the energy, is indicated by the positive value. This gives a quantitative measure of bonding. It is clear from Fig. 2 (b) and (c) that the Ir-O covalency is substantially stronger compared to Co/Zn-O covalency. This can be understood from the extended nature of the 5d orbitals compared to the 3d orbitals of Co or Zn. Also, the Co-O hybridization is much stronger than the Zn-O covalency. We note that, due to large Ir-Co distance the direct hybridization between Ir-Co/Zn is weak resulting in a negligibly small Ir-Co covalency. However, the significant ICOHP corresponding to the Ir-O and Co-O bonds indicate the existence of super-exchange interactions between Ir and Co ions, mediated by the oxygen atoms.

B. Ground state Magnetic structure

In order to figure out the magnetic order parameters, we have first analyzed the ground state magnetic structures of both LCIO⁹ and LZIO¹³. Both these isostructural double perovskite iridates with $P2_1/n$ crystallographic symmetry are predicted to be compatible with the propagation vector $\mathbf{k} = (0, 0, 0)^{13}$. According to the symmetry analysis, the given propagation vector allows four possible magnetic structures²⁶, viz., $P2'_1/C'$, $P2_1/C$, $P2_1/C'$, and $P2'_1/C$, out of which $P2_1/C'$, and $P2'_1/C$ correspond to the nonmagnetic structure.

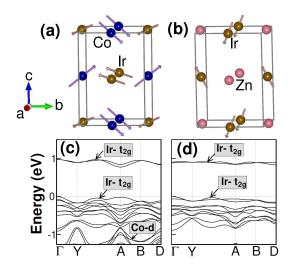


FIG. 3: The ground state magnetic structures, computed from DFT calculation, for (a) LCIO and (b) LZIO. The arrows denote the directions of the spins at the magnetic sites in both cases. The corresponding band structures for (c) LCIO and (d) LZIO. The Fermi energy is set at zero. The predominant orbital characters of the bands (computed from the explicit projection of band characters corresponding to various atomic species) are indicated in the figure.

TABLE I: Comparison of the total energies computed within DFT+SOC+U for various symmetry allowed magnetic configurations (see text for details) of LCIO and LZIO. The total energy of $P2_1/C$ is set at zero for both the iridates. The listed energy differences are in units of meV/atom for LCIO, while for LZIO the values are in meV/f.u.

	ΔE for				
Configuration	LCIO	LZIO			
	$(\mathrm{meV}/\mathrm{atom})$	$(\mathrm{meV}/\mathrm{fu})$			
NM	140	198			
$(P2_1/C', P2_1'/C)$					
$P2_1'/C'$	10	2			
$P2_1/C$	0	0			

Calculations in presence of SOC and Coulomb correlation U for LCIO and LZIO show that the magnetic ground states, as depicted in Fig. 3 (a) and (b), correspond to the $P2_1/C$ magnetic space group. The energy differences among the different magnetic structures are listed in Table I. In the computed non-collinear magnetic ground state, the x and z components of the Ir and Co moments are antiferromagnetically aligned with each other while their y components are parallel. The calculated values of the moments at the two Co ions in LCIO are: $\mu_x = 1.12\mu_B$, $\mu_y = 1.84\mu_B$, and $\mu_z = -1.02\mu_B$; and $\mu_x = -1.12\mu_B, \ \mu_y = 1.84\mu_B, \ \text{and} \ \mu_z = 1.02\mu_B.$ Here, μ_x , μ_y , and μ_z denote the spin moments along the x, y, and z-directions respectively. The spin moments at the two Ir sites are: $\mu_x = -0.04 \ \mu_B$, $\mu_y = -0.04 \ \mu_B$, and $\mu_z = -0.01$ μ_B ; and $\mu_x = 0.04 \mu_B$, $\mu_y = -0.04 \mu_B$, and $\mu_z = 0.01 \mu_B$.

This is in accordance with the magnetic structure found in neutron powder diffraction (NPD) measurements⁹ for LCIO. The corresponding moments at the Ir sites in LZIO are found to be: $\mu_x = -0.03\mu_B$, $\mu_y = -0.05\mu_B$, and $\mu_z = -0.07\mu_B$; and $\mu_x = 0.03\mu_B$, $\mu_y = -0.05\mu_B$, and $\mu_z = 0.07\mu_B$. The obtained canted antiferromagnetic structure for LZIO is also in agreement with the NPD experiments¹³. The band structures corresponding to the computed magnetic ground states of LCIO and LZIO are shown in Fig. 3 (c) and (d) respectively. As seen from these figures, the valence bands and the conduction bands near the Fermi energy are predominantly formed by the occupied and the unoccupied Ir- t_{2g} states (t_{2g}^5) in both the iridates.

C. Fixed Spin Moment Analysis

In order to determine whether the spin magnetic moment of the Co atom is the dominant POP for the magnetism at the Co site in LCIO, we have carried out fixed spin moment analysis for the said compound.

In this calculation, we have fixed z-component of the Co spin moment, without imposing any constrain on the x-component of the moment, which is selfconsistently converged to an optimal value. Note that the z-components of the spin moments at the two Cosublattices are kept anti-parallel to each other. Further, for the ease of the computation, we have suppressed the y-component of the Co-moment, and studied the nature of the corresponding variation in the total energy of the system. The z-component of the local Co spin moments $\mu_z^{Co}(\vec{R}_n)$ are constrained²⁷ by auxiliary constraining fields $h_{s,z}(\vec{R}_n)$, where n runs over the Co atoms (with volume S_n),

$$E\left(\mu_z^{Co}\right) = \min\left\{E_{DFT+U} + \sum_n h_{s,z}(\vec{R}_n) \times \left(\int_{S_n} \hat{z} \cdot \vec{\mu}^{Co}(\vec{r}) \mathrm{d}V - \mu_z^{Co}(\vec{R}_n)\right)\right\},\tag{1}$$

under the condition that $\mu_y^{Co}(\vec{R}_n) = 0$. The terms within the parenthesis in Eq. 1 gives the difference between the z-component of the magnetic moment that the Co atom has at a certain step of optimization and the zcomponent of the spin magnetic moment that we want the Co atom to have. A constraining field proportional to this difference is applied to force the z-component of the Co moment to the desired value. The variation of the corresponding energy is shown in Fig. 4.

We find from Fig. 4 (a), that the total energy of the system possesses mirror symmetry about the point $\mu_z^{Co} = 0$, i.e., if $\mu_z^{Co} \rightarrow -\mu_z^{Co}$, the total energy remains the same. This shows that the Co spin moment is a dominant magnetic order parameter, viz., the POP in the system. If it had been merely a SOP, the total energy of the system would not be mirror symmetric as a function of its variation, as can be seen from the extended Landau free energy theory, explained in details in the latter part of this section.

In order to see the effect of the Co spin moments on the spin moments of the Ir, we have further studied the variation of the components of the Ir spin moment as a function of the variation of the z-component of the Co moment, as discussed above. The resulting variation in Fig. 4 (b) shows that although x, y, and z-components of the Ir moments change as we vary the z-component of the Co moment (μ_z^{Co}), the total Ir moment remains almost constant. The rotation of the Ir moment as we change μ_z^{Co} , keeping the magnitude of the Ir moment unchanged is indicative of the fact that the Ir spin moment is not completely driven by the Co spin moment although the latter is a dominant POP for the Co magnetic state. Further, to see the effect of the POP of Co on the POP of Ir (which is the triakontadipole moment $w_{415}^{\rm Ir}$, as discussed latter in Table II), we also studied the corresponding variation which is depicted in Fig. 4 (b). As we can see from Fig. 4 (b), the magnitude of the triakontadipole moment $w_{415}^{\rm Ir}$ more or less remains constant with the variation of μ_z^{Co} , suggesting that the POPs of Co and Ir do not affect each other significantly.

Similar to the case of Co, we also did the fixed spin moment analysis for the Ir spin moment. For this study we suppress the dominant Co moment to be zero. In this case, we have fixed the y-component of the Ir spin moment, while the x and the z-components of the moment are optimized in a self-consistent calculation. It is clear from Fig. 4 (c) that the energy evolution with the variation of the y-component of the Ir moment (μ_u^{Ir}) shows a very different behaviour from its evolution with Co moment depicted in Fig. 4 (a). The point $\mu_y^{Ir} = 0$ is no longer a special point as the energy is not symmetric around that point. This behaviour is quite similar to the behaviour seen in $Sr_2IrO_4^{14}$. Based on the analysis of the extended Landau free energy theory, which we proceed to discuss next, it is possible to show that the asymmetry in the energy with the variation of the Ir spin moment originates from the fact that the said spin moment is just a SOP of the Ir magnetic state.

Extended Landau free energy analysis: The results of the fixed spin moment calculations, as discussed above, can be understood in the light of the extended Landau free energy analysis. In the present analysis, for simplicity we consider the magnetic OPs of Co and Ir sublattices in LCIO to be decoupled. Such assumption may be justified as the POPs of the two sublattices do not seem to affect each other significantly [see Fig. 4 (b)]. For the Co sublattice the spin moment μ_{Co} is the POP. Thus the Landau free energy ($\mathcal{F}_{Co}[\mu, w]$) of this sublattice in terms of the two independent weakly interacting TR odd OP spin moment μ_{Co} and the triakontadipole moment w_{Co} (which is the second most significant TR odd OP as can be seen from Table II in Sec. IV D) can be expressed as:

$$\mathcal{F}_{Co}[\mu_{Co}, w_{Co}] = a_0 \mu_{Co}^2 + b_0 w_{Co}^2 + a_1 \mu_{Co}^4 + g \mu_{Co} \cdot w_{Co} + \dots$$
(2)

where terms only of the order of w_{Co}^2 are kept. Similarly, the corresponding Landau free energy of the Ir sublattice $(\mathcal{F}_{Ir}[\mu_{Ir}, w_{Ir}])$ in terms of the two independent weakly interacting TR odd OP spin moment μ_{Ir} and the triakontadipole moment w_{Ir} , the POP of the Ir magnetic state (see Table II in Sec. IV D), can be expressed as:

$$\mathcal{F}_{Ir}[\mu_{Ir}, w_{Ir}] = a'_0 \mu_{Ir}^2 + b'_0 w_{Ir}^2 + b'_1 w_{Ir}^4 + g' \mu_{Ir} \cdot w_{Ir} + \dots, \qquad (3)$$

keeping only terms ~ $O(\mu_{Ir}^2)$. Thus the Landau free energy for the combined magnetic state can be expressed as,

$$\mathcal{F}_{Co-Ir}[\mu_{Co}, w_{Co}, \mu_{Ir}, w_{Ir}] = a_0 \mu_{Co}^2 + b_0 w_{Co}^2 + a_1 \mu_{Co}^4 + g \mu_{Co} \cdot w_{Co} + a'_0 \mu_{Ir}^2 + b'_0 w_{Ir}^2 + b'_1 w_{Ir}^4 + g' \mu_{Ir} \cdot w_{Ir} + \dots$$
(4)

We now show that the variation of the free energy in Eq. 4 is closely related to the fixed spin moment calculations discussed above. From the free energy expression Eq. 4, we can determine the possible values $[0, \pm M_{Co}]$ that μ_{Co} can spontaneously take using the condition (extremising \mathcal{F}_{Co-Ir} with respect to w_{Co} and μ_{Co}) $\frac{\partial \mathcal{F}_{Co-Ir}}{\partial w_{Co}} = \frac{\partial \mathcal{F}_{Co-Ir}}{\partial \mu_{Co}} = 0$. After some algebra we get, M_{Co} =0 or $\pm \sqrt{\frac{g^2 - 4a_0b_0}{8b_0a_1}}$. These three points correspond to the extrema in the free energy. Indeed, such a behaviour is observed in Fig. 4 (a), showing the mirror symmetry in the total energy of the system about the special point $\mu_{Co} = 0$. While below a certain temperature, where the coefficient $a_0 \leq 0$ the POP μ_{Co} spontaneously gets a value M_{Co} , the SOP w_{Co} gets an induced value through the interaction term even if the coefficient $b_0 > 0$.

Now, focussing on the Ir sublattice, we see that below a certain temperature, where the coefficient $b'_0 \leq 0$ the POP for the Ir sublattice w_{Ir} spontaneously gets a value $w_0 \neq 0$, determined by the condition $\frac{\partial \mathcal{F}_{Co-Ir}}{\partial w_{Ir}} =$

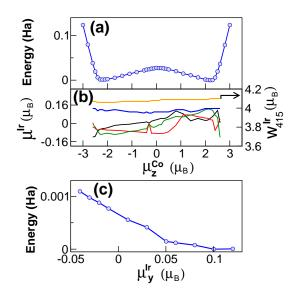


FIG. 4: Results of the fixed spin moment calculations. (a) The total energy as a function of the constrained spin magnetic moment component μ_z^{Co} (setting μ_y^{Co} to zero) at the Co-site of LCIO shows a quadratic behaviour about the equilibrium value of the moment. The point $\mu_z^{Co} = 0$ is a special point as the energy exhibits mirror symmetry about it, i.e., the energy remains the same as $\mu_z^{Co} \rightarrow -\mu_z^{Co}$ (see the extended Landau free energy analysis in the text for details). (b) The variation of the different components of the Ir spin moments $[\mu_x^{Ir}$ (black), μ_y^{Ir} (red), and μ_z^{Ir} (green)], the total spin moment $[\mu_{tot}^{Ir}$ (blue)], and the Ir triakontadipole moment $[w_{415}^{Ir}]$ (orange)] as a function of the z-component of the Co moment (μ_z^{Co}) . Although the individual components of the spin moment vary, the total spin moment μ_{tot}^{Ir} and the triakontadipole moment $w_{415}^{\rm Ir}$ remains more or less constant. (c) The energy variation in LCIO as a function of the variation of μ_y^{Ir} (suppressing the dominant Co moment), which resembles one of the parabolas described in Eq. 5. The energy variation is significantly different from that in (a), indicating that the spin moment is not the POP for the magnetism at the Ir site.

 $\frac{\partial \mathcal{F}_{Co-Ir}}{\partial \mu_{Ir}} = 0$. At this energy minimum the SOP μ_{Ir} gets an induced value through the interaction term although the coefficient $a'_0 > 0$. The value of this induced moment can be obtained from the condition $\frac{\partial \mathcal{F}_{Co-Ir}}{\partial \mu_{Ir}} = 0, \Rightarrow m_0 = -g'w_0/2a'_0$, once we know w_0 .

We can get the free energy variation with μ_{Ir} , viz., $\mathcal{F}_{Co-Ir}(\mu_{Ir})$, around this minimum when w_{Ir} is simultaneously optimized, i.e., under the constrain $\frac{\partial \mathcal{F}_{Co-Ir}}{\partial w_{Ir}} = 0$. For a weak interaction the POP is essentially constant $w_{Ir} \approx w_0$ as we vary μ_{Ir} . Further, μ_{Co} and w_{Co} being non-interacting with Ir, these OPs are not expected to change. Under this condition, the free energy given in Eq. 4 becomes,

$$\mathcal{F}_{Co-Ir}(m_{Ir}) = a'_0 \mu_{Ir}^2 + g' \mu_{Ir} \cdot w_{Ir}$$

$$\approx a'_0 (\mu_{Ir} - m_0)^2 + \text{const}, \qquad (5)$$

where we have used the value of the induced moment $m_0 = -g'w_0/2a'_0$, as obtained earlier. From the above

expression of the free energy, it is clear that there exist two degenerate energy minima at $\{m_0, w_0\}$ and $\{-m_0, -w_0\}$, for the TR symmetric free energy, i.e., $\mathcal{F}_{Co-Ir}[\mu_{Ir}, w_{Ir}] = \mathcal{F}_{Co-Ir}[-\mu_{Ir}, -w_{Ir}]$. Hence one can deduce that there have to be two independent parabolas of Eq. (5) centered at $\pm m_0$, respectively. One of these two parabolic behaviours is near about obtained in Fig. 4 (c).

Note that the free energy model (4) considered in the above analysis igonres the non-collinear magnetic structure of LCIO. The appropriate model for the noncollinear magnetic structure, reflecting the underlying lattice symmetry, should be more complex²⁸. Nevertheless, the simple model, discussed above, provides useful insight into the behavior of the free energy with the variation of the primary and the secondary order parameters that help to interpret the fixed spin moment results. We now proceed to detect the POP using the magnetic multipole analysis.

D. Magnetic Multipole Analysis

In this section, using the magnetic multipole analysis we will determine the POP responsible for the magnetism at the Co and Ir site. In order to do so, the computed stable magnetic states for both LCIO and LZIO are expanded in terms of the multipole tensors w^{kpr} , a brief description of which is given in the Appendix. In terms of the said multipole moments the on-site exchange energy for a state (\mathbf{E}_x) can be expanded as²⁰:

$$E_x = \frac{1}{2} \sum_{kpr} K_{kpr} w^{kpr} \cdot w^{kpr}, \qquad (6)$$

where K_{kpr} are the corresponding exchange energy coefficients¹⁹. The exchange energy associated with a multipole is a measure of its stability. The hierarchy of the significant multipoles associated with Co atom and Ir atom are listed in Table II. Note that only the multipoles which have odd TR symmetry are listed in the Table as they are the magnetic multipoles, responsible for the formation of the stable magnetic states in LCIO and LZIO.

Concepts of Polarization: It is noteworthy that in Table II, the quantity π^{kpr} , known as "polarization", is useful to compare the magnitudes of different multipole tensors instead of w^{kpr} , the former being a normalization independent quantity. To understand this fact, let us start from the condition that the density matrix D satisfies the relation $\text{Tr}D \geq \text{Tr}D^2$. This condition translates to the criteria²⁰

$$\sum_{t} \sum_{kpr \neq 000} 2(2\ell+1)(2k+1)(2p+1)(2r+1)|N_{kpr\ell} w_t^{kpr}|^2$$
$$= \sum_{t} \sum_{kpr \neq 000} \pi_t^{kpr} \le nn_h, \tag{7}$$

where $n_h = 2(2\ell+1) - n$, *n* being the number of electrons in the *d* orbital (l = 2) and n_h is the number of holes. The entity

$$\pi_t^{kpr} = 2(2\ell+1)(2k+1)(2p+1)(2r+1)|N_{kpr\ell} w_t^{kpr}|^2 \tag{8}$$

is the tth element of the "polarization" π^{kpr} . Since $N_{kpr\ell}$ is the normalization factor for the multipole moment w^{kpr} , the construction of the moments involve multiplication by the factor $N_{kpr\ell}^{-1}$. However, as the expression for the "polarization" involves the product $N_{kpr\ell} w^{kpr}$, π^{kpr} is independent of the normalization constant $N_{kpr\ell}$, and therefore is useful to compare the strengths of the different multipole tensors. The multipole moments, obtained by acting the multipole operator on the density matrix, represent the various polarization channels of the density occupation matrix, viz., spin polarization, orbital polarization, octupole polarization, and so on. Only w^{000} correspond to the total charge of the system. Therefore, if all multipole moments other than w^{000} are 0, then the system is unpolarized. This is why the quantity π^{kpr} is called "polarization" which is nothing but the trace of square of the density matrix, and involves the square of all multipole moments other than w^{000} . So, all contributions, excluding kpr = 000, add up to a total polarization

$$\pi^{\text{tot}} = \sum_{t} \sum_{kpr \neq 000} \pi_t^{kpr}.$$
 (9)

LCIO: As we can see from Table II the exchange energy $E_{\mathbf{x}}^{kpr}$ and the polarization π^{kpr} associated with the magnetic multipole corresponding to the Co-spin moment is the highest. This reconfirms our earlier detection of the Co spin moment as the POP for the Co magnetic state. The triakontadipole moment which is formed by coupling of spin and orbital moment is the next significant magnetic OP. On the other hand, for the Ir atom, as is evident from Table II, the most significant multipole is the triakontadipole moment. The exchange energy and the polarization is highest for the said moment amongst all the magnetic multipole moments corresponding to the Ir magnetic state. So, the mentioned magnetic state is primarily formed by the triakontadipole moment, i.e., it is the POP for the state. Note that the magnitude of the spin moment μ_s is only $0.07\mu_B/\text{Ir}$ (See Table II), as it is a SOP induced by the POP triakontadipole moment. As a result, the total moment at the Ir site also significantly deviates from 1 μ_B , the value predicted within the $j_{\text{eff}} = 1/2 \text{ model}^1$. We note that the orbital to spin moment ratio in LCIO is ~ 2.1, similar to the value $\frac{\mu_l}{\mu_c}$ ~ 2, predicted from the $j_{\text{eff}} = 1/2 \text{ model}^1$.

Further, to gain insights into the role of the SOC in LCIO we turned off the SOC, performing a DFT+U only study. In this case, the values of the most significant tensor moments of the said system are listed in Table III. As we can see from Table III if the effect of SOC is not considered, the spin moment becomes the dominant magnetic multipole for the Ir atom and its magnitude increases to 0.46 μ_B /Ir. Thus SOC plays the major role in promoting the higher order multipole moment,

TABLE II: Detail of the TR odd tensor moments in LCIO and LZIO. In LCIO, tensor moments are listed for both Co (3d constituent) and Ir (5d constituent) sites. The listed magnitude of the polarization π^{kpr} and the corresponding onsite exchange energies E_x^{kpr} clearly show that while the spin moment is the POP for the magnetism in Co, the POP for the Ir magnetism is triakontadipole both in LCIO and LZIO.

Name of	kpr	LCIO						LZIO		
multipole		Tensor moments at the			Tensor moments at the		Tensor moments at the			
		Co site			Ir site			Ir site		
		$E_{\mathbf{x}}^{kpr}$	w_{kpr}	π^{kpr}	$E_{\mathbf{x}}^{kpr}$	w_{kpr}	π^{kpr}	$E_{\mathbf{x}}^{kpr}$	w_{kpr}	π^{kpr}
		$\mathrm{meV}/\mathrm{atom}$	μ_B/atom		$\mathrm{meV}/\mathrm{atom}$	μ_B/atom		$\mathrm{meV}/\mathrm{atom}$	μ_B/atom	
Spin	011	-1423.84	2.37	0.254	-0.71	0.065	0.0002	-2.77	0.091	0.0003
Moment										
Orbital	101	-14.90	0.224	0.005	-3.11	0.149	0.002	-7.45	0.325	0.002
Moment										
Octupole	413	-89.92	4.12	0.024	-0.45	0.397	0.0002	0.74	0.36	0.0002
Moment										
Hexadecapole	414	-166.29	3.71	0.045	-0.84	0.36	0.0004	-0.56	0.21	0.0001
Moment										
Triakontadipole	415	-512.69	8.80	0.138	-58.75	4.07	0.026	-120.00	4.11	0.026

TABLE III: Multipole moments at the Co and Ir sites in LCIO in the absence of SOC.

Element	Name of	kpr	w_{kpr}	$E_{\rm X}^{kpr}$	π^{kpr}
	Multipole				
			μ_B/atom	$\mathrm{meV}/\mathrm{atom}$	
Со	Spin Moment	011	2.53	-3229.36	0.29
	Orbital Moment	101	0.00	0.00	0.00
	Triakontadipole	415	6.45	-551.22	0.07
Ir	Spin Moment	011	0.46	-72.33	0.01
	Orbital Moment	101	0.00	0.00	0.00
	Triakontadipole	415	2.59	-47.56	0.01

the triakontadipole moment, to be the POP to drive the magnetic state. Very interestingly, in this situation the Co and Ir moments are ferromagnetically coupled. This, further, points out the importance of the SOC in driving the non-collinear magnetic structure in the system.

LZIO: Similar to LCIO, the listed hierarchy of the tensor moments [see Table II] at the Ir site in LZIO clearly shows that the triakontadipole moment is the POP responsible for the Ir magnetic state with the highest exchange energy and polarization associated with it. We note that the orbital to spin moment ratio $\frac{\mu_i}{\mu_s}$ in LZIO is as large as 3, similar to the other reported d^5 iridates²⁹. The larger $\frac{\mu_i}{\mu_s}$ ratio as well as the larger exchange energy corresponding to the triakontadipole moment at the Ir site in LZIO as compared to LCIO may be attributed to the enhanced effective SOC in the former compound due to the associated relatively smaller band width and weaker noncubic crystal field, as discussed earlier. In spite of the enhanced effective SOC in LZIO, the multipole analysis clearly shows that the Co magnetic states (with the spin moment as the POP) hardly affects the Ir magnetic state (having triakontadipole as the POP).

E. Tight-binding Analysis

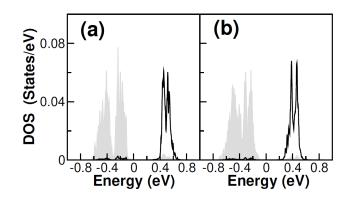


FIG. 5: The results of the tight-binding model (10) for Ir- t_{2g} orbitals. The Ir- t_{2g} density of states, projected onto $j_{\text{eff}} = 1/2$ (solid line) and $j_{\text{eff}} = 3/2$ (shaded region) (a) including and (b) excluding the effect of Co-*d* states in LCIO. The very small change in the mixing between $j_{\text{eff}} = 1/2$ and $j_{\text{eff}} = 3/2$ states in both the cases indicate that Co-*d* states hardly affect the Ir *d* states.

The impact of the Co-d states on the Ir-d states are, further, studied within a tight-binding (TB) analysis. We have constructed a low-energy Ir- t_{2g} only TB model Hamiltonian in presence of SOC:

$$\mathcal{H} = \mathcal{H}_{kin} + \mathcal{H}_{soc}$$
$$= \sum_{i\mu\sigma,j\nu\sigma} t^{\mu\nu}_{ij} c^{\dagger}_{i\mu\sigma} c_{j\nu\sigma} + \frac{\lambda}{2} \sum_{i\eta} \sum_{\mu\sigma,\nu\sigma'} c^{\dagger}_{i\mu\sigma} L^{\eta}_{\mu\nu} \Sigma^{\eta}_{\sigma\sigma'} c_{i\nu\sigma'},$$
(10)

where $i - \mu - \sigma$ represent the site-orbital-spin indices, η denotes the three cartesian components, λ is the SOC constant that couples the orbital angular momentum \vec{L} and the spin $\vec{s} = \frac{1}{2}\vec{\Sigma}$ of the electron, and $t_{ij}^{\mu\nu}$ represent the hopping between Ir- t_{2g} orbitals, extracted from the DFT calculation using NMTO downfolding method²⁴. Hopping up to six nearest neighbors are considered in the model. The NMTO downfolding calculation is carried out first keeping only the $\operatorname{Ir}-t_{2g}$ states and then keeping both $\operatorname{Ir}-t_{2q}$ states and $\operatorname{Co}-d$ states in the basis. Therefore, we have the hopping parameters between the Ir t_{2q} orbitals including and excluding the effect of Co-d states respectively. The densities of states for the Hamiltonian (10) is calculated with the Lorentzian-broadening for these two cases and are projected on to the $j_{\text{eff}} = 3/2$ and $j_{\text{eff}} = 1/2$ states of Ir atom as shown in Fig 5. As it is clear from Fig 5, the mixing between $j_{\text{eff}} = 3/2$ and $j_{\text{eff}} = 1/2$ states are almost unaffected with the inclusion of the effect of Co-d states. This indicates that the Co-dstates do not alter the spin-orbit entangled $\text{Ir-}j_{\text{eff}} = 1/2$ states in agreement with the multipole analysis.

V. SUMMARY

In summary, a comprehensive study of the magnetism in the double perovskite compound LCIO, having both magnetic 3d (Co) and 5d (Ir) TM atoms is performed in the present work using fixed spin moment and magnetic multipole analysis. In order to comparitively decipher the effect of the magnetic 3d TM species on the TR odd state of Ir, the isostructural double perovskite iridate LZIO, having a non-magnetic 3d and the same 5d (Ir) TM species, has also been studied. From the comparisons of the noncubic crystal fields arising from the distortions in the respective crystal structures, band-width, and Ir-O covalency we had inferred that the effect of SOC would be more predominant in LZIO than in LCIO.

A detailed fixed spin moment analysis in the light of the extended Landau free energy analysis and the multipole analysis provide useful insights into the magnetic order parameters responsible for magnetism in the 3d and 5d species in LCIO. From the fixed spin moment analysis, we detect that the Co-spin moment is the dominant POP for the magnetic state of Co. This is, however, not the case for the 5d species Ir as the Ir spin moment is merely a SOP. Explicit magnetic multipole analysis shows that the Ir magnetic state is primarily driven by the spin-orbit coupled higher order magnetic multipole moment, the triakontadipole moment. Comparison with the isostructural LZIO, although shows a larger exchange energy associated with the triakontadipole moment in LZIO, indicating a stronger effective SOC in this material compared to LCIO, the identification of the triakontadipole moment as the POP at the Ir site in LCIO clarifies the existence of the spin-orbit entangled $\operatorname{Ir}-d$ states even in presence of Co-d states. This is, further, corroborated by the tight-binding analysis, which confirms negligible influence of the Co-d states on the Ir- $j_{\text{eff}} = 1/2$ states in LCIO. The multipole ordering in LCIO may manifest itself in the magnetic susceptibility measurements, in which a change in the slope of the inverse susceptibility may be observed. Interestingly, such a behavior is observed for LCIO¹¹. Our work, therefore, calls for further mesurements in this direction for the experimental confirmation of the computed mutipole ordering in LCIO. Furthermore, the computed hierarchy of the relevant multipoles in LCIO may also be captured in neutron diffraction experiments by determining their relative intensity contributions to the magnetic neutron Bragg spots³⁰. Finally, LCIO being a representative of the 3d-5d double perovskite family, the results of the present work provide a guidance to understand the magnetism in this broad family of materials.

VI. ACKNOWLEDGEMENT

The authors thank Indra Dasgupta for useful discussions. SG would like to thank Lars Nordström and Oscar Grånäs for valuable suggestions and guidance during the course of this work.

APPENDIX: MULTIPOLE ANALYSIS

The Hartree-Fock term (E_{HF}) in the LDA+U method is given by,

$$E_{HF} = \frac{1}{2} \sum_{abcd} \rho_{ac} [\langle ab|q|cd \rangle - \langle ab|q|dc \rangle] \rho_{bd}, \qquad (11)$$

where ρ_{ac} is an element of the density matrix D, discussed previously, that acts as an occupation matrix and a, b, c and d are single-electron states. The interaction term $\langle ab|q|cd \rangle = \int \psi_a^{\dagger}(1)\psi_b^{\dagger}(2)q(r_{12})\psi_c(1)\psi_d(2)d(1)d(2)$ signifies interaction between electrons (1) and (2). The wave function ψ is a single-electron wave function for a state with magnetic and spin quantum numbers m and s respectively. The interaction is taken to be of the form of a screened Coulomb interaction in the present study. So, $q(r_1, r_2) = \frac{e^{-\lambda r_{12}}}{r_{12}}$, where λ is the screening parameter. The interaction term can be expressed in terms of spherical harmonics. Using Wigner 3j, 6j and 9j symbols^{19,31,32} and Slater integrals³³ the Hartree-Fock energy E_{HF} can be expressed in terms of the irreducible spherical tensors known as multipole tensors, a detail description of which can be found in Ref. 19.

- * Email: ganguly.shreemoyee@gmail.com
- [†] Email: bhowals@missouri.edu
- ¹ B.J. Kim, H. Jin, S.J. Moon, J.Y. Kim, B.G. Park, C.S. Leem, J. Yu, T.W. Noh, C. Kim, S.J. Oh, J.H. Park, V. Durairaj, G. Cao, and E. Rotenberg, Phys. Rev. Lett. **101**, 076402 (2008).
- ² D. Pesin and L. Balents, Nat. Phys. **6**,376(2010).
- ³ Y. Sun, Y. Zhang, C.-X. Liu, C. Felser, and Binghai Yan, Phys. Rev. B **95**, 235104 (2017).
- ⁴ A. S. Patri, K. Hwang, H.-W. Lee, and Y. B. Kim, Sci. Rep. 8, 8052 (2018).
- ⁵ S. Bhowal and S. Satpathy, Dirac nodal lines and large spin Hall effect in the 6H-perovskite iridate Ba₃TiIr₂O₉, Phys. Rev. B **100**, 115101 (2019).
- ⁶ J. Nichols, X. Gao, S. Lee, T. L. Meyer, J. W. Freeland, V. Lauter, D. Yi, J. Liu, D. Haskel, J. R. Petrie1, E.-J. Guo, A. Herklotz, D. Lee, T. Z. Ward, G. Eres, M. R. Fitzsimmons, and H. N. Lee, Nat. Commun. 7, 12721 (2016).
- ⁷ S. Bhowal and S. Satpathy, npj Computational Materials **5** (1), 61 (2019); S. Bhowal and S. Satpathy, Phys. Rev. B **99**, 245145 (2019).
- ⁸ A. Kolchinskaya, P. Komissinskiy, M. Baghaie Yazdi, M. Vafaee, D. Mikhailova, N. Narayanan, H. Ehrenberg, F. Wilhelm, A. Rogalev and L. Alff, Phys. Rev. B 85, 224422 (2012).
- ⁹ N. Narayanan, D. Mikhailova, A. Senyshyn, D. M. Trots, R. Laskowski, P. Blaha, K. Schwarz, H. Fuess, and H. Ehrenberg, Phys. Rev. B 82, 24403 (2010).
- ¹⁰ R. C. Currie, J. F. Vente, E. Frikkee, and D. J. W. Ijdo, J. Solid State Chem. **116**, 199 (1995).
- ¹¹ M-C. Lee, C. H. Sohn, S. Y. Kim, K. D. Lee, C. J. Won, N. Hur, J-Y. Kim, D-Y. Cho and T. W. Noh, J. Phys.: Condens. Matter **27**, 336002 (2015).
- ¹² P. D. Battle and J. G. Gore J. Mater. Chem. 6, 1375 (1996).
- ¹³ G. Cao, A. Subedi, S. Calder, J-Q. Yan, J. Yi, Z. Gai, L. Poudel, D.J. Singh, M.D. Lumsden, A.D. Christianson, B.C. Sales and D. Mandrus, Phys. Rev. B 87, 155136 (2013); A. A. Aczel, J. P. Clancy, Q. Chen, H. D. Zhou, D. Reig-i-Plessis, G. J. MacDougall, J. P. C. Ruff, M. H. Upton, Z. Islam, T. J. Williams, S. Calder, and J.-Q. Yan, Phys. Rev. B 99, 134417 (2019).
- ¹⁴ Shreemoyee Ganguly, O. Grånäs and L. Nordström, Phys.

Rev. B **91**, 020404(R) (2015).

- ¹⁵ F. Ye, S. Chi, B.C. Chakoumakos, J.A. Fernandez-Baca, T. Qi, and G. Cao, Phys. Rev. B 87, 140406(R) (2013).
- ¹⁶ H. Zhang, K. Haule, and D. Vanderbilt, Phys. Rev. Lett. 111, 246402 (2009).
- ¹⁷ ELK is available at http://elk.sourceforge.net.
- ¹⁸ D. Singh and L. Nordström Planewaves, Pseudopotentials, and the LAPW method, Springer Verlag, New York, (2006).
- ¹⁹ F. Bultmark, F. Cricchio, O. Grånäs and L. Nordström, Phys. Rev. B 80, 035121 (2009).
- ²⁰ F. Cricchio, O. Grånäs and L. Nordström, Eur. Phys. Lett. 94, 57009 (2011).
- ²¹ O. K. Andersen and T. Saha-Dasgupta, Phys. Rev. B 62, R16219 (2000).
- ²² O. K. Andersen, T. Saha-Dasgupta, R. W. Tank, C. Arcangeli, O. Jepsen, and G. Krier, Electronic Structure and Physical Properties of Solids. The Uses of the LMTO Method, Springer Lecture Notes in Physics (Berlin: Springer), 3 (2000).
- ²³ O. K. Andersen, T. Saha-Dasgupta, and S. Ezhov, Thirdgeneration muffin-tin orbitals, Bull. Mater. Sci. 26, 19 (2003).
- ²⁴ O.K. Andersen and O. Jepsen, Phys. Rev. Lett. **53**, 2571 (1984).
- ²⁵ R. Dronskowski, and P.E. Bloechl, J. Phys. Chem. 97, 8617(1993).
- ²⁶ J. M. Perez-Mato, S.V. Gallego, E.S. Tasci, L. Elcoro, G. de la Flor, and M.I. Aroyo, Annu. Rev. Mater. Res. 45, 217 (2015).
- ²⁷ P.H. Dederichs, S. Blügel, R. Zeller, and H. Akai, Phys. Rev. Lett. **53**, 2512 (1984).
- ²⁸ A. B. Harris, Phys. Rev. B **96**, 054422 (2017).
- ²⁹ M. A. Laguna-Marco, D. Haskel, N. Souza-Neto, J. C. Lang, V.V. Krishnamurthy, S. Chikara, G. Cao, and M. van Veenendaal, Phys Rev Lett. **105**, 216407 (2010).
- ³⁰ S. W. Lovesey and D. D. Khalyavin, J. Phys.: Condens. Matter **26**, 322201 (2014).
- ³¹ E.U. Condon and G.H. Shortley, The Theory of Atomic Spectra, The University Press, Cambridge (1935).
- ³² G. Racah, Phys. Rev. **62**, 438 (1942).
- ³³ J.C. Slater, Phys. Rev. **34**, 1293 (1929).