Conway's drum quilts

Peter G. Doyle

Version 1.0 dated 15 June 2020 No Copyright*

Abstract

A 'transplantable pair' is a pair of glueing diagrams that can be used to create pairs of plane domains that are isospectral for the Laplace operator. We present a host of transplantable pairs worked out by John Conway using his theory of quilts.

1 Introduction

A 'transplantable pair' is a pair of glueing diagrams that can be used to create pairs of plane domains or other spaces that are isospectral for the Laplace operator. The pair is metonymically 'transplantable' because isospectrality of the glued spaces can be proven using Peter Buser's transplantation method, as explained by Buser, Conway, et al. [1] and Conway [3].

John Conway produced a host of transplantable pairs by applying his theory of quilts to small projective groups. I helped by watching admiringly. In this paper I have reproduced his catalog of pairs. The sizes of these pairs are 7, 11, 13, 15, and 21. In [1] we presented the sixteen pairs of sizes 7, 13, and 15, which are treelike and thus give planar isospectral domains. We also presented one of the size 21 pairs, here labeled pair 21(7), which yields the 'homophonic' domains shown in Figure 1. Conway [4, p. 249] dubbed these domains 'peacocks rampant and couchant'.

^{*}The author(s) hereby waive all copyright and related or neighboring rights to this work, and dedicate it to the public domain. This applies worldwide.

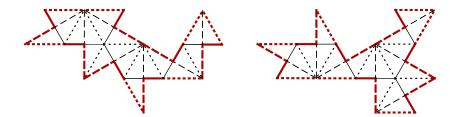


Figure 1: Peacocks rampant and couchant

A transplantable pair can be thought of as arising from a pair of finite permutation actions of the free group on generators a, b, c. These actions are equivalent as linear representations but (if the pair is to be of any use) not as permutation representations. In the examples at hand, each representing permutation is an involution, so these representations factor through the quotient $F = \langle a, b, c : a^2 = b^2 = c^2 = 1 \rangle$, the free product of three copies of the group of order 2.

From any transplantable pair we can get other pairs through the process of braiding, which amounts to precomposing the permutation representations with automorphisms of F, called L and R:

$$L : (a, b, c) \mapsto (aba^{-1}, a, c);$$
$$R : (a, b, c) \mapsto (a, c, cbc^{-1}).$$

Left-braiding a permutation representation ρ can be viewed as first conjugating $\rho(b)$ by $\rho(a)$, i.e. applying the permutation $\rho(a)$ to each index in the cycle representation of $\rho(b)$, and then switching $\rho(a)$ with the new $\rho(b)$. Right-braiding is the same, only with c taking over the role of a.

Pairs of permutations that are equivalent in this way belong to the same *quilt*. We identify pairs that differ only by permuting a, b, c, or by reversing the pair. A quilt has extra structure which we are ignoring here: See Conway and Hsu [5]. This structure makes it easier to understand and enumerate the pairs. But the computer has no trouble churning out all the pairs belonging to the same quilt.

So despite the title and what you might reasonably expect, the only place you will find quilts here is in Appendix A, which reproduces Conway's original quilt calculations.

First we will present the glueing diagrams, and then the corresponding hyperbolic orbifolds.

2 Transplantation diagrams

In the diagrams that follow, the points being permuted are represented by triangles. The permutations corresponding to a, b, c are represented by lines of three styles: dotted, dashed, and solid. Black lines separate pairs of points that are interchanged by the permutation, while red lines (which are also made thicker) indicate fixed points. Red lines in the interior of the diagram separate points that are each fixed, rather than interchanged. Sometimes black lines occur on the boundary of the diagram, which means that the boundary must be glued up. The computer has taken care to lay out the diagrams so that there is at most one pair of thin boundary lines of each type (dotted, dashed, or solid), so that even without the usual glueing arrows there is no ambiguity of how the boundary is to be glued up.

To refer to these pairs, we will write 7(1) for the first pair of quilt 7, 13a(5) for the fifth pair of quilt 13a, etc. This numbering is canonical, given the starting triple (a, b, c), because the quilt has been explored by a 'left-first search'. More canonical, but more cumbersome, are the Conway symbols of the simplest hyperbolic orbifolds that can be obtained from the pair: See Section 3.

For historical reasons, the four quilts of size 11 are called 11f, 11g, 11h, 11i. The missing quilts (whose diagrams actually have size 12) are to be found in raw form in Appendix A.

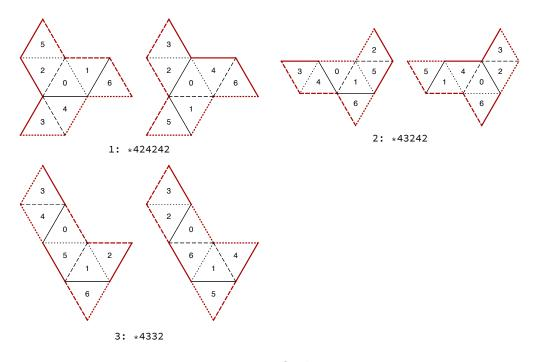


Figure 2: Quilt 7

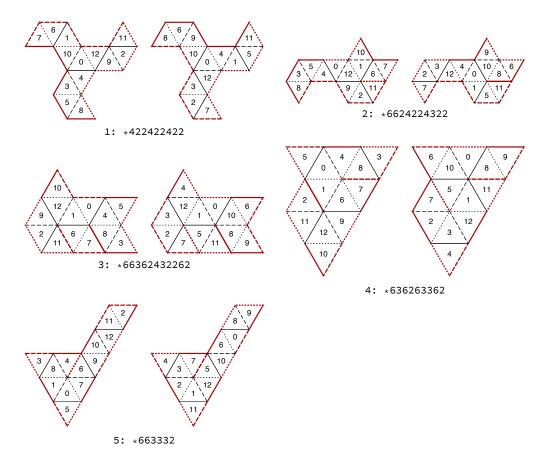


Figure 3: Quilt 13a

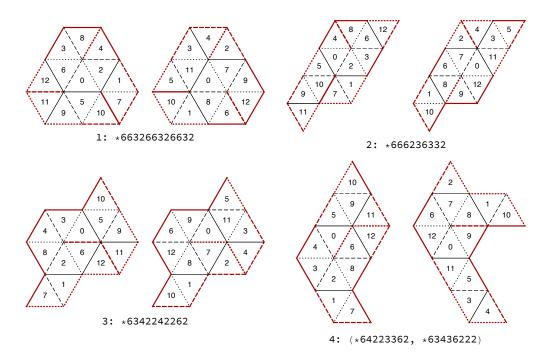


Figure 4: Quilt 13b

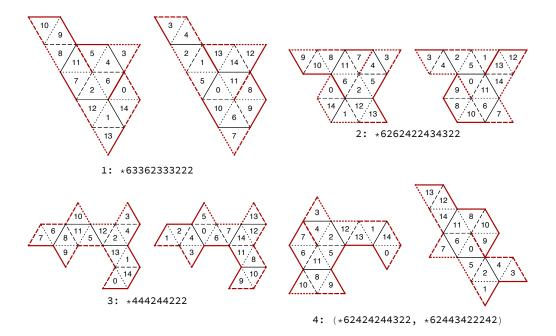


Figure 5: Quilt 15

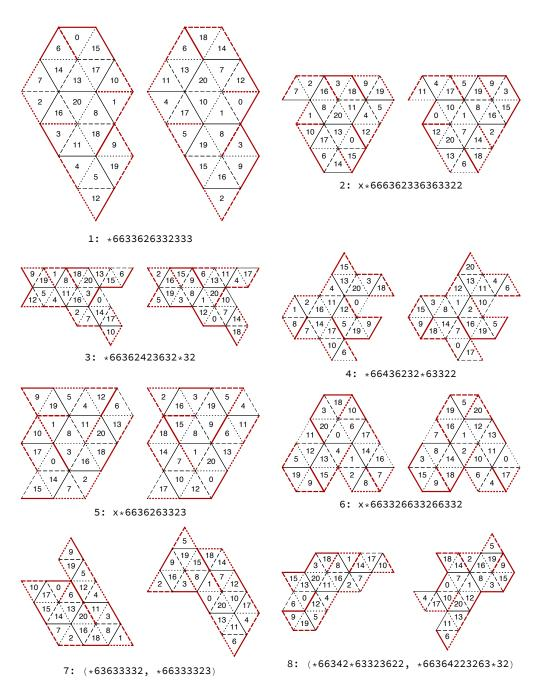


Figure 6: Quilt 21

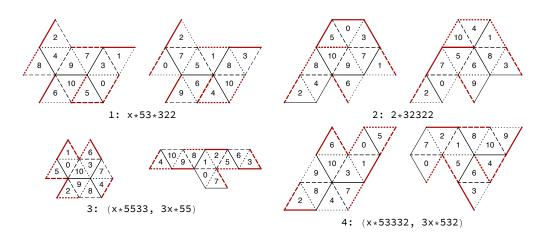


Figure 7: Quilt 11f

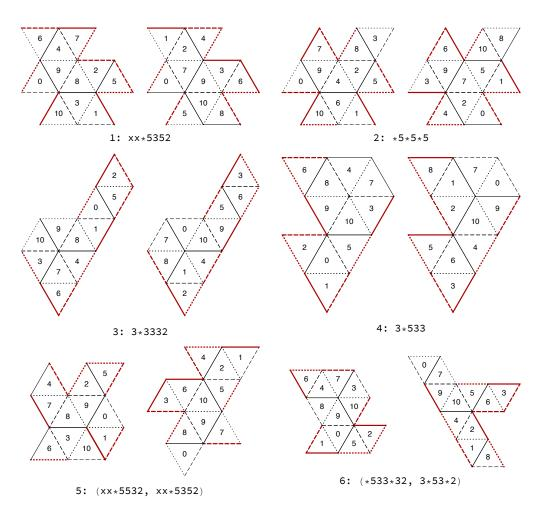


Figure 8: Quilt 11g

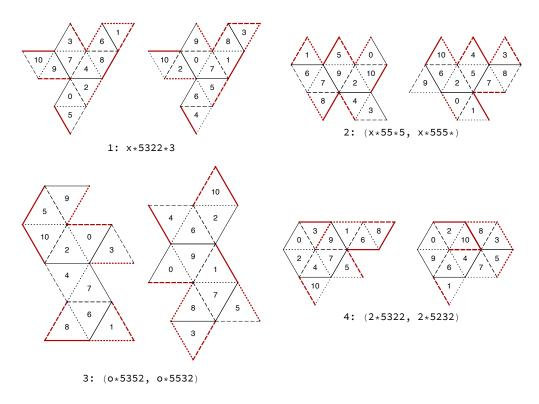


Figure 9: Quilt 11h

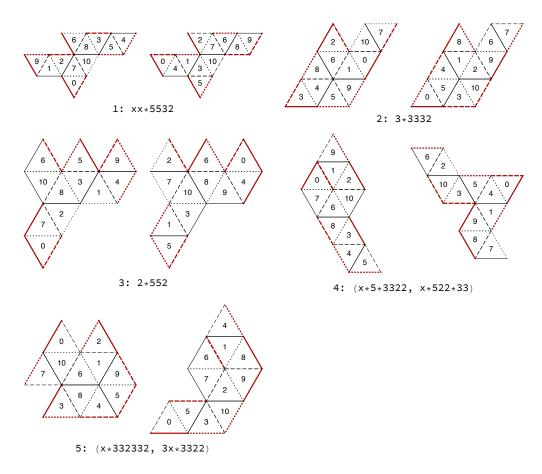


Figure 10: Quilt 11i

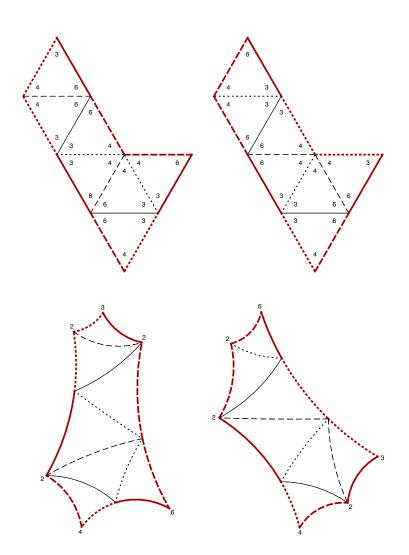


Figure 11: Isospectral hyperbolic hexagons arising from diagram 7(3).

3 Hyperbolic orbifolds

Here are the hyperbolic orbifolds corresponding to these transplantable pairs. These are the simplest hyperbolic orbifolds that can be produced using the glueing data. To get them, for the basic triangle we prescribe angles just small enough to make each interior cone point have cone angle evenly dividing τ , and each boundary corner have angle evenly dividing $\tau/2$. When the

members of the pair differ only by permuting the labels a, b, c, the resulting orbifolds are isometric: To get non-isometric pairs we will need to destroy this symmetry by taking one or more of the triangles smaller. Thus, for example, from the pair 7(3) we get the isospectral hexagons shown in Figure 11. This is presumably the simplest pair of isospectral hyperbolic 2-orbifolds.

Each figure gives Conway's notation (see Conway [2]) for the associated orbifolds.

Note. The pairs show here are isospectral as hyperbolic 2-orbifolds. We can demote an orbifold to a manifold with boundary, and we will still have isospectrality if we impose Neumann boundary conditions. Dirichlet boundary conditions also work, provided that the manifold with boundary is orientable. This will be the case when the diagrams are treelike, or more generally, when all cycles have even length. If there are cycles of odd length, when we put Dirichlet boundary conditions we must also use twisted functions, i.e. sections of a non-trivial bundle, which change sign when you travel around an orientation-reversing path.

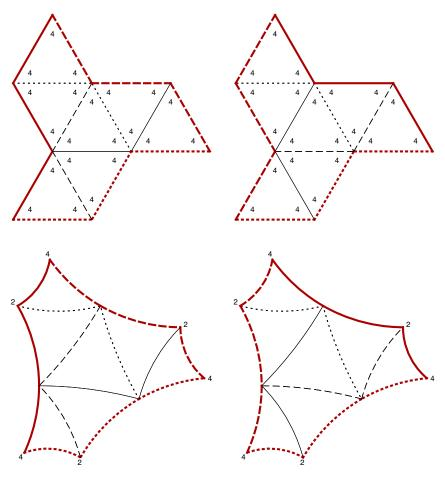




Figure 12: Pair 7(1)

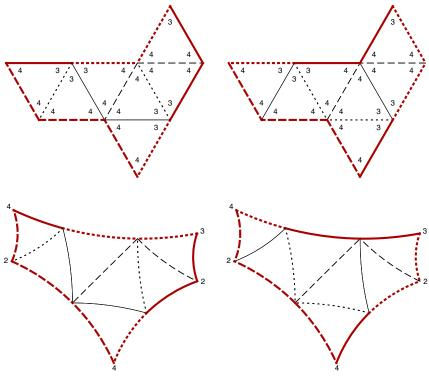




Figure 13: Pair 7(2)

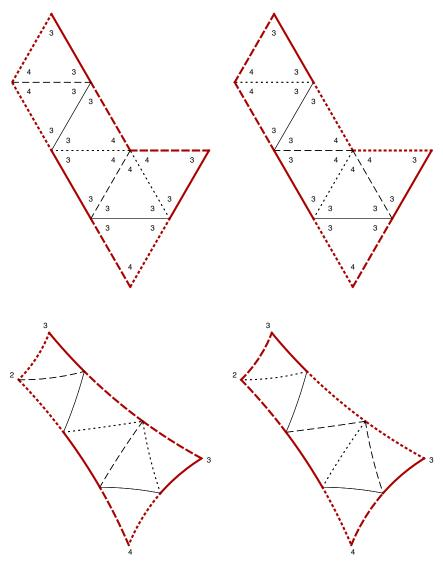




Figure 14: Pair 7(3)

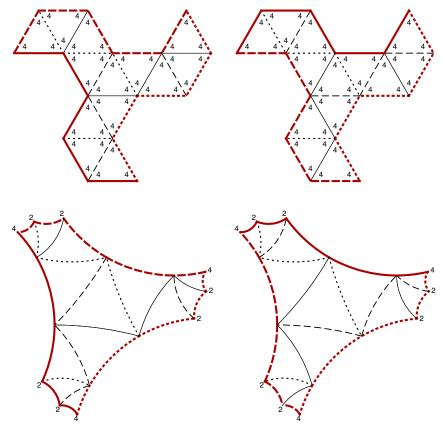
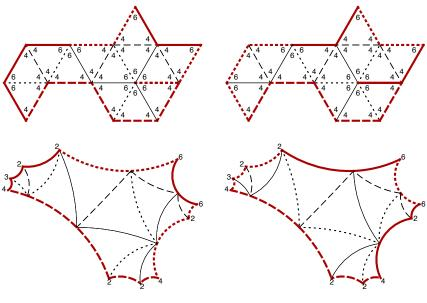
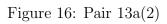


Figure 15: Pair 13a(1)



*6624224322



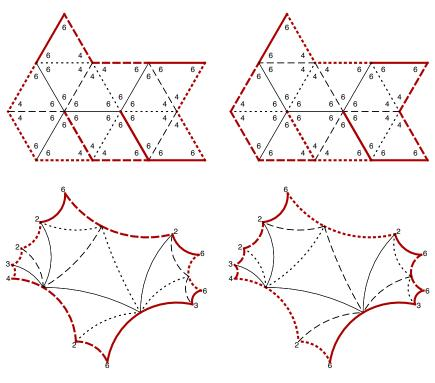


Figure 17: Pair 13a(3)

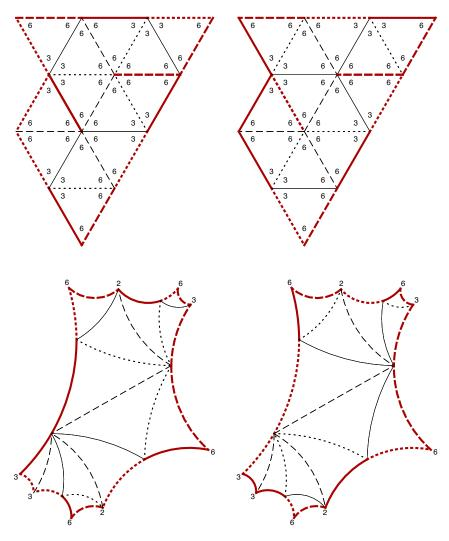


Figure 18: Pair 13a(4)

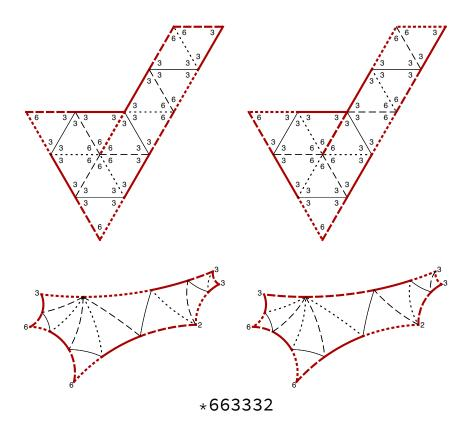


Figure 19: Pair 13a(5)

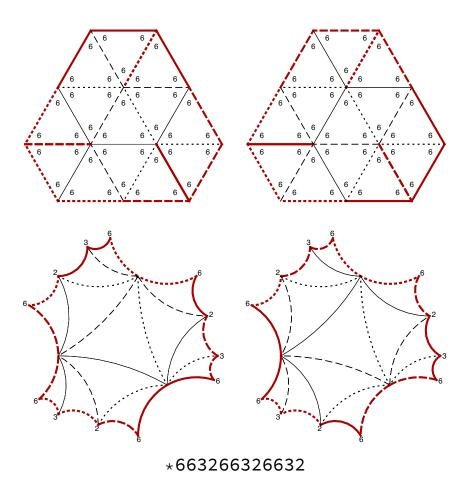


Figure 20: Pair 13b(1)

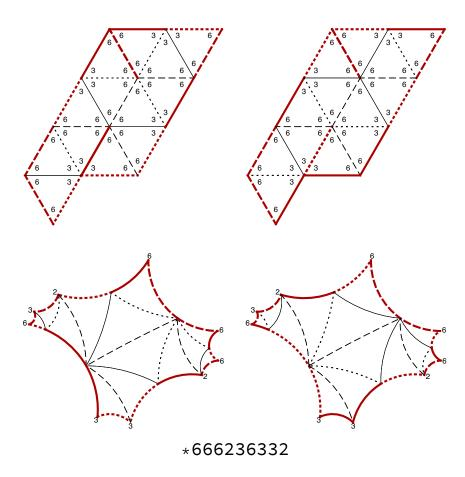


Figure 21: Pair 13b(2)

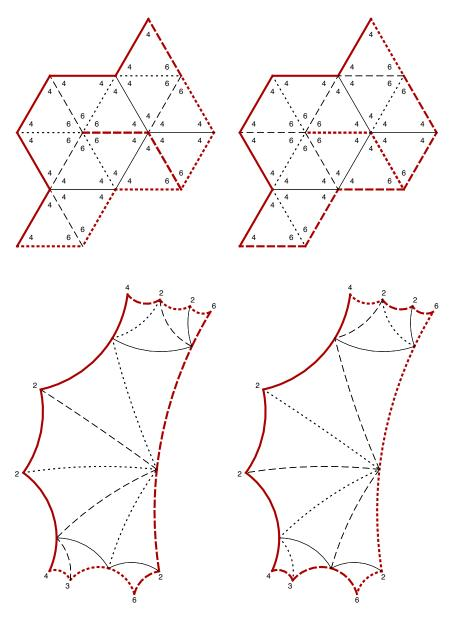


Figure 22: Pair 13b(3)

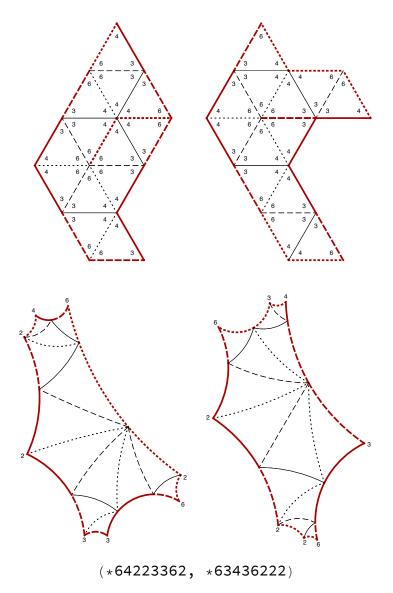


Figure 23: Pair 13b(4)

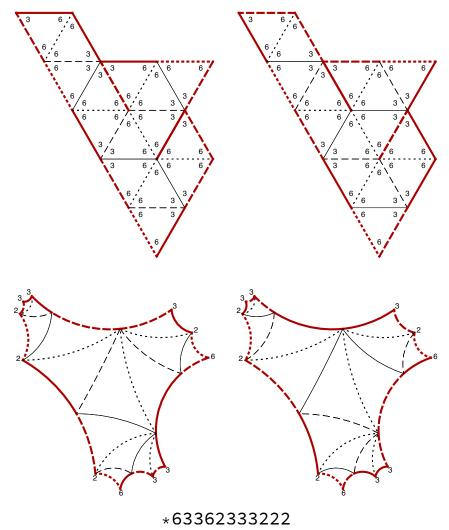


Figure 24: Pair 15(1)

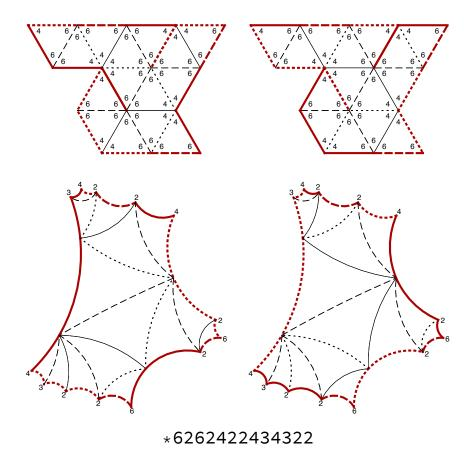


Figure 25: Pair 15(2)

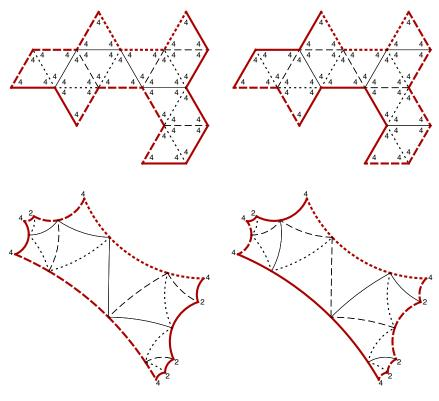




Figure 26: Pair 15(3)

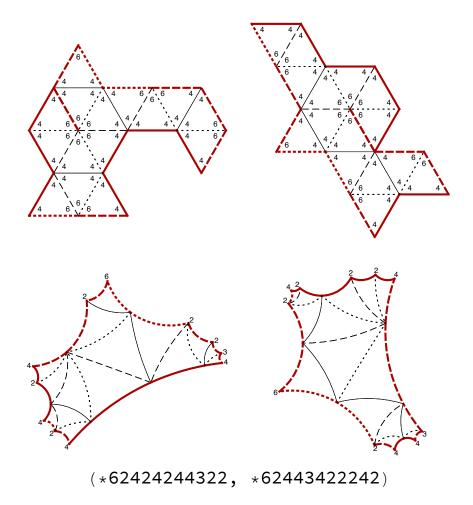


Figure 27: Pair 15(4)

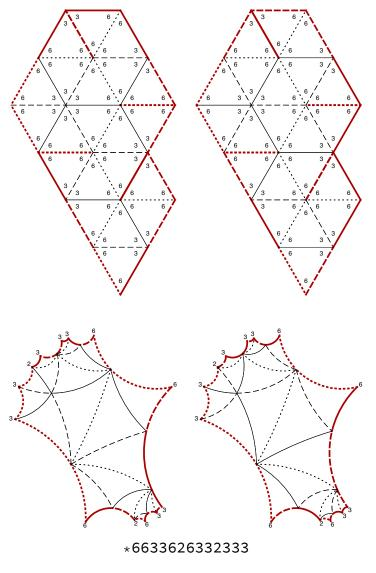


Figure 28: Pair 21(1)

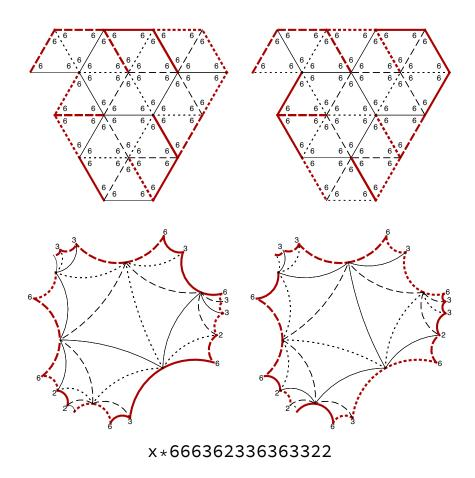
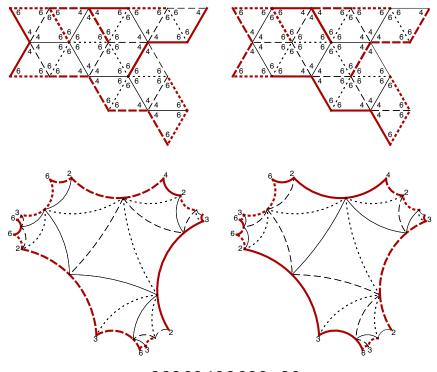
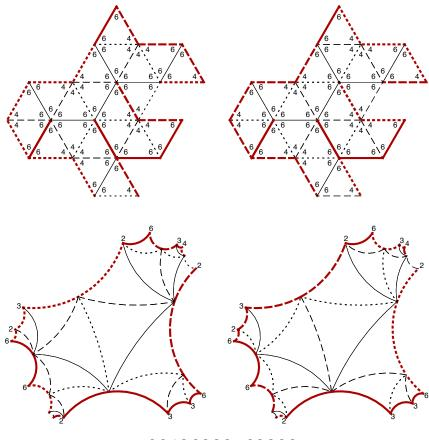


Figure 29: Pair 21(2)



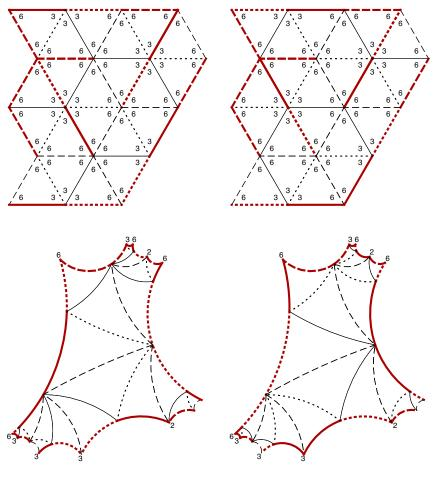
*66362423632*32

Figure 30: Pair 21(3)



*66436232*63322

Figure 31: Pair 21(4)



x * 6636263323

Figure 32: Pair 21(5)

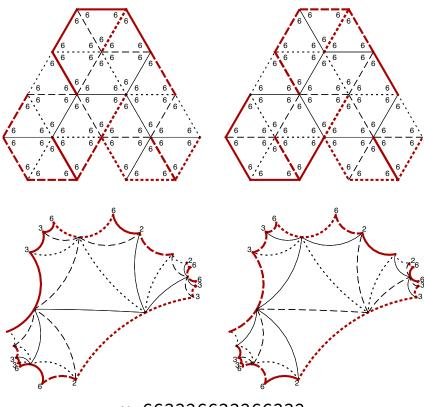




Figure 33: Pair 21(6)

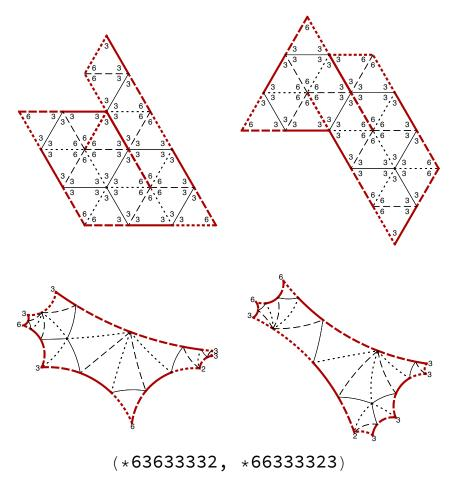


Figure 34: Pair 21(7)

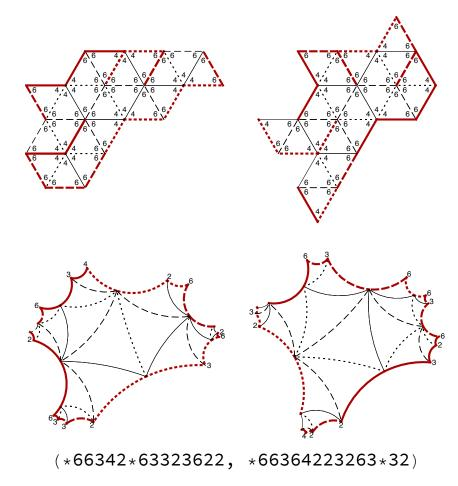
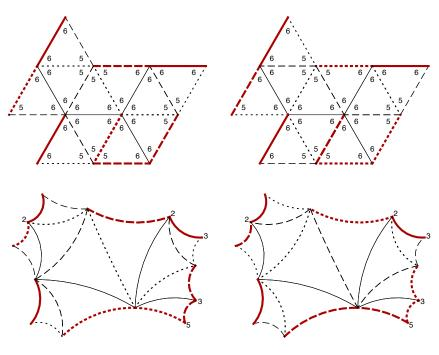
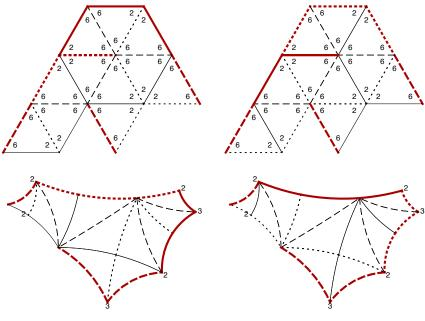


Figure 35: Pair 21(8)



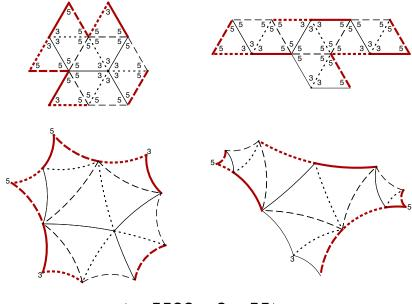
x * 53 * 322

Figure 36: Pair 11f(1)

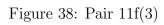


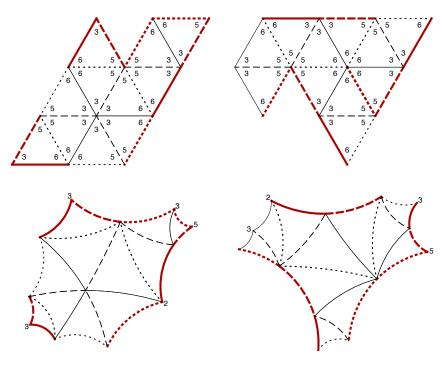
2*32322

Figure 37: Pair 11f(2)



(x * 5533, 3x * 55)





 $(x \star 53332, 3x \star 532)$

Figure 39: Pair 11f(4)

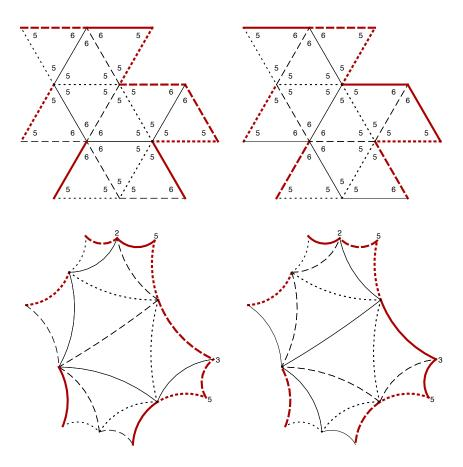




Figure 40: Pair 11g(1)

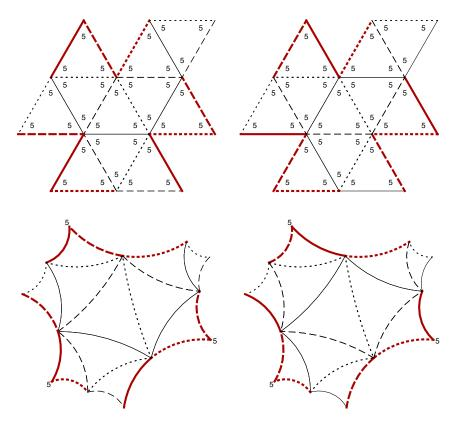
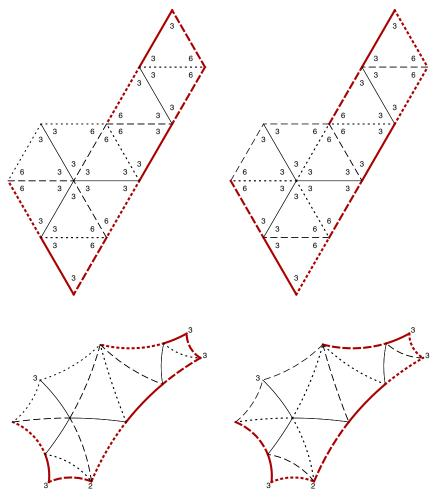


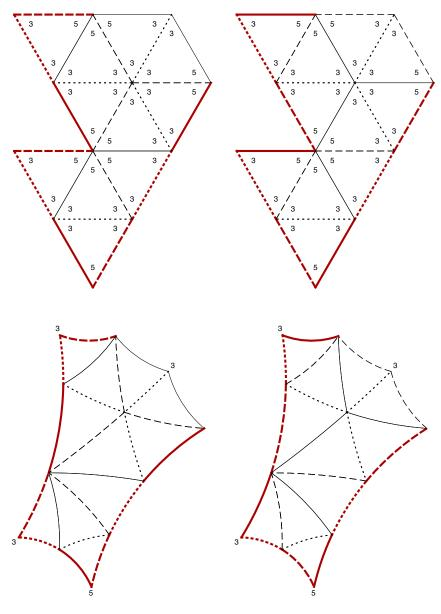


Figure 41: Pair 11g(2)



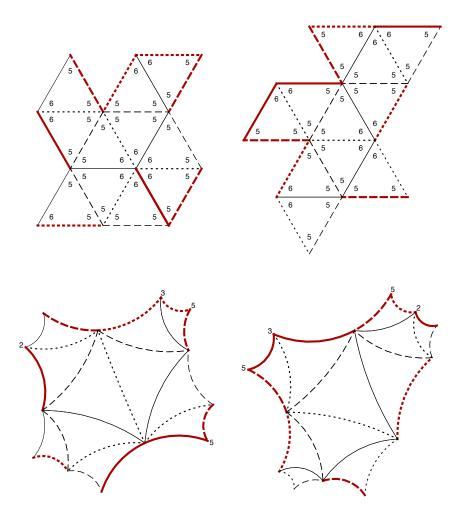
3*3332

Figure 42: Pair 11g(3)



3 * 533

Figure 43: Pair 11g(4)



(xx*5532, xx*5352)

Figure 44: Pair 11g(5)

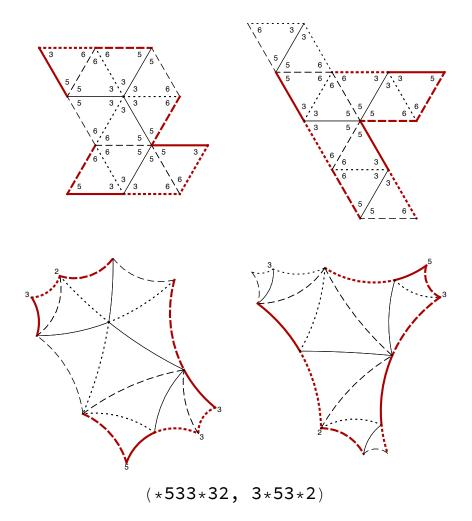
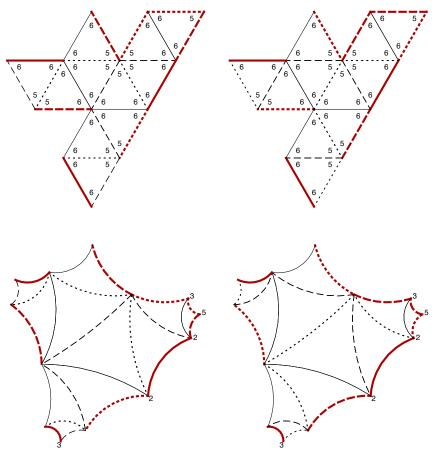
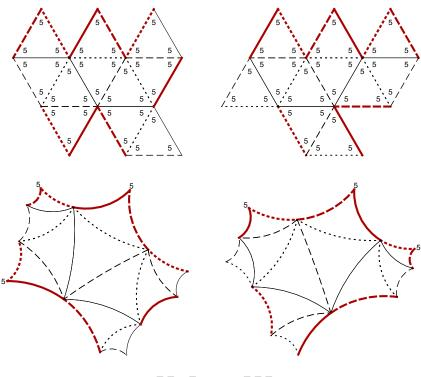


Figure 45: Pair 11g(6)



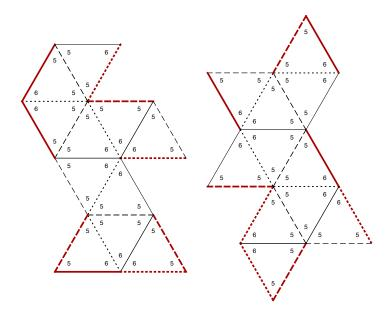
x*5322*3

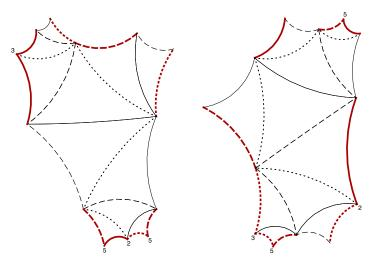
Figure 46: Pair 11h(1)



(x*55*5, x*555*)

Figure 47: Pair 11h(2)





(o*5352, o*5532)

Figure 48: Pair 11h(3)

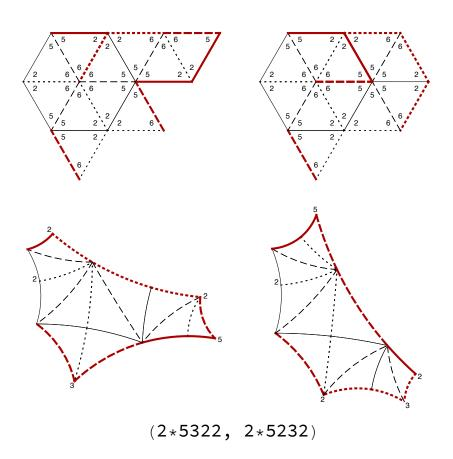


Figure 49: Pair 11h(4)

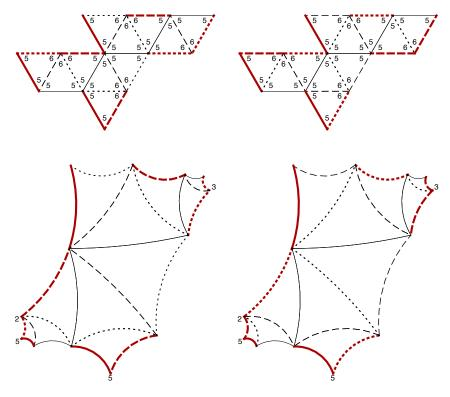
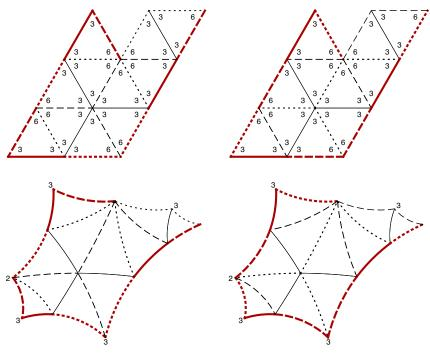
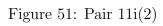


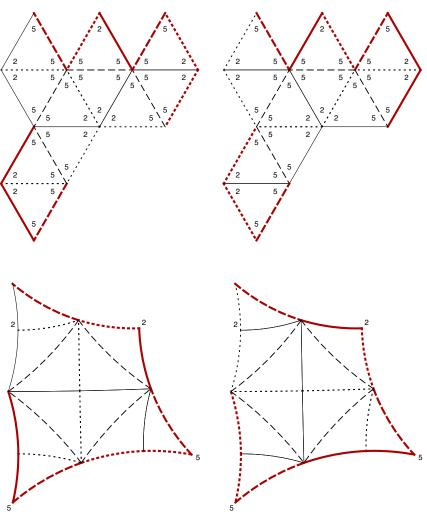


Figure 50: Pair 11i(1)



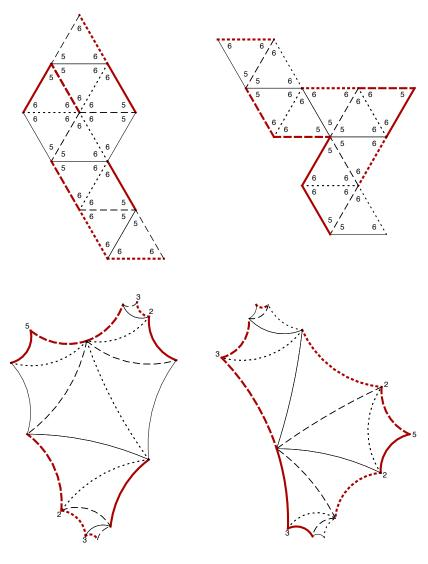
3*3332





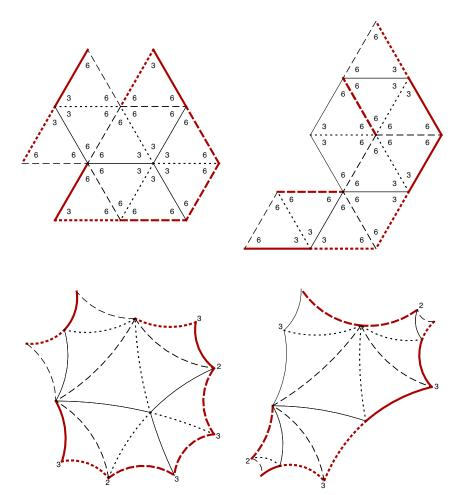
2*552

Figure 52: Pair 11i(3)



(x*5*3322, x*522*33)

Figure 53: Pair 11i(4)

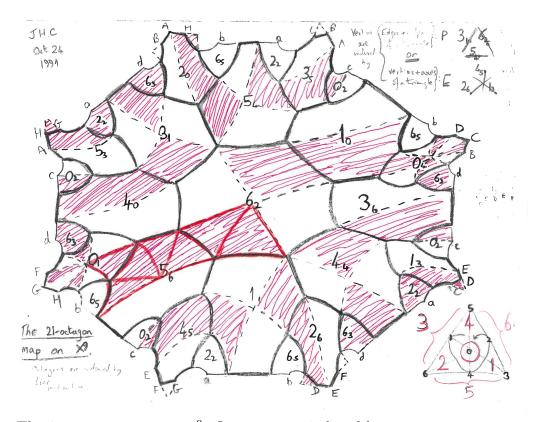


(x*332332, 3x*3322)

Figure 54: Pair 11i(5)


A The master at work

Here, in the hand of the master, are quilts, along with associated diagrams for isospectral pairs (including peacocks rampant and couchant in the hand of the pupil).



The 21-octagon map on \times^9 . Octagons are indexed by line_{point on line}.

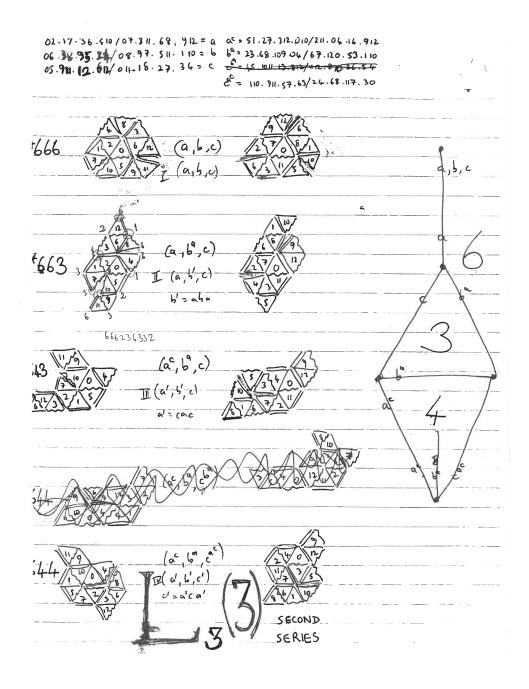
G K_{1} $x^{23} *44_{2}$ $x^{5} = \frac{443}{2}$ $x^{6} = \frac{443}{43}$ $x^{9} = \frac{433}{444} *42242_{2}$ $y_{38} *644 *62234263662$ $x_{172} *664 *66233423626$ $x_{172} *663 *633626326$ $x_{172} *663 *633626326$ $x_{172} *663 *633626326$ $x_{172} *663 *6336263224 g' = i_{9}$ $y_{33} *664 *62224243 i' = g' ig'$ $x_{34} *664 *62224333222$ $x_{102} *664 *62622333222$ $x_{102} *664 *62622333222$ $x_{102} *664 *62622333222$ $x_{102} *664 *62622333222$ $x_{102} *664 *622344342242$ $x_{11} = j_{1}j_{1}$ $x_{11} * x_{14} *4442242$ $x_{11} = \frac{1}{2}k_{1}$ $x_{11} * x_{12} *634 *63k_{13}322 * k_{16}$ $x_{12} + x_{14} + \frac{1}{2}k_{13} *63k_{13} * k_{13} * k_{14}$ $x_{11} * x_{12} * k_{13} * k_{1$ K notes A B1 No. generators a,b,c $\begin{array}{c} 7 \\ 7 \\ 7 \\ 7 \\ 3 \\ 13 \\ 13 \\ 13 \\ 2 \\ 13 \\ 3 \\ 13 \\ 4 \\ 13 \\ 5 \\ 13 \\ 6 \\ 13 \\ 7 \\ 13 \\ 8 \\ 13 \\ 9 \\ 15 \\ 15 \\ 2 \\ 15 \\ 4 \\ 21 \\ 1 \end{array}$ a,b',c a',b',c d,e,f d',e',f d',e',f' d',e",f' g,h',i g',h',i g',h',i j,k,i' j,k,i' j',k,1' j',k,1' j',k,1' j',k,1' perms a, b, c, d, e, f, g, h, i, j, k, l (1)D Add Sm headin's BCorrect 2 (Add last line to table (Gater rest of K, when of K, colum



ا مو ۲ و $\begin{array}{c} 01.25 \ / 04.23 = a & a^{c} = 46.25 \ / 74.03 \\ \hline 02.43 \ / 01.46 = b & b^{a} = 15.43 \ / 41.06 \\ \hline 04.16 \ / 02.15 = c \end{array}$ 190 VE 2/ a,b,c *44 13 ape NVA a, 6, c 4/05/62 *443 5/32 (a,b',c) b'=aba 3 a, b, c # (a, b, c) #370/07 *433 al-cac 2 ł

61

(base 712.93.24.587 107.64.511. \$9 /11 6 7 12 2 10 0,6,0 0 *44 cab 10 (a, b, c) Ŀ 644 a, 6°, 0 (a,b,c) 6 ×633 ac, (b)ac, cba فلح (ga 5/ (a', b", c') Y b"=a'b'a' 1/1/ 2/1 7/25/10] 3 663 ac, 69, ch (a', b', c') TV e' = beb 7 ac, 69, c 5664 0 卫 (1, 5, 0) L al=(ac FIRST دلا <u>ډ</u> à 13

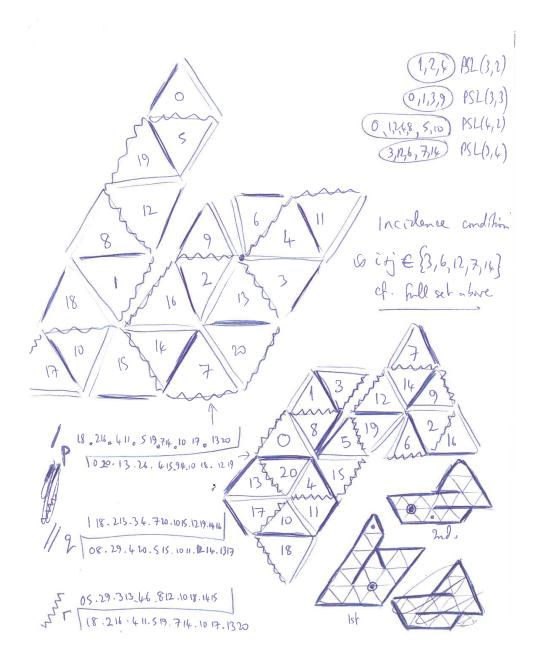


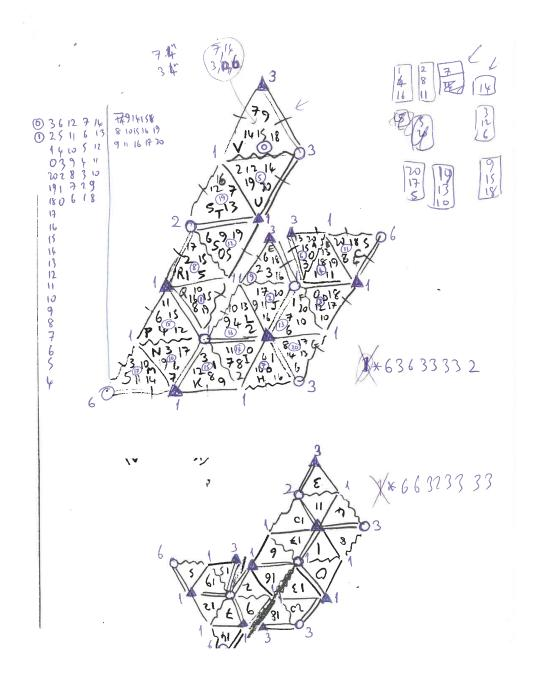
8 n. *	
014, 45, 910, 112, 711, 26/011.15, 2.34, 610. 7.89 7 1314	001248510
010-12, X, X, X, 69, X, X, 1214, X	14013749
141,34,122.811 / OSX24, X.67. X. X. 114. 12. 12	2 13 14 0 2 6 3 8
012.35.16.87 / 111.23.107.013	3 12 13 14 1 527
014.65.80.1312.2" . 74/1011.25.34.90.86.1312	4 11 12 13 0 4 1 6
41 613.79.28 /713.113.69.1214	5 10 n 12 14 305
\frown	6 9 10 11 13 2 14 4
(3)	7 8 9 10 12 1 13 3
× 5 10/ 1 2/	8789110h2
X13/ THON X17/ 1/0 124	9 6781014111
White a,b,c five 6	10 5679 13 100
H3 200	11 4568 2914
	12345711813
	13 23 4 6 10712
	14 12359611
664 5 50 52	
abe the abe	
(n34,44,212 30,41 4 4 4 4 4 4 4 4 4 4 4 4 4 4 4 4 4 4	/
2 4/2 06 A A A A A A A A A A A A A A A A A A	
a, b, c ^a	
644	
	-n
a) 1/2 a 6° c 2 1/18/4	
You have	
444	-4-

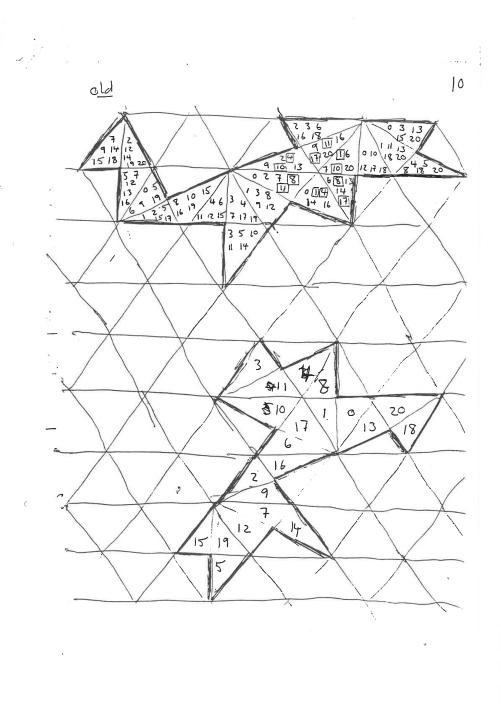
<u>г</u>, 1= 15 17. 512. 13 14.8 18.311.72. 16 20 101.417.712.916. 1020. 11.13. 1519 2= 16 18.613, 14 15 9 19.412, 83, 170 /0 20.314.611.815.919.1012.14 18 2 1 8. 216. 6 11. 519. 714. 10 17. 1320/1 8. 216. 611. 519. 714. 10 17. 1320 G a,b,e C ١ 6-1° 208 614 1317 919 45.1811.15 0/10.39.613.819.1615.207.1418 a,6 e 1 = a - 1510. 1912. 107. 118. 3 4. 1416. 213/ 08. 11 10. 1412. 92. 17 13. 420. 155 1/33 a', b, c Ş he to P Seems Boma 620/1 15.23. 46.59.718.12.17.130 C= C= 13.218.1211.59.715.100 V Providence of the second s a',b,c' E CA Möbins Strip agan Mobius Strip Mununum 3

20.216,518,49.76.1013.178/1019.215.411.58.2018.14.67 a, b', c" Möbons Strip again Möbins Strip with overlap a, b, c" Anneles. Annulus a"= a = 140.54.615.316.811.72.18 20/201.417.710.193.120.613.89 a", b, c" Annulus Annulus

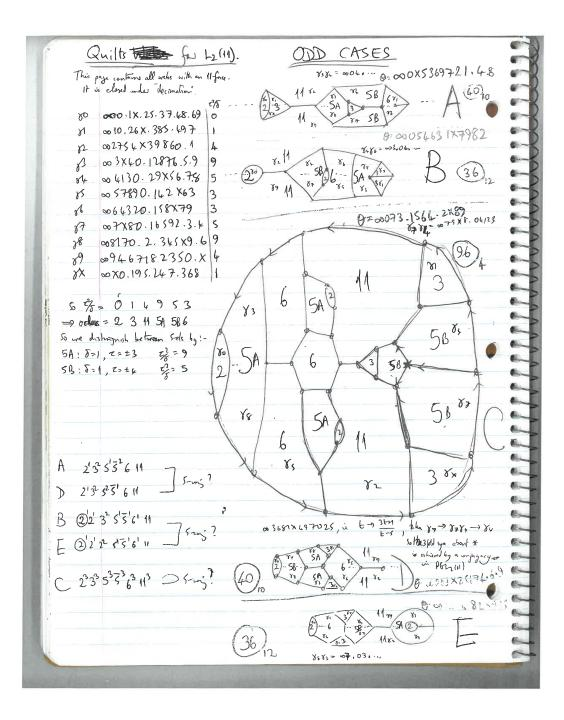
, ⁹f 611-2 710.1415.419.912.173.80/018.316.74.52.910.1912.1420 a 5" c" W Annulne c"= (cb")a = 1 16, 7 20.128.49.26.1016.1518/2015.219.1713.58.1018.04.612 6" c "1 a____ Möbine Strop Ŷ (A very sweet me!

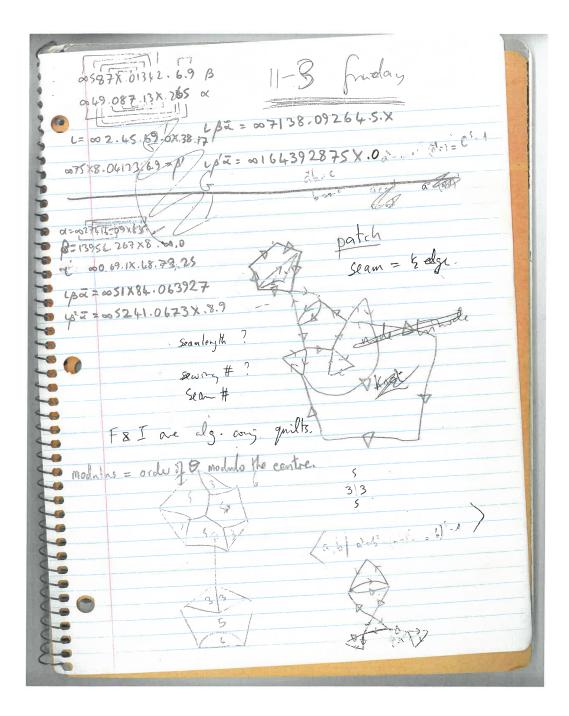


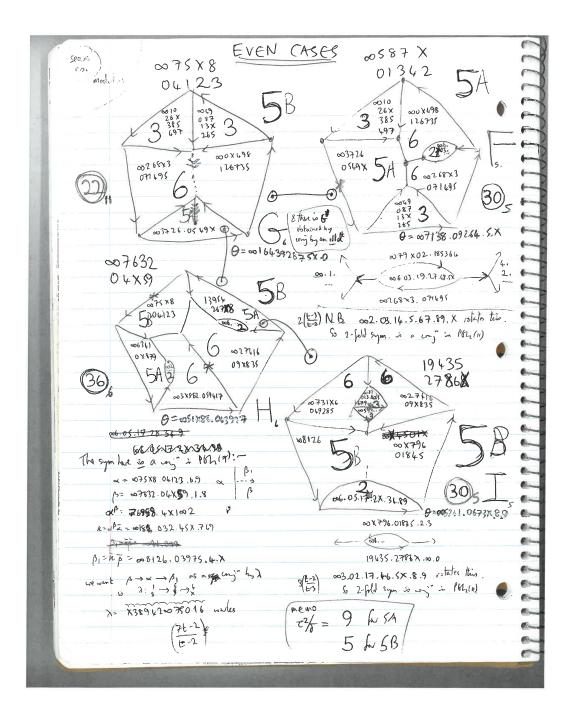




E .0 -0 8,2ª -0 001.20 36 18 59 7X 0= upa = Jang 0, 00×5369721.4.8 02:00054631×7982 Oz 073.1564.2×89 0,: 0083×25174.6.9 Os:00276184X935 0 04123 -1 400 -6 432 × 13.24 0=031.2.4 C 384 D 400 E 632 0 F 150 . 6 242 6 242 H 215

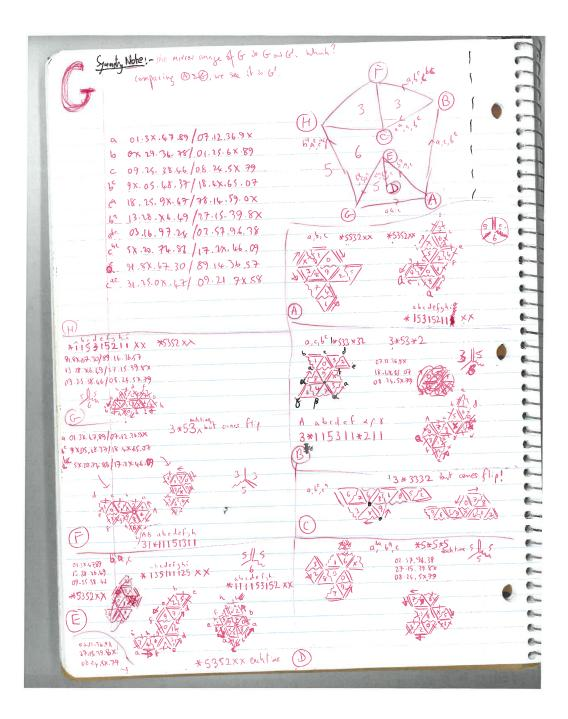







51h) = 4 - 1 2 2 3 : 65 ² bite = -65 2 = 1 3t: then happen in As	$S = \frac{3}{66} \int \frac{1}{7} \frac{1}{7} \frac{1}{16} \frac{1}{16} \frac{1}{16} \frac{1}{7} \frac{1}{7} \frac{1}{16} \frac{1}{16}$	A 11A 11B for I I I : H = H = H = H = H = H = H = H = H = H =	$\frac{386}{4 \times 2}$ $\frac{1}{2} \times 2$	
$b(h)s^{\mu} = \frac{1}{4}s = -1$ $c: bs^{2}b(t_{z} = -bsec = 1)$ dt': then hedgen in As		5 + 2 2 5A 355,555	7 A3 58	2222
	b(h)* = 1== =-1	2 0 \$ 255', 355', st : then hoppen in As	735 g.g. i?	

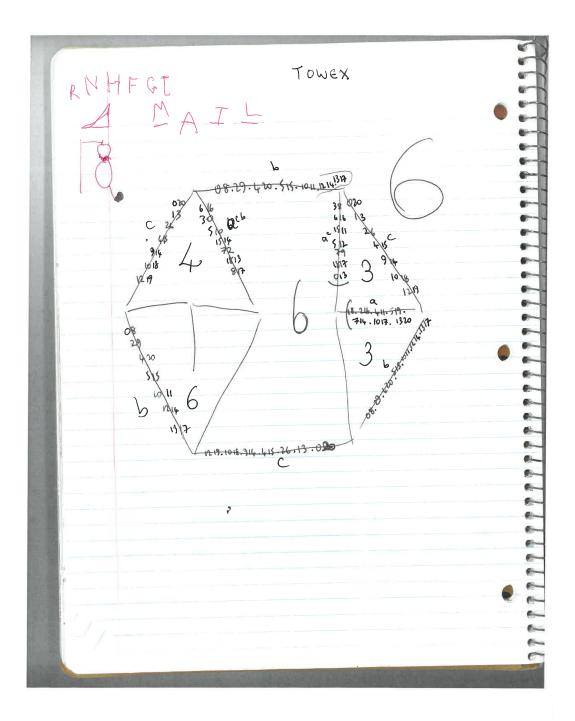
ach Buser 2 6° VI2 988 9500 < 9.00 pm VI2 988 9500 < 9.00 pm Wife arrives feb 6 ish [thm hstaty CL. (a, 5, c) Mah, ct $\Delta = L(a, 5, c) = (5^{9}, a, c)$ R(a, 5, c) =1(0 AN \bigtriangledown 9,6,6 R A B G=(,)-;- b~ L (a, 5, c) LR(--)



ALL S 5 a 01.3× 17 \$ 89 07.12.36.9× 6. 0x. 29. 36. 78 / 01. 25. 6x. 89 C 05 37.48.9× 107.18.4×.56 5° 13.28.6X. 69/27.15.39.8X a 03.16.97.42/02.57.69.38 17.24.69 8× /20 68 39.14 *5533× S On the symmetry of this examples-3×55× If a, B is on a guilt Q then B a is on a guilt Q alled any the reflection JQ (A A abedefshi 1* 131515131 X 3*+++5+++15+× of a,b,c are wrole with ab = x, bc=p 01 3 X 47 89/07 12.36.9X 13 28.4.49/27.15.39 8X 05.37.48.9X/07.18.4X,56 cb= B bazz all all 9.000 as far as we are concerned, *53332× Q & XQ give the same things 3*532× A abidefshi 1 * 131215313 × In this are Q = Q, so more or 3*121115131X image vertices grine the sume examples as the rotates (sume the rotation is achieved by double 03.16.97.42/02.57.4938 13.28.67.49/27.15 32.0x 05.37.48 9×/07.18 4×56 5 66 4492 abed efght *1351+31212 X S B B, C, D grid on ? *1531*2312 X *53*322× AB abide fighi Which is the mirror 03.16.97.42/02.57.69.38 24612+321321121 17.24.67.8x 20.68.39.14 Swappin 13 prest 6 12*231211231 05.7748.9×107-184×.51 in fant it lokes & to D' D So (A) is an millal, Ont 2×323

a 2X.34.59.67/19.26.45-78 6 0x.29.36.78 01-25.6x.89 03-16-24-29/02 57.38.69 0 02, 16. 47.68/09.64.28 71 ba 05. 37. X9. 48/07.4x.65.18 a 4x.02.57.19/16.0947.35 6 ã A is not dual-symmetry be on the morror. S C much be dual-symmetric -this checks 11*151 X 5×111 X *\$\$\$\$* X +55#5 X / abedefght 0#131111525 0#151211351 59/19.24.45 78 Aha! we could have deduced this from the existence of the 2 side faces! +7.68/09.64.2×.7 9/01.57.38.69 0¥5352 0*5532 05 37. 47. 48/07. 4× 6. 18 01. ×5. 47. 68/09. 64. 7×.71 03. 16. 74. 19/02. 57.38.69 4 × *530*3× (x 02 57.19/10.09 67.35 02.x5 67.65/09.64.2x.77 AB ab cle F g Th 03 16 24 79/02 57 58 69 21×13115211 7 21+11511231 D 6666 2*5322 2*5232 6-0





References

- Peter Buser, John Conway, Peter Doyle, and Klaus-Dieter Semmler. Some planar isospectral domains. *Internat. Math. Res. Notices*, 9, 1994, arXiv:1005.1839v1 [math.DG]. http://arxiv.org/abs/1005.1839v1.
- [2] J. H. Conway. The orbifold notation for surface groups. In Groups, combinatorics & geometry (Durham, 1990), volume 165 of London Math. Soc. Lecture Note Ser., pages 438–447. Cambridge, 1992.
- [3] John H. Conway. *The sensual (quadratic) form*, volume 26 of *Carus Mathematical Monographs*. Mathematical Association of America, 1997. With the assistance of Francis Y. C. Fung.
- [4] John. H. Conway, Heidi Burgiel, and Chaim Goodman-Strauss. *The Symmetries of Things*. Taylor and Francis, 2008.
- [5] John H. Conway and Tim Hsu. Quilts and *T*-systems. J. Algebra, 174(3):856–908, 1995.