Hardware Aware Training for Efficient Keyword Spotting on General Purpose and Specialized Hardware

Peter Blouw Applied Brain Research Inc. Gurshaant Malik Applied Brain Research Inc. Benjamin Morcos Applied Brain Research Inc.

Aaron R. Voelker Applied Brain Research Inc. Chris Eliasmith University of Waterloo

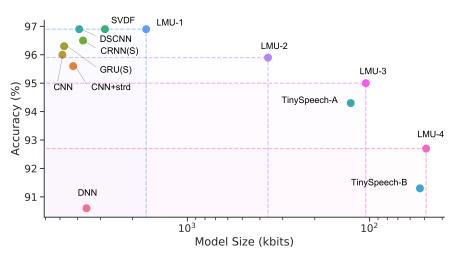


Figure 1: Scatter plot of the model size and accuracy data in Table 1. Model size is shown on an inverted log scale (right is better). The LMU models are consistently smaller and more accurate over the model space, shown by their being in the top right. NB: TinySpeech models are stateless (state is reset between inferences) and non-streamable, hence not appropriate for real-time deployment. Other more recent models of this type are discussed in the text but not included in this figure.

ABSTRACT

Keyword spotting (KWS) provides a critical user interface for many mobile and edge applications, including phones, wearables, and cars. As KWS systems are typically 'always on', maximizing both accuracy and power efficiency are central to their utility. In this work we use hardware aware training (HAT) to build new KWS neural networks based on the Legendre Memory Unit (LMU) that achieve state-of-the-art (SotA) accuracy and low parameter counts. This allows the neural network to run efficiently on standard hardware (212 μ W). We also characterize the power requirements of custom designed accelerator hardware that achieves SotA power efficiency of 8.79 μ W, beating general purpose low power hardware (a microcontroller) by 24× and special purpose ASICs by 16×.

KEYWORDS

speech processing, keyword spotting, on-device inference, online inference, keyword spotting hardware, edge AI, low power, deep learning accelerator, hardware aware training, TinyML

Permission to make digital or hard copies of part or all of this work for personal or classroom use is granted without fee provided that copies are not made or distributed for profit or commercial advantage and that copies bear this notice and the full citation on the first page. Copyrights for third-party components of this work must be honored. For all other uses, contact the owner/author(s).

TinyML Research Symposium'21, March 2021, San Jose, CA © 2021 Copyright held by the owner/author(s).

ACM Reference Format:

Peter Blouw, Gurshaant Malik, Benjamin Morcos, Aaron R. Voelker, and Chris Eliasmith. 2021. Hardware Aware Training for Efficient Keyword Spotting on General Purpose and Specialized Hardware. In *Proceedings of TinyML Research Symposium (TinyML Research Symposium'21)*. ACM, New York, NY, USA, 5 pages.

1 INTRODUCTION

There are a wide variety of keyword spotting deep neural networks available, including those based on CNNs, LSTMs, GRUs, and many variants of these. However, commercially viable networks have several constraints often ignored by research focused efforts. In this more constrained setting, neural networks must be:

- (1) Stateful: The network cannot assume to know when a keyword is about to be presented. As a result, the starting state of the network cannot be known in advance, but is determined by whatever processing has happened recently not by being reset to a known 'zero' state.
- (2) Online (or 'streaming'): The most responsive, low-latency networks will process audio data as soon as it is available and in real-time. Many methods are often tested on the assumption that large windows of data are available all at once. However, at deployment, buffering large amounts of data introduces undesirable latencies. As well, reusing previously processed data, as done by RNNs, can lead to efficiency gains.

- (3) *Quantized*: Quantization to 8-bit weights and activities is becoming standard for mobile or 'edge' applications. Quantization reduces the memory footprint for more efficient deployment on low power, edge hardware.
- (4) Power efficient: While quantization helps with power efficiency, it is not the sole determiner of the power required by a network. For instance, the number of operations and memory accesses are also important. Specific focus on the power efficiency of the network, and its viability for deployment on available hardware is critical for commercial applications.

In this paper, we use a method of hardware aware training (HAT) that directly trains a network for efficient hardware deployment, accounting for hardware assumptions during model development. This provides a practical method for meeting such constraints.

As a result, we focus on comparing this work to recent SotA results that share interest in these constraints. All of the new results we report also satisfy these constraints. As a consequence, our main metrics of interest will be: accuracy; size of the model (in bits; the number of parameters times the bits per parameter); and power usage in a real-time setting. In what follows we describe new optimization, algorithmic, and hardware techniques that have allowed us to develop a highly power efficient KWS algorithm and hardware platform. Critically, we demonstrate that these same methods can be used to target different hardware platforms (both general and special purpose). To the best of our knowledge, we present better than current SotA results on each of these metrics and for each platform.

2 THE LEGENDRE MEMORY UNIT

The recurrent neural network (RNN) that lies at the heart of our algorithm is called the Legendre Memory Unit (LMU), which we have recently proposed [14]. The LMU consists of a linear 'memory layer' and a nonlinear 'output layer' that are recurrently coupled both to themselves and each other. A distinguishing feature of the LMU is that the linear memory layer is optimal for compressing an input time series over time. The output of this layer represents the weighting of a Legendre basis, which gives rise to the LMU's name.

Because of this provable optimality, unlike past RNNs (including LSTMs, GRUs, and so on) the LMU has fixed recurrent and input weights on the linear layer. As well, the theoretical characterization of the LMU permits intermediate representations to be decoded, providing a degree of explainability to the functioning of the network.

In the original LMU paper, it was shown that on a task requiring the memory of a time-varying signal, the LMU outperforms the LSTM with a $10^6\times$ reduction in error, while encoding $10^2\times$ more timesteps, and using 500 versus 41,000 parameters. In some ways this is not surprising, as the LMU is optimized for this task. Nevertheless, the LMU also outperforms all previous RNNs on the standard psMNIST benchmark task by achieving 97.15–98.49% test accuracy [3], compared to the next best network (dilated RNN) at 96.1% and the LSTM at 89.86%. Again, the LMU used far fewer parameters ~102,000 versus ~165,000 (a reduction of 38%).

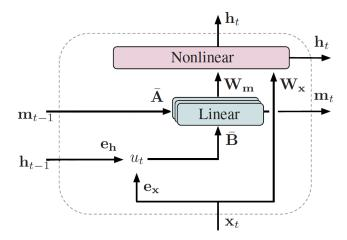


Figure 2: The LMU architecture used in this work. This differs from the original LMU [14], in that there are multiple linear layers and fewer connections (see text for details).

Because the LMU is designed to be optimal at remembering information over a window, while receiving streamed input, and because it also tends to use fewer parameters while achieving high accuracy, it is well-suited to the constraints of real-world KWS tasks.

2.1 Model architecture

In this work, we have modified the originally proposed LMU in a number of ways (see Figure 2). In particular, we have removed the connection from the nonlinear to the linear layer, the connection from the linear layer to the intermediate input u_t , and the recurrent connection from the nonlinear layer to itself. As well, we have included multiple linear memory layers in the architecture; the outputs of each of these layers are concatenated before being mapped to the nonlinear layer via the matrix W_m . We found that these changes were important for improving performance on the KWS task.

The resulting architecture, depicted in Figure 2, is thus described by the following equations:

$$\mathbf{h}_{t} = f \left(\mathbf{W}_{\mathbf{x}} \mathbf{x}_{t} + \mathbf{W}_{\mathbf{m}} \mathbf{m}_{t} + \mathbf{b} \right)$$
$$u_{t} = \mathbf{e}_{\mathbf{x}}^{\mathsf{T}} \mathbf{x}_{t} + \mathbf{e}_{\mathbf{h}}^{\mathsf{T}} \mathbf{h}_{t-1}$$
$$\mathbf{m}_{t} = \bar{\mathbf{A}} \mathbf{m}_{t-1} + \bar{\mathbf{B}} u_{t}$$

where each of the variables is defined as depicted in Figure 2, and the nonlinearity we use for this application is the ReLU.

We refer to this architecture as a single LMU layer. The final network we test includes multiple LMU layers and a feedforward output layer.

3 RESULTS

3.1 Dataset, methods, and metrics

Our methods and metrics follow standard practices for the Speech-Commands dataset (see, e.g., Rybakov et al. [12], Warden [16]). As specified in Warden [16] we split the data into training, validation,

¹The LMU is a patented technology of Applied Brain Research Inc., free for academic research, educational and personal uses. Please contact ABR for commercial use licensing at info@AppliedBrainResearch.com.

and testing sets with one second speech samples at 16 kHz processed into MFCCs. The network is trained on twelve labels: the ten keywords, plus silence and unknown tokens. All accuracy results are on the test data only (see Table 1 and Figure 1).

The methods we use to build the LMU models all leverage hardware aware training (HAT). This extends standard quantization aware training to precisely match the hardware on which the models will be deployed. This means that all model elements are matched to the bit precisions assumed throughout a design. Quantization aware training typically makes assumptions not satisfied by hardware.² As a result the reported accuracies for the LMU models are the expected, real-world, deployed accuracies.

All LMU models and the results from Rybakov et al. [12] are for stateful, quantized and online KWS applications. The results from Wong et al. [18] are quantized, but their latency and statefulness is not reported. Because the amount of quantization is different between different models, we have measured the model size in kilobits (kbits) instead of parameter count. The kbits are the number of parameters multiplied by the number of bits per parameter to give a consistent model size metric.

In Table 1 we show the results from four different LMU models. The first model (LMU-1) uses 8-bit weights, while the remaining three models use 4-bit weights. All LMU models use 7-bit activations. LMU-1 and LMU-2 are not pruned. LMU-3 has 80% pruning performed and LMU-4 has 91% of its weights pruned. Pruning is done using the PrunableLayer wrapper from the TensorFlow Model Optimization library. After some initial pruning, the models are fine-tuned by concurrently running pruning alongside HAT to maintain quantization at the given pruning target.

3.2 Comparison to other work

We compare our results to Google's latest KWS paper [12], updated in July of 2020, ARM's recent results [2] and DarwinAI's announcement from August of 2020 [18] and October of 2020 [19]. As shown in Table 1, the LMU models outperform Google results and Darwin's first announcement in terms of accuracy and size. For instance, LMU-1 is the same accuracy as the best Google model, while using 41% fewer bits. As well, LMU-2 is comparable in accuracy to the CNN [12], while using 11.7× fewer bits in the final model. In comparison to the generally smaller models of Wong et al. [18], the LMUs show significant accuracy improvements. Specifically, the LMU-3 reduces the error by 14% relative to TinySpeech-A, while using 17% fewer bits. Similarly, the LMU-4 reduces error by 19% relative to TinySpeech-B while using 8% fewer bits. Similarly, compared to recent work from ARM [2], the LMU-2 is outperforming all of the tested networks, while being small enough to fit on the smallest processor tested (an ARM M4F).

However, recent work reported in Li et al. [10] and Wong et al. [19] describe convolution approaches that are highly competitive. Specifically, the largest TENet model (800 kbits) achieves 96.6%, while the smallest (136 kbits) achieves 96.0%. Similarly, in [19] for smaller networks, TinySpeech-Y (49 kbits) achieves 93.6% accuracy

Table 1: Recent KWS accuracy results with model sizes.

Model	Accuracy (%)	Model Size (kbits)	Reference	
DNN	90.6	3576	Rybakov et al. [12]	
CNN+strd	95.6	4232		
CNN	96.0	4848		
GRU (S)	96.3	4744		
CRNN (S)	96.5	3736		
SVDF	96.9	2832		
DSCNN	96.9	3920		
TinySpeech-A	94.3	127	Wong et al. [18]	
TinySpeech-B	91.3	53		
LMU-1	96.9	1683	This work	
LMU-2	95.9	361		
LMU-3	95.0	105		
LMU-4	92.7	49		

and TinySpeech-X (86 kbits) achieves 94.6%. Critically, neither of these methods are stateful (i.e. network state is reset between inferences), which is known to boost accuracy, both have a minimum 1 s latency (as convolutions are done on the entire 1 s samples), and both are not streamable. Consequently these networks are not appropriate for real-time deployment, and reported results are not reflective of real-world performance. As such we mention them for completeness, not as an appropriate comparison.

As noted in Section 3.1, the LMU models are all stateful, streamable, and developed with HAT (as are those from Google and ARM). Hence the reported accuracies can be realized on hardware in real-time, real-world applications.

4 POWER USAGE ON GENERAL PURPOSE AND SPECIALIZED HARDWARE

4.1 Power modeling and results

While power use will scale with model size on standard hardware, suggesting the LMU models will be very efficient, an even more efficient implementation can be obtained using custom designed hardware. Hence, we have designed low power digital hardware to natively implement the necessary computations for the LMU models discussed in Section 3. Here we report results on power modeling of the LMU-2 architecture, which strikes a balance between small size and high accuracy. The design is flexible, allowing for different degrees of parallelism, depending on the speed, power, and area requirements. We considered a variety of designs across different clock frequencies, while always ensuring that the timing constraints of the SpeechCommands models proposed above (40 ms windows updated every 20 ms) are satisfied in real time.

To estimate the power of our design, we established cycle-accurate power envelopes of our design using ABR's proprietary, siliconaware, hardware-software co-design mapping tools. Total power usage is determined with these envelopes using publicly available power data [4, 8, 20]. Multiply-accumulate (MAC) and SRAM dynamic and static power, are the dominant power consumers in the design. We also included dynamic power estimates for multipliers,

²For instance, activities are often asymmetrically quantized to unsigned 8 bits, but in a hardware implementation 7-bit quantization is more appropriate since one bit is required for a signed two's complement representation to allow 8-bit multiplication with weights.

³We have also generated a 720kbit network at 96.5%, not included in Table 1.

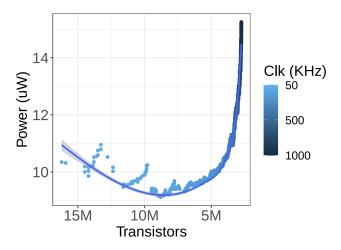


Figure 3: Power and area trade-off for different clock frequencies of our custom hardware design. Blue dots indicate specific designs considered while varying the number of components and the clock's frequency.

dividers, and other components as a function of the number of transistors in the component, and the power cost per transistor of the MAC. All estimates are for a 22 nm process.

To estimate the number of transistors, and hence the area, of the design we generated RTL designs of each of the relevant components, and used the yosys open source tool [17] and libraries to estimate the number of transistors required for the total number of components included in our network.

Figure 3 shows the resulting power/area trade-off for our LMU-based design. Note that all designs depicted are real-time capable. We observe increased power and area consumption when operating in the realm of low frequency, directly attributed to requiring additional resources to meet real time constraints along with dynamic switching of "glue" logic to support parallel operations of these resources. As we increase frequency, it becomes easier to maintain real time operations, thus progressively reducing resources required. We then reach the lowest power design, found at 8.79 μ W (92 kHz clock) and 8,052,298 transistors. For this design, the throughput for one 20 ms frame is 13.38 ms and the latency for the 40 ms update is 39.59 ms. Beyond this optimal design point, any increase in frequency is met with a sharp rise in power, explained by the design becoming faster than real time, thus requiring no additional resources but disproportionately decreasing end-to-end latency.

4.2 Comparisons across hardware implementations

There have been several recent results published noting low power specialized hardware for keyword spotting. Those we were able to find that had similar or lower numbers are not of comparable complexity or accuracy to the networks we describe here. For instance, Wang et al. [15] claim sub-300 nW power, but only detect a single keyword. Similarly, Giraldo and Verhelst [5] claim less than 5μ W, but only detect 4 keywords and report accuracy in the low 90 s. In contrast, Giraldo et al. [6] uses the SpeechCommands, but

Table 2: Summary of hardware power results for Speech-Commands keyword spotting.

Hardware	Model	Accuracy (%)	Power (µW)
ARM M4F	LMU-2	95.9	212
ARM M4F (Optimal)	LMU-2	95.9	119
Syntiant NPD10x	_	94.0	170
This work	LMU-2	95.9	9

the accuracy is 90.9% for $10.6\,\mu\text{W}$. A similar result is reported by Shan et al. [13] who achieve 90.8% on this dataset for $16.11\,\mu\text{W}$. A main distinguishing feature of our result above is the high accuracy on 12 keywords, which is usually very difficult to achieve in a power constrained setting. Our use of the LMU and HAT combine to provide SotA performance.

Because we use HAT, it is straightforward to run the LMU networks on different hardware and compare across them. In this section we compare an implementation on an off-the-shelf ARM M4F, on an 'idealized' ARM M4F, on our hardware design from the previous section, and on the Syntiant NDP10x special purpose keyword spotting chips (see Table 2).

We implemented the LMU keyword spotter on an ARM M4F clocked at 120 MHz, which processes 1 s of audio in 143,678 μ s (0.14 s). This means that 17.24 million cycles are used to process one second of audio. The lowest power setting of the ARM M4 is rated at 12.26 μ W/MHz on the ARM M4 datasheet [1], which results in 212 μ W of power for this model. Thus our design from Section 4.1 is 24× more power efficient. A recent world-record efficiency was reported by Racyics and GlobalFoundries with a power efficiency of 6.88 μ W/MHz [9] for an ARM M4F. Using that idealized power efficiency, the ARM M4F would use 119 μ W of power. This suggests that our design is 14× more power efficient than running on state-of-the-art low power general purpose hardware.

Holleman [7] reports energy per frame on the Speech Commands dataset for the Syntiant NDP10x special purpose chip at $3.4~\mu\rm{J}$. For real-time computation with a standard window stride of $20~\rm ms$, the network needs to process 50 frames per second, well within the inference time of $10~\rm ms$ of the chip. This rate of processing results in a power usage of $170~\mu\rm{W}$. Syntiant has also reported a power usage of $140~\mu\rm{W}$ [11]. As well, the network achieves an accuracy of 94%, with a network size of $4456~\rm{kbits}$ (assuming 8-bit weights, which is not reported). As a result, our network is more accurate with 95.9% accuracy and is $16-19\times$ more power efficient with our hardware design than the Syntiant special purpose hardware.

Finally, we note that because the LMU is parameter efficient, with 12× fewer parameters than the Syntiant network, it potentially eliminates the need for special purpose hardware. Specifically, the LMU-2 running on the M4F uses (212 μ W), compared to Syntiant's special purpose hardware at (170 μ W). This suggests that the LMU-3 (with one third the parameters of LMU-2) will run for less power, while still achieving higher accuracy.

5 CONCLUSION

LMU-based keyword spotting networks are highly efficient, surpassing recent state-of-the-art results from Google, ARM, and Syntiant, in terms of accuracy, size, and power efficiency over a wide range. These improvements become more pronounced with special purpose-designed hardware resulting in >14× reduction in power use compared to current state-of-the-art offerings. Notably, these conclusions are drawn in the context of real-world, real-time deployment of keyword spotting systems.

REFERENCES

- ARM. Cortex-M4. https://developer.arm.com/ip-products/processors/cortex-m/cortex-m4, 2020. Accessed online (September 2020).
- [2] Colby Banbury, Chuteng Zhou, Igor Fedorov, Ramon Matas Navarro, Urmish Thakker, Dibakar Gope, Vijay Janapa Reddi, Matthew Mattina, and Paul N. Whatmough. Micronets: Neural network architectures for deploying tinyml applications on commodity microcontrollers, 2020.
- [3] Narsimha Chilkuri and Chris Eliasmith. Parallelizing Legendre Memory Unit training. arXiv preprint arXiv:2102.11417, 2021.
- [4] Fabio Frustaci, Mahmood Khayatzadeh, David Blaauw, Dennis Sylvester, and Massimo Alioto. SRAM for error-tolerant applications with dynamic energyquality management in 28 nm CMOS. IEEE Journal of Solid-state circuits, 50(5): 1310–1323, 2015
- [5] J. S. P. Giraldo and M. Verhelst. Laika: A 5uW programmable LSTM accelerator for always-on keyword spotting in 65nm CMOS. In ESSCIRC 2018 - IEEE 44th European Solid State Circuits Conference (ESSCIRC), pages 166–169, 2018.
- [6] J. S. P. Giraldo, S. Lauwereins, K. Badami, and M. Verhelst. Vocell: A 65-nm speechtriggered wake-up SoC for 10-µW keyword spotting and speaker verification. IEEE Journal of Solid-State Circuits, 55(4):868–878, 2020.
- [7] Jeremy Holleman. The Speed and Power Advantage of a Purpose-Built Neural Compute Engine. https://www.syntiant.com/post/keyword-spotting-powercomparison, 2019. Accessed online (September 2020).
- [8] Sebastian Höppner and Christian Mayr. SpiNNaker2 Towards extremely efficient digital neuromorphics and multi-scale brain emulation. In NICE Workshop Conference Proceedings, 2018.
- [9] S. Höppner, H. Eisenreich, D. Walter, U. Steeb, A. S. Clifford Dmello, R. Sinkwitz, H. Bauer, A. Oefelein, F. Schraut, J. Schreiter, R. Niebsch, S. Scherzer, U. Hensel, J. Winkler, and M. Orgis. How to achieve world-leading energy efficiency using 22fdx with adaptive body biasing on an arm cortex-m4 iot soc. In ESSDERC 2019 - 49th European Solid-State Device Research Conference (ESSDERC), pages 66–69, 2019.
- [10] Ximin Li, Xiaodong Wei, and Xiaowei Qin. Small-footprint keyword spotting with multi-scale temporal convolution, 2020.
- [11] George Medici. Syntiant NDP101 Microprocessor Receives Linley Group's Analysts' Choice Award. https://www.syntiant.com/post/syntiant-ndp101microprocessor-receives-linley-group-s-analysts-choice-award, 2020. Accessed online (September 2020).
- [12] Oleg Rybakov, Natasha Kononenko, Niranjan Subrahmanya, Mirko Visontai, and Stella Laurenzo. Streaming keyword spotting on mobile devices. arXiv preprint arXiv:2005.06720, 2020.
- [13] W. Shan, M. Yang, J. Xu, Y. Lu, S. Zhang, T. Wang, J. Yang, L. Shi, and M. Seok. 14.1 a 510nW 0.41V low-memory low-computation keyword-spotting chip using serial FFT-based MFCC and binarized depthwise separable convolutional neural network in 28nm CMOS. In 2020 IEEE International Solid-State Circuits Conference (ISSCC), pages 230–232, 2020.
- [14] Aaron R. Voelker, Ivana Kajić, and Chris Eliasmith. Legendre Memory Units: Continuous-time representation in recurrent neural networks. In Advances in Neural Information Processing Systems, pages 15544–15553, 2019.
- [15] Dewei Wang, P. Chundi, S. Kim, Minhao Yang, J. P. Cerqueira, Joonsung Kang, Seungchul Jung, and Mingoo Seok. Always-on, sub-300-nW, event-driven spiking neural network based on spike-driven clock-generation and clock- and powergating for an ultra-low-power intelligent device. arXiv preprint arXiv:2006.12314, 2020
- [16] Pete Warden. Speech Commands: A dataset for limited-vocabulary speech recognition. arXiv preprint arXiv:1804.03209, 2018.
- [17] Clifford Wolf. Yosys Open SYnthesis Suite. http://www.clifford.at/yosys/. Accessed online (September 2020).
- [18] Alexander Wong, Mahmoud Famouri, Maya Pavlova, and Siddharth Surana. TinySpeech: Attention condensers for deep speech recognition neural networks on edge devices. arXiv preprint arXiv:2008.04245, Aug 10, 2020, 2020.
- [19] Alexander Wong, Mahmoud Famouri, Maya Pavlova, and Siddharth Surana. TinySpeech: Attention condensers for deep speech recognition neural networks on edge devices. arXiv preprint arXiv:2008.04245, Oct 21, 2020, 2020.
- [20] Makoto Yabuuchi, Koji Ñii, Shinji Tanaka, Yoshihiro Shinozaki, Yoshiki Yamamoto, Takumi Hasegawa, Hiroki Shinkawata, and Shiro Kamohara. A 65 nm 1.0 V 1.84 ns Silicon-on-Thin-Box (SOTB) embedded SRAM with 13.72 nW/Mbit standby power for smart IoT. In 2017 Symposium on VLSI Circuits, pages C220-C221. IEEE, 2017.