Suppression of decay widths in singly heavy baryons induced by the $U_A(1)$ anomaly

Yohei Kawakami* and Masayasu Harada † Department of Physics, Nagoya University, Nagoya, 464-8602, Japan

Makoto Oka[‡]

Advanced Science Research Center, Japan Atomic Energy Agency (JAEA), Tokai 319-1195, Japan and Nishina Center for Accelerator-Based Science, RIKEN, Wako 351-0198, Japan

Kei Suzuki[§]

Advanced Science Research Center, Japan Atomic Energy Agency (JAEA), Tokai 319-1195, Japan (Dated: October 30, 2020)

We study strong and radiative decays of excited singly heavy baryons (SHBs) using an effective chiral Lagrangian based on the diquark picture proposed in Ref. [1]. The effective Lagrangian contains a $U_A(1)$ anomaly term, which induces an inverse mass ordering between strange and non-strange SHBs with spin-parity $1/2^-$. We find that the effect of the $U_A(1)$ anomaly combined with flavor-symmetry breaking modifies the Goldberger-Treiman relation for the mass difference between the ground state $\Lambda_Q(1/2^+)$ and its chiral partner $\Lambda_Q(1/2^-)$, and $\Lambda_Q(1/2^-)\Lambda_Q(1/2^+)\eta$ coupling, which results in suppression of the decay width of $\Lambda_Q(1/2^-) \to \Lambda_Q(1/2^+)\eta$. We also investigate the other various decays such as $\Lambda_Q(1/2^-) \to \Sigma_Q(1/2^+, 3/2^+)\pi$, $\Lambda_Q(1/2^-) \to \Sigma_Q(1/2^+, 3/2^+)\gamma$, and $\Lambda_Q(1/2^-) \to \Lambda_Q(1/2^+)\pi^0$ for wide range of mass of $\Lambda_Q(1/2^-)$.

I. INTRODUCTION

Spontaneous chiral symmetry breaking and the $U_A(1)$ anomaly are the essential properties of quantum chromodynamics (QCD). Since colored quarks and gluons are not directly observed at the low-energy scale in QCD, verification of these properties in hadronic phenomena provides precious clues to understand the symmetry properties of QCD. Chiral partner structure of hadron spectra and the heavy η' mass spectrum are known as the examples of such phenomena.

It is also important to interpret hadronic phenomena based on colored constitutions such as diquarks. The diquark is the simplest colored cluster, that is known to play important roles in structures of baryons and exotic multi-quark hadrons, and color superconducting phase.

Singly heavy baryons (SHBs) are considered and studied as the bound states of a diquark and a heavy quark (c or b quark). Recently, diquarks made of light quarks are studied from the chiral-symmetry viewpoints and a chiral effective theory for scalar/pseudo-scalar diquarks was proposed [1]. The proposed Lagrangian contains a term representing $U_A(1)$ anomaly effect. It is found that the term induces the inverse mass ordering between strange and non-strange SHBs with spin parity $1/2^-$.

In this paper, we focus on investigation into decay widths of SHBs with spin-parity $1/2^-$ based on the model given in Ref. [1], and we find that the effect of $U_A(1)$ anomaly combined with the

flavor-symmetry breaking modifies the Goldberger-Treiman (GT) relation for the mass difference between $\Lambda_Q(1/2^-)$ and $\Lambda_Q(1/2^+)$, and $\Lambda_Q(1/2^-)\Lambda_Q(1/2^+)\eta$ coupling. This modification induces suppression of the decay width of $\Lambda_Q(1/2^-) \to \Lambda_Q(1/2^+)\eta$, when the mass of $\Lambda_Q(1/2^-)$ is above the threshold of $\Lambda_Q(1/2^+)\eta$. We also study various other decay modes of $\Lambda_Q(1/2^-)$ for the mass region below the threshold such as $\Lambda_Q(1/2^-) \to \Sigma_Q(1/2^+, 3/2^+)\pi\pi$, $\Lambda_Q(1/2^-) \to \Sigma_Q(1/2^+, 3/2^+)\eta\pi$, and $\Lambda_Q(1/2^-) \to \Lambda_Q(1/2^+)\pi^0$. We finally mention decays of $\Xi_Q(1/2^-)$ based on the model.

This paper is organized as follows: We show the masses and GT relations obtained in the model in Sec. II. Section III is devoted to study the effect of the $U_A(1)$ anomaly to $\Lambda_Q(1/2^-) \to \Lambda_Q(1/2^+)\eta$ decay. We study the other decays of $\Lambda_Q(1/2^-)$ in Sec. IV. Finally, we give a summary and discussions in Sec. V.

II. MASSES AND GOLDBERGER-TREIMAN RELATIONS

In Ref. [1], a chiral effective Lagrangian of scalar and pseudo-scalar diquarks based on chiral $SU(3)_R \times SU(3)_L$ symmetry is proposed. Each diquark with a heavy quark Q(c/b) makes an SHB as a bound state which belongs to the flavor $\bar{3}$ representation $(\Lambda_{c/b}$ or $\Xi_{c/b})$. In this paper, we express those SHBs by linear representations: $S_{R,i}$ (i=1,2,3) belongs to $(\bar{3},1)$ representation under $SU(3)_R \times SU(3)_L$ symmetry, $S_{L,i}$ to $(1,\bar{3})$. The effective

^{*} kawakami@hken.phys.nagoya-u.ac.jp

 $^{^{\}dagger}$ harada@hken.phys.nagoya-u.ac.jp

 $^{^{\}ddagger}$ oka@post.j-parc.jp

[§] k.suzuki.2010@th.phys.titech.ac.jp

Lagrangian of the SHBs in the chiral limit is given as

$$\mathcal{L} = \bar{S}_{R,i}(iv^{\mu}\partial_{\mu})S_{R,i} + \bar{S}_{L,i}(iv^{\mu}\partial_{\mu})S_{L,i}
- M_{B0} \left(\bar{S}_{R,i}S_{R,i} + \bar{S}_{L,i}S_{L,i} \right)
- \frac{M_{B1}}{f} \left(\bar{S}_{R,i}\Sigma_{ij}^{T}S_{L,j} + \bar{S}_{L,i}\Sigma_{ij}^{T\dagger}S_{R,j} \right)
- \frac{M_{B2}}{2f^{2}} \epsilon_{ijk} \epsilon_{lmn} \left(\bar{S}_{L,k}\Sigma_{li}^{T}\Sigma_{mj}^{T}S_{R,n} + \bar{S}_{R,k}\Sigma_{li}^{T\dagger}\Sigma_{mj}^{T\dagger}S_{L,n} \right),$$
(1)

where v^{μ} is a velocity of SHBs, M_{B0} , M_{B1} , and M_{B2} are model parameters, f = 92.4 MeV is the pion decay constant, the indices i, j, k, l, m, n = 1, 2, 3 are for either $SU(3)_R$ or $SU(3)_L$, and summations over repeated indices are understood. Σ_{ij} denotes the effective field for light scalar and pseudo-scalar mesons belonging to the chiral $(\bar{3}, 3)$ representation. These fields transform as

$$\Sigma_{ij} \to U_{L,ik} \Sigma_{kl} U_{R,li}^{\dagger},$$
 (2)

$$S_{R,i} \to U_{R,ji}^{\dagger} S_{R,j}, \quad S_{L,i} \to U_{L,ji}^{\dagger} S_{L,j}.$$
 (3)

The Lagrangian is invariant under these chiral transformations. In addition, the kinetic, M_{B0} -, and M_{B2} -terms are also invariant under the following $U_A(1)$ transformations:

$$\Sigma_{ij} \to e^{-2i\theta} \Sigma_{ij},$$
 (4)

$$S_{R,i} \to e^{2i\theta} S_{R,i}, \quad S_{L,i} \to e^{-2i\theta} S_{L,i}.$$
 (5)

In contrast, the M_{B1} -term is not invariant under these transformations, reflecting the $U_A(1)$ anomaly.

The chiral symmetry is spontaneously broken by the vacuum expectation values of Σ_{ij} field as $\langle \Sigma_{ij} \rangle = f \delta_{ij}$. Then, the M_{B1} - and M_{B2} -terms give contributions to the mass splitting between parity eigenstates of SHBs defined as

$$S_{i} = \frac{1}{\sqrt{2}}(S_{R,i} - S_{L,i}) = \begin{cases} \Xi_{Q}(1/2^{+}) & (i = 1, 2) \\ \Lambda_{Q}(1/2^{+}) & (i = 3), \end{cases}$$
 (6)

$$P_{i} = \frac{1}{\sqrt{2}}(S_{R,i} + S_{L,i}) = \begin{cases} \Xi_{Q}(1/2^{-}) & (i = 1, 2) \\ \Lambda_{Q}(1/2^{-}) & (i = 3). \end{cases}$$
(7)

In this paper, we follow the prescription adopted in Ref. [1], in which the explicit breaking of flavor symmetry is introduced by the replacement,

$$\Sigma \to \tilde{\Sigma} \equiv \Sigma + \operatorname{diag} \{0, 0, (A-1)f\}, \tag{8}$$

with $A \sim 5/3$ being the parameter of flavor breaking. The vacuum expectation value of $\tilde{\Sigma}$ is given by

$$\langle \tilde{\Sigma} \rangle = f \operatorname{diag}(1, 1, A).$$
 (9)

Then, the masses of the SHBs are expressed as

$$M_{1,2}^{\pm} = M_{B0} \mp (M_{B1} + AM_{B2}),$$
 (10)

$$M_3^{\pm} = M_{B0} \mp (AM_{B1} + M_{B2}), \qquad (11)$$

where $M_{1,2}^{\pm}$ denote the masses of $\Xi_Q(1/2^+)$ and $\Xi_Q(1/2^-)$, and M_3^{\pm} the masses of $\Lambda_Q(1/2^+)$ and $\Lambda_Q(1/2^-)$. From Eqs. (10) and (11), we obtain mass differences between chiral partners as

$$\Delta M_{1,2} = 2 \left(M_{B1} + A M_{B2} \right), \tag{12}$$

$$\Delta M_3 = 2 \left(A M_{B1} + M_{B2} \right). \tag{13}$$

We require $M_{1,2}^+ > M_3^+$ consistently with the experimental values of the masses of the ground-state SHBs. The inverse mass ordering between strange and non-strange SHBs proposed in Ref. [1] indicates $M_{1,2}^- < M_3^-$, then we obtain a relation $\Delta M_{1,2} < \Delta M_3$. For this relation, the effect of anomaly plays a crucial role. When we ignore M_{B1} in Eqs. (10)-(13), the realistic mass ordering of SHBs $(M_{1,2}^+ < M_{1,2}^-)$ and $M_3^+ < M_3^-$ results in $M_{B2} > 0$. Then, $M_{B2} > 0$ together with A > 1 leads to $\Delta M_{1,2} > \Delta M_3$.

Next, we study the couplings among chiral partners and a pseudo Nambu-Goldstone (pNG) boson. For this purpose, we introduce light scalar mesons σ_{ij} and pseudo-scalar mesons π_{ij} as

$$\tilde{\Sigma}_{ij} = \langle \tilde{\Sigma}_{ij} \rangle + \sigma_{ij} + i\pi_{ij}, \tag{14}$$

with

$$\pi_{ij} = \sqrt{2} \begin{pmatrix} \frac{\pi^0}{\sqrt{2}} + \frac{\eta_8}{\sqrt{6}} + \frac{\eta_1}{\sqrt{3}} & \pi^+ & K^+ \\ \pi^- & -\frac{\pi^0}{\sqrt{2}} + \frac{\eta_8}{\sqrt{6}} + \frac{\eta_1}{\sqrt{3}} & K^0 \\ K^- & \bar{K}^0 & -\frac{2\eta_8}{\sqrt{6}} + \frac{\eta_1}{\sqrt{3}} \end{pmatrix}.$$
(15)

The M_{B1} - and M_{B2} -terms of the Lagrangian (1) provide interactions of SHBs with light mesons. In the chiral limit (A=1), we obtain the relation between the coupling constant for the interaction of SHBs with a pNG boson $g_{\pi SP}$ and the mass difference of SHBs ΔM as

$$g_{\pi SP} = \frac{M_{B1} + M_{B2}}{f} = \frac{\Delta M}{2f}.$$
 (16)

This is often called the extended GT relation. We focus on studying the coupling of $\Lambda_Q(1/2^-)\Lambda_Q(1/2^+)\eta$ in this section, and we use g for the coupling constant below. When the flavor-symmetry breaking is included by A>1, the coupling constant is obtained as

$$g = \frac{M_{B1} + M_{B2}}{f} = \frac{\Delta M_{1,2} + \Delta M_3}{2f(A+1)}.$$
 (17)

From inverse mass ordering, we obtain $\Delta M_{1,2} < \Delta M_3$ as we showed above. Then, we see that

$$g = \frac{\Delta M_3}{2f} \frac{\frac{\Delta M_{1,2}}{\Delta M_3} + 1}{A+1} < \frac{\Delta M_3}{2f}, \tag{18}$$

which indicates that the value of the coupling constant is smaller than the one expected from the GT relation. In order to see that this is caused by the effect of anomaly, we drop M_{B1} in Eqs. (13) and (17). Then, we obtain the coupling constant as

$$\bar{g} = \frac{M_{B2}}{f} = \frac{\Delta M_3}{2f},\tag{19}$$

which is the one expected from the GT relation in Eq. (16). Therefore, we conclude that the $U_A(1)$ anomaly suppresses the value of coupling constant. This suppression is expected to be seen in the decay width of $\Lambda_Q(1/2^-) \to \Lambda_Q(1/2^+)\eta$.

III. EFFECT OF ANOMALY TO $\Lambda_Q(1/2^-) \to \Lambda_Q(1/2^+) \eta$ DECAY

In this section, we numerically study how the effect of anomaly suppresses the decay of $\Lambda_Q(1/2^-) \to \Lambda_Q(1/2^+)\eta$. Interaction among $\Lambda_Q(1/2^-)$, $\Lambda_Q(1/2^+)$, and η_8 or η_1 is obtained from the Lagrangian (1) as

$$i\frac{2}{\sqrt{3}} \left\{ \frac{M_{B1}}{f} \left(\eta_8 - \frac{1}{\sqrt{2}} \eta_1 \right) + \frac{M_{B2}}{f} \left(\eta_8 + \sqrt{2} \eta_1 \right) \right\} \cdot \bar{\Lambda}_Q(1/2^+) \Lambda_Q(1/2^-), \tag{20}$$

where η_8 is a member of the octet of SU(3) flavor symmetry, and η_1 belongs to the flavor singlet. The realistic η is known as a mixing state of η_8 and η_1 . As shown in the previous section, although η_8 is a pNG boson associated with the chiral $SU(3)_R \times SU(3)_L$ symmetry breaking, its coupling constant to $\Lambda_c(1/2^-)$ and $\Lambda_c(1/2^+)$ given in Eq. (17) is smaller than the naive expectation of the GT relation in Eq. (16). On the other hand, the coupling constant of η_1 is read from Lagrangian (1) as

$$g_{\eta_1} = \frac{M_{B1} - 2M_{B2}}{f}. (21)$$

This is also different from the GT relation, since η_1 is no longer a pNG boson when the effect of $U_A(1)$ anomaly is included. In the following, we first see that the coupling constant in Eq. (17) is suppressed from the one in Eq. (19) due to the effect of anomaly as shown in Eq. (18) by regarding η_8 as η with neglecting small mixing between η and η' . Effect of the η - η' mixing is introduced for comparison with the realistic decay width afterward. The values of M_{B1} and M_{B2} in Eq. (17) are determined from the masses of $\Lambda_c(1/2^-)$, $\Lambda_c(1/2^+)$, and $\Xi_c(1/2^+)$. We use the experimental values of masses of $\Lambda_c(1/2^+)$ and $\Xi_c(1/2^+)$ as $M(\Lambda_c(1/2^+)) = 2286.46$ MeV and $M(\Xi_c(1/2^+)) = 2469.42$ MeV. ¹ Since the mass of $\Lambda_c(1/2^-)$ is not determined in experiment, we calculate the decay width for wide range of the mass of $\Lambda_c(1/2^-)$. We note that, although $\Lambda_c(2595)$ carries $J^P = 1/2^-$, it is

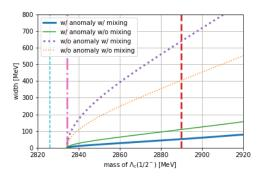


FIG. 1. Dependence of $\Lambda_c(1/2^-) \to \Lambda_c(1/2^+)\eta$ width on the mass of $\Lambda_c(1/2^-)$. Predictions without the η - η' mixing are shown by the thin-solid green (with anomaly) and thindotted orange (without anomaly) curves, and those with the η - η' mixing are by the thick-solid blue and thick-dotted purple curves. Two predictions of the mass of $\Lambda_c(1/2^-)$ are shown by the vertical thick-dashed red [2] and thin-dashed cyan [1] lines. The thick-dash-dotted magenta line shows the threshold of $\Lambda_c(1/2^+)\eta$ (~ 2834 MeV).

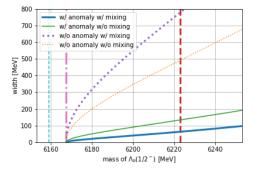


FIG. 2. Dependence of $\Lambda_b(1/2^-) \to \Lambda_b(1/2^+)\eta$ width on the mass of $\Lambda_b(1/2^-)$. Curves in this figure respectively correspond to those in Fig. 1. See the main text for the vertical lines.

not $\Lambda_c(1/2^-)$ here since $\Lambda_c(2595)$ makes a heavy-quark spin doublet with $\Lambda_c(2625)$ having $3/2^-$.

We show the decay width of $\Lambda_c(1/2^-) \to \Lambda_c(1/2^+)\eta$ in Fig. 1. The thin-solid green and thin-dotted orange curves are plotted without η - η' mixing. The thin-solid green curve is drawn by using the coupling constant in Eq. (17) which includes the effect of anomaly, while the thin-dotted orange curve is by the one in Eq. (19) without anomaly. One can easily see that the thin-solid green curve is much suppressed compared with the thin-dotted orange curve.

Next, let us include the effect of η - η' mixing. Introducing the η - η' mixing matrix as [14],

$$\begin{pmatrix} \eta \\ \eta' \end{pmatrix} = \begin{pmatrix} \cos \theta_P & -\sin \theta_P \\ \sin \theta_P & \cos \theta_P \end{pmatrix} \begin{pmatrix} \eta_8 \\ \eta_1 \end{pmatrix}, \tag{22}$$

¹ When we calculate the coupling constant in Eq. (19), we do not use the mass of $\Xi_c(1/2^+)$ as an input.

 $\Lambda_Q(1/2^-)\Lambda_Q(1/2^+)\eta$ interaction is obtained from Eq. (20) as

$$i\frac{2}{\sqrt{3}}g_{\rm phys}\bar{\Lambda}_Q(1/2^+)\Lambda_Q(1/2^-)\eta,$$
 (23)

where

$$g_{\text{phys}} = \frac{\xi_1 M_{B1} + \xi_2 M_{B2}}{f},\tag{24}$$

with $\xi_1 = \cos\theta_P + \sin\theta_P/\sqrt{2}$ and $\xi_2 = \cos\theta_P - \sqrt{2}\sin\theta_P$. Here, we use $\theta_P = -11.3^\circ$ listed in Ref. [14]. In Fig. 1, the thick-solid blue curve shows the width of $\Lambda_c(1/2^-) \to \Lambda_c(1/2^+)\eta$ decay calculated by using the coupling constant in Eq. (24). Comparing with the thinsolid green curve, we can see that the effect of η - η' mixing suppresses the decay width by about 50 %. When the effect of anomaly is dropped with taking $M_{B1} = 0$, the coupling constant in Eq. (24) is reduced to

$$\bar{g}_{\text{phys}} = \frac{\xi_2 M_{B2}}{f} = \xi_2 \bar{g}.$$
 (25)

Since $\xi_2 \sim 1.26$, the above relation implies that the width is enhanced by about 60 % as shown by the thick-dotted purple curve compared with the thin-dotted orange curve in Fig. 1.

At the last of this section, let us apply our analysis to the bottom sector. The parameters M_{B1} and M_{B2} of the Lagrangian (1) are uniquely determined when the mass of $\Lambda_c(1/2^-)$ on the horizontal axis in Fig. 1 is fixed. Here, we apply the Lagrangian (1) to the bottom sector and use the values of M_{B1} and M_{B2} determined above to evaluate the mass difference between $\Lambda_b(1/2^+)$ and $\Lambda_b(1/2^-)$, and the decay width of $\Lambda_b(1/2^-) \to \Lambda_b(1/2^+)\eta$. The mass difference between $\Lambda_b(1/2^+)$ and $\Lambda_b(1/2^-)$ is equal to that between $\Lambda_c(1/2^+)$ and $\Lambda_c(1/2^-)$. We show the resultant decay width in Fig. 2. In this figure, the vertical thick-dashed red line shows $M(\Lambda_b, 1/2^-) = 6223$ MeV determined by using $M(\Lambda_c, 1/2^-) = 2890 \text{ MeV}$ [2] as an input, and the vertical thin-dashed cyan line is for $M(\Lambda_b, 1/2^-) = 6159 \text{ MeV by } M(\Lambda_c, 1/2^-) = 2826 \text{ MeV}$ [1]. The vertical thick-dash-dotted magenta line shows the threshold of $\Lambda_b(1/2^+)\eta$. We can see that the effect of anomaly suppresses the decay widths as in the charm sector. Similarly, the effect of η - η' mixing enhances the decay width in case without anomaly, and suppresses that with anomaly. We also observe that all the decay widths of $\Lambda_b(1/2^-)$ in Fig. 2 are enhanced compared with those of $\Lambda_c(1/2^-)$ in Fig. 1. This is caused by the kinematical factor, although the relevant coupling constants are equal to each other.

IV. OTHER DECAYS OF $\Lambda_Q(1/2^-)$

The mass of $\Lambda_Q(1/2^-)$ (Q=c,b) is not yet experimentally determined. When it is larger than the threshold of $\Lambda_Q(1/2^-)\eta$, $\Lambda_Q(1/2^-)\to\Lambda_Q(1/2^+)\eta$ decay is expected

to be dominant. On the other hand, if $\Lambda_Q(1/2^-)$ locates below the threshold as predicted in Refs. [1, 3], other decay modes become relevant. Then, we investigate decays of $\Lambda_Q(1/2^-) \to \Sigma_Q^{(*)} \pi \pi$, $\Lambda_Q(1/2^-) \to \Sigma_Q^{(*)} \gamma$, $\Lambda_Q(1/2^-) \to \Sigma_Q \pi$ and $\Lambda_Q(1/2^-) \to \Lambda_Q(1/2^+) \pi^0$ (Σ_Q and Σ_Q^* denote $\Sigma_Q(1/2^+)$ and $\Sigma_Q(3/2^+)$ respectively).

We expect that $\Lambda_Q(1/2^-) \to \Sigma_Q^{(*)} \pi \pi$ decay becomes large when the mass of $\Lambda_Q(1/2^-)$ is far above the threshold of $\Lambda_Q(1/2^-) \to \Sigma_Q \pi \pi$, and that the radiative decay is suppressed. Although $\Lambda_Q(1/2^-) \to \Sigma_Q \pi$ decay violates the heavy-quark symmetry, it can be dominant near the threshold of $\Lambda_Q(1/2^-) \to \Sigma_Q \pi \pi$ especially in the charm sector. $\Lambda_Q(1/2^-) \to \Lambda_Q(1/2^+) \pi^0$ will be strongly suppressed since it breaks isospin symmetry.

Typical forms of interaction Lagrangians are given in Appendix A. The coupling constant of $\Lambda_Q(1/2^-) \to \Sigma_Q^{(*)} \pi \pi$ is estimated as k=1 by the ρ meson dominance and the coupling universality [8–10], but so far we cannot precisely determine its value using the known experimental data of SHBs. Furthermore, the coupling constants of $\Lambda_Q(1/2^-) \to \Sigma_Q \pi$ and $\Lambda_Q(1/2^-) \to \Sigma_Q^{(*)} \gamma$ are unknown. We therefore leave $k, \, \kappa$, and r as free parameters.

We show the dependence of estimated widths on the mass of $\Lambda_c(1/2^-)$ in Fig. 3. We also show the estimated widths of $\Lambda_b(1/2^-)$ in Fig. 4. We note that these figures show the decay widths of $\Lambda_Q(1/2^-) \to \Sigma_Q^{(*)} \pi \pi$, $\Lambda_Q(1/2^-) \to \Sigma_Q \pi$, and $\Lambda_Q(1/2^-) \to \Sigma_Q^{(*)} \gamma$ divided by the unknown constants k^2 , κ^2 , and r^2 , respectively. On the other hand, the $\Lambda_Q(1/2^-) \to \Lambda_Q(1/2^+) \pi^0$ mode is completely determined by the chiral property in the present analysis, so that decay width itself is plotted.

We see that decay widths of $\Lambda_Q(1/2^-) \to \Sigma_Q^{(*)} \pi \pi$, $\Lambda_Q(1/2^-) \to \Sigma_Q^{(*)} \gamma$, and $\Lambda_Q(1/2^-) \to \Lambda_Q(1/2^+) \pi^0$ in the charm sector are almost the same as those in the bottom sector. On the other hand, the decay width of $\Lambda_b(1/2^-) \to \Sigma_b \pi$ is much suppressed compared with that of $\Lambda_c(1/2^-) \to \Sigma_c \pi$ since the heavy-quark symmetry is well satisfied in the bottom sector.

Figure 3 shows that, below the threshold of $\Lambda_c(1/2^+)\eta$ indicated by the vertical thick-dash-dotted magenta line, the dominant decay mode is $\Lambda_c(1/2^-) \to \Sigma_c \pi$ shown by the thick-dashed gray curve which violates the heavy-quark symmetry. Figure 4 shows that, below the threshold, the dominant decay mode is $\Lambda_b(1/2^-) \to \Sigma_b^{(*)} \pi \pi$ indicated by the thick-solid orange curve. When the mass of $\Lambda_b(1/2^-)$ is a little above the threshold of $\Lambda_b(1/2^-) \to \Sigma_b \pi \pi$ indicated by the vertical thin-dash-dotted olive line, $\Lambda_b(1/2^-) \to \Sigma_b \pi$ and $\Lambda_b(1/2^-) \to \Sigma_b \pi$ decay is suppressed, and $\Lambda_b(1/2^-) \to \Sigma_b \pi$ and $\Lambda_b(1/2^-) \to \Sigma_b \pi$ decay is strongly suppressed by the heavy-quark symmetry in the bottom sector, the width is comparable to that of the radiative decay.

 $\Lambda_Q(1/2^-) \to \Lambda_Q(1/2^+)\pi^0$ decay is originated from π^0 - η mixing generated by the isospin violation. The coupling

constant of $\Lambda_Q(1/2^-) \to \Lambda_Q(1/2^+)\pi^0$ is written as

$$g_{\pi^0 \eta} = \Delta_{\pi^0 \eta} g_{\text{phys}},\tag{26}$$

where $\Delta_{\pi^0\eta}$ is a parameter of π^0 - η mixing estimated as $\Delta_{\pi^0\eta} \sim -5.32 \times 10^{-3}$ in Ref. [6] with a scheme given in Ref. [7]. Similarly, we obtain

$$\bar{g}_{\pi^0 n} = \Delta_{\pi^0 n} \bar{g}_{\text{phys}}. \tag{27}$$

Predicted widths from Eq. (26) are shown by thick-dotted blue curves in Figs. 3 and 4, and those from Eq. (27) by thin-dotted purple curves for comparison. We see that these decay widths are very small.

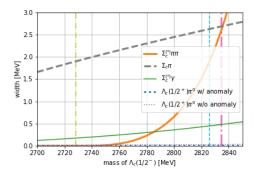


FIG. 3. Dependence of various decay widths of $\Lambda_c(1/2^-)$ on the mass of $\Lambda_c(1/2^-)$. The thick-solid orange, thick-dashed gray, and thin-solid green curves respectively show $\Gamma_{\Sigma_c^{(*)}\pi\pi}/k^2$, $\Gamma_{\Sigma_c\pi}/\kappa^2$, and $\Gamma_{\Sigma_c^{(*)}\gamma}/r^2$. The thick-dotted blue/thin-dotted purple curve shows the width of $\Lambda_c(1/2^-) \to \Lambda_c(1/2^+)\pi^0$ with the coupling constant in Eq. (26) (with anomaly)/Eq. (27) (without anomaly). The vertical thick-dash-dotted magenta and thin-dashed cyan lines correspond to those in Fig. 1. The vertical thin-dash-dotted olive line shows the threshold of $\Sigma_c\pi\pi$.

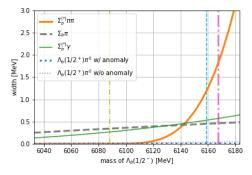


FIG. 4. Dependence of various decay widths of $\Lambda_b(1/2^-)$ on the mass of $\Lambda_b(1/2^-)$. The curves correspond to those in Fig. 3. The vertical thick-dash-dotted magenta and thin-dashed cyan lines correspond to those in Fig. 2. The vertical thin-dash-dotted olive line shows the threshold of $\Sigma_b \pi \pi$.

V. A SUMMARY AND DISCUSSIONS

In this paper, we study strong and radiative decays of excited SHBs using a chiral effective Lagrangian based on the diquark picture proposed in Ref. [1]. We show predictions of widths for typical choices of the mass of $\Lambda_Q(1/2^-)$ in Tables I and II. Our prediction on the width of $\Lambda_Q(1/2^-) \to \Lambda_Q(1/2^+)\eta$ is strongly suppressed by the effect of anomaly compared with the prediction without anomaly. In general, the large width of the chiral partner state is an obstacle against its observation. The suppression of the width may enable us to observe the state easily. Tables I and II also show predictions on the other decay modes which are useful for experimental observation of chiral partner when the mass of $\Lambda_Q(1/2^-)$ locates below the threshold of $\Lambda_Q(1/2^+)\eta$.

In the chiral partner structure using (3,3) representations for the diquark with $J^P=1^\pm$, the chiral partners to $\Sigma_Q(J^P=1/2^+)$ and $\Sigma_Q^*(3/2^+)$ are $\Lambda_{Q1}(1/2^-)$ and $\Lambda_{Q1}^*(3/2^-)$, respectively as in Eq. (A1) in Appendix A. In such a case, $\Lambda_Q(1/2^-) \to \Sigma_Q^{(*)} \gamma$ decays share a common coupling constant with $\Lambda_{Q1}^{(*)} \to \Lambda_Q(1/2^+) \gamma$ decays. Once the chiral partner $\Lambda_{Q1}^{(*)}$ is identified with some physical particles such as in Refs. [4, 5], we can check the chiral partner by seeing the radiative decays of those particles.

In Tables I and II, we can see that the decay width of $\Lambda_Q(1/2^-) \to \Lambda_Q(1/2^+)\pi^0$ is small. Even though it might be difficult to observe this decay experimentally, it may give some informations on the $U_A(1)$ anomaly since its coupling constant is completely determined by the relation reflecting chiral symmetry shown in Eq. (26) or (27), and the width with the anomaly is strongly suppressed. Then, we may check the effect of anomaly through this decay when the mass of $\Lambda_Q(1/2^-)$ locates below the threshold of $\Lambda_Q(1/2^+)\eta$.

mass of $\Lambda_c(1/2^-)$ [MeV]	2702 [3]	2759 [3]	2826 [1]	2890 [2]
$\Lambda_c(1/2^-) \to \Lambda_c(1/2^+) \eta$ w/o anomaly	-	-	-	639
$\Lambda_c(1/2^-) \to \Lambda_c(1/2^+) \eta$ w/ anomaly	-	-	-	52.3
$\Lambda_c(1/2^-) \to \Sigma_c^{(*)} \pi \pi$	-	$0.0400k^2$	$1.84k^{2}$	$13.0k^{2}$
$\Lambda_c(1/2^-) \to \Sigma_c \pi$	$1.67\kappa^2$	$2.14\kappa^2$	$2.62\kappa^2$	$3.04\kappa^2$
$\Lambda_c(1/2^-) \to \Sigma_c^{(*)} \gamma$	$0.126r^{2}$	$0.243r^{2}$	$0.448r^{2}$	$0.718r^2$
$\Lambda_c(1/2^-) \to \Lambda_c(1/2^+)\pi^0$ w/o anomaly	0.0147	0.0213	0.0309	0.0422

 $\begin{array}{l} \Lambda_c(1/2^-) \to \Lambda_c(1/2^+) \pi^0 \text{ w/o anomaly} & 0.0147 & 0.0213 & 0.0309 & 0.0422 \\ \Lambda_c(1/2^-) \to \Lambda_c(1/2^+) \pi^0 \text{ w/ anomaly} & 2.60 \times 10^{-4} & 7.87 \times 10^{-4} & 1.87 \times 10^{-3} & 3.46 \times 10^{-3} \end{array}$

TABLE I. Decay widths of $\Lambda_c(1/2^-)$ without and with the effect of anomaly. Units of masses and widths are in MeV.

TABLE II. Decay widths of $\Lambda_b(1/2^-)$ without and with the effect of anomaly. Units of masses and widths are in MeV. "6159 MeV" is not listed in Ref. [1], but it is estimated with the same way of the prediction "2826 MeV" in Table I.

mass of $\Lambda_b(1/2^-)$ [MeV]	5999 [3]	6079 [3]	6159 [1]	6174 [3]	6207 [3]
$\Lambda_b(1/2^-) \to \Lambda_b(1/2^+) \eta$ w/o anomaly	-	-	-	223	619
$\Lambda_b(1/2^-) \to \Lambda_b(1/2^+) \eta$ w/ anomaly	-	-	-	16.5	52.9
$\Lambda_b(1/2^-) \to \Sigma_b^{(*)} \pi \pi$	-	-	$1.16k^{2}$	$2.38k^{2}$	$7.95k^{2}$
$\Lambda_b(1/2^-) o \Sigma_b \pi$	$0.183\kappa^2$	$0.329\kappa^2$	$0.450\kappa^2$	$0.472\kappa^2$	$0.518\kappa^2$
$\Lambda_b(1/2^-) \to \Sigma_b^{(*)} \gamma$	$0.0795r^2$	$0.241r^2$	$0.531r^2$	$0.603r^2$	$0.781r^2$
$\Lambda_b(1/2^-) \to \Lambda_b(1/2^+)\pi^0$ w/o anomaly		0.0229	0.0369	0.0400	0.0473
$\Lambda_b(1/2^-) \to \Lambda_b(1/2^+)\pi^0$ w/ anomaly	9.50×10^{-5}	7.41×10^{-4}	2.23×10^{-3}	2.62×10^{-3}	3.63×10^{-3}

The suppression of the decay width by the effect of anomaly can be also seen in the diquark level, which we show in Appendix B.

We consider the mass and the decay width of $\Xi_c(1/2^-)$. From Eqs. (10) and (11), we obtain

$$M(\Xi_c(1/2^-))$$

= $M(\Lambda_c(1/2^+)) + M(\Lambda_c(1/2^-)) - M(\Xi_c(1/2^+)), (28)$

which determines the mass of $\Xi_c(1/2^-)$, once the mass of $\Lambda_c(1/2^-)$ is fixed. The dominant decay of $\Xi_c(1/2^-)$ is $\Xi_c(1/2^-) \to \Xi_c(1/2^+)\pi$, and the coupling constant is obtained from the Lagrangian (1) as

$$g_{\Xi_c} = \frac{M_{B1} + AM_{B2}}{f} = \frac{\Delta M_{1,2}}{2f}.$$
 (29)

This is the same as the extended GT relation in Eq. (16). We plot the resultant relation between the mass of $\Xi_c(1/2^-)$ and the decay width of $\Xi_c(1/2^-) \to \Xi_c(1/2^+)\pi$ in Fig. 5. The vertical thick-dashed red and thin-dashed cyan lines correspond to those in Fig. 1: The thick-dashed red line shows $M(\Xi_c(1/2^-)) = 2707$ MeV obtained from

 $M(\Lambda(1/2^-))=2890$ MeV through Eq. (28); the thindashed cyan line shows $M(\Xi_c(1/2^-))=2643$ MeV from $M(\Lambda(1/2^-))=2826$ MeV. The mass difference between $\Xi(1/2^+)$ and $\Xi(1/2^-)$ reflecting the inverse mass hierarchy makes the phase space and the coupling constant small.

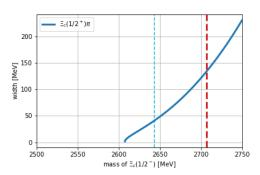


FIG. 5. Dependence of $\Xi_c(1/2^-) \to \Xi_c(1/2^+)\pi$ width on the mass of $\Xi_c(1/2^-)$. The vertical thick-dashed red line shows a prediction of mass of $\Xi_c(1/2^-)$ (2707 MeV) calculated from Eq. (28) using $M(\Lambda_c(1/2^-)) = 2890$ MeV predicted in Ref. [2], and the vertical thin-dashed cyan line shows a prediction (2643 MeV) using $M(\Lambda_c(1/2^-)) = 2826$ MeV predicted in Ref. [1].

In the present analysis, we included only the leading order of the flavor symmetry breaking parameter,

² It should be noted here that the relevant chiral partner state, $\Xi_c(1/2^-)$, is a singlet state for the heavy quark spin symmetry. Therefore, the known $\Xi_c(2790)$ (1/2⁻) may not be a candidate as it seems to form a heavy-quark spin doublet with $\Xi_c(2815)$ (3/2⁻).

i.e., contributions are linear in A. Furthermore, when the effect of heavy-quark symmetry violation is included, $\Lambda_Q(1/2^-)$ can contain other diquark components which have different chiral properties [13]. We leave the study of higher orders of flavor symmetry breaking and mixing between different diquark components for future work.

Acknowledgments

This work is supported in part by JSPS KAK-ENHI Grants No. 20K03927 (M. H.), 17K14277 (K. S.), 20K14476 (K. S.), and 19H05159 (M. O.).

Appendix A: Chiral (3, 3) representation for SHBs and Lagrangian

To discuss various transitions of $\Lambda_Q(1/2^-)$ below the threshold of $\Lambda_Q(1/2^+)\eta$, we introduce heavy-quark spin doublet $\Sigma_Q^{(*)}$ as a member of chiral (3, 3) field S_{ij}^{μ} (see e.g., Refs. [4, 5] for detailed discussion), which transforms as

$$S_{ij}^{\mu} = \hat{B}_{ij}^{6\,\mu} + \hat{B}_{ij}^{\bar{3}\,\mu} \to U_{R,ik} U_{L,jl} S_{kl}^{\mu},$$
 (A1)

where $\hat{B}_{ij}^{6\,\mu}$ is a doublet of $(1/2^+,\,3/2^+)$ and $\hat{B}_{ij}^{\bar{3}\,\mu}$ is of $(1/2^-,\,3/2^-)$. They are defined as matrix representations:

$$\hat{B}^{6\,\mu} = \begin{pmatrix} \Sigma_Q^{I_3=1\mu} & \frac{1}{\sqrt{2}} \Sigma_Q^{I_3=0\mu} & \frac{1}{\sqrt{2}} \Xi_Q^{\prime I_3=\frac{1}{2}\mu} \\ \frac{1}{\sqrt{2}} \Sigma_Q^{I_3=0\mu} & \Sigma_Q^{I_3=-1\mu} & \frac{1}{\sqrt{2}} \Xi_Q^{\prime I_3=-\frac{1}{2}\mu} \\ \frac{1}{\sqrt{2}} \Xi_Q^{\prime I_3=\frac{1}{2}\mu} & \frac{1}{\sqrt{2}} \Xi_Q^{\prime I_3=-\frac{1}{2}\mu} & \Omega_Q^{\mu} \end{pmatrix},$$
(A2)

$$\hat{B}^{\bar{3}\,\mu} = \frac{1}{\sqrt{2}} \begin{pmatrix} 0 & \Lambda^{\mu}_{Q1} & \Xi^{I_3 = \frac{1}{2}\mu}_{Q1} \\ -\Lambda^{\mu}_{Q1} & 0 & \Xi^{I_3 = -\frac{1}{2}\mu}_{Q1} \\ -\Xi^{I_3 = \frac{1}{2}\mu}_{Q1} & -\Xi^{I_3 = -\frac{1}{2}\mu}_{Q1} & 0 \end{pmatrix}. \quad (A3)$$

The Lagrangian of the interactions relevant for the present analysis is written as

$$\mathcal{L}_{int} =
+ \frac{k}{8f^3} \epsilon_{ijk} \left[\Sigma_{il}^T \bar{S}_{lm}^{\mu} \left(\partial_{\mu} \Sigma_{mn}^{\dagger} \Sigma_{nj} - \Sigma_{mn}^{\dagger} \partial_{\mu} \Sigma_{nj} \right) S_{R,k} \right]
+ \frac{k}{8f^3} \epsilon_{ijk} \left[\Sigma_{il}^{T\dagger} \bar{S}_{lm}^{T\mu} \left(\partial_{\mu} \Sigma_{mn} \Sigma_{nj}^{\dagger} - \Sigma_{mn} \partial_{\mu} \Sigma_{nj}^{\dagger} \right) S_{L,k} \right]
+ \frac{\kappa f}{2M_{\Lambda_Q}} \epsilon_{ijk} \epsilon_{\mu\nu\rho\sigma} \left(\bar{S}_{il}^{\mu} \Sigma_{lj}^{\dagger} v^{\nu} \sigma^{\rho\sigma} S_{L,k} - \bar{S}_{il}^{T\mu} \Sigma_{lj} v^{\nu} \sigma^{\rho\sigma} S_{R,k} \right)
+ \frac{r}{F^2} \epsilon_{ijk} \left(\bar{S}_{il}^{\mu} Q_{lm} \Sigma_{mj}^{\dagger} S_{L,k} + \bar{S}_{il}^{T\mu} Q_{lm} \Sigma_{mj} S_{R,k} \right) v^{\nu} F_{\mu\nu}
+ \text{H.c.},$$
(A4)

where $F_{\mu\nu}$ is a field strength of the photon and $\sigma_{\mu\nu}$ is defined as $\sigma_{\mu\nu} = \frac{i}{2} [\gamma_{\mu}, \gamma_{\nu}]$. The ρ meson dominance

and the coupling universality suggest k=1 [8–10]. M_{Λ_Q} denotes masses of the ground state $\Lambda_Q(1/2^+)$, and F is a constant with dimension one. In this analysis, we take F=350 MeV following Ref. [11].

Appendix B: A decay width of diquark

In this appendix, we consider the decay width of diquark corresponding to $\Lambda_Q(1/2^-) \to \Lambda_Q(1/2^+)\eta$ decay.

Let us first work in the chiral limit. The Lagrangian of diquark is written as [1],

$$\mathcal{L}_{qq} = \mathcal{D}_{\mu} d_{R,i} \left(\mathcal{D}^{\mu} d_{R,i} \right)^{\dagger} + \mathcal{D}_{\mu} d_{L,i} \left(\mathcal{D}^{\mu} d_{L,i} \right)^{\dagger}$$

$$- m_0^2 \left(d_{R,i} d_{R,i}^{\dagger} + d_{L,i} d_{L,i}^{\dagger} \right)$$

$$- \frac{m_1^2}{f} \left(d_{R,i} \Sigma_{ij}^{\dagger} d_{L,j}^{\dagger} + d_{L,i} \Sigma_{ij} d_{R,j}^{\dagger} \right)$$

$$- \frac{m_2^2}{2f^2} \epsilon_{ijk} \epsilon_{lmn} \left(d_{R,k} \Sigma_{li} \Sigma_{mj} d_{L,n}^{\dagger} + d_{L,k} \Sigma_{li}^{\dagger} \Sigma_{mj}^{\dagger} d_{R,n}^{\dagger} \right). \tag{B1}$$

From the Lagrangian, we obtain the width of $qq(0^-) \rightarrow qq(0^+)\eta$ decay as

$$\Gamma_{qq} = \frac{1}{6\pi} \left(\frac{m_1^2 + m_2^2}{f} \right)^2 \frac{|\mathbf{p}|}{M(0^-)^2},$$
(B2)

where p is the momentum of η , and $M(0^-)$ is the mass of diquark with spin-parity 0^- . The GT relation of diquark in the chiral limit is

$$\frac{m_1^2 + m_2^2}{f} = \frac{[M(0^-)]^2 - [M(0^+)]^2}{2f},$$
 (B3)

where $M(0^+)$ is the mass of diquark with spin-parity 0^+ . Using this relation, Eq. (B2) is rewritten as

$$\Gamma_{qq} = \frac{2}{3\pi} \left(\frac{M(0^{-}) - M(0^{+})}{2f} \right)^{2} \left(\frac{M(0^{-}) + M(0^{+})}{2M(0^{-})} \right)^{2} |\mathbf{p}|.$$
(B4)

When $\langle \Sigma_{ij} \rangle = f \delta_{ij}$ is small compared with $M(0^+)$, we can take $|\mathbf{p}| \to M(0^-) - M(0^+) \equiv \Delta M_{qq}$ and $M(0^-) + M(0^+) \to 2M(0^-)$. Then, the decay width is expressed by the mass difference ΔM_{qq} as

$$\Gamma_{qq} = \frac{[\Delta M_{qq}]^3}{6\pi f^2}.$$
 (B5)

On the other hand, the width of $\Lambda_Q(1/2^-) \to \Lambda_Q(1/2^+)\eta$ decay is obtained from the Lagrangian of SHBs (1) as

$$\Gamma_{qqQ} = \frac{2}{3\pi} \left(\frac{\Delta M}{2f}\right)^2 \frac{M(1/2^+)}{M(1/2^-)} |\mathbf{p}|,$$
 (B6)

where we used the GT relation in the chiral limit (16). In the heavy-quark limit, we can replace $|p| \to \Delta M$ and $M(1/2^+)/M(1/2^-) \to 1$, and obtain

$$\Gamma_{qqQ} = \frac{[\Delta M]^3}{6\pi f^2}.$$
 (B7)

Now, we can easily see a coincidence between Eqs. (B5) and (B7) with an approximation $\Delta M_{qq} \simeq \Delta M$.

Next, let us include the flavor-symmetry breaking by A>1. The coupling constant of $ud(0^-)\to ud(0^+)\eta$ decay is obtained as

$$g_{ud} = \frac{m_1^2 + m_2^2}{f} = \frac{\Delta [M_{1,2}]^2 + \Delta [M_3]^2}{2f(A+1)}$$
$$= \frac{\Delta [M_3]^2}{2f} \frac{\frac{\Delta [M_{1,2}]^2}{\Delta [M_3]^2} + 1}{A+1}, \quad (B8)$$

where $\Delta[M_i]^2 = [M_i(0^-)]^2 - [M_i(0^+)]^2$ (i = 1, 2, 3). From the inverse mass ordering $\Delta[M_{1,2}]^2 < \Delta[M_3]^2$ and A > 1, this coupling constant is smaller than the one expected from the GT relation of diquark:

$$\bar{g}_{ud} = \frac{m_2^2}{f} = \frac{\Delta [M_3]^2}{2f}.$$
 (B9)

Therefore, we expect that the effect of anomaly suppresses the decay width of $ud(0^-) \to ud(0^+)\eta$, similarly to that of $\Lambda_Q(1/2^-) \to \Lambda_Q(1/2^+)\eta$.

Adopting the prescription of η - η' mixing in Sec. III, the coupling constant of $ud(0^-) \to ud(0^+)\eta$ including the effect of mixing is obtained as

$$g_{ud}^{\text{phys}} = \frac{\xi_1 m_1^2 + \xi_2 m_2^2}{f}.$$
 (B10)

For the inverse mass ordering, $|m_1^2| > |m_2^2|$, $m_1^2 > 0$, and $m_2^2 < 0$ are hold [1]. Because $\xi_1 < 1$ and $\xi_2 > 1$ as shown in Sec. III, the effect of η - η' mixing also suppresses the decay width compared with the one calculated from the coupling constant naively expected from the GT relaion as

$$\bar{g}_{ud}^{\text{phys}} = \frac{\xi_2 m_2^2}{f} = \xi_2 \bar{g}_{ud}.$$
 (B11)

We numerically evaluate the decay width of $ud(0^-) \rightarrow$ $ud(0^+)\eta$ with taking $M_{1,2}(0^+) = 906$ MeV and $M_3(0^+) =$ 725 MeV [1, 12]. We show the dependence of $ud(0^-) \rightarrow$ $ud(0^+)\eta$ width on $M_3(0^-)$ in Fig. 6. The vertical thickdashed red line is at $M_3(0^-) = 1329$ MeV estimated from $M(\Lambda_c(1/2^-)) = 2890$ MeV, while the vertical thickdash-dotted magenta line is at the threshold of $ud(0^-) \rightarrow$ $ud(0^+)\eta$ decay. The thin-solid green and thin-dotted orange curves are plotted without n-n' mixing. The thinsolid green curve is drawn by using the coupling constant in Eq. (B8) which includes the effect of anomaly, while the thin-dotted orange curve is by the one in Eq. (B9) without anomaly. The thick-solid blue and thick-dotted purple curves include the effect of η - η' mixing. The thicksolid blue curve is drawn by using the coupling constant in Eq. (B10) which includes the effect of anomaly, while the thick-dotted purple curve is by the one in Eq. (B11). From Fig. 6, we see the suppression by the effects of anomaly and η - η' mixing similarly to the SHBs shown in Figs. 1 and 2. Because $[(M(0^-) + M(0^+))/2M(0^-)]^2$ in Eq. (B4) is smaller than $M(1/2^+)/M(1/2^-)$ in Eq. (B6), the widths of the diguark shown by the thin-dotted orange and thick-dotted purple curves are smaller than those of the SHBs in Figs. 1 and 2.

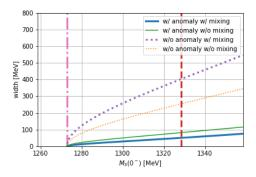


FIG. 6. Dependence of $ud(1/2^-) \to ud(1/2^+)\eta$ decay width on $M_3(0^-)$. The curves correspond to those in Fig. 1.

- M. Harada, Y. R. Liu, M. Oka and K. Suzuki, Phys. Rev. D 101, no.5, 054038 (2020) doi:10.1103/PhysRevD.101.054038
- [2] T. Yoshida, E. Hiyama, A. Hosaka, M. Oka and K. Sadato, Phys. Rev. D 92, no.11, 114029 (2015) doi:10.1103/PhysRevD.92.114029
- [3] Y. Kim, E. Hiyama, M. Oka and K. Suzuki, Phys. Rev. D 102, no.1, 014004 (2020) doi:10.1103/PhysRevD.102.014004
- [4] Y. Kawakami and M. Harada, Phys. Rev. D 97, no.11, 114024 (2018) doi:10.1103/PhysRevD.97.114024
- [5] Y. Kawakami and M. Harada, Phys. Rev. D 99, no.9, 094016 (2019) doi:10.1103/PhysRevD.99.094016

- [6] M. Harada, M. Rho and C. Sasaki, Phys. Rev. D 70, 074002 (2004) doi:10.1103/PhysRevD.70.074002
- [7] M. Harada and J. Schechter, Phys. Rev. D 54, 3394-3413 (1996) doi:10.1103/PhysRevD.54.3394
- [8] J. J. Sakurai, Currents and mesons (University of Chicago Press, Chicago, USA, 1969)
- [9] M. Bando, T. Kugo and K. Yamawaki, Phys. Rept. 164, 217-314 (1988) doi:10.1016/0370-1573(88)90019-1
- [10] M. Harada and K. Yamawaki, Phys. Rept. $\bf 381$, 1-233 (2003) doi:10.1016/S0370-1573(03)00139-X
- [11] P. L. Cho, Phys. Rev. D 50, 3295-3302 (1994) doi:10.1103/PhysRevD.50.3295
- [12] Y. Bi, H. Cai, Y. Chen, M. Gong, Z. Liu, H. X. Qiao

- and Y. B. Yang, Chin. Phys. C $\bf 40$, no.7, 073106 (2016) doi:10.1088/1674-1137/40/7/073106
- [13] V. Dmitrašinović and H. X. Chen, Phys. Rev. D $\bf 101$, no.11, 114016 (2020) doi:10.1103/PhysRevD.101.114016