Revisiting high-order Taylor methods for astrodynamics and celestial mechanics

Francesco Biscani,^{1*} Dario Izzo²

¹Center for Astronomy (ZAH), University of Heidelberg / Max Planck Institute for Astronomy, Heidelberg, Germany ²Advanced Concepts Team, European Space Agency (ESA), Noordwijk, The Netherlands

Accepted XXX. Received YYY; in original form ZZZ

ABSTRACT

We present heyoka, a new, modern and general-purpose implementation of Taylor's integration method for the numerical solution of ordinary differential equations. Detailed numerical tests focused on difficult high-precision gravitational problems in astrodynamics and celestial mechanics show how our general-purpose integrator is competitive with and often superior to state-of-the-art specialised symplectic and non-symplectic integrators in both speed and accuracy. In particular, we show how Taylor methods are capable of satisfying Brouwer's law for the conservation of energy in long-term integrations of planetary systems over billions of dynamical timescales. We also show how close encounters are modelled accurately during simulations of the formation of the Kirkwood gaps and of Apophis' 2029 close encounter with the Earth (where heyoka surpasses the speed and accuracy of domain-specific methods). heyoka can be used from both C++ and Python, and it is publicly available as an open-source project.

Key words: methods: numerical – gravitation – celestial mechanics – software: development

1 INTRODUCTION

The search for efficient and accurate numerical methods for the solution of ordinary differential equations (ODEs) in celestial mechanics and dynamical astronomy has a long history. Because gravitational systems of scientific interest exhibit a large variety of properties and behaviours, a multitude of integration methods targeting specific domains has been developed over the years.

In the context of Solar System dynamics, for instance, long-term integrations are often performed using symplectic integrators, which have the desirable property of guaranteeing the conservation of (a slightly perturbed version of) the energy of the system (De Vogelaere 1956; Ruth 1983). In stellar dynamics, Hermite integration schemes with hierarchical time steps are particularly popular (Aarseth 2003). For large-scale gravitational system (e.g., in galactic and cosmological simulations), in order to tame the computational complexity, fast methods for the computation of the gravitational force are often paired to low-order integrators (Barnes & Hut 1986; Greengard & Rokhlin 1987).

Although Newtonian gravity is usually the dominant force in astrodynamics and celestial mechanics, it is often crucial for numerical integrators to be able to account for non-Newtonian and nonconservative interactions as well. The Yarkovsky effect, for instance, is understood to be one of the main drivers pushing asteroids from the belt onto near-Earth trajectories (Gladman et al. 1997). The interaction with the proto-planetary disk, which can be modelled as a drag, plays a crucial role in the evolution of planets and planetesimals (Capobianco et al. 2011). Relativistic effects, which are important in high-accuracy studies of the future evolution of the Solar System, are usually modelled as velocity-dependent forces in the framework of post-Newtonian approximations (Laskar et al. 2011). A further important aspect to consider carefully is the ability of an integration method to accurately resolve the dynamics over a wide range of timescales. In the context of planet population synthesis, for instance, the long-term orbital evolution of a system of planetary embryos is punctuated by close encounters and collisions which gradually lead to coalescence into planets (Mordasini et al. 2009). Accurately modelling these close encounters necessitates the use of adaptive timestepping and/or switching to a dedicated high-precision integration method for the duration of the encounter (Chambers & Migliorini 1997).

In this paper we revisit Taylor's method, one of the oldest numerical procedures for the solution of ODEs, with a focus on high-precision astrodynamical applications. Despite its appealing features, Taylor's method is not widely adopted in the astrodynamical community, due, we believe, to its implementation difficulty and the suboptimal ergonomics of existing packages (which usually require the use of preprocessors or translators, see Chang & Corliss (1994); Jorba & Zou (2005); Abad et al. (2012)). Our new implementation of Taylor's method, called heyoka, is general-purpose, it is usable directly from the C++ and Python languages and it does not require any intermediate translation step, relying instead on a just-in-time compilation approach. Innovative features include support for extended precision arithmetics and the ability to exploit the vector instructions of modern processors to provide a substantial throughput increase with respect to scalar computations.

From the scientific point of view, we will show how our generalpurpose implementation of Taylor's method outperforms state-ofthe-art domain-specific symplectic and non-symplectic integrators in a variety of challenging problems in gravitational dynamics. In

E-mail: bluescarni@gmail.com

particular, we will show for the first time how Taylor's method is capable of respecting Brouwer's law for the conservation of energy in high-accuracy long-term integrations of planetary systems over billions of dynamical timescales. We will also show how, at the same time, the general-purpose adaptive timestepping strategy adopted in our implementation is capable of accurately modelling close encounters and high-eccentricity orbits.

In many ways, our Taylor integrator is close in spirit to the IAS15 integrator presented in Rein & Spiegel (2015), to which our implementation will be frequently compared throughout the paper. Like IAS15, our integrator is a non-symplectic adaptive-timestep scheme which is however capable of preserving energy as well as symplectic integrators in high-accuracy setups. Moreover, like IAS15, our integrator is also capable of accurately modelling non-conservative forces and close gravitational flybys, two areas in which fixedtimestep symplectic integrators encounter difficulties. Unlike IAS15, heyoka also provides a dense output without any added complexity. Furthermore, it is a variable order method, allowing a seamless extension of its properties to extended precision arithmetics.

The paper is organised as follows: in Section 2, we give a brief overview of the salient features of Taylor methods; in Section 3, we describe the details of our implementation; in Section 4, we test our Taylor integrator in a variety of challenging gravitational problems; in Section 5, we highlight a few limitations and shortcomings of Taylor methods, and show how a Taylor integrator could benefit from being specialised for specific purposes.

heyoka is freely available as an open-source project at https: //github.com/bluescarni/heyoka.

2 OVERVIEW OF TAYLOR METHODS

In this section, we will give a brief overview of Taylor methods and their most important properties. For a more detailed discussion which includes a historical perspective, we refer to Jorba & Zou (2005).

We consider systems of ordinary differential equations (ODE) in the explicit form

$$\boldsymbol{x}'(t) = \boldsymbol{F}(t, \boldsymbol{x}(t)), \qquad (1)$$

where *t* is the independent variable and the prime symbol denotes differentiation with respect to *t*. Given a set of initial conditions for $t = t_0$,

$$\boldsymbol{x}_0 = \boldsymbol{x} \left(t_0 \right), \tag{2}$$

Taylor methods approximate the solution of (1) for $t = t_1$ as the truncated Taylor expansion of the solution around $t = t_0$,

$$\mathbf{x}(t_1) = \mathbf{x}_0 + \mathbf{x}'(t_0) h + \frac{1}{2} \mathbf{x}''(t_0) h^2 + \ldots + \frac{\mathbf{x}^{(p)}(t_0)}{p!} h^p, \qquad (3)$$

where $h = t_1 - t_0$ is the integration timestep, $\mathbf{x}^{(n)}(t)$ denotes the derivative of order *n* of $\mathbf{x}(t)$, and *p* is the *order* of the Taylor method. After defining

$$a^{[n]}(t) = \frac{1}{n!} a^{(n)}(t)$$
(4)

as the *normalised derivative* of order n of a(t), eq. (3) can be rewritten in a more compact form as

$$\mathbf{x}(t_1) = \sum_{n=0}^{p} \mathbf{x}^{[n]}(t_0) h^n.$$
(5)

Clearly, Taylor methods belong to the family of explicit integration methods since the update rule detailed in eq. (5) is an explicit equation for $x(t_1)$. As such, Taylor methods will have issues with problems having a certain degree of stiffness. Abad et al. (2012) show how Taylor methods are A-stable in the limit $p \rightarrow \infty$ (see Proposition 2.1), which in practice means that high-order Taylor methods can be successfully used to integrate moderately-stiff problems. It is also possible to formulate implicit versions of the Taylor integration scheme (Kirlinger & Corliss 1991). The resulting method, however, necessitates some predictor scheme which ultimately will result in a slower procedure, albeit able to solve also highly-stiff problems.

Note also how Taylor methods directly provide, via eq. (5), a highprecision approximation of the solution of the ODE system within a timestep. In other words, Taylor integrators provide *dense output* at no additional cost. Moreover, the dense output provided by a Taylor integrator is not the result of an interpolation (as commonly done in other integration methods), but rather it is a high-fidelity approximation of the solution via the direct computation of its Taylor series.

The efficient computation of the normalised derivatives $x^{[n]}(t_0)$ in eq. (5) is one of the main problems to solve in the implementation of a Taylor integrator. In principle, using the first-order derivatives from (1) it is possible to derive explicit expressions for $x^{[n]}(t_0)$ as functions of x_0 via elementary calculus. This approach, however, suffers from serious shortcomings:

• the formulæ of the explicit expressions depend on the ODE system begin integrated (i.e., they cannot be computed once and for all);

• obtaining the explicit expressions requires the calculation of a large number of high-order derivatives, which, if done by hand, is a tedious and error-prone process;

• in general, the complexity of explicit expressions for the derivatives grows exponentially with the order *n*.

While the first two issues can be ameliorated at the implementation level (e.g., through the use of a symbolic manipulation library), the complexity issue limits the usefulness of Taylor methods at high orders. Luckily, this obstacle can be overcome via a process of *automatic differentiation* as detailed in the next section.

2.1 Automatic differentiation

In the context of Taylor integration, automatic differentiation (AD) is a method to compute iteratively the values of high-order derivatives starting from the values of the derivatives at orders 0 and 1. The fundamental idea behind this is that nontrivial mathematical expressions can be seen as compositions of simple expressions whose n-th order derivatives have explicit formulæ. In order to illustrate the process, let us consider the simple ODE system representing the Van der Pol oscillator:

$$\begin{cases} x' = y \\ y' = \left(1 - x^2\right)y - x \end{cases}$$
(6)

By introducing the following ancillary definitions,

$$u_{1} = x,$$

$$u_{2} = y,$$

$$u_{3} = u_{1}u_{1},$$

$$u_{4} = 1 - u_{3},$$

$$u_{5} = u_{4}u_{2},$$

$$u_{6} = u_{5} - u_{1},$$
(7)

the ODE system (6) can be rewritten as

$$\begin{cases} x' = u_2 \\ y' = u_6 \end{cases}$$
(8)

Because all the definitions in (7) consist of either identities or simple arithmetic operations, it is possible to write explicit formulæ for the normalised derivatives of the u_i (t) variables. Specifically:

(i) if
$$c(t) = a(t) \pm b(t)$$
, then: $c^{[n]}(t) = a^{[n]}(t) \pm b^{[n]}(t)$;
(ii) if $c(t) = a(t) b(t)$, then: $c^{[n]}(t) = \sum_{j=0}^{n} a^{[n-j]}(t) b^{[j]}(t)$
(Leibniz's rule);

(iii) if
$$c(t) = \frac{a(t)}{b(t)}$$
, then:
 $c^{[n]}(t) = \frac{1}{b^{[0]}(t)} \left[a^{[n]}(t) - \sum_{j=1}^{n} b^{[j]}(t) c^{[n-j]}(t) \right].$

See Jorba & Zou (2005); Barrio (2005); Haro (2008) for derivations and additional AD rules for various elementary functions (e.g., exponentiation, trigonometric functions, logarithm, exponential, etc.).

For instance, if we need to compute the second-order normalised derivative of y, using (8) and (4) we can see that

$$y^{[2]} = \frac{1}{2}u_6^{[1]}.$$
(9)

From the definition of u_6 in (7), we can write

$$u_6^{[1]} = u_5^{[1]} - u_1^{[1]}.$$
⁽¹⁰⁾

On the other hand, from the definition of u_5 , via Leibniz's rule we can write

$$u_5^{[1]} = u_4^{[1]} u_2^{[0]} + u_4^{[0]} u_2^{[1]}, \tag{11}$$

and similarly we can recursively write the derivatives of u_4 in terms of the derivatives of u_3 , and so on.

In other words, using AD it is possible to compute derivatives of order n of the state variables x and y via the composition of lower-order derivatives of the u_i variables. Crucially, because the AD rules have a complexity which is at most linear with the order of differentiation n, the computation of the n-th order derivative of a state variable has at most quadratic complexity. This is of course a substantial improvement over the exponential complexity of the explicit expressions for the derivatives.

2.2 Choice of order and timestep

Contrary to fixed-order methods, in a Taylor integrator one can choose both the order p and the integration timestep h. Because different combinations of p and h can yield the same final integration error, there is a considerable flexibility in the way p and h can be chosen. In our work we follow the prescriptions from Jorba & Zou (2005), which we will summarise here briefly.

Jorba & Zou (2005), building on previous work by Simó (2001), show that, in the context of Taylor methods, if the objective is the minimisation of the number of floating-point operations per unit of integration time (i.e., the maximisation of the performance of the integrator), then there exists an optimal choice for the order p. Specifically, Jorba & Zou (2005) provide the following formula for the optimal Taylor order p:

$$p = \left[-\frac{1}{2} \log \epsilon_m + 1 \right],\tag{12}$$

where [] is the ceiling function and ϵ_m is the maximum absolute error that we want to allow when truncating a Taylor series. This result stems from the fact that the cost of computing the coefficients of the Taylor series via AD is quadratic in the Taylor order (see §3.1

and §3.2 in Jorba & Zou (2005) for details). Thus, even though, e.g., Taylor orders higher than p would allow longer integration timesteps while achieving the same absolute error ϵ_m , the quadratic increase in complexity for the computation of the additional Taylor coefficients would ultimately lead to a slower integrator.

Jorba & Zou (2005) then distinguish two ways in which the user can specify the desired integration accuracy: an absolute tolerance ϵ_a and a relative tolerance ϵ_r . The value for ϵ_m in eq. (12) is then set to ϵ_a when $\epsilon_r ||\mathbf{x}_0||_{\infty} \le \epsilon_a$, and to ϵ_r otherwise. We denote with $||\cdot||_{\infty}$ the infinity norm of a vector (i.e., the maximum magnitude of its components). In our implementation, however, we impose $\epsilon_r = \epsilon_a$ (that is, the user specifies only one tolerance value). Thus, a unique optimal Taylor order *p* derived from eq. (12) is used throughout the integration. We do, however, switch between an absolute and relative error control mode in correspondence of $||\mathbf{x}_0||_{\infty} = 1$.

In absolute error control mode (i.e., $||\mathbf{x}_0||_{\infty} \le 1$ in our implementation), Jorba & Zou (2005) introduce the quantities

$$\rho_m^{(j)} = \left(\frac{1}{\|\mathbf{x}^{[j]}(t_0)\|_{\infty}}\right)^{\frac{1}{j}}$$
(13)

and

$$\rho_m = \min\left\{\rho_m^{(p-1)}, \rho_m^{(p)}\right\}.$$
(14)

 ρ_m is essentially an estimation of the smallest radius of convergence among the Taylor series of all the state variables consequence of the Cauchy-Hadamard theorem. The integration timestep is then computed as

$$h = \frac{\rho_m}{e^2} \exp\left(-\frac{0.7}{p-1}\right),\tag{15}$$

where $\exp\left(-\frac{0.7}{p-1}\right)$ is a safety factor depending on the order *p* (see §3.2.1 in Jorba & Zou (2005)).

In relative error control mode (i.e., $||\mathbf{x}_0||_{\infty} > 1$ in our implementation), the $\rho_m^{(j)}$ quantities are defined, instead of as in (13), as

$$\rho_m^{(j)} = \left(\frac{\|\mathbf{x}_0\|_{\infty}}{\|\mathbf{x}^{[j]}(t_0)\|_{\infty}}\right)^{\frac{1}{j}},\tag{16}$$

so that ρ_m becomes an estimation of the smallest radius of convergence rescaled by the largest value in the state vector. The timestep *h* is then computed, like in absolute error control mode, via eqs. (14) and (15). Note that the dependency of $\rho_m^{(j)}$ on $||\mathbf{x}_0||_{\infty}$ in eq. (16) is weak, especially at high Taylor orders, due to the presence of the 1/j exponent.

It can be shown that, if p, ρ_m and h are chosen in the manner explained above, then the error resulting from the truncation of the Taylor series (5) is bounded, either in an absolute or relative sense, by the user-defined tolerance (see Proposition 3.4 in Jorba & Zou (2005)).

Although the error control approach of Jorba & Zou (2005) has proved to be effective in our tests and numerical experiments, other choices are possible and might be more appropriate in certain circumstances. The error control in ATOMFT (Chang & Corliss 1994), for instance, uses interval arithmetic to provide mathematically certified error bounds. TIDES (Abad et al. 2012), on the other hand, implements both a strategy based on asymptotic estimates (like the one we described) and another strategy which takes into account the history of the system.

In order to cater for different usage scenarios, our implementation

provides both an easy-to-use integrator interface based on the automatic error control described in this section, and lower-level functions (such as the computation of the jet of derivatives and a state propagator) that can be used to implement alternative timestepping strategies.

Note that the adaptive timestep scheme described in this section does not require any warmup, it does not rely on any domain-specific knowledge and it depends solely on the values of the derivatives at the beginning of the timestep. Thus, when using the timestep deduction scheme described in this section, a Taylor integrator is a single-step method.

2.3 Computations at high accuracy

One important feature of Taylor methods is that, contrary to fixedorder methods, it is not necessary to decrease the timestep h in order to reduce the integration error. Instead, one can simply increase the Taylor order p: because the number of floating-points operations necessary to perform an integration timestep scales quadratically with the Taylor order p (as we mentioned in §2.1), increasing p is a more efficient way of reducing the error than decreasing the timestep h. Let us illustrate this point with a concrete example.

If one wants to achieve machine precision when operating in IEEE double-precision arithmetic, then the tolerance should be set to ~ 2.2×10^{-16} . According to (12), this results in a Taylor order p = 20. When using IEEE quadruple-precision arithmetic, in order to achieve machine precision, the tolerance should be set to ~ 10^{-34} , which yields a Taylor order of p = 40. In other words, switching from double to quadruple precision requires doubling the Taylor order, and, correspondingly, the number of floating-point operations necessary to perform a single step increases by a factor of $2^2 = 4$. On the other hand, when using an integrator with fixed order, say, 15, then in order to achieve machine precision when moving from double to quadruple precision, one needs to decrease the timestep h (and thus increase the number of floating-point operations) by a factor of $10^{\frac{34-16}{15+1}} \sim 13$.

3 IMPLEMENTATION

Whereas in the previous section we briefly discussed the theoretical underpinnings of Taylor methods, in this section we will present the details of our implementation.

Existing software packages implementing Taylor methods usually consist of a translator program which accepts as input a humanreadable description of the ODE system to be integrated, and returns as output a source code file (usually in Fortran or C) providing a timestepper function built on top of the automatic-differentiation machinery presented in §2.1.

In the taylor package (Jorba & Zou 2005), for instance, the user is expected to write the ODEs into a text file following a custom grammar. The text file is then processed by the taylor translator to produce a set of C files implementing the timestepper. ATOMFT (Chang & Corliss 1994) works in a similar fashion, but producing source code in Fortran rather than in C. The TIDES package (Abad et al. 2012, 2015) eschews the use of a custom grammar for the description of the ODE system in favour of the Mathematica language (Wolfram et al. 1999) or the SAGE computer algebra system (The Sage Developers 2020). Like taylor and ATOMFT, TIDES then translates the symbolic description of the ODE system into a set of C or Fortran files to be compiled separately.

Our implementation, instead, removes the need of a translator program altogether in favour of an implementation fully contained

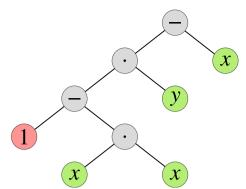


Figure 1. Abstract syntax tree (AST) of the mathematical expression $(1 - x^2)y - x$, representing the right-hand side of the second equation of the Van der Pol ODE system (see eq. (6)). The internal nodes (in this specific case, binary operators) are visualised in gray, while the leaf nodes are visualised in red (constants) and green (symbolic variables).

within a single C++ library. Instead of relying on an auxiliary language for the representation of the ODE system, we employ a small, self-contained symbolic expression system which allows to represent ODEs directly in the C++ grammar. The ODEs are then decomposed into elementary expressions in the manner explained in §2.1, resulting in a sequence of AD formulæ which are assembled and compiled just-in-time (JIT) via the LLVM library (Lattner & Adve 2004) to synthesise a complete ODE integrator.

Although the core of our Taylor integrator is implemented in C++, we also provide a Python interface which enables interactive access to the main functionality of our library. heyoka's source code can be freely downloaded from https://github.com/bluescarni/ heyoka.

3.1 Representing symbolic expressions

In our implementation we represent symbolic expressions using a simple abstract syntax tree (AST) in which the internal nodes can be binary operators or *n*-ary functions, and the leaf nodes can be variables or constants. Figure 1 displays a graphical representation of the AST of the right-hand side of the second equation of the Van der Pol ODE system (see eq. (6)).

Thanks to C++ features such as operator overloading and userdefined literals, the construction of the AST of an expression is hidden behind simple mathematical notation. For instance, the righthand side of the second equation of the Van der Pol system can be defined as follows:

```
1 // Create the symbolic variables.
2 auto x = "x"_var;
3 auto y = "y"_var;
4
5 // Define an expression. The constant 1
6 // is created in double precision via the
7 // use of the "_dbl" literal.
8 auto ex = (1_dbl - x*x) * y - x;
9
10 // Print the expression to screen.
11 std::cout << ex << '\n';</pre>
```

In addition to the basic arithmetic operations, our expression system supports several special functions. More functions can be added via an extension API without modifying the library's code.

The expressions' tree structure allows to carry out the decompo-

sition necessary to implement the automatic differentiation formulæ in a straightforward fashion via a simple depth-first traversal of the AST. For instance, in Figure 1 we can see that the depth-first traversal of the Van der Pol equation's AST encounters $x \cdot x$ as the first elementary subexpression. $u_3 = x \cdot x$ is also the definition of the u_3 variable in the decomposition (7). The next subexpression encountered in the depth-first traversal is $1 - x \cdot x = 1 - u_3$, which is the definition of the u_4 variable in the decomposition (7). Similarly, continuing the traversal produces the definitions of u_5 and u_6 in terms of the preceding u_i variables.

During the decomposition of an ODE system, it is fairly common for the same elementary subexpressions to appear multiple times. This is the case, for instance, in N-body systems, where the distance between two particles, r_{ij} , appears in the differential equations of both particle *i* and *j*. In order to avoid redundant computations, we detect and remove duplicate expressions in the decomposition via a process of common subexpression elimination.

3.2 Supported floating-point types

As we mentioned earlier, Taylor integration methods are particularly well-suited when operating at high precision, because increasing the accuracy by raising the Taylor order p is more computationally efficient than reducing the integration timestep h. In order to enable high-accuracy computations, our implementation can use different floating-point types when synthesising an ODE integrator. Specifically, the following floating-point types are currently supported:

- 64-bit IEEE double-precision (~ 16 decimal digits),
- 80-bit IEEE extended-precision (~ 19 decimal digits),
- 128-bit IEEE quadruple-precision (~ 34 decimal digits).

The double-precision format is available on all compilers and hardware platforms as the C++ double type. The 80-bit extended precision format is available on x86 processors, and it can be used on some compiler/operating system combinations via the C++ long double type. The quadruple-precision format is available on most 64-bit platforms when using the GCC or Clang compilers, where it is available in C++ via the nonstandard __float128 type.

While the 64-bit and 80-bit floating-point types are implemented in hardware, the 128-bit floating-point type is typically emulated in software¹, and thus it is usually $\gtrsim 2$ orders of magnitude slower than the other floating-point types.

3.3 Batch mode

When performing numerical experiments, the need to integrate an ODE system with a range of different initial conditions often arises (e.g., in parametric studies). This mode of usage provides straightforward opportunities for parallelisation at a coarse level on multicore CPUs (i.e., by running multiple independent integrations at the same time). Modern CPUs feature another, finer-grain level of parallelisation in the form of SIMD (single instruction, multiple data) vector instructions, which allow to perform mathematical operations on small floating-point vectors at a cost similar to scalar operations (thus providing a potential increase in floating-point throughput that scales linearly with the SIMD vector size).

In order to fully exploit the SIMD capabilities of modern CPUs,

our implementation supports a *batch mode* option. In an ODE integrator created in batch mode, all scalar quantities (i.e., initial conditions, state variables, time coordinate, integration timestep, etc.) are replaced by SIMD vectors, so that at every timestep the integrator is effectively propagating multiple trajectories at the same time, each with its own adaptive integration timestep. As we will show in §4.8, batch mode can lead to a substantial floating-point throughput increase.

Note however that batch mode is effective only when operating in double precision, since no CPU at this time supports SIMD instructions on extended-precision datatypes. Additionally, because modern CPUs do not provide SIMD instructions for the computation of elementary functions (apart from sqrt()), in batch mode we rely on SLEEF (SIMD library for evaluating elementary functions) by Shibata & Petrogalli (2019) to provide a fully vectorized integration loop.

3.4 Just-in-time compilation and compact mode

As we mentioned earlier, and contrary to existing implementations of Taylor methods, our implementation does not output a set of source files to be compiled separately. Instead, we use the LLVM compiler infrastructure (Lattner & Adve 2004) to synthesize an ODE integrator at runtime via a process of just-in-time compilation.

LLVM is designed around a language-independent intermediate representation (IR), a portable, high-level assembly-like language that can be optimized with a variety of transformations. We generate the integrator code (which includes the automatic differentiation rules, the adaptive timestep deduction and the state propagation via polynomial evaluation) in the LLVM IR language, and then compile it on-the-fly using LLVM's just-in-time compilation capabilities. Because the binary code of the integrator is generated at runtime, our implementation is able to aggressively optimise the code for the CPU on which the code is running (e.g., by taking advantage of the specific SIMD instructions available on the CPU). The final result of this process is a function pointer to a timestepping function that can be used in normal C++ code.

By default, we aim at maximising the integrator performance above everything else. Specifically, our implementation will, by default, produce a timestepping function without branching instructions in which all loops and summations have been manually unrolled. This approach, while producing highly efficient code, leads however to long compilation times and binary size bloat for large ODE systems. Thus, we also provide a *compact mode* option in which

• summations are implemented as for loops (instead of being fully unrolled), and

• repeated patterns in the decomposition of an ODE system into elementary subexpressions are recognized and compressed into for loops.

This approach drastically curbs compilation times, at the price of a performance degradation that, in our numerical experiments, we have measured roughly as a factor of $\leq 2\times$ (see also the results in §4.2). As we will show in §4.2 and §4.5, the pattern recognition capabilities of our implementation render it usable on ODE systems with a large number of terms/equations.

3.5 High accuracy mode

When dealing with long-term integrations of dynamical systems, in addition to ensure that the integration error is kept below the desired

¹ Note, however, that recent versions of the PowerPC architecture feature quadruple-precision arithmetic implemented in hardware.

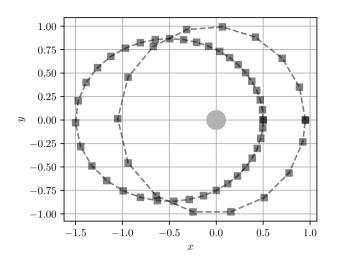


Figure 2. Propagation of two Keplerian orbits (with eccentricities 0.05 and 0.5) with our Taylor integrator. The error tolerance is set to 2.2×10^{-16} , the centre of force is in the origin and the pericentre lies on the *x* axis. The position at the end of each integration timestep is marked with a square. With these settings, our integrator requires ~ 16 steps for the integration of a full low-eccentricity orbit.

threshold on a step-by-step basis, it is also important to minimise any numerical bias in the integration error. If the integration error has the statistical properties of a random distribution, then it will accumulate over the integration time t proportionally to \sqrt{t} (i.e., as a one-dimensional random walk). This result is usually referred to as Brouwer's law (Brouwer 1937). Because IEEE floating-point arithmetic guarantees that, for random operands, the error is indeed randomly distributed, Brouwer's law represents the optimal outcome achievable on a real computer for a numerical integrator. Deviations from Brouwer's law (e.g., a linear increase over time of the accumulated error) indicate a source of bias in the integrator.

Bias in an integrator may originate from a variety of sources, including the integration scheme, specific implementation details and even compilation flags. We refer to §3 of Rein & Spiegel (2015) for an excellent, in-depth discussion of possible sources of biases and systematic errors in numerical integrators. From a practical standpoint, a simple way of reducing bias is to decrease the error tolerance in the integration scheme below machine precision. For instance, if we are operating in double-precision arithmetic, machine precision is $\sim 10^{-16}$. If we are able to implement the integration loop in extended precision, then any bias in the integrator will be hidden behind the noise of floating-point arithmetic (which follows Brouwer's law), at least for a certain amount of time.

From the point of view of the integration scheme, in Taylor integrators it is straightforward to operate in extended precision: we just need to increase the Taylor order p above the level suggested by eq. (12) (or, equivalently, decrease the error tolerance below machine precision). An alternative would be to reduce the timestep h (this is the approach taken by Rein & Spiegel (2015)), but, as shown in §2.3, increasing p is a more efficient way of achieving the same goal.

In order to reduce bias, we also need to extend the precision of floating-point arithmetic. A way of achieving this goal would be to use double-length arithmetic (Dekker 1971) within the timestepper code. However, as pointed out in Abad et al. (2012), Rodríguez & Barrio (2012) and Rein & Spiegel (2015), a faster and more practical

way of reducing numerical errors is to control catastrophic cancellations in summations via compensated algorithms² (Kahan 1965; Neumaier 1974; Higham 1993; Graillat & Ménissier-Morain 2008). To account for the effects discussed above and ensure a minimal bias we use pairwise summations (see Higham (1993) for details on the algorithm) in the implementation of all automatic differentiation formulæ whenever possible. Additionally, the evaluation of the Taylor polynomials (5) may be performed, instead of via Horner's method, via a compensated summation. Since the compensated summation introduces a measurable computational burden we make its use optional via the activation of a *high accuracy mode* in heyoka.

As we will show in §4.3, high Taylor orders and these errorreduction techniques allow our implementation to respect Brouwer's law for (at least) one billion dynamical timescales.

4 TESTS

In this section we will present a variety of tests of astrodynamical interest aimed at evaluating the performance of our Taylor integrator. Our objective is to assess both the runtime performance and the capability to preserve dynamical invariants to the desired level of precision. Unless otherwise specified, all measurements were conducted on a AMD Ryzen 3950X CPU in a 64-bit Linux environment.

4.1 Central force problem

In order to show the qualitative behaviour of our Taylor integrator, as a preliminary test we integrate two Keplerian one-body orbits with different eccentricities (0.05 and 0.5). The integration is performed in double-precision arithmetic with an error tolerance of 2.2×10^{-16} . According to eq. (12), this tolerance corresponds to a Taylor order p = 20.

The results are displayed in Figure 2, where we mark with a square the position of the test particle at the end of each adaptive timestep. The integration starts at the pericentre, which is located on the *x* axis. The centre of force is located in the origin. As expected, the adaptive timestep deduction scheme described in §2.2 yields longer timesteps close to the apocentre and shorter timesteps near the pericentre. Thanks to the high Taylor order p = 20, in the low-eccentricity orbit the integrator is able to maintain machine precision while using ~ 16 steps per orbit. For comparison, the 15-th order IAS15 integrator requires about 100 steps per orbit in order to achieve the same precision (Rein & Spiegel 2015, §3.7). In these simple examples, the relative energy error after one orbit is ~ 10^{-16} , and at the end of one orbital period the test particle is back at the pericentre with an error of ~ 10^{-15} .

4.2 Short-term N-body integrations

As a second test aimed to evaluate the runtime performance of our integrator, we set up an ODE system representing a planetary system with a Sun-like star and a variable number of planets on (initially) circular orbits. The mass and initial semi-major axis of the *n*-th planet in the system are set, respectively, to $1/n^2$ Earth masses and *n* astronomical units. Because our focus in this test is performance

² Note that compensated summation algorithms are essentially approximate versions of double-length arithmetic, as both methods are based on error-free transformation techniques (Ogita et al. 2005; Graillat & Ménissier-Morain 2008).

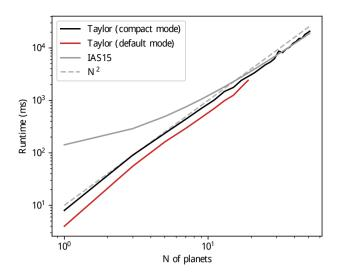


Figure 3. Performance comparison between our Taylor integrator and IAS15 (Rein & Spiegel 2015) in short-term N-body integrations. The system consists of a central Sun-like star surrounded by an increasing number of planets (shown on the *x* axis). The runtime is given in milliseconds (*y* axis), and the total integration time is 1000 years. Our integrator is tested both in default and compact mode (see §3.4).

assessment, we set a short integration time of 1000 years. For this test, we operate with double-precision arithmetic, we set the tolerance to 10^{-18} and we enable high accuracy mode (see §3.5). This is the same setup adopted in §4.3, which, as we will show later, allows to fulfill Brouwer's law in long-term integrations.

For this test, we compare our implementation to IAS15 (Rein & Spiegel 2015). The test for our integrator was run both in default and compact mode (see $\S3.4$). The results of the comparison are visualized in Figure 3. The plot clearly shows that the just-intime compilation process of our implementation is able to produce a highly optimised integrator when the number of bodies is low. In the extreme case of N = 1 (i.e., a two-body problem), our integrator in default mode is \sim 35 times faster than IAS15. As the number of bodies increases, the computational load is increasingly dominated by the evaluation of the gravitational forces between the bodies. Eventually, around $N \sim 37$, IAS15 matches the performance of our implementation, and for higher values of N both integrators settle into a quadratic dependence on N (see the grey dashed line in Figure 3). As mentioned earlier, compact mode (see §3.4) results in a performance penalty of roughly a factor of 2 with respect to the default code generation mode. The compilation time for the default code generation mode, however, scales poorly with N, reaching a value of ~ 900 s for N = 19, and it is thus not practical for higher values of N. By contrast, the compilation time in compact mode for N = 19 is ~ 0.19 s.

We need to emphasise that large N-body systems are particularly challenging for our Taylor integrator, especially compared to a special-purpose N-body integrator such as IAS15. Some of the challenges are intrinsic to the Taylor integration method, while other challenges derive from the general-purpose character of our implementation. We refer to §5 for an in-depth discussion of various performance issues and potential improvements that can lead to more efficient special-purpose Taylor integrators.

4.3 Long-term N-body integrations

In this test, we focus on the behaviour of our Taylor integrator in a long-term integration of the outer Solar System.

Long-term integrations of the Solar System are often undertaken with symplectic integrators, which guarantee (from the point of view of the integration scheme) the conservation of dynamical invariants such as the total energy of the system (De Vogelaere 1956; Ruth 1983). Symplectic integrators widely used in Celestial Mechanics include the Wisdom-Holman (WH) integrator (Wisdom & Holman 1991; Wisdom 2018) and the mixed-variable integrator of MERCURY (Chambers & Migliorini 1997). More recently, high-order symplectic integration schemes have been proposed and successfully employed to investigate the dynamical evolution of the Solar System over hundreds of millions of years (Laskar & Robutel 2001; Laskar & Gastineau 2009; Blanes et al. 2013; Rein et al. 2019). As pointed out in Rein & Spiegel (2015), however, symplectic integrators also suffer from a variety of drawbacks, including:

• difficulties in making the timestep adaptive while keeping the symplecticity,

• reliance on a hierarchical setup of the dynamical system (i.e., one body has to be identified as the "star"),

• difficulties in handling non-conservative forces (e.g., solar radiation pressure, gas drag, etc.).

Additionally, Rein & Spiegel (2015) show that their non-symplectic IAS15 integrator (an implicit Runge-Kutta method based on Gauß-Radau quadrature) is able to conserve energy over a billion dynamical timescales at least as well as any symplectic integrator they tested (see also the results in Wisdom (2018) for a comparison between IAS15 and a modern implementation of the WH scheme).

To the best of our knowledge, the question of whether Taylor methods are suitable for long-term integrations of the Solar System is unanswered in the literature. Previous applications of Taylor integrators to problems of celestial mechanics (Jorba & Zou 2005; Barrio 2005; Abad et al. 2012; Rodríguez & Barrio 2012) demonstrate good energy conservation properties over short timescales, but the long-term behaviour is not addressed. Jorba & Zou (2005) in particular pose the question of whether "Taylor methods can compete with symplectic integrators in the preservation of the geometrical structure of the phase space of a Hamiltonian system", without however providing an answer.

For this test we will be integrating the outer Solar System (that is, the Sun, Jupiter, Saturn, Uranus, Neptune and Pluto) as a full 6-body problem for 10¹⁰ years (that is, roughly 10⁹ Jupiter orbits, or dynamical timescales). The initial conditions are taken from Applegate et al. (1986). In order to add statistical weight to our test, we will run 20 distinct integrations in which the initial conditions are slightly and randomly altered with respect to the values reported in Applegate et al. (1986). The integration is carried out in double precision, with a tolerance of 10^{-18} (corresponding to a Taylor order p = 22) and in high accuracy mode (see §3.5). Note that, because this experiment involves a numerical integration over many Lyapunov times, the high numerical accuracy does not necessarily confer a special accuracy on the study of the outer Solar System (Zwart & Boekholt 2014; Boekholt & Zwart 2015). Indeed, the intent of this test is specifically to study the energy conservation properties of heyoka in long-term integrations.

The results are displayed in Figure 4, where we plot the relative energy error over time for each of the 20 simulations, the RMS of the energy error across the 20 simulations and its linear fit in logarithmic space. The linear fit clearly indicates that the energy error is, on

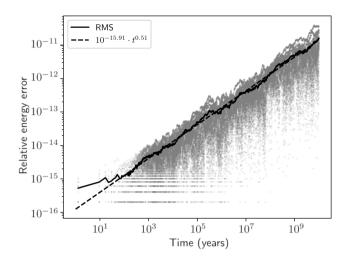


Figure 4. Evolution in time of the relative energy error in long-term integrations of the outer Solar System using our Taylor method. The grey datapoints correspond to 20 distinct simulations in which the initial conditions are slightly and randomly perturbed with respect to the values published in Applegate et al. (1986). The solid black line represents the root mean square (RMS) of the relative energy error across the 20 simulations. The dashed line is the linear fit (in logarithmic space) of the RMS of the relative energy error starting from t = 100 y.

average, growing in time as $\sim \sqrt{t}$. Thus, our Taylor integrator obeys Brouwer's law up to (at least) one billion dynamical timescales.

From the performance point of view, our integrator takes ~ 14.9 s to integrate the outer Solar System for 10^6 y. For comparison, in the same setup IAS15 (which, we recall, compares favorably to various symplectic integrators, both in accuracy and performance, as reported in Rein & Spiegel (2015) and Wisdom (2018)) takes ~ 58.7 s. These timings are consistent with those reported in §4.2. These results indicate that Taylor integrators are a suitable tool for studying the long-term dynamics of the Solar System, and that they are competitive (in terms of both performance and accuracy) with state-of-the-art symplectic and non-symplectic integrators.

The choice of a tolerance of 10^{-18} is motivated, as explained in §3.5, by the necessity of lowering the error of the integration scheme below machine precision in order to prevent bias in longterm integrations. We determined that the specific value 10^{-18} is low enough to satisfy Brouwer's law for the conservation of energy over billions of dynamical timescales, as shown by the numerical experiments in this section and in §4.7. A lower tolerance value may be necessary to prevent bias over even longer timescales.

Our results confirm and extend the findings of Rodríguez & Barrio (2012), who conclude, via analytical arguments and numerical experiments, that the combined use of error tolerances below machine precision and compensated summation techniques is sufficient to suppress long-term bias, thus allowing to achieve Brouwer's law (for the conservation not only of the energy, but also of all the first integrals of the system), albeit for timescales much shorter than those considered here. One peculiar finding from our work, which is also confirmed by Rein & Spiegel (2015) and Hernandez & Holman (2021), is that the use of adaptive timestepping helps reducing the accumulation of bias over long-term integrations. We have verified that forcing a constant timestep in our integrator results in a much faster bias accumulation with respect to the adaptive timestepping strategy. Interestingly, adding a component of random noise to the fixed timestep helps reducing the accumulation of bias.

Regarding the comparison with IAS15, we also need to point out that both our tests (which were performed with the latest version of REBOUND (Rein & Liu 2012)) and the results reported in Rein & Spiegel (2015) indicate that IAS15 is about half a decimal digit more precise than our Taylor integrator. That is, while for both IAS15 and our Taylor integrator the energy error grows as \sqrt{t} in long-term integrations, the constant factor in front of \sqrt{t} is slightly lower for IAS15. This difference persists even when setting the tolerance to much lower values (e.g., 10^{-24}) and it is also unaffected by highaccuracy mode. Because of this, we believe that higher accuracy of IAS15 may be related to the specific way in which the AD formulæ are implemented in heyoka (although we have not been able to definitively confirm this hypothesis).

4.4 Kirkwood gaps

In this test our goal is to simulate the formation of the Kirkwood gaps in the asteroid belt. The Kirkwood gaps are dips in the distribution of the semi-major axes of the orbits of main-belt asteroids in correspondence of mean-motion resonances with Jupiter. Although the connection between the location of the gaps and the mean-motion resonances has been known since the late 19th century, a detailed explanation of the dynamical mechanisms that lead to the formation of the gaps has been achieved only recently. The Kirkwood gaps are now understood to originate from the overlapping of secular resonances within the mean-motion resonances, which excite the asteroids' eccentricities to high values. Highly eccentric asteroids are then removed from the resonances following close encounters with the planets, or by plunging into the Sun. See Morbidelli (2002, chapter 11) (and references therein) for a detailed analysis of secular dynamics inside mean motion resonances.

Simulations of the formation of the Kirkwood gaps are usually undertaken with the help of mixed-variable symplectic integrators such as MERCURY Chambers & Migliorini (1997), which provide great performance while guaranteeing the conservation of the total energy. Note however that simulations in a high-precision setting such as those performed here guarantee the conservation of all first integrals (not only of the energy), and thus can provide an important validation.

For this numerical experiment we construct a dynamical system consisting of:

• the Sun, Jupiter and Saturn as a full 3-body problem, with initial conditions taken from Applegate et al. (1986),

 25600 asteroids, modelled as point masses, placed on randomlygenerated low-eccentricity and low-inclination orbits in the asteroid belt,

• Mars, the Earth and Venus modelled as massive bodies on circular orbits around the Sun. In this simplified model, the three inner planets are a time-dependent perturbation on the dynamics of the asteroids, but they do not interact with the Sun or with the giant planets.

We integrate the system for a total of 5 My, and we track the evolution of the asteroids' orbital elements over time. As in §4.3, we operate in double precision with a tolerance of 10^{-18} , and we activate high accuracy mode. For this experiment we also enable batch mode (see §3.3 and §4.8), which allows us to increase the number of simulated asteroids by a factor of 4 at the price of a slight increase in the overall latency of the simulation.

The results of the simulation are displayed in Figure 5, where

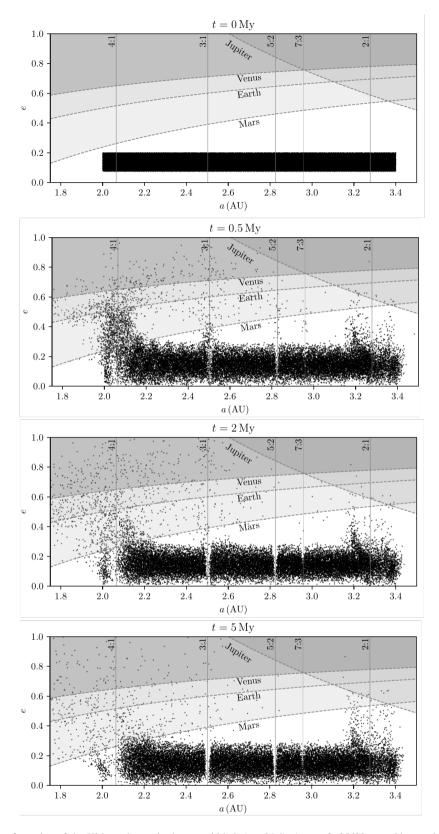


Figure 5. Simulation of the formation of the Kirkwood gaps in the asteroid belt (see \$4.4). At t = 0, 25600 asteroids are placed on randomly-generated, low-eccentricity and low-inclination orbits in the asteroid belt (top panel). The orbits of the asteroids are perturbed by Jupiter, Saturn, Mars, the Earth and Venus. At t = 0.5 My (second panel), gaps start to be visible in correspondence of the main mean-motion resonances in the belt, where the asteroids' eccentricities increase to planet-crossing values. As the simulation progresses, the gaps become more defined (third and fourth panels). In the plots, the locations of the main mean-motion resonances are marked with vertical lines. The dashed lines represent eccentricity values above which the asteroids can experience close encounters with the planets.

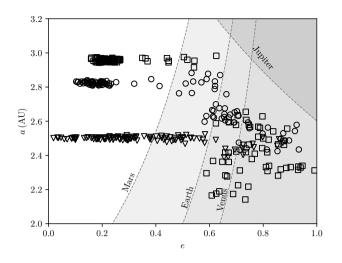


Figure 6. Representative evolutions of three asteroids initially placed inside mean-motion resonances within the asteroid belt. The triangle starts in the 3:1 resonance, the circle in the 5:2 resonance and the square in the 7:3 resonance. The eccentricities of the asteroids increase over time (while keeping the semi-major axis approximately constant) until the asteroids start crossing the orbits of the planets (dashed lines). Planetary close encounters then change the orbital parameters, kicking the asteroids outside the resonances. Close encounters with Jupiter can lead to ejection from the Solar System. In all three cases shown here, the asteroids end up colliding with the Sun by achieving $e \sim 1$.

we plot the semi-major axis and eccentricity of the asteroids at four different times in the simulation. In the plots, we also mark the locations of the main mean-motion resonances as vertical lines. The dashed lines represent eccentricity values above which the asteroids can experience close encounters with the planets.

The plots show that the formation of the gaps is well underway at 0.5 My (top-right panel in Figure 5), with asteroids in meanmotion resonances undergoing evolution to high eccentricities and experiencing close encounters with the planets. At 2 My (bottomleft panel in Figure 5) the 4:1, 3:1 and 5:2 gaps are clearly visible, while the 7:3 gap is beginning to open. Finally, at 5 My (bottomright panel in Figure 5) the gaps have further cleared up and the cloud of low semi-major axis, planet-crossing asteroids on the left side of the panel has thinned considerably with respect to the 2 My snapshot as a consequence of planetary encounters. In Figure 6, we show the evolutionary history of three asteroids which are initially placed inside mean motion resonances and which eventually end up colliding with the Sun.

These outcomes are consistent with the results from Gladman et al. (1997) and Morbidelli (2002), which report median asteroid lifetimes in the 3:1, 5:2 and 7:3 resonances of, respectively, 2 My, 0.6 My and 19 My. Regarding the 2:1 resonance, we remark that, although our simulation reproduces the expected eccentricity-pumping behaviour, an integration time of 5 My is not enough to deplete the gap, because the 2:1 resonance is characterized by large islands of weakly-chaotic behaviour in which the diffusion to high eccentricities is much slower than for the other resonances. Specifically, Morbidelli (2002, §11.3.2) reports a median lifetime $\gtrsim 1$ Gy for the particles in the weakly-chaotic islands within the 2:1 resonance.




Figure 7. Visualization of the mascon models used. a) Itokawa, b) Bennu, c) Comet 67P/Churyumov-Gerasimenko.

4.5 Dynamics around mascon models

Here we consider the orbital dynamics of a spacecraft affected by an irregular gravity field produced by a non spherical central body, e.g., an asteroid, uniformly rotating around its largest principal axis. The body gravity is described using a mascon model, that is, by a large number N of points having mass m_j . These models are very good at providing a precise description of irregular gravity fields such as those generated by asteroids, with the exception of the surface proximity (Park et al. 2010) where some loss of precision is unavoidable. The resulting equations of motion, written in a reference frame attached to the rotating body, take the form:

$$\ddot{\mathbf{r}} = -G \sum_{j=0}^{N} \frac{m_j}{|\mathbf{r} - \mathbf{r}_j|^3} (\mathbf{r} - \mathbf{r}_j) - 2\omega \times \mathbf{v} - \omega \times \omega \times \mathbf{r},$$
(17)

where the N mascons having mass m_j are placed at fixed locations \mathbf{r}_j , ω is the asteroid (and the reference frame) angular velocity, and \mathbf{r} , \mathbf{v} represent the spacecraft position and velocity in the rotating frame.

We consider mascon models for the asteroids Itokawa, Bennu and for the comet 67P/Churyumov-Gerasimenko. The models are created starting from the available three-dimensional surface models of the bodies as distributed by the OSIRIS-REx mission team (for Bennu), the OSIRIS instrument team of ESA's Rosetta mission (for the comet 67P/Churyumov-Gerasimenko) and the AMICA imaging team (for Itokawa). The triangular surface meshes, after a preliminary resizing step aimed at controlling the final value for N, are transformed into a three-dimensional tetrahedral mesh. One mascon is then placed at the center of each tetrahedron in the mesh and assigned a mass m_i proportional to the tetrahedron volume. A final transformation is then applied to place the center of mass of the mascon system in the origin of the Cartesian axes and to align its principal axis of inertia (corresponding to the largest moment of inertia) to the z axis. The final models obtained have an increasing number of mascons: N = 5497 (Itokawa), N = 12147 (Bennu) and N = 25033(67P/Churyumov-Gerasimenko). The mascon models are visualized in Figure 7.

We compare the results obtained using our Taylor integrator with those of the Runge-Kutta-Fehlberg scheme implemented in the widely used boost C++ odeint library implemented by Ahnert & Mulansky (2011). In all cases we use nondimensional units setting the Cavendish Constant G = 1, the total body mass M = 1 and the following units for the length: $L_{ito} = 478.26$ m, $L_{bennu} = 416.45$ m, $L_{67P} = 2380.7$ m. The choice of the length units is related to a characteristic dimension of the asteroid three-dimensional model. The angular velocities of the chosen bodies are set to be, in the chosen units, $\omega_{ito} = 0.98$, $\omega_{bennu} = 1.56$, $\omega_{67P} = 0.63$. The initial conditions are $\mathbf{r} = [3, 0, 0]$ and $\mathbf{v} = [0, \cos i\sqrt{1/r}, \sin i\sqrt{1/r} - \omega]$, $i = 45^{\circ}$. They correspond to what would be a Keplerian orbit if all the mass were concentrated in the origin. We set the numerical integration

Table 1. Performance and accuracy comparison with RKF7(8) over a one month integration time in the mascon models test (see §4.5).

	heyoka		RKF7(8)	
	CPU time	Rel. J error	CPU time	Rel. J error
67P	26 s	1.52e-15	53 s	5.41e-15
Bennu	23 s	5.14e-14	74 s	-1.84e-13
Itokawa	3.6 s	-3.54e-15	14 s	1.43e-14

final time to one month thus simulating several tens of orbits around the bodies. We record the CPU times as well as the system energy defined as the sum of the kinetic, potential and centrifugal energy:

$$J = \frac{v^2}{2} - G \sum_{j} \frac{m_j}{r_j} - \frac{1}{2} \left(\omega^2 r^2 - (\mathbf{r} \cdot \omega)^2 \right)$$
(18)

We set for both integrators a target relative accuracy of $\epsilon_r = 10^{-14}$ and we make use, also in the RKF7(8) implementation, of the pairwise summation algorithm (see Higham (1993)) as to keep control of the error when performing summations over the *N* mascons.

The results are reported in Table 1 and indicate clearly how our Taylor integrator is able to perform the integration in significantly less time and keeping consistently a better accuracy. It is interesting to study how the error evolves for even longer propagation times. We thus perform again the same experiment, but this time we simulate a whole year of the spacecraft dynamics. The resulting error defined on the energy as $(J - J_0)/J_0$, is visualized in Figure 8 and shows, within this relatively long time, a good accuracy (10^{-14}) and the absence of long-term error accumulation effects for the Taylor scheme, and confirms its superior behaviour with respect to the Runge-Kutta-Fehlberg scheme that shows instead a clear bias resulting in the error being accumulated steadily. It is interesting to note how, in previous work, Russell & Arora (2012) indicated a weakness of mascon models in their accuracy as observed already during a single orbit propagation. The same work also suggested this issue to be unavoidable and possibly deriving from the large range of magnitudes typically associated to the mascon masses and the consequent inefficiency of having to sum their contributions (even when using pairwise summation). In the mascon models considered in our experiments the mass values range from 10^{-3} to 10^{-8} , but we do not observe any loss of precision during the Taylor integration. Our results, for a much longer propagation spanning thousands of orbits, show that an accuracy around 10^{-14} is retained throughout the integration period. While our observation may derive from the particular mascon models used, it is more likely linked to the implementation details suggesting, in any case, how the dynamics can be propagated very accurately also when the gravity field is represented by mascon models.

One problem with our Taylor approach is that the numerical integrator needs to be built via the just-in-time compilation process described earlier. In the case of the experiments described here and for the sake of completeness, we report the timings of the construction for the three models: 2.1 s for Itokawa, 4.6 s for Bennu and 9.1 s for P67. This cost is only paid once, as after the Taylor integrator is constructed it can be reused for any number of different initial conditions.

Note that the system of equations (17), similarly to the N-body case, contains a large summation of similar elements in its right hand side which must be dealt with efficiently when building the Taylor integration scheme. The compact mode described in \$3.4 is just able to do so allowing just-in-time compilation of the Taylor integration also in this case for large values of *N*.

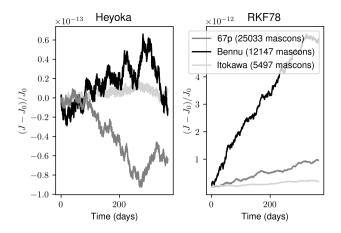


Figure 8. Relative error of the Taylor and the Runga-Kutta-Fehlberg schemes during a whole year of propagation for the three mascon models considered. The error is measured on the relative difference between the starting and the current energy J as defined in eq. (18).

4.6 (99942) Apophis close Earth encounter

Here we consider the dynamics of the asteroid (99942) Apophis, including its April 2029 close encounter with the Earth. For the purpose of this work we consider the Sun, Earth and Apophis system as a full 3-body problem, thus neglecting contributions such as the gravitational pull of other planets, the Yarkovsky effect and relativistic corrections that play an important role in the actual impact risk analysis of Near Earth Asteroids (Farnocchia et al. 2013). We use the JPL Horizon system³ to determine all ephemerides at the epoch of Apophis close Earth encounter 2029-Apr-13 21:42, with respect to the solar system barycenter and in the J2000 reference frame. The three body problem is formulated directly in Cartesian coordinates following Cowell's method (Bate et al. 2020), without making use of any regularization and using directly SI units. In order to establish a reference ground truth trajectory we use our Taylor scheme to propagate back in time the initial ephemerides using quadruple precision, the high fidelity mode, a tolerance $\epsilon = 1.93 \cdot 10^{-34}$ and for a time period of 50 years. The resulting asteroid state $\mathbf{r}_0, \mathbf{v}_0$ is then propagated, with the same settings, forward in time for 100 years recording the system state and the total energy J at each time step. This reference trajectory reproduces, in the employed dynamics, the Apophis close encounter and, in particular its change in semimajor axis from a > 1 AU (Apollo type) to a < 1 AU (Atens type). A new forward-in-time numerical integration is then performed using our scheme operating in high-fidelity mode, with the tolerance set to $\epsilon = 10^{-18}$ and this time using double precision: a set-up that mirrors that used in the previous experiments on short-term propagations of N-body systems (see $\S4.3$). We must mention briefly here, though, that both the decreased tolerance and the high precision mode do not seem to make a great difference in this case since the integration time is relatively short and thus Brouwer's law (Brouwer 1937) is easily satisfied in simple double precision. The results of this second numerical integration are compared to the reference trajectory as to define errors in the asteroid position, velocity and on the total system energy. The results, in terms of absolute position and velocity errors,

³ Url: http://http://ssd.jpl.nasa.gov/?horizons last visited 20 November 2020.

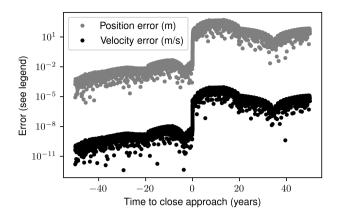


Figure 9. Absolute errors introduced by our Taylor scheme over 100 years in the Apophis close encounter test (see §4.6). The time axis is centered at the epoch of closest encounter with the Earth.

Table 2. Accuracy and runtime performance comparisons with Amato et al.(2017) for the Apophis close encounter test (see §4.6).

	heyoka	XRA15	LSODAR
Formulation	Cowell	EDROMO + KS	EDROMO + KS
δr (m)	9.23	143.8	5983.9
δv (m/s)	$2.63 \cdot 10^{-6}$	$1.31 \cdot 10^{-6}$	$5.45 \cdot 10^{-5}$
Rel. J error	$5.86 \cdot 10^{-15}$	$4.81 \cdot 10^{-16}$	$1.01 \cdot 10^{-15}$
CPU times (s)	0.005	0.159	0.134

are shown in Figure 9. While the close encounter clearly degrades the integration accuracy, Apophis position, some time after the Earth flyby, is still determined within an error significantly smaller than 100 m. For comparison, we look into the results reported in Amato et al. (2017), where a similar Apophis close encounter trajectory is discussed at length. A special set of orbital elements based on DROMO (Urrutxua et al. 2016) and of the Kustaanheimo-Stiefel (KS) regularization (Kustaanheimo et al. 1965) is reported to allow for the best precision on the same, 100 year long, numerical propagation centered around the Apophis close encounter to the Earth. Interestingly, two different numerical integration schemes are considered, XRA15 and LSODAR, both based on the Everhart-Radau numerical scheme (Everhart 1985) improved with the adaptive step size strategy proposed by Rein & Spiegel (2015), and thus resulting in numerical schemes similar to IAS15⁴. In Table 2 we summarize the comparison between our Taylor scheme and the results reported in Amato et al. (2017). Interestingly, our approach is able to reach better or equivalent precision even if based on the straight forward Cowell's method. This suggests that, for this specific case, the use of EDROMO orbital elements, KS regularization and trajectory splitting methods is not necessary to achieve satisfactory results. The computational time of our approach is also significantly better than that reported by Amato et al. (2017) on their approach. While it is always unfair to compare CPU times obtained in heterogeneous setups, we note how this observation is compatible with what reported in Figure 3, considering that in this case the number of planets is N = 3 and the numerical techniques we compare to are both very similar to IAS15

MNRAS 000, 1–16 (2021)

and thus a similar difference in computational times is also to be expected.

4.7 TRAPPIST-1 Stability

In this test we use our Taylor integration scheme to simulate the dynamics and long term-stability of multiplanetary systems. We consider the case of the TRAPPIST-1 system (Gillon et al. 2017). TRAPPIST-1 is a system made of seven Earth-sized planets, orbiting closely around a small ultra-cool dwarf with periods forming a nearresonant chain. The system is of particular interest as it is considered as a candidate to host extraterrestrial life (Lingam & Loeb 2017) and it is relatively close to our solar system (~ 40 light years). Only recently, after drastically reducing the uncertainties on the system identification, Agol et al. (2020) were able to simulate a 10 My long period of stability starting from a large number of posterior estimates of the initial system state. Earlier simulations performed by Gillon et al. (2017) and Grimm et al. (2018) were, instead, based on higher uncertainties, and found a large amount of unstable configurations, which led to suggest that the TRAPPIST-1 system could be unstable over relatively short timescales. This, in turn, led to conjecture a strong tidal stabilizing effect due to the star proximity (Gillon et al. 2017) as well as an important planetary migration (Tamayo et al. 2017) and the presence of an undiscovered planet stabilizing the system. All numerical simulations on the long term stability of the TRAPPIST-1 system, so far, were done using symplectic numerical integrators including Wisdom & Holman (1991), while keeping the relative error on the energy at around $\epsilon = 10^{-7}$. For this numerical experiment we integrate the N-body dynamics of the TRAPPIST-1 system aiming at replicating the results found by Agol et al. (2020) in a high accuracy setting.

As in §4.3, we operate in double precision with a tolerance of $\epsilon = 10^{-18}$, and we activate high accuracy mode. Since the number of bodies is not prohibitively high, we do not activate compact mode. Some experiments using $\epsilon = 10^{-9}$ are also reported. We generate a set of 128 initial conditions drawing from the posterior uncertainties reported by Agol et al. (2020) in terms of the planets osculating Jacobi elements $P_i, T_i, e_i \cos \omega_i, e_i \sin \omega_i$ their masses m_i and the star mass M_{\star} . First we draw samples for the planets masses and the stellar mass. Then we draw a sample of Jacobi elements and we make use of the following equations:

$$P_{i} = 2\pi \sqrt{\frac{a_{i}^{3}}{G(M_{\star} + \tilde{m}_{i})}},$$

$$T_{i} = t_{0} + \frac{P_{i}}{2\pi} \left(M_{i}^{T} - M_{i}\right),$$
(19)

to work out the orbits semi-major axes and mean anomalies. The Jacobi's mass \tilde{m}_i includes also all the masses of bodies with smaller semi-major axis. Following Grimm et al. (2018) we set all longitudes of the ascending nodes to zero and inclinations to $\pi/2$. This allows us to compute the mean anomaly at transit M_i^T from the true anomaly $v_i^T = \pi/2 - \omega_i$. The eccentricities e_i and the arguments of perihelion ω_i are derived directly inverting the corresponding Jacobi's elements. Finally, the simulation start epoch $t_0 = 7257.93115525$ days is that reported in Agol et al. (2020). First, we compute the MEGNO chaos indicator for the set of initial conditions generated and over a period of 100 years, obtaining an average value of ~ 14 which confirms chaotic dynamics is to be expected. We then benchmark our integrator over a simulation of 10^3 years against IAS15 (Rein & Spiegel 2015) and WHfast (Rein & Tamayo 2015), using two different time step for WHfast. The results are shown in Table

⁴ One difference being the absence of a compensated summation mechanism that, for these short integration times, does not make a difference.

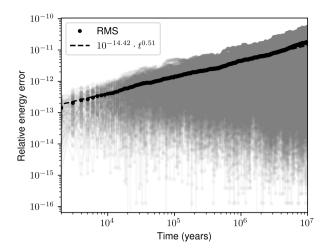


Figure 10. Evolution in time of the relative energy error in long-term integrations of the TRAPPIST-1 system using our Taylor method. The grey datapoints correspond to 128 distinct simulations in which the initial conditions are sampled from aposterior probabilities as in Agol et al. (2020). The solid black line represents the root mean square (RMS) of the relative energy error across the 128 simulations. The dashed line is the linear fit (in logarithmic space) of the RMS of the relative energy error starting from t = 1000 y.

Table 3. Accuracy and runtime performances to integrate the TRAPPIST-1 system for 10^3 years from one generated initial condition.

	CPU time (s)	Rel. energy error
heyoka ($\epsilon = 10^{-18}$)	114	$3.2\cdot10^{-15}$
heyoka ($\epsilon = 10^{-9}$)	24	$1.09 \cdot 10^{-8}$
WHfast $(3 \cdot 10^{-2} \text{ days})$	29	$1.23 \cdot 10^{-8}$
WHfast $(3 \cdot 10^{-3} \text{ days})$	209	$8.9 \cdot 10^{-10}$
IAS15	215	$1.4 \cdot 10^{-15}$

3 where we find, as expected and consistently to Figure 3, excellent CPU performances at all accuracies. In particular, it is clear how the use of our Taylor integrator is very competitive with respect to state of the art approaches for the integration of planetary systems showing superior performances for the TRAPPIST-1 case here considered. We must, though, note that for longer periods of integration the relative error on the Energy will eventually follow Brouwer's law and thus grow, while for symplectic integrators such as WHfast it is likely to stay at the same level. We thus perform a CPU intensive 10My long simulation, corresponding to $\sim 2.4 \cdot 10^9$ orbits of the inner planet, from all initial conditions sampled and using $\epsilon = 10^{-18}$. We find a stable evolution of TRAPPIST-1 in all cases, thus confirming the results obtained by Agol et al. (2020). We define the stability of a particular simulation by checking that the semi-major axis of all TRAPPIST-1 planets fluctuate within 10^{-2} AU. In Figure 10 we show the averaged trend of the relative energy error which follows, as expected, the Brouwer's law and ends up at an average value around 10^{-11} allowing to confirm the long term stability of the TRAPPIST-1 system in a high accuracy setting.

4.8 Batch mode benchmarks

As we mentioned in §3.3, our integrator is able to operate in batch mode. In batch mode the integrator uses SIMD instructions, available on modern CPUs, to propagate simultaneously multiple trajectories.

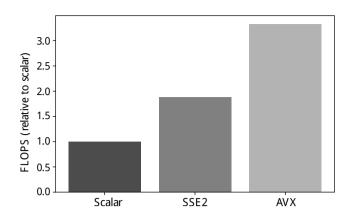


Figure 11. FLOPS comparison between scalar and batch modes using different SIMD instruction sets. The measurements refer to an integration of the outer Solar System for 10^6 years. In batch mode our integrator is propagating multiple trajectories at the same time (2 when using SSE2, 4 when using AVX). With SSE2, the throughput increase is linear (~ 2×), while with AVX the throughput increase is $\sim 3.3 \times$ (i.e., ~ 82% of the theoretical maximum).

All 64-bit x86 CPUs support the SSE2 instruction set, which provides the ability to operate on double-precision SIMD vectors of size 2. Most CPUs sold from 2011 onwards also support the AVX instruction set, which provides instructions capable of operating on doubleprecision SIMD vectors of size 4.

We need to emphasize that the use of batch mode allows to increase the floating-point *throughput* of our integrator, but not its *latency*. In other words, an integration in batch mode requires (roughly) the same amount of time to complete as in scalar mode, the difference being that in batch mode multiple trajectories are propagated at the same time. Thus, as we mentioned in §3.3, batch mode is most useful in scenarios where the same dynamical system needs to be integrated using a variety of different initial conditions or parameters.

In order to evaluate the effectiveness of batch mode, we use the same setup presented in §4.3, that is, a high-accuracy integration of the outer Solar System. Each trajectory in the batch is integrated starting from a slightly altered version of the initial conditions reported in Applegate et al. (1986). The total integration time is set to 10^6 years, and we test batch sizes of 2 (for SSE2) and 4 (for AVX). We measure the floating-point throughput of the integration by taking the total CPU time and then dividing it by the batch size, and we compare it to the throughput of an integration in scalar mode.

The results of the comparison are visualised in Figure 11. The plot shows how the increase in throughput over a scalar integration is close to optimal (~ 2×) when using SSE2, while when using AVX the throughput increase is ~ $3.3 \times$ (compared to a theoretical maximum of 4×).

4.9 Extended precision integrations

All the tests and examples shown so far employ double-precision arithmetic. However, as we mentioned in §2.3, one of the important features of Taylor methods is their efficiency at very low error tolerances, which can be reached via the use of extended-precision floating-point datatypes (see §3.2). Although traditionally double precision has been considered enough for high-precision applications in astrodynamics and celestial mechanics, in recent times our understanding of the physics of the Solar System has progressed to the point that the use of double-precision arithmetic can become the

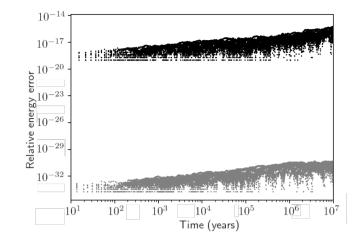


Figure 12. Relative energy error in extended-precision integrations of the outer Solar System. The setup is the same described in §4.3. The black dots refer to integrations in 80-bit IEEE extended precision (~ 19 decimal digits), while the gray dots refer to integrations in IEEE quadruple precision (~ 34 decimal digits). Like in §4.3, we initialise several instances of the outer Solar System with initial conditions slightly perturbed with respect to those reported in Applegate et al. (1986), and we integrate them for 10^7 years.

limiting factor in achieving the desired level of accuracy (Laskar et al. 2011).

In this last example, we repeat the outer Solar System integration presented in §4.3 in 80-bit IEEE extended precision and IEEE quadruple precision. In order to account for the use of extended precision datatypes, we set the tolerances respectively to 10^{-21} and 10^{-36} , and we limit the total integration time to 10^7 years. As in §4.3, for each extended precision datatype we run multiple integration instances in which the initial conditions are slightly and randomly perturbed versions of the values reported in Applegate et al. (1986).

The results of the integrations are visualised in Figure 12, where we plot over time the relative energy error for the 80-bit (black) and quadruple-precision (gray) setups. The plot shows how our Taylor integrator is indeed capable of achieving Brouwer's law in extended precision. From the performance point of view, the runtimes for this benchmark, measured on an Intel Xeon Gold 6226, are ~ 64 s for the 80-bit integration and ~ 10 500 s for the quadruple-precision integration (vs ~ 13 s for a double-precision integration). As mentioned in §3.2, quadruple-precision floating-point types are emulated in software on Intel CPUs, and thus performance is markedly worse with respect to hardware floating-point types.

5 LIMITATIONS AND POTENTIAL IMPROVEMENTS

Despite the fact that our tests and numerical experiments show that Taylor integrators compare favorably to both symplectic and nonsymplectic integrators for high-precision astrodynamical applications, we need to point out a few drawbacks and limitations that make Taylor integrators not necessarily the best choice in all situations.

5.1 Differentiability

The first obvious drawback of Taylor integrators is that they require the ODE system to be expressed in terms of differentiable expressions amenable to automatic differentiation techniques. The requirement on differentiability prevents the use of Taylor integrators when the right-hand side of the ODE system contains black-box functions (which instead pose no issues in integrators which necessitate only the evaluation of the right-hand side of the ODE system). As a concrete example, Taylor methods are not immediately usable in conjunction with tree-based gravity computation methods (Barnes & Hut 1986), which do not provide a differentiable formula for the gravitational acceleration.

5.2 Storage requirements

The process of automatic differentiation described in §2.1 requires an amount of memory storage which is directly proportional to the complexity of the expressions appearing in the right-hand side of the ODE system. This means that, for instance, in N-body problems a Taylor integrator requires $O(N^2)$ memory, whereas in specialised N-body integrators the memory requirement is only O(N).

While, as we showed in our numerical tests, this is not an issue in practice for $N \leq 50$, for higher values of N the memory requirement might impact the usability of Taylor integrators in N-body problems. In addition to the obvious memory exhaustion problem, another practical issue is the pressure on the memory subsystem: for high numbers of bodies the amount of memory required by a Taylor integrator will not fit any more in the processor's cache, which may have a severe impact on the overall runtime performance. On the other hand, however, with the help of cache-conscious algorithms and data structures, a carefully-coded implementation specialised for N-body problems may be able to overcome these memory issues.

5.3 General-purpose vs dedicated

Our Taylor integrator implementation is generic, in the sense that the right-hand side of the ODE system can contain arbitrary differentiable expressions. While, on the one hand, this allows for great flexibility, on the other hand this genericity can also result in suboptimal performance. Specifically, in ODE systems in which the evaluation of the right-hand side dominates the runtime, it is often possible for specialised integrators to optimise the computation in ways that are out of reach for a general-purpose integrator like ours.

In order to give a concrete example, let us consider again the integration of N-body problems. For low values of N, the most efficient way to compute the bodies' mutual gravity is the usual O $\left(N^2/2\right)$ loop in which the gravity exerted by particle *i* on particle *j* is re-used to compute the gravity of particle *j* on particle *i*. Additionally, in specialised N-body integrators it is also customary to pre-compute and re-use various factors within the inner part of the loop in order to minimise the amount of floating-point operations. Whereas our integrator is able to avoid computing the mutual *ij* interaction twice, it is currently unable to pre-compute and re-use common factors in the same way a specialised integrator can. Thus, in N-body problems, our integrator ends up performing more floating point operations than optimally necessary.

This sub-optimality ultimately stems from the fact that currently the only way our implementation can optimise the evaluation (and differentiation) of the right-hand side of the ODE is via a process of automated common subexpression elimination. A specialised integrator, on the other hand, can perform more targeted and domainspecific optimisations when decomposing the ODE system in elementary subexpressions.

6 CONCLUSIONS

In this paper, we have described and studied in detail heyoka, a new, modern implementation of Taylor's method for the numerical integration of ODEs. Despite its appealing features, Taylor's method is not widely adopted in the astrodynamical research community, in large part due, we believe, to implementation challenges and the suboptimal ergonomics of existing packages. Our implementation is easy to use from both the C++ and Python languages and, contrary to existing implementations, it does not require the use of preprocessors or translators, relying instead on a just-in-time compilation approach. Innovative features of our implementation include support for extended precision and the capability to exploit SIMD instructions in modern processor (which can lead to a substantial throughput increase).

Our Taylor integrator was tested on a variety of challenging applications in astrodynamics and celestial mechanics. In the context of long-term N-body integrations, we have shown how Taylor integrators compare favorably to both symplectic and non-symplectic integrators, both in terms of runtime performance and capability to maintain high precision. In particular, numerical experiments set in the outer Solar System and in the exoplanetary system TRAPPIST-1 indicate that our implementation is able to respect Brouwer's law for the conservation of energy over billions of dynamical timescales.

In a simulation of the formation of Kirkwood's gaps in the asteroid belt, we reproduced known results regarding the dynamical lifetimes of asteroid populations in the gaps, thus showing how our implementation is capable of accurately simulating the close planetary flybys necessary to extract asteroids from the resonances. The ability to handle close encounters was further confirmed when we simulated Apophis' flyby of the Earth, projected to occur in 2029. Interestingly, in this setup, our general-purpose integrator outperformed existing domain-specific methods while using a simple Cartesian description of the system state and a general-purpose adaptive timestepper.

Simulations of gravitational dynamics around highly-irregular extended bodies represented as mascon models have shown how our implementation of Taylor's method is capable of dealing with ODEs consisting of tens of thousands of terms. Even in this setup, our integrator showed superior performance with respect to the numerical integration schemes normally adopted for these studies.

The results of these numerical experiments show how our generalpurpose implementation of Taylor's method compares favourably to a variety of targeted, domain-specific methods in several difficult gravitational problems. Our integrator does not require tuning or warmup, and it features a single-step general-purpose adaptive timestep deduction scheme which performs well both in long-term integrations and in the simulation of close encounters.

We hope that our work will stimulate practitioners in astrodynamics and celestial mechanics to consider the use of Taylor methods, and also to produce further research on an approach that may enable new significant advances in computational celestial mechanics. heyoka is available as an open-source project at https://github.com/bluescarni/heyoka.

ACKNOWLEDGEMENT

This work is supported by the Deutsche Forschungsgemeinschaft (DFG, German Research Foundation) under Germany's Excellence Strategy EXC 2181/1 - 390900948 (the Heidelberg STRUCTURES Excellence Cluster).

We would like to thank the anonymous reviewers for helpful comments and suggestions that improved the quality of the paper.

DATA AVAILABILITY

No new data were generated or analysed in support of this research. The source code of the software described in the paper is freely available under an open-source license at the repository https: //github.com/bluescarni/heyoka.

REFERENCES

- Aarseth S. J., 2003, Gravitational N-body simulations: tools and algorithms. Cambridge University Press
- Abad A., Barrio R., Blesa F., Rodríguez M., 2012, ACM Transactions on Mathematical Software (TOMS), 39, 1
- Abad A., Barrio R., Marco-Buzunariz M., Rodríguez M., 2015, Applied Mathematics and Computation, 268, 227
- Agol E., et al., 2020, arXiv preprint arXiv:2010.01074
- Ahnert K., Mulansky M., 2011, in AIP Conference Proceedings. pp 1586– 1589
- Amato D., Baù G., Bombardelli C., 2017, Monthly Notices of the Royal Astronomical Society, 470, 2079

Applegate J. H., Douglas M. R., Gürsel Y., Sussman G. J., Wisdom J., 1986, in Hut P., McMillan S. L. W., eds, The Use of Supercomputers in Stellar Dynamics. Springer Berlin Heidelberg, Berlin, Heidelberg, pp 96–114 Barnes J., Hut P., 1986, Nature, 324, 446

- Barrio R., 2005, Applied Mathematics and Computation, 163, 525
- Bate R. R., Mueller D. D., White J. E., Saylor W. W., 2020, Fundamentals of astrodynamics. Courier Dover Publications
- Blanes S., Casas F., Farres A., Laskar J., Makazaga J., Murua A., 2013, Applied Numerical Mathematics, 68, 58
- Boekholt T., Zwart S. P., 2015, Computational Astrophysics and Cosmology, 2, 1
- Brouwer D., 1937, The Astronomical Journal, 46, 149
- Capobianco C. C., Duncan M., Levison H. F., 2011, Icarus, 211, 819
- Chambers J. E., Migliorini F., 1997, in AAS/Division for Planetary Sciences Meeting Abstracts #29. p. 27.06
- Chang Y., Corliss G., 1994, Computers & Mathematics with Applications, 28, 209
- De Vogelaere R., 1956, Technical report (University of Notre Dame. Dept. of Mathematics)
- Dekker T. J., 1971, Numerische Mathematik, 18, 224
- Everhart E., 1985, in International Astronomical Union Colloquium. pp 185– 202
- Farnocchia D., Chesley S. R., Chodas P. W., Micheli M., Tholen D., Milani A., Elliott G., Bernardi F., 2013, Icarus, 224, 192
- Gillon M., et al., 2017, Nature, 542, 456
- Gladman B. J., et al., 1997, Science, 277, 197
- Graillat S., Ménissier-Morain V., 2008, in Proceedings of the 8th Conference on Real Numbers and Computers, Santiago de Compostela, Spain. pp 133–146
- Greengard L., Rokhlin V., 1987, Journal of computational physics, 73, 325
- Grimm S. L., et al., 2018, Astronomy & Astrophysics, 613, A68
- Haro A., 2008, Univ. of Barcelona Preprint
- Hernandez D. M., Holman M. J., 2021, Monthly Notices of the Royal Astronomical Society, 502, 556
- Higham N. J., 1993, SIAM Journal on Scientific Computing, 14, 783
- Jorba À., Zou M., 2005, Experimental Mathematics, 14, 99
- Kahan W., 1965, Communications of the ACM, 8, 40
- Kirlinger G., Corliss G. F., 1991, Technical report, On implicit Taylor series methods for stiff ODEs. Argonne National Lab., IL (United States)
- Kustaanheimo P., Schinzel A., Davenport H., Stiefel E., 1965, Journal f
 ür die reine und angewandte Mathematik, 1965, 204
- Laskar J., Gastineau M., 2009, Nature, 459, 817
- Laskar J., Robutel P., 2001, Celestial Mechanics and Dynamical Astronomy, 80, 39
- Laskar J., Fienga A., Gastineau M., Manche H., 2011, Astronomy & Astrophysics, 532, A89

16 F. Biscani et al.

- Lattner C., Adve V., 2004, in CGO 04: Proceedings of the international symposium on Code generation and optimization. pp 75–86
- Lingam M., Loeb A., 2017, Proceedings of the National Academy of Sciences, 114, 6689
- Morbidelli A., 2002, Modern celestial mechanics: aspects of Solar System dynamics. Taylor & Francis
- Mordasini C., Alibert Y., Benz W., 2009, Astronomy & Astrophysics, 501, 1139
- Neumaier A., 1974, Zeitschrift für Angewandte Mathematik und Mechanik, 54, 39
- Ogita T., Rump S. M., Oishi S., 2005, SIAM Journal on Scientific Computing, 26, 1955
- Park R. S., Werner R. A., Bhaskaran S., 2010, Journal of guidance, control, and dynamics, 33, 212
- Rein H., Liu S.-F., 2012, Astronomy & Astrophysics, 537, A128
- Rein H., Spiegel D. S., 2015, Monthly Notices of the Royal Astronomical Society, 446, 1424
- Rein H., Tamayo D., 2015, Monthly Notices of the Royal Astronomical Society, 452, 376
- Rein H., Tamayo D., Brown G., 2019, Monthly Notices of the Royal Astronomical Society, 489, 4632
- Rodríguez M., Barrio R., 2012, Applied Numerical Mathematics, 62, 1014
- Russell R. P., Arora N., 2012, Journal of Guidance, Control, and Dynamics, 35, 1568
- Ruth R. D., 1983, IEEE Trans. Nucl. Sci., 30, 2669
- Shibata N., Petrogalli F., 2019, IEEE Transactions on Parallel and Distributed Systems, 31, 1316
- Simó C., 2001, Global analysis of dynamical systems, pp 373-389
- Tamayo D., Rein H., Petrovich C., Murray N., 2017, The Astrophysical Journal Letters, 840, L19
- The Sage Developers 2020, SageMath, the Sage Mathematics Software System
- Urrutxua H., Sanjurjo-Rivo M., Peláez J., 2016, Celestial Mechanics and Dynamical Astronomy, 124, 1
- Wisdom J., 2018, Monthly Notices of the Royal Astronomical Society, 474, 3273
- Wisdom J., Holman M., 1991, The Astronomical Journal, 102, 1528
- Wolfram S., et al., 1999, The MATHEMATICA® book, version 4. Cambridge University press
- Zwart S. P., Boekholt T., 2014, The Astrophysical Journal Letters, 785, L3

This paper has been typeset from a TFX/LATFX file prepared by the author.