Applying machine learning to determine impact parameter in nuclear physics experiments

C.Y. Tsang,^{1,2} Yongjia Wang,³ M.B. Tsang,^{1,2} J. Estee,^{1,2} T. Isobe,⁴ M. Kaneko,^{4,5}
M. Kurata-Nishimura,⁴ J.W. Lee,⁶ Fupeng Li,^{3,7} Qingfeng Li,^{3,8} W.G. Lynch,^{1,2}
T. Murakami,^{4,5} R. Wang,¹ Dan Cozma,⁹ Rohit Kumar,¹ Akira Ono,¹⁰ and Ying-Xun Zhang¹¹

¹National Superconducting Cyclotron Laboratory, Michigan State University, East Lansing, Michigan 48824, USA

²Department of Physics, Michigan State University, East Lansing, Michigan 48824, USA

³School of Science, Huzhou University, Huzhou 313000, China

⁴RIKEN Nishina Center, Hirosawa 2-1, Wako, Saitama 351-0198, Japan

⁵Department of Physics, Kyoto University, Kita-shirakawa, Kyoto 606-8502, Japan

⁶Department of Physics, Korea University, Seoul 02841, Republic of Korea

⁷College of Science, Zhejiang University of Technology, Hangzhou 310014, China

⁸Institute of Modern Physics, Chinese Academy of Sciences, Lanzhou 730000, China

⁹IFIN-HH, Reactorului 30, 077125 Mägurele-Bucharest, Romania

¹⁰Department of Physics, Tohoku University, Sendai 980-8578, Japan

¹¹China Institute of Atomic Energy, Beijing 102413, China

(Dated: July 30, 2021)

Machine Learning (ML) algorithms have been demonstrated to be capable of predicting impact parameter in heavy-ion collisions from transport model simulation events with perfect detector response. We extend the scope of ML application to experimental data by incorporating realistic detector response of the $S\pi RIT$ Time Projection Chamber into the heavy-ion simulation events generated from the UrQMD model to resemble experimental data. At 3 fm, the predicted impact parameter is 2.8 fm if simulation events with perfect detector is used for training and testing; 2.4 fm if detector response is included in the training and testing, and 5.8 fm if ML algorithms trained with perfect detector is applied to testing data that has included detector response. The last result is not acceptable illustrating the importance of including the detector response in developing the ML training algorithm. We also test the model dependence by applying the algorithms trained on UrQMD model to simulated events from four different transport models as well as using different input parameters on UrQMD model. Using data from Sn+Sn collisions at E/A=270 MeV, the ML determined impact parameters agree well with the experimentally determined impact parameter using multiplicities, except in the very central and very peripheral regions. ML selects central collision events better and allows impact parameters determination beyond the sharp cutoff limit imposed by experimental methods.

INTRODUCTION

With the availability of inexpensive computing power and open-source Machine learning (ML) algorithms, the application of ML to daily and scientific problems has advanced significantly in recent years. One attractive feature of ML is the ability of these algorithms to "learn" or "generalize" from training data. For instance, to train for optical character recognition, the training data will consist of both the images of handwritten characters and their corresponding character label [1]. Machine learning algorithms will figure out the high dimensional correlation between the image and character label on its own without being programmed to explicitly look for a particular pattern, such as matching certain characteristic strokes or applying certain transformations [2]. Once trained, the algorithm should be able to predict the underlying character from an image of a character outside of the training set.

Increasingly, ML has been applied to science. After all, science is to discover the fundamental physics from regular patterns in nature such as the motion of the planets

and constellation of the stars. One is also hopeful that ML will spot the high dimensional correlations in nature not perceived by human due to our physical and intellectual limitations.

Nuclear collision experiments designed to study the bulk properties of nuclear matter depends on the initial proximity of the projectile and target. For example, one uses head-on collisions to study fusion but peripheral collisions to study elastic scattering. Thus the determination of the centrality of a collision, quantified by impact parameter (b) which is defined as the closest distance between a target and a projectile, is central to extract physics insights from the experimental results. This is especially the case in the study of the nuclear equation of state using heavy-ion collisions [3, 4] which are of interest not only in understanding the existence of nuclei but also in understanding the properties of neutron stars. Depending on the energy and impact parameters, the density and temperature of the nuclear matter created in the fleeting moment when the projectile and target overlap can differ by orders of magnitude.

Machine Learning algorithms have long demonstrated

their potentials in determining impact parameters in heavy-ion collisions [5–9]. Recently, the ML algorithms of CNN and LightGBM have been used successfully to extract the impact parameters from simulated Au+Au collisions [10] and very recently Sn+Sn collisions using transport models [11]. However, before applying the ML algorithms to experimental data, the simulated events must undergo the same conditions experienced by real particles before detection and recorded as data. In this paper, we will show the results of applying the ML algorithm to the real data from the $^{132}\mathrm{Sn}+^{124}\mathrm{Sn}$ collisions at 270 AMeV taken by the S π RIT Time Projection Chamber to determine the impact parameters event by event.

$S\pi RIT$ TIME PROJECTION CHAMBER

In simulations, particles are emitted at all angles with all energies. However, in experiments, there are physical limitations due to the placements of detectors and the design of the experimental setup which is generally optimized for specific goals of the experiment to detect certain particles of interest. For example, a complete 4π geometrical coverage is impossible, because detectors cannot be placed in space without mechanical support which would block some of the phase space. Both the detector and the electronics that process the detector signals have a limited dynamic range so only certain particles with a limited energy range are measured. Depending on the gain and signal to noise requirements, the lightest or the heaviest particles could be excluded from detection or not optimally detected [12]. Such detector limitations must be taken into account in the training of data using the machine learning algorithm.

The data discussed in this paper has been acquired by the $S\pi RIT$ collaboration. The main detector in the experiment is the SAMURAI-pion-Reconstruction and Ion-Tracker (S π RIT) Time Projection Chamber (TPC) which is a large rectangular gas detector designed to study the nuclear equation of state around twice the normal nuclear matter density $\rho_0 \approx 2.6 \times 10^{14} \, \mathrm{g \, cm^{-3}}$ or 0.16 fm⁻³. In a recent experiment, a radioactive ¹³²Sn beam accelerated to 270 AMeV is impinged on an isotopically enriched ¹²⁴Sn targets to create a neutron-rich system to study the properties of neutron stars and dynamics of nuclear collisions. A high-density region, up to $2\rho_0$, can be created in the central collisions of heavy nuclei. The properties of this dense region are deduced by studying the emitted particles detected by the $S\pi RIT$ TPC installed inside the SAMURAI magnet. The design, construction, operation and performance of the TPC as well as the complicated data analysis techniques have been published in several papers [4, 12–19]. In order to selectively enhance the central collision events, auxiliary or trigger detectors are used to veto out peripheral events. Due to its complexity and corrections needed to apply to

the raw data, the data acquired by the $S\pi RIT$ experiment is ideal to study the effect of the detector response in machine learning.

For comparison with the machine learning results, we describe here how the impact parameters are determined experimentally using the number of charged particle detected in an event, referred to as multiplicity, M; an observable that the TPC is especially efficient in detecting. M is monotonically proportional to b assuming geometric cross-section $d\sigma = 2\pi bdb$ using the following formula [20],

$$b(M_C) = b_{\text{max}} \frac{N_{M \ge M_C}}{N_{\text{total}}},\tag{1}$$

where, $N_{M \geq M_C}$ is the number of observed events with $M \geq M_C$, N_{total} is the total number of observed events, and b_{max} is the maximum impact parameter which can be determined by measuring the reaction cross-section with the trigger bias. One can generalize this method to other observables as long as the observable is monotonically proportion to b. For clarity, this method will be referred to as Multiplicity in all the figures and text below.

MACHINE LEARNING ALGORITHMS

The impact parameter determination is a regression problem that can be solved by machine learning once training data is obtained. Based on the detailed study in the Ref. [11], we use the LightGBM to extract impact parameters first from simulation data obtained from the Ultra-relativistic Quantum Molecular Dynamics (UrQMD) model and then from experimental data. We do not expect the general conclusion of this work to change significantly if another ML algorithm or another transport model is used.

Seven observables [11] found to correlate with impact parameters from model and experimental studies are chosen as inputs or features in the training: (i) Total multiplicity of charged particles. (ii) Transverse kinetic energy of hydrogen and helium isotopes. (iii) Ratio of total transverse-to-longitudinal kinetic energy. (iv) Total number of hydrogen and helium isotopes. (v) Averaged transverse momentum of hydrogen and helium isotopes. (vi) Number of free protons at mid-rapidity $|y_z/y_{beam}| \leq 0.5$. (vii) Averaged transverse momentum of free protons at mid-rapidity $|y_z/y_{beam}| \leq 0.5$.

To quantify the performance of algorithm, we use bias (mean deviation) and standard deviation (S.D.) of the predicted impact parameter. The bias and S.D. quantify accuracy and precision, respectively, and are defined as:

Bias
$$(b^{\text{pred}}) = \overline{b^{\text{pred}} - b^{\text{true}}}$$

S.D. $= \sqrt{\text{Var } (b^{\text{pred}})} = \sqrt{\overline{(b^{\text{pred}} - \overline{b^{\text{pred}}})^2}}.$ (2)

Here, $b^{\rm true}$ is the true impact parameter used in event generation and $b^{\rm pred}$ is the mean predicted impact pa-

rameter from the LightGBM. The averaging is done over each event.

The results of the current work are based on the Light-GBM algorithm trained on 135,000 UrQMD simulated events for the reactions of $^{132}\text{Sn}+^{124}\text{Sn}$ at 270 AMeV. For the training data, the parameter set known as "SM-F" is used as the input parameters to UrQMD model. In SM-F, the incompressibility K_0 is set to 200 MeV and the nucleon-nucleon (NN) elastic scattering cross-section in free space is used as the in-medium NN cross-section. Another input parameter set SM-I that employs a different in-medium NN cross-section [11] will also be tested together with other transport models.

RESULTS AND DISCUSSION

In this section, we will apply the response of the $S\pi RIT$ time-projection chamber (TPC) [20] to test the generalizability of ML algorithms and to examine the effect of detector response to the impact parameter determination.

In the $S\pi RIT$ experiment, both the efficiency and fragment momentum resolution depend on the emission angle as well as the environment of the TPC at the time of detection. As a result, one cannot approximate the $S\pi RIT$ experimental response as a simple filter that removes data outside of the detection region which is a common technique [21]. Instead, we develop a Monte Carlo package based on GEANT4 [22] that converts events generated from transport models into detector electronic signals by incorporating the physics of detector gas ionization and detector digitization. The resulting signals that resemble data will be analyzed in the same way as real experimental data using the same data analysis package SpiRITROOT [12, 16, 17] specially developed for the $S\pi RIT$ TPC. The UrQMD events reconstructed after running through SpiRITROOT will then be used for training and testing the applicability of impact parameter algorithms in a realistic setting.

Fig. 1 shows bias (top panel) and S.D. (bottom panel) as a function of impact parameter (b^{true}) . The Light-GBM is used to train and test on two data sets: one includes the response of the $S\pi RIT$ experiment (open red circles) and one without (blue solid stars). Both the training and the testing data sets use the same UrQMD input parameter set of SM-F. As expected both bias and S.D. worsens with the inclusion of detector response especially in the mid-peripheral regions. Around $b=3 \,\mathrm{fm}$, both bias and S.D. worsens by a factor of 2 when detector response is included. The worsening in bias and S.D. even when detector response is not included could be related to the physics of transport models. In central collisions (small b), nucleon-nucleon scatterings dominate in the collision dynamics while in peripheral collisions (large b), the mean field dominates. In the mid-central

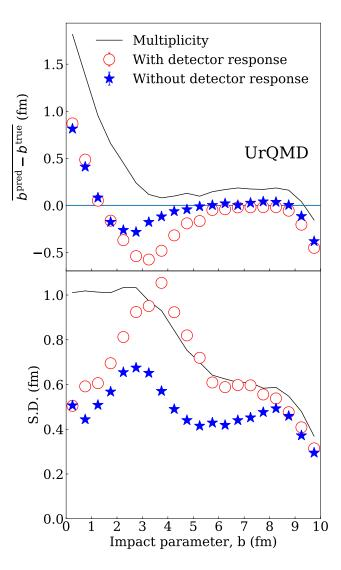


FIG. 1. Impact parameter dependence of bias (upper panel) and S.D. (lower panel) predicted by LightGBM without detector response (solid stars) and with detector response (open circles).

or mid-peripheral regions ($b=3-5\,\mathrm{fm}$), accurate treatment of both the mean-field and collisions are very important but transport models may fall short.

The black curves represent "Multiplicity" results obtained using Eq. (2). In general, the Multiplicity algorithm performs worse than ML especially, for central collisions. Experimentally, we also see that ML selects central collision events better as discussed below.

For perfect determination of b, both bias and S.D. should be zero or close to it. That happens for the bias only in the range of b=5-8 fm. Over this region, the detector effects are minimal. S.D. never approaches zero over the range of b we investigate. The worsening of both bias and S.D. around $b \approx 0$ fm and $b \approx 10$ fm have been observed with other ML algorithms. This could be due to the inability of the LightGBM and the multiplic-

ity algorithms to predict accurately near the boundaries of a data set.

To verify that application of the LightGBM algorithm trained on the UrQMD simulations is not restricted to only simulations from the UrQMD model and can be generalized to experimental data, we test the algorithm using simulations from four different transport models, Antisymmetrized Molecular Dynamics (AMD) model [23, 24] plus three different families of Quantum Molecular Dynamics (QMD) models, dcQMD [25, 26], IQMD [27, 28] and ImQMD [29]. All these models, including UrQMD, use different techniques and approaches to simulate the nucleus-nucleus collisions. All of them have had various success in describing heavy ion collision data. Refs. [30, 31] detail some of the major differences among these models and their performance in heavy-ion collision simulations. In the simulations described here, default physics input parameters for each code are used. This allows us to not only gauge the discrepancy caused by different model assumptions, but also by uncertainty in input parameter values. In addition to these four different models, we also include a different input parameter set for the UrQMD model. The results labeled as UrQMD/SM-I can be considered as a different model.

To quantify the effects of how ML is applied to data, we perform three types of tests at $b=3\,\mathrm{fm}$. The results are listed in the top, middle, and bottom sections of Table I. The top section contains results from the perfect detector (i.e., without the inclusion of detector response to simulated events) both for training and testing. The middle section contains results from including the detector response for both training and testing. Finally, in the bottom section, we apply the ML algorithm trained with perfect detectors to testing events that include detector response. The last option gives the largest deviation of b^{true} by predicting the mean b^{pred} as nearly 6 fm. Such results and, therefore, the algorithm not including detector response in the training is unacceptable and would not be discussed any further.

About 5000 events at 3 fm are generated from each code. LightGBM trained with UrQMD/SM-F data is tasked with predicting the impact parameter of these events. Reference for best performance is established by training and testing events directly from UrQMD without detector response. The values are listed under the label UrQMD/SM-F in the top section of Table I.

The bias and the corresponding S.D. values for AMD, dcQMD, ImQMD, and IQMD and their average are listed in Table I. Here, the AMD has the largest bias (1.09 fm) reflecting the very different approaches used in simulating HIC in AMD and other QMD-type models. As expected since these transport models were not used to train the events, both the bias and S.D. are larger than those values listed under UrQMD/SM-F column in Table I. Except for AMD, the bias and S.D. from different transport models are similar to the results of UrQMD/SM-I where

the training and testing data use different input parameter sets. For AMD, while the accuracy worsens, the S.D. values are similar to the reference of UrQMD/SM-F.

If the average performance of the different models is compared to the reference, S.D. increases by 20%. The UrQMD/SM-F underpredicts while the other models overpredict b. As expected, including the detector response worsens the bias and S.D. for all models. Assuming that the data could be described by the average of the models, then one could expect that the ML algorithm could determine b to within 0.6 fm with S.D. of 1 fm from experimental data.

Finally, we apply the ML algorithm to the data. Fig. 2 plots the correlations between $b^{\rm pred}$ from LightGBM and $b^{\rm pred}$ from Multiplicity of eq. (1). Generally, they are in agreement as evidenced by the overall diagonal distribution. Experimental cross-section measurements sets $b_{\rm max}$ from multiplicity to be 7.5 fm while $b^{\rm pred}$ from the Light-GBM extends beyond the sharp cut off limit resulting in a horizontal tail at 7.5 fm.

The histogram in Fig. 3 shows the experimental impact parameter distributions from the sharp cut off model of eq. (1). The impact parameter distribution predicted by the LightGBM (open symbols) exhibits a tail that extends b^{pred} beyond 7.5 fm. It resembles smearing of the experimental multiplicity distribution which is consistent with the expectation that the experimental data should contain a range of impact parameters that would extend beyond b_{max} . In addition, one would expect the sharp cutoff model multiplicity distribution should always be equal to or higher than the realistic multiplicity distributions. Fig. 3 shows that from 4 to 6.5 fm, there are slightly more events from LightGBM than from Multiplicity analysis. This apparent discrepancy is not understood. It could be that, not all the detector response has been accurately reproduced. It could also be that the UrQMD is not describing the experimental data accurately enough in this region as is also evidenced by the worsening of the accuracy and broadening of S.D. in Fig. 1. Nonetheless, the effects are small.

Unlike events from transport models, we do not have the true value of impact parameter from experimental data so we cannot evaluate the accuracy of $b^{\rm pred}$ values. Fig. 3 suggests that the LightGBM algorithm determines the impact parameter for peripheral events more accurately as it does not have the sharp cutoff limit and the impact parameter smearing occurs naturally. To evaluate the performance at central collisions, we use observables whose qualitative behavior with impact parameter is known.

One such observable is the reaction plane resolution $\langle \cos(\Phi_M - \Phi_R) \rangle$ [32]. Here Φ_M and Φ_R are the measured and the real azimuthal angle of the reaction plane, respectively. The reaction plane should vanish as b approaches zero due to azimuthal symmetry. In a perfect head-on collision ($b = 0 \, \text{fm}$), the fragment emission is isotropic

TABLE I. Statistical properties of b ^{pred} on simulated events from various transport models. Simulated data from UrQMD/SM-F
input parameter set are used for training. The bias values are plotted as absolute numbers. All values are in unit of fm.

Model	AMD	dcQMD	ImQMD	IQMD	Average	UrQMD/SM-F	UrQMD/SM-I	
Perfect detector								
$\overline{b^{ m pred}}$	4.09	2.84	3.29	3.19	3.35	2.77	3.20	
S.D.	0.68	1.00	0.74	0.88	0.83	0.66	0.94	
Bias	1.09	0.16	0.29	0.43	0.49	0.23	0.20	
With realistic detector response								
$\overline{b^{ m pred}}$	4.06	3.77	3.22	2.66	3.43	2.44	2.96	
S.D.	0.91	1.22	1.02	1.03	1.04	0.94	1.05	
Bias	1.06	0.77	0.22	0.34	0.60	0.56	0.04	
Trained with perfect detector, applied to simulation with detector response								
$\overline{b^{ m pred}}$	6.45	6.45	6.25	6.04	6.30	5.87	5.69	
S.D.	0.44	0.46	0.44	0.46	0.45	0.62	0.46	
Bias	3.45	3.45	3.25	3.04	3.30	2.87	2.69	

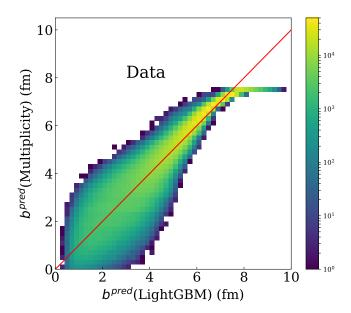
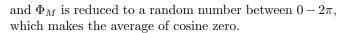


FIG. 2. Here, the $b^{\rm pred}$ values from the LightGBM is plotted against that from multiplicity. Color represent number of counts in each bin. The red diagonal line shows the expected correlation if impact parameters are determined perfectly.



As shown in Fig. 4, the reaction plane resolution $\langle \cos(\Phi_M - \Phi_R) \rangle$ decreases with $b^{\rm pred}$. However, at $b^{\rm pred} < 3\,{\rm fm}$ the reaction plane resolution is closer to zero if the central event selections are made with LightGBM. This finding supports the assertion that events selected by LightGBM are more central than the corresponding events selected by multiplicity, although neither intercepts the y-axis at zero.

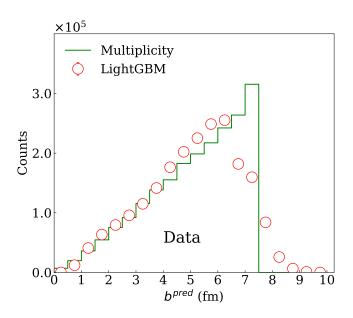


FIG. 3. Distribution of $b^{\rm pred}$ made with the LightGBM (open symbols) and multiplicity (histogram). The histogram represents sharp cut off model with $b_{\rm max}=7.5\,{\rm fm}$.

SUMMARY

In summary, the scope of the machine learning algorithm i.e., the LightGBM is extended to determine impact parameter for the experimental data. Previously, the algorithm demonstrated its capability to determine impact parameter from the UrQMD simulated events i.e. using a perfect detector. Here, we trained the ML algorithm to analyze the UrQMD events incorporated with realistic detector response of the $S\pi RIT$ Time Projection Chamber to resemble experimental data. The model de-

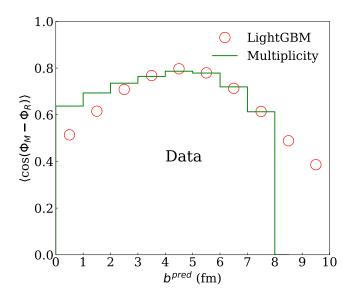


FIG. 4. The reaction plane angle resolution, $\langle \cos(\Phi_M - \Phi_R) \rangle$ is plotted against b^{pred} . The predictions are made with Multiplicity (green histogram) and LightGBM (red open circle).

pendence of ML algorithm is also tested by using events generated from 4 different transport models as well as using a different input parameter set on the trained model at 3 fm where the performance of the UrQMD is the worst. As long as the training and testing data are consistent in incorporating the detector response, the accuracy of the impact parameter determination is less than 1 fm. We used the ML algorithm to determine impact parameter for the experimental data of Sn+Sn collisions at $E/A=270 \,\mathrm{MeV}$ detected by the $S\pi RIT$ Time Projection Chamber. Except for the very central and very peripheral regions, the obtained impact parameters agree with the ones experimentally determined using the multiplicity method. Furthermore, the ML algorithm is able to better select the central collision events and is also able to predict events beyond 7.5 fm, which multiplicity inference or similar methods cannot do due to the sharp cutoff approximations to account for trigger bias in the experimental setup.

ACKNOWLEDGEMENT

This work was supported by the U.S. Department of Energy, USA under Grant Nos. DE-SC0014530, DE-NA0003908, U.S. National Science Foundation Grant No. PHY-1565546, the National Science Foundation of China Nos. U2032145, 11875125, and 12047568, and the National Key Research and Development Program of China under Grant No. 2020YFE0202002, and the "Ten Thousand Talent Program" of Zhejiang province (No. 2018R52017), the Japanese MEXT, Japan KAKENHI

(Grant-in-Aid for Scientific Research on Innovative Areas) grant No. 24105004, the National Research Foundation of Korea under grant Nos. 2016K1A3A7A09005578, 2018R1A5A1025563,2013M7A1A1075764, and the Romanian Ministry of Education and Research through Contract No. PN 19 06 01 01/2019-2022. Computing resources were provided by the NSCL and the Institute for Cyber-Enabled Research at Michigan State University.

- L. Deng, The mnist database of handwritten digit images for machine learning research [best of the web], IEEE Signal Processing Magazine 29, 141 (2012).
- [2] P. Gader, M. Whalen, M. Ganzberger, and D. Hepp, Handprinted word recognition on a nist data set, Machine Vision and Applications 8, 31 (1995).
- [3] J. Estee, W. G. Lynch, C. Y. Tsang, J. Barney, G. Jhang, M. B. Tsang, R. Wang, M. Kaneko, J. W. Lee, T. Isobe, M. Kurata-Nishimura, T. Murakami, D. S. Ahn, L. Atar, T. Aumann, H. Baba, K. Boretzky, J. Brzychczyk, G. Cerizza, N. Chiga, N. Fukuda, I. Gasparic, B. Hong, A. Horvat, K. Ieki, N. Inabe, Y. J. Kim, T. Kobayashi, Y. Kondo, P. Lasko, H. S. Lee, Y. Leifels, J. Łukasik, J. Manfredi, A. B. McIntosh, P. Morfouace, T. Nakamura, N. Nakatsuka, S. Nishimura, H. Otsu, P. Pawłowski, K. Pelczar, D. Rossi, H. Sakurai, C. Santamaria, H. Sato, H. Scheit, R. Shane, Y. Shimizu, H. Simon, A. Snoch, A. Sochocka, T. Sumikama, H. Suzuki, D. Suzuki, H. Takeda, S. Tangwancharoen, H. Toernqvist, Y. Togano, Z. G. Xiao, S. J. Yennello, Y. Zhang, and M. D. Cozma (S π RIT Collaboration), Probing the symmetry energy with the spectral pion ratio, Phys. Rev. Lett. 126, 162701 (2021).
- [4] G. Jhang, J. Estee, J. Barney, G. Cerizza, M. Kaneko, J. Lee, W. Lynch, T. Isobe, M. Kurata-Nishimura, T. Murakami, C. Tsang, M. Tsang, R. Wang, D. Ahn, L. Atar, T. Aumann, H. Baba, K. Boretzky, J. Brzychczyk, N. Chiga, N. Fukuda, I. Gasparic, B. Hong, A. Horvat, K. Ieki, N. Inabe, Y. Kim, T. Kobayashi, Y. Kondo, P. Lasko, H. Lee, Y. Leifels, J. Łukasik, J. Manfredi, A. McIntosh, P. Morfouace, T. Nakamura, N. Nakatsuka, S. Nishimura, R. Olsen, H. Otsu, P. Pawłowski, K. Pelczar, D. Rossi, H. Sakurai, C. Santamaria, H. Sato, H. Scheit, R. Shane, Y. Shimizu, H. Simon, A. Snoch, A. Sochocka, Z. Sosin, T. Sumikama, H. Suzuki, D. Suzuki, H. Takeda, S. Tangwancharoen, H. Toernqvist, Y. Togano, Z. Xiao, S. Yennello, J. Yurkon, Y. Zhang, M. Colonna, D. Cozma, P. Danielewicz, H. Elfner, N. Ikeno, C. M. Ko, J. Mohs, D. Oliinychenko, A. Ono, J. Su, Y. J. Wang, H. Wolter, J. Xu, Y.-X. Zhang, and Z. Zhang, Symmetry energy investigation with pion production from Sn+Sn systems, Phys. Lett. B 813, 136016 (2021).
- [5] S. A. Bass, A. Bischoff, C. Hartnack, J. A. Maruhn, J. Reinhardt, H. Stocker, and W. Greiner, Neural networks for impact parameter determination, J. of Phys. G: Nucl. and Part. Phys. 20, L21 (1994).
- [6] S. A. Bass, A. Bischoff, J. A. Maruhn, H. Stöcker, and W. Greiner, Neural networks for impact parameter determination, Phys. Rev. C 53, 2358 (1996).

- [7] J. D. Sanctis, M. Masotti, M. Bruno, M. D'Agostino, E. Geraci, G. Vannini, and A. Bonasera, Classification of the impact parameter in nucleus–nucleus collisions by a support vector machine method, J. of Phys. G: Nucl. and Part. Phys. 36, 015101 (2008).
- [8] C. David, M. Freslier, and J. Aichelin, Impact parameter determination for heavy-ion collisions by use of a neural network, Phys. Rev. C 51, 1453 (1995).
- [9] M. Omana Kuttan, J. Steinheimer, K. Zhou, A. Redelbach, and H. Stoecker, A fast centrality-meter for heavyion collisions at the cbm experiment, Phys. Lett. B 811, 135872 (2020).
- [10] Y. Wang, Q. Li, Y. Leifels, and A. Le Fèvre, Study of the nuclear symmetry energy from the rapidity-dependent elliptic flow in heavy-ion collisions around 1 GeV/nucleon regime, Phys. Lett. B 802, 135249 (2020).
- [11] F. Li, Y. Wang, Z. Gao, P. Li, H. Lv, Q. Li, C. Y. Tsang, and M. B. Tsang, Application of machine learning in the determination of impact parameter in the ¹³²Sn+¹²⁴Sn system (2021), arXiv:2105.08912 [nucl-th].
- [12] J. Estee, W. Lynch, J. Barney, G. Cerizza, G. Jhang, J. Lee, R. Wang, T. Isobe, M. Kaneko, M. Kurata-Nishimura, T. Murakami, R. Shane, S. Tangwancharoen, C. Tsang, M. Tsang, B. Hong, P. Lasko, J. Lukasik, A. McIntosh, P. Pawłowski, K. Pelczar, H. Sakurai, C. Santamaria, D. Suzuki, S. Yennello, and Y. Zhang, Extending the dynamic range of electronics in a time projection chamber, Nucl. Instru. Methods in Phys. Res. 944, 162509 (2019).
- [13] J. Barney, J. Estee, W. G. Lynch, T. Isobe, G. Jhang, M. Kurata-Nishimura, A. B. McIntosh, T. Murakami, R. Shane, S. Tangwancharoen, M. B. Tsang, G. Cerizza, M. Kaneko, J. W. Lee, C. Y. Tsang, R. Wang, C. Anderson, H. Baba, Z. Chajecki, M. Famiano, R. Hodges-Showalter, B. Hong, T. Kobayashi, P. Lasko, J. Lukasik, N. Nakatsuka, R. Olsen, H. Otsu, P. Pawłowski, K. Pelczar, W. Powell, H. Sakurai, C. Santamaria, H. Setiawan, A. Taketani, J. R. Winkelbauer, Z. Xiao, S. J. Yennello, J. Yurkon, and Y. Zhang, The SπRIT Time Projection Chamber, arXiv e-prints, arXiv:2005.10806 (2020), arXiv:2005.10806 [physics.ins-det].
- [14] T. Kobayashi, N. Chiga, T. Isobe, Y. Kondo, T. Kubo, K. Kusaka, T. Motobayashi, T. Nakamura, J. Ohnishi, H. Okuno, H. Otsu, T. Sako, H. Sato, Y. Shimizu, K. Sekiguchi, K. Takahashi, R. Tanaka, and K. Yoneda, Samurai spectrometer for ri beam experiments, Nuclear Instruments and Methods in Physics Research Section B: Beam Interactions with Materials and Atoms 317, 294 (2013), xVIth International Conference on ElectroMagnetic Isotope Separators and Techniques Related to their Applications, December 2–7, 2012 at Matsue, Japan.
- [15] C. Tsang, J. Estee, R. Wang, J. Barney, G. Jhang, W. Lynch, Z. Zhang, G. Cerizza, T. Isobe, M. Kaneko, M. Kurata-Nishimura, J. Lee, T. Murakami, and M. Tsang, Space charge effects in the SπRIT time projection chamber, Nucl. Instru. Methods in Phys. Res. 959, 163477 (2020).
- [16] T. Isobe, G. Jhang, H. Baba, J. Barney, P. Baron, G. Cerizza, J. Estee, M. Kaneko, M. Kurata-Nishimura, J. Lee, W. Lynch, T. Murakami, N. Nakatsuka, E. Pollacco, W. Powell, H. Sakurai, C. Santamaria, D. Suzuki, S. Tangwancharoen, and M. Tsang, Application of the Generic Electronics for Time Projection Chamber (GET) readout system for heavy Radioactive isotope collision

- experiments, Nucl. Instru. Methods in Phys. Res. 899, 43 (2018).
- [17] J. Lee, G. Jhang, G. Cerizza, J. Barney, J. Estee, T. Isobe, M. Kaneko, M. Kurata-Nishimura, W. Lynch, T. Murakami, C. Tsang, M. Tsang, R. Wang, B. Hong, A. McIntosh, H. Sakurai, C. Santamaria, R. Shane, S. Tangwancharoen, S. Yennello, and Y. Zhang, Charged particle track reconstruction with SπRIT Time Projection Chamber, Nucl. Instru. Methods in Phys. Res. 965, 163840 (2020).
- [18] P. Lasko, M. Adamczyk, J. Brzychczyk, P. Hirnyk, J. Lukasik, P. Pawłowski, K. Pelczar, A. Snoch, A. Sochocka, Z. Sosin, J. Barney, G. Cerizza, J. Estee, T. Isobe, G. Jhang, M. Kaneko, M. Kurata-Nishimura, W. Lynch, T. Murakami, C. Santamaria, M. Tsang, and Y. Zhang, KATANA – A charge-sensitive triggering system for the SπRIT experiment, Nucl. Instru. Methods in Phys. Res. 856, 92 (2017).
- [19] R. Shane, A. McIntosh, T. Isobe, W. Lynch, H. Baba, J. Barney, Z. Chajecki, M. Chartier, J. Estee, M. Famiano, B. Hong, K. Ieki, G. Jhang, R. Lemmon, F. Lu, T. Murakami, N. Nakatsuka, M. Nishimura, R. Olsen, W. Powell, H. Sakurai, A. Taketani, S. Tangwancharoen, M. Tsang, T. Usukura, R. Wang, S. Yennello, and J. Yurkon, Sπrit: A time-projection chamber for symmetry-energy studies, Nucl. Instru. Methods in Phys. Res. 784, 513 (2015), symposium on Radiation Measurements and Applications 2014 (SORMA XV).
- ments and Applications 2014 (SORMA XV).
 [20] J. E. Barney, Charged Pion Emission from ¹¹²Sn + ¹²⁴Sn and ¹²⁴Sn + ¹¹²Sn Reactions with the SπRIT Time Projection Chamber, Ph.D. thesis, Michigan State University (2019).
- [21] W. Reisdorf, A. Andronic, R. Averbeck, M. Benabderrahmane, O. Hartmann, N. Herrmann, K. Hildenbrand, T. Kang, Y. Kim, M. Kiš, P. Koczoń, T. Kress, Y. Leifels, M. Merschmeyer, K. Piasecki, A. Schüttauf, M. Stockmeier, V. Barret, Z. Basrak, N. Bastid, R. Čaplar, P. Crochet, P. Dupieux, M. Dželalija, Z. Fodor, P. Gasik, Y. Grishkin, B. Hong, J. Kecskemeti, M. Kirejczyk, M. Korolija, R. Kotte, A. Lebedev, X. Lopez, T. Matulewicz, W. Neubert, M. Petrovici, F. Rami, M. Ryu, Z. Seres, B. Sikora, K. Sim, V. Simion, K. Siwek-Wilczyńska, V. Smolyankin, G. Stoicea, Z. Tymiński, K. Wiśniewski, D. Wohlfarth, Z. Xiao, H. Xu, I. Yushmanov, and A. Zhilin, Systematics of central heavy ion collisions in the 1 A GeV regime, Nucl. Phys. A 848, 366 (2010).
- [22] S. Agostinelli, J. Allison, K. Amako, J. Apostolakis, H. Araujo, P. Arce, M. Asai, D. Axen, S. Banerjee, G. Barrand, F. Behner, L. Bellagamba, J. Boudreau, L. Broglia, A. Brunengo, H. Burkhardt, S. Chauvie, J. Chuma, R. Chytracek, G. Cooperman, G. Cosmo, P. Degtyarenko, A. Dell'Acqua, G. Depaola, D. Dietrich, R. Enami, A. Feliciello, C. Ferguson, H. Fesefeldt, G. Folger, F. Foppiano, A. Forti, S. Garelli, S. Giani, R. Giannitrapani, D. Gibin, J. Gómez Cadenas, I. González, G. Gracia Abril, G. Greeniaus, W. Greiner, V. Grichine, A. Grossheim, S. Guatelli, P. Gumplinger, R. Hamatsu, K. Hashimoto, H. Hasui, A. Heikkinen, A. Howard, V. Ivanchenko, A. Johnson, F. Jones, J. Kallenbach, N. Kanaya, M. Kawabata, Y. Kawabata, M. Kawaguti, S. Kelner, P. Kent, A. Kimura, T. Kodama, R. Kokoulin, M. Kossov, H. Kurashige, E. Lamanna, T. Lampén, V. Lara, V. Lefebure, F. Lei, M. Liendl, W. Lockman, F. Longo, S. Magni, M. Maire,

- E. Medernach, K. Minamimoto, P. Mora de Freitas, Y. Morita, K. Murakami, M. Nagamatu, R. Nartallo, P. Nieminen, T. Nishimura, K. Ohtsubo, M. Okamura, S. O'Neale, Y. Oohata, K. Paech, J. Perl, A. Pfeiffer, M. Pia, F. Ranjard, A. Rybin, S. Sadilov, E. Di Salvo, G. Santin, T. Sasaki, N. Savvas, Y. Sawada, S. Scherer, S. Sei, V. Sirotenko, D. Smith, N. Starkov, H. Stoecker, J. Sulkimo, M. Takahata, S. Tanaka, E. Tcherniaev, E. Safai Tehrani, M. Tropeano, P. Truscott, H. Uno, L. Urban, P. Urban, M. Verderi, A. Walkden, W. Wander, H. Weber, J. Wellisch, T. Wenaus, D. Williams, D. Wright, T. Yamada, H. Yoshida, and D. Zschiesche, GEANT4—a simulation toolkit, Nucl. Instru. Methods in Phys. Res. **506**, 250 (2003).
- [23] N. Ikeno, A. Ono, Y. Nara, and A. Ohnishi, Probing neutron-proton dynamics by pions, Phys. Rev. C 93, 044612 (2016).
- [24] N. Ikeno, A. Ono, Y. Nara, and A. Ohnishi, Effects of pauli blocking on pion production in central collisions of neutron-rich nuclei, Phys. Rev. C 101, 034607 (2020).
- [25] M. Cozma, The impact of energy conservation in transport models on the π^-/π^+ multiplicity ratio in heavy-ion collisions and the symmetry energy, Phys. Lett. B **753**, 166 (2016).
- [26] M. D. Cozma, Constraining the density dependence of the symmetry energy using the multiplicity and average p_T ratios of charged pions, Phys. Rev. C **95**, 014601 (2017).
- [27] C. Hartnack, R. K. Puri, J. Aichelin, J. Konopka, S. Bass, H. Stoecker, and W. Greiner, Modelling the many-body dynamics of heavy ion collisions: Present status and fu-

- ture perspective, Euro. Phys. J. A 1, 151 (1998).
- [28] A. Le Fevre, Y. Leifels, W. Reisdorf, J. Aichelin, and C. Hartnack, Constraining the nuclear matter equation of state around twice saturation density, Nucl. Phys. A 945, 112 (2016).
- [29] Y. Zhang, M. Tsang, Z. Li, and H. Liu, Constraints on nucleon effective mass splitting with heavy ion collisions, Phys. Lett. B 732, 186 (2014).
- [30] J. Xu, L.-W. Chen, M. B. Tsang, H. Wolter, Y.-X. Zhang, J. Aichelin, M. Colonna, D. Cozma, P. Danielewicz, Z.-Q. Feng, A. Le Fèvre, T. Gaitanos, C. Hartnack, K. Kim, Y. Kim, C.-M. Ko, B.-A. Li, Q.-F. Li, Z.-X. Li, P. Napolitani, A. Ono, M. Papa, T. Song, J. Su, J.-L. Tian, N. Wang, Y.-J. Wang, J. Weil, W.-J. Xie, F.-S. Zhang, and G.-Q. Zhang, Understanding transport simulations of heavy-ion collisions at 100 and 400 A MeV: Comparison of heavy-ion transport codes under controlled conditions, Phys. Rev. C 93, 044609 (2016).
- [31] Y.-X. Zhang, Y.-J. Wang, M. Colonna, P. Danielewicz, A. Ono, M. B. Tsang, H. Wolter, J. Xu, L.-W. Chen, D. Cozma, Z.-Q. Feng, S. Das Gupta, N. Ikeno, C.-M. Ko, B.-A. Li, Q.-F. Li, Z.-X. Li, S. Mallik, Y. Nara, T. Ogawa, A. Ohnishi, D. Oliinychenko, M. Papa, H. Petersen, J. Su, T. Song, J. Weil, N. Wang, F.-S. Zhang, and Z. Zhang, Comparison of heavy-ion transport simulations: Collision integral in a box, Phys. Rev. C 97, 034625 (2018).
- [32] A. M. Poskanzer and S. A. Voloshin, Methods for analyzing anisotropic flow in relativistic nuclear collisions, Phys. Rev. C 58, 1671 (1998).