## Semiempirical formula for electroweak response functions in the two-nucleon emission channel in neutrino-nucleus scattering

V.L. Martinez-Consentino,<sup>1,\*</sup> J.E. Amaro,<sup>1,†</sup> and I. Ruiz Simo<sup>1,‡</sup>

<sup>1</sup>Departamento de Física Atómica, Molecular y Nuclear and Instituto Carlos I de Física Teórica y Computacional Universidad de Granada, E-18071 Granada, Spain. (Dated: December 10, 2021)

A semi-empirical formula for the inclusive electroweak response functions in the two-nucleon emission channel is proposed. The method consists in expanding each one of the vector-vector, axial-axial and vector-axial responses as sums of six sub-responses. These correspond to separating the meson-exchange currents as the sum of three currents of similar structure, and expanding the hadronic tensor as the sum of the separate contributions from each current plus the interferences between them. For each sub-response we factorize the coupling constants, the electroweak form factors, the phase space and the delta propagator, for the delta forward current. The remaining spin-isospin contributions are encoded in coefficients for each value of the momentum transfer, q. The coefficients are fitted to the exact results in the relativistic mean field model of nuclear matter, for each value of q. The dependence on the energy transfer,  $\omega$  is well described by the semi-empirical formula. The q-dependency of the coefficients of the sub-responses can be parameterized or can be interpolated from the provided tables. The description of the five theoretical responses is quite good. The parameters of the formula, the Fermi momentum, number of particles, relativistic effective mass, vector energy, the electroweak form factors, and the coupling constants, can be modified easily. This semi-empirical formula can be applied to the cross-section of neutrinos, antineutrinos and electrons.

PACS numbers: 25.30.Pt, 24.10.Jv, 25.30.-c, 21.65.+f Keywords: quasielastic neutrino scattering, relativistic effective mass, relativistic mean field, mesonexchange currents.

## I. INTRODUCTION

In the last years the study of quasi-elastic neutrino scattering by nuclei has received increasing interest from the theoretical and experimental point of view. This is due to recent neutrino accelerator experiments aimed at measuring neutrino-nucleus cross sections. The ultimate goal is to measure the neutrino oscillation parameters accurately, something that requires knowing with precision the cross-sections of neutrino scattering with the nuclei of the detectors. Extensive reviews describing the state of the art of the subject namely, recent advances and open challenges in the field of neutrino-nucleus scattering, can be found in Refs. [1–9].

Experimental measurements of the inclusive charge-changing (CC) quasi-elastic cross-section  $(\nu_{\mu}, \mu^{-})$  and  $(\overline{\nu}_{\mu}, \mu^{+})$ , have been carried out in several laboratories, each of which is characterized by a neutrino flux or distribution in a range of energies with different widths around 1 GeV [10–16]. Comparison of these data with the different nuclear models of the reaction revealed the discrepancies between the different approaches, as well as discrepancies with the experimental data [17–25]. In particular, the importance of including the contributions of multinucleon emission was highlighted. The calculation of 2p2h contribution varies in different models, but all agree on a contribution that can be around 20% of the cross section with one-nucleon emission only.

Neutrino CC cross sections are averages for different incident energies. Therefore, the differences between models are also differences between averages —although theoretically the double differential cross section is calculated for fixed neutrino energies. To compare with data for fixed energy the only possibility is to use the electron (e, e') experiments. This allows the neutrino models to be calibrated, taking into account that the electromagnetic current is related to the vector part of the weak current. It is only the axial current that is not fixed by the electrons. Various approaches to the study of quasi elastic lepton scattering have been applied. For finite nuclei quantum Monte Carlo methods [26], continuum shell model with RPA correlations [27], or spectral function methods [28, 29] can be

<sup>\*</sup>Electronic address: victormc@ugr.es

<sup>&</sup>lt;sup>†</sup>Electronic address: amaro@ugr.es

 $<sup>^{\</sup>ddagger} Electronic address: ruizsig@ugr.es$ 

mentioned. For high or intermediate energies relativistic corrections are important, yet corrections to kinetic energy can be partially included. But the nuclear interaction at the relativistic level requires special care [30, 31]. The relativistic mean field (RMF) is the simplest model available that includes the interaction in a fully relativistic way in the form of scalar and vector mean potentials [32, 33]. Other models use fits to generate e.g. parametrizations of the transverse enhancement of the transverse response [19, 34]. Most of the approaches require approximations that sometimes violate fundamental current conservation requirements. The influence of other factors such as shortrange correlations, final-state interaction, exchange currents, pion emission, and resonance excitation contribute to the differences between the various models and to the difficulty of accurately reproducing electron data in the full kinematical range [35].

In this paper we focus on the inclusive two-nucleon emission (2p2h) channel for neutrino and electron scattering. Due to the nuclear force between correlated nucleons, a high-energy neutrino can induce emission of a pair of nucleons. In the case of  $(\nu_{\mu}, \mu^{-})$  reaction, PP and PN pairs can be ejected, while NN and PN pairs can be ejected in the  $(\overline{\nu}_{\mu}, \mu^{+})$  reaction. A large part of the 2p2h cross section is produced by interaction with nuclear meson-exchange currents (MEC), where the exchanged bosons  $W^{\pm}$  are absorbed by mesons exchanged between two nucleons. The most important part of the interaction occurs when the boson absorption by the nucleon produces a virtual  $\Delta$  that decays communicating its energy to a pair of nucleons.

Several phenomenological models have been proposed to calculate the 2p2h channel in neutrino interactions. Each of these models, based on the Fermi gas, takes its own approximations and in general they are numerically expensive. A first calculation revealed the importance of 2p2h to reproduce the data of neutrino scattering [17, 36], and similar effects were found in a relativistic calculation [37, 38] and also in a local Fermi gas with random-phase approximation (RPA) and other many-body corrections [18, 39, 40]. These models require integration in many dimensions and intensive numerical computation of traces of two-body operators. Although several approaches have been proposed [41, 42] that reduce the calculation, in the absence of analytical formulas for the 2p2h responses it is necessary to elaborate numerical tables or parametrizations of theoretical calculations for their implementation in Monte-Carlo simulators [43, 44].

In ref. [45] the impact of 2p2h was investigated in a simple model using an ansatz physically motivated by the phase space function of two particles in a Fermi gas. The matrix elements of the MECs averaged over the neutrino flux were approximated by a constant that was fitted to the neutrino data. In this work we explore extensions of this simple model by adding other physical dependencies, motivated by the theoretical structure of the MEC operators, which contain form factors, coupling constants and propagators of the  $\Delta$ , as physical dependencies that must be present in the MEC responses. The rest of the more complex dependencies associated with elements of the spin-isospin matrix of Dirac operators are synthesized in constants for each value of the transferred momentum. These constants are obtained by a fit of a theoretical model, but could also be fitted to data if there were a sufficient number of them. The resulting semi-empirical (SE) formula for the MEC responses allows to compute the inclusive 2p2h responses analytically for fixed q, having the parameters tabulated as a function of q, and to interpolate for intermediate values.

The need of an analytical formula for the inclusive 2p2h responses is based on the difficulty of calculating the integral in seven dimensions for the 2p2h responses, which then has to be integrated with the neutrino flux. With a suitable parameterization the calculation time is reduced. An alternative parameterization was carried out in the relativistic Fermi gas (RFG) model of ref. [46] for the vector responses, containing gaussians and polynomials. A similar parametrization was made in ref. [20] for the axial contributions. In this paper we follow a different approach, using the relativistic mean field (RMF) model of nuclear matter, and a semi-empirical parameterization of the 2p2h responses that has the advantage that the dependence on the momentum, q, and energy transfer,  $\omega$ , has a theoretical basis. In analogy with the Bethe-Weizsacker semi-empirical mass formula of nuclear binding energy [47], where the dependence on A and Z also has a theoretical basis. In particular, we extract the dependence of the responses on the number of particles, the Fermi momentum, and the relativistic effective mass. Furthermore, the dependence is exact on the form factors and the electroweak coupling constants. The formula will contain constants that we will adjust to the exact results. The frozen and modified convolution (MCA) approximations have been proposed [41],[42] that reduce the integrals to one dimension and five, respectively, to which an integral over the neutrino flux would have to be added. However, the semi-empirical formula has the advantage that it is analytical and gives better results than the frozen one, since the parameters have been adjusted to reproduce the exact responses.

Note that the developments in this paper are applicable to the calculation of inclusive cross sections only. The MEC model that we use to fit the SE-MEC responses is based on Feynman diagrams for pion production on the nucleon. In our case these diagrams will be considered in a relativistic mean field model of nuclear matter. In this model the nucleons are relativistic and interact with vector and scalar potentials, the effect of which is to give them an effective mass and a repulsive vector energy. The idea is to combine this SE-MEC formula with the super scaling approach with relativistic effective mass (SuSAM\*) were a new scaling function  $f^*(\psi^*)$  including dynamical relativistic effects has been proposed [48–50] through the introduction of an effective mass for the nucleon. The SuSAM\* model describes a large amount of the electron data within a phenomenological quasielastic band, and it was extended to the neutrino

and antineutrino sector [51], SuSAM<sup>\*</sup> was first developed from the set of <sup>12</sup>C data [48, 49] and later applied to other nuclei in [50, 52]. Recently the super scaling function has been refitted by subtraction of the MEC 2p2h cross section before performing the scaling analysis, in order to avoid double counting when adding the MEC responses [53].

The scheme of the paper is as follows. In Sect. II we present the formalism for neutrino scattering, the inclusive 2p2h hadronic tensor, the model of MEC, the analytical approximation of the phase space integral in frozen nucleon approximation, and the averaged  $\Delta$  propagator. In Sect. III we write the semi-empirical formula for the MEC responses. In sect IV we present the results of the fit and compare with the exact results. In Sect. V we draw our conclusions.

## II. FORMALISM OF CC NEUTRINO SCATTERING

#### A. Neutrino cross section

In this section we summarize the formalism for charge-changing neutrino scattering. The case of electron scattering can be easily inferred from this by considering only the longitudinal and transverse response functions. Thus we consider charged-current inclusive quasielastic (CCQE) reactions in nuclei induced by neutrinos and antineutrinos, focusing on the  $(\nu_{\mu}, \mu^{-})$  and  $(\overline{\nu}_{\mu}, \mu^{+})$  cross sections. The relativistic energies of the incident (anti)neutrino and detected muon are  $\epsilon = E_{\nu}$ , and  $\epsilon' = m_{\mu} + T_{\mu}$ , respectively. Their momenta are **k** and **k**'. The four-momentum transfer is  $k^{\mu} - k'^{\mu} = Q^{\mu} = (\omega, \mathbf{q})$ , with  $Q^{2} = \omega^{2} - q^{2} < 0$ . The lepton scattering angle,  $\theta$ , is the angle between **k** and **k**'. The double-differential cross section can be written as

$$\frac{d^2\sigma}{dT_{\mu}d\cos\theta} = \frac{G^2\cos^2\theta_c}{4\pi} \frac{k'}{\epsilon} v_0 \left[ V_{CC}R_{CC} + 2V_{CL}R_{CL} + V_{LL}R_{LL} + V_TR_T \pm 2V_{T'}R_{T'} \right]. \tag{1}$$

Inside the brackets in Eq. (1) there is a linear combination of the five nuclear response functions, where (+) is for neutrinos and (-) is for antineutrinos. Here  $G = 1.166 \times 10^{-11}$  MeV<sup>-2</sup> is the Fermi constant,  $\theta_c$  is the Cabibbo angle,  $\cos \theta_c = 0.975$ , and the kinematical factor  $v_0 = (\epsilon + \epsilon')^2 - q^2$ . The  $V_K$  coefficients depend only on the lepton kinematics and do not depend on the details of the nuclear target:

$$V_{CC} = 1 + \delta^2 \frac{Q^2}{v_0}$$
 (2)

$$V_{CL} = \frac{\omega}{q} - \frac{\delta^2}{\rho'} \frac{Q^2}{v_0} \tag{3}$$

$$V_{LL} = \frac{\omega^2}{q^2} - \left(1 + \frac{2\omega}{q\rho'} + \rho\delta^2\right)\delta^2 \frac{Q^2}{v_0}$$

$$\tag{4}$$

$$V_T = -\frac{Q^2}{v_0} + \frac{\rho}{2} + \frac{\delta^2}{\rho'} \left(\frac{\omega}{q} + \frac{1}{2}\rho\rho'\delta^2\right) \frac{Q^2}{v_0}$$
(5)

$$V_{T'} = -\frac{1}{\rho'} \left( 1 - \frac{\omega \rho'}{q} \delta^2 \right) \frac{Q^2}{v_0},\tag{6}$$

where we have defined the dimensionless factors  $\delta = m_{\mu}/\sqrt{|Q^2|}$ , proportional to the muon mass  $m_{\mu}$ ,  $\rho = |Q^2|/q^2$ , and  $\rho' = q/(\epsilon + \epsilon')$ .

The response functions,  $R^{K}(q,\omega)$ , are defined as suitable combinations of the hadronic tensor,  $W^{\mu\nu}$ , in a reference frame where the z axis ( $\mu = 3$ ) points along the momentum transfer **q**, and the x axis ( $\mu = 1$ ) is defined as the transverse (to **q**) component of the (anti)neutrino momentum **k** lying in the lepton scattering plane; the y axis ( $\mu = 2$ ) is then normal to the lepton scattering plane. The usual components are then

$$R^{CC} = W^{00}$$
 (7)

$$R^{CL} = -\frac{1}{2} \left( W^{03} + W^{30} \right) \tag{8}$$

$$R^{LL} = W^{33} (9)$$

$$R^T = W^{11} + W^{22} (10)$$

$$R^{T'} = -\frac{i}{2} \left( W^{12} - W^{21} \right) . \tag{11}$$

The inclusive hadronic tensor is constructed from the matrix elements of the current operator  $J^{\mu}(Q)$  between the initial and final hadronic states, summing over all the possible final nuclear states with excitation energy  $\omega = E_f - E_i$ , and averaging over the initial spin components.

$$W^{\mu\nu} = \sum_{f} \overline{\sum_{i}} \langle f | J^{\mu}(Q) | i \rangle^* \langle f | J^{\nu}(Q) | i \rangle \delta(E_i + \omega - E_f).$$
(12)

In the case of electron scattering the cross section is

$$\frac{d\sigma}{d\Omega d\epsilon'} = \sigma_{\text{Mott}} (v_L R_{em}^L + v_T R_{em}^T).$$
(13)

where  $\sigma_{Mott}$  is the Mott cross section,  $v_L$  and  $v_T$  are kinematic factors

$$v_L = \frac{Q^4}{q^4} \tag{14}$$

$$v_T = \tan^2 \frac{\theta}{2} - \frac{Q^2}{2q^2}.$$
 (15)

The electromagnetic longitudinal and transverse response functions,  $R_{em}^L(q,\omega)$  and  $R_{em}^T(q,\omega)$ , are

$$R_{em}^{L} = W_{em}^{00}$$
(16)  

$$R_{em}^{T} = W_{em}^{11} + W_{em}^{22}$$
(17)

$$W^{\mu\nu} = W^{\mu\nu}_{1p1h} + W^{\mu\nu}_{2p2h} + \cdots$$
(18)

In this work we are interested in the 2p2h channel only. We studied the 1p1h responses and cross section for CC neutrino and antineutrino scattering in ref. [51] and for electron scattering in [50, 52, 53]. Here we extend these works to deepen the study of the interaction of neutrinos with nuclei at intermediate energies and the role of the 2p2h electroweak response functions, as described in the next subsection.

#### B. 2p2h Hadronic tensor in the RMF

In this paper we consider the 2p2h responses within the relativistic mean field (RMF) model of nuclear matter [54–57]. In this model the nucleons are interacting with a relativistic field containing scalar and vector potentials. The single particle wave functions are plane waves with momentum  $\mathbf{h}$ , and with on-shell energy

$$E = \sqrt{(m_N^*)^2 + h^2} \tag{19}$$

where  $m_N^*$  is the relativistic effective mass of the nucleon defined by

$$m_N^* = m_N - g_s \phi_0 = M^* m_N \tag{20}$$

where  $m_N$  is the bare nucleon mass,  $g_s\phi_0$  is the scalar potential energy of the RMF [55], and  $M^* = 0.8$  for <sup>12</sup>C, the nucleus considered in our results. Additionally the nucleon acquires a positive energy due to the repulsion by the relativistic vector potential,  $E_v = g_v V_0$ . Thus the total nucleon energy is

$$E_{RMF} = E + E_v. ag{21}$$

In this work we use values of  $k_F$ ,  $M^*$  and  $E_v$  that are obtained phenomenologically from the data of (e, e') [53]. In particular we use the value  $E_v = 141$  MeV for <sup>12</sup>C. In the semi-empirical formulas in the next section these values could easily be modified if desired. For many observables, that only depend on the energy differences between a final particle and an initial one, the vector energy cancels out and does not affect the results.

The nuclear states in the RMF are Slater determinants constructed with plane waves obtained by solving the free Dirac equation with effective mass  $m_N^*$ . Note that we use the same effective mass for particles and holes. In this

All states with momentum  $h < k_F$  are occupied in the ground state, with  $k_F$  the Fermi momentum. The 2p2h excitations are obtained by raising two particles above the Fermi level, with momenta  $p'_1$  and  $p'_2 > k_F$ , leaving two holes with momenta  $h_1$  and  $h_2 < k_F$ . In this work we focus on the 2p2h part of the hadronic tensor. It is generated by the interaction with a two-body current operator, whose matrix elements are given by

$$\langle f|J^{\mu}(Q)|i\rangle = \frac{(2\pi)^3}{V^2}\delta(\mathbf{p}_1' + \mathbf{p}_2' - \mathbf{q} - \mathbf{h}_1 - \mathbf{h}_2)\frac{(m_N^*)^2}{\sqrt{E_1'E_2'E_1E_2}}j^{\mu}(\mathbf{p}_1', \mathbf{p}_2', \mathbf{h}_1, \mathbf{h}_2),\tag{22}$$

where V is the volume of the system and the on-shell energies and momenta of the particles and holes are  $(E'_i, \mathbf{p}'_i)$ , and  $(E_i, \mathbf{h}_i)$ , for i = 1, 2. Note that three-momentum is conserved, and that the relativistic factors  $(m_N^*/E)^{1/2}$  contain the effective mass and the on-shell energies. The spin-isospin two-body current matrix elements  $j^{\mu}(\mathbf{p}'_1, \mathbf{p}'_2, \mathbf{h}_1, \mathbf{h}_2)$  are defined in the next subsection.

Inserting this expression into the hadronic tensor, Eq. (12), and taking the limit  $V \to \infty$  (infinite nuclear matter) we transform the sums into integrals, to obtain the 2p2h hadronic tensor for the RMF theory of nuclear matter

$$W_{2\text{p2h}}^{\mu\nu} = \frac{V}{(2\pi)^9} \int d^3 p_1' d^3 p_2' d^3 h_1 d^3 h_2 \frac{(m_N^*)^4}{E_1 E_2 E_1' E_2'} w^{\mu\nu} (\mathbf{p}_1', \mathbf{p}_2', \mathbf{h}_1, \mathbf{h}_2) \\ \times \Theta(p_1', h_1) \Theta(p_2', h_2) \delta(E_1' + E_2' - E_1 - E_2 - \omega) \delta(\mathbf{p}_1' + \mathbf{p}_2' - \mathbf{q} - \mathbf{h}_1 - \mathbf{h}_2)$$
(23)

where  $V/(2\pi)^3 = Z/(\frac{8}{3}\pi k_F^3)$  for symmetric nuclear matter. The Pauli blocking function  $\Theta$  is defined as the product of step-functions for the initial and final momentum

$$\Theta(p'_i, h_i) \equiv \theta(p'_i - k_F)\theta(k_F - h_i).$$
<sup>(24)</sup>

Finally the function  $w^{\mu\nu}(\mathbf{p}'_1, \mathbf{p}'_2, \mathbf{h}_1, \mathbf{h}_2)$  represents the hadron tensor for a single 2p2h transition, summed up over spin and isospin,

$$w^{\mu\nu}(\mathbf{p}_1',\mathbf{p}_2',\mathbf{h}_1,\mathbf{h}_2) = \frac{1}{4} \sum_{s_1 s_2 s_1' s_2'} \sum_{t_1 t_2 t_1' t_2'} j^{\mu}(1',2',1,2)^*_A j^{\nu}(1',2',1,2)_A.$$
(25)

The two-body current matrix elements is antisymetrized

$$j^{\mu}(1',2',1,2)_A \equiv j^{\mu}(1',2',1,2) - j^{\mu}(1',2',2,1).$$
(26)

The factor 1/4 in Eq. (25) accounts for the anti-symmetry of the two-body wave function with respect to exchange of momenta, spin and isospin quantum numbers.

In this work we use Eq. (23) to compute the five 2p2h inclusive response functions  $R_{CC}$ ,  $R_{CL}$ ,  $R_{LL}$ ,  $R_T$ ,  $R_{T'}$ , for neutrino and antineutrino scattering. Integrating over  $\mathbf{p}'_2$  using the momentum delta-function, these responses are given by

$$R_{2\text{p}2\text{h}}^{K} = \frac{V}{(2\pi)^{9}} \int d^{3}p_{1}' d^{3}h_{1} d^{3}h_{2} \frac{(m_{N}^{*})^{4}}{E_{1}E_{2}E_{1}'E_{2}'} \Theta(p_{1}',h_{1})\Theta(p_{2}',h_{2})r^{K}(\mathbf{p}_{1}',\mathbf{p}_{2}',\mathbf{h}_{1},\mathbf{h}_{2}) \,\,\delta(E_{1}'+E_{2}'-E_{1}-E_{2}-\omega), \quad (27)$$

where  $\mathbf{p}'_2 = \mathbf{h_1} + \mathbf{h_2} + \mathbf{q} - \mathbf{p}'_1$ . The five elementary response functions for a 2p2h excitation  $r^K$  are defined in Eqs. (7–11), in terms of the elementary hadronic tensor  $w^{\mu\nu}$ , Eq. (25), for K = CC, CL, LL, T, T'. Due to axial symmetry around the momentum transfer  $\mathbf{q}$  (the z axis), we can fix the azimuthal angle of the first particle,  $\phi'_1 = 0$  and multiply by  $2\pi$ . Finally the energy delta-function allows to integrate analytically over  $p'_1$ , reducing Eq. (27) to seven dimensions integral, that we compute numerically [58].

#### C. Electroweak meson-exchange currents

In this work we use the electroweak MEC model described by the nine Feynman diagrams depicted in Fig. 1. The two-body current matrix elements  $j^{\mu}(1', 2', 1, 2)$  corresponding to this model enter in the calculation of the elementary 2p2h hadronic tensor, Eq. (25). The different contributions have been taken from the pion weak production model of ref. [59].

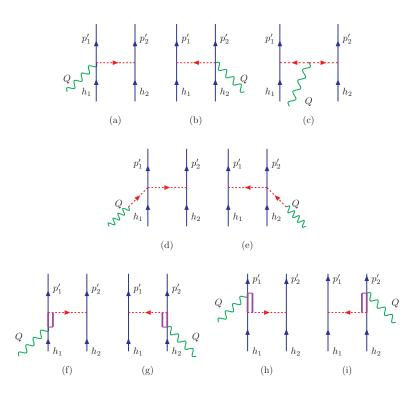


FIG. 1: Feynman diagrams for the electroweak MEC model used in this work.

To obtain the MEC we have started from the pion production currents given in Eq (51) of ref. [59]. and we have applied the Goldberger-Treiman relation  $f_{\pi NN}/m_{\pi} = g_A/(2f_{\pi})$ , with  $f_{\pi} = 93$  MeV, to factorize a common coupling constant  $f_{\pi NN}/m_{\pi}$  in all vertices  $\pi NN$ . We have not included the nucleon-pole diagrams where the  $W^{\pm}$ -boson is coupled to the nucleon current, since these diagrams are not considered part of the MEC and are not taken into account here. Some previous calculations of the correlations in the 2p2h channel, of pionic type [60] or of Jastrow type [61], indicate that their effect when added to the one-body response is to produce a tail to the right of the QE peak of the order of 10% of the total height.

The MEC is the sum of four two-body currents: seagull (diagrams a,b), pion in flight (c), pion-pole (d,e) and  $\Delta(1232)$  excitation forward (f,g), and backward (h,i).

$$j_{\text{sea}}^{\mu} = \left[I_{V}^{\pm}\right]_{1'2',12} \frac{f_{\pi NN}^{2}}{m_{\pi}^{2}} V_{\pi NN}^{s_{1}'s_{1}}(\mathbf{p}_{1}',\mathbf{h}_{1}) F_{\pi NN}(k_{1}^{2}) \bar{u}_{s_{2}'}(\mathbf{p}_{2}') \left[F_{1}^{V}(Q^{2})\gamma_{5}\gamma^{\mu} + \frac{F_{\rho}\left(k_{2}^{2}\right)}{g_{A}}\gamma^{\mu}\right] u_{s_{2}}(\mathbf{h}_{2}) + (1\leftrightarrow2) \quad (28)$$

$$j_{\pi}^{\mu} = \left[I_{V}^{\pm}\right]_{1'2',12} \frac{f_{\pi NN}^{2}}{m_{\pi}^{2}} F_{1}^{V}(Q^{2}) V_{\pi NN}^{s_{1}'s_{1}}(\mathbf{p}_{1}',\mathbf{h}_{1}) V_{\pi NN}^{s_{2}'s_{2}}(\mathbf{p}_{2}',\mathbf{h}_{2}) \left(k_{1}^{\mu}-k_{2}^{\mu}\right)$$
(29)

$$j_{\text{pole}}^{\mu} = \left[I_{V}^{\pm}\right]_{1'2',12} \frac{f_{\pi NN}^{2}}{m_{\pi}^{2}} \frac{F_{\rho}\left(k_{1}^{2}\right)}{g_{A}} F_{\pi NN}(k_{2}^{2}) \frac{Q^{\mu} \bar{u}_{s_{1}'}(\mathbf{p}_{1}') \ \mathcal{Q}u_{s_{1}}(\mathbf{h}_{1})}{Q^{2} - m_{\pi}^{2}} V_{\pi NN}^{s_{2}'s_{2}}(\mathbf{p}_{2}', \mathbf{h}_{2}) + (1 \leftrightarrow 2)$$
(30)

$$j_{\Delta F}^{\mu} = \left[ U_{\rm F}^{\pm} \right]_{1'2',12} \frac{f^* f_{\pi NN}}{m_{\pi}^2} V_{\pi NN}^{s_2's_2}(\mathbf{p}_2', \mathbf{h}_2) F_{\pi N\Delta}(k_2^2) \bar{u}_{s_1'}(\mathbf{p}_1') k_2^{\alpha} G_{\alpha\beta}(h_1 + Q) \Gamma^{\beta\mu}(Q) u_{s_1}(\mathbf{h}_1) + (1 \leftrightarrow 2).$$
(31)

$$j_{\Delta B}^{\mu} = \left[ U_{\rm B}^{\pm} \right]_{1'2',12} \frac{f^* f_{\pi NN}}{m_{\pi}^2} V_{\pi NN}^{s_2's_2} (\mathbf{p}_2', \mathbf{h}_2) F_{\pi N\Delta}(k_2^2) \bar{u}_{s_1'}(\mathbf{p}_1') k_2^{\beta} \hat{\Gamma}^{\mu\alpha}(Q) G_{\alpha\beta}(p_1'-Q) u_{s_1}(\mathbf{h}_1) + (1 \leftrightarrow 2).$$
(32)

where  $k_i^{\mu} = (p'_i - h_i)^{\mu}$  is the four momentum transferred to the *i*-th nucleon. Note that the energy of each nucleon includes the vector energy, Eq. (21), but the vector energies of the initial and final nucleons cancel out when computing the components  $k_i^0 = E'_i - E_i$ .

In these equations we have defined the following function:

$$V_{\pi NN}^{s_1's_1}(\mathbf{p}_1',\mathbf{h}_1) \equiv F_{\pi NN}(k_1^2) \frac{\bar{u}_{s_1'}(\mathbf{p}_1') \gamma_5 \not k_1 u_{s_1}(\mathbf{h}_1)}{k_1^2 - m_{\pi}^2}.$$
(33)

This function appears in all the currents, describing the propagation and emission (or absorption) of the exchanged pion, having a strong form factor  $F_{\pi NN}$  given by [62, 63]

$$F_{\pi NN}(k_1^2) = \frac{\Lambda^2 - m_\pi^2}{\Lambda^2 - k_1^2}$$
(34)

and  $\Lambda = 1300$  MeV.

The charge dependence of the currents in the different p-n channels is determined by the matrix elements of the isospin operators  $I_V^{\pm}$ ,  $U_F^{\pm}$ , and  $U_B^{\pm}$ , where the +(-) sign refers to neutrino (antineutrino) scattering. They are defined by

$$I_V^{\pm} = (I_V)_x \pm i(I_V)_y \tag{35}$$

$$U_F^{\pm} = (U_F)_x \pm i(U_F)_y \tag{36}$$

$$U_B^{\pm} = (U_B)_x \pm i(U_B)_y \tag{37}$$

Where

$$\boldsymbol{I}_{V} = \boldsymbol{i}[\boldsymbol{\tau}(1) \times \boldsymbol{\tau}(2)] \tag{38}$$

$$(U_F)_j = \sqrt{\frac{3}{2}} \sum_{i=1}^{3} \left( T_i T_j^{\dagger} \right) \otimes \tau_i$$
(39)

$$(U_B)_j = \sqrt{\frac{3}{2}} \sum_{i=1}^3 \left( T_j T_i^\dagger \right) \otimes \tau_i, \tag{40}$$

where  $\vec{T}$  is an isovector transition operator from isospin  $\frac{3}{2}$  to  $\frac{1}{2}$ .

Additionally, each current contains coupling constants and electroweak form factors. The coupling constants are:  $f_{\pi NN} = 1, g_A = 1.26$  and  $f^* = 2.13$ .

The electroweak form factors are  $F_1^V = F_1^p - F_1^n$  in the seagull vector and pion-in flight currents, for which we use Galster's parametrization [64], and  $F_{\rho}$  in the axial seagull and pion-pole currents, taken from [59]. In the case of the  $\Delta$  current we use the form factors  $C_3^V$  and  $C_5^A$ , respectively, for the vector and axial parts of the current [59]. These appear in the  $N \to \Delta$  transition vertex in the forward current

$$\Gamma^{\beta\mu}(Q) = \frac{C_3^V}{m_N} \left( g^{\beta\mu} \ \mathcal{Q} - Q^\beta \gamma^\mu \right) \gamma_5 + C_5^A g^{\beta\mu}, \tag{41}$$

and for the backward current

$$\hat{\Gamma}^{\mu\alpha}(Q) = \gamma^0 \left[ \Gamma^{\alpha\mu}(-Q) \right]^{\dagger} \gamma^0 \,. \tag{42}$$

The vector and axial form factors in the  $\Delta$  current are from ref. [59]

$$C_3^V(Q^2) = \frac{2.13}{(1 - Q^2/M_V^2)^2} \frac{1}{1 - \frac{Q^2}{4M_V^2}}, \qquad C_5^A(Q^2) = \frac{1.2}{(1 - Q^2/M_{A\Delta}^2)^2} \frac{1}{1 - \frac{Q^2}{4M_{A\Delta}^2}}, \tag{43}$$

with  $M_V = 0.84$  GeV, and  $M_{A\Delta} = 1.05$  GeV.

We use the  $\pi N\Delta$  strong form factor of Ref. [65], given by

$$F_{\pi N\Delta}(k_2^2) = \frac{\Lambda_\Delta^2}{\Lambda_\Delta^2 - k_2^2} \tag{44}$$

were  $\Lambda_{\Delta} = 1150$  MeV.

Finally the  $\Delta$ -propagator, including the decay width of the  $\Delta$  (1232), is given by

$$G_{\alpha\beta}(P) = \frac{\mathcal{P}_{\alpha\beta}(P)}{P^2 - M_{\Delta}^2 + iM_{\Delta}\Gamma_{\Delta}(P^2) + \frac{\Gamma_{\Delta}(P^2)^2}{4}}.$$
(45)

The projector  $\mathcal{P}_{\alpha\beta}(P)$  over spin- $\frac{3}{2}$  on-shell particles is given by

$$\mathcal{P}_{\alpha\beta}(P) = -(\mathcal{P} + M_{\Delta}) \left[ g_{\alpha\beta} - \frac{1}{3} \gamma_{\alpha} \gamma_{\beta} - \frac{2}{3} \frac{P_{\alpha} P_{\beta}}{M_{\Delta}^2} + \frac{1}{3} \frac{P_{\alpha} \gamma_{\beta} - P_{\beta} \gamma_{\alpha}}{M_{\Delta}} \right].$$
(46)

This concludes the description of the electroweak current. The spinors of particles and holes are calculated in the RMF model with the relativistic effective mass  $m_N^*$  instead of  $m_N$ , and with on-shell energy, Eq. (19). The total nucleon energy in the RMF (21) includes the vector energy,  $E_v$ . As can be seen, this vector energy cancels out in the terms of the currents that depend on the vectors  $k_i^{\mu}$ . But it is not canceled in the delta propagator, which is the only place where  $E_v$  will appear explicitly.

Note that when considering the free  $\Delta$  without self-nergy we are neglecting the interaction of the  $\Delta$  in the medium. The case of the interacting Delta is summarized in appendix A. and is briefly discussed at the end of the results section.

The seagull current has a vector and axial part. The pionic current is pure vector and the pion-pole current is pure axial. However, the pion-pole could be considered as the axial part of the pion in flight in a certain sense. The  $\Delta$  forward and backward currents have a vector and an axial part also.

In the case of electron scattering the above formulas are valid but only the vector part of the current appears. Thus the pion-pole diagrams (d,e) are not contributing. The isospin operators are modified to the z component instead of the  $\pm$  component [53]. Only the L and T responses are present in (e, e')

The exact calculation of the response functions  $R_K(q, \omega)$  with this model of currents is carried out by numerical integration in seven dimensions of the Eq. (27). The spin sums are performed numerically. The isospin channels in the case of neutrino CC scattering are pn and pp in the final states. These two channels are computed separately and then added to obtain the total responses. More details on the calculation are given in [66].

Note that the same 2p2h responses were calculated in a previous work [20, 46] with a similar MEC model. The differences with our new model are in the description of the  $\Delta$  propagator, which is included here in its entirety, while in [20, 46] only the real part of the denominator of the  $\Delta$  propagator was included. The second difference is that in the present model the nucleon wave functions are solutions of the Dirac equation in the mean field, that is, Dirac plane waves with relativistic effective mass and vector energy. On the contrary in references [20, 46] a RFG without effective mass was used, but including an energy shift of 40 MeV. As seen in the reference [53], the effect of the imaginary part of the propagator is to increase the contribution of the  $\Delta F$  diagram and the position of the maximum. The effect of the effective mass and vector energy is to reduce the height of the peak, which partially compensates for the difference of the MEC with respect to the calculation of refs. [20, 46].

Finally, the present model is restricted to a neutrino energy range in which excitations of higher resonances, beyond the Delta, are not essential. This is good enough for experiments like T2K, but not for DUNE.

### D. Phase space integral

Part of the dependence of the 2p2h response as a function of q and  $\omega$  will be associated with the number of 2p2h states that can be excited while conserving energy and momentum. That number is proportional to the phase space function. In the RMF of nuclear matter, it is given by

$$F(q,\omega) = \int d^3 p'_1 d^3 h_1 d^3 h_2 \frac{(m_N^*)^4}{E_1 E_2 E_1' E_2'} \Theta(p'_1, h_1) \Theta(p'_2, h_2) \delta(E_1' + E_2' - E_1 - E_2 - \omega).$$
(47)

where  $\mathbf{p}'_2 = \mathbf{h_1} + \mathbf{h_2} + \mathbf{q} - \mathbf{p}'_1$ . This function was fully studied in [58, 67]. The phase space determines the global behavior of the 2p2h responses, on top of the additional modifications introduced by the particular model of twobody current operator. The main modification of the phase space behavior in the responses is produced by the  $Q^2$  dependence of the electroweak form factors. The rest of the dependency on  $(q, \omega)$  comes from the structure of the different Feynman diagrams, which are dominated by the forward  $\Delta$  excitations.

In this work we approximate the phase space using the frozen nucleon approximation [58, 67], consisting in neglecting the momenta of the holes compared to the momentum transfer, which usually is larger than  $k_F$ . Setting  $\mathbf{h}_1 = \mathbf{h}_2 = 0$ , and  $E_1 = E_2 = m_N^*$  inside the integral (47) one can perform the integral over  $\mathbf{h}_1, \mathbf{h}_2$ .

$$F(q,\omega)_{\rm frozen} = \left(\frac{4}{3}\pi k_F^3\right)^2 \int d^3p'_1 \; \frac{(m_N^*)^2}{E'_1E'_2} \;\Theta(p'_1,0)\Theta(p'_2,0)\delta(E'_1 + E'_2 - 2m_N^* - \omega) \tag{48}$$

This integral can be reduced to one dimension, integrating over the momentum  $p'_1$  and the azimuthal angle  $\phi'_1$  of the first ejected nucleon. In ref. [58] the phase space function (47) was studied by computing the 7-D integral numerically and compared to the frozen approximation (48). This approximation is very good even for low momenta, except in the very low energy threshold zone, where the 2p2h cross section is very small.

If we neglect Pauli Blocking, the integral in Eq. (48) can be made analytically by going to the center of mass frame

of the two final nucleons [67]. The following approximate formula is obtained:

$$F(q,\omega) \simeq F(q,\omega)_{\rm frozen} \simeq 4\pi \left(\frac{4}{3}\pi k_F^3\right)^2 \frac{m_N^{*2}}{2} \sqrt{1 - \frac{4m_N^{*2}}{(2m_N^* + \omega)^2 - q^2}},\tag{49}$$

From this equation we obtain the minimum  $\omega$  to excite a 2p2h state for fixed q, in this approximation.

$$\omega_{\min} = \sqrt{4m_N^{*2} + q^2} - 2m_N^* \tag{50}$$

The phase space integral is zero below this value. Note that this is the kinetic energy of a particle with mass  $2m_N^*$  and momentum q.

## E. The averaged $\Delta$ propagator

When a  $\Delta$  is excited in the  $\Delta$  forward diagrams (f) and (g) of Fig 1 a broad resonant peak is produced. This produces the dominant contribution to the MEC responses in the region around the  $\Delta$  peak. To get this resonant peak in the semi-empirical formula we will approximate it by an average of the  $\Delta$  propagator over the Fermi gas.

The peak of the 2p2h responses is due to the denominator in the the  $\Delta$  propagator for the forward diagrams

$$G_{\Delta}(H+Q) \equiv \frac{1}{(H+Q)^2 - M_{\Delta}^2 + iM_{\Delta}\Gamma_{\Delta} + \frac{\Gamma_{\Delta}^2}{4}},\tag{51}$$

where  $H^{\mu} = (E_{RMF}, \mathbf{h})$  is the four-momentum of the hole. The square of the momentum in the denominator can be written

$$(H+Q)^{2} = (E_{RMF} + \omega)^{2} - (\mathbf{h} + \mathbf{q})^{2} \simeq (m_{N}^{*} + E_{v} + \omega)^{2} - 2\mathbf{h} \cdot \mathbf{q} - q^{2}$$
(52)

where the energy of the hole has been approximated by  $E_{RMF} = m_N^* + E_v$  in the RMF model, by neglecting the kinetic energy of the first particle and the momentum  $h^2$  has also been neglected compared to the momentum transfer  $q^2$ . In this non relativistic limit for the initial nucleon, an average of the propagator (51) can be computed analytically

$$G_{\rm av}(Q) = G_{\rm av}(q,\omega) = \frac{1}{\frac{4}{3}\pi k_F^3} \int \frac{d^3h \ \theta(k_F - |\mathbf{h}|)}{a - 2 \mathbf{h} \cdot \mathbf{q} + ib},$$
(53)

$$= \frac{1}{\frac{4}{3}\pi k_F^3} \frac{\pi}{q} \left\{ \frac{(a+ib)k_F}{2q} + \frac{4q^2k_F^2 - (a+ib)^2}{8q^2} \ln\left[\frac{a+2k_Fq+ib}{a-2k_Fq+ib}\right] \right\},$$
(54)

where the functions a, b are defined by

$$a \equiv m_N^{*2} + (\omega + E_v)^2 - q^2 + 2m_N^*(\omega + E_v + \Sigma) - M_\Delta^2 + \frac{\Gamma^2}{4}$$
(55)

$$b \equiv M_{\Delta} \Gamma \,. \tag{56}$$

Note that we have included a shift parameter  $\Sigma(q)$ , to obtain the correct position of the smeared  $\Delta$  peak. The  $\Delta$  width  $\Gamma_{\Delta}$  will be replaced by an effective width on the average  $\Gamma(q)$ .

The effective width and shift are used only in the averaged propagator. In the exact calculation of the MEC there is no shift and the well-known value of the width of the Delta  $\Gamma_{\Delta}(Q^2)$  is used. In reference [41] it was shown that the averaged propagator (in [41] it was called "frozen" propagator) describes the  $\omega$ -dependence of the 2p2h responses only if effective values of  $\Gamma(q)$  and  $\Sigma(q)$  are used. The effective values are taken as parameters in the semi-empirical formula and they are fitted to the exact responses. As explained in detail in [41], in the exact responses the  $\Delta$  propagator inside the 7D-integral is being multiplied by a q-dependent weight determined by the matrix elements of the MEC. This changes the position and width of the MEC peak with respect to the simple average of the denominator.

The effective shift and width parameters,  $\Sigma(q)$ , and  $\Gamma(q)$ , will be adjusted with the semi-empirical formula of next section, for each value of the momentum transfer q.

## III. THE SEMI-EMPIRICAL FORMULAS OF MEC RESPONSES

In this section we propose the semi-empirical formulas for the nuclear responses,  $R_K(q,\omega)$ , by separating the contributions of the different Feynman diagrams of MEC and the interferences between them, and extracting the contribution from the phase space, the electroweak form factors and coupling constants, corresponding to each term of the current. In the case of the  $\Delta$  forward current we also extract an average value of the  $\Delta$  propagator. Much of the dependence on q and  $\omega$  is coming from these factors. The remaining dependence is coded into coefficients  $\tilde{C}_i(q)$  that are assumed to only depend on q.

First we write the MEC as

$$j^{\mu} = j^{\mu}_{SP} + j^{\mu}_{\Delta F} + j^{\mu}_{\Delta B} \tag{57}$$

where the seagull-pionic (SP) contribution is the sum of diagrams (a–e) of Fig. 1

$$j_{SP}^{\mu} = j_{\text{sea}}^{\mu} + j_{\pi}^{\mu} + j_{\text{pole}}^{\mu} \tag{58}$$

Now to compute the hadronic tensor  $w^{\mu\nu}$ , Eq. (25), we deal with products of the kind

$$j^{\mu*}j^{\nu} = j^{\mu*}_{SP}j^{\nu}_{SP} + j^{\mu*}_{\Delta F}j^{\nu}_{\Delta F} + j^{\mu*}_{\Delta B}j^{\nu}_{\Delta B} + j^{\mu*}_{SP}j^{\nu}_{\Delta F} + j^{\mu*}_{\Delta F}j^{\nu}_{SP} + j^{\mu*}_{SP}j^{\nu}_{\Delta B} + j^{\mu*}_{\Delta B}j^{\nu}_{SP} + j^{\mu*}_{\Delta F}j^{\nu}_{\Delta B} + j^{\mu*}_{\Delta B}j^{\nu}_{\Delta F}$$
(59)

Using this expansion the response functions (7–11) can be written as the sum of six sub-responses corresponding to SP,  $\Delta F$ ,  $\Delta B$ , plus the interferences  $\Delta F - SP$ ,  $\Delta B - SP$ , and  $\Delta F - \Delta B$ 

$$R^{K}(q,\omega) = R^{K}_{SP} + R^{K}_{\Delta F} + R^{K}_{\Delta B} + R^{K}_{\Delta F-SP} + R^{K}_{\Delta B-SP} + R^{K}_{\Delta F-\Delta B}$$
(60)

this is a general expansion for all responses. In the case of the CC, CL, LL and T responses we can also separate the contribution of the vector and axial part of the current,

$$R^{K}(q,\omega) = R^{K,VV} + R^{K,AA}, \qquad K = CC, CL, LL, T$$
(61)

and their expansion is

$$R^{K,VV}(q,\omega) = R^{K,VV}_{SP} + R^{K,VV}_{\Delta F} + R^{K,VV}_{\Delta B} + R^{K,VV}_{\Delta F-SP} + R^{K,VV}_{\Delta B-SP} + R^{K,VV}_{\Delta F-\Delta B}$$
(62)

$$R^{K,AA}(q,\omega) = R^{K,AA}_{SP} + R^{K,AA}_{\Delta F} + R^{K,AA}_{\Delta B} + R^{K,AA}_{\Delta F-SP} + R^{K,AA}_{\Delta B-SP} + R^{K,AA}_{\Delta F-\Delta B}$$
(63)

In the case of the T' response, only the vector-axial product contributes,

$$R^{T'}(q,\omega) = R^{T',VA}(q,\omega) = R^{T',VA}_{SP} + R^{T',VA}_{\Delta F} + R^{T',VA}_{\Delta B} + R^{T',VA}_{\Delta F-SP} + R^{T',VA}_{\Delta B-SP} + R^{T',VA}_{\Delta F-\Delta B}$$
(64)

We have written the 2p2h response functions as sums of the sub-responses vector-vector,  $R_{I,J}^{K,VV}$ , axial-axial,  $R_{I,J}^{K,AA}$ , and vector-axial,  $R_{I,J}^{T',VA}$ , with  $I, J = SP, \Delta F, \Delta B$ . From each one of these sub-responses we factorize the electroweak form factors, the coupling constants, an average delta propagator  $G_{av}(q,\omega)$  for each  $\Delta F$  current, and, finally, the phase-space  $\frac{V}{(2\pi)^9}F(q,\omega)$ . Then for each sub-response we propose a semi-empirical formula. Schematically the general structure will be

$$R_i(q,\omega) = [\text{phase-space}] \times [\text{coupling constants}] \times [\text{form factors}] \times [\text{averaged } \Delta \text{ propagators}] \times \hat{C}_i(q)$$
(65)

where we assume that the adjustable coefficients  $\tilde{C}_i(q)$  do not depend on  $\omega$ , but only depend on q. This is the main hypothesis on which the parametrization is based, that is, that most of the  $\omega$ -dependence comes from phase space, form factors and the averaged  $\Delta$  propagator. This is justified a posteriori in the next section when we check the quality of the fit by comparison with the exact results. These coefficients will be fitted to the corresponding sub-responses in an exact calculation. The coefficients can be interpreted as nuclear mean values of spin-isospin contributions of the Feynman diagrams for each sub-response in a 2p2h excitation.

Below we write down the explicit formula for the 54 sub-responses, taking into account that some of them may need two coefficients or some additional correction, which will be discussed in the next section.

## A. Response $R_T^{VV}$

$$R_{\Delta F}^{T,VV} = \frac{V}{(2\pi)^9} F(q,\omega) \left(\frac{f^* f_{\pi NN}}{m_{\pi}^2}\right)^2 \left(\frac{C_3^V}{m_N}\right)^2 \left[\tilde{C}_{1,V1}(Re(G_{\rm av}^V))^2 + \tilde{C}_{1,V2}(Im(G_{\rm av}^V))^2\right] (m_N^4)$$
(66)

$$R_{SP}^{T,VV} = \frac{V}{(2\pi)^9} F(q,\omega) \left(\frac{f_{\pi NN}^2}{m_{\pi}^2}\right)^2 \left(F_1^V\right)^2 \left(\tilde{C}_{2,V} \cdot m_N^{-2}\right) \left[1 - \frac{\omega - 0.7q}{m_N}\right]^2 \tag{67}$$

$$R_{\Delta B}^{T,VV} = \frac{V}{(2\pi)^9} F(q,\omega) \left(\frac{f^* f_{\pi NN}}{m_{\pi}^2}\right)^2 \left(\frac{C_3^V}{m_N}\right)^2 (\tilde{C}_{3,V})$$
(68)

$$R_{\Delta F-SP}^{T,VV} = \frac{V}{(2\pi)^9} F(q,\omega) \left(\frac{f^* f_{\pi NN}^3}{m_{\pi}^4}\right) \left(\frac{C_3^V}{m_N}\right) \left(F_1^V\right) \left[\tilde{C}_{4,V1}(Re(G_{\rm av}^V)) + \tilde{C}_{4,V2}(Im(G_{\rm av}^V))\right] (m_N)$$
(69)

$$R_{\Delta F-\Delta B}^{T,VV} = \frac{V}{(2\pi)^9} F(q,\omega) \left(\frac{f^* f_{\pi NN}}{m_{\pi}^2}\right)^2 \left(\frac{C_3^V}{m_N}\right)^2 \left[\tilde{C}_{5,V1}(Re(G_{\rm av}^V)) + \tilde{C}_{5,V2}(Im(G_{\rm av}^V))\right] (m_N^2)$$
(70)

$$R_{\Delta B-SP}^{T,VV} = \frac{V}{(2\pi)^9} F(q,\omega) \left(\frac{f^* f_{\pi NN}^3}{m_{\pi}^4}\right) \left(\frac{C_3^V}{m_N}\right) \left(F_1^V\right) (\tilde{C}_{6,V} \cdot m_N^{-1})$$
(71)

## **B.** Response $R_T^{AA}$

$$R_{\Delta F}^{T,AA} = \frac{V}{(2\pi)^9} F(q,\omega) \left(\frac{f^* f_{\pi NN}}{m_{\pi}^2}\right)^2 \left(C_A^5\right)^2 \left[\tilde{C}_{1,A1}(Re(G_{\rm av}^A))^2 + \tilde{C}_{1,A2}(Im(G_{\rm av}^A))^2\right] (m_N^2)$$
(72)

$$R_{SP}^{T,AA} = \frac{V}{(2\pi)^9} F(q,\omega) \left(\frac{f_{\pi NN}^2}{m_{\pi}^2}\right)^2 \left(\frac{1}{g_A}\right)^2 (\tilde{C}_{2,A} \cdot m_N^{-2})$$
(73)

$$R_{\Delta B}^{T,AA} = \frac{V}{(2\pi)^9} F(q,\omega) \left(\frac{f^* f_{\pi NN}}{m_{\pi}^2}\right)^2 \left(C_5^A\right)^2 \left(\tilde{C}_{3,A} \cdot m_N^{-2}\right)$$
(74)

$$R_{\Delta F-SP}^{T,AA} = \frac{V}{(2\pi)^9} F(q,\omega) \left(\frac{f^* f_{\pi NN}^3}{m_{\pi}^4}\right) \left(C_5^A\right) \left(\frac{1}{g_A}\right) \left[\tilde{C}_{4,A1}(Re(G_{\rm av}^A)) + \tilde{C}_{4,A2}(Im(G_{\rm av}^A)))\right]$$
(75)

$$R_{\Delta F-\Delta B}^{T,AA} = \frac{V}{(2\pi)^9} F(q,\omega) \left(\frac{f^* f_{\pi NN}}{m_{\pi}^2}\right)^2 \left(C_5^A\right)^2 \left[\tilde{C}_{5,A1}(Re(G_{\rm av}^A)) + \tilde{C}_{5,A2}(Im(G_{\rm av}^A)))\right]$$
(76)

$$R_{\Delta B-SP}^{T,AA} = \frac{V}{(2\pi)^9} F(q,\omega) \left(\frac{f^* f_{\pi NN}^3}{m_{\pi}^4}\right) \left(C_5^A\right) \left(\frac{1}{g_A}\right) \left(\tilde{C}_{6,A} \cdot m_N^{-2}\right)$$
(77)

## C. Response $R_{T'}^{VA}$

$$R_{\Delta F}^{T',VA} = \frac{V}{(2\pi)^9} F(q,\omega) \left(\frac{f^* f_{\pi NN}}{m_{\pi}^2}\right)^2 \left(\frac{C_3^V}{m_N}\right) \left(C_5^A\right) \left[\tilde{C}_{1,VA1} (Re(G_{\rm av}^{VA}))^2 + \tilde{C}_{1,VA2} (Im(G_{\rm av}^{VA}))^2\right] (m_N^3)$$
(78)

$$R_{SP}^{T',VA} = \frac{V}{(2\pi)^9} F(q,\omega) \left(\frac{f_{\pi NN}^2}{m_{\pi}^2}\right)^2 \left(F_1^V\right) \left(\frac{1}{g_A}\right) (\tilde{C}_{2,VA} \cdot m_N^{-2}) \left[1 - \frac{\omega - 0.7q}{m_N}\right]^2$$
(79)

$$R_{\Delta B}^{T',VA} = \frac{V}{(2\pi)^9} F(q,\omega) \left(\frac{f^* f_{\pi NN}}{m_{\pi}^2}\right)^2 \left(\frac{C_3^V}{m_N}\right) \left(C_5^A\right) \left(\tilde{C}_{3,VA} \cdot m_N^{-1}\right)$$
(80)

$$R_{\Delta F-SP}^{T',VA} = \frac{V}{(2\pi)^9} F(q,\omega) \left(\frac{f^* f_{\pi NN}^3}{m_{\pi}^4}\right) \left|G_{\rm av}^{VA}\right| \left[\left(\frac{C_3^V}{m_N}\right) \left(\frac{1}{g_A}\right) \left(\tilde{C}_{4,VA1} \cdot m_N\right) + \left(C_5^A\right) \left(F_1^V\right) \left(\tilde{C}_{4,VA2}\right)\right]$$
(81)

$$R_{\Delta F-\Delta B}^{T',VA} = \frac{V}{(2\pi)^9} F(q,\omega) \left(\frac{f^* f_{\pi NN}}{m_{\pi}^2}\right)^2 \left(\frac{C_3^V}{m_N}\right) \left(C_5^A\right) \left[\tilde{C}_{5,VA1}(Re(G_{\rm av}^{VA})) + \tilde{C}_{5,VA2}(Im(G_{\rm av}^{VA}))\right] 2m_N \tag{82}$$

$$R_{\Delta B-SP}^{T',VA} = \frac{V}{(2\pi)^9} F(q,\omega) \left(\frac{f^* f_{\pi NN}^3}{m_{\pi}^4}\right) \left[ \left(\frac{C_3^V}{m_N}\right) \left(\frac{1}{g_A}\right) (\tilde{C}_{6,VA} \cdot m_N^{-1}) + \left(C_5^A\right) \left(F_1^V\right) (\tilde{C}_{6,AV} \cdot m_N^{-2}) \right]$$
(83)

## **D.** Response $R_{CC}^{VV}$

$$R_{\Delta F}^{CC,VV} = \frac{V}{(2\pi)^9} F(q,\omega) \left(\frac{f^* f_{\pi NN}}{m_{\pi}^2}\right)^2 \left(\frac{C_3^V}{m_N}\right)^2 \left[\tilde{C}_{1,V1} (Re(G_{\rm av}^V))^2 + \tilde{C}_{1,V2} (Im(G_{\rm av}^V))^2\right] (m_N^4)$$
(84)

$$R_{SP}^{CC,VV} = \frac{V}{(2\pi)^9} F(q,\omega) \left(\frac{f_{\pi NN}^2}{m_{\pi}^2}\right)^2 \left(F_1^V\right)^2 \left(\tilde{C}_{2,V} \cdot m_N^{-2}\right)$$
(85)

$$R_{\Delta B}^{CC,VV} = \frac{V}{(2\pi)^9} F(q,\omega) \left(\frac{f^* f_{\pi NN}}{m_{\pi}^2}\right)^2 \left(\frac{C_3^V}{m_N}\right)^2 (\tilde{C}_{3,V})$$
(86)

$$R_{\Delta F-SP}^{CC,VV} = \frac{V}{(2\pi)^9} F(q,\omega) \left(\frac{f^* f_{\pi NN}^3}{m_{\pi}^4}\right) \left(\frac{C_3^V}{m_N}\right) \left(F_1^V\right) \left[\tilde{C}_{4,V1}(Re(G_{\rm av}^V)) + \tilde{C}_{4,V2}(Im(G_{\rm av}^V))\right] (m_N)$$
(87)

$$R_{\Delta F-\Delta B}^{CC,VV} = \frac{V}{(2\pi)^9} F(q,\omega) \left(\frac{f^* f_{\pi NN}}{m_{\pi}^2}\right)^2 \left(\frac{C_3^V}{m_N}\right)^2 \left[\tilde{C}_{5,V1}(Re(G_{\rm av}^V)) + \tilde{C}_{5,V2}(Im(G_{\rm av}^V))\right] (m_N^2)$$
(88)

$$R^{CC,VV}_{\Delta B-SP} = \frac{V}{(2\pi)^9} F(q,\omega) \left(\frac{f^* f^3_{\pi NN}}{m^4_{\pi}}\right) \left(\frac{C_3^V}{m_N}\right) \left(F_1^V\right) \left(\tilde{C}_{6,V} \cdot m_N^{-1}\right)$$
(89)

## **E.** Response $R_{CC}^{AA}$

$$R_{\Delta F}^{CC,AA} = \frac{V}{(2\pi)^9} F(q,\omega) \left(\frac{f^* f_{\pi NN}}{m_{\pi}^2}\right)^2 \left(C_A^5\right)^2 \left[\tilde{C}_{1,A1}(Re(G_{\rm av}^A))^2 + \tilde{C}_{1,A2}(Im(G_{\rm av}^A))^2\right] (m_N^2) \tag{90}$$

$$R_{SP}^{CC,AA} = \frac{V}{(2\pi)^9} F(q,\omega) \left(\frac{f_{\pi NN}^2}{m_{\pi}^2}\right)^2 \left(\frac{1}{g_A}\right)^2 \left[\tilde{C}_{2,A1} + \tilde{C}_{2,A2} \left(\frac{\omega \cdot m_N}{Q^2 - m_{\pi}^2}\right)^2\right] (m_N^{-2})$$
(91)

$$R_{\Delta B}^{CC,AA} = \frac{V}{(2\pi)^9} F(q,\omega) \left(\frac{f^* f_{\pi NN}}{m_{\pi}^2}\right)^2 \left(C_5^A\right)^2 \left(\tilde{C}_{3,A} \cdot m_N^{-2}\right)$$
(92)

$$R_{\Delta F-SP}^{CC,AA} = \frac{V}{(2\pi)^9} F(q,\omega) \left(\frac{f^* f_{\pi NN}^3}{m_{\pi}^4}\right) \left(C_5^A\right) \left(\frac{1}{g_A}\right) \left[\tilde{C}_{4,A1}(Re(G_{\rm av}^A)) + \tilde{C}_{4,A2}(Im(G_{\rm av}^A)))\right]$$
(93)

$$R_{\Delta F-\Delta B}^{CC,AA} = \frac{V}{(2\pi)^9} F(q,\omega) \left(\frac{f^* f_{\pi NN}}{m_{\pi}^2}\right)^2 \left(C_5^A\right)^2 \left[\tilde{C}_{5,A1}(Re(G_{\rm av}^A)) + \tilde{C}_{5,A2}(Im(G_{\rm av}^A)))\right]$$
(94)

$$R_{\Delta B-SP}^{CC,AA} = \frac{V}{(2\pi)^9} F(q,\omega) \left(\frac{f^* f_{\pi NN}^3}{m_{\pi}^4}\right) \left(C_5^A\right) \left(\frac{1}{g_A}\right) \left(\tilde{C}_{6,A} \cdot m_N^{-2}\right)$$
(95)

# **F.** Responses $R_{CL}^{VV}$ and $R_{LL}^{VV}$

These responses are computed assuming conservation of the vector current

$$R^{CL,VV} = -\frac{\omega}{q} R^{CC,VV}$$
(96)

$$R^{LL,VV} = \frac{\omega^2}{q^2} R^{CC,VV} \tag{97}$$

## G. Responses $R_{CL}^{AA}$ and $R_{LL}^{AA}$

The semi-empirical formulas for  $R_{CL}^{AA}$  and  $R_{LL}^{AA}$  are similar to the  $R_{CC}^{AA}$ . Only the numerical values of the coefficients  $\tilde{C}_i$  change.

# **H.** Electromagnetic responses $R_{em}^L$ and $R_{em}^T$

It can be shown with the formalism of ref. [66], that for symmetric nuclear matter, the electromagnetic 2p2h responses are one half of the VV weak responses

$$R_{em}^L = \frac{1}{2} R^{CC,VV} \tag{98}$$

$$R_{em}^T = \frac{1}{2} R^{T,VV} \tag{99}$$

(100)

Therefore the same semi-empirical formulas for the VV responses apply for the electromagnetic responses with a factor 1/2.

### I. The properties of semi-empirical formulas

Here we describe and clarify some particularities about the semi-empirical formulas (66–95) for the sub-responses, and their theoretical meaning.

- All the dependence on  $\omega$  is analytical. So the semi-empirical expansion assumes that the  $\omega$  dependence comes mainly from the product of phase space  $F(q, \omega)$ , electroweak form factors and averaged  $\Delta$  propagator. The only exceptions are  $R_{SP}^{T,VV}$ , and  $R_{SP}^{T',VA}$  sub-responses, which include an  $\omega$ -dependent factor that is obtained empirically by comparing with the exact result.
- The coefficients  $\hat{C}_i$  in all the formulas are dimensionless. That is why powers of nucleon masses have been introduced in the sub-responses.
- The phase space  $F(q, \omega)$  is common to all the formulas. In this work it is computed analytically using the approximation (49).
- All the responses are proportional to the volume  $V = (2\pi)^3 Z/(\frac{8}{3}\pi k_F^3)$  for symmetric nuclear matter Z = N. For asymmetric matter, the formulas should be modified using two different Fermi momenta for protons and neutrons.
- Each sub-response includes an specific product of form factors and coupling constants, except the axial SP subresponses, that do not allow to extract explicitly the form factor  $F_{\rho}(k_i)$ .
- In most sub-responses the averaged  $\Delta$  propagator appears separated in real and imaginary parts, each one multiplied by a parameter  $\tilde{C}_i$ . The only exception is the  $R_{\Delta F-SP}^{T',VA}$ , that only include the modulus  $|G_{av}|$ . Note that in the formulas there are three versions of the averaged propagator:  $G_{av}^V$  for the VV responses,  $G_{av}^A$  for the AA sub-responses and ,  $G_{av}^{VA}$  for the T', VA responses. They differ in the values of the effective width,  $\Gamma$ , and shift,  $\Sigma$ , of the  $\Delta$  propagator. The corresponding six parameters are denoted by  $\Gamma_V$ ,  $\Gamma_A$ ,  $\Gamma_{VA}$ ,  $\Sigma_V$ ,  $\Sigma_A$ ,  $\Sigma_{VA}$ .

Finally, the semi-empirical formulas allow to calculate analytically and directly all the 2p2h electro-weak responses. For a fixed value of q the total 2p2h response depends on the sum of all the sub-responses, with a total of 73 parameters. This number of parameters may seem large. However, note that the five separate responses are being described simultaneously, as well as their axial and vector parts all together. This could be compared with the parameterization of ref. [20, 46] which needs about 56 parameters to describe all the 2p-2h responses in another nuclear model, based on the RFG and not RMF, and also using only the real part of the  $\Delta$  propagator. Here we use the full  $\Delta$  propagator [53]. However the present parameterization is an advance since we obtain explicit dependence of the responses on physical magnitudes —form factors, coupling constants, Fermi momentum, etc— that can be modified a posteriori if desired. Also as we show below many of these 54 sub-responses are very small and could safely neglected, leaving us with a smaller number of parameters. However in this paper we have computed all the sub-responses.

## IV. RESULTS

In this section we obtain the values of the coefficients of the semi empirical formulas (66–95), and the parameters  $\Gamma$ , and  $\Sigma$  in the averaged  $\Delta$  propagator (54,55,56). Since the experimental responses are not available, nor are they possible to obtain phenomenologically, then the coefficients cannot be obtained directly from data. Therefore the only possibility is to fit a theoretical model. In our case, the interest is to obtain a parameterization of the responses to make theoretical predictions of neutrino cross sections in a computationally fast way. All numerical results in this section correspond to <sup>12</sup>C with  $k_F = 225 \text{ MeV/c}$ ,  $M^* = 0.8$  and  $E_v = 141 \text{ MeV}$ , fitted in [53].

First we have calculated the "exact" sub-responses for a set of kinematics,  $(q, \omega)$ , performing numerical integrations in seven dimensions in the RMF of nuclear matter described in Sect. II. Our computer code calculates the seven total 2p2h responses of neutrino CC scattering,  $R_K$ , K = CC, CL, LL, T, T', and electrons,  $R_{em}^L$  and  $R_{em}^T$ , using Eq. (27). Our numerical code allows to include in the calculation some specific Feynman diagrams and exclude others. To compute the sub-responses, we have performed three runs with the individual currents, SP,  $\Delta F$  and  $\Delta B$ , and three more runs with the pairs of currents (SP +  $\Delta F$ ), (SP +  $\Delta B$ ), and ( $\Delta F$  +  $\Delta B$ ). Subtracting the separate contributions of the single currents, the interference sub-responses are obtained. For instance

$$R_{SP-\Delta F} = R_{SP+\Delta F} - R_{SP} - R_{\Delta F} \tag{101}$$

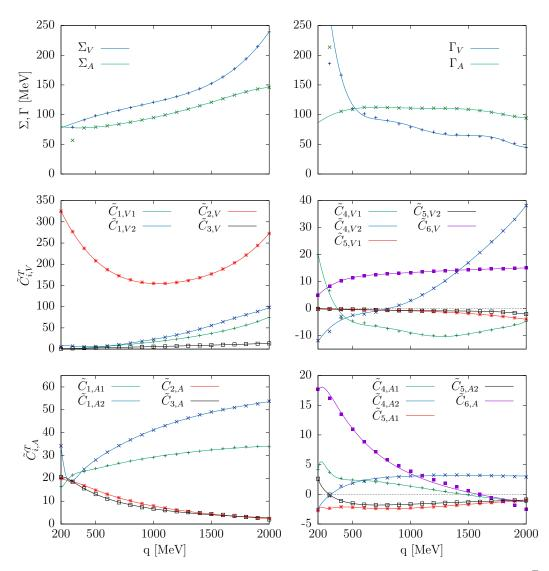


FIG. 2: Coefficients of the semi-empirical formulas and parameters  $\Gamma$ ,  $\Sigma$  in the averaged  $\Delta$  propagator, for the  $R^T$  2p2h response function plotted against the momentum transfer q. The dots are the fitted values and the curves are the parametrizations with polynomial functions. Tables of these coefficients and parametrizations are given in the Appendix.

An additional run is performed with the full MEC to get the complete result. Each run requires to compute the seven response functions in a grid of  $(q, \omega)$  values, with  $q = 200, \ldots, 2000$  MeV/c in steps of  $\Delta q = 100$  and  $\omega = 10, \ldots, q$  in steps of  $\Delta \omega = 10$  MeV. The grid contains about 15000 kinematical points  $(q_i, \omega_i)$ . Note that the computation for each kinematical point takes an average of 5 minutes on our high-performance processors. This means each run requires about 52 days in one processor, and one year for the seven runs. We have used the PROTEUS scientific computing cloud of the ic1 [68] (2300 processors with total 90000 GFLOPs), allowing to do the calculation in a few days.

Once we have stored the tables of the exact sub-responses in the grid, we fit the coefficients of the semi-empirical formula for fixed q. The fit is made by minimizing a  $\chi^2$  function for each subresponse separately, thus obtaining the coefficients  $\tilde{C}_i(q)$ . The  $R_{\Delta F}^{T,VV}$  responses are used to fit the effective width,  $\Gamma_V(q)$  and shift,  $\Sigma_V(q)$  of the averaged delta propagator as well. The same procedure is followed to fit the AA and VA effective widths and shifts using the responses  $R_{\Delta F}^{T,AA}$ , and  $R_{\Delta F}^{T',VA}$ , respectively. Therefore, in the transverse sub-responses  $\Delta F$ , four coefficients are being adjusted simultaneously. Once the widths and shifts have been fitted in this way, they are set to that value in all the sub-responses.

The coefficients obtained in the fit are tabulated in Appendix B. In table I the effective width,  $\Gamma(q)$ , and shift,  $\Sigma(q)$ , of the averaged  $\Delta$  propagator,  $G_{av}(q, \omega)$ , are given for VV, AA or VA responses. The coefficients  $\tilde{C}_i$  are provided in tables II (for the  $R_T^{VV}$  response function), III (for  $R_T^{AA}$ ), IV (for  $R_{CC}^{VV}$ ), V (for  $R_{CC}^{AA}$ ), VI (for  $R_{CL}^{AA}$ ), VII (for  $R_{LL}^{AA}$ ), and VIII (for  $R_{T'}^{VA}$ ). The tables are given as a function of q and can be interpolated for other q-values. We also

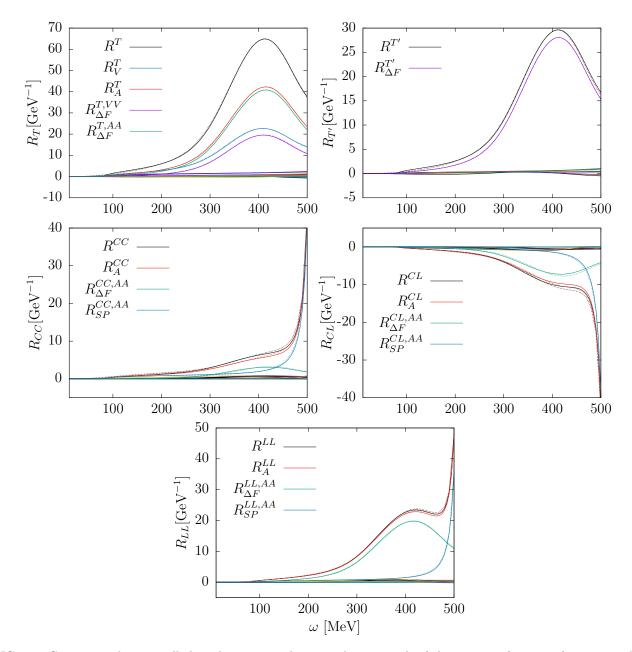


FIG. 3: Comparison between all the sub-responses that contribute to each of the response functions for q = 500 MeV/c. Only the most important sub-responses appear in the legend. But they are all drawn. For each color the solid line is the parameterization and the dotted lines is the exact calculation.

provide polynomial parametrizations in Appendix C.

In Fig. 2 we plot the coefficients of the semi empirical formula for the case of the sub-responses  $R^T$  for VV and AA cases. We plot the coefficients  $\tilde{C}_i$ , and the effective widths,  $\Gamma_V$ ,  $\Gamma_A$ , and shifts,  $\Sigma_V$ ,  $\Sigma_A$ , of the averaged  $\Delta$  propagator as a function of the momentum transfer q. Smooth dependence on q is observed, except for very low q below 300 MeV/c where the dependence is more abrupt in some cases, specifically in the case of the widths and shifts of the  $\Delta$  propagator for q < 300 MeV/c. The reason why there is an abrupt change for low momentum in the  $\Delta$  current coefficients, is because the peak of the delta is not reached below q = 300 MeV/c, since at least the transferred energy must be large enough to produce the  $\Delta$ . In the present RMF model, this is  $\omega = m_{\Delta} - m_N^* - E_v \simeq 340$  MeV. Therefore these coefficients are less restricted and their value has greater indeterminacy when making the fit. Similar results —not shown in Fig. 2— are obtained for the dependence on q of the rest of the coefficients of the semi-empirical formula.

The most relevant coefficients for calculating the responses are those corresponding to the  $\Delta$ -forward transverse

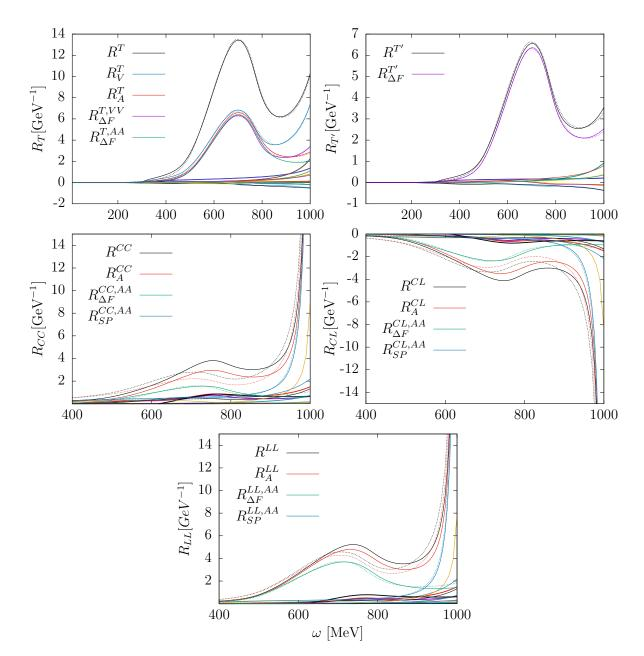


FIG. 4: The same as Fig. 3 for q = 1000 MeV/c.

responses (T and T'), because these subresponses are dominant in the  $\Delta$  region. These coefficients are  $\tilde{C}_{1Vi}$ ,  $\tilde{C}_{1Ai}$ , and  $\tilde{C}_{1VAi}$ . They increase moderately with q and their values vary between  $\tilde{C}_i \simeq 0$  and 100 for  $200 \leq q \leq 2000$  MeV/c.

In Figures 3 and 4 we show, as an example, all the responses and sub-responses as a function of  $\omega$  for two values of the momentum transfer q = 500 and 1000 MeV/c, respectively. The dominant sub-responses in the responses T and T' are the delta-forward ones, while the axial delta-forward and seagull-pionic dominate in the longitudinal responses CC, CL and LL. The rest of the sub-responses give a very small contribution to the total, and could in principle be neglected, although we have included all in the calculation. In the figures we plot the the exact result and semiempirical formula, using the parametrization of the  $\tilde{C}_i$  the Appendix C, for each one of the dominant sub-responses and also for the total responses.

In Fig. 5 it is seen that the total responses are well described by the semi-empirical formula in the range of  $q = 200, \ldots, 2000 \text{ MeV/c}$  considered in the present work. The five 2p2h response functions for CC neutrino scattering from <sup>12</sup>C, computed with the RMF model and with the semi-empirical formula are mostly identical in the scale of the figure. This indicates that the semi-empirical formula can be used with guarantees to calculate the cross section

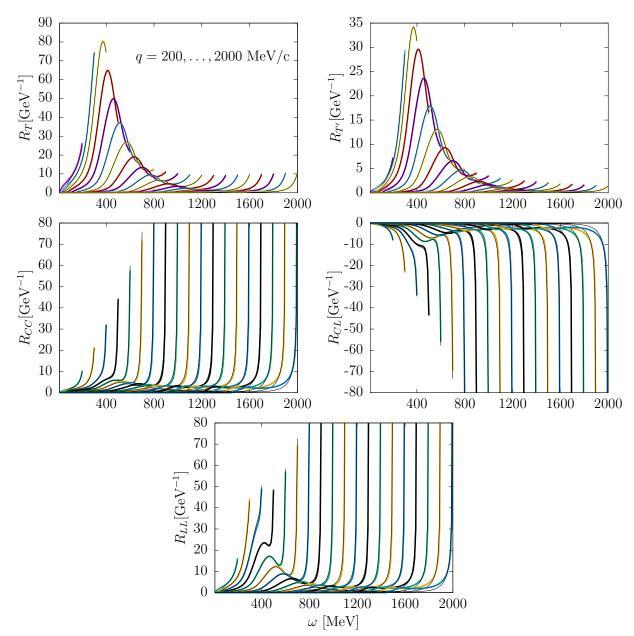


FIG. 5: Comparison of the five 2p2h response functions for CC neutrino scattering from <sup>12</sup>C, computed with the RMF model and with the semi-empirical formula. They are plotted as a function of  $\omega$  for fixed values of thew momentum transfer  $q = 200, \ldots, 2000 \text{ MeV/c}$ .

in the 2p2h channel. For other values of q it is enough to interpolate the tables of the coefficients of Appendix B, or to use the polynomial parametrizations of Appendix C. In figure 6 we give an example of how the formula works in the case of (e, e') cross section of <sup>12</sup>C for various kinematics. The electron energy and the scattering angle are fixed in the experiment. When changing omega, the momentum transfer is not constant, but depends on the three variables continuously. Then it is necessary to interpolate the coefficients of the semi-empirical formula to calculate the 2p2h cross section. In the figure we used polynomial interpolation.

The greatest utility of the SE formula is to calculate the 2p2h interaction with neutrinos, since the neutrino flux implies an integration on the incident energy. The integrated cross section in the flux is shown in figure 7. There we show the transverse and longitudinal contributions to the cross section with and without 2p2h MEC. The effect of MEC responses, computed with the SE formula, is to increase the cross section of about ~ 20%, depending on the kinematics. Note that these results have been obtained using  $C_A^5(0) = 1.2$  for the axial  $\Delta$  coupling. But in ref. [59] it was found that a value of 0.89 was more adequate according to the pion emission data. If this value is used with

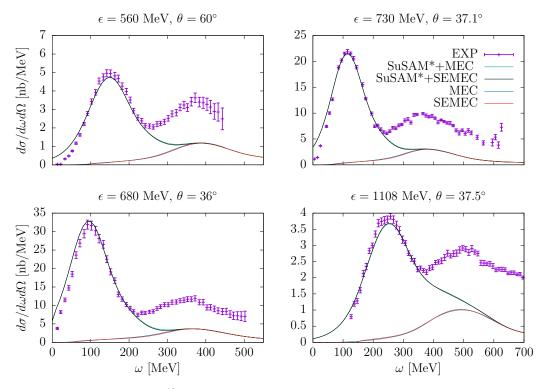


FIG. 6: Cross section for (e, e') scattering off <sup>12</sup>C for various kinematics as a function of omega. The quasi-elastic contribution with emission of a particle is shown using the SuSAM\* model of reference [53] and the contribution of channel 2p2h, calculated both with the exact RMF (MEC), and with the semi-empirical formula (SE-MEC). Experimental data are from [69–71].

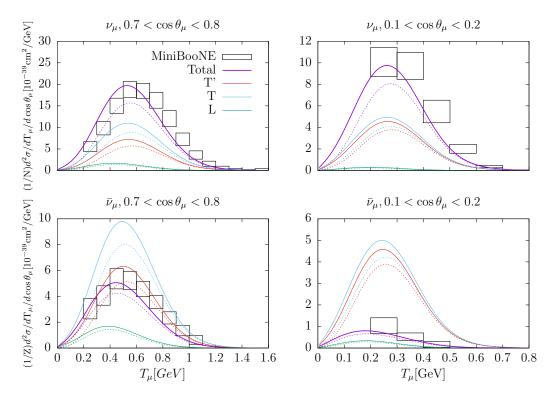


FIG. 7: Quasielastic neutrino and antineutrino, differential cross section integrated over the neutrino flux of the MiniBooNE experiment for selected kinematics of the scattering angle bins. we show the separate T, T' and longitudinal responses (L = CC + CL + LL) with and without MEC. The curves without MEC (dotted lines) have been computed using the SuSAM\* model of ref. [53]. The curves with MEC (solid lines) have been calculated with the SE formula of the 2p2h responses. Experimental data from refs. [11, 12].

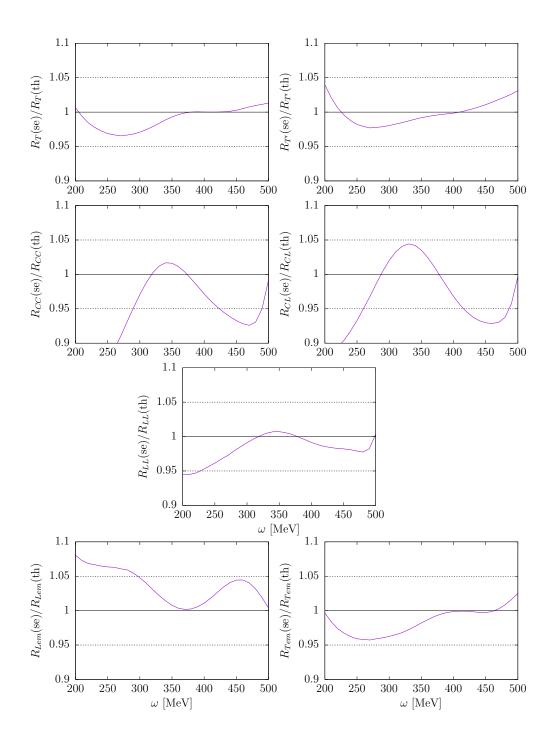


FIG. 8: Quotient between the semi-empirical (se) and theoretical (th) 2p2h response functions for CC neutrino and electron scattering. For q = 500 MeV/c as a function of  $\omega$ .

the semi-empirical formula, the effect of the axial MEC contribution in Fig. 7 would be reduced by almost one half. Note that the L-contribution of the MEC is very small and almost negligible and could be omitted in the calculation.

To visualize the quality of the semi-empirical formulas, we show in figure 8 the quotient between the semi-empirical formula (se) and the exact result (th), for q = 500 MeV/c as a function of  $\omega$ . In the zones dominated by the transverse responses T and T' at the peak of the delta, the quotient is very close to one. For the  $\omega$  values where the responses are appreciable, the quotient is practically one, because the coefficients have been adjusted. The quotient deviates from one only for  $\omega$ -values where the responses are not important or negligible.

The semi-empirical formula also allows studying the relative behavior between the different contributions or sub-

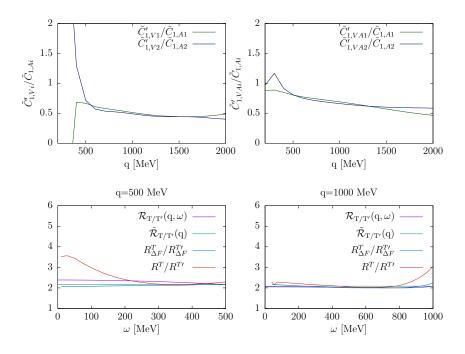


FIG. 9: Top: Relation between the coefficients of the  $\Delta F$  subresponses  $R_{\Delta F}^{TVV}$  and  $R_{\Delta F}^{T'VA}$ , with respect to  $R_{\Delta F}^{TAA}$ . Bottom: Comparison of the quotient  $R^T/R^{T'}$  with several approximations (see text). The  $\mathcal{R}_{T/T'}$  and  $\tilde{\mathcal{R}}_{T/T'}$  functions have been obtained from the semi-empirical formulas of the  $\Delta F$  sub-responses.

responses. In particular one can find relations between the dominant sub-responses  $R_{\Delta F}^{TVV}$ ,  $R_{\Delta F}^{T'VA}$ , and  $R_{\Delta F}^{TAA}$  as follows. First note that the only difference between the vector and axial parts of the  $\Delta F$  current, Eq. (31), is in the electroweak vertex (41),  $\Gamma^{\beta\mu}(Q) = \Gamma_V^{\beta\mu}(Q) + \Gamma_A^{\beta\mu}(Q)$ , with

$$\Gamma_V^{\beta\mu}(Q) = \frac{C_3^V}{m_N} \left( g^{\beta\mu} \ \mathcal{Q} - Q^\beta \gamma^\mu \right) \gamma_5, \qquad \Gamma_A^{\beta\mu}(Q) = C_5^A g^{\beta\mu}, \tag{102}$$

Then the vector current  $\Delta F$  is expected to behave roughly like q/m with respect to the axial current. As a consequence the coefficients of the semi-empirical  $R_{\Delta F}^{TVV}$  and  $R_{\Delta F}^{T'VA}$  responses would contain a factor  $(q/m)^2$  and q/m, respectively, with respect to the  $R_{\Delta F}^{TAA}$  coefficients. Therefore, if we define the coefficients

$$\tilde{C}'_{1,Vi} \equiv \frac{\tilde{C}_{1,Vi}}{(q/m_N)^2}, \qquad \tilde{C}'_{1,VAi} \equiv \frac{\tilde{C}_{1,VAi}}{(q/m_N)},$$
(103)

then one expect the quotient  $\tilde{C}'_{1,Vi}/\tilde{C}_{1,Ai}$ , and  $\tilde{C}'_{1,VAi}/\tilde{C}_{1,Ai}$  to be approximately independent of q. This is shown in figure 9, where we plot these quotients, and see that they are roughly

$$\frac{\tilde{C}'_{1,Vi}}{\tilde{C}_{1,Ai}} \simeq \frac{1}{2} \tag{104}$$

$$\frac{\tilde{C}_{1,VAi}'}{\tilde{C}_{1,Ai}} \simeq \frac{1}{\sqrt{2}} \tag{105}$$

If we neglect the small contributions of the SP and  $\Delta B$  diagrams, the semi-empirical formulas (66,72,78) allow to make quantitative estimations of relation between the T and T' responses. In fact the following approximate formulas can be obtained between  $R^{T,VV}$  and  $R^{T,AA}$ 

$$\frac{R^{T,AA}}{R^{T,VV}} \simeq \frac{R^{T,AA}_{\Delta F}}{R^{T,VV}_{\Delta F}} \simeq \frac{(C_5^A)^2}{(C_3^V)^2 \frac{1}{2} \left(\frac{q}{m_N}\right)^2}$$
(106)

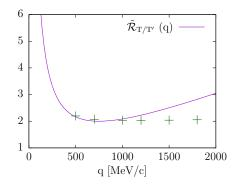


FIG. 10: The semi-empirical approximation  $\mathcal{R}_{T/T'}$  of the quotient between the T and T' responses, as a function of q.

and also the following relation between the T and T' responses.

$$\frac{R^T}{R^{T'}} \simeq \frac{R^T_{\Delta F}}{R^{T'}_{\Delta F}} \simeq \frac{(C_3^V)^2 \frac{1}{2} \left(\frac{q}{m_N}\right)^2 + (C_5^A)^2}{C_3^V C_5^A \frac{1}{\sqrt{2}} \left(\frac{q}{m_N}\right)} \equiv \mathcal{R}_{T/T'}(q,\omega)$$
(107)

Where we have defined he function  $\mathcal{R}_{T/T'}(q,\omega)$  that represents the approximate quotient between the sub-responses T and T' for the  $\Delta F$  diagrams. To obtain Eq. (107) we have used the empirical relations (104,105) between the corresponding coefficients, and we have assumed that the averaged  $\Delta$  propagators are similar for the VV, AA and VA responses, and they cancel out in the numerator and denominator. The function  $\mathcal{R}$  depends on  $\omega$  through the  $Q^2$  dependence of the  $\Delta$  form factors  $C_3^V(Q^2)$  and  $C_5^A(Q^2)$ . The comparison between this relationship and the exact result is also shown in Fig. 9 for two values of the momentum transfer.

If we also assume that the form factors have an approximately similar dependence on  $Q^2$ , and that this dependence is canceled in the numerator and the denominator, we can simply use the values at the origin,  $Q^2 = 0$ , of the form factors to obtain a simple approximate formula for the relationship between T and T' responses. In fact, inserting the values  $C_5^A(0) = 1.2$ , and  $C_3^V(0) = 2.13$  in Eq. (107), we can write

$$\frac{R^T}{R^{T'}} \simeq \frac{(2.13)^2 \frac{1}{2} \left(\frac{q}{m_N}\right)^2 + (1.2)^2}{2.13 \times 1.2 \frac{1}{\sqrt{2}} \left(\frac{q}{m_N}\right)} \equiv \tilde{\mathcal{R}}_{T/T'}(q)$$
(108)

Note that this approximation does not depend on  $\omega$ , and this relation is compared in Fig. 10 with the exact result computed for  $\omega$  at the maximum of  $\Delta$  peak. We see that the formula (108) is valid for q between 500 and 1100 MeV/c, where  $\tilde{\mathcal{R}}_{T/T'} \simeq 2$ . Note that this value depends on the value of  $C_A^5$ , and here we have used 1.2. For larger qthe approximations fail because in this region the dominance of the  $\Delta F$  starts to decay. Note that equations (107,108) relate  $R^T$  and  $R^{T'}$ , similarly to eqs. (8,9) of ref. [19], but with the  $\Delta$  form factors

Note that equations (107,108) relate  $R^{T}$  and  $R^{T}$ , similarly to eqs. (8,9) of ref. [19], but with the  $\Delta$  form factors instead of the nucleon form factors, and with similar kinematic factors. In our case we see, from figs. 9,10, that this relationship is approximately  $R^{T} \simeq 2R^{T'}$  in the region of the  $\Delta$  peak. This opens the way to determine the 2p2h response of neutrinos from fits of the corresponding response in the electromagnetic channel.

Finally, in this work we have considered the non-interacting free  $\Delta$  in the MEC. The semi-empirical formula can be extended to include the case of a  $\Delta$  interacting with the mean field [56, 72]. In this case the  $\Delta$  acquires effective mass,  $M_{\Delta}^*$ , and vector energy,  $E_v^{\Delta}$  (see appendix A). In the simplest case of universal coupling, the  $\Delta$  scalar and vector energies are the same as those of the nucleon. In Fig. 11 we show effect of including the  $\Delta$  self-energy for universal coupling, compared to the case of free  $\Delta$ . In fig. 11 we also compare with the extended semi-empirical formula of appendix A. The effect of the  $\Delta$  interaction is a q-dependent shift, from -50 MeV, for small q, up to +50, for large q. The height of the transverse response decreases for low q by  $\simeq 30\%$ . The semi-empirical formula allows to easily study the dependence of the responses for other values of the  $\Delta$  interaction with the mean field.

#### V. CONCLUSIONS

In this article we have proposed a semi-empirical formula to approximately calculate the 2p2h responses in neutrino scattering. The formula is based on classifying the contribution of Feynman diagrams of MEC with a similar structure,

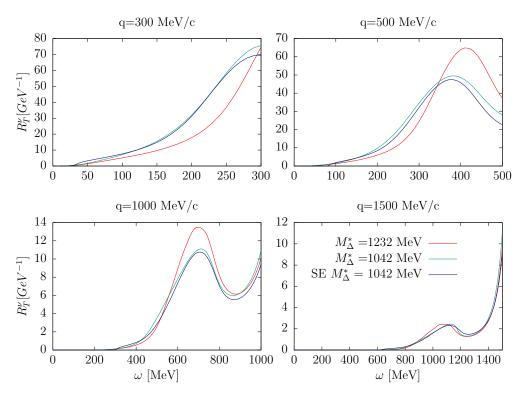


FIG. 11: Comparison of the transverse response functions including or not the  $\Delta$  self-energy in the MEC, in the case of universal coupling,  $E_v^{\Delta} = E_v$ , and  $M_{\Delta}^* = 1042$  MeV. The results of the modified semiempirical formula for interacting  $\Delta$  are also shown.

in terms of the same electroweak form factor and the same number of delta-forward propagators, obtaining in our case six contributions, or sub-responses, from our three types of diagrams: delta-forward, seagull-pionic, and delta-backward.

It is proposed that each sub-response is the product of the phase space function of two-particles, electroweak form factors and averaged delta propagators, multiplied by coefficients that only depend on q. These coefficients are fitted with a relativistic mean field model of nuclear matter for the 2p2h responses. In the SE formula we use an approximation of the phase space (frozen nucleon approximation) and a model for the average propagator of the delta forward.

The hypothesis that the coefficients do not depend on  $\omega$  is generally fulfilled, with two minor exceptions in the transverse SP sub-responses, where a corrective term with a second degree polynomial in  $\omega$  is added. Altogether we have shown that the dependence on  $\omega$  of the 2p2h responses comes mainly from these three elements: phase space, form factor and averaged propagator of the delta forward, and that's it.

Having extracted in the sub-responses everything that can be factorized, the semi-empirical formulas explicitly contain the dependence on the Fermi momentum, the number of particles, the effective mass and vector energy of the RMF, the electroweak form factors, and the coupling constants, in addition to the explicit dependence on q and  $\omega$  through the phase space and the averaged  $\Delta$  propagator.

The semiempirical formula has been obtained for free  $\Delta$ , but then we have generalized it to include a  $\Delta$  interacting with the mean field, which already depends on the  $\Delta$  effective mass and its vector energy.

An advantage of the semi-empirical formula is that it provides the 2p2h responses in a model in an easily reproducible way and that it also allows many of the model's parameters to be varied at will.

The semi-empirical formula could be extended by including more diagrams or contributions to the MEC, for example  $\rho$ -meson exchange, correlation diagrams, excitation of other nucleon resonances, simply by adding the corresponding form factors, couplings and propagators to construct the sub-responses of the new contributions. The SE formula could also be fitted with other models to recalculate the coefficients.

The SE formulas are promising for application in neutrino calculations and event simulators because they are analytical and allow modifying physical parameters of the model. We are currently studying other nuclei and we have checked that the formula is valid in symmetric nuclei, N = Z, with the same coefficients of this article, and only the averaged  $\Delta$  propagator must be modified by readjusting the effective width and shift. In the future we will apply the semi-empirical formula to the case of asymmetric matter,  $N \neq Z$ , which is of interest for current and future neutrino experiments, since in this case the emission channels of pp, pn and nn have to be treated separately.

### VI. ACKNOWLEDGMENTS

This work has been supported by the Spanish Agencia Estatal de investigacion (D.O.I. 10.13039/501100011033, Grants Nos. FIS2017-85053-C2-1-P and PID2020-114767GB-I00), the Junta de Andalucia (Grant No. FQM-225), and the European Regional Development Funds (Grant No. A-FQM-390-UGR20). V.L.M.-C. acknowledges a contract funded by Agencia Estatal de Investigacion and European Social Fund.

## Appendix A: Semiempirical formula for $\Delta$ in the medium

In this appendix we explain how the semi-empirical formula must be modified to include the effective mass of the  $\Delta$  and its vector energy. In this work we have neglected the interaction of the  $\Delta$ , treating it as a free particle. If we assume that the  $\Delta$  interacts with the scalar and vector fields of the relativistic mean field, the  $\Delta$  acquires an effective mass and a vector energy [56, 72]

$$M_{\Delta}^* = M_{\Delta} - g_s^{\Delta} \phi_0 \tag{A1}$$

$$E_{RMF}^{\Delta} = E^{\Delta} + E_v^{\Delta} \tag{A2}$$

with  $E^{\Delta} = \sqrt{p_{\Delta}^2 + M_{\Delta}^{*2}}$  is the on-shell energy of the intermediate  $\Delta$  isobar with momentum  $\mathbf{p}_{\Delta}$ .

Ì

In this case, the delta current would be modified by substituting the propagator of the free delta, Eq. (45), for the propagator in the medium, which is the following [56]

$$G_{\alpha\beta}(P) = \frac{\mathcal{P}_{\alpha\beta}(P^*)}{P^{*2} - M_{\Delta}^{*2} + iM_{\Delta}^*\Gamma_{\Delta}(P^{*2}) + \frac{\Gamma_{\Delta}(P^{*2})^2}{4}}.$$
(A3)

The projector  $\mathcal{P}_{\alpha\beta}(P^*)$  is now

$$\mathcal{P}_{\alpha\beta}(P^*) = -(\mathcal{P}^* + M_{\Delta}^*) \left[ g_{\alpha\beta} - \frac{1}{3} \gamma_{\alpha} \gamma_{\beta} - \frac{2}{3} \frac{P_{\alpha}^* P_{\beta}^*}{M_{\Delta}^{*2}} + \frac{1}{3} \frac{P_{\alpha}^* \gamma_{\beta} - P_{\beta}^* \gamma_{\alpha}}{M_{\Delta}^*} \right].$$
(A4)

where  $P^{*\mu} = P^{\mu} - \delta_{\mu,0} E_v^{\Delta}$ . With the  $\Delta$  in the medium the peak position of the  $\Delta$ -forward response is expected at

$$\omega = \sqrt{q^2 + M_{\Delta}^{*2}} - m_N^* - E_v + E_v^{\Delta}$$
(A5)

In the particular case of a free  $\Delta$  we recover the original position of the peak at

$$\omega = \sqrt{q^2 + M_\Delta^2} - m_N^* - E_v \tag{A6}$$

We see that the position of the  $\Delta$ -forward peak depends on q and the values of the vector energies and the effective masses. In this case the averaged  $\Delta$  propagator, Eq. (54), is still calculated with the same formula, but changing the values of the parameters a and b to include the vector energy and the effective mass of the  $\Delta$  in the mean field

$$a \equiv m_N^{*2} + (\omega + E_v - E_v^{\Delta})^2 - q^2 + 2m_N^*(\omega + E_v - E_v^{\Delta} + \Sigma) - M_{\Delta}^{*2} + \frac{\Gamma^2}{4}$$
(A7)

$$b \equiv M_{\Delta}^* \Gamma. \tag{A8}$$

Note that the  $\Delta$  effective mass also appears in the numerator of the  $\Delta$  propagator, and this modifies the values of the matrix elements of the  $\Delta$  forward, and the values of the responses. We have computed the new responses. For simplicity we have assumed universal coupling, where the scalar and vector selfenergies of the  $\Delta$  are the same as the nucleon, and also the case where only the vector energies are equal. For universal coupling  $E_v^{\Delta} = E_v = 141$  MeV, and

 $M^*_{\Delta} = 1042$  MeV. We have found that the the semiempirical formula can be easily modified to include these cases in the following lines, by replacing the parameters of the  $\Delta$ -forward responses

$$\tilde{C}_{1,ij} \rightarrow \left(\frac{M_{\Delta}^*}{M_{\Delta}}\right)^2 \tilde{C}_{1,ij}$$
(A9)

$$\tilde{C}_{4,ij} \rightarrow \left(\frac{M_{\Delta}^*}{M_{\Delta}}\right) \tilde{C}_{4,ij}$$
(A10)

$$\tilde{C}_{5,ij} \rightarrow \left(\frac{M^*_{\Delta}}{M_{\Delta}}\right) \tilde{C}_{5,ij}$$
(A11)

where i = V, A, VA, and j = 1, 2. The rest of the parameters of the SE formula are not modified.

## Appendix B: Tables of coefficients of the semi-empirical MEC formulas

In this appendix we provide the values of the coefficients,  $\tilde{C}_i(q)$ , of the semi empirical MEC responses for q = 200 MeV/c up to q = 2000 MeC/c in steps of  $\Delta q = 100$  MeV/c. These tables can be interpolated to compute them for other q-values. Alternatively, polynomial parametrizations of these coefficient are provided in Appendix C. The tables are included as additional material in plain text.

In table I we give the averaged width,  $\Gamma(q)$ , and averaged shift,  $\Sigma(q)$ , of the averaged  $\Delta$  propagator,  $G_{av}(q,\omega)$ , for each one of the response functions of the kind VV, AA or VA.

The coefficients of the SE MEC are provided in tables II (for the  $R_T^{VV}$  response function), III (for  $R_T^{AA}$ ), IV (for  $R_{CC}^{VV}$ ), V (for  $R_{CC}^{AA}$ ), VI (for  $R_{CL}^{AA}$ ), VII (for  $R_{LL}^{AA}$ ), and VIII (for  $R_{T'}^{VA}$ ).

TABLE I: Values of the  $\Sigma$  and  $\Gamma$  parameters of the averaged  $\Delta$  propagator in the vector, axial and vector-axial responses.

| q    | $\Sigma_V$ | $\Gamma_V$ | $\Sigma_A$ | $\Gamma_A$ | $\Sigma_{VA}$ | $\Gamma_{VA}$ |
|------|------------|------------|------------|------------|---------------|---------------|
| 200  | 429.56     | 411.88     | 370.98     | 354.59     | -414.99       | 392.89        |
| 300  | 78.986     | 185.09     | 56.717     | 213.63     | 68.141        | 202.39        |
| 400  | 91.125     | 166.59     | 77.657     | 105.54     | 86.064        | 114.85        |
| 500  | 98.153     | 110.12     | 79.080     | 108.77     | 89.183        | 109.51        |
| 600  | 102.60     | 101.32     | 81.094     | 112.29     | 92.511        | 104.93        |
| 700  | 107.11     | 95.220     | 83.883     | 112.49     | 96.193        | 100.76        |
| 800  | 111.70     | 89.771     | 87.198     | 111.84     | 100.14        | 96.588        |
| 900  | 116.35     | 84.322     | 90.914     | 111.16     | 104.23        | 92.175        |
| 1000 | 120.93     | 79.042     | 94.968     | 110.81     | 108.29        | 87.599        |
| 1100 | 125.48     | 74.275     | 99.373     | 110.79     | 112.16        | 82.932        |
| 1200 | 130.43     | 70.570     | 104.18     | 110.83     | 115.85        | 78.412        |
| 1300 | 136.28     | 67.973     | 109.36     | 110.74     | 119.34        | 74.053        |
| 1400 | 143.48     | 66.060     | 114.90     | 110.19     | 122.58        | 69.760        |
| 1500 | 152.32     | 64.801     | 120.78     | 108.83     | 125.39        | 65.752        |
| 1600 | 163.36     | 63.297     | 126.84     | 106.84     | 127.73        | 61.963        |
| 1700 | 177.02     | 60.783     | 132.90     | 103.96     | 129.37        | 58.403        |
| 1800 | 193.85     | 56.980     | 138.53     | 100.53     | 130.07        | 55.603        |
| 1900 | 214.45     | 51.489     | 143.10     | 97.028     | 129.72        | 53.580        |
| 2000 | 239.30     | 44.367     | 145.85     | 94.244     | 128.13        | 52.692        |

TABLE II: Coefficients  $\tilde{C}_i(q)$  of the  $R_T^{VV}$  response function in the semi-empirical MEC formulas.

| q    | $\tilde{C}_{1,V1}$ | $\tilde{C}_{1,V2}$ | $\tilde{C}_{2,V}$ | $\tilde{C}_{3,V}$ | $\tilde{C}_{4,V1}$ | $\tilde{C}_{4,V2}$ | $\tilde{C}_{5,V1}$ | $\tilde{C}_{5,V2}$ | $\tilde{C}_{6,V}$ |
|------|--------------------|--------------------|-------------------|-------------------|--------------------|--------------------|--------------------|--------------------|-------------------|
| 200  | -5.6455            | 4.7254             | 324.95            | 0.8821            | 19.976             | -11.856            | -0.0750            | -0.1005            | 4.9442            |
| 300  | -2.3128            | 7.0572             | 277.05            | 1.6642            | 6.7713             | -8.4869            | -0.2942            | -0.1056            | 8.2559            |
| 400  | 2.8522             | 5.6335             | 237.33            | 2.3559            | -3.6706            | -2.9271            | -0.4448            | -0.1328            | 10.339            |
| 500  | 4.6067             | 5.6932             | 207.99            | 2.9384            | -4.6034            | -2.4378            | -0.4102            | -0.2456            | 11.498            |
| 600  | 6.3810             | 7.3485             | 187.15            | 3.4589            | -5.3142            | -2.0497            | -0.4561            | -0.3564            | 12.148            |
| 700  | 8.6406             | 10.267             | 172.73            | 3.9693            | -6.3515            | -1.3441            | -0.5438            | -0.4778            | 12.560            |
| 800  | 11.229             | 14.080             | 163.24            | 4.5053            | -7.4147            | -0.2435            | -0.6380            | -0.5912            | 12.867            |
| 900  | 14.017             | 18.385             | 157.49            | 5.0833            | -8.3548            | 1.2379             | -0.7307            | -0.6812            | 13.126            |
| 1000 | 16.967             | 22.966             | 154.81            | 5,7084            | -9.1218            | 3.0420             | -0.8307            | -0.7465            | 13.364            |
| 1100 | 20.125             | 27.880             | 154.72            | 6.3784            | -9.6915            | 5.1327             | -0.9510            | -0.7926            | 13.588            |
| 1200 | 23.578             | 33.383             | 156.96            | 7.0876            | -10.030            | 7.5290             | -1.1024            | -0.8230            | 13.803            |
| 1300 | 27.448             | 39.763             | 161.41            | 7.8296            | -10.104            | 10.278             | -1.2937            | -0.8428            | 14.007            |
| 1400 | 31.840             | 47.170             | 168.06            | 8.5967            | -9.8987            | 13.412             | -1.5289            | -0.8607            | 14.200            |
| 1500 | 36.836             | 55.518             | 177.07            | 9.3820            | -9.4335            | 16,925             | -1.8104            | -0.8945            | 14.380            |
| 1600 | 42.528             | 64.336             | 188.67            | 10.179            | -8.7568            | 20.743             | -2.1399            | -0.9698            | 14.545            |
| 1700 | 49.031             | 72.952             | 203.28            | 10.980            | -7.9275            | 24.742             | -2.5173            | -1.1085            | 14.696            |
| 1800 | 56.482             | 80.929             | 221.50            | 11.781            | -6.9963            | 28,795             | -2.9423            | -1.3179            | 14.831            |
| 1900 | 65.053             | 88.622             | 244.16            | 12.577            | -5.9638            | 32.999             | -3.4146            | -1.5896            | 14.948            |
| 2000 | 74.960             | 98.238             | 272.46            | 13.365            | -4.7513            | 38.182             | -3.9421            | -2.0225            | 15.050            |

TABLE III: Coefficients  $\tilde{C}_i(q)$  of the  $R_T^{AA}$  response function in the semi-empirical MEC formulas.

| q    | $\tilde{C}_{1,A1}$ | $\tilde{C}_{1,A2}$ | $\tilde{C}_{2,A}$ | $\tilde{C}_{3,A}$ | $\tilde{C}_{4,A1}$ | $\tilde{C}_{4,A2}$ | $\tilde{C}_{5,A1}$ | $\tilde{C}_{5,A2}$ | $\tilde{C}_{6,A}$ |
|------|--------------------|--------------------|-------------------|-------------------|--------------------|--------------------|--------------------|--------------------|-------------------|
| 200  | 16.329             | 34.206             | 19.944            | 20.615            | 4.1488             | -2.5516            | -2.7292            | 2.6273             | 17.649            |
| 300  | 21.430             | 18.820             | 18.724            | 18.470            | 3.7251             | -0.2755            | -2.3497            | -0.0523            | 16.196            |
| 400  | 22.912             | 23.973             | 16.754            | 15.620            | 2.7107             | 1.3642             | -2.1103            | -1.1070            | 13.495            |
| 500  | 24.292             | 28.051             | 14.811            | 13.089            | 2.4231             | 1.8619             | -2.2025            | -1.5055            | 10.924            |
| 600  | 25.597             | 31.450             | 13.062            | 11.054            | 2.2471             | 2.2170             | -2.3253            | -1.7242            | 8.8130            |
| 700  | 26.669             | 34.336             | 11.520            | 9.4730            | 2.0649             | 2.5229             | -2.3886            | -1.8179            | 7.1491            |
| 800  | 27.590             | 36.844             | 10.172            | 8.2615            | 1.8603             | 2.7740             | -2.3935            | -1.8096            | 5.8390            |
| 900  | 28.405             | 39.083             | 8.9866            | 7.3289            | 1.6293             | 2.9601             | -2.3566            | -1.7396            | 4.7773            |
| 1000 | 29.015             | 41.136             | 7.9396            | 6.6055            | 1.3711             | 3.0905             | -2.2927            | -1.6460            | 3.8973            |
| 1100 | 29.845             | 43.044             | 7.0164            | 6.0317            | 1.0980             | 3.1824             | -2.2107            | -1.5499            | 3.1401            |
| 1200 | 30.530             | 44.799             | 6.1995            | 5.5604            | 0.8124             | 3.2402             | -2.1127            | -1.4694            | 2.4634            |
| 1300 | 31.210             | 46.400             | 5.4813            | 5.1521            | 0.5207             | 3.2635             | -1.9980            | -1.4097            | 1.8359            |
| 1400 | 31.879             | 47.821             | 4.8477            | 4.7766            | 0.2225             | 3.2622             | -1.8677            | -1.3610            | 1.2352            |
| 1500 | 32.511             | 49.056             | 4.2924            | 4.4065            | -0.0743            | 3.2381             | -1.7222            | -1.3142            | 0.6426            |
| 1600 | 33.070             | 50.100             | 3.8069            | 4.0198            | -0.3670            | 3.1950             | -1.5655            | -1.2580            | 0.0461            |
| 1700 | 33.514             | 50.979             | 3.3820            | 3.5983            | -0.6496            | 3.1351             | -1.4033            | -1.1864            | -0.5625           |
| 1800 | 33.803             | 51.770             | 3.0103            | 3.1267            | -0.9176            | 3.0642             | -1.2428            | -1.1018            | -1.1922           |
| 1900 | 33.905             | 52.613             | 2.6875            | 2.5931            | -1.1712            | 2.9866             | -1.0965            | -0.9982            | -1.8438           |
| 2000 | 33.778             | 53.762             | 2.4071            | 1.9874            | -1.3992            | 2.9084             | -0.9692            | -0.8808            | -2.5212           |

TABLE IV: Coefficients  $\tilde{C}_i(q)$  of the  $R_{CC}^{VV}$  response function in the semi-empirical MEC formulas.

| q    | $\tilde{C}_{1,V1}$ | $\tilde{C}_{1,V2}$ | $\tilde{C}_{2,V}$ | $\tilde{C}_{3,V}$ | $\tilde{C}_{4,V1}$ | $\tilde{C}_{4,V2}$ | $\tilde{C}_{5,V1}$ | $\tilde{C}_{5,V2}$ | $\tilde{C}_{6,V}$ |
|------|--------------------|--------------------|-------------------|-------------------|--------------------|--------------------|--------------------|--------------------|-------------------|
| 200  | -0.1024            | 0.0854             | 8.5525            | 0.0476            | 0.3211             | -0.1617            | 0.0030             | -0.0135            | 0.0357            |
| 300  | -0.0486            | 0.1498             | 6.7440            | 0.1319            | 0.1593             | -0.1606            | -0.0159            | -0.0211            | 0.1003            |
| 400  | 0.0678             | 0.1505             | 5.4143            | 0.2642            | -0.0385            | -0.0810            | -0.0463            | -0.0248            | 0.1893            |
| 500  | 0.1578             | 0.1882             | 4.5372            | 0.4452            | -0.0496            | -0.0868            | -0.0653            | -0.0422            | 0.3005            |
| 600  | 0.3027             | 0.2904             | 3.9966            | 0.6710            | 0.0294             | -0.0948            | -0.1020            | -0.0694            | 0.4303            |
| 700  | 0.5658             | 0.4717             | 3.6898            | 0.9354            | 0.2210             | -0.0787            | -0.1666            | -0.1106            | 0.5732            |
| 800  | 1.0273             | 0.7286             | 3.5402            | 1.2320            | 0.5934             | -0.0121            | -0.2661            | -0.1706            | 0.7238            |
| 900  | 1.8174             | 1.0250             | 3.4920            | 1.5559            | 1.2182             | 0.1411             | -0.4121            | -0.2582            | 0.8770            |
| 1000 | 3.1690             | 1.2899             | 3.5088            | 1.9032            | 2.1686             | 0.4230             | -0.6208            | -0.3881            | 1.0291            |
| 1100 | 5.5066             | 1.4027             | 3.5654            | 2.2711            | 3.5213             | 0.8816             | -0.9112            | -0.5782            | 1.1773            |
| 1200 | 9.5630             | 1.1584             | 3.6453            | 2.6577            | 5.3523             | 1.5678             | -1.3018            | -0.8488            | 1.3193            |
| 1300 | 16.468             | 0.2226             | 3.7376            | 3.0612            | 7.7257             | 2.5367             | -1.8108            | -1.2243            | 1.4536            |
| 1400 | 27.710             | -1.8853            | 3.8351            | 3.4808            | 10.692             | 3.8489             | -2.4530            | -1.7339            | 1.5790            |
| 1500 | 44.980             | -5.7623            | 3.9328            | 3.9156            | 14.285             | 5.5617             | -3.2416            | -2.4152            | 1.6947            |
| 1600 | 70.073             | -12.111            | 4.0275            | 4.3654            | 18.052             | 7.7114             | -4.1882            | -3.3012            | 1.8002            |
| 1700 | 104.98             | -21.738            | 4.1169            | 4.8302            | 23.426             | 10.286             | -5.3006            | -4.4046            | 1.8959            |
| 1800 | 152.13             | -35.588            | 4.1997            | 5.3101            | 29.007             | 13.208             | -6.5868            | -5.7040            | 1.9812            |
| 1900 | 214.67             | -54.766            | 4.2747            | 5.8056            | 35.314             | 16.426             | -8.0633            | -7.1889            | 2.0576            |
| 2000 | 296.65             | -80.395            | 4.3415            | 6.3170            | 42.457             | 20.217             | -9.7724            | -9.1248            | 2.1249            |

TABLE V: Coefficients  $\tilde{C}_i(q)$  of the  $R_{CC}^{AA}$  response function in the semi-empirical MEC formulas.

|      |                    |                    |                    | ,                  | -                 |                    | -                  |                    |                    |                   |
|------|--------------------|--------------------|--------------------|--------------------|-------------------|--------------------|--------------------|--------------------|--------------------|-------------------|
| q    | $\tilde{C}_{1,A1}$ | $\tilde{C}_{1,A2}$ | $\tilde{C}_{2,A1}$ | $\tilde{C}_{2,A2}$ | $\tilde{C}_{3,A}$ | $\tilde{C}_{4,A1}$ | $\tilde{C}_{4,A2}$ | $\tilde{C}_{5,A1}$ | $\tilde{C}_{5,A2}$ | $\tilde{C}_{6,A}$ |
| 200  | 0.4310             | 0.6758             | 238.27             | 9.3999             | 0.3545            | 1.0876             | -50.597            | 0.0504             | -0.0292            | 0.3475            |
| 300  | 0.7425             | 0.6100             | 215.77             | 8.4094             | 0.3314            | -8.2958            | -11.926            | 0.0265             | 0.0090             | 0.0575            |
| 400  | 1.1073             | 1.3165             | 175.09             | 7.7175             | 0.3006            | -7.1932            | -8.0118            | 0.0064             | 0.0216             | -0.1498           |
| 500  | 2.1427             | 2.1218             | 138.76             | 6.9936             | 0.2787            | -4.9007            | -7.7936            | 0.0210             | 0.0146             | -0.3151           |
| 600  | 3.1362             | 3.1395             | 109.68             | 6.2763             | 0.2646            | -0.4025            | -8.1195            | 0.0515             | 0.0109             | -0.4585           |
| 700  | 4.3281             | 4.3521             | 87.033             | 5.6002             | 0.2544            | 4.6146             | -8.0345            | 0.0965             | 0.0144             | -0.5908           |
| 800  | 5.7860             | 5.7550             | 69.523             | 4.9837             | 0.2442            | 10.156             | -7.5209            | 0.1605             | 0.0296             | -0.7057           |
| 900  | 7.6019             | 7.3393             | 55.929             | 4.4317             | 0.2305            | 16.577             | -6.5162            | 0.2447             | 0.0588             | -0.8128           |
| 1000 | 9.9183             | 9.1025             | 45.328             | 3.9429             | 0.2106            | 24.215             | -4.9410            | 0.3495             | 0.1041             | -0.9201           |
| 1100 | 12.958             | 11.016             | 37.025             | 3.5122             | 0.1822            | 33.432             | -2.6731            | 0.4694             | 0.1641             | -1.0171           |
| 1200 | 17.041             | 13.007             | 30.456             | 3.1346             | 0.1430            | 44.503             | 0.4040             | 0.5954             | 0.2368             | -1.1184           |
| 1300 | 22.616             | 14.950             | 25.230             | 2.8037             | 0.0918            | 57.725             | 4.4288             | 0.7159             | 0.3149             | -1.2640           |
| 1400 | 30.266             | 16.646             | 21.041             | 2.5137             | 0.0271            | 73.368             | 9.5238             | 0.8128             | 0.3868             | -1.3986           |
| 1500 | 40.702             | 17.843             | 17.664             | 2.2593             | -0.0514           | 91.621             | 15.780             | 0.8644             | 0.4368             | -1.5547           |
| 1600 | 54.774             | 18.212             | 14.919             | 2.0359             | -0.1444           | 112.59             | 23.235             | 0.8495             | 0.4422             | -1.7426           |
| 1700 | 73.477             | 17.381             | 12.677             | 1.8392             | -0.2522           | 136.52             | 31.950             | 0.7379             | 0.3723             | -1.9275           |
| 1800 | 97.967             | 14.957             | 10.833             | 1.6658             | -0.3739           | 163.50             | 41.932             | 0.5062             | 0.1975             | -2.1423           |
| 1900 | 129.63             | 10.517             | 9.3095             | 1.5124             | -0.5101           | 193.73             | 53.264             | 0.1143             | -0.1323            | -2.3821           |
| 2000 | 170.12             | 3.6516             | 8.0440             | 1.3765             | -0.6595           | 227.56             | 66.185             | -0.4731            | -0.6773            | -2.6522           |

TABLE VI: Coefficients  $\tilde{C}_i(q)$  of the  $R_{CL}^{AA}$  response function in the semi-empirical MEC formulas.

| q    | $\tilde{C}_{1,A1}$ | $\tilde{C}_{1,A2}$ | $\tilde{C}_{2,A1}$ | $\tilde{C}_{2,A2}$ | $\tilde{C}_{3,A}$ | $\tilde{C}_{4,A1}$ | $\tilde{C}_{4,A2}$ | $\tilde{C}_{5,A1}$ | $\tilde{C}_{5,A2}$ | $\tilde{C}_{6,A}$ |
|------|--------------------|--------------------|--------------------|--------------------|-------------------|--------------------|--------------------|--------------------|--------------------|-------------------|
| 200  | -1.1765            | -2.5379            | -72.678            | -7.2538            | 0.0806            | 5.5173             | 34.373             | 0.0563             | 0.1300             | -0.7486           |
| 300  | -2.1851            | -2.0364            | -91.567            | -7.3504            | -0.1306           | 9.9664             | 13.202             | 0.1902             | -0.0182            | -0.6646           |
| 400  | -3.0251            | -3.6397            | -86.641            | -7.0749            | -0.2579           | 8.1204             | 10.129             | 0.1989             | 0.0688             | -0.4324           |
| 500  | -4.9236            | -5.0983            | -75.322            | -6.5790            | -0.3193           | 6.9727             | 9.2048             | 0.1870             | 0.1269             | -0.2418           |
| 600  | -6.3387            | -6.6909            | -63.463            | -5.9990            | -0.3393           | 2.5570             | 9.3724             | 0.1727             | 0.1655             | -0.1346           |
| 700  | -7.8449            | -8.3950            | -52.859            | -5.4096            | -0.3340           | -2.7198            | 9.1389             | 0.1527             | 0.1909             | -0.1047           |
| 800  | -9.5543            | -10.225            | -43.896            | -4.8494            | -0.3134           | -8.5236            | 8.4471             | 0.1251             | 0.2045             | -0.1183           |
| 900  | -11.573            | -12.190            | -36.470            | -4.3350            | -0.2830           | -15.121            | 7.2693             | 0.0907             | 0.2064             | -0.1513           |
| 1000 | -14.046            | -14.312            | -30.392            | -3.8718            | -0.2457           | -22.835            | 5.5497             | 0.0531             | 0.2008             | -0.1864           |
| 1100 | -17.186            | -16.579            | -25.435            | -3.4593            | -0.2019           | -32.018            | 3.1768             | 0.0182             | 0.1931             | -0.2067           |
| 1200 | -21.292            | -18.932            | -21.379            | -3.0945            | -0.1506           | -42.966            | 0.0363             | -0.0051            | 0.1917             | -0.1904           |
| 1300 | -26.782            | -21.257            | -18.053            | -2.7730            | -0.0910           | -55.972            | -4.0071            | -0.0072            | 0.2058             | -0.1377           |
| 1400 | -34.193            | -23.366            | -15.321            | -2.4898            | -0.0212           | -71.313            | -9.0779            | 0.0268             | 0.2493             | -0.0681           |
| 1500 | -44.183            | -25.025            | -13.066            | -2.2405            | 0.0598            | -89.177            | -15.266            | 0.1140             | 0.3370             | 0.0141            |
| 1600 | -57.540            | -25.924            | -11.196            | -2.0209            | 0.1528            | -109.72            | -22.625            | 0.2718             | 0.4888             | 0.1558            |
| 1700 | -75.203            | -25.715            | -9.6367            | -1.8273            | 0.2584            | -133.11            | -31.192            | 0.5271             | 0.7308             | 0.3566            |
| 1800 | -98.277            | -24.042            | -8.3357            | -1.6560            | 0.3769            | -159.48            | -40.991            | 0.9038             | 1.0907             | 0.5645            |
| 1900 | -128.11            | -20.522            | -7.2402            | -1.5045            | 0.5089            | -189.04            | -52.100            | 1.4318             | 1.6084             | 0.8363            |
| 2000 | -166.30            | -14.797            | -6.3199            | -1.3699            | 0.6537            | -222.20            | -64.787            | 2.1540             | 2.3542             | 1.1126            |

TABLE VII: Coefficients  $\tilde{C}_i(q)$  of the  $R_{LL}^{AA}$  response function in the semi-empirical MEC formulas.

|      | ~          | ~          | ~          | ~          | ~         | ~          | ~          | ~                  | ~                  | ~         |
|------|------------|------------|------------|------------|-----------|------------|------------|--------------------|--------------------|-----------|
| q    | $C_{1,A1}$ | $C_{1,A2}$ | $C_{2,A1}$ | $C_{2,A2}$ | $C_{3,A}$ | $C_{4,A1}$ | $C_{4,A2}$ | $\tilde{C}_{5,A1}$ | $\tilde{C}_{5,A2}$ | $C_{6,A}$ |
| 200  | 7.7088     | 17.531     | 233.20     | 5.0374     | 9.4317    | 3.1687     | -49.648    | -1.2839            | 1.2848             | 3.4218    |
| 300  | 10.129     | 9.2250     | 180.29     | 6.0908     | 8.1410    | -5.1516    | -17.177    | -1.1784            | 0.1189             | 2.1615    |
| 400  | 10.742     | 11.672     | 130.90     | 6.3740     | 6.7068    | -5.1196    | -11.029    | -0.9983            | -0.4267            | 1.5098    |
| 500  | 12.296     | 13.556     | 95.868     | 6.1594     | 5.5049    | -5.8216    | -8.7191    | -0.9352            | -0.6065            | 1.2160    |
| 600  | 13.590     | 15.271     | 71.787     | 5.7313     | 4.5619    | -2.0130    | -8.5029    | -0.8949            | -0.6911            | 1.1226    |
| 700  | 14.933     | 16.968     | 55.051     | 5.2304     | 3.8319    | 3.0303     | -8.0879    | -0.8569            | -0.7349            | 1.1446    |
| 800  | 16.477     | 18.749     | 43.149     | 4.7251     | 3.2680    | 8.6441     | -7.2951    | -0.8243            | -0.7630            | 1.2170    |
| 900  | 18.343     | 20.667     | 34.439     | 4.2463     | 2.8272    | 15.023     | -6.0701    | -0.8030            | -0.7775            | 1.3022    |
| 1000 | 20.673     | 22.776     | 27.928     | 3.8069     | 2.4761    | 22.503     | -4.3435    | -0.8019            | -0.7903            | 1.3936    |
| 1100 | 23.665     | 25.080     | 22.940     | 3.4113     | 2.1877    | 31.380     | -2.0133    | -0.8286            | -0.8101            | 1.4126    |
| 1200 | 27.589     | 27.524     | 19.060     | 3.0580     | 1.9416    | 42.013     | 1.0546     | -0.8948            | -0.8527            | 1.4160    |
| 1300 | 32.827     | 29.998     | 15.983     | 2.7448     | 1.7231    | 54.657     | 4.9885     | -1.0084            | -0.9300            | 1.3692    |
| 1400 | 39.872     | 32.313     | 13.511     | 2.4679     | 1.5207    | 69.579     | 9.9124     | -1.1826            | -1.0605            | 1.2548    |
| 1500 | 49.320     | 34.251     | 11.500     | 2.2234     | 1.3272    | 86.942     | 15.909     | -1.4322            | -1.2638            | 1.0643    |
| 1600 | 61.902     | 35.509     | 9.8547     | 2.0074     | 1.1366    | 106.95     | 23.046     | -1.7716            | -1.5598            | 0.8203    |
| 1700 | 78.500     | 35.763     | 8.4949     | 1.8163     | 0.9445    | 129.79     | 31.376     | -2.2227            | -1.9720            | 0.5642    |
| 1800 | 100.17     | 34.688     | 7.3611     | 1.6472     | 0.7488    | 155.55     | 40.907     | -2.8139            | -2.5330            | 0.2057    |
| 1900 | 128.23     | 31.939     | 6.4108     | 1.4973     | 0.5476    | 184.45     | 51.726     | -3.5732            | -3.2833            | -0.2214   |
| 2000 | 164.22     | 27.217     | 5.6116     | 1.3640     | 0.3392    | 216.84     | 64.070     | -4.5204            | -4.2713            | -0.6653   |

TABLE VIII: Coefficients  $\tilde{C}_i(q)$  of the  $R_{T'}^{VA}$  response function in the semi-empirical MEC formulas.

| q    | $\tilde{C}_{1,VA1}$ | $\tilde{C}_{1,VA2}$ | $\tilde{C}_{2,VA}$ | $\tilde{C}_{3,VA}$ | $\tilde{C}_{4,VA1}$ | $\tilde{C}_{4,VA2}$ | $\tilde{C}_{5,VA1}$ | $\tilde{C}_{5,VA2}$ | $\tilde{C}_{6,VA}$ | $\tilde{C}_{6,AV}$ |
|------|---------------------|---------------------|--------------------|--------------------|---------------------|---------------------|---------------------|---------------------|--------------------|--------------------|
| 200  | 3.0775              | 7.0669              | 33.839             | 4.1248             | -122.58             | 175.36              | -0.28107            | 0.16341             | -84.995            | 135.39             |
| 300  | 6.0856              | 7.0257              | 39.591             | 5.2873             | -45.017             | 68.720              | -0.36476            | -0.00935            | -5.9848            | 24.604             |
| 400  | 8.2977              | 9.3332              | 40.713             | 5.6595             | 10.642              | -13.723             | -0.41794            | -0.17344            | 6.0440             | 6.4537             |
| 500  | 10.413              | 12.083              | 39.821             | 5.6071             | 20.192              | -31.555             | -0.44973            | -0.30008            | 5.8446             | 5.3355             |
| 600  | 12.682              | 15.166              | 38.151             | 5.3665             | 17.331              | -30.514             | -0.49020            | -0.39654            | 4.1826             | 6.3500             |
| 700  | 14.967              | 18.484              | 36.245             | 5.0677             | 12.947              | -26.221             | -0.52323            | -0.46538            | 2.9376             | 6.8790             |
| 800  | 17.214              | 21.943              | 34.390             | 4.7752             | 9.2326              | -22.152             | -0.53893            | -0.50361            | 2.1534             | 6.8773             |
| 900  | 19.389              | 25.464              | 32.660             | 4.5129             | 6.4570              | -19.001             | -0.53699            | -0.51340            | 1.6290             | 6.6367             |
| 1000 | 21.465              | 29.016              | 31.110             | 4.2871             | 4.4528              | -16.072             | -0.51836            | -0.49662            | 1.2863             | 6.2528             |
| 1100 | 23.421              | 32.597              | 29.762             | 4.0941             | 3.0130              | -15.132             | -0.48558            | -0.45727            | 1.0445             | 5.8248             |
| 1200 | 25.233              | 36.210              | 28.602             | 3.9272             | 1.9657              | -14.031             | -0.44114            | -0.39951            | 0.86212            | 5.3968             |
| 1300 | 26.891              | 39.863              | 27.639             | 3.7794             | 1.1886              | -13.267             | -0.38738            | -0.32521            | 0.71212            | 4.9943             |
| 1400 | 28.388              | 43.548              | 26.853             | 3.6443             | 0.59663             | -12.723             | -0.32579            | -0.23678            | 0.59011            | 4.6091             |
| 1500 | 29.714              | 47.274              | 26.240             | 3.5167             | 0.13074             | -12.320             | -0.25785            | -0.13292            | 0.48717            | 4.2444             |
| 1600 | 30.863              | 51.023              | 25.787             | 3.3926             | -0.24908            | -12.001             | -0.18497            | -0.01558            | 0.39962            | 3.8983             |
| 1700 | 31.828              | 54.804              | 25.479             | 3.2691             | -0.57026            | -11.726             | -0.10735            | 0.11481             | 0.32699            | 3.5639             |
| 1800 | 32.598              | 58.687              | 25.307             | 3.1443             | -0.85053            | -11.474             | -0.02521            | 0.25836             | 0.26413            | 3.2461             |
| 1900 | 33.166              | 62.755              | 25.264             | 3.0170             | -1.1045             | -11.225             | 0.06088             | 0.41597             | 0.21063            | 2.9409             |
| 2000 | 33.523              | 67.137              | 25.330             | 2.8868             | -1.3401             | -10.971             | 0.15142             | 0.59231             | 0.16352            | 2.6510             |

### Appendix C: Parametrizations of nuclear response coefficients

In this appendix we provide parametrizations of the q-dependence of the semi-empirical formula coefficients,  $\tilde{C}_i(q)$ , and of the averaged width,  $\Gamma(q)$ , and averaged shift,  $\Sigma(q)$ , of the averaged  $\Delta$  propagator,  $G_{\rm av}(q,\omega)$ , for each one of the response functions in the semi-empirical MEC formulas. We provide two kind of parametrizations. Most of the coefficients allow a polynomial parametrization:

$$\tilde{C}_i(q) = \sum_{j=0}^8 a_j \left(\frac{q}{2m_N}\right)^j \tag{C1}$$

where the maximum range of the polynomial is eight for some of the coefficients, but in many cases the polynomial degree is less or much lesser than eight. The factors in the polynomial are dimensionless.

For some of the coefficients the parametrization is better written as a polynomial of the inverse variable  $2m_N/q$ 

$$\tilde{C}_i(q) = \sum_{j=0}^8 a_j \left(\frac{2m_N}{q}\right)^j \tag{C2}$$

These are labeled with a star symbol (\*), in the tables below.

The parameters of the averaged width,  $\Gamma(q)$ , and averaged shift,  $\Sigma(q)$ , are given in Tab. IX. Parameters are provided in tables X (for the  $R_T^{VV}$  response function), XI (for  $R_T^{AA}$ ), XII (for  $R_{CC}^{VV}$ ), XIII (for  $R_{CC}^{AA}$ ), XIV (for  $R_{CL}^{AA}$ ), XV (for  $R_{LL}^{AA}$ ), and XVI (for  $R_{T'}^{VA}$ ).

TABLE IX: Parameters of the effective shift,  $\Sigma$ , and width,  $\Gamma$ , of the averaged  $\Delta$  propagator in the vector, axial and vector-axial responses in the polynomial interpolations given by Eq. (C1), or Eq. (C2) for the ones labeled with a star symbol \*.

|                 | $a_0$   | $a_1$    | $a_2$    | $a_3$    | $a_4$   | $a_5$    | $a_6$   |
|-----------------|---------|----------|----------|----------|---------|----------|---------|
| $\Sigma_V$      | 60.5191 | 174.869  | -142.624 | 0.0      | 64.8675 | 51.5966  | 0.0     |
| $\Gamma_V$      | 1450.93 | -14248.6 | 60480.2  | -132124  | 155882  | -94328.1 | 22938.6 |
| $\Sigma_A^*$    | 93.7987 | -207.022 | 880.16   | -1497.82 | 1345.81 | -472.81  | 0.0     |
| $\Gamma_A$      | 48.5674 | 457.116  | -983.684 | 0.0      | 2539.27 | -3068.47 | 1104.8  |
| $\Sigma_{VA}^*$ | 83.6648 | -43.5277 | 349.139  | -500.553 | 371.11  | -129.884 | 0.0     |
| $\Gamma_{VA}^*$ | 173.605 | -566.125 | 2174.47  | -4916.66 | 5945.42 | -3691.91 | 935.097 |

TABLE X: Parameters of the coefficients  $\tilde{C}_i(q)$  of the response function  $R_T^{VV}$  in the interpolations given by Eq. (C1), or Eq. (C2) for the ones labeled with a star symbol \*.

|                    | $a_0$    | $a_1$    | $a_2$    | $a_3$    | $a_4$    | $a_5$    | $a_6$    | $a_7$    | $a_8$   |
|--------------------|----------|----------|----------|----------|----------|----------|----------|----------|---------|
| $\tilde{C}_{1,V1}$ | -19.6664 | 174.729  | -504.898 | 878.162  | -695.892 | 230.403  | 0.0      | 0.0      | 0.0     |
| $\tilde{C}_{1,V2}$ | 0.0      | 253.264  | -2441.02 | 9243.9   | -14669.3 | 5825.93  | 10974.9  | -13547.1 | 4446.27 |
| $\tilde{C}_{2,V}$  | 464.634  | -1606.42 | 3069.48  | -2681.38 | 991.981  | 0.0      | 0.0      | 0.0      | 0.0     |
| $\tilde{C}_{3,V}$  | 0.0      | 10.3393  | 0.0      | 2.04851  | 0.0      | 0.0      | 0.0      | 0.0      | 0.0     |
| $\tilde{C}_{4,V1}$ | 94.6881  | -1119.14 | 5033.78  | -11612.8 | 14309.6  | -8943.98 | 2231.48  | 0.0      | 0.0     |
| $\tilde{C}_{4,V2}$ | -32.638  | 281.151  | -1007.61 | 1735.12  | -1334.5  | 390.521  | 0.0      | 0.0      | 0.0     |
| $\tilde{C}_{5,V1}$ | 0.0      | -2.28139 | 4.09607  | -5.10766 | 0.0      | 0.0      | 0.0      | 0.0      | 0.0     |
| $\tilde{C}_{5,V2}$ | 0.0      | 0.0      | -4.75457 | 0.0      | 12.9405  | -9.69383 | 0.0      | 0.0      | 0.0     |
| $\tilde{C}_{6,V}$  | -8.6321  | 188.024  | -702.668 | 1404.74  | -1543.33 | 882.04   | -205.234 | 0.0      | 0.0     |

TABLE XI: Parameters of the coefficients  $\tilde{C}_i(q)$  of the response function  $R_T^{AA}$  in the polynomial interpolations given by Eq. (C1) or Eq. (C2) for the ones labeled with a star symbol \*.

|                        | $a_0$    | $a_1$    | $a_2$     | $a_3$      | $a_4$       | $a_5$       | $a_6$      |
|------------------------|----------|----------|-----------|------------|-------------|-------------|------------|
| $\tilde{C}_{1,A1}^*$   | 40.1435  | -6.64283 | 0.0       | 0.354216   | -0.0596866  | 0.00286741  | 0.0        |
| $\tilde{C}_{1,A2}^{*}$ | 70.1364  | -18.7631 | 0.0       | 1.64276    | -0.448886   | 0.0478086   | -0.0017799 |
| $\tilde{C}_{2,A}^*$    | -4.81568 | 8.57371  | -1.05139  | 0.0446577  | 0.0         | 0.0         | 0.0        |
| $\tilde{C}_{3,A}^*$    | -1.70277 | 4.96453  | -0.275884 | 0.0        | 0.0         | 0.0         | 0.0        |
| $\tilde{C}_{4,A1}^*$   | -7.1971  | 8.61063  | -2.84088  | 0.399384   | -0.0192562  | 0.0         | 0.0        |
| $\tilde{C}_{4,A2}^{*}$ | 2.41265  | 1.1986   | -0.572642 | 0.0682446  | -0.00286093 | 0.0         | 0.0        |
| $\tilde{C}_{5,A1}^{*}$ | 3.60383  | -7.63457 | 3.56018   | -0.757029  | 0.0746929   | -0.00277361 | 0.0        |
| $\tilde{C}_{5,A2}^{*}$ | 0.564127 | -2.1691  | 0.636593  | -0.0652588 | 0.00261604  | 0.0         | 0.0        |
| $\tilde{C}_{6,A}^*$    | -6.78958 | 6.19498  | -0.386024 | 0.0        | 0.0         | 0.0         | 0.0        |

TABLE XII: Parameters of the coefficients  $\tilde{C}_i(q)$  of the response function  $R_{CC}^{VV}$  in the polynomial interpolations given by Eq. (C1), or Eq. (C2) for the ones labeled with a star symbol \*.

|                    | $a_0$      | $a_1$     | $a_2$    | $a_3$    | $a_4$    | $a_5$    | $a_6$    | $a_7$    | $a_8$   |
|--------------------|------------|-----------|----------|----------|----------|----------|----------|----------|---------|
| $\tilde{C}_{1,V1}$ | 5.86212    | -159.987  | 1683.15  | -9120.25 | 28225.1  | -51256.7 | 53538.9  | -29301.5 | 6584.11 |
| $\tilde{C}_{1,V2}$ | 0.0        | 10.2676   | -141.292 | 839.978  | -2670.46 | 4936.0   | -5039.63 | 2519.75  | -504.43 |
| $\tilde{C}_{2,V}$  | 13.7234    | -61.873   | 132.704  | -119.937 | 39.5931  | 0.0      | 0.0      | 0.0      | 0.0     |
| $\tilde{C}_{3,V}$  | -0.0686547 | 0.0       | 8.18253  | -2.41841 | 0.0      | 0.0      | 0.0      | 0.0      | 0.0     |
| $\tilde{C}_{4,V1}$ | 1.75335    | -23.1728  | 127.716  | -386.742 | 628.412  | -421.798 | 107.647  | 0.0      | 0.0     |
| $\tilde{C}_{4,V2}$ | 0.0        | -4.25877  | 36.7999  | -123.11  | 166.971  | -60.689  | 0.0      | 0.0      | 0.0     |
| $\tilde{C}_{5,V1}$ | 0.0        | -1.50012  | 8.60699  | -14.8142 | 0.0      | 0.0      | 0.0      | 0.0      | 0.0     |
| $\tilde{C}_{5,V2}$ | 0.0        | 0.542587  | -6.74484 | 22.0466  | -29.4463 | 6.74147  | 0.0      | 0.0      | 0.0     |
| $\tilde{C}_{6,V}$  | 0.0        | -0.288279 | 5.91647  | 0.0      | -10.6428 | 9.91934  | -2.86346 | 0.0      | 0.0     |

TABLE XIII: Parameters of the coefficients  $\tilde{C}_i(q)$  of the response function  $R_{CC}^{AA}$  in the polynomial interpolations given by Eq. (C1), or Eq. (C2) for the ones labeled with a star symbol \*.

|                        | $a_0$     | $a_1$     | $a_2$     | $a_3$     | $a_4$    | $a_5$    | $a_6$    |
|------------------------|-----------|-----------|-----------|-----------|----------|----------|----------|
| $\tilde{C}_{1,A1}$     | 1.00967   | -13.0344  | 73.0221   | 0.0       | -198.704 | 259.352  | 0.0      |
| $\tilde{C}_{1,A2}$     | 3.83926   | -62.2338  | 400.672   | -1071.58  | 1612.63  | -1160.11 | 288.513  |
| $\tilde{C}_{2,A1}^{*}$ | -39.489   | 44.8644   | 1.70487   | -0.355919 | 0.0      | 0.0      | 0.0      |
| $\tilde{C}_{2,A2}^{*}$ | -2.17605  | 4.26239   | -0.589857 | 0.0284662 | 0.0      | 0.0      | 0.0      |
| $\tilde{C}_{3,A}$      | 0.491785  | -1.6485   | 4.50652   | -5.29804  | 1.47136  | 0.0      | 0.0      |
| $\tilde{C}_{4,A1}$     | 0.0       | -39.1279  | 69.8619   | 155.687   | 0.0      | 0.0      | 0.0      |
| $\tilde{C}_{4,A2}$     | -237.745  | 3006.35   | -14949.7  | 36613.0   | -47206.4 | 30846.5  | -8019.86 |
| $\tilde{C}_{5,A1}$     | 0.0888813 | -0.283259 | -1.87097  | 7.84059   | 0.0      | -5.55097 | 0.0      |
| $\tilde{C}_{5,A2}$     | -0.408277 | 5.44882   | -22.9732  | 37.91     | -20.0388 | 0.0      | 0.0      |
| $\tilde{C}_{6,A}$      | 1.04713   | -8.02409  | 14.0568   | -12.9651  | 3.55436  | 0.0      | 0.0      |

TABLE XIV: Parameters of the coefficients  $\tilde{C}_i(q)$  of the response function  $R_{CL}^{AA}$  in the polynomial interpolations given by Eq. (C1), or Eq. (C2) for the ones labeled with a star symbol \*.

|                        | $a_0$    | $a_1$    | $a_2$    | $a_3$      | $a_4$    | $a_5$     | $a_6$    |
|------------------------|----------|----------|----------|------------|----------|-----------|----------|
| $\tilde{C}_{1,A1}$     | 0.0      | -5.53339 | -53.5517 | 0.0        | 177.554  | -239.114  | 0.0      |
| $\tilde{C}_{1,A2}$     | -9.61627 | 139.949  | -899.062 | 2402.54    | -3417.33 | 2375.71   | -613.648 |
| $\tilde{C}_{2,A1}^*$   | 0.0      | 11.7941  | -25.2288 | 6.74752    | -0.71334 | 0.0274023 | 0.0      |
| $\tilde{C}_{2,A2}^{*}$ | 2.15609  | -4.27799 | 0.628945 | -0.0298366 | 0.0      | 0.0       | 0.0      |
| $\tilde{C}_{3,A}$      | 0.636771 | -7.06185 | 17.1626  | -16.5615   | 6.28956  | 0.0       | 0.0      |
| $\tilde{C}_{4,A1}$     | 0.0      | 56.6646  | -111.747 | -126.814   | 0.0      | 0.0       | 0.0      |
| $\tilde{C}_{4,A2}$     | 136.9    | -1630.92 | 7986.45  | -19326.8   | 24651.6  | -16013.6  | 4146.06  |
| $\tilde{C}_{5,A1}$     | 0.0      | 1.19682  | -1.25693 | -2.63388   | 0.0      | 3.99421   | 0.0      |
| $\tilde{C}_{5,A2}$     | 0.325959 | -3.9354  | 18.934   | -32.2136   | 18.3759  | 0.0       | 0.0      |
| $\tilde{C}_{6,A}$      | -1.6945  | 10.4321  | -24.2097 | 21.6826    | -5.45423 | 0.0       | 0.0      |

TABLE XV: Parameters of the coefficients  $\tilde{C}_i(q)$  of the response function  $R_{LL}^{AA}$  in the polynomial interpolations given by Eq. (C1), or Eq. (C2) for the ones labeled with a star symbol \*.

|                        | $a_0$    | $a_1$    | $a_2$     | $a_3$     | $a_4$    | $a_5$    | $a_6$    | $a_7$   | $a_8$   |
|------------------------|----------|----------|-----------|-----------|----------|----------|----------|---------|---------|
| $\tilde{C}_{1,A1}$     | 6.14051  | 16.8939  | 26.5549   | 0.0       | -131.934 | 203.693  | 0.0      | 0.0     | 0.0     |
| $\tilde{C}_{1,A2}$     | 141.573  | -2569.7  | 19929.8   | -81032.4  | 193118   | -278723  | 239909   | -113349 | 22609.3 |
| $\tilde{C}_{2,A1}^{*}$ | -12.4591 | 12.5106  | 6.0512    | -0.490028 | 0.0      | 0.0      | 0.0      | 0.0     | 0.0     |
| $\tilde{C}_{2,A2}^{*}$ | -2.2448  | 4.431    | -0.710191 | 0.0341804 | 0.0      | 0.0      | 0.0      | 0.0     | 0.0     |
| $\tilde{C}_{3,A}$      | 13.7017  | -45.4469 | 66.7382   | -45.3372  | 10.9484  | 0.0      | 0.0      | 0.0     | 0.0     |
| $\tilde{C}_{4,A1}$     | 0.0      | -34.6322 | 55.3018   | 156.919   | 0.0      | 0.0      | 0.0      | 0.0     | 0.0     |
| $\tilde{C}_{4,A2}$     | -204.783 | 2442.11  | -11760.5  | 28204.8   | -35811.5 | 23149.8  | -5969.69 | 0.0     | 0.0     |
| $\tilde{C}_{5,A1}$     | -1.63891 | 4.02606  | -6.87094  | 5.50556   | 0.0      | -4.39721 | 0.0      | 0.0     | 0.0     |
| $\tilde{C}_{5,A2}$     | 3.52402  | -29.492  | 67.8688   | -60.0326  | 14.9714  | 0.0      | 0.0      | 0.0     | 0.0     |
| $\tilde{C}_{6,A}$      | 6.74744  | -43.2203 | 113.243   | -117.526  | 40.5894  | 0.0      | 0.0      | 0.0     | 0.0     |

TABLE XVI: Parameters of the coefficients  $\tilde{C}_i(q)$  of the response function  $R_{T'}^{VA}$  in the polynomial interpolations given by Eq. (C1), or Eq. (C2) for the ones labeled with a star symbol \*.

|                       | $a_0$     | $a_1$    | $a_2$    | $a_3$    | $a_4$     | $a_5$      | $a_6$       | $a_7$    | $a_8$    |
|-----------------------|-----------|----------|----------|----------|-----------|------------|-------------|----------|----------|
| $\tilde{C}_{1,VA1}$   | -12.5654  | 271.856  | -1772.34 | 7170.88  | -16850.5  | 23866.6    | -20160.5    | 9354.45  | -1834.88 |
| $\tilde{C}_{1,VA2}$   | 25.7693   | -401.628 | 3111.18  | -11803.4 | 27278.8   | -38962.8   | 33541.9     | -15937.6 | 3209.45  |
| $\tilde{C}_{2,VA}$    | 0.981663  | 516.73   | -2461.18 | 5506.71  | -6578.11  | 4042.59    | -1002.31    | 0.0      | 0.0      |
| $\tilde{C}_{3,VA}$    | -0.698901 | 70.138   | -272.492 | 456.781  | -355.974  | 105.235    | 0.0         | 0.0      | 0.0      |
| $\tilde{C}_{4,VA1}$ * | -12.6139  | 27.5451  | -27.9095 | 15.1272  | -3.53758  | 0.346934   | -0.0120447  | 0.0      | 0.0      |
| $\tilde{C}_{4,VA2}$ * | -21.627   | 21.438   | -11.7492 | 0.0      | 0.549239  | -0.0443672 | 0.0         | 0.0      | 0.0      |
| $\tilde{C}_{5,VA1}$   | -0.239117 | 0.0      | -6.79621 | 17.8376  | -15.5393  | 4.77589    | 0.0         | 0.0      | 0.0      |
| $\tilde{C}_{5,VA2}$   | 0.570313  | -3.93619 | 0.0      | 12.945   | -14.1847  | 4.9816     | 0.0         | 0.0      | 0.0      |
| $\tilde{C}_{6,VA}$ *  | -3.54219  | 8.09376  | -6.67611 | 2.807    | -0.500736 | 0.035343   | -0.00084636 | 61 0.0   | 0.0      |
| $\tilde{C}_{6,AV}$ *  | -0.47772  | 0.0      | 6.24771  | -3.31642 | 0.616557  | -0.0426815 | 0.00095328  | 33 0.0   | 0.0      |

- [1] H. Gallagher, G. Garvey and G. P. Zeller, Ann. Rev. Nucl. Part. Sci. 61, 355-378 (2011).
- [2] J. G. Morfin, J. Nieves and J. T. Sobczyk, Adv. High Energy Phys. 2012, 934597 (2012).
- [3] J. A. Formaggio and G. P. Zeller, Rev. Mod. Phys. 84, 1307-1341 (2012).
- [4] L. Alvarez-Ruso, Y. Hayato, J. Nieves, New J. Phys. 16 (2014) 075015.
- [5] U. Mosel, Ann. Rev. Nuc. Part. Sci. 66 (2016), 171.
- [6] A. M. Ankowski, C. Mariani, J. Phys. G44 (2017) 054001.
- [7] O. Benhar, P. Huber, C. Mariani, D. Meloni, Phys. Rep. 700 (2017) 1.
- [8] T. Katori and M. Martini, J. Phys. G 45 (2018) no.1, 013001.
- [9] J. E. Amaro, M. B. Barbaro, J. A. Caballero, R. González-Jiménez, G. D. Megias and I. Ruiz Simo, J. Phys. G 47, no.12, 124001 (2020).
- [10] V Lyubushkin et al. (NOMAD Collaboration), Eur. Phys. J. C 63 (2009), 355.
- [11] A. Aguilar-Arevalo et al. (MiniBooNE Collaboration), Phys. Rev. D 81, 092005 (2010).
- [12] A. Aguilar-Arevalo et al. (MiniBooNE Collaboration), Phys. Rev. D 88, 032001 (2013).
- [13] G.A. Fiorentini et al. (MINERvA Collaboration) Phys. Rev. Lett. 111, 022502 (2013).
- [14] K. Abe *et al.*, (T2K Collaboration), Phys. Rev. D 87, 092003 (2013).
- [15] K. Abe et al., (T2K Collaboration), Phys. Rev. D93 (2016) 112012.
- [16] K. Abe et al. (T2K Collaboration), Phys. Rev. D 97 (2018), 012001.
- [17] M. Martini, M. Ericson, G. Chanfray, J. Marteau, Phys.Rev. C80 (2009) 065501.
- [18] J. Nieves, I. Ruiz Simo, M.J. Vicente Vacas, Phys.Rev. C83 (2011) 045501.
- [19] K. Gallmeister, U. Mosel and J. Weil, Phys. Rev. C 94, no. 3, 035502 (2016).
- [20] G.D Megias, J. E. Amaro, M. B. Barbaro, J. A. Caballero, T. W. Donnelly and I. Ruiz Simo, Phys. Rev. D 94 (2016), 093004.
- [21] G. D. Megias, M. V. Ivanov, R. Gonzalez-Jimenez, M. B. Barbaro, J. A. Caballero, T. W. Donnelly and J. M. Udias, Phys. Rev. D 89, no. 9, 093002 (2014) Erratum: [Phys. Rev. D 91, no. 3, 039903 (2015)]
- [22] A. M. Ankowski, Phys. Rev. D 92, no. 1, 013007 (2015).
- [23] R. Gran, J. Nieves, F. Sanchez and M. J. Vicente Vacas, Phys. Rev. D 88, no. 11, 113007 (2013).
- [24] V. Pandey, N. Jachowicz, M. Martini, R. Gonzalez-Jimenez, J. Ryckebusch, T. Van Cuyck and N. Van Dessel, Phys. Rev. C 94, no. 5, 054609 (2016)
- [25] M. Martini, N. Jachowicz, M. Ericson, V. Pandey, T. Van Cuyck and N. Van Dessel, Phys. Rev. C 94, no. 1, 015501 (2016).
- [26] A. Lovato, S. Gandolfi, J. Carlson, Steven C. Pieper, R. Schiavilla, Phys.Rev.Lett. 117 (2016) 082501.
- [27] V. Pandey, N. Jachowicz, T. Van Cuyck, J. Ryckebusch and M. Martini, Phys. Rev. C 92, no. 2, 024606 (2015).
- [28] A. M. Ankowski, O. Benhar, M. Sakuda, Phys. Rev. D 91, 033005 (2015).
- [29] N. Rocco, A. Lovato, O. Benhar, Phys.Rev.Lett. 116 (2016) 192501.
- [30] J. E. Amaro, M. B. Barbaro, J. A. Caballero, T. W. Donnelly and A. Molinari, Phys. Rept. 368, 317 (2002).
- [31] J. E. Amaro, M. B. Barbaro, J. A. Caballero, T. W. Donnelly and C. Maieron, Phys. Rev. C 71, 065501 (2005).
- [32] J. A. Caballero, J. E. Amaro, M. B. Barbaro, T. W. Donnelly and J. M. Udias, Phys. Lett. B 653, 366 (2007).
- [33] J. M. Udias, J. A. Caballero, E. Moya de Guerra, J. E. Amaro and T. W. Donnelly, Phys. Rev. Lett. 83, 5451 (1999).
- [34] A. Bodek, M.E. Christy, and B. Coopersmith, Eur. Phys. Jou. C 74, 3091 (2014).
- [35] J. E. Sobczyk, Phys. Rev. C 96, no.4, 045501 (2017).
- [36] M. Martini, M. Ericson, G. Chanfray, and J. Marteau, Phys. Rev. C81, 045502 (2010), 1002.4538
- [37] J. E. Amaro, M. B. Barbaro, J. A. Caballero, T. W. Donnelly and C. F. Williamson, Phys. Lett. B 696, 151-155 (2011)
- [38] J. E. Amaro, M. B. Barbaro, J. A. Caballero and T. W. Donnelly, Phys. Rev. Lett. 108, 152501 (2012)

- [39] J. Nieves, I. Ruiz Simo, and M. J. Vicente Vacas, Phys. Lett. B707, 72 (2012), 1106.5374.
- [40] J. Nieves, I. Ruiz Simo, and M. J. Vicente Vacas, Phys. Lett. B721, 90 (2013), 1302.0703.
- [41] I. Ruiz Simo, J. E. Amaro, M. B. Barbaro, J. A. Caballero, G. D. Megias and T. W. Donnelly, Phys. Lett. B 770, 193-199 (2017)
- [42] I. Ruiz Simo, J. E. Amaro, M. B. Barbaro, J. A. Caballero, G. D. Megias and T. W. Donnelly, Annals Phys. 388, 323-349 (2018)
- [43] J. E. Sobczyk, J. Nieves and F. Sánchez, Phys. Rev. C 102, no.2, 024601 (2020)
- [44] S. Dolan, G. D. Megias and S. Bolognesi, Phys. Rev. D 101, no.3, 033003 (2020)
- [45] O. Lalakulich, K. Gallmeister and U. Mosel, Phys. Rev. C 86, no.1, 014614 (2012) [erratum: Phys. Rev. C 90, no.2, 029902 (2014)]
- [46] G. D. Megias, T. W. Donnelly, O. Moreno, C. F. Williamson, J. A. Caballero, R. González-Jiménez, A. De Pace, M. B. Barbaro, W. M. Alberico, M. Nardi, and J.E. Amaro, Phys. Rev. D 91, 073004 (2015).
- [47] C.F. von Weizsäcker, Zur theorie der kernmassen. Z. Phys.A Hadrons Nuclei96, 431–458 (1935).
- [48] J. E. Amaro, E. Ruiz Arriola and I. Ruiz Simo, Phys. Rev. C 92, no. 5, 054607 (2015).
- [49] J. E. Amaro and E. Ruiz Arriola, I. Ruiz Simo, Phys. Rev. D 95, 076009 (2017).
- [50] V. L. Martinez-Consentino, I. Ruiz Simo, J. E. Amaro and E. Ruiz Arriola, Phys. Rev. C 96, no. 6, 064612 (2017).
- [51] I. Ruiz Simo, V. L. Martinez-Consentino, J. E. Amaro and E. Ruiz Arriola, Phys. Rev. D 97, 116006 (2018).
- [52] J. E. Amaro, V. L. Martinez-Consentino, E. Ruiz Arriola and I. Ruiz Simo, Phys. Rev. C 98, no.2, 024627 (2018)
- [53] V. L. Martinez-Consentino, I. R. Simo and J. E. Amaro, Phys. Rev. C 104, 025501 (2021).
- [54] R. Rosenfelder, Ann. Phys. (N.Y.) 128, 188 (1980).
- [55] B.D. Serot, and J.D. Walecka, Adv. Nucl. Phys. 16 (1986) 1.
- [56] K. Wehrberger, Phys. Rep. 225 (1993) 273.
- [57] M.B. Barbaro, R. Cenni, A. De Pace, T.W. Donnelly, A. Molinari, Nucl. Phys. A 643 (1998) 137.
- [58] I. Ruiz Simo, C. Albertus, J. E. Amaro, M. B. Barbaro, J. A. Caballero and T. W. Donnelly, Phys. Rev. D 90, 033012 (2014)
- [59] E. Hernandez, J. Nieves and M. Valverde, Phys. Rev. D 76, 033005 (2007)
- [60] J. E. Amaro, C. Maieron, M. B. Barbaro, J. A. Caballero and T. W. Donnelly, Phys. Rev. C 82, 044601 (2010)
- [61] T. Van Cuyck, N. Jachowicz, R. González-Jiménez, M. Martini, V. Pandey, J. Ryckebusch and N. Van Dessel, Phys. Rev. C 94, no.2, 024611 (2016)
- [62] B. Sommer, Nucl. Phys A 308 (1978) 263.
- [63] W. Alberico, M. Ericson, and A. Molinari, Ann. Phys. (N.Y.) 154 (1984) 356.
- [64] S. Galster, H. Klein, J. Moritz, K. H. Schmidt, D. Wegener and J. Bleckwenn, Nucl. Phys. B 32, 221-237 (1971)
- [65] M. J. Dekker, P. J. Brussaard, and J. A. Tjon Phys. Rev. C 49 (1994) 2650
- [66] I. Ruiz Simo, J. E. Amaro, M. B. Barbaro, A. De Pace, J. A. Caballero and T. W. Donnelly, J.Phys. G44 (2017) no.6, 065105.
- [67] I. Ruiz Simo, C. Albertus, J. E. Amaro, M. B. Barbaro, J. A. Caballero and T. W. Donnelly, Phys. Rev. D 90, 053010 (2014)
- [68] Proteus scientific computing cloud, https://proteus.ugr.es/en/proteus-eng/
- [69] O. Benhar, D. Day and I. Sick, arXiv:nucl-ex/0603032.
- [70] O. Benhar, D. Day, and I. Sick, http://faculty.virginia.edu/qes-archive/
- [71] O. Benhar, D. Day, and I. Sick, Rev Mod Phys. 80 (2008) 189.
- [72] H. C. Kim, S. Schramm and C. J. Horowitz, Phys. Rev. C 53, 2468-2473 (1996)