Light meson decays at BESIII

Xiao Lin Kang^{1*} on behalf of BESIII Collaboration

1 China University of GeoSciences, 388 Lumo Rd, Wuhan, P. R. China * kangxiaolin@cug.edu.cn

November 19, 2021

⊘ ISMD2021

50th International Symposium on Multiparticle Dynamics
(ISMD2021)
12-16 July 2021

doi:10.21468/SciPostPhysProc.?

Abstract

The world's largest sample of J/ψ events accumulated at the BESIII dector offers a unique opportunity to investigate η and η' physics via two body J/ψ radiative or hadronic decays. In recent years the BESIII experiment has made significant progresses in η/η' decays. A selection of recent highlights in light meson spectroscopy at BESIII are reviewed in this report, including the observation of $\eta' \to \pi^+\pi^-\mu^+\mu^-$, the study of $\eta' \to \pi^+\pi^-e^+e^-$. and search for CP-violation in this decay, search for the rare decays of $\eta' \to 4\pi^0$ and $\eta' \to \gamma\gamma\eta$, as well as the precision measurement of the branching fraction of η' decays.

1 Introduction

Because of the special role in understanding low energy quantum chromodynamics (QCD), η and η' mesons attract considerable theoretical and experimental attention. As a mixture of the lowest pseudoscale singlet and octet, η/η' have inspired a wide variety of physics issues, e.g., $\eta-\eta'$ mixing, the light quark masses, the fundamental discrete symmetries, as well as physics beyond the standard model (SM). In addition, η/η' decays offer unique opportunities to investigate decay dynamics and test different chiral perturbation theory (ChPT) and the vector meson dominance (VMD) models. Moreover, it is also possible to search for new phenomena in rare or forbidden η/η' decays.

The BESIII detector [1] is operated at BEPCII, an e^+e^- collider running at a center of mass energy of 2 – 4.9 GeV. BESIII experiment accumulated 1.31 billion J/ψ events in the years 2009 and 2012. The results reported in this proceeding are based on this data sample. In 2018 and 2019, BESIII continue collected data at J/ψ events, makes the number of J/ψ increased to 10 billion in total. Copious η and η' mesons are produced via the radiative and hadronic decays of J/ψ . Considering the radiative decays of J/ψ , $J/\psi \to \gamma \eta/\eta'$, the total J/ψ sample corresponds to $1.1 \times 10^7 \, \eta$ mesons and $5.2 \times 10^7 \, \eta'$ mesons, respectively, which allow to analysis specific decays with the unprecedented statistics and to search for rare and forbidden decays.

2 Observation of $\eta' \rightarrow \pi^+ \pi^- \mu^+ \mu^-$

The decays $\eta' \to \pi^+ \pi^- l^+ l^-$ (with l=e or μ) are expected to have similar structure as $\eta' \to \pi^+ \pi^- \gamma$ with the radiative γ replaced with an offshell one and decays into a lepton pair [2]. These decays may involve the box anomaly contribution and have been investigated theoretically with different models, including the effective meson theory, the chiral unitary approach, and the hidden gauge model, $et\ al$. Due to the lower phase space of $\eta' \to \pi^+ \pi^- \mu^+ \mu^-$, the branching fraction is predicted in the range of $(1.5-2.5)\times 10^{-5}$ [3–5], which are about 2 orders of magnitude lower than those for $\eta' \to \pi^+ \pi^- e^+ e^-$.

BESIII has performed a search for this decay with a data sample of 225 million J/ψ events and set the upper limit $\mathcal{B}(\eta'\to\pi^+\pi^-\mu^+\mu^-)<2.9\times10^{-5}$ [6] at 90% confidence level (CL), which is the most stringent result to data. Using a sample of $1.31\times10^9~J/\psi$ events, BESIII updated this analysis [7] recently via the process $J/\psi\to\gamma\eta'$. Clear η' signal with a significance of 8σ is observed for the first time in the invariant mass of $\pi^+\pi^-\mu^+\mu^-$, as the right peak in Fig. 1 shown. A global fit to the $\pi^+\pi^-\mu^+\mu^-$ mass spectrum yields 53 ± 9 signal events. The corresponding branching fraction is determined to be $(1.97\pm0.33\pm0.19)\times10^{-5}$, where the first uncertainty is statistical and the second systematical. The result is in good agreement with theoretical predictions.

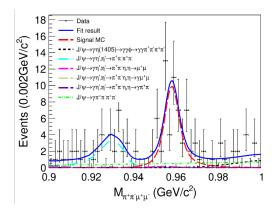


Figure 1: The $\pi^+\pi^-\mu^+\mu^-$ invariant mass spectrum around the η' mass. The dots with error bars represent the data, the red line is signal MC, and the blue line is the total fit result. The other dotted lines represent different backgrounds. The plot is reproduced from Ref [7] under the Creative Commons Attribution 4.0 International license.

3 The study of $\eta' \rightarrow \pi^+ \pi^- e^+ e^-$

As described in Sec. 2, this process is expected to proceed through an intermediate virtual photon $\eta' \to \pi^+\pi^-\gamma^* \to \pi^+\pi^-e^+e^-$. By comparing the precision measurement of the branching ratio of $\eta' \to \pi^+\pi^-e^+e^-$ with the predictions from different theoretical approaches, such as VMD and ChPT models, it is possible to probe the electromagnetic structure of η' meson.

In 2013, BESIII studied this decay with a data sample of 225 million J/ψ events and the branching fraction is determined to be $(2.11 \pm 0.12(stat) \pm 0.14(syst)) \times 10^{-3}$ [6]. Using a data sample of 1.31 billion J/ψ events, BESIII updated this analysis recently [8] via the pro-

cess $J/\psi \to \gamma \eta'$. Clean η' signal is observed in the invariant mass of $\pi^+\pi^-e^+e^-$, as shown in the left panel of Fig. 2. The background contamination ratio is around 2%, mainly from $\eta' \to \pi^+\pi^-\gamma$. A global fit to the $\pi^+\pi^-e^+e^-$ mass spectrum yields 2584 ± 52 signal events, corresponds to $\mathcal{B}(\eta' \to \pi^+\pi^-e^+e^-) = (2.42 \pm 0.05(stat) \pm 0.08(syst)) \times 10^{-3}$. The statistical uncertainty has been improved by a factor of two compared to the previous BESIII result, which is superseded by this result. Reference [5] predicts the branching fraction based on two different VMD models, $(2.17 \pm 0.21) \times 10^{-3}$ from the hidden gauge model and $(2.27 \pm 0.13) \times 10^{-3}$ from modified VMD model, respetively. While the unitary chiral perturbation theory approach yields a branching fraction of $(2.13^{+0.17}_{-0.31}) \times 10^{-3}$ [4]. Our result is consistent with all three predictions, and about one standard deviation higher than each of them.

In addition, a possible CP-violating mechanism [9] has been proposed for this decay, which is beyond the most widely studied flavor changing neutral process. The decay can be proceed via the parity-conserving magnetic amplitudes and the parity-violating electric amplitudes. CP-violation effect could be induced from the interference among the two amplitudes and tested by an asymmetry in the angle ϕ between the pions and electrons decay planes in the η' rest frame, defined as

$$A_{\phi} = \frac{N(\sin 2\phi > 0) - N(\sin 2\phi < 0)}{N(\sin 2\phi > 0) + N(\sin 2\phi < 0)},\tag{1}$$

where N(x) is the acceptance-corrected number of events in the corresponding angular region. The decay plane asymmetry A_{ϕ} has been evaluated for the events in the signal region after background subtraction. The obtained value is $A_{\phi} = (2.9 \pm 3.7_{stat} \pm 1.1_{syst})\%$, which is extracted for the first time and consistent with 0 within uncertainties. The distribution of the $\sin 2\phi$ variable is shown in the right panel of Fig 2.

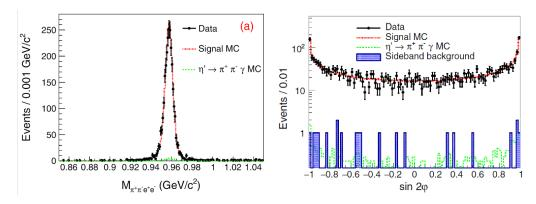


Figure 2: The $\pi^+\pi^-e^+e^-$ invariant mass spectrum around η' mass (left) and the $\sin 2\phi$ distribution in the signal region (right). The dots with error bars are data, the red histograms are signal MC, the green histograms are backgrounds from $\eta' \to \pi^+\pi^-\gamma$, and the blue histogram in right panel is background from η' sidebands. The plot is reproduced from Ref [8] under the Creative Commons Attribution 4.0 International license.

4 The rare decay of $\eta' \rightarrow \pi^0 \pi^0 \pi^0 \pi^0$

In theory the decay $\eta' \to \pi^0 \pi^0 \pi^0 \pi^0 \pi^0$ is highly suppressed because of the *S*-wave *CP*-violation. In the effective chiral Lagrangian approach, the *S*-wave in $\eta' \to \pi^0 \pi^0 \pi^0 \pi^0$ is induced by the

so-called θ -term in the QCD Lagrangian to account for the solution of the strong-CP problem, with an expected branching ratio at the level of 10^{-23} [10,11]. While higher-order contributions involving a D-wave pion-pion charge-exchange rescattering loop provide a CP-conserving route, and the branching ratio is calculated around $\sim 4 \times 10^{-8}$ [12]. An alternative mechanism through two f_2 tensor mesons is found to be completely negligible in comparison [12]. However, due to the lack of knowledge at such a high order in the chiral expansion and the use of a model to make an estimation, the theoretical prediction is not strinctly based on the effective field theory. A search for the decay $\eta' \to \pi^0 \pi^0 \pi^0 \pi^0$ is useful to check the reliability. The most stringent upper limit 3.2×10^{-4} at 90% CL was from the GAMS- 4π Collaboration [13].

Using a data sample of $1.31 \times 10^9 \ J/\psi$ events, BESIII Collaboration performed the search for the rare decay $\eta' \to 4\pi^0$ via $J/\psi \to \gamma \eta'$ [14]. No significant η' signal is observed in the $4\pi^0$ invariant mass spectrum, shown in Fig. 3. With a Bayesian approach, the upper limit on the branching fraction is determined to be $\mathcal{B}(\eta' \to 4\pi^0) < 4.94 \times 10^{-5}$ at 90% CL, which is a factor of 6 smaller than the previous experimental limit. The current limit is still far to reach the theoretical predication with a level of 10^{-8} . Further studies of η' rare decays are still necessary to test the ChPT and VMD model and look for the CP-violation (S-wave) $\eta' \to 4\pi^0$ decay.

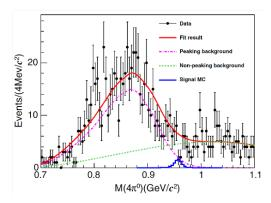


Figure 3: The $\pi^0\pi^0\pi^0\pi^0$ invariant mass spectrum in data (black dots with error bars), together with the total fit result (red line) and the contributions from different backgrounds (green and pink lines). The expected shape of the signal contribution is also shown as the blue histogram with arbitrary normalization. The plot is reproduced from Ref [14] under the Creative Commons Attribution 4.0 International license.

5 Search for the rare decay of $\eta' \rightarrow \gamma \gamma \eta$

Within the frameworks of the linear σ model and VMD model, the branching fractions of $\eta' \to \gamma\gamma\pi^0$ and $\eta' \to \gamma\gamma\eta$ are predicted to be $2.91(21) \times 10^{-3}$ and $1.17(8) \times 10^{-4}$, respectively [15]. The branching fraction of $\eta' \to \gamma\gamma\pi^0$ was determined to be $(32.0 \pm 0.7 \pm 2.3) \times 10^{-4}$ [16] by BESIII experiment, while the $\eta' \to \gamma\gamma\eta$ decay has not been observed to date. The most stringent upper limit 8×10^{-4} at the 90% CL was from GAMS- 4π Collaboration [17].

Using a data sample of 1.31×10^9 J/ψ events, a search for the rare decay $\eta' \to \gamma \gamma \eta$ is performed by BESIII experiment via $J/\psi \to \gamma \eta'$ [18]. A global fit to the $\gamma \gamma \eta$ invariant mass spectrum yields 24.9 ± 10.3 $\eta' \to \gamma \gamma \eta$ events, with a statistical significance of 2.6σ , and the branching fraction is calculated to be $(8.25 \pm 3.41 \pm 0.72) \times 10^{-5}$, which need to be confirmed with higher

statistics. Here the first error is statistical and the second systematical. An upper limit of the branching fraction is also set as 1.3×10^{-4} at 90% CL, which is consistent with a recent theoretical prediction of 2×10^{-4} [15] within the frame work of the linear σ model and the VMD model.

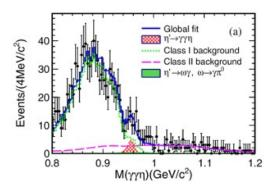


Figure 4: Results of the fit to $\gamma\gamma\eta$ invariant mass distribution. The black dots with error bars are data, and the others are backgrounds. The plot is reproduced from Ref [18] under the Creative Commons Attribution 4.0 International license.

6 Precision measurement of the branching fractions of η' decays

Due to the difficulty of tagging η' inclusive decays, the absolute branching fractions (BFs) of its decays have yet been measured. The exclusive BFs of the η' summarized by the Particle Data Group (PDG) [19] are all relative measurements. The absolute BF measurement of the five dominant decay modes are also essential in order to improve the precision of the BFs for seveal η' decays, which are obtained via normalization to the dominant η' decay modes.

Using a data sample of $1.31 \times 10^9 \ J/\psi$ events, the BESIII Collaboration develops an approach to measure the absolute BFs of the exclusive decays of the η' meson [21]. A model-independent measurement of the BF for $J/\psi \to \gamma \eta'$ is performed by analyzing events where the radiative photon converts into an e^+e^- pair. The BF of $J/\psi \to \gamma \eta'$ is determined to be $(5.27\pm0.03\pm0.05)\times10^{-3}$, which is in agreement with the world average value, with a significantly improved precision. After the η' inclusive measurement, η' decays to $\gamma \pi^+ \pi^-$, $\eta \pi^+ \pi^-$, $\eta \pi^0 \pi^0$, $\gamma \omega$, and $\gamma \gamma$ candidates are selected via $J/\psi \to \gamma \eta'$ with the radiative photon detected by the eclectromagnetic calorimeter. Together with the η' sample tagged by photon conversion, the absolute BFs of five dominant decays of the η' are determined and presented in Table 1, which is the first independent measurements. In addition, relative BFs for η' decays are also presented in Table 1, which are in agreement w.r.t. CLEO's result [20] within two standard deviation but with improved precision.

7 Conclusion

The BESIII collaboration has produced fruitful results related with light meson decays, including the studies of the decay dynamics, tests of discrete symmetries, searches for rare decays, and many other interesting results not covered in this proceeding. The BESIII experiment has accumulated 10 billion J/ψ events in total, which is a unique worldwide sample, allows to study the light

Table 1: Summary of the measured BFs for η' decays.

	$\mathcal{B}(\eta' \to X)(\%)$		$\beta/\mathcal{B}(\eta'\to\eta\pi^+\pi^-)$	
Decay mode	BESIII [21]	PDG [19]	BESIII [21]	CLEO [20]
$\eta' \to \gamma \pi^+ \pi^-$	$29.90 \pm 0.03 \pm 0.55$	28.9 ± 0.5	$0.725 \pm 0.002 \pm 0.010$	$0.677 \pm 0.024 \pm 0.011$
$\eta' \to \eta \pi^+ \pi^-$	$41.24 \pm 0.08 \pm 1.24$	42.6 ± 0.7	-	-
$\eta' \to \eta \pi^0 \pi^0$	$21.36 \pm 0.10 \pm 0.92$	22.8 ± 0.8	$0.518 \pm 0.003 \pm 0.021$	$0.555 \pm 0.043 \pm 0.013$
$\eta' \rightarrow \gamma \omega$	$2.489 \pm 0.018 \pm 0.074$	2.62 ± 0.13	$0.0604 \pm 0.0005 \pm 0.0012$	$0.055 \pm 0.007 \pm 0.001$
$\eta' \to \gamma \gamma$	$2.331 \pm 0.012 \pm 0.035$	2.22 ± 0.08	$0.0565 \pm 0.0003 \pm 0.0015$	$0.053 \pm 0.004 \pm 0.001$

mesons with unprecedented statistics. Ongoing analyses will produce more precise results in the next years.

References

- [1] M. Ablikim et al. (BESIII Collaboration), Nucl. Instrum. Meth. A 614, 345 (2010).
- [2] E. Witten, Nucl. Phys. B 223, 422 (1983).
- [3] A. Faessler, C. Fuchs and M. I. Krivoruchenko, Phys. Rev. C 61, 035206 (2000).
- [4] B. Borasoy and R. Nissler, Eur. Phys. J. A 33, 95 (2007).
- [5] T. Petri, Other thesis (2010), 1010.2378.
- [6] M. Ablikim et al. (BESIII Collaboration), Phys. Rev. D 87(9), 092011 (2013).
- [7] M. Ablikim et al. (BESIII Collaboration), Phys. Rev. D 103(7), 072006 (2021).
- [8] M. Ablikim et al. (BESIII Collaboration), Phys. Rev. D 103(9), 092005 (2021).
- [9] D.-N. Gao, Mod. Phys. Lett. A 17, 1583 (2002).
- [10] A. Pich and E. de Rafael, Nucl. Phys. B **367**, 313 (1991).
- [11] K. Ottnad, B. Kubis, U. G. Meissner and F. K. Guo, Phys. Lett. B 687, 42 (2010).
- [12] F.-K. Guo, B. Kubis and A. Wirzba, Phys. Rev. D **85**, 014014 (2012).
- [13] S. V. Donskov et al. (GAMS- 4π Collaboration), Mod. Phys. Lett. A **29**(40), 1450213 (2014).
- [14] M. Ablikim et al. (BESIII Collaboration), Phys. Rev. D **101**(3), 032001 (2020).
- [15] R. Escribano, S. Gonzàlez-Solís, R. Jora and E. Royo, Phys. Rev. D **102**(3), 034026 (2020).
- [16] M. Ablikim et al. (BESIII Collaboration), Phys. Rev. D 96(1), 012005 (2017).
- [17] S. V. Donskov (GAMS- 4π Collaboration), Phys. Atom. Nucl. **78**(9), 1043 (2015).
- [18] M. Ablikim et al. (BESIII Collaboration), Phys. Rev. D **100**(5), 052015 (2019).
- [19] P. A. Zyla et al., Review of Particle Physics, PTEP **2020**(8), 083C01 (2020).

[20] T. K. Pedlar et al., Phys. Rev. D 79, 111101 (2009).

[21] M. Ablikim et al. (BESIII Collaboration), Phys. Rev. Lett. 122, 142002 (2019).