An Energy Balance Model for Rapidly and Synchronously Rotating Terrestrial Planets

JACOB HAQQ-MISRA¹ AND BENJAMIN P. C. HAYWORTH²

¹Blue Marble Space Institute of Science, Seattle, WA, USA ²Pennsylvania State University, University Park, PA, USA

Submitted to ApJ

ABSTRACT

This paper describes the Habitable Energy balance model for eXoplaneT ObseRvations (HEXTOR), which is a model for calculating latitudinal temperature profiles on Earth and other rapidly rotating planets. HEXTOR includes a lookup table method for calculating the outgoing infrared radiative flux and planetary albedo, which provides improvements over other approaches at parameterizing radiative transfer in an energy balance model. Validation cases are presented for present-day Earth and other Earth-sized planets with aquaplanet and land planet conditions from 0 to 45 degrees obliquity. A tidally locked coordinate system is also implemented in the energy balance model, which enables calculation of the horizontal temperature profile for planets in synchronous rotation around low mass stars. This coordinate transformed model is applied to cases for TRAPPIST-1e as defined by the TRAPPIST Habitable Atmosphere Intercomparison protocol, which demonstrates better agreement with general circulation models compared to the latitudinal energy balance model. Advances in applying energy balance models to exoplanets can be made by using general circulation models as a benchmark for tuning as well as by conducting intercomparisions between energy balance models with different physical parameterizations.

1. INTRODUCTION

Space-based and ground-based surveys continue to reveal that most stars in the galaxy host planets (e.g. Cassan et al. 2012; Dressing & Charbonneau 2015). Statistical analyses of these results have suggested that Earth-sized planets capable of sustaining surface liquid water—known as habitable planets—should also be prevalent in up to half of G-, K-, and M-dwarf systems (e.g. Dressing & Charbonneau 2015; Thompson et al. 2018; Hardegree-Ullman et al. 2019; Bryson 2020; Bryson et al. 2021). The detection of habitable Earth-sized exoplanets remains an ongoing priority for exoplanet science, with the goal of spectroscopically characterizing the atmospheres of such planets. This goal was emphasized in the 2020 Astrophysics Decadal Survey report (National Academies of Sciences, Engineering, and Medicine 2021), which recommended that NASA develop a ~6 meter infrared/optical/ultraviolet flagship mission "to search for biosignatures from a robust number of about ~25 habitable zone planets and to be a transformative facility for general astrophysics." Such a mission is not expected to launch until the 2040's, but the characterization of exoplanet atmospheres, and the search for remotely detectable biosignatures as evidence of life, will continue to advance through facilities such as TESS, JWST, PLATO, Extremely Large Telescopes (ELTs), and others.

Computational climate models provide theoretical constraints on exoplanet habitability and are an important tool in the preparation for and analysis of such observations. Simplified climate models have historically provided constraints on the circumstellar habitable zone for exoplanetary systems (e.g. Kasting et al. 1993; Kopparapu et al. 2013; Kopparapu et al. 2014), which describe the orbital limits where a terrestrial planet with a long-term carbon cycle (i.e., a carbonate-silicate cycle) could maintain liquid water on its surface. Numerous studies with more complex models have similarly been used to examine the plausible climates of known and theoretical exoplanetary systems, with the goal of understanding the limits of habitability in preparation for future observations (see e.g., Pierrehumbert 2010; Seager 2010; Catling & Kasting 2017; Perryman 2018). Climate models of varying complexity can be used and compared with one another to understand the physical processes that operate on other planets.

Energy balance models (EBMs) describe the changes in a planet's surface temperature based on the balance between incoming radiation from the host star and outgoing infrared radiation from the planet. Computational EBMs were first used by Budyko (1969) and Sellers (1969) to demonstrate that Earth's climate exhibits hysteresis between cold and warm states. Since these initial experiments, EBMs have been widely used for understanding Earth's present and past climate (see North & Kim (2017) for a review). The discovery of exoplanets has also motivated numerous EBM studies that explore plausible climates of other terrestrial and giant planets to aid in ongoing attempts at identifying habitable planets. This has included investigations of: the extent to which of rotation rate (Spiegel et al. 2008; Bahraminasr et al. 2020), obliquity (Williams & Kasting 1997; Spiegel et al. 2009; Armstrong et al. 2014; Rose et al. 2017; Bahraminasr et al. 2020; Palubski et al. 2020), eccentricity (Dressing et al. 2010; Palubski et al. 2020), and Milankovitch cycles (Spiegel et al. 2010; Haqq-Misra 2014; Forgan 2016; Deitrick et al. 2018a,b; Quarles et al. 2021) can affect habitability; the effects of varying surface albedo (Shields et al. 2013; Rushby et al. 2019; Bahraminasr et al. 2020) and surface pressure (Vladilo et al. 2013; Ramirez 2020; Bahraminasr et al. 2020) on climate; the role of mantle degassing and the carbonate-silicate cycle on climate evolution (Kadoya & Tajika 2014; Menou 2015; Kadoya & Tajika 2015; Haqq-Misra et al. 2016; Kadoya & Tajika 2016, 2019); the climate stability of synchronously rotating planets around low-mass stars (Kite et al. 2011; Checlair et al. 2017); the possibility of habitable exomoons (Forgan & Yotov 2014; Forgan & Dobos 2016); and plausible climate for planets in binary star systems (Forgan 2014, 2016; May & Rauscher 2016; Hagq-Misra et al. 2019; Okuva et al. 2019; Yadavalli et al. 2020; Quarles et al. 2021).

This paper describes the Habitable EBM for eXoplaneT ObseRvations (HEXTOR), which was originally developed by Williams & Kasting (1997) and has subsequently been updated for use in a range of studies for Earth (Haqq-Misra 2014), Mars (Fairén et al. 2012; Batalha et al. 2016; Hayworth et al. 2020), and exoplanets (Haqq-Misra et al. 2016, 2019). HEXTOR includes a newly improved lookup table method for calculating the outgoing infrared radiative flux and planetary albedo, which provides improvements over linear and polynomial representations that have been used in previous versions of the model. HEXTOR is able to reproduce the mean longitudinal temperature profile of present-day Earth and can be used to investigate the steady-state and temporal evolution of temperature for rapidly rotating terrestrial planets. HEXTOR also implements a tidally-locked coordinate system for planets in synchronous rotation around low mass stars (Fortney et al. 2010; Koll & Abbot 2015; Checlair et al. 2017). This provides a mechanism to represent the warm day side and cool night side of such planets. This tidally-locked coordinate system is applied to the four cases from the TRAPPIST Habitable Atmosphere Intercomparison (THAI), which was initially designed to compare benchmark climate states for TRAPPIST-1e between four general circulation models (GCMs). The comparison of tidally-locked EBM results with GCM results for the THAI cases highlights areas for synergy between one-dimensional and higher dimensional models.

2. PARAMETERIZING RADIATIVE TRANSFER

The energy balance equation for a terrestrial planet relates the change in surface temperature, dT/dt, as the difference between incident stellar energy, S, and outgoing infrared radiative flux, F_{IR} . This gives the zero-dimensional EBM equation,

$$C\frac{dT}{dt} = S\left(1 - \alpha\right) - F_{IR},\tag{1}$$

where α is the top of atmosphere planetary albedo and C is effective heat capacity per unit area. Eq. (1) describes the climate system as a single point, without any representation of meridional or zonal energy transport by atmospheric dynamics. The value of S can remain constant or can change with time to account for the effect of seasons or other orbital variations. Radiative transfer is included through the parameters F_{IR} and α , which can take various functional forms depending on the desired complexity and application.

A common simplifying assumption in EBMs is to assume a linear function for the outgoing infrared radiative flux, $F_{IR} = A + BT$, where A and B are constants (e.g. Budyko 1969; North et al. 1981; Haqq-Misra 2014). The value of α is usually either a constant value or a step function that depends on temperature to include different values for frozen and unfrozen surface. This linear assumption is computationally efficient and provides reasonable accuracy at small departures from Earth's present-day temperature. However, the linear approximation to F_{IR} tends to underestimate the outgoing infrared radiative flux at high temperatures and also only depends on T, with no explicit representation of greenhouse gas abundances such as the carbon dioxide partial pressure, pCO_2 (Fig. 1, top left).

One way to improve on a linear function for outgoing infrared radiative flux is to use polynomial parameterizations of F_{IR} . One-dimensional radiative-transfer models represent the atmosphere as a single point and calculate energy transfers through the atmospheric column. Such models have been widely used to calculate the inner and outer edges of the circumstellar habitable zone for the sun and stars of other spectral types, with the (Kasting et al. 1993) model being one of the primary models that defined this habitable zone. Williams & Kasting (1997) used the one-dimensional radiative-convective climate model of Kasting (1991) and Kasting et al. (1993) to calculate ~ 300 values of F_{IR} over a broad parameter space of T and pCO_2 , which was implemented as a best-fit fourth-order polynomial function. The planetary habitability model developed by Kasting et al. (1993) has since been updated, and other studies (Haqq-Misra et al. 2016; Batalha et al. 2016; Hayworth et al. 2020) likewise developed fourth-order two-piece polynomial functions for F_{IR} based on hundreds or thousands of calculations with the improved radiative-convective model of Kopparapu et al. (2013), which included additional representation of collision-induced absorption in dense CO_2 atmospheres. Polynomial representations like these are computationally efficient and allow for more realistic exploration of changes in climate to different forcing scenarios. However, polynomial interpolations can also introduce numerical artifacts that limit the range of parameter space that can be reliably explored with the EBM; the limitations of this method include underestimates of F_{IR} at high temperatures with the Williams & Kasting (1997) parameterization (Fig. 1, top right) and the presence of numerically unstable values of F_{IR} at low pCO₂ that are beyond the bounds of the parameterization by Hagq-Misra et al. (2016) (Fig. 1, bottom left).

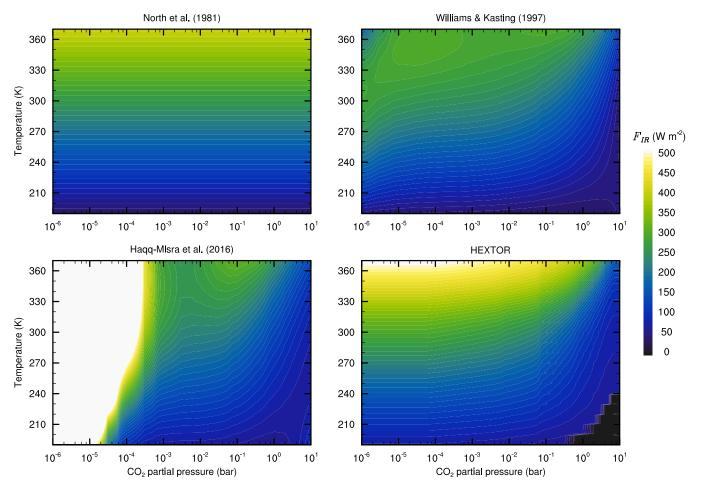


Figure 1. Outgoing infrared radiative flux, F_{IR} , as a function of temperature and CO₂ partial pressure for a linear parameterization (top left, North et al. (1981)), two polynomial parameterizations (top right, Williams & Kasting (1997); bottom left, Haqq-Misra et al. (2016)), and the HEXTOR lookup table method (bottom right). The black region corresponds to numerically unstable solutions where CO₂ condenses onto the surface. The lookup table method provides better representation of the underlying radiative-convective equilibrium model solutions for F_{IR} , particularly at high temperatures.

Polynomial parameterizations can also improve the accuracy of a constant-value assumption of α by allowing the top of atmosphere planetary albedo to depend on the surface type, temperature, and atmospheric composition. Williams & Kasting (1997) used the radiative-convective climate model of Kasting (1991) to calculate 24,000 values of α as a second-order two-piece function of T, pCO_2 , zenith angle, and surface albedo (which includes the effect of clouds). Other studies (Haqq-Misra et al. 2016; Batalha et al. 2016; Hayworth et al. 2020) developed similar third-order two-piece parameterizations of α using the improved model of Kopparapu et al. (2013). These polynomial expressions generally show a high values of α for cold planets and lower values of α for warm planets, while dense CO₂ atmospheres also show higher values of α due to increased Rayleigh scattering (Fig. 2, left and middle). As with any polynomial fit, these expressions for α include some discontinuities and artifacts that do not accurately describe the underlying radiative-convective calculations.

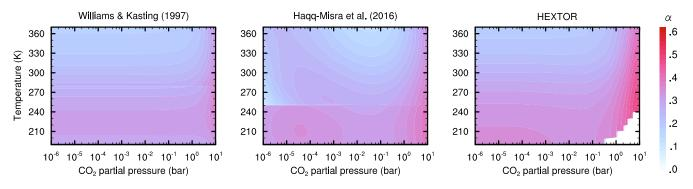


Figure 2. Top of atmosphere planetary albedo, α , as a function of temperature and CO₂ partial pressure, and at a fixed 60° zenith angle and fixed surface albedo of 0.3, for two polynomial parameterizations (left, Williams & Kasting (1997); middle, Haqq-Misra et al. (2016)) and the HEXTOR lookup table method (right). Calculations assume a solar spectrum. The white region corresponds to numerically unstable solutions where CO₂ condenses onto the surface. The lookup table method provides better representation of the underlying radiative-convective equilibrium model solutions for α , particularly at high CO₂ partial pressure.

Another way to ensure accurate representation of radiative transfer in an EBM across a full parameter space is to use a lookup table for F_{IR} and α . Lookup tables are populated with the results of radiative-convective calculations for F_{IR} and α at specific points in the parameter space, which improves upon a polynomial parameterization by eliminating any discontinuties or errors that result from overfitting a multi-variate data set. HEXTOR includes such a lookup table for radiative transfer that uses the radiative-convective climate model of Kopparapu et al. (2013) to populate the table with values F_{IR} of and α . The HEXTOR lookup table includes 1,748 values of F_{IR} stored in the table as a function of T and pCO_2 and 34,960 values of α stored as a function of T, pCO_2 , zenith angle, and surface albedo. At each time step, the values of F_{IR} and α are determined by querying the lookup table and interpolating between the closest stored values that match the model conditions of T, pCO_2 , zenith angle, and surface albedo.

This lookup table method provides a much more complete representation of the underlying radiative-convective equilibrium model's calculations of F_{IR} as a function of T and pCO_2 , which includes higher values of F_{IR} at high Tand pCO_2 compared to a polynomial approach (Fig. 1, bottom right). The lookup table representation of α captures the decrease in albedo with increasing T and also more accurately represents the increase in planetary albedo due to Rayleigh scattering for dense CO_2 atmospheres (Fig. 2, right). The lookup tables for F_{IR} and α also denote a region of instability due to CO_2 condensation at high pCO_2 and low T. The present version of HEXTOR halts execution upon reaching this region of CO_2 condensation instability, so further model development would be required to explore atmospheres near the point of atmospheric collapse or freeze-out. Also note that the lookup table method gives higher values of F_{IR} for hot atmospheres with low pCO_2 , which is captured to an extent by the linear approximation but not present in the polynomial fits. One limitation of the lookup table method is that it is more computationally intensive than a polynomial function, with a computational complexity proportional to the number of elements in the table. However, this added computational burden is still faster than explicitly coupling a radiative-convective climate model to an EBM. (See Appendix A for a complete description of the HEXTOR lookup table method.)

3. RAPIDLY ROTATING EARTH-SIZED PLANETS

Extending Eq. (1) to a one-dimensional model requires a term that represents energy transport from warm to cool areas on the planet. For a rapidly rotating planet with low obliquity, this thermal gradient occurs from equator to pole and induces the meridional Hadley circulation. This poleward energy per unit time leaving a given latitudinal band can be represented as a diffusive process based on the divergence of this thermal energy flux, which allows the one-dimensional EBM equation to be written as

$$C\frac{\partial T}{\partial t} = S\left(1-\alpha\right) - F_{IR} + \frac{\partial}{\partial x} \left[D\left(1-x^2\right)\frac{\partial T}{\partial x}\right],\tag{2}$$

where x is the sine of latitude and D is a parameter that represents thermal conductivity. (See Appendix B for a derivation of the diffusive energy transport term on the right side of Eq. (2).) This one-dimensional latitudinal EBM is commonplace in Earth system modeling and can be useful for investigating the latitudinal distribution of temperature for rapidly rotating terrestrial planets (e.g. North et al. 1981; North & Kim 2017).

HEXTOR implements Eq. (2) using a fixed grid of 18 latitudinal bands spaced 10° apart, with S as a function of time and zenith angle to represent the seasonal cycle (Williams & Kasting 1997). Each latitudinal band is initialized with a starting temperature and assigned a geography based on the fraction of land versus ocean. The albedo of frozen surface is set to 0.663 (Caldeira & Kasting 1992). The albedo of unfrozen land is set to 0.3, while the albedo of unfrozen ocean is a function (based on Fresnel's reflection equations) that depends on zenith angle (Williams & Kasting 1997). The total surface albedo is the weighted sum of ice, land, and ocean at each latitudinal band; this total surface albedo is a functional input to determine the top-of-atmosphere planetary albedo α . The heat capacity over land is $C_{land} = 5.25 \times 10^6 \,\mathrm{J}\,\mathrm{m}^{-2}\,\mathrm{K}^{-1}$, the heat capacity over ocean is $C_{ocean} = 40C_{land}$, and the heat capacity over ice is $C_{ice} = 2C_{land}$ (Fairén et al. 2012). The total value of C is the weighted sum of C_{ice} , C_{land} , and C_{ocean} at each latitudinal band. For simulations with all land and no ocean, the heat capacity is set to a fixed value $C = 5.25 \times 10^8 \,\mathrm{J \, m^{-2} \, K^{-1}}$ everywhere in order to prevent numerical instabilities at the initialization of the model. The diffusive parameter is set to a constant $D = 0.38 \,\mathrm{W \, m^{-2} \, K^{-1}}$ (Haqq-Misra 2014). (This is the same value of from the variable value of D calculated by Williams & Kasting (1997) for a 1-bar atmosphere with present-day composition and rotation rate.) HEXTOR also reduces the value of F_{IR} by a fixed amount, $F_{cloud} = 8.0 \,\mathrm{W \, m^{-2}}$, which is physically motivated as a representation of the reduction of outgoing infrared radiation by clouds but is used as a tuning parameter to allow the model to produce a 288 K global average temperature for present-day Earth. (This cloud variable was also used as a tuning parameter by Williams & Kasting (1997), who used a value of $F_{cloud} = 14 \,\mathrm{Wm^{-2}}$.) The model finite difference scheme uses a timestep of $\Delta t = 12$ hr for calculating the change in temperature as a function of latitude for a complete orbital cycle.

A summary of climate states calculated with HEXTOR for an Earth-sized planet orbiting the Sun (with the mean value of S equal to $S_0 = 1360 \,\mathrm{W\,m^{-2}}$) with 1 bar N₂ and 400 ppm CO₂ is shown in Fig. 3. These calculations all show the converged solutions of T and α after 50 model years, with results at 0°, 23.5°, and 45° obliquity with present Earth, aquaplanet, and land planet geography. The Earth geography configuration follows Williams & Kasting (1997) by weighting the surface albedo by the fraction of each latitudinal band covered by ocean versus land. Global mean values of T, α , and F_{IR} for these nine cases are shown in Table 1. The latitudinal profiles of T and α are nearly identical for present Earth and aquaplanet geography, with the present Earth cases showing lower temperature and higher albedo near the north pole due to a greater land fraction in the northern hemisphere. The land planet cases show notably lower temperature and higher albedo. (Note that the land planet cases considered in this study still allow for the formation of snow on land and implicitly assumes a reservoir of groundwater for evaporation, so these cases do not represent arid desert planets.) Increasing the obliquity causes an increase in seasonality that causes the average profiles of T and α profiles to flatten. The most extreme 45° obliquity calculations all remain ice-free, while the 0° and 23.5° obliquity cases all show unfrozen tropics and glacial poles.

Like other EBMs, HEXTOR produces bistable solutions of the equilibrium climate state that depends on the initial values chosen for T. Plots of this hysteresis are shown in Fig. 4 at 0°, 23.5°, and 45° obliquity with present Earth, aquaplanet, and land planet geography. All calculations assume 1 bar N₂ and 400 ppm CO₂ and show the mean ice line latitude after 50 model years. Three initial values for T are shown that correspond to warm (T = 273 K, red), hot (T = 300 K, orange), and ice-covered (T = 233 K, blue) initial climate states. Dashed lines show discontinuous transitions between climate states, with dashed blue indicating the melting of a frozen planet and dashed red indicating the freezing of a warm planet. The hysteresis loop narrows with an increase in obliquity due to the enhanced seasonality. Aquaplanet cases show a slightly wider hysteresis loop compared to Earth cases, while the land planet cases show even

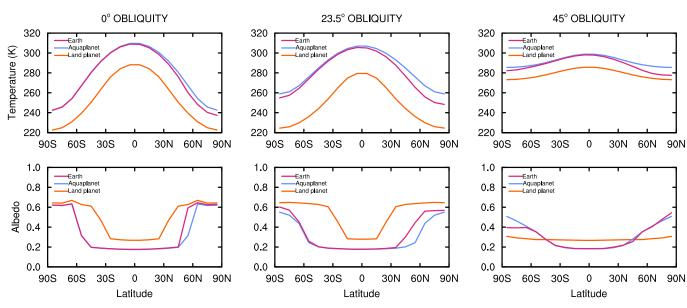


Figure 3. HEXTOR calculations of average temperature (T, top row) and planetary albedo $(\alpha, \text{ bottom row})$ for an Earth-sized planet orbiting the Sun with 1 bar N₂ and 400 ppm CO₂. Cases are shown at 0° (left column), 23.5° (middle column), and 45° (right column) obliquity with present Earth (magenta), aquaplanet (blue), and land planet (orange) geography.

Geography	Obliquity	T (K)	α	$F_{IR} (\mathrm{W m^{-2}})$
Present Earth	0°	287.5	0.229	263.0
Present Earth	23.5°	288.2	0.225	264.1
Present Earth	45°	291.4	0.204	270.9
Aquaplanet	0°	289.3	0.217	266.8
Aquaplanet	23.5°	291.8	0.201	272.1
Aquaplanet	45°	293.4	0.190	275.3
Land Planet	0°	264.6	0.387	212.2
Land Planet	23.5°	257.6	0.450	196.8
Land Planet	45°	280.8	0.275	246.7

Table 1. Global mean values of temperature, planetary albedo, and outgoing infrared radiative flux calculated by HEXTOR for Earth-sized planets orbiting the Sun with 1 bar N_2 and 400 ppm CO₂.

greater bistability. Ice caps occur for all 0° and 23.5° cases, with a maximum extent of ~ 30° before the onset of glaciation, which is comparable to results from other EBMs and GCMs (e.g. Jenkins & Smith 1999; Hoffman et al. 2017; North & Kim 2017). The 0° Earth geography and aquaplanet cases show multiple ice cap solutions, which includes a small ice cap instability for the 23.5° cases. (The small ice cap instability does not appear in the previous version of the EBM by Williams & Kasting (1997) unless a linear approximation for F_{IR} is used.) The "staircase" feature in the 0° is partly due to the coarse model resolution and could be smoothed by implementing a finer latitudinal grid (e.g. Rose et al. 2017). The 45° show nearly instantaneous transitions between glacial and ice-free states with only a few stable ice cap solutions. Transitions between climate states on hysteresis plots like these can be driven by changes in stellar flux (increasing or decreasing S) as well as by changes in greenhouse warming (such as by increasing or decreasing pCO_2).

4. SYNCHRONOUSLY ROTATING TERRESTRIAL PLANETS

Synchronously rotating planets pose a challenge to latitudinal EBMs because such planets have one hemisphere fixed toward the star in perpetual daylight and the other side in perpetual night. A latitudinal distribution of temperature cannot provide an adequate description of the mean state of such atmospheres, which are characterized by hot climates beneath the substellar point, freezing temperatures at the antistellar point, and a temperate transition along the

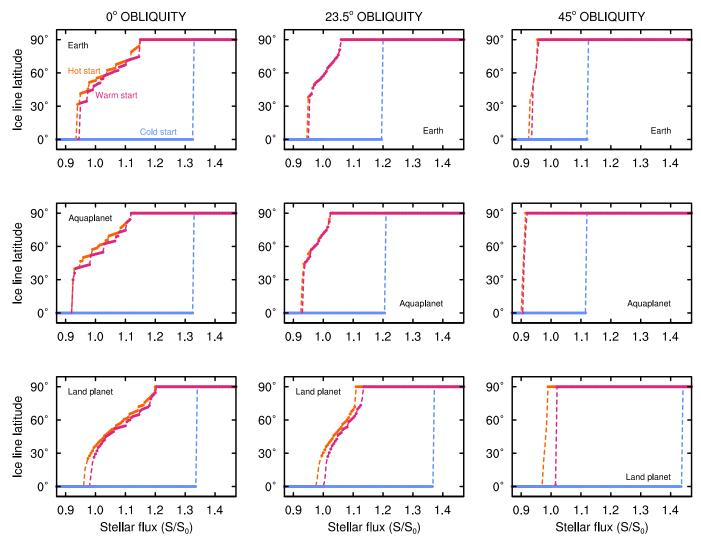


Figure 4. Hysteresis in HEXTOR climate states shown as the mean ice line latitude as a function of stellar instellation at 0° (left column), 23.5° (middle column), and 45° (right column) obliquity for present Earth (top row), aquaplanet (middle row), and land planet (bottom row) geography, with $S_0 = 1360 \text{ Wm}^{-2}$. Equilibrium climate states are calculated by initializing the model with warm (T = 273 K, red), hot (T = 300 K, orange), and ice-covered (T = 233 K, blue) initial values of T. Dashed blue indicates the melting of a frozen planet and dashed red indicates the freezing of a warm planet.

terminator regions of the planet. Three dimensional climate models are typically used to explore the temperature distribution between the day and night sides of such planets (e.g. Joshi et al. 1997; Joshi 2003; Merlis & Schneider 2010; Edson et al. 2011; Carone et al. 2014; Kopparapu et al. 2016; Turbet et al. 2016; Del Genio et al. 2019; Lefèvre et al. 2021).

One approach to representing the climates of synchronously rotating planets with an EBM is to construct the model so that it includes the longitudinal temperature profile of the planet along the equator. An explicit way to do this would be to derive the thermal diffusion term in Eq. (2) with a longitudinal dependence, which could be used to construct a two-dimensional EBM with both latitudinal and longitudinal coordinates. Two-dimensional EBMs have been used in Earth system science and have even been applied to the scenario of a planet in synchronous rotation around an M-dwarf star with a binary companion (Okuya et al. 2019). However, an even simpler approach for obtaining a zonal temperature profile on such planets is to use the same EBM equation as in Eq. (2) but transform the coordinate axis so that the x variable represents the cosine of the tidally-locked latitude, θ_{tl} , where $\theta_{tl} = 0^{\circ}$ at the substellar point, $\theta_{tl} = 90^{\circ}$ at the terminator, and $\theta_{tl} = 180^{\circ}$ at the antistellar point (Fortney et al. 2010; Koll & Abbot 2015; Checlair et al. 2017). Following Checlair et al. (2017), the EBM instellation depends on the zenith angle, ϕ_z , so that instellation is $S \cos \phi_z$ for $\phi_z \leq 90^{\circ}$ and 0 for $\phi_z > 90^{\circ}$. This definition makes $\theta_{tl} = \phi_z$ on the day side of the planet.

By making this coordinate transformation and adopting this form of S, Eq. (2) can be used to calculate temperature on a synchronously rotating planet with a constantly illuminated day side and dark night side.

Following this coordinate transformation approach, the EBM equation (Eq. (2)) can be applied to synchronously rotating planets like TRAPPIST-1e. The THAI protocol (Fauchez et al. 2020) considers four climate configurations for TRAPPIST-1e: two benchmark cases (Ben1 and Ben2) and two habitable cases (Hab1 and Hab2). Ben1 and Ben2 both represent land planets and assume a fixed surface albedo of 0.3, while Hab1 and Hab2 represent aquaplanets with a surface albedo of 0.06 for ocean and 0.25 for ice, all of which use a constant heat capacity $C = 4 \times 10^7 \text{ J m}^{-2} \text{ K}^{-1}$. Ben1 and Hab1 are both defined with present-Earth atmospheres of 1 bar N₂, 400 ppm CO₂. Ben2 and Hab2 have thicker 1 bar CO₂ due to the constraints of the radiative transfer lookup table). The THAI protocol also specifies $S = 900 \text{ W m}^{-2}$ and a 2600 K stellar spectrum for along with constraints on the rotational and orbital period (6.1 d), planetary mass (0.772 M_{\oplus}), and gravitational acceleration (0.930 g_{\oplus}) that are used in the model calculation of orbital cycle and seasons. Because TRAPPIST-1e is assumed to be in synchronous rotation, the model obliquity is fixed at zero.

Calculations with HEXTOR for the four TRAPPIST-1e cases from the THAI protocol are shown in Fig. 5, with global mean values of T, α , and F_{IR} shown in Table 1. The left column of Fig. 5 shows TRAPPIST-1e calculations using the standard latitudinal EBM with the same functional form of S as the rapidly rotating planets in section 3. These temperature and planetary albedo profiles are markedly flat across latitude, which demonstrates the limitations of directly using a latitudinal model for a synchronously rotating planet. The Ben1 and Hab1 cases are entirely frozen and represent an underestimate of T, while the Ben2 and Hab2 cases are completely ice-free and represent an overestimate of T. The standard latitudinal EBM is intended for calculating zonal mean T on a rapidly rotating planet like Earth and thus is not ideally suited for representing the day-night contrast between hemispheres of a planet in synchronous rotation.

EBM Configuration	THAI Case	T (K)	α	$F_{IR} (\mathrm{W m^{-2}})$
Latitudinal	Ben1	277.9	0.153	215.4
Latitudinal	Ben2	355.1	0.015	179.9
Latitudinal	Hab1	282.5	0.098	221.8
Latitudinal	Hab2	355.6	0.011	181.1
Tidally-locked	Ben1	224.5	0.218	120.7
Tidally-locked	Ben2	286.3	0.038	91.28
Tidally-locked	Hab1	226.0	0.164	123.4
Tidally-locked	Hab2	286.7	0.028	91.76

Table 2. Global mean values of temperature, planetary albedo, and outgoing infrared radiative flux calculated by HEXTOR in both latitudinal and tidally-locked (with hemispheric S) modes for TRAPPIST-1e using the four cases from the THAI protocol.

A tidally-locked coordinate transformed version of HEXTOR provides a better way to represent this temperature profile in an EBM. Stellar flux is constructed according to the function by Checlair et al. (2017) described above, which gives an illuminated substellar hemisphere and dark antistellar hemisphere. The infrared absorption due to clouds is also set to $F_{cloud} = 0$ on both hemispheres, so that the calculated temperature profiles represent the maximum (i.e., clear sky) values predicted by the EBM. (Note that the cloud infrared effect might be significant on the dayside when using the fixed $F_{cloud} = 10 \,\mathrm{W\,m^{-2}}$ as the substellar point may be covered in thick tropical clouds driven by strong convection about the substellar point (Yang et al. 2013).) The resulting longitudinal equatorial profiles of T and α for the four THAI cases are shown in the right column of Fig. 5. The tidally-locked EBM temperature profiles have been converted into longitudinal coordinates with the substellar point at 0°, the anti-stellar point at 180°, and the terminator at 90°, with symmetry assumed between east and west hemispheres. In contrast to the latitudinal EBM, all four THAI cases (Ben1 and Hab1) still have flat albedo profiles from being globally glaciated, but the temperature profiles show a notably colder night side compared to the day side. The ocean planet cases (Ben2 and Hab2) show low albedo on the open ocean day side and high albedo at the glacial night side, with the temperature profile showing the warmest temperatures at the substellar point and coldest temperatures at the antistellar point. The similarity

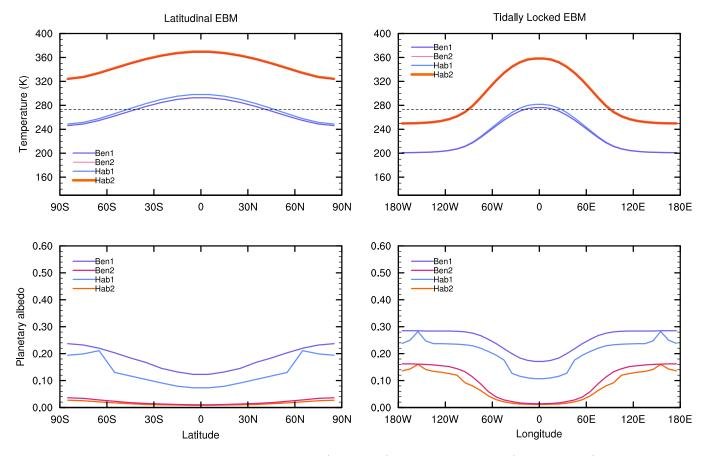


Figure 5. HEXTOR calculations of average temperature (T, top row) and planetary albedo $(\alpha, \text{ bottom row})$ for a TRAPPISTle-sized planet orbiting the Sun with 1 bar N₂ and 400 ppm CO₂. The left column shows results using a latitudinal EBM, and the right column shows results using a coordinate-transformed tidally-locked EBM with maximum flux at the substellar point and zero flux at the night side. Results are shown for the Ben1 (lavender), Ben2 (red), Hab1 (blue), and Hab2 (orange) cases described by the THAI protocol.

between the Ben2 and Hab2 cases is a result of the dense CO_2 atmosphere dominating any albedo contributions from the surface. The global mean values in Table 2 show average temperatures near the freezing point of water for the tidally-locked Ben2 and Hab2 cases.

The tidally-locked configuration of HEXTOR shown in the right column of shown in Fig. 5 provides a qualitative improvement over the standard configuration show in the left column. The tidally-locked configuration captures a pronounced day-night temperature contrast as expected for planets in synchronous rotation, which show reasonable consistency with the predictions of the THAI GCM ensemble. For Ben1, the GCMs find a substellar temperature exceeding 300 K with a mean temperature of about 215 K and a night side near 150 K (Turbet 2021), while the tidally-locked EBM finds a slightly colder day side and warmer night side. The GCM ensemble results for Ben2 show a warm substellar point of about the same temperature as the EBM predicts, but the GCM average finds a colder night side temperature of about 180 K. For Hab1, the GCMs find a maximum temperature of about 290 K at the substellar point, while the EBM predicts slightly colder day side temperatures. The Hab2 case shows the greatest similarity between the two approaches, with the GCM showing a substellar temperature around 320 K and a colder night side around 265 K (Sergeev 2021); the EBM shows warmer day side but similar night side temperatures.

The behavior of the ice line longitude with changes in S for these THAI cases is shown in Fig. 6. M-dwarf stars like TRAPPIST-1 emit a greater fraction of radiation at longer wavelengths compared to the sun, which leads to a reduction in ice-albedo feedback for planets around such stars (Shields et al. 2013). The reduction of this ice-albedo feedback leads to the loss of bistability in the climate system, which has been demonstrated using calculations with EBMs and GCMs (Checlair et al. 2017, 2019). Calculations with the tidally-locked configuration of HEXTOR likewise do not show bistability between frozen and ice-free states analogous to the rapidly rotating cases shown in Fig. 4 but

instead show steady transitions between frozen and ice-free states. The presence of partial ice coverage between frozen and ice-free states corresponds to "eyeball" climates with warm substellar points and frozen night sides.

HEXTOR calculations do show a moderate amount of hysteresis that depends on the initialization state of the model. A similar result was observed by Checlair et al. (2017), who observed a small amount of hysteresis using a GCM of intermediate complexity when examining synchronously rotating planets with a cold start versus a warm start. Such hysteresis is likely due to limitations of the GCM, and this hysteresis indeed vanished in subsequent experiments by Checlair et al. (2019) with a more complex GCM that included a dynamic ocean. Similarly, this hysteresis in HEXTOR for synchronously rotating planets is likely a model artefact, rather than a physical result, due to the limitations of the diffusive energy transport parameterization. Another complication with simulating these THAI cases is that HEXTOR as currently developed is incapable of representing pure CO₂ atmospheres, as all values in the lookup table assume a background atmosphere of 1 bar N₂. The Ben2 and Hab2 THAI cases stipulate a 1 bar CO₂ atmosphere with no N₂, so these calculations with HEXTOR will overestimate the extent of Rayleigh scattering in these cases. This overestimation of scattering may be another factor in the moderate hysteresis observed for Ben2 and Hab2 in Fig. 6. Future model development could allow HEXTOR to represent pure CO₂ atmospheres by constructing a new lookup table.

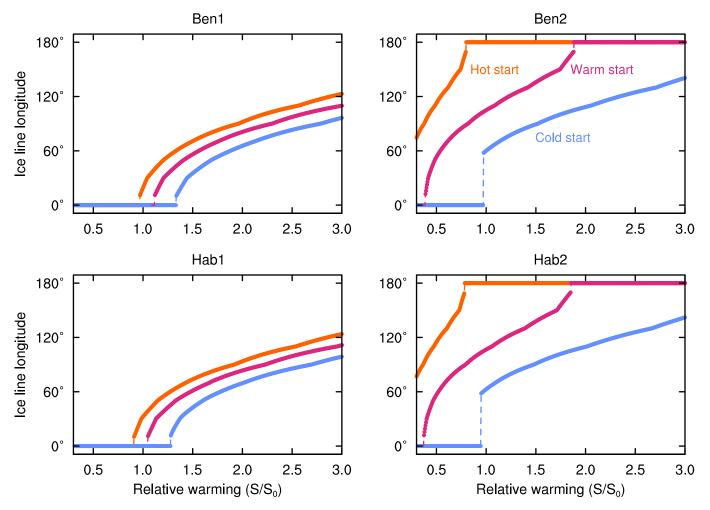


Figure 6. HEXTOR climate states for TRAPPIST-1e do not show strong bistability between cold and ice-free conditions. Calculations with the coordinate transformed tidally-locked EBM are shown as the mean ice line longitude as a function of stellar instellation for the Ben1 (top left), Ben2 (top right), Hab1 (bottom left), and Hab2 (bottom right) THAI protocol cases, with $S_0 = 900 \text{ W m}^{-2}$. Equilibrium climate states are calculated by initializing the model with warm (T = 273 K, red), hot (T = 300 K, orange), and ice-covered (T = 233 K, blue) initial values of T. Dashed blue indicates the melting of a frozen planet and dashed red indicates the freezing of a warm planet. The moderate amount of hysteresis that depends on initial conditions is likely due to limitations of the model configuration.

The benefit of these comparisons is to examine the extent to which simplified models like EBMs are able to capture the behavior of more complex models, particularly for cases like synchronous rotation. An important source of disagreement between GCM and tidally-locked EBM predictions is the representation of day-night energy transport with the parameter D in the EBM. All calculations in this paper have assumed a fixed value of D, but D can also be constructed as a spatial (or temporal) variable. Williams & Kasting (1997) allowed D to vary with rotation rate, mass, gravity, and heat capacity for a latitudinal EBM; however, implementing this dependence for the THAI cases in a coordinate transformed tidally-locked EBM led to very large values of D and completely flat profiles of T. One way to improve upon this would be to obtain longitudinal profiles of D from a GCM for implementation in an EBM, which would allow for a more accurate parameterization of day-to-night side dynamic transport using the EBM thermal diffusion term. Another improvement could involve the use of scaling factors for thermal energy redistribution that have already been benchmarked against GCM simulations (Koll & Abbot 2015, 2016; Koll 2019). These strategies could be applied to a one-dimensional tidally-locked EBM as well as a two-dimensional EBM that includes both latitude and longitude. Tuning an EBM with a GCM for the spatial distribution of parameters like S and D would have to be done separately for each case of interest, but it would result in greater consistency between the EBM and GCM configurations.

5. CONCLUSIONS

HEXTOR is an EBM that has been validated for present-day Earth and can be used to investigate the steadystate and time evolution of climate for rapidly rotating terrestrial planets. This version of the EBM includes a newly-developed lookup table method for calculating the outgoing infrared radiative flux and planetary albedo, which increases the range of temperature and CO_2 partial pressures for the model. The lookup table method has an increased computational burden but avoids the spurious behavior that can occur when high-order polynomial fits are used instead.

One-dimensional EBMs generally are used to calculate latitudinal profiles of temperature, but this configuration is inadequate for calculating the day-night temperature contrast of planets in synchronous rotation around low mass stars. HEXTOR also includes a tidally-locked coordinate transformed mode that can be used to calculate the longitudinal equatorial profile of temperature for a planet in synchronous rotation. This tidally-locked mode was used to examine the four cases from the THAI protocol, which provides better one-dimensional representation of a warm day side and cold night side. The consistency of these EBM calculations with GCM results could be improved by using GCMs to constrain the thermal diffusion conductivity parameter as a function of longitude. Other methods of tuning a one-dimensional model using GCM results may be useful for applying EBMs to planets in synchronous rotation and other exotic configurations.

Future advances in modeling exoplanet climates would benefit from an intercomparision focused on EBMs. The primary focus of such an intercomparision should focus on examining differences in the methods used by each EBM for calculating or parameterizing the outgoing infrared radiative flux and planetary albedo. EBM implementations may also show differences in ice-albedo feedback due to different assumptions about the choice of surface properties, but such differences can be minimized by choosing an intercomparision protocol that specifies surface properties. Two-dimensional and other hybrid EBMs would also be useful in such an intercomparision, specifically for understanding any differences in the representation of thermal diffusion in such models. Rapidly rotating planets are the best suited for such an intercomparison, although the continuing discovery and characterization of planets in M-dwarf systems will also continue to motivate development of simplified models to represent these synchronously rotating planets.

ACKNOWLEDGMENTS

J.H.M. thanks Ravi Kopparapu, Eric Wolf, and Thomas Fauchez for helpful comments and conversations and gratefully acknowledges funding from the NASA Habitable Worlds program under award 80NSSC20K0230. This study was conducted as part of the TRAPPIST Habitable Atmosphere Intercomparison (THAI) Workshop, which was hosted by the NASA Nexus for Exoplanet System Science (NExSS) on 14-16 September 2020. This work was facilitated through the use of advanced computational, storage, and networking infrastructure provided by the Hyak supercomputer system at the University of Washington. Any opinions, findings, and conclusions or recommendations expressed in this material are those of the authors and do not necessarily reflect the views of their employers or NASA.

Software: The HEXTOR source code is freely available at https://github.com/BlueMarbleSpace/hextor/releases. GNU Parallel (Tange 2020) was used to perform the computations, and the NCAR Command Language (Brown et al. 2012) and CET Perceptually Uniform Colour Maps (Kovesi 2015) were used in post-processing.

APPENDIX

A. INTERPOLATING RADIATIVE TRANSFER WITH A LOOKUP TABLE

This appendix describes the method used in HEXTOR for interpolating radiative transfer variables from a lookup table. The first step was generating a lookup table of data showing F_{IR} and α as a function of surface pressure (P), CO₂ mixing ratio (fCO_2) , surface temperature (T), surface albedo (a_s) , and zenith angle (Z), using the radiativeconvective equilibrium (RCE) model of Kopparapu et al. (2013). (Note that the stratospheric temperature in these radiative-convective calculations is fixed following the explanation provided in the Appendix and Equation (6) by Haqq-Misra et al. (2016).) Lookup tables were calculated for both a sun-like (5800 K) and M-dwarf (2600 K) host star, with the assumption that the atmosphere includes a background N₂ pressure of 1 bar. The calculated 1,748 values of F_{IR} and 34,960 values of α were stored in each lookup table over the range of 1 bar $\leq P \leq 11$ bar and $10^{-6} \leq fCO_2 \leq 0.9$ spaced logarithmically, 190 K $\leq T \leq 370$ K spaced by increments of 10 K, $0.2 \leq a_s \leq 1$ spaced by increments of 0.2, and $0^{\circ} \leq Z \leq 90^{\circ}$ spaced by increments of 30°. This grid spacing was developed in order to ensure accuracy with the values of F_{IR} and α while maintaining limits to the table size. The computational complexity of this method scales with the number of elements in the lookup table, so significantly increasing the grid size would add to the computational requirements of the model.

The lookup table is implemented in the model FORTRAN code as a hash table, which provides a computationally efficient means of storing and retrieving large sets of data. Let **x** represent the set of physical parameters that specify a value of F_{IR} and α . For F_{IR} , the relevant parameters are $\mathbf{x}_{IR} = \{P, fCO_2, T\}$. For α , the relevant parameters are $\mathbf{x}_{\alpha} = \{P, fCO_2, T, a_s, Z\}$. The interpolation approach is identical for both variables, so this discussion will use the generic variable **x**. The hash table contains n sets of parameters, so that \mathbf{x}_i represents the *i*th set of elements in the table. The hash table also contains corresponding actual values of F_{IR} and α from the radiative-convective climate model, which we represent as $v(\mathbf{x})$. The objective is to find a function $f(\mathbf{x})$ (where **x** is given as input) that interpolates from the values \mathbf{x}_i in the hash table to obtain the values of F_{IR} and α .

The method first finds the nearest neighbor between the input point \mathbf{x} and the values \mathbf{x}_i in the hash table. The nearest neighbor is denoted as \mathbf{x}_1 . The point closest to \mathbf{x}_1 in the hash table (known as the second nearest neighbor) is \mathbf{x}_2 . The values of $f(\mathbf{x})$ are then calculated as

$$f(\mathbf{x}) = v(\mathbf{x}_1) + \left| \frac{\mathbf{x} - \mathbf{x}_1}{\mathbf{x}_2 - \mathbf{x}_1} \right| \left(v(\mathbf{x}_2) - v(\mathbf{x}_1) \right).$$
(A1)

Eq. (A1) uses the hash table to calculate an interpolated value based on an arbitrary input **x**. This expression is implemented in HEXTOR for the calculation of F_{IR} and α at each time step and each latitudinal band.

B. DIFFUSIVE ENERGY TRANSPORT

Energy transport in an EBM is represented as a diffusive process that is calculated as the divergence of the thermal flux, following the approach of North & Kim (2017). Letting **q** represent the thermal energy flux, the latitudinal divergence of **q** in the direction of the polar vector, ϑ , can be written as

$$\nabla_{\vartheta} \cdot \mathbf{q} = \frac{1}{R \sin \vartheta} \frac{\partial}{\partial \vartheta} \left(q_{\vartheta} \sin \vartheta \right), \tag{B2}$$

where R is planetary radius. Letting $x = \cos \vartheta = \sin \theta$, where θ is latitude, Eq. (B2) can be rewritten using the chain rule,

$$\frac{\partial}{\partial\vartheta} = \frac{\partial x}{\partial\vartheta}\frac{\partial}{\partial x} = -\sqrt{1-x^2}\frac{\partial}{\partial x},\tag{B3}$$

to obtain an expression for the divergence of the thermal energy flux,

$$\nabla_{\vartheta} \cdot \mathbf{q} = \frac{-1}{R} \frac{\partial}{\partial x} \left(q_{\vartheta} \sqrt{1 - x^2} \right). \tag{B4}$$

The thermal flux is assumed to be a function of the temperature gradient, $\mathbf{q} = -\kappa \nabla T$, where κ represents thermal conductivity. The thermal flux divergence is then $\nabla \cdot \mathbf{q} = -\nabla \cdot \kappa \nabla T$. The temperature gradient in the ϑ direction can be expanded using the chain rule (Eq. (B3)),

$$\nabla_{\vartheta}T = \frac{1}{R}\frac{\partial T}{\partial\vartheta} = \frac{-\sqrt{1-x^2}}{R}\frac{\partial T}{\partial x}.$$
(B5)

Letting D represent a diffusive parameter defined as $D = \kappa/R^2$, the latitudinal thermal energy divergence from Eq. (B4) can therefore be written using Eq. (B5) to obtain

$$-\nabla_{\vartheta} \cdot \kappa \nabla_{\vartheta} T = \frac{\partial}{\partial x} \left[D \left(1 - x^2 \right) \frac{\partial T}{\partial x} \right].$$
 (B6)

The term on the right side of Eq. (B6) represents the diffusion of thermal energy in a latitudinal EBM and is included in Eq. (2). It is worth noting that some studies (e.g. North & Coakley Jr 1979) write Eq. (B6) using a constant value of the diffusive parameter, D_0 , which does not depend on x and thus appears outside of the partial derivative. EBM implementations may therefore differ based on whether or not D is permitted to vary with latitude.

REFERENCES

- Armstrong, J., Barnes, R., Domagal-Goldman, S., et al. 2014, Astrobiology, 14, 277
- Bahraminasr, M., Jafarzadeh, S. J., Montazeri, F., Poro, A., & Sarabi, S. 2020, Open Astronomy, 29, 231
- Batalha, N. E., Kopparapu, R. K., Haqq-Misra, J., & Kasting, J. F. 2016, Earth and Planetary Science Letters, 455, 7
- Brown, D., Brownrigg, R., Haley, M., & Huang, W. 2012, UCAR/NCAR Computational and Information Systems Laboratory, 10, D6WD3XH5
- Bryson, S. 2020, Research Notes of the AAS, 4, 32, doi: 10.3847/2515-5172/AB7AFD
- Bryson, S., Kunimoto, M., Kopparapu, R. K., et al. 2021, AJ, 161, 36, doi: 10.3847/1538-3881/abc418
- Budyko, M. I. 1969, tellus, 21, 611
- Caldeira, K., & Kasting, J. F. 1992, Nature, 359, 226
- Carone, L., Keppens, R., & Decin, L. 2014, Monthly Notices of the Royal Astronomical Society, 445, 930
- Cassan, A., Kubas, D., Beaulieu, J.-P., et al. 2012, Nature, 481, 167

Catling, D. C., & Kasting, J. F. 2017, Atmospheric evolution on inhabited and lifeless worlds (Cambridge University Press)

Checlair, J., Menou, K., & Abbot, D. S. 2017, The Astrophysical Journal, 845, 132

- Checlair, J. H., Olson, S. L., Jansen, M. F., & Abbot, D. S. 2019, The Astrophysical Journal Letters, 884, L46
- Deitrick, R., Barnes, R., Quinn, T. R., et al. 2018a, The Astronomical Journal, 155, 60

Deitrick, R., Barnes, R., Bitz, C., et al. 2018b, The astronomical journal, 155, 266

- Del Genio, A. D., Way, M. J., Amundsen, D. S., et al. 2019, Astrobiology, 19, 99
- Dressing, C. D., & Charbonneau, D. 2015, The Astrophysical Journal, 807, 45
- Dressing, C. D., Spiegel, D. S., Scharf, C. A., Menou, K., & Raymond, S. N. 2010, The Astrophysical Journal, 721, 1295
- Edson, A., Lee, S., Bannon, P., Kasting, J. F., & Pollard, D. 2011, Icarus, 212, 1
- Fairén, A., Haqq-Misra, J., & McKay, C. 2012, Astronomy & Astrophysics, 540, A13
- Fauchez, T., Turbet, M., Wolf, E., et al. 2020, Geoscientific Model Development, 13, 707
- Forgan, D. 2014, Monthly Notices of the Royal Astronomical Society, 437, 1352
- —. 2016, Monthly Notices of the Royal Astronomical Society, 463, 2768
- Forgan, D., & Dobos, V. 2016, Monthly Notices of the Royal Astronomical Society, 457, 1233
- Forgan, D., & Yotov, V. 2014, Monthly Notices of the Royal Astronomical Society, 441, 3513
- Fortney, J., Shabram, M., Showman, A., et al. 2010, The Astrophysical Journal, 709, 1396
- Haqq-Misra, J. 2014, Journal of Advances in Modeling Earth Systems, 6, 950
- Haqq-Misra, J., Kopparapu, R. K., Batalha, N. E., Harman, C. E., & Kasting, J. F. 2016, The Astrophysical Journal, 827, 120
- Haqq-Misra, J., Wolf, E. T., Welsh, W. F., et al. 2019, Journal of Geophysical Research: Planets, 124, 3231

- Hardegree-Ullman, K. K., Cushing, M. C., Muirhead, P. S., & Christiansen, J. L. 2019, The Astronomical Journal, 158, 75, doi: 10.3847/1538-3881/ab21d2
- Hayworth, B. P., Kopparapu, R. K., Haqq-Misra, J., et al. 2020, Icarus, 113770
- Hoffman, P. F., Abbot, D. S., Ashkenazy, Y., et al. 2017, Science Advances, 3, e1600983
- Jenkins, G. S., & Smith, S. R. 1999, Geophysical Research Letters, 26, 2263
- Joshi, M. 2003, Astrobiology, 3, 415
- Joshi, M., Haberle, R., & Reynolds, R. 1997, Icarus, 129, 450
- Kadoya, S., & Tajika, E. 2014, The Astrophysical Journal, 790, 107
- —. 2015, The Astrophysical Journal Letters, 815, L7
- —. 2016, The Astrophysical Journal Letters, 825, L21
- —. 2019, The Astrophysical Journal, 875, 7
- Kasting, J. F. 1991, icarus, 94, 1
- Kasting, J. F., Whitmire, D. P., & Reynolds, R. T. 1993, Icarus, 101, 108
- Kite, E. S., Gaidos, E., & Manga, M. 2011, The Astrophysical Journal, 743, 41
- Koll, D. D. 2019, arXiv preprint arXiv:1907.13145
- Koll, D. D., & Abbot, D. S. 2015, The Astrophysical Journal, 802, 21
- —. 2016, The Astrophysical Journal, 825, 99
- Kopparapu, R., Wolf, E. T., Haqq-Misra, J., et al. 2016, The Astrophysical Journal, 819, 84
- Kopparapu, R. K., Ramirez, R. M., SchottelKotte, J., et al. 2014, ApJL, 787, L29, doi: 10.1088/2041-8205/787/2/L29
- Kopparapu, R. K., Ramirez, R., Kasting, J. F., et al. 2013, The Astrophysical Journal, 765, 131
- Kovesi, P. 2015, arXiv preprint arXiv:1509.03700
- Lefèvre, M., Turbet, M., & Pierrehumbert, R. 2021, The Astrophysical Journal, 913, 101
- May, E., & Rauscher, E. 2016, The Astrophysical Journal, 826, 225
- Menou, K. 2015, Earth and Planetary Science Letters, 429, 20
- Merlis, T. M., & Schneider, T. 2010, Journal of Advances in Modeling Earth Systems, 2
- National Academies of Sciences, Engineering, and Medicine. 2021, Pathways to Discovery in Astronomy and Astrophysics for the 2020s, Tech. rep., Washington, D.C., doi: 10.17226/26141
- North, G. R., Cahalan, R. F., & Coakley Jr, J. A. 1981, Reviews of Geophysics, 19, 91
- North, G. R., & Coakley Jr, J. A. 1979, Journal of Atmospheric Sciences, 36, 1189
- North, G. R., & Kim, K.-Y. 2017, Energy Balance Climate Models (John Wiley & Sons)

- Okuya, A., Fujii, Y., & Ida, S. 2019, The Astrophysical Journal, 880, 107
- Palubski, I. Z., Shields, A. L., & Deitrick, R. 2020, The Astrophysical Journal, 890, 30
- Perryman, M. 2018, The exoplanet handbook (Cambridge University Press)
- Pierrehumbert, R. T. 2010, Principles of planetary climate (Cambridge University Press)
- Quarles, B., Li, G., & Lissauer, J. J. 2021, Monthly Notices of the Royal Astronomical Society, 509, 2736
- Ramirez, R. M. 2020, Monthly Notices of the Royal Astronomical Society, 494, 259
- Rose, B. E., Cronin, T. W., & Bitz, C. M. 2017, The Astrophysical Journal, 846, 28
- Rushby, A. J., Shields, A. L., & Joshi, M. 2019, The Astrophysical Journal, 887, 29
- Seager, S. 2010, Exoplanet atmospheres (Princeton University Press)
- Sellers, W. D. 1969, Journal of Applied Meteorology, 8, 392
- Sergeev, D. 2021, Planetary Science Journal, in preparation
- Shields, A. L., Meadows, V. S., Bitz, C. M., et al. 2013, Astrobiology, 13, 715
- Spiegel, D. S., Menou, K., & Scharf, C. A. 2008, The Astrophysical Journal, 681, 1609
- —. 2009, The Astrophysical Journal, 691, 596
- Spiegel, D. S., Raymond, S. N., Dressing, C. D., Scharf, C. A., & Mitchell, J. L. 2010, The Astrophysical Journal, 721, 1308
- Tange, O. 2020, doi: 10.5281/zenodo.3956817
- Thompson, S. E., Coughlin, J. L., Hoffman, K., et al. 2018, The Astrophysical Journal Supplement Series, 235, 38, doi: 10.3847/1538-4365/aab4f9
- Turbet, M. 2021, Planetary Science Journal, in preparation
- Turbet, M., Leconte, J., Selsis, F., et al. 2016, Astronomy & Astrophysics, 596, A112
- Vladilo, G., Murante, G., Silva, L., et al. 2013, The Astrophysical Journal, 767, 65
- Williams, D. M., & Kasting, J. F. 1997, Icarus, 129, 254
- Yadavalli, S. K., Quarles, B., Li, G., & Haghighipour, N. 2020, Monthly Notices of the Royal Astronomical Society, 499, 1506
- Yang, J., Cowan, N. B., & Abbot, D. S. 2013, The Astrophysical Journal Letters, 771, L45