Structural and Magnetic Properties of Fe-Al alloys: an Ab initio Studies

Mikhail A. Zagrebin, Mariya V. Matyunina*, Alexey B. Koshkin, Vladimir V. Sokolovskiy, Vasiliy D. Buchelnikov Chelyabinsk State University, 454001 Chelyabinsk, Russia

Abstract

In the framework of density functional theory, the structural and magnetic properties of $\text{Fe}_{100-x}\text{Al}_x$ alloys ($5 \leq x \leq 25$ at.%) with the different structural order are investigated. Using the Korringa-Kohn-Rostoker Green's function method with a coherent potential approximation, the equilibrium lattice parameters, ground-state energy, and shear moduli for D0_3 , B2, and A2 structures are calculated. For all structures, the optimized lattice constant increases while the shear modulus demonstrates a decreasing behavior with increasing Al content. The tetragonal magnetostriction constants are estimated by the torque method. The A2 and B2 structures provide a positive contribution to the tetragonal magnetostriction. With the help of Monte Carlo simulations of the Heisenberg model, the Curie temperatures are obtained in a wide concentration range.

Keywords: Ab initio methods, Monte Carlo simulations, Curie temperature, Shear modulus, Magnetostriction

1. Introduction

Fe-Al alloys are attractive materials that exhibit a good oxidation and sulfidation resistance, excellent resistance to abrasive wear and erosion, high strength, relatively low density and high magnetic permeability [1, 2, 3]. Due to these unique properties, Fe-Al alloys are promising as the high-temperature functional

 $Email\ address:\ {\tt matunins.fam@mail.ru}\ ({\tt Mariya\ V.\ Matyunina})$

^{*}Corresponding author

materials for magnetic and diffusion barrier applications, and interconnections in microelectronics corrosion stability. The functional properties of ordered alloys strongly depend on their phase structure. According to the experimental phase diagram (see Fig. 1), three bcc structures (A2, B2 and D0₃) with different degrees of order are formed for iron-rich region depending on temperature and composition. This fact makes Fe-Al attractive for study of ordering reactions since bcc structure is stable in the wide concentration and temperature range. In the concentration range up to ≈ 19 at.%Al there is the α -region with disor-

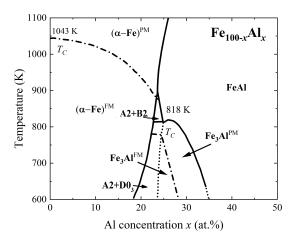


Figure 1: Experimental phase diagram of $Fe_{100-x}Al_x$ ($0 \le x \le 50$) adapted from [6]. The dash-dotted lines mark the transitions from ferromagnetic (FM) to paramagnetic (PM) α -Fe and Fe₃Al. Dotted line between about 23 and 24 at.% Al indicates (α -Fe + Fe₃Al)/Fe₃Al boundary.

dered bcc A2 (α -Fe) phase. Whereas the ordered phases based on B2 (FeAl) and D0₃ (Fe₃Al) structures form with a higher Al content [1, 3, 4, 5]. The D0₃ phase is stable below 825 K for compounds with 18 < x < 37 at.%Al while the B2 phase occurs in concentration range between 23 and 54 at.% Al depending on temperature (see Fig. 1). In general, there are two "order-disorder" (B2 \rightarrow A2 and D0₃ \rightarrow B2) and one paramagnetic (PM) \rightarrow ferromagnetic (FM) (A2^{PM} \rightarrow A2^{FM}) transformation for Fe-Al compounds [3, 6]. Both transformations (B2 \rightarrow A2 and D0₃ \rightarrow B2) are the second order ones, B2 \rightarrow A2 observes for

compounds with 23 < x < 45 at.%Al whereas $D0_3 \rightarrow B2$ takes place in the narrow concentration range and the maximal transition temperature of 818 K is observed at 26.5 at.%.

It should be noted that the Fe-Al phase diagram includes some features related to the areas of the coexistence of these three structures. One of them is the small triangular area between 815 and 900 K for compositions with 21.3 < x < 22.8at.%Al where the FM disordered A2 phase coexists with the PM B2 phase [3, 6, 7]. The other feature is the two-phase (A2 and D0₃) region in the concentration range from 18 to 25 at.% below 814 K. This region is characterized by the first-order "order-disorder" transition.

The tetragonal magnetostriction λ_{001} of Fe-Al alloys has an unusual dependence as for Fe-rich Fe-Ga alloys [8]. Room temperature magnetostriction measurements of Fe-Al alloys indicated a five-fold rise in magnetostriction with Al content up to 30% Al. Nevertheless, the λ_{001} values for Fe-Al are smaller as compared to the Fe-Ga system. This finding can be explained by less magnitude of magnetoelastic constant $-b_1$ and the decreasing of shear modulus C' with Al content, which is not so large also as for Fe-Ga [8].

The aim of this paper is a complex study of structural and magnetic properties of $\text{Fe}_{100-x}\text{Al}_x$ ($5 \le x \le 25$ at.%) alloys by the density functional theory at zero temperature with the finite-temperature Monte Carlo (MC) simulations.

2. Methodology and calculation details

The *ab initio* calculations were performed using the spin-polarized relativistic Korringa-Kohn-Rostoker code (SPR-KKR) [9] implementing the KKR Green's function multiple scattering theory. The exchange correlation energy was carried out in the Perdew–Burke–Ernzerhof (PBE) [10] generalized gradient approximation (GGA). The single-site coherent potential approximation (CPA) successfully describing the properties of many compositionally disordered alloy systems was used to create the off-stoichiometric compositions. An impurity of each atom type, Fe or Al, is placed in an effective CPA medium and then

considers the alloy to be described by the weighted average of the two different impurity solutions. As shown in [11], although the CPA deals with disorder systems, it can describe long-range order systems too.

The electronic structure calculations of $Fe_{100-x}Al_x$ ($5 \le x \le 25$ at.%) were performed using the spin-polarized scalar-relativistic mode for three crystal cubic structures with different atomic order. The fully ordered D0₃ structure with space group $Fm\bar{3}m$ (No. 225) was created by the unit cell consisting of four atoms. The Al and Fe atoms were located at the 4a (0; 0; 0) Wyckoff position, the Fe atoms were occupied 4b (0.5; 0.5; 0.5) and 8c (0.25; 0.25; 0.25) Wyckoff positions. For stoichiometric Fe₇₅Al₂₅, 4a site was fully occupied by Al. The partially ordered B2 phase with space group $Pm\bar{3}m$ (No. 221) was created using two atoms per unit cell, where Fe and Al atoms randomly were occupied the 1b (0.5; 0.5; 0.5) site while 1a (0; 0; 0) site was occupied by Fe atoms. For disordered A2 phase ($Im\bar{3}m$ space group, No. 229) Fe and Ga atoms were distributed at the 2a (0; 0; 0) Wyckoff position. The calculations of optimized lattice constants were performed as single-point energy calculations at several different volumes for each structure under study. To evaluate equilibrium volume more precisely, the total energy curves as a function of volume were fitted by the Birch-Murnaghan equation of state.

For the determination of tetragonal shear modulus C', the cubic structures were deformed from their optimized geometries along the z axis assuming a volume-conserving mode $\varepsilon_x = \varepsilon_y = -1/2\varepsilon_z$ in the range of $\varepsilon = \pm 2\%$. C' was calculated from the ε_z -dependent total energy $E_{\text{tot.}}$ according to the following equation [12],

$$C' = \frac{(C_{11} - C_{12})}{2} = \frac{1}{3V_0} \frac{d^2 E_{\text{tot.}}}{d\varepsilon^2}$$
 (1)

here V_0 is the equilibrium volume of the unit cell.

For A2, B2, D0₃ cubic structures, magnetostrictive coefficient λ_{001} was determined through the tetragonal dependence of magnetocrystalline anisotropy energy E_{MCA} as [12]

$$\lambda_{001} = \frac{2}{3V_0C'} \frac{dE_{\text{MCA}}}{d\varepsilon} = -\frac{b_1}{3C'},\tag{2}$$

here, $-b_1$ is magnetoelastic constant. The $E_{\rm MCA}$ was calculated using the torque method implemented in the SPR-KKR package.

The Heisenberg exchange parameters J_{ij} were evaluated by way of KKR multiple scattering formalism proposed by Liechtenstein et al. [13]. The spin-polarized scalar-relativistic Dirac Hamiltonian mode and PBE approach for exchange-correlation potential were considered to calculate the J_{ij} parameters as a function of distance between interacting atoms. Using the calculated J_{ij} and Fe magnetic moments (μ^{Fe}) as input data, the finite-temperature MC simulations of Heisenberg model without magnetic field and anisotropy terms were done.

$$\mathcal{H} = -\sum_{ij} J_{ij} \mathbf{S}_i \mathbf{S}_j. \tag{3}$$

Here, $\mathbf{S}_i = (S_i^x, S_i^y, S_i^z)$ is a classical Heisenberg spin variable $|S_i| = 1$. The J_{ij} were taken into account up to the 6 coordinational spheres and can be ferromagnetic (FM, $J_{ij} > 0$) or antiferromagnetic (AFM, $J_{ij} < 0$). The modelling was performed on a 3925 atoms lattice with periodic boundary conditions using the Metropolis algorithm [14]. The MC step at each site corresponded to an enumeration of randomly selected N lattice sites, where N is the number of atoms in the lattice. For a given temperature, the number of MC steps at each site was 5×10^5 . The magnetic order parameter m and total magnetization M are defined by the following way,

$$m^{\text{Fe}} = \frac{1}{N^{\text{Fe}}} \sum_{i} \sqrt{(S_i^x)^2 + (S_i^y)^2 + (S_i^z)^2},$$

$$M = 3\mu^{\text{Fe}} m^{\text{Fe}},$$
(4)

Curie temperature (T_C) was estimated from temperature dependencies of magnetization by plotting $M^{1/\beta(T)}$ function that decreases almost linearly with increasing temperature. The intersection of $M^{1/\beta}(T)$ curve with the T axis indicates T_C . Here, β is the critical index, and it is equal to 0.3646 for the three-dimensional Heisenberg model [15].

3. Results and discussion

In the first step of our calculations, we have done the geometric optimization of cubic crystal structures. The calculated ground-state energies summarized in Table 1 show that the D0₃ structure has the lowest energy for all considered compounds. The energy difference between B2 and D0₃ structure ($\Delta E_0^{\rm B2-D0_3}$) is smaller than the respective values for A2 and D0₃ ones ($\Delta E_0^{\rm A2-D0_3}$). For both structures, the $\Delta E_0^{\rm B2-D0_3}$ and $\Delta E_0^{\rm A2-D0_3}$ are increasing functions of Al concentration and they reach 65 meV/atom and 101 meV/atom for stoichiometric Fe₇₅Al₂₅, respectively. According to the experimental data, the B2 structure

Table 1: The ground state energy E_0 (eV/atom) of $\mathrm{Fe}_{100-x}\mathrm{Al}_x$ ($5 \leq x \leq 25$ at.%) with different cubic crystal structures, obtained via *ab initio* calculations at zero temperature.

x, at.%	$D0_3$	$\mathrm{B2^{FM}}$	$\mathrm{B2^{NM}}$	A2
5	-33219.647	-33219.644	-33219.179	-33219.642
10	-31818.911	-31818.898	-31818.488	-31818.893
15	-30418.175	-30418.148	-30417.800	-30418.137
18	-29577.735	-29577.697	-29577.390	-29577.681
20	-29017.442	-29017.397	-29017.117	-29017.376
21	-28737.296	-28737.247	-28736.981	-28737.223
24	-27896.859	-27896.797	_	-27896.764
25	-27616.713	-27616.648	-27616.437	-27616.612

is paramagnetic [16]. However, ab initio calculations generally predict a FM ground state for B2 phase [17, 18] as in our case (see Table 1). There are two ways to explain this finding. One is the presence of defects in an experimental sample that have a strong influence on the magnetic state. The other is the fact that the magnetic state depends strongly on the degree of chemical order [17]. As it was shown by Mohn et al. [19] and Rhee et al. [18] the correct ab initio prediction of magnetic state could be done by describing exchange and correlation within the local-density approximation including Hubbard parameters (LDA +U). In the present work, we performed electronic structure

calculations for the nonmagnetic state of the B2 phase (labeled B2^{NM}) with an account of exchange-correlation energy in GGA approximation. As can be seen from Table 1 the obtained ground state energies for the nonmagnetic state of B2 are higher than those for the disordered A2 structure. In further discussion, all results for the B2 structure will be present in the FM state.

Fig. 2 (a) shows the equilibrium lattice parameter a_0 ($a_0/2$ for D0₃) of phases corresponding to a minimum value of energy E_0 as a function of Al concentration for D0₃, B2, and A2 structures of Fe_{100-x}Al_x alloys in comparison with available experimental data taken from [4, 20]. For all cubic structures calculated herein,

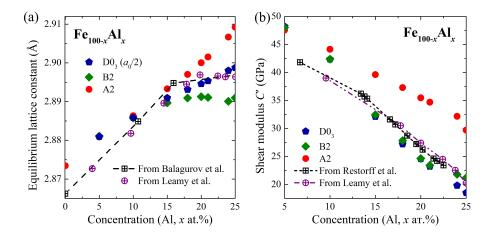


Figure 2: (Color online) (a) Calculated lattice parameters a_0 ($a_0/2$ for D0₃) and (b) shear moduli as a function of the Al composition of Fe_{100-x}Al_x ($5 \le x \le 25$ at.%) alloys with A2, B2 and D0₃ structures. The experimental results at room temperature were taken from Leamy et al. [4], Balagurov et al. [20], and Restorff et al. [21].

the lattice parameter is found to increase with increasing Al content. The differences between $a_0^{\rm A2}-a_0^{\rm D0_3}$ and $a_0^{\rm D0_3}-a_0^{\rm B2}$ increase too and numerically are quite similar. At the 18 at.% of Al concentration, data for A2 and D0₃ are equally distant from the dash experimental line. With further increasing of Al content, the slope of the theoretical curve $a_0^{\rm A2}(x)$ becomes higher than the experimental one. The $a_0^{\rm D0_3}(x)$ curve slope is similar to the experiment

that corresponds to neutron diffraction experiments by Balagurov et al. [20]. According to [20], the $D0_3$ phase corresponds to the main structural phase in the range from 21 to 34 at.%.

The concentration dependencies of calculated shear moduli of $D0_3$, B2, and A2 structures are shown in Fig. 2 (b). For comparison, experimental data taken from works [4, 21] are plotted on the graph. The C' decreases linearly with increasing Al content, and magnitudes of shear modulus for considered structures are close to each other for Al content up to 10 at.%. The anomaly in the C' behavior takes place for compounds with x > 15 at.% Al. It could be related to the structural transformations which occur in the alloys as indicated by the atomic volume changes (See Fig. 2 (a)). Thus a difference in the C' behavior between $D0_3(B2)$ and A2 has been attributed to the transition from disordered to ordered phase [22].

Let us consider next the results of the magnetocrystalline anisotropy energy calculations E_{MCA} for $\text{Fe}_{100-x}\text{Al}_x$ ($5 \leq x \leq 25$ at.%) with A2, D0₃ and B2 structures using the torque method. To demonstrate the tendency of $E_{\text{MCA}}(\varepsilon)$ behavior for all structures, in Fig. 3 we show the results for compounds with x = 10, 20, 24 at.%. For A2 and B2 structures, the strain dependencies of $E_{\text{MCA}}(\varepsilon)$ demonstrate the linear behavior with a positive slope, which slightly increases for the A2 phase and it is nearly constant for the B2 phase with increasing Al content. In the case of D0₃ structure, an increase in Al content 20 at.% leads to linear decrease of $E_{\text{MCA}}(\varepsilon)$ curve and the slope of $E_{\text{MCA}}(\varepsilon)$ is changed from positive to negative for $\text{Fe}_{80}\text{Al}_{20}$.

The theoretical results of tetragonal magnetostriction λ_{001} calculated by Eq. (2) are presented in Fig. 4. As can be seen, the A2 and B2 structures provide a positive contribution on tetragonal magnetostriction, while D0₃ has a positive magnitude only up to 18 at.%. This tendency is dependent on E_{MCA} behavior. The higher values of theoretical shear moduli C' could explain the numerically lesser value of λ_{001} for the A2 structure compared with the B2 phase. A similar investigation of tetragonal magnetostriction using the torque method was done for Fe-Ga alloys [23]. It has been shown that the main contribution to

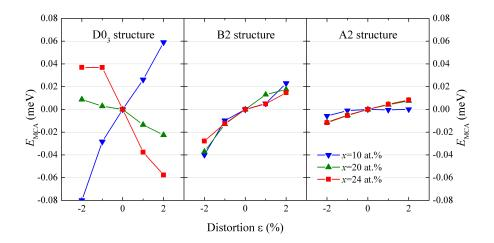


Figure 3: (Color online) Calculated strain dependencies of magnetocrystalline anisotropy energy E_{MCA} of $\text{Fe}_{100-x}\text{Al}_x$ ($x=10,\ 20,\ 24\ \text{at.\%}$) with D0₃, B2, and A2 structures.

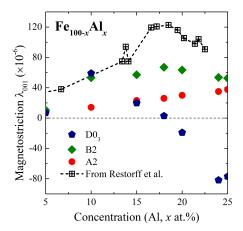


Figure 4: (Color online) Calculated tetragonal magnetostriction constants of $\text{Fe}_{100-x}\text{Al}_x$ ($5 \le x \le 25$ at.%) with D0₃, B2, and A2 structures. The experimental results were taken from Restorff et al. [21].

tetragonal magnetostriction in the region of Ga concentrations $21 \le x \le 25$ at.% makes the B2 phase. One of the earliest models proposed to explain the giant magnetostriction of Fe-Ga alloys was the question of Ga 2-nd nearest-neighbor (B2-like) pairing [24]. In the D0₃-like ordered phase, this pairing is strongly

suppressed.

The magnetic exchange coupling parameters J_{ij} were calculated using the equilibrium lattice parameters and the SPR-KKR package by employing CPA. We considered the FM state of D0₃, B2 and A2 structures of Fe_{100-x}Al_x ($5 \le x \le 25$). In general, the J_{ij} shows damping oscillatory behavior for all compositions and structures under-considered. The largest FM-interaction observes between the first nearest neighbour of Fe-Fe atoms. Fig. 5(a)–(c) show the exchange as a function of distance d/a between atoms i and j for D0₃, B2, and A2 structures in composition with 24 at.% of Al content. Calculated J_{ij} between first neighbors of iron atoms as a function of Al concentration is depicted in Fig. 5 (d). As we mentioned in Section 2, in the fully ordered $D0_3$ structure, the Fe atoms are located on the 4a, 4b, and 8c Wyckoff positions. In the B2 phase, Fe atoms occupy 1b and 1a Wyckoff positions, and in A2, there is one type of iron on the 2a Wyckoff position. According to these locations, in fig. 5 all Fe atoms are marked with the subscripts. For the D₀₃ and B₂ structures, the intersublattice interactions Fe_{4b} - Fe_{8c} and Fe_{1b} - Fe_{1a} provide the largest contribution to the exchange due to shorter distances compared to the intrasublattice interactions. As can be seen in fig. 5 (d), for the D0₃ and A2 structures, the behavior of $J_{ij}(x)$ curves are similar to each other and the largest values of J_{ij} are obtained in composition Fe₇₅Al₂₅. In the case of the B2 structure, the J_{ij} is a decreasing function of Al content.

The constants of magnetic exchange interactions and magnetic moments obtained from ab initio calculations were used as input parameters to simulate the temperature dependences of magnetization and to estimate the Curie temperatures using Monte Carlo simulation. The calculated Curie temperatures for $D0_3$, B2 and A2 structures are listed in Table 2. It follows from experimental results, for the A2 structure, Curie temperatures continuously decrease with increasing A1 concentration. In opposite to experimental results, calculated Curie temperature dependence for A2 structure has a maximum value at 10 at.%. Curie temperatures for B2 and $D0_3$ phases also increase up to 18 (for B2) and 20 (for $D0_3$) at.% and then decrease. It should be noted calculated Curie temperatures

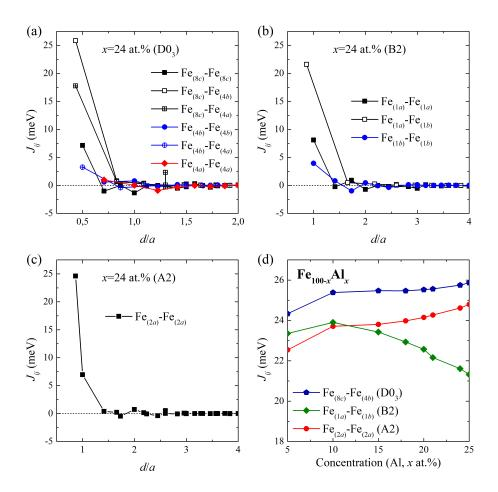


Figure 5: (Color online) Calculated exchange coupling parameters J_{ij} as a function of distance (d/a) between atoms i and j for (a) D0₃, (b) B2, and (c) A2 structures of Fe₇₆Al₂₄ alloy. (d) Calculated J_{ij} between first neighbors of iron atoms as a function of Al concentration of Fe_{100-x}Al_x (5 \leq x \leq 25). The subscripts of Fe atoms correspond to Wyckoff positions.

have overestimated values in comparison to experimental data. This tendency could be explained by increasing magnetic exchange interaction parameters J_{ij} (See Figure 5).

Table 2: Curie temperatures T_C (K) of $\text{Fe}_{100-x}\text{Al}_x$ ($5 \le x \le 25$) with D0₃, B2, and A2 structures, obtained via MC calculations. For comparison experimental data from [6] are shown.

x, at.%	MC calculations (T_C)			Experiment (T_C)	
	$D0_3$	B2	A2	$D0_3$	A2
5	907	1235	1213	_	1035
10	1159	1350	1258	_	1018
15	1300	1360	1238	_	991
18	1328	1369	1214	_	967
20	1338	1349	1193	_	937
21	1345	1334	1175	_	_
24	1250	1218	1131	781	_
25	1074	1206	1127	758	_

4. Conclusion

The complex investigation of structural and magnetic properties of $Fe_{100-x}Al_x$ alloys ($5 \le x \le 25$ at.%) was done by means of *ab initio* methods and Monte Carlo simulations. Experimentally observed crystal structures $D0_3$, B2, and A2 were considered. Conducted theoretical calculations of the ground state energies showed that all considered phases are stable, while $D0_3$ is energetically favourable for the whole Al concentration range. It was found that the calculated equilibrium lattice constants increased with Al content. In the range from 20 to 25 at.%, the theoretical data of a_0 for the $D0_3$ phase are closer to the experiment that corresponds to the existence of $D0_3$ as the main structural phase. Shear moduli C' of A2, B2 and $D0_3$ structures are linearly decreased with adding Al atoms in compositions. The significant difference between $D0_3$ (B2) and A2 values of C' in an area higher than 15 at.% Al content could be related to the atomic volume changes.

In A2 and B2 structures, the tetragonal magnetostriction constants are positive, while in D0₃, this parameter is positive only up to 18 at.%. This tendency

depends on magnetocrystalline anisotropy energy behaviour as a function of Al content. It was shown that the obtained values of λ_{001} for the B2 structure are closer to the experimental one. This result could be explained by the proposed model of formation B2-like short-range order that provide the giant magnetostriction in Fe-based alloys.

Using exchange interaction constants as input parameters, the Curie temperatures were estimated with the help of Monte Carlo simulations. The calculated Curie temperature dependence for the A2 structure has a maximum value at 10 at.% while from experimental results, for the A2 structure, Curie temperatures continuously decrease with increasing of Al concentration.

Acknowledgment

This work was supported by the Ministry of Science and Higher Education of the Russian Federation within the framework of the Russian State Assignment under contract No. 075-00992-21-00. MVM gratefully acknowledges the Advanced science research foundation of the Chelyabinsk State University.

References

- J. R. Knibloe, R. N. Wright, C. L. Trybus, V. K. Sikka, Microstructure and mechanical properties of Fe₃Al alloys with chromium, J. Matter. Sci. 74 (1993) 2040–2048.
- [2] M. Eggersmann, H. Mehrer, Diffusion in intermetallic phases of the Fe-Al system, Philos. Mag. A 80 (2000) 1219–1244.
- [3] O. Ikeda, I. Ohnuma, R. Kainuma, K. Ishida, Phase equilibria and stability of ordered BCC phases in the Fe-rich portion of the Fe-Al system, Intermetallics 9 (2001) 755–761.
- [4] H. J. Leamy, E. D. Gibson, F. X. Kayser, The elastic stiffness coefficients of iron-aluminum alloys – I. Experimental results and thermodynamic analysis, Acta Metall. Mater. 15 (1967) 1827–1838.

- [5] N. V. Ershov, Yu. P. Chernenkov, V. A. Lukshina and O. P. Smirnov, Short-Range Order in α-FeAl Soft Magnetic Alloy, Phys. Solid State 60 (2018) 1661–1673.
- [6] F. Stein, M. Palm, Re-determination of transition temperatures in the Fe–Al system by differential thermal analysis, Int. J. Mat. Res. 98 (2014) 580–588.
- [7] H. Okamoto, P. A. Beck, Phase relationships in the iron-rich Fe-AI alloys, Metal. Trans. 2 (1971) 569–574.
- [8] A.E. Clark, J.B. Restorff, M. Wun–Fogle, D. Wu, and T.A. Lograsso, Temperature dependence of the magnetostriction and magnetoelastic coupling in $\text{Fe}_{100-x}\text{Al}_x$ ($x=14.1,\ 16.6,\ 21.5,\ 26.3$) and $\text{Fe}_{50}\text{Co}_{50}$, J. Appl. Phys. 103 (2008) 07B310.
- [9] H. Ebert, D. Ködderitzsch, J. Minár, Calculating condensed matter properties using the KKR-Green's function method—recent developments and applications, Rep. Prog. Phys. 28 (2011) 096501.
- [10] J. P. Perdew, K. Burke, M. Ernzerhof, Generalized Gradient Approximation Made Simple, Phys. Rev. Lett. 77 (1996) 3865–3868.
- [11] J. Banhart, G. Czycholl, Electrical conductivity of long-range-ordered alloys, Europhys. Lett., 58 (2) (2002) 264—270.
- [12] H. Wang, Y.N. Zhang, R.Q. Wu, L.Z. Sun, D.S. Xu, Z.D. Zhang, Understanding strong magnetostriction in $\text{Fe}_{100-x}\text{Ga}_x$ alloys, Sci. Rep.-UK 3 (2013) 3521.
- [13] A.I. Liechtenstein, M.I. Katsnelson, V.A. Gubanov, Exchange interactions and spin-wave stiffness in ferromagnetic metals, J. Phys. F Met. Phys. 14 (7) (1984) L125.
- [14] D.P. Landau, K. Binder, A Guide to Monte Carlo Simulations in Statistical Physics, Cambridge, 2014.

- [15] K. Huang, Statistical mechanics, Wiley, 1987.
- [16] K. Miyatani, S. Iida, Magnetic Susceptibility and NMR Studies of XAl-Type Intermetallic Compounds (X= Ni, Co and Fe), J. Phys. Soc. Japan, 25(4) (1968) 1008–1016.
- [17] F. Lechermann, F. Lechermann, F. Welsch, C. Elsässer, C. Ederer, M. Fähnle, J.M. Sanchez, B. Meyer, Density-functional study of Fe₃Al: LSDA versus GGA. Phys. Rev. B, 65(13) (2002) 132104.
- [18] J.Y. Rhee, Optical properties of correlation-induced paramagnetic FeAl alloy. J. Appl. Phys. 96(12) (2004) 7018-7021.
- [19] P. Mohn, C. Persson, P. Blaha, K. Schwarz, P. Novák, H. Eschrig, Correlation induced paramagnetic ground state in FeAl. Phys. Rev. Lett. 87(19) (2001) 196401.
- [20] A. M. Balagurov, I. A. Bobrikov, I. S. Golovin, Effects of Ordering in Fe-xAl Alloys, JETP Lett. 110 (2019) 585–591.
- [21] J. B. Restorff, M. Wun-Fogle, K. B. Hathaway, A. E. Clark, Th. A. Lo-grasso, G. Petculescu, Tetragonal magnetostriction and magnetoelastic coupling in Fe-Al, Fe-Ga, Fe-Ge, Fe-Si, Fe-Ga-Al, and Fe-Ga-Ge alloys, J. Appl. Phys. 111 (2012) 023905.
- [22] J. R. Cullen, A. E. Clark, M. Wun-Fogle, J. B. Restorff, T. A. Lograsso, Magnetoelasticity of Fe-Ga and Fe-Al alloys, J. Magn. Magn. Mater., 226– 230 (2001) 948–949.
- [23] M.V. Matyunina, M.A. Zagrebin, V.V. Sokolovskiy, V.D. Buchelnikov, Magnetocrystalline anisotropy calculation of Fe-Ga alloys by the magnetic torque method, Chelyab. Phys. Math. J. 5(2) (2020) 174–185.
- [24] K.H.J. Buschow, Handbook of Magnetic Materials, North Holland, 2012.