Cepheid Metallicity in the Leavitt Law (C- MetaLL) survey: II. High-resolution spectroscopy of the most metal poor Galactic Cepheids*

E. Trentin, ^{1,2,3}† V. Ripepi, ³ G. Catanzaro, ⁴ J. Storm, ¹ M. Marconi, ³ G. De Somma, ^{3,5} V. Testa, ⁶ I. Musella ³

Accepted XXX. Received YYY; in original form ZZZ

ABSTRACT

Classical Cepheids (DCEPs) are the first fundamental step in the calibration of the cosmological distance ladder. Furthermore, they represent powerful tracers in the context of Galactic studies. We have collected high-resolution spectroscopy with UVES@VLT for a sample of 65 DCEPs. The majority of them are the faintest DCEPs ever observed in the Milky Way. For each target, we derived accurate atmospheric parameters, radial velocities, and abundances for 24 different species. The resulting iron abundances range between +0.3 and -1.1 dex with the bulk of stars at $[Fe/H] \sim -0.5$ dex. Our sample includes the most metal-poor DCEPs observed so far with high-resolution spectroscopy. We complement our sample with literature data obtaining a complete sample of 637 DCEPs and use Gaia Early Data Release 3 (EDR3) photometry to determine the distance of the DCEPs from the Period-Wesenheit-Metallicity relation. Our more external data trace the Outer arm (at Galactocentric radius (R_{GC}) \sim 16–18 kpc) which appears significantly warped. We investigate the metallicity gradient of the Galactic disc using this large sample, finding a slope of -0.060 ± 0.002 dex kpc⁻¹, in very good agreement with previous results based both on DCEPs and open clusters. We also report a possible break in the gradient at R_{GC} =9.25 kpc with slopes of -0.063 ± 0.007 and -0.079 ± 0.003 dex kpc⁻¹ for the inner and outer sample, respectively. The two slopes differ by more than 1 σ . A more homogeneous and extended DCEPs sample is needed to further test the plausibility of such a break.

Key words: Stars: distances — Stars: variables: Cepheids — Stars: abundances – Stars: fundamental parameters – Galaxy: disc

1 INTRODUCTION

Classical Cepheids (DCEPs) are fundamental astrophysical objects. Since their discovery, the period-luminosity (PL) and period-Wesenheit (PW) relations that hold for these pulsators, represent the base for the cosmic distance scale (e.g. Leavitt & Pickering 1912; Madore 1982; Caputo et al. 2000; Riess et al. 2016). Once calibrated by means of geometric methods such as trigonometric parallaxes, eclipsing binaries and water masers, these relations can be used to calibrate secondary distance indicators like Type Ia Supernovae (SNe), which are sufficiently powerful to reach the unperturbed Hubble flow, allowing us to measure the Hubble constant (H_0 , see eg. Sandage & Tammann 2006; Freedman et al. 2012; Riess et al. 2016, 2019, 2021b, and references therein).

In recent years this topic has been at the center of a heated debate as the values of H_0 based on the cosmic distance scale (e.g. Verde et al. 2019; Riess et al. 2021a, and references therein) are in significant dis-

agreement with those estimated from the Planck Cosmic Microwave Background (CMB) measurements under the flat Λ Cold Dark Matter (Λ CDM) model. The latest estimate of H_0 from the cosmic distance scale is H_0 =73.04±1.04 km s⁻¹ Mpc⁻¹ (Riess et al. 2021b), which is 5σ different from the value estimated by Planck+ Λ CMB, namely H_0 =67.4±0.5 km s⁻¹ Mpc⁻¹ (Planck Collaboration et al. 2020). This discrepancy, known as the H_0 tension, has still unknown origins, in spite of many observational and theoretical efforts to study the possible causes as well as residual systematics(see e.g. Dainotti et al. 2021; Freedman 2021; Riess et al. 2021a, and reference therein).

In this context, it is crucial to identify any residual systematic effect which could in principle affect the cosmic distance scale path to the measure of H_0 . One of the most controversial candidates is the metallicity dependence of the DCEP PL and PW relations. Several recent results based on Gaia mission Data Release 2 (DR2 Gaia Collaboration et al. 2016, 2018) and Early Data Release 3 (EDR3 Gaia Collaboration et al. 2021) parallaxes are indeed in disagreement one each other (see e.g. Groenewegen 2018; Ripepi et al. 2019, 2020; Riess et al. 2021b; Breuval et al. 2021; Ripepi et al. 2021a, 2022). To overcome these difficulties and to establish accurately the metallicity dependence of the DCEPs PL and PW relations and its impact on the measure of H_0 , we undertook a project dubbed C-MetaLL (Cepheid - Metallicity in the Leavitt Law) which is fully described in Ripepi

¹Leibniz-Institut für Astrophysik Potsdam (AIP), An der Sternwarte 16, D-14482 Potsdam, Germany

²Institut für Physik und Astronomie, Universität Potsdam, Haus 28, Karl-Liebknecht-Str. 24/25, D-14476 Golm (Potsdam), Germany

³INAF-Osservatorio Astronomico di Capodimonte, Salita Moiariello 16, 80131, Naples, Italy

⁴INAF-Osservatorio Astrofisico di Catania, via Santa Sofia 78, 95125, Catania, Italy

⁵Istituto Nazionale di Fisica Nucleare (INFN)-Sez. di Napoli, Via Cinthia, 80126 Napoli, Italy

⁶INAF – Osservatorio Astronomico di Roma, via Frascati 33, I-00078 Monte Porzio Catone, Italy

^{*} Based on observations European Southern Observatory programs P105.20MX.001/P106.2129.001

[†] E-mail: etrentin@aip.de

¹ The Weseheit magnitudes are quantities that are reddening free by construction, once the reddening law is known (see Madore 1982)

et al. (2021a). One of the immediate objectives of the project is to measure the chemical abundance of a sample of 250-300 Galactic DCEPs through high-resolution spectroscopy, specifically aiming at enlarging as much as possible the metallicity range of the targets towards the metal-poor regime ([Fe/H] < -0.4 dex), where only a few objects are present in the literature.

Here we present the spectroscopic observations of a considerable sample (i.e. 65 objects) of recently discovered faint DCEPs whose Galactocentric distance, $R_{GC} > 15$ kpc, makes them excellent metalpoor candidates (see Section 2.1 for details).

The DCEP sample discussed in this work has not only relevance for the cosmic distance scale, but also for Galactic studies. Indeed, the accurate distances which can be measured for DCEPs allow one to carry out the chemical tagging of the disc and in particular to study how the abundance of the different chemical elements varies with R_{GC} , from the central regions of the MW towards the outer regions of the disc. Many studies exist already in the literature facing this problem with a variety of tracers other than DCEPs, such as OCs (e.g. Cunha et al. 2016; Netopil et al. 2016; Casamiquela et al. 2019; Donor et al. 2020; Spina et al. 2021, just to mention the most recent ones). Focusing on the most recent works using DCEPs, we notice that their majority (Luck & Lambert 2011; Genovali et al. 2014; Luck 2018; Lemasle et al. 2018; Ripepi et al. 2022; da Silva et al. 2022) agree on measured iron gradients in the interval 0.05-0.06 dex kpc⁻¹. However, all these investigations followed the radial gradient of the MW disc only up to about $R_{GC} \sim 13-14$ kpc, not exploring the outer and possibly most metal-poor regions of the disc, with the exception of Minniti et al. (2020), who obtained a metallicity estimate for three DCEPs with 15< R_{GC} <22 kpc, beyond the Galactic bulge. Our sample will allow us increase significantly the number of DCEPs with $R_{GC} > 15$ kpc and get new insights on the metallicity gradient of the MW disc. The application of our sample to the determination of the metallicity dependence of the DCEPs PL/PW relations will be the subject of a separate paper.

2 DATA

2.1 Selection of the targets

Our targets have different characteristics due to the displacement of the MW disc during the different seasons. During the southern winter we can observe in the direction of the Galactic centre, while the opposite is true for the summer season. Given the Galactic gradient, the southern winter and summer seasons allow us to observe DCEPs with solar or super-solar and sub-solar metallicity, respectively. The targets towards the Galactic centre were selected among the list published by Skowron et al. (2019), requiring that the relative error on the parallax published in the Gaia DR2 were better than 20% and that G < 13 mag (note that EDR3 was not available at the time of proposal submission). This limit ensures that the target were observable in less than 1 h (the maximum allowed duration of an "Observing Block" at ESO) in any weather condition (so called ESO "filler program"). To choose the winter sample, we used again the Skowron et al. (2019) catalog, and by relying on the distances therein, we selected the targets with Galactocentric distance larger than 15 kpc. In this way, thanks to the metallicity gradient of the Galactic disc (see e.g. Luck & Lambert 2011; Kovtyukh & Gorlova 2000; Ripepi et al. 2022, and references therein), we could reasonably expect that the large majority of these DCEPs had [Fe/H] values lower than -0.4 dex, which is one of our main aims.

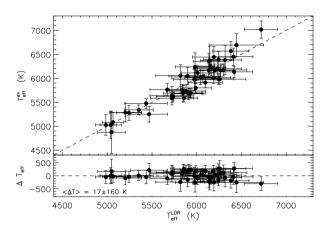


Figure 1. Effective temperatures derived by excitation potential of neutral iron lines versus those derived by LDR. The upper panel shows the direct comparison between the two estimates, while the lower panel displays their differences.

2.2 Observations and data reduction

The spectra analysed in this work have been obtained in the context of two ESO (European Southern Observatory) proposals, namely P105.20MX.001 and P106.2129.001. The observations foreseen for P105 were postponed due to pandemic issues and were collected in service mode between January, 2nd and September, 13th 2021. For P106 the observations were carried out in virtual visitor mode in the period December 12-19, 2020 under very good sky conditions. We used the UVES (Ultraviolet and Visual Echelle Spectrograph²) instrument, attached at the UT2 (Unit Telescope 2) of VLT (Very Large Telescope), placed at Paranal (Chile). We used the red arm equipped with the grism CD#3, covering the wavelength interval 4760–6840 Å, and the central wavelength at 5800 Å. We adopted the 1 arcsec slit, which provides a dispersion of R~47,000. The exposure times and the signal to noise (S/N) for each target are listed in Table 1, together with the identification of the targets, coordinates, period, G magnitude and mode of pulsation.

The data reduction was carried out using the standard UVES pipeline version 6.1.6. which provides fully calibrated spectra. The spectra were normalized using the IRAF task continuum after dividing each spectrum into intervals (usually 3/4) in order to have a better continuum detection in each interval.

3 ABUNDANCE ANALYSIS

3.1 Stellar parameters

The first step when measuring chemical abundances is the estimation of the main atmospheric parameters, namely the effective temperature (T_{eff}) , surface gravity $(\log g)$, microturbulent velocity (ξ) and line broadening parameter (v_{br}), i.e. the combined effects of macroturbulence and rotational velocity (in the case of DCEPs, macroturbulence often represents the dominating factor).

A useful tool extensively adopted in the literature to evaluate the effective temperature, is the line depth ratios (LDR) method (Kovtyukh & Gorlova 2000). This method has the advantage of being

https://www.eso.org/sci/facilities/paranal/instruments/uves.html

Table 1. Properties of the observed stars. From left to right, the columns report: Identification of the star; source ID from Gaia; right ascension and declination at J2000; period in days; pulsation mode (fundamental F, first overtone 1O, mixed-mode (both first and second overtone 1O/2O); G magnitude; distance (in kpc); both exposure time (in seconds) and period of observation (P105 or P106); signal to noise ration at the wavelengths: 5050 and 6300 Å.

ASAS 1906299-1840.5 ASAS 1906299-1840.5 ASAS 1906299-1840.5 ASAS 1906299-1840.5 ASAS 19063298-1851.2 ASAS 190641.2 ASAS 19063298-1851.2 ASAS 19063298-19063298-1851.2 ASAS 19063298-190	exp (s)	S/
ASAS NGO2991-1840.5 ASAS J006091-0754.8 ASAS J006	0 P106	69/
SASA 960679-81521-4 297670298537940140 297670298537940140 297670298537940140 297670298537940140 297670298537940140 297670298537940140 297670298537940140 297670298537940140 297670298537940140 297670298537940140 297670298537940140 297670298537940140 2976702985371 297670	0 P106	48/
SASS IOS784-1521.4 SASS IO7401-3008-4 SS96SS002025781-1424 110,0004-6 SASS IO74025-5814.4 SS38S IO74191-305.6 SS225266952020682 2033354 -47,6679 10,018125 F 12,675 11,91 + 0.09 11,	0 P106	63/
SAS INFA (1974) - 3008.4 5598852026287511424 11,000046	0 P106	58/
SAS JIM9127-58114-4 SAS JIM9127-51833-6 SAS JIM6120-4739-6 SAS JIM6120-4739-6 SAS SAS JIM6120-4739-6 SAS SAS SAIM6120-4739-6 SAS SAS SAIM6120-4739-6 SAS SAS SAIM6120-4739-7 SAS SAS SAIM6120-473-7 SAS SAS SAIM6120-48-8 SAS SAIM6120-473-8 SAS SAIM612-48-8 SAS SAIM6120-473-8 SAS SAIM612-48-8 SAIM612-48-8 SAS SAIM	0 P106	89/1
SAS NBA127-483.36	0 P106	58/
SAS ING-1204739-6 SAS SN-063841-36-0429371 31/2479665772-055588 99-3,07373 2-47701 2.019309 F 14.447 40.64 2.023 14.064 2.	0 P105	42/
SAS SN.063841.36-034927.7 310409549729372032 99.67234 -3.82435 3.860779 F I 4.003 10.45 ± 0.65 2.65 2.65 2.65 2.65 2.65 2.65 2.65 2	0 P105	10/
SAS SN.JO72739-70-252241.1	0 P106	49/
SAS SN-D074354-86-322013.7 \$594991812757424768 11.597856 -22.50378 3.149330 F	0 P106	42/
SAS SN.)091822.17-542444.5 \$310660788148987520 395.9224 54.41227 13.120770 F 13.671 16.84 ± 1.05 17.128 11.128	0 P106	40/
TLAS J101.02.7978-10.2541 30501171/4686674560 102.79785 -102.5419 4.08117 10 13.788 10.43 ± 0.68 1 TLAS J101.210 ± 0.02 ±	0 P106	20/
TLAS J118.8534-310749 559912020403561600 13.85342 -31.07500 17.48149 10 13.8583 10.50 ±0.65.5 10 Q Vol 5516452460238707968 125.52707 -47.30396 3.372479 F 14.251 13.853 ±0.02 ±0.65.5 10 13.9502.634049 586642460238707968 125.52707 -47.30396 3.372479 F 14.251 13.85 ±0.02 ±0.05 ±	0 P106	45/
TLAS JIL3.8534-31.0749	0 P106	42/
Q Vel	0 P106	33/
DIS 113990.2-634049 5864243776985232576 204.95960 61GLE GD-CEP0029 293603665309240576 107.55532 61GLE GD-CEP0129 5614916921960857088 114.04436 -253.6404 7959546 F 14.498 14.1 ± 0.87 3.760EC GD-CEP0123 5616916921960857088 114.04436 -253.6404 7959546 F 14.498 14.1 ± 0.87 3.760EC GD-CEP0123 561692881027868544 115.27174 -22.492471 13.766689 F 12.217 12.23 ± 12.33 ± 7.78 101. 12.55 101. 13.548 9.16 ± 0.61 12.354 13.1 ± 0.87 3.760EC GD-CEP0123 5586922973654572416 116.29912 -36.97476 13.766689 F 12.217 12.20 ± 0.65 102.20 ± 0.65 103.76689 F 12.217 12.20 ± 0.65 103.766690 104.639 117.57081 107.571881 107.577	0 P106	54/
GLE GD-CEP-0089 29360636530924576 107.55532 -15.19940 1.975315 10 13.548 9.16 ± 0.61 1 1 1 1 1 1 1 1 1 1 1 1 1 1 1 1 1 1	0 P106	43/
GLE GD-CEP-0029 3344577418076306944 37.72745 31.87880 5.902352 F 14.975 6.71±0.43 2.930603656309203576 10.015.5532 -15.19940 -17.55352 -15.19940 -17.55352 -15.19940 -17.55352 -15.19940 -17.55352 -15.19940 -17.55352 -15.19940 -17.55352 -17.19940 -17.1982	0 P105	40/
GLE GD-CEP-0129 5614916921960857088 114.04436 -25.36404 7.959546 F 14.498 14.31 ± 0.87 3 (GLE GD-CEP-0123 561595881027868544 115.24714 -22.49207 1.399290 F 15.521 12.83 ± 0.78 4 (GLE GD-CEP-0127 5586922973654572416 116.29912 -36.97476 13.766689 F 12.217 10.92 ± 0.65 1 (GLE GD-CEP-0134 5594799395201492992 117.62511 -23.77881 1.798211 10 10.0 14.639 11.85 ± 0.70 3 (GLE GD-CEP-0156 5544003793739552896 119.74496 -34.07070 2.488076 10 14.639 11.85 ± 0.70 3 (GLE GD-CEP-0159 5534744416711687424 119.86020 4.00.2831 2.368497 F 14.569 11.91 ± 0.69 3 (GLE GD-CEP-0168 5543972789600867328 121.20575 -38.05453 2.116514 10 15.065 12.01 ± 0.71 2 (GLE GD-CEP-0168 5543972789600867328 121.20575 -38.05453 2.116514 10 15.065 12.01 ± 0.71 2 (GLE GD-CEP-0179 5540666145820286848 122.38303 -39.20109 2.236739 10 15.040 12.48 ± 0.90 3 (GLE GD-CEP-018 552137701325930624 122.45845 -43.97773 2.342181 F 1.4277 12.71 +0.79 3 (GLE GD-CEP-018 5533047170051036608 122.93821 -44.17211 2.540510 F 15.004 13.05 ± 0.88 3 (GLE GD-CEP-0186 5533047170051036608 122.93821 -44.17211 2.540510 F 15.004 13.05 ± 0.88 3 (GLE GD-CEP-0186 5533047170051036608 122.93821 -44.17211 2.540510 F 15.004 13.05 ± 0.88 3 (GLE GD-CEP-0186 5533047170051036608 122.93821 -44.17211 2.540510 F 15.004 13.05 ± 0.88 3 (GLE GD-CEP-0186 5533047170051036608 122.93821 -44.17211 2.540510 F 15.004 13.05 ± 0.88 3 (GLE GD-CEP-018 5533047170051036608 122.93821 -44.17211 2.540510 F 15.004 13.05 ± 0.88 3 (GLE GD-CEP-018 553347444749636232 127.31511 -46.74925 2.716676 F 14.837 12.79 ± 0.88 3 (GLE GD-CEP-0247 551578787449636232) 127.31511 -46.74925 2.716676 F 14.837 12.79 ± 0.88 3 (GLE GD-CEP-0247 551578784449636232) 127.31511 -46.74925 2.716676 F 14.837 12.79 ± 0.88 3 (GLE GD-CEP-0234 551578787449636232) 127.31511 -46.74925 2.716676 F 14.837 12.79 ± 0.88 3 (GLE GD-CEP-0234 551578787449636232) 127.31511 -46.74925 2.716676 F 14.837 12.79 ± 0.88 3 (GLE GD-CEP-0234 551578787449636232) 127.31511 -46.74925 2.716676 F 14.837 12.79 ± 0.88 3 (GLE GD-CEP-0234 551578783449636232) 127.31511 -46.74925 2.71667	0 P106	11/
GLE GD-CEP-0127 5586922973654572416 116.29912 -36.97476 13.766689 F 15.521 12.83 ± 0.78 ± 4 (a)	0 P106	49/
GGLE GD-CEP-0134	0 P106	20/
GLE GD-CEP-0156	0 P106	29/
GLE GD-CEP-0159	0 P106	103/
GGLE GD-CEP-0162 GGLE GD-CEP-0163 GGLE GD-CEP-0164 GGLE GD-CEP-0168 GGLE GD-CEP-0168 GGLE GD-CEP-0169 GGLE GD-CEP-0179 S534048803808721664 120.14347 -41.68488 3.516367 F 14.569 11.91 ± 0.69 3.60LE GD-CEP-0176 5533237604747205120 122.05544 -43.25774 1.502544 10 13.934 12.01 ± 0.78 12.48 ± 0.90 3.92.0109 12.236739 10 15.040 12.48 ± 0.90 3.92.0109 12.236739 10 15.040 12.48 ± 0.90 3.92.0109 12.246737 2.34218 F 14.327 12.71 ± 0.79 3.60LE GD-CEP-0181 5521137101325930624 122.95821 -44.17211 2.54.0510 F 15.004 13.05 ± 0.88 13.17 ± 0.82 13.16 ± 0.82 13.17 ± 0.82 13.16 ± 0.83 13.17 ± 0.82 13.16 ± 0.83 13.17 ± 0.82 13.16 ± 0.83 13.17 ± 0.82 13.16 ± 0.83 13.17 ± 0.82 13.16 ± 0.83 13.17 ± 0.82 13.16 ± 0.83 13.17 ± 0.82 13.16 ± 0.83 13.17 ± 0.82 13.16 ± 0.83 13.17 ± 0.82 13.17 ± 0.83 13.17 ± 0.82 13.17 ± 0.83 13.17 ± 0.82 13.17 ± 0.83 13.17 ± 0.82 13.17 ± 0.83 13.1	0 P106	17/
GLE GD-CEP-0168 5534048803808721664 120.14347 -41.68488 3.516367 F 14.569 11.91 ± 0.69 3 GLE GD-CEP-0176 5533237604747205120 122.0575 -38.05453 2.116514 10 13.994 12.01 ± 0.718 2 GLE GD-CEP-0179 5540666145820286848 122.38303 -39.20109 2.236739 10 15.040 12.48 ± 0.90 3 GGLE GD-CEP-0181 5521137101325930624 122.45845 -43.97773 2.342181 F 14.327 12.71 ± 0.79 3 GGLE GD-CEP-0185 5520935444020919296 122.95821 -44.17211 2.540510 F 15.004 13.05 ± 0.88 3 GGLE GD-CEP-0186 5533407170051636608 122.95172 -42.05165 4.764552 F 14.786 13.17 ± 0.82 3 GGLE GD-CEP-0196 5520993099661921536 123.96829 -44.01581 2.808806 F 15.302 12.51 ± 0.79 3 GGLE GD-CEP-0196 5510997491885313280 125.34584 -44.51655 1.681608 10 15.388 12.14 ± 0.84 3 GGLE GD-CEP-0213 5516789701069413504 125.61290 -46.21602 1.446897 10 14.776 12.99 ± 0.84 3 GGLE GD-CEP-0214 5515778734493663323 127.31511 -46.74925 2.716676 F 14.837 12.79 ± 0.83 3 GGLE GD-CEP-0228 551542352654094976 127.55723 -48.20002 2.596410 F 15.176 15.45 ± 1.00 3 GGLE GD-CEP-0224 551578734493663323 129.39394 -49.77017 3.184702 F 14.617 13.92 ± 0.85 3 GGLE GD-CEP-0224 55157873493663032 129.39393 -47.57711 1.649005 F 15.676 15.45 ± 1.00 3 GGLE GD-CEP-0225 5322878146768508800 129.73155 -49.77017 3.184702 F 14.617 13.92 ± 0.85 3 GGLE GD-CEP-0251 5318708901756765320 131.02836 -51.91946 2.984789 F 15.076 16.25 ± 1.03 3 GGLE GD-CEP-0348 531064202548452608 139.98489 -54.44281 2.404135 F 15.225 14.676 0.88 3 GGLE GD-CEP-0348 531064202548452608 139.98489 -54.44281 2.404135 F 12.247 2.24 0.18 3 GGLE GD-CEP-0368 35306782361701530128 140.15438 -56.85302 48.66239 F 13.494 14.48 ± 0.85 3 GGLE GD-CEP-0368 353040978050555000 160.88466 -60.26828 61.01049 F 12.048 2.325 ± 0.04 3 G	0 P106	31/
GLE GD-CEP-0176 GS33237604747205120 GLE GD-CEP-0176 GS33237604747205120 122.05544 -43.25774 -1.502544 10 13.934 12.01 ± 0.71 3.01 ± 0.71 3.01 ± 0.72 GLE GD-CEP-0179 S5340666145820286848 122.38303 -39.20109 2.236739 10 15.040 12.48 ± 0.90 3.01 ± 0.72 3.242181 F 14.327 12.71 ± 0.79 3.01 ± 0.72 3.242181 F 14.327 12.71 ± 0.79 3.01 ± 0.72 4.015165 5520935444020919296 122.93821 -44.17211 2.540510 F 15.040 13.934 12.71 ± 0.79 3.01 ± 1.72 4.025165 4.764552 F 14.786 13.17 ± 0.82 3.01 ± 0.79 3.01 ± 0.79 3.01 ± 0.79 4.01581 3.02 ± 0.71 ± 0.79 3.01 ± 0.79 3.01 ± 0.79 4.01581 3.02 ± 0.71 ± 0.79 3.01 ± 0.79 3.01 ± 0.79 4.01581 3.02 ± 0.71 ± 0.79 3.01 ± 0.79 4.01581 3.02 ± 0.71 ± 0.79 3.01 ± 0.79 4.01581 3.02 ± 0.71 ± 0.79 3.01 ± 0.79 4.01581 3.02 ± 0.71 ± 0.79 4.01581 3.02 ± 0.71 ± 0.79 4.01581 3.02 ± 0.71 ± 0.79 4.01581 3.01 ± 0.78 4.01487 4.014887 4.01487 4.01487 4.01487 4.01487 4.01487 4.01487 4.014887 4.01487 4.01487 4.01487 4.01487 4.01487 4.01487 4.014	0 P106	32/
GLE GD-CEP-0179	0 P106	39/
GLE GD-CEP-0179 5540666145820286848 122.38303	0 P106	26/
GLE GD-CEP-0185 5521137101325930624 122.45845 -43.97273 2.342181 F 14.327 12.71 ± 0.79 3 13.05	0 P106	54/
GLE GD-CEP-0185 5520935444020919296 122.93821 -44.17211 2.540510 F 15.004 13.05 ± 0.88 3.06LE GD-CEP-0186 5533407170051636608 122.95172 -42.05165 4.764552 F 14.786 13.17 ± 0.82 3.06LE GD-CEP-0196 552099309661921536 123.96589 -44.016181 2.808806 F 15.302 12.51 ± 0.79 3.06LE GD-CEP-0206 551997491885313280 125.34584 -44.51655 1.681608 10 15.388 12.14 ± 0.84 3.06LE GD-CEP-0213 5516789701069413504 125.61290 -46.21602 1.446897 10 14.736 12.99 ± 0.84 3.06LE GD-CEP-0214 5543722994310379136 125.64294 -34.40032 2.03692 10 14.376 12.99 ± 0.83 3.06LE GD-CEP-0224 5515778734493663232 127.31511 -46.74925 2.716676 F 14.837 12.79 ± 0.83 3.06LE GD-CEP-0228 5515442352654094976 127.55723 -48.20902 2.596410 F 15.176 15.45 ± 1.00 3.06LE GD-CEP-0225 5322878146768508800 129.73195 -49.77017 31.84702 F 14.6167 13.92 ± 0.85 3.06LE GD-CEP-0252 5322878146768508800 129.73195 -49.77017 31.84702 F 14.6167 13.92 ± 0.85 3.06LE GD-CEP-0316 5310969267622303872 136.56212 -54.93719 2.927582 F 14.566 16.84 ± 1.01 3.06LE GD-CEP-0342 5310717138870439424 139.24329 -53.96897 2.920501 10 14.904 14.48 ± 0.85 3.06LE GD-CEP-0348 531064202548452608 139.98489 -54.4281 2.404135 F 15.225 14.67 ± 0.88 3.06LE GD-CEP-0353 5306782361701536128 140.15438 -56.85402 48.62639 F 13.944 14.89 ± 0.91 1.06LE GD-CEP-0575 5350281236399037696 160.82905 -59.919156 45.449567 F 12.227 5.20 ± 0.34 1.06LE GD-CEP-0575 5350281236399037696 160.82905 -59.919156 45.449567 F 12.227 5.20 ± 0.34 1.06LE GD-CEP-0575 5350281236399037696 160.82905 -59.919156 45.449567 F 12.227 5.20 ± 0.34 1.06LE GD-CEP-0575 5350281236399037696 160.82905 -59.919156 45.449567 F 12.227 5.20 ± 0.34 1.06LE GD-CEP-0575 5350281236399037696 160.82905 -59.919156 45.449567 F 12.227 5.20 ± 0.18 3.06LE GD-CEP-0575 5350281	0 P106	24/
GGLE GD-CEP-0186 5533407170051636608 122.95172 -42.05165 4.764552 F 14.786 13.17 ± 0.82 3.0GLE GD-CEP-0196 5520993099661921536 123.96589 -44.01581 2.808806 F 15.302 12.51 ± 0.79 3.0GLE GD-CEP-0206 551997491885313280 125.61290 -44.51655 1.681608 IO 15.388 12.14 ± 0.84 3.0GLE GD-CEP-0213 5516789701069413504 125.61290 -46.21602 1.446897 IO 14.776 12.99 ± 0.84 3.0GLE GD-CEP-0214 5543722994310379136 125.64924 -34.40032 2.039692 IO 14.330 14.30 ± 0.93 3.0GLE GD-CEP-0224 5515778734493663232 127.31511 -46.74925 2.716676 F 14.837 12.79 ± 0.83 3.0GLE GD-CEP-0228 5515442352654094976 127.55723 -48.20902 2.596410 F 15.176 15.45 ± 1.00 3.0GLE GD-CEP-0258 5515442352654094976 127.55723 -48.20902 2.596410 F 15.176 15.45 ± 1.00 3.0GLE GD-CEP-0252 5322878146768508800 129.73195 -49.77017 3.184702 F 14.617 13.92 ± 0.85 3.0GLE GD-CEP-0252 5322878146768508800 129.73195 -49.77017 3.184702 F 14.617 13.92 ± 0.85 3.0GLE GD-CEP-0316 5310969267622303872 136.56212 -54.93719 2.927582 F 14.586 16.84 ± 1.01 3.0GLE GD-CEP-0342 5310717135870439424 139.24329 -53.96897 2.920501 IO 14.904 14.48 ± 0.85 3.0GLE GD-CEP-0348 5310642025484526208 139.9489 -54.44281 2.404135 F 15.225 14.67 ± 0.88 3.0GLE GD-CEP-0353 53067820361701536128 140.15438 -56.85402 4.862639 F 13.944 14.89 ± 0.91 1.0GLE GD-CEP-0568 5350409780509559040 160.82905 -59.19156 45.449567 F 12.227 5.20 ± 0.34 1.0GLE GD-CEP-0568 5350281236399037696 161.86646 -60.26828 6.1049 F 12.048 2.80 ± 0.18 1.0GLE GD-CEP-0974 585021236399037696 161.86646 -60.26828 6.1049 F 12.048 2.80 ± 0.18 1.0GLE GD-CEP-0974 585021236399037696 161.86646 -60.26828 6.1049 F 12.048 2.80 ± 0.18 1.0GLE GD-CEP-0974 58502153669883888 240.67672 -53.35913 1.523069 IO 13.432 2.25 ± 0.16 3.0GLE GD-CEP-1012 5877982466278766208 2	0 P106	53/
GLE GD-CEP-0196 5520993099661921536 123.96589 -44.01581 2.808806 F 15.302 12.51 ± 0.79 3 3 3 3 3 3 3 3 3	0 P106	29/
GLE GD-CEP-0216 5519997491885313280 125.34584 -44.51655 1.681608 1O 15.388 12.14 ± 0.84 3 GGLE GD-CEP-0213 5516789701069413504 125.61290 -46.21602 1.446897 1O 14.776 12.99 ± 0.84 3 GGLE GD-CEP-0214 5543722994310379136 125.64924 -34.40032 2.039692 1O 14.330 14.30 ± 0.93 3 GGLE GD-CEP-0224 5515778734493663232 127.31511 -46.74925 2.716676 F 14.837 12.79 ± 0.83 3 GGLE GD-CEP-0228 5515423352654094976 127.55723 -48.20902 2.596410 F 15.176 15.45 ± 1.00 3 GGLE GD-CEP-0247 5329302696287713152 129.39239 -47.57711 1.649005 F 15.682 14.36 ± 0.91 GGLE GD-CEP-0252 5322878146768508800 129.73195 -49.77017 3.184702 F 14.617 13.92 ± 0.85 3 GGLE GD-CEP-0252 5322878146768508800 129.73195 -49.77017 3.184702 F 14.586 16.84 ± 1.01 3 GGLE GD-CEP-0348 5310642025484526208 139.98489 -54.44281 2.404135 F 15.225 14.67 ± 0.88 3 GGLE GD-CEP-0348 5310642025484526208 139.98489 -54.44281 2.404135 F 15.225 14.67 ± 0.88 3 GGLE GD-CEP-0516 525525669866274816 156.87433 -59.35961 0.394959 10/20 12.462 2.72 ± 0.18 1 GGLE GD-CEP-0568 535049780509559040 160.82905 -59.19156 45.449567 F 12.227 5.20 ± 0.34 1 GGLE GD-CEP-0575 5350281236399037696 161.68646 -60.26828 6.611049 F 12.048 2.80 ± 0.18 GGLE GD-CEP-0578 5854021702729341952 213.76026 -62.73593 12.540476 F 12.267 3.23 ± 0.20 GGLE GD-CEP-0968 5878906555352293888 219.96841 -60.56111 6.750565 F 12.772 2.17 ± 0.15 GGLE GD-CEP-0974 5854021702729341952 213.76026 -62.73593 12.540476 F 12.267 3.23 ± 0.20 GGLE GD-CEP-0996 587850555352293888 240.67672 -53.54162 4.59433 F 13.239 10.65 ± 0.70 320 GLE GD-CEP-1012 5877982466278766208 223.59745 -60.45781 15.967508 F 12.268 3.53 ± 0.23 GGLE GD-CEP-1012 5877982466278765653376 279.99422 -5.83193 31.523069 1O 13.362 7.09 ± 0.51 GGLE GD-CEP-1317 293496430485760 103.66101 -13.45176 3.868596 F 13.447 9.17 ± 0.15 GGLE GD-CEP-1317 29349613084534085760 103.66101 -13.45176 3.868596 F 13.447 9.17 ± 0.15 GGLE GD-CEP-1337 5613274849104 88.61981 12.53313 3.149580 F 12.527 7.61 ± 0.46 1418 CMa 2936165984303583360 10.587696 -15.54333 3.52	0 P106	22/
GGLE GD-CEP-0213 5516789701069413504 125.61290 -46.21602 1.446897 10 14.776 12.99 ± 0.84 3 1 GGLE GD-CEP-0214 5543722994310379136 125.64924 -34.40032 2.039692 10 14.330 14.30 ± 0.93 3 GGLE GD-CEP-0224 5515778734493663232 127.31511 -46.74925 2.716676 F 14.837 12.79 ± 0.83 3 GGLE GD-CEP-0228 5515442352654094976 127.55723 -48.20902 2.596410 F 15.176 15.45 ± 1.00 3 GGLE GD-CEP-0247 5329302696287713152 129.39239 -47.57711 1.649005 F 15.682 14.36 ± 0.91 4 GGLE GD-CEP-0252 5322878146768508800 129.73195 -49.77017 3.184702 F 14.617 13.92 ± 0.85 3 GGLE GD-CEP-0271 5318708901756763520 131.02836 -51.91946 2.984789 F 15.076 16.25 ± 1.03 3 GGLE GD-CEP-0316 5310969267622303872 136.56212 -54.93719 2.927582 F 14.586 16.84 ± 1.01 3 GGLE GD-CEP-0342 5310717135870439424 139.24329 -53.96897 2.920501 10 14.904 14.48 ± 0.85 3 GGLE GD-CEP-0348 5310642025484526208 139.98489 -54.44281 2.404135 F 15.225 14.67 ± 0.88 3 GGLE GD-CEP-03516 525256669866274816 156.87433 -59.35961 0.394959 10/20 12.462 2.72 ± 0.18 3 GGLE GD-CEP-0516 5252526669866274816 156.87433 -59.35961 0.394959 10/20 12.462 2.72 ± 0.18 3 GGLE GD-CEP-0568 5350409780509559040 160.82905 -59.19156 45.449567 F 12.227 5.20 ± 0.34 1 GGLE GD-CEP-0575 53502812363990379069 161.68646 -60.26828 6.611049 F 12.048 2.80 ± 0.18 1 GGLE GD-CEP-0974 5854021702729341952 213.76026 -62.73593 12.540476 F 12.675 3.23 ± 0.20 2 GGLE GD-CEP-0974 5854021702729341952 213.76026 -62.73593 12.540476 F 12.675 3.23 ± 0.20 2 GGLE GD-CEP-0112 5932882731154933888 249.68641 -60.56111 6.750565 F 12.727 2.17 ± 0.15 GGLE GD-CEP-1210 4256467552765653376 279.99422 -5.83193 35.832378 F 12.380 3.40 ± 0.24 GGLE GD-CEP-1337 5613275454180075264 112.04712 -26.49072 1.307503 10 13.423 13.22 10.65 ± 0.70 ± 0	0 P106	31/
GLE GD-CEP-0214 5543722994310379136 125.64924 -34.40032 2.039692 10 14.330 14.30 ± 0.93 3 3 16LE GD-CEP-0224 5515778734493663232 127.31511 -46.74925 2.716676 F 14.837 12.79 ± 0.83 3 3 16LE GD-CEP-0228 5515442352654094976 127.55723 -48.20902 2.596410 F 15.176 15.45 ± 1.00 3 16LE GD-CEP-0247 5329302696287713152 129.39239 -47.57711 1.649005 F 15.682 14.36 ± 0.91 4 1.06 16.00 16.	0 P106	16/
OGLE GD-CEP-0224 5515778734493663232 127.31511 -46.74925 2.716676 F 14.837 12.79 ± 0.83 33 OGLE GD-CEP-0228 5515442352654094976 127.55723 -48.20902 2.596410 F 15.176 15.45 ± 1.00 3 OGLE GD-CEP-0247 5329302696287713152 129.39239 -47.75711 1.649005 F 15.682 14.36 ± 0.91 4 OGLE GD-CEP-0252 5322878146768508800 129.73195 -49.77017 3.184702 F 14.617 13.92 ± 0.85 3 OGLE GD-CEP-0316 5310969267622303872 136.56212 -54.93719 2.927582 F 14.586 16.84 ± 1.01 3 OGLE GD-CEP-0342 5310717135870439424 139.24329 -53.96897 2.920501 10 14.904 14.48 ± 0.85 3 OGLE GD-CEP-0348 5310642025484526208 139.98489 -54.44281 2.404135 F 15.225 14.67 ± 0.88 3 OGLE GD-CEP-0353 5306782361701536128 140.15438 -56.85402 4.862639 F 13.944	0 P106	36/
CGLE GD-CEP-0228 5515442352654094976 127.55723 -48.20902 2.596410 F 15.176 15.45 ± 1.00 3 OGLE GD-CEP-0247 5329302696287713152 129.39239 -47.57711 1.649005 F 15.682 14.36 ± 0.91 4 OGLE GD-CEP-0252 5322878146768508800 129.73195 -49.77017 3.184702 F 14.617 13.92 ± 0.85 3 OGLE GD-CEP-0316 5310969267622303872 136.56212 -54.93719 2.927582 F 15.076 16.25 ± 1.03 3 OGLE GD-CEP-0346 5310969267622303872 136.56212 -54.93719 2.927582 F 14.586 16.84 ± 1.01 3 OGLE GD-CEP-0342 5310717135870439424 139.24329 -53.96897 2.920501 10 14.904 14.48 ± 0.85 3 OGLE GD-CEP-0348 5310642025484526208 139.98489 -54.44281 2.404135 F 15.225 14.67 ± 0.88 3 OGLE GD-CEP-0516 5255256669866274816 156.87433 -59.19156 45.49567 F 12.227	0 P106	54/
GLE GD-CEP-0247 5329302696287713152 129.39239 -47.57711 1.649005 F 15.682 14.36 ± 0.91 4 GGLE GD-CEP-0252 5322878146768508800 129.73195 -49.77017 3.184702 F 14.617 13.92 ± 0.85 3 GGLE GD-CEP-0271 5318708901756763520 131.02836 -51.91946 2.984789 F 15.076 16.25 ± 1.03 3 GGLE GD-CEP-0316 5310969267622303872 136.56212 -54.93719 2.927582 F 14.586 16.84 ± 1.01 3 GGLE GD-CEP-0342 5310717135870439424 139.24329 -53.96897 2.920501 10 14.904 14.48 ± 0.85 3 GGLE GD-CEP-0348 5310642025484526208 139.98489 -54.44281 2.404135 F 15.225 14.67 ± 0.88 3 GGLE GD-CEP-0353 5306782361701536128 140.15438 -56.85402 4.862639 F 13.944 14.89 ± 0.91 1 GGLE GD-CEP-0516 525525669866274816 156.87433 -59.35961 0.394959 10/20 12.462 2.72 ± 0.18 GGLE GD-CEP-0568 5350409780509559040 160.82905 -59.19156 45.449567 F 12.227 5.20 ± 0.34 GGLE GD-CEP-0889 5859114571927308672 198.46073 -64.44122 45.179934 F 13.232 10.65 ± 0.70 GGLE GD-CEP-0974 5854021702729341952 213.76026 -62.73593 12.540476 F 12.675 3.23 ± 0.20 GGLE GD-CEP-09096 5878506555352293888 219.96841 -60.56111 6.750565 F 12.7277 2.17 ± 0.15 GGLE GD-CEP-1012 5877982466278766208 223.59745 -60.45781 15.967508 F 12.268 3.53 ± 0.23 GGLE GD-CEP-1111 5932882731154933888 240.67672 -53.54162 4.594834 F 13.219 2.25 ± 0.16 GGLE GD-CEP-1285 3329873163744496000 92.63155 9.90423 1.523069 10 13.362 7.09 ± 0.51 GGLE GD-CEP-1337 5613275454180075264 112.04712 -26.49072 1.307503 10 15.423 13.22 ± 0.84 4/1253 Cen 6153387928308811264 189.51591 -38.52351 4.32099 F 13.069 10.95 ± 0.62 1819 Ori 3343252261748847104 88.61981 12.53313 3.149580 F 12.527 7.61 ± 0.46 1480 Maql 4285878256152184832 282.64531 7.12600 18.998974 F 10.999 2.67 ± 0.18 1490 Maql 4285878256152184832 282.64531 7.12600 18.998974 F 10.999 2.67 ± 0.18 1490 Maql 4285878256152184832 282.64531 7.12600 18.998974 F 10.999 2.67 ± 0.18 1490 Maql 4285878256152184832 282.64531 7.12600 18.998974 F 10.999 2.67 ± 0.18 1490 Maql 4285878256152184832 282.64531 7.12600 18.998974 F 10.999 2.67 ± 0.18 1490 Maql 42858782561521	0 P106	45/
GLE GD-CEP-0252 5322878146768508800 129.73195 -49.77017 3.184702 F 14.617 13.92 ± 0.85 3 GGLE GD-CEP-0271 5318708901756763520 131.02836 -51.91946 2.984789 F 15.076 16.25 ± 1.03 3 GGLE GD-CEP-0316 5310969267622303872 136.56212 -54.93719 2.927582 F 14.586 16.84 ± 1.01 3 GGLE GD-CEP-0342 5310717135870439424 139.24329 -53.96897 2.920501 10 14.904 14.48 ± 0.85 3 GGLE GD-CEP-0348 5310642025484526208 139.98489 -54.44281 2.404135 F 15.225 14.67 ± 0.88 GGLE GD-CEP-0353 5306782361701536128 140.15438 -56.85402 4.862639 F 13.944 14.89 ± 0.91 1 GGLE GD-CEP-0516 5255256669866274816 156.87433 -59.35961 0.394959 10/20 12.462 2.72 ± 0.18 3 GGLE GD-CEP-0568 5350409780509559040 160.82905 -59.19156 45.449567 F 12.227 5.20 ± 0.34 1 GGLE GD-CEP-0589 5859114571927308672 198.46073 -64.44122 45.179934 F 13.232 10.65 ± 0.70 3 GGLE GD-CEP-0974 5854021702729341952 213.76026 -62.73593 12.540476 F 12.675 3.23 ± 0.20 2 GGLE GD-CEP-0112 5877982466278766208 223.59745 -60.45781 15.967508 F 12.268 3.53 ± 0.23 1 GGLE GD-CEP-1111 5932882731154933888 240.67672 -53.54162 4.59483 F 13.219 2.25 ± 0.16 3 GGLE GD-CEP-1111 5932882731154933888 240.67672 -53.54162 4.59483 F 13.291 2.25 ± 0.16 3 GGLE GD-CEP-1111 5932882731154933888 240.67672 -53.54162 4.59483 F 13.240 7.09 ± 0.51 1 GGLE GD-CEP-1111 5932882731154933888 240.67672 -53.54162 4.59483 F 13.240 7.09 ± 0.51 1 GGLE GD-CEP-1111 5932882731154933888 240.67672 -53.54162 4.59483 F 13.240 7.09 ± 0.51 1 GGLE GD-CEP-1137 5613275454180075264 112.04712 -26.49072 1.307503 10 15.423 13.22 ± 0.84 4 71253 Cen 6153387928308811264 189.51591 -38.52351 4.320929 F 12.069 10.95 ± 0.62 149 549 540 540 540 540 540 540 540 540 540 540	0 P106	33/
GLE GD-CEP-0316 5310769267622303872 136.56212 -54.93719 2.927582 F 14.586 16.84 ± 1.01 3 GLE GD-CEP-0342 5310717135870439424 139.24329 -53.96897 2.920501 10 14.904 14.48 ± 0.85 3 GLE GD-CEP-0348 5310642025484526208 139.98489 -54.44281 2.404135 F 15.225 14.67 ± 0.88 3 GLE GD-CEP-0353 5306782361701536128 140.15438 -56.85402 4.862639 F 13.944 14.89 ± 0.91 1 GLE GD-CEP-0516 5255256669866274816 156.87433 -59.35961 0.394959 10/20 12.462 2.72 ± 0.18 3 GLE GD-CEP-0568 5350409780509559040 160.82905 -59.19156 45.449567 F 12.227 5.20 ± 0.34 1 GLE GD-CEP-0889 5859114571927308672 198.46073 -64.44122 45.179934 F 13.232 10.65 ± 0.70 3 GLE GD-CEP-0996 5878506553352293888 219.96841 -60.56111 6.750565 F 12.727 2.17 ± 0.15 GLE GD-CEP-1111 5932882731154933888 240.67672 -53.54162 4.594834 F 13.219 2.25 ± 0.16 3 GLE GD-CEP-1111 5932882731154933888 240.67672 -53.54162 4.594834 F 13.219 2.25 ± 0.16 3 GLE GD-CEP-1285 3329873163744496000 92.63155 9.90423 1.523069 IO 13.362 7.09 ± 0.51 10 GLE GD-CEP-1337 5613275454180075264 112.04712 -26.49072 1.307503 1O 15.423 13.22 ± 0.84 4 6180 OF 12.527 7.61 ± 0.64 12.54 12.527 7.61 ± 0.64 12.54 12.527 7.61 ± 0.64 12.54 12.54 12.527 7.61 ± 0.64 12.54 1	0 P106	23/
GLE GD-CEP-0316 5310969267622303872 136.56212 -54.93719 2.927582 F 14.586 16.84 ± 1.01 3 GGLE GD-CEP-0342 5310717135870439424 139.24329 -53.96897 2.920501 1O 14.904 14.48 ± 0.85 3 GGLE GD-CEP-0348 5310642025484526208 139.98489 -54.44281 2.404135 F 15.225 14.67 ± 0.88 3 GGLE GD-CEP-0353 5306782361701536128 140.15438 -56.85402 4.862639 F 13.944 14.89 ± 0.91 1 GGLE GD-CEP-0516 5255256669866274816 156.87433 -59.35961 0.394959 10/20 12.462 2.72 ± 0.18 3 GGLE GD-CEP-0568 5350409780509559040 160.82905 -59.19156 45.449567 F 12.227 5.20 ± 0.34 1 GGLE GD-CEP-0575 5350281236399037696 161.68646 -60.26828 6.611049 F 12.048 2.80 ± 0.18 1 GGLE GD-CEP-0889 5859114571927308672 198.46073 -64.44122 45.179934 F 13.232 10.65 ± 0.70 3 GGLE GD-CEP-0996 5878506555352293888 219.96841 -60.56111 6.750565 F 12.727 2.17 ± 0.15 GGLE GD-CEP-0112 5877982466278766208 223.59745 -60.45781 15.967508 F 12.268 3.53 ± 0.23 1 GGLE GD-CEP-1111 5932882731154933888 240.67672 -53.54162 4.594834 F 13.219 2.25 ± 0.16 3 GGLE GD-CEP-1285 3329873163744496000 92.63155 9.90423 1.523069 10 13.362 7.09 ± 0.51 1 GGLE GD-CEP-1337 5613275454180075264 112.04712 -26.49072 1.307503 10 15.423 13.22 ± 0.84 4 71253 Cen 6153387928308811264 189.51591 -38.52351 4.320929 F 12.069 10.95 ± 0.62 11 7418 CMa 2936165984303583360 105.87696 -15.54335 3.522430 F 13.495 9.48 ± 0.58 14 7459 Sct 4153177128348076032 276.46232 -12.33285 5.762921 F 11.467 2.32 ± 0.15 14 7480 Aql	0 P106	48/
GLE GD-CEP-0342 5310717135870439424 139.24329 -53.96897 2.920501 1O 14.904 14.48 ± 0.85 3 GLE GD-CEP-0348 5310642025484526208 139.98489 -54.44281 2.404135 F 15.225 14.67 ± 0.88 3 GLE GD-CEP-0353 5306782361701536128 140.15438 -56.85402 4.862639 F 13.944 14.89 ± 0.91 1 GLE GD-CEP-0516 5255256669866274816 156.87433 -59.35961 0.394959 1O/2O 12.462 2.72 ± 0.18 3 GLE GD-CEP-0568 5350409780509559040 160.82905 -59.19156 45.449567 F 12.227 5.20 ± 0.34 1 GLE GD-CEP-0575 5350281236399037696 161.68646 -60.26828 6.611049 F 12.048 2.80 ± 0.18 1 GLE GD-CEP-0889 5859114571927308672 198.46073 -64.44122 45.179934 F 13.232 10.65 ± 0.70 3 GLE GD-CEP-0966 5878506555352293888 219.96841 -60.56111 6.750565 F 12.727 2.17 ± 0.15 GLE GD-CEP-1012 5877982466278766208 223.59745 -60.45781 15.967508 F 12.268 3.53 ± 0.23 1 GLE GD-CEP-1111 5932882731154933888 240.67672 -53.54162 4.594834 F 13.219 2.25 ± 0.16 3 GLE GD-CEP-1285 3329873163744496000 92.63155 9.90423 1.523069 1O 13.362 7.09 ± 0.51 1 GLE GD-CEP-1337 5613275454180075264 112.04712 -26.49072 1.307503 1O 15.423 13.22 ± 0.84 4 1253 Cen 6153387928308811264 189.51591 -38.52351 4.320929 F 12.069 10.95 ± 0.62 1 148 CMa 2936165984303583360 105.87696 -15.54335 3.522430 F 13.495 9.48 ± 0.58 148 0.49 148 0.49 148 0.49 148 0.49 14285878256152184832 282.64531 7.12600 18.998974 F 10.999 2.67 ± 0.18 148 0.45 148 0.49 14285878256152184832 282.64531 7.12600 18.998974 F 10.999 2.67 ± 0.18 148 0.45 148 0.49 14285878256152184832 282.64531 7.12600 18.998974 F 10.999 2.67 ± 0.18 148 0.45 148 0.49 14285878256152184832 282.64531 7.12600 18.998974 F 10.999 2.67 ± 0.18 14.48 14.80 1.40 14.48 1	0 P106	31/
GGLE GD-CEP-0348 5310642025484526208 139.98489 -54.44281 2.404135 F 15.225 14.67 ± 0.88 3 IGLE GD-CEP-0353 5306782361701536128 140.15438 -56.85402 4.862639 F 13.944 14.89 ± 0.91 1 IGLE GD-CEP-0516 5255256669866274816 156.87433 -59.35961 0.394959 10/20 12.462 2.72 ± 0.18 3 IGLE GD-CEP-0568 5350409780509559040 160.82905 -59.19156 45.449567 F 12.227 5.20 ± 0.34 1 IGLE GD-CEP-0575 5350281236399037696 161.68646 -60.26828 6.611049 F 12.048 2.80 ± 0.18 1 IGLE GD-CEP-0889 5859114571927308672 198.46073 -64.44122 45.179934 F 12.048 2.80 ± 0.70 3 IGLE GD-CEP-0889 5878506555352293888 219.96841 -60.56111 6.750565 F 12.675 3.23 ± 0.20 2 IGLE GD-CEP-1012 5877892466278766208 223.59745 -60.45781 15.967508 F 12.268	0 P106	40/
GGLE GD-CEP-0353 5306782361701536128 140.15438 -56.85402 4.862639 F 13.944 14.89 ± 0.91 1 GGLE GD-CEP-0516 5255256669866274816 156.87433 -59.35961 0.394959 10/20 12.462 2.72 ± 0.18 3 IGLE GD-CEP-0568 5350409780509559040 160.82905 -59.19156 45.449567 F 12.227 5.20 ± 0.34 1 IGLE GD-CEP-0575 5350281236399037696 161.68646 -60.26828 6.611049 F 12.048 2.80 ± 0.18 1 IGLE GD-CEP-0889 5859114571927308672 198.46073 -64.44122 45.179934 F 13.232 10.65 ± 0.70 3 IGLE GD-CEP-0974 5854021702729341952 213.76026 -62.73593 12.540476 F 12.675 3.23 ± 0.20 2 IGLE GD-CEP-0996 5878506555352293888 219.96841 -60.56111 6.750565 F 12.727 2.17 ± 0.15 IGLE GD-CEP-1012 5877982466278766208 223.59745 -60.45781 15.967508 F 12.286 3.53 ± 0.23	0 P106	29/
GLE GD-CEP-0516 5255256669866274816 156.87433 -59.35961 0.394959 10/20 12.462 2.72 ± 0.18 3 GGLE GD-CEP-0568 5350409780509559040 160.82905 -59.19156 45.449567 F 12.227 5.20 ± 0.34 1 GGLE GD-CEP-0575 5350281236399037696 161.68646 -60.26828 6.611049 F 12.048 2.80 ± 0.18 1 GGLE GD-CEP-0889 5859114571927308672 198.46073 -64.44122 45.179934 F 13.232 10.65 ± 0.70 3 GGLE GD-CEP-0974 5854021702729341952 213.76026 -62.73593 12.540476 F 12.675 3.23 ± 0.20 2 GGLE GD-CEP-0996 5878506555352293888 219.96841 -60.56111 6.750565 F 12.727 2.17 ± 0.15 GGLE GD-CEP-1012 5877982466278766208 223.59745 -60.45781 15.967508 F 12.268 3.53 ± 0.23 1 GGLE GD-CEP-1111 5932882731154933888 240.67672 -53.54162 4.594834 F 13.219 2.25 ± 0.16 3 GGLE GD-CEP-1210 4256467552765653376 279.99422 -5.83193 35.823278 F 12.380 3.40 ± 0.24 2 GGLE GD-CEP-1311 2949613084534085760 103.66101 -13.45176 3.868596 F 13.447 9.17 ± 0.53 1 GGLE GD-CEP-1337 5613275454180075264 112.04712 -26.49072 1.307503 10 15.423 13.22 ± 0.84 4 71253 Cen 6153387928308811264 189.51591 -38.52351 4.320929 F 12.069 10.95 ± 0.62 1 71819 Ori 3343252261748847104 88.61981 12.53213 3.149580 F 12.527 7.61 ± 0.46 1 7480 Aql 4285878256152184832 282.64531 7.12600 18.998974 F 10.999 2.67 ± 0.18 2	0 P106	36/
GLE GD-CEP-0568 5350409780509559040 160.82905 -59.19156 45.449567 F 12.227 5.20 ± 0.34 1 1 1 1 1 1 1 1 1 1 1 1 1 1 1 1 1 1 1	0 P106	41/
GLE GD-CEP-0875 5350281236399037696 161.68646 -60.26828 6.611049 F 12.048 2.80 ± 0.18 1 GLE GD-CEP-0889 5859114571927308672 198.46073 -64.44122 45.179934 F 13.232 10.65 ± 0.70 3 GLE GD-CEP-0974 5854021702729341952 213.76026 -62.73593 12.540476 F 12.675 3.23 ± 0.20 2 GLE GD-CEP-0996 5878506555352293888 219.96841 -60.56111 6.750565 F 12.727 2.17 ± 0.15 GLE GD-CEP-1012 5877982466278766208 223.59745 -60.45781 15.967508 F 12.268 3.53 ± 0.23 1 GLE GD-CEP-1111 5932882731154933888 240.67672 -53.54162 4.594834 F 13.219 2.25 ± 0.16 3 GLE GD-CEP-1210 4256467552765653376 279.99422 -5.83193 35.823278 F 12.380 3.40 ± 0.24 2 GLE GD-CEP-1285 3329873163744496000 92.63155 9.90423 1.523069 10 13.362 7.09 ± 0.51 1 GLE GD-CEP-1311 2949613084534085760 103.66101 -13.45176 3.868596 F 13.447 9.17 ± 0.53 1 GLE GD-CEP-1337 5613275454180075264 112.04712 -26.49072 1.307503 10 15.423 13.22 ± 0.84 4 1253 Cen 6153387928308811264 189.51591 -38.52351 4.320929 F 12.069 10.95 ± 0.62 1 1819 Ori 3343252261748847104 88.61981 12.53213 3.149580 F 12.527 7.61 ± 0.46 1 418 CMa 2936165984303583360 105.87696 -15.54335 3.522430 F 13.495 9.48 ± 0.58 1 459 Sct 4153177128348076032 276.46232 -12.33285 5.762921 F 11.467 2.32 ± 0.15 1 480 Aql	0 P105	81/
GLE GD-CEP-0889 5859114571927308672 198.46073 -64.44122 45.179934 F 13.232 10.65 ± 0.70 3 GLE GD-CEP-0974 5854021702729341952 213.76026 -62.73593 12.540476 F 12.675 3.23 ± 0.20 2 GLE GD-CEP-0996 5878506555352293888 219.96841 -60.56111 6.750565 F 12.727 2.17 ± 0.15 GLE GD-CEP-1012 5877982466278766208 223.59745 -60.45781 15.967508 F 12.268 3.53 ± 0.23 1 GLE GD-CEP-1111 5932882731154933888 240.67672 -53.54162 4.594834 F 13.219 2.25 ± 0.16 3 GLE GD-CEP-1210 4256467552765653376 279.99422 -5.83193 35.823278 F 12.380 3.40 ± 0.24 2 GLE GD-CEP-1285 3329873163744496000 92.63155 9.90423 1.523069 10 13.362 7.09 ± 0.51 1 GLE GD-CEP-1311 2949613084534085760 103.66101 -13.45176 3.868596 F 13.447 9.17 ± 0.53 1 GLE GD-CEP-1337 5613275454180075264 112.04712 -26.49072 1.307503 10 15.423 13.22 ± 0.84 4 1253 Cen 6153387928308811264 189.51591 -38.52351 4.320929 F 12.069 10.95 ± 0.62 1 1819 Ori 3343252261748847104 88.61981 12.53213 3.149580 F 12.527 7.61 ± 0.46 1 418 CMa 2936165984303583360 105.87696 -15.54335 3.522430 F 13.495 9.48 ± 0.58 1 459 Sct 4153177128348076032 276.46232 -12.33285 5.762921 F 11.467 2.32 ± 0.15 14 480 Aql 4285878256152184832 282.64531 7.12600 18.998974 F 10.999 2.67 ± 0.18 2	0 P105	14/
GLE GD-CEP-0974 5854021702729341952 213.76026 -62.73593 12.540476 F 12.675 3.23 ± 0.20 2 GLE GD-CEP-0996 5878506555352293888 219.96841 -60.56111 6.750565 F 12.727 2.17 ± 0.15 GLE GD-CEP-1012 5877982466278766208 223.59745 -60.45781 15.967508 F 12.268 3.53 ± 0.23 1 GLE GD-CEP-1111 5932882731154933888 240.67672 -53.54162 4.594834 F 13.219 2.25 ± 0.16 3 GLE GD-CEP-1210 4256467552765653376 279.99422 -5.83193 35.823278 F 12.380 3.40 ± 0.24 2 GLE GD-CEP-1285 3329873163744496000 92.63155 9.90423 1.523069 10 13.362 7.09 ± 0.51 1 GLE GD-CEP-1311 2949613084534085760 103.66101 -13.45176 3.868596 F 13.447 9.17 ± 0.53 1 GLE GD-CEP-1337 5613275454180075264 112.04712 -26.49072 1.307503 10 15.423 13.22 ± 0.84 4 1253 Cen 6153387928308811264 189.51591 -38.52351 4.320929 F 12.069 10.95 ± 0.62 1 1819 Ori 3343252261748847104 88.61981 12.53213 3.149580 F 12.527 7.61 ± 0.46 1418 CMa 2936165984303583360 105.87696 -15.54335 3.522430 F 13.495 9.48 ± 0.58 1 480 Aql 4285878256152184832 282.64531 7.12600 18.998974 F 10.999 2.67 ± 0.18 2	0 P105	22/
GLE GD-CEP-1012 5877982466278766208 223.59745 -60.45781 15.967508 F 12.727 2.17 ± 0.15 GLE GD-CEP-1012 5877982466278766208 223.59745 -60.45781 15.967508 F 12.268 3.53 ± 0.23 1 GLE GD-CEP-1111 5932882731154933888 240.67672 -53.54162 4.594834 F 13.219 2.25 ± 0.16 3 GLE GD-CEP-1210 4256467552765653376 279.99422 -5.83193 35.823278 F 12.380 3.40 ± 0.24 2 GLE GD-CEP-1285 3329873163744496000 92.63155 9.90423 1.523069 10 13.362 7.09 ± 0.51 1 GLE GD-CEP-1311 2949613084534085760 103.66101 -13.45176 3.868596 F 13.447 9.17 ± 0.53 1 GLE GD-CEP-1337 5613275454180075264 112.04712 -26.49072 1.307503 10 15.423 13.22 ± 0.84 4 GLE GD-CEP-1337 5613275454180075264 112.04712 -26.49072 1.307503 10 15.423 13.22 ± 0.84 4 GLE GD-CEP-1307 3343252261748847104 88.61981 12.53213 3.149580 F 12.527 7.61 ± 0.46 1418 CMa 2936165984303583360 105.87696 -15.54335 3.522430 F 13.495 9.48 ± 0.58 1480 Aql 4285878256152184832 282.64531 7.12600 18.998974 F 10.999 2.67 ± 0.18 2	0 P105	18/
GLE GD-CEP-1012 5877982466278766208 223.59745 -60.45781 15.967508 F 12.268 3.53 ± 0.23 1 GLE GD-CEP-1111 5932882731154933888 240.67672 -53.54162 4.594834 F 13.219 2.25 ± 0.16 3 GLE GD-CEP-1210 4256467552765653376 279.99422 -5.83193 35.823278 F 12.380 3.40 ± 0.24 2 GLE GD-CEP-1285 3329873163744496000 92.63155 9.90423 1.523069 10 13.362 7.09 ± 0.51 1 GLE GD-CEP-1311 2949613084534085760 103.66101 -13.45176 3.868596 F 13.447 9.17 ± 0.53 1 GLE GD-CEP-1337 5613275454180075264 112.04712 -26.49072 1.307503 10 15.423 13.22 ± 0.84 4 1253 Cen 6153387928308811264 189.51591 -38.52351 4.320929 F 12.069 10.95 ± 0.62 1 1819 Ori 3343252261748847104 88.61981 12.53213 3.149580 F 12.527 7.61 ± 0.46 1418 CMa 2936165984303583360 105.87696 -15.54335 3.522430 F 13.495 9.48 ± 0.58 1480 Aql 4285878256152184832 282.64531 7.12600 18.998974 F 10.999 2.67 ± 0.18 2	0 P105	16/
GLE GD-CEP-1111 5932882731154933888 240.67672 -53.54162 4.594834 F 13.219 2.25 ± 0.16 3 GLE GD-CEP-1210 4256467552765653376 279.99422 -5.83193 35.823278 F 12.380 3.40 ± 0.24 2 GLE GD-CEP-1285 3329873163744496000 92.63155 9.90423 1.523069 10 13.362 7.09 ± 0.51 1 GLE GD-CEP-1311 2949613084534085760 103.66101 -13.45176 3.868596 F 13.447 9.17 ± 0.53 1 GLE GD-CEP-1337 5613275454180075264 112.04712 -26.49072 1.307503 10 15.423 13.22 ± 0.84 4 71253 Cen 6153387928308811264 189.51591 -38.52351 4.320929 F 12.069 10.95 ± 0.62 1 71819 Ori 3343252261748847104 88.61981 12.53213 3.149580 F 12.527 7.61 ± 0.46 1 71818 CMa 2936165984303583360 105.87696 -15.54335 3.522430 F 13.495 9.48 ± 0.58 1 71819 Ori 418 CMa 2936165984303583360 105.87696 -15.54335 3.522430 F 13.495 9.48 ± 0.58 1 71819 Ori 418 CMa 4285878256152184832 282.64531 7.12600 18.998974 F 10.999 2.67 ± 0.18 2	3 P105	10/
GLE GD-CEP-1210 4256467552765653376 279.99422 -5.83193 35.823278 F 12.380 3.40 ± 0.24 2 2 1 2 2 2 2 2 2 2 2 2 2 2 2 2 2 2 2	0 P105	36/
GLE GD-CEP-1285 3329873163744496000 92.63155 9.90423 1.523069 10 13.362 7.09 ± 0.51 1 GLE GD-CEP-1311 2949613084534085760 103.66101 -13.45176 3.868596 F 13.447 9.17 ± 0.53 1 GLE GD-CEP-1337 5613275454180075264 112.04712 -26.49072 1.307503 10 15.423 13.22 ± 0.84 4 1253 Cen 6153387928308811264 189.51591 -38.52351 4.320929 F 12.069 10.95 ± 0.62 1 1819 Ori 3343252261748847104 88.61981 12.53213 3.149580 F 12.527 7.61 ± 0.46 1 418 CMa 2936165984303583360 105.87696 -15.54335 3.522430 F 13.495 9.48 ± 0.58 1 459 Sct 4153177128348076032 276.46232 -12.33285 5.762921 F 11.467 2.32 ± 0.15 1 480 Aql 4285878256152184832 282.64531 7.12600 18.998974 F 10.999 2.67 ± 0.18 2	0 P105	24/
$ \begin{array}{llllllllllllllllllllllllllllllllllll$	0 P105	19/
GLE GD-CEP-1337 5613275454180075264 112.04712 -26.49072 1.307503 10 15.423 13.22 \pm 0.84 4 1253 Cen 6153387928308811264 189.51591 -38.52351 4.320929 F 12.069 10.95 \pm 0.62 1 1819 Ori 3343252261748847104 88.61981 12.53213 3.149580 F 12.527 7.61 \pm 0.46 1 418 CMa 2936165984303583360 105.87696 -15.54335 3.522430 F 13.495 9.48 \pm 0.58 1 459 Sct 4153177128348076032 276.46232 -12.33285 5.762921 F 11.467 2.32 \pm 0.15 1 480 Aql 4285878256152184832 282.64531 7.12600 18.998974 F 10.999 2.67 \pm 0.18 2	0 P106	59/
71253 Cen 6153387928308811264 189.51591 -38.52351 4.320929 F 12.069 10.95 ± 0.62 1 71819 Ori 3343252261748847104 88.61981 12.53213 3.149580 F 12.527 7.61 ± 0.46 1 7418 CMa 2936165984303583360 105.87696 -15.54335 3.522430 F 13.495 9.48 ± 0.58 1 7459 Sct 4153177128348076032 276.46232 -12.33285 5.762921 F 11.467 2.32 ± 0.15 1 7480 Aql 4285878256152184832 282.64531 7.12600 18.998974 F 10.999 2.67 ± 0.18 2	0 P106	42/
7819 Ori 3343252261748847104 88.61981 12.53213 3.149580 F 12.527 7.61 ± 0.46 1 7418 CMa 2936165984303583360 105.87696 -15.54335 3.522430 F 13.495 9.48 ± 0.58 1 7459 Sct 4153177128348076032 276.46232 -12.33285 5.762921 F 11.467 2.32 ± 0.15 1 7480 Aql 4285878256152184832 282.64531 7.12600 18.998974 F 10.999 2.67 ± 0.18 2	0 P106	33/
7418 CMa 2936165984303583360 105.87696 -15.54335 3.522430 F 13.495 9.48 ± 0.58 1 7459 Sct 4153177128348076032 276.46232 -12.33285 5.762921 F 11.467 2.32 ± 0.15 1 7480 Aql 4285878256152184832 282.64531 7.12600 18.998974 F 10.999 2.67 ± 0.18 2	0 P105	55/
7459 Sct 4153177128348076032 276.46232 -12.33285 5.762921 F 11.467 2.32 ± 0.15 1 7480 Aql 4285878256152184832 282.64531 7.12600 18.998974 F 10.999 2.67 ± 0.18 2	0 P106	91/1
7480 Aql 4285878256152184832 282.64531 7.12600 18.998974 F 10.999 2.67 ± 0.18 2	0 P106	68/
·	0 P105	43/
(VVIII)	0 P105	25/
	0 P105 0 P106	18/ 27/

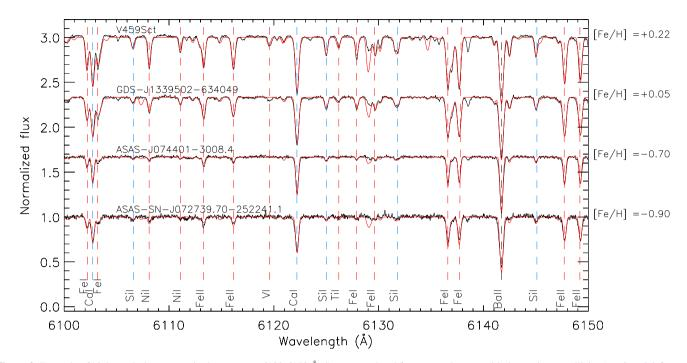


Figure 2. Example of high-resolution spectra in the range $\lambda\lambda$ 6100-6150 Å. Stars are ordered from top to bottom with decreasing metallicity (see Sec. 3.2 for its estimation). The vertical dashed lines identify the position of atomic lines, the meaning of the colors are: red for lines of vanadium, iron, and nickel, blue for lines of silicon and calcium, and black for the line of barium.

sensitive to temperature variations, but not to abundances and interstellar reddening. Typically in our targets we measured about 32 LDRs for each spectrum.

For some targets, because of their low metallicity, the number of couples of spectral lines useful for the LDR method is not enough to guarantee accurate results. For these stars the effective temperature can be determined by imposing excitation equilibrium, that is, by imposing that there is no residual correlation between the iron abundance and the excitation potential of the neutral iron lines (see e.g. Mucciarelli & Bonifacio 2020). To check the consistency of both methods, we computed the effective temperatures by using excitation potentials for all the targets for which LDRs gave accurate results. In total we selected 55 targets for which we calculated $T_{\rm eff}$ with both methods. The average difference among all these values is $\Delta T = 17 \pm 160$ K, thus we can conclude that both methods are consistent, The results of this comparison are shown in Fig. 1.

For the other parameters (ξ and log g) an iterative approach was adopted: microturbulences were estimated by demanding the iron abundances do not depend on the equivalent widths (EWs), that is, the slope of the [Fe/H] as a function of EWs is null. For this purpose, we first measured the equivalent widths of a sample of 145 Fe I lines using a python3 semi-automatic custom routine. The lines sample was extracted from the line list published by Romaniello et al. (2008a) and the routine minimizes errors in the continuum estimation on the wings of the spectral lines. The conversion of the EWs in abundances has been performed through the WIDTH9 code (Kurucz & Avrett 1981) applied to the corresponding atmospheric model calculated by using ATLAS9 (Kurucz 1993). In this calculation we did not consider the influence of log g since neutral iron lines are insensitive to it. Then, the surface gravities were estimated with a similar iterative procedure imposing the ionization equilibrium between Fe I and Fe II.

The adopted list of 24 Fe II lines was extracted from Romaniello et al. (2008a).

The atmospheric parameters estimated, and summarized in Table 2, were used as input values for the abundance analysis presented in the next section.

3.2 Abundances

In order to avoid problems from spectral line blending caused by line broadening, a spectral synthesis technique was applied to our spectra. Synthetic spectra were generated in three steps: i) plane parallel local thermodynamic equilibrium (LTE) atmosphere models were computed using the ATLAS9 code Kurucz (1993), using the stellar parameters in Table 2; ii) stellar spectra were synthesized by using SYNTHE Kurucz & Avrett (1981); iii) the synthetic spectra were convoluted for instrumental and line broadening. This was evaluated by matching the synthetic line profiles to a selected set of the observed metal lines.

For a total of 24 different chemical elements it was possible to detect spectral lines used for the estimation of the abundances. For all elements we performed the following analysis: we divided the observed spectra into intervals, 25 Å or 50 Å wide, and derived the abundances in each interval by performing a χ^2 minimization of the differences between the observed and synthetic spectra. The minimization algorithm was written in IDL^3 language, using the *amoeba* routine.

We considered several sources of uncertainties in our abundances.

³ IDL (Interactive Data Language) is a registered trademark of L3HARRIS Geospatial

Table 2. Atmospheric parameters estimated for each star. The various columns provide: identification, Julian date at the middle of the observation, effective temperature, gravity, microturbulent velocity, broadening parameter and radial velocities.

Star	HJD (days)	Teff (K)	$\log g$ (dex)	ξ (km s ⁻¹)	v_{br} (km s ⁻¹)	$\frac{v_{rad}}{(\mathrm{km}\ \mathrm{s}^{-1})}$
ASAS J060450+1021.9	59202.5964	6409 ± 220	2.2 ± 0.1	3.0 ± 0.4	15 ± 1	36.1 ± 0.3
ASAS J062939-1840.5	59196.5666	5100 ± 83	1.0 ± 0.1	4.2 ± 0.3	22 ± 1	145.4 ± 0.3
ASAS J064001-0754.8	59202.7323	6137 ± 169	1.8 ± 0.1	2.3 ± 0.4	12 ± 1	98.3 ± 0.2
ASAS J065758-1521.4	59201.6212	6266 ± 140	2.0 ± 0.1	3.0 ± 0.4	12 ± 1	113.2 ± 0.1
ASAS J074401-3008.4	59197.8179	6444 ± 306	1.5 ± 0.1	2.9 ± 0.4	8 ± 1	101.1 ± 0.1
ASAS J074925-3814.4 ASAS J084127-4353.6	59196.6319 59270.6998	5838 ± 144 6167 ± 159	1.4 ± 0.1 0.5 ± 0.1	4.4 ± 0.5 3.5 ± 0.4	21 ± 2 15 ± 1	127.7 ± 0.3 48.7 ± 0.2
ASAS J164120-4739.6	59424.6099	4890 ± 120	0.8 ± 0.1	2.9 ± 0.5	13 ± 1 11 ± 1	-29.9 ± 0.1
ASAS SN-J061713.86+022837.1	59198.5960	6629 ± 328	1.6 ± 0.1	3.2 ± 0.4	13 ± 1	30.7 ± 0.2
ASAS SN-J063841.36-034927.7	59199.5975	6259 ± 291	1.9 ± 0.1	3.1 ± 0.4	11 ± 1	96.7 ± 0.1
ASAS SN-J072739.70-252241.1	59202.6672	6382 ± 202	2.0 ± 0.1	2.8 ± 0.4	10 ± 1	113.8 ± 0.1
ASAS SN-J074354.86-323013.7	59198.6348	5981 ± 220	2.0 ± 0.1	3.7 ± 0.4	15 ± 1	171.0 ± 0.3
ASAS SN-J091822.17-542444.5	59196.7584	5243 ± 142	0.2 ± 0.1	2.8 ± 0.2	10 ± 1	135.3 ± 0.1
ATLAS J102.7978-10.2541	59196.5892	6042 ± 177	1.7 ± 0.1	3.4 ± 0.4	13 ± 1	79.3 ± 0.1
ATLAS J106.7120-14.0234	59202.6341	6304 ± 159	1.5 ± 0.1	3.2 ± 0.2	13 ± 1	72.6 ± 0.1
ATLAS J113.8534-31.0749	59201.6430	6244 ± 168	2.1 ± 0.1	3.3 ± 0.4	21 ± 1	116.9 ± 0.4
BQ Vel GDS J133950.2-634049	59198.8353 59294.7621	5847 ± 220 6146 ± 107	1.6 ± 0.1 1.1 ± 0.1	3.1 ± 0.4 3.0 ± 0.4	12 ± 1 12 ± 2	139.9 ± 0.2 -68.4 ± 0.1
OGLE GD-CEP-0029	59197.6209	5817 ± 274	0.9 ± 0.1	3.0 ± 0.4 2.7 ± 0.4	12 ± 2 11 ± 1	-08.4 ± 0.1 8.3 ± 0.2
OGLE GD-CEP-0089	59201.5986	6240 ± 175	1.8 ± 0.1	3.1 ± 0.4	11 ± 1	100.4 ± 0.1
OGLE GD-CEP-0120	59197.6572	5435 ± 237	0.9 ± 0.1	3.2 ± 0.4	15 ± 2	150.9 ± 0.1
OGLE GD-CEP-0123	59198.7220	5990 ± 174	1.8 ± 0.1	3.3 ± 0.4	12 ± 1	148.7 ± 0.2
OGLE GD-CEP-0127	59196.6970	5202 ± 176	0.7 ± 0.1	3.2 ± 0.4	15 ± 1	130.1 ± 0.1
OGLE GD-CEP-0134	59201.7136	5732 ± 285	1.6 ± 0.1	3.2 ± 0.4	17 ± 1	127.5 ± 0.2
OGLE GD-CEP-0156	59202.6981	6230 ± 268	1.6 ± 0.1	2.3 ± 0.4	6 ± 1	131.2 ± 0.1
OGLE GD-CEP-0159	59197.7810	5910 ± 161	2.2 ± 0.1	3.8 ± 0.4	13 ± 1	145.8 ± 0.2
OGLE GD-CEP-0162	59197.6942	6133 ± 145	1.6 ± 0.1	3.1 ± 0.4	11 ± 1	90.1 ± 0.1
OGLE GD-CEP-0168	59202.7614	6069 ± 197	1.6 ± 0.1	2.9 ± 0.4	13 ± 1	132.6 ± 0.1
OGLE GD-CEP-0176 OGLE GD-CEP-0179	59201.8437 59201.8097	6201 ± 207 6188 ± 192	1.4 ± 0.1 1.7 ± 0.1	2.2 ± 0.4 2.9 ± 0.4	7 ± 2 10 ± 1	154.8 ± 0.1 125.6 ± 0.1
OGLE GD-CEP-0179	59198.6715	5982 ± 261	1.7 ± 0.1 1.3 ± 0.1	2.9 ± 0.4 2.4 ± 0.4	10 ± 1 13 ± 1	123.0 ± 0.1 124.8 ± 0.2
OGLE GD-CEP-0185	59196.7954	5737 ± 190	1.5 ± 0.1 1.5 ± 0.1	3.3 ± 0.4	13 ± 1 11 ± 1	154.1 ± 0.1
OGLE GD-CEP-0186	59196.6597	5723 ± 246	1.7 ± 0.1	2.9 ± 0.4	12 ± 1	128.1 ± 0.1
OGLE GD-CEP-0196	59197.7388	6011 ± 180	1.3 ± 0.1	3.3 ± 0.4	11 ± 1	107.5 ± 0.1
OGLE GD-CEP-0206	59201.7645	6192 ± 240	1.9 ± 0.1	2.7 ± 0.4	9 ± 1	119.7 ± 0.1
OGLE GD-CEP-0213	59202.7983	6342 ± 162	1.4 ± 0.1	3.0 ± 0.2	10 ± 1	146.8 ± 0.2
OGLE GD-CEP-0214	59202.8390	6720 ± 186	1.6 ± 0.1	2.9 ± 0.3	8 ± 1	150.1 ± 0.2
OGLE GD-CEP-0224	59196.7282	6815 ± 211	1.8 ± 0.1	3.4 ± 0.2	14 ± 1	122.5 ± 0.3
OGLE GD-CEP-0228	59198.7974	5935 ± 121	1.9 ± 0.1	3.1 ± 0.4	10 ± 1	142.2 ± 0.2
OGLE GD-CEP-0247	59199.6770	5899 ± 209	1.7 ± 0.1	2.5 ± 0.3	7 ± 1	145.8 ± 0.1
OGLE GD-CEP-0252	59196.8361	6418 ± 203	2.1 ± 0.1	3.8 ± 0.5	12 ± 1	99.5 ± 0.2
OGLE GD-CEP-0271 OGLE GD-CEP-0316	59199.7473 59199.7894	5914 ± 180 5881 ± 221	1.5 ± 0.1 2.0 ± 0.1	3.2 ± 0.5 3.7 ± 0.4	14 ± 1 15 ± 1	158.0 ± 0.2 159.7 ± 0.2
OGLE GD-CEP-0342	59203.8370	6096 ± 191	1.0 ± 0.1	2.5 ± 0.4	13 ± 1 13 ± 1	139.7 ± 0.2 120.4 ± 0.1
OGLE GD-CEP-0348	59199.8311	6152 ± 160	1.3 ± 0.1	2.3 ± 0.4	12 ± 1	112.2 ± 0.1
OGLE GD-CEP-0353	59197.8401	5725 ± 239	1.4 ± 0.1	3.3 ± 0.4	11 ± 1	118.2 ± 0.1
OGLE GD-CEP-0516	59217.6507	6367 ± 151	1.5 ± 0.1	2.4 ± 0.2	13 ± 1	-9.0 ± 0.2
OGLE GD-CEP-0568	59271.6099	5086 ± 118	0.2 ± 0.1	3.8 ± 0.5	15 ± 1	-37.4 ± 0.2
OGLE GD-CEP-0575	59271.6462	5352 ± 161	0.9 ± 0.1	4.4 ± 0.5	18 ± 1	12.7 ± 0.1
OGLE GD-CEP-0889	59294.7240	5670 ± 116	0.4 ± 0.1	5.3 ± 0.2	29 ± 1	48.1 ± 0.8
OGLE GD-CEP-0974	59458.5146	4984 ± 117	0.5 ± 0.1	3.0 ± 0.4	11 ± 1	-44.3 ± 0.3
OGLE GD-CEP-0996	59294.7855	5506 ± 175	1.0 ± 0.1	3.0 ± 0.5	11 ± 1	-40.1 ± 2.8
OGLE GD-CEP-1012	59471.5399 59471.5722	5038 ± 119	0.5 ± 0.1	3.0 ± 0.4	13 ± 1	-55.8 ± 0.3
OGLE GD-CEP-1111 OGLE GD-CEP-1210	59464.5956	6239 ± 386 5047 ± 156	1.4 ± 0.1 0.9 ± 0.1	3.5 ± 0.3 4.4 ± 0.3	11 ± 1 13 ± 1	-92.4 ± 0.3 70.7 ± 0.6
OGLE GD-CEP-1285	59201.6706	6038 ± 105	0.9 ± 0.1 0.9 ± 0.1	3.4 ± 0.3	13 ± 1 26 ± 3	46.2 ± 0.4
OGLE GD-CEP-1311	59196.6139	5856 ± 154	0.5 ± 0.1 1.5 ± 0.1	3.4 ± 0.2 3.8 ± 0.4	18 ± 1	121.9 ± 0.2
OGLE GD-CEP-1337	59203.7932	5977 ± 151	0.6 ± 0.1	1.9 ± 0.2	9 ± 1	145.2 ± 0.1
V1253 Cen	59294.6819	5670 ± 193	1.5 ± 0.1	3.8 ± 0.4	16 ± 1	119.1 ± 0.3
V1819 Ori	59199.7206	6342 ± 95	1.2 ± 0.1	3.7 ± 0.1	19 ± 1	27.2 ± 0.3
V418 CMa	59198.7652	6299 ± 261	1.8 ± 0.1	3.8 ± 0.5	13 ± 1	105.5 ± 0.2
V459 Sct	59370.9059	5972 ± 233	1.1 ± 0.1	3.4 ± 0.2	11 ± 1	-4.1 ± 0.1
V480 Aql	59464.6236	5019 ± 122	1.0 ± 0.1	3.6 ± 0.8	12 ± 1	29.1 ± 0.1
V881 Cen	59294.6322	5064 ± 120	0.3 ± 0.1	3.2 ± 0.4	11 ± 1	-34.5 ± 0.1
VX CMa	59199.6303	5820 ± 106	1.2 ± 0.1	3.7 ± 0.2	14 ± 1	128.4 ± 0.2

MNRAS 000, 1–16 (2015)

First, we evaluated the expected errors caused by variations in the fundamental stellar parameters of $\delta T_{\rm eff}=\pm 150,\,\delta\log g=\pm 0.2$ dex, and $\delta\xi\pm 0.3~{\rm km\,s^{-1}}$. According to our simulations, those errors contribute $\approx\pm 0.1$ dex to the total error budget. Total errors were evaluated by summing in quadrature this value to the standard deviations obtained from the average abundances.

The adopted lists of spectral lines and atomic parameters are from Castelli & Hubrig (2004), who have updated the original parameters of Kurucz (1995). When necessary we also checked the NIST database (Ralchenko & Reader 2019).

An example of four spectra in the range $\lambda\lambda$ 6100-6150 Å is displayed in Fig. 2. With the aim of comparing the differences in the spectral line depth, each spectrum reports, as a side label, with the metallicity derived in our analysis (see Sec. 3.2).

In Fig. 3 we show the distribution of the elements derived in this analysis in the form of histograms, where bins have been fixed to 0.15 dex, in order to be representative of the errors. The literature sample is also shown for comparison (see Sect. 4). For each element, The Gaussian fit has been over-imposed with the respective mean value and its FWHM is reported in the upper right corner of each box.

- Carbon, Oxygen: the following spectral lines were used for carbon: $\lambda\lambda$ 4932.049, 5052.144 and 5380.0325 Å. The Gaussian fit reports a mean abundance of 0.80 dex below the solar one, with an asymmetrical tail towards higher values. For oxygen, the forbidden line O_I at 6300.304 Å and the O_I triplet at 6155-8 Å, obtaining a broader distribution centered at -0.37 dex. No Nitrogen lines could be detected in our observed spectral range.
- Sodium: six neutral lines have been found for this element: $\lambda\lambda$ 5682.647, 5688.217, 5889.930, 5895.910, 6154.230 and 6160.753 Å. The mean value is slightly under abundant, at -0.15 dex.
- Aluminum: Two aluminum neutral lines have been detected for our spectra, $\lambda\lambda$ 6696.018 and 6698.667 Å, obtaining a distribution slightly under abundant.
- α -elements: Magnesium (four Mg I spectral lines: $\lambda\lambda$ 5167.320, 5172.680, 5183.600 and 5528.405 Å), Silicon (four Si II lines at $\lambda\lambda$ 5041.024, 5055.984, 6347.11 and 6371.370 Å) and Calcium (via Ca I lines, $\lambda\lambda$ 5598.480, 6162.170, 6166.433, 6169.042, 6169.583, 6462.567, 6471.662, 6493.781, 6499.65 Å) result under-abundant, while Sulfur (three S II at $\lambda\lambda$ 6743.585, 6748.153, 6757.153 Å) and Titanium (several Ti I and Ti II all over the spectrum) are consistent with about -0.30 dex under solar abundances although the latter has a wider distribution.
- Scandium: Five Sc II lines were measured at $\lambda\lambda$ 5031.021, 5237.813, 5526.818, 5684.000 and 6245.621 Å. The resulting distribution is centered on about solar value.
- Iron peak elements: V, Cr, Mn, Fe, Co, Ni, Co and Zn: four neutral vanadium lines ($\lambda\lambda$ 5698.482, 5703.569, 6090.194 and 6243.088 Å) distributed around -0.13 dex. Whilst Cobalt is consistent with solar abundances (measured using three Co I lines at $\lambda\lambda$ 5266.490, 5352.000 and 6450,067 Å), manganese has a spread distribution around -0.66 dex (five Mn I lines at $\lambda\lambda$ 4823.515, 5341.057, 6013.458, 6016.638 and 6021.790 Å) and Chromium is slightly under abundant (with five Cr II spectral lines: $\lambda\lambda$ 4824.131, 4876.339, 5204.506, 5206.037, 5208.419 Å), Iron and Nickel (Ni I: $\lambda\lambda$ 5080.533, 5081.110, 5084.011, 5094.411, 5099.931 Å) are significantly under abundant, with distributions centered at -0.53 and -0.47 dex respectively. We used two Cu I neutral lines at $\lambda\lambda$ 5105.500 and 5218.201 Å, with abundances consistent with the solar ones. For zinc only one neutral line could be measured at λ 6362.338 Å. The mean value of the distribution is centered on -0.86 dex.
 - Yttrium and Zirconium: with four Y II lines ($\lambda\lambda$ 4883.682,

- 4900.120, 5087.418, 5402.774 Å) and one Zr II line (λ 6114.853 Å) we obtained two distributions centered at -0.15 and 0.22 dex respectively.
- Barium: as expected, using four Ba II spectral lines at $\lambda\lambda$ 4934.100, 5853.625, 6141.713, 6496.897 Å, we estimated abundances centered on -0.10 dex but distributed over a wide range, from \approx -1.5 to \approx 1.0 dex.
- Rare earth elements: we obtained distributions centered at -0.09, -0.37 and -0.22 dex, respectively for Lanthanum (La II lines at $\lambda\lambda$ 4921.776, 5114.559 and 5290.818 Å), Praseodymium (one Pr II line at λ 5219.045 Å) and Neodymium (five Nd II lines at $\lambda\lambda$ 4959.119, 4989.950, 5092.794, 5293.163, 5688.518 Å).

A comprehensive list of all estimated abundances is shown in Table A1.

The differences between our results and the literature values are largely due to the location of a significant fraction of our targets in the galactic anti-center region, characterized by significantly lower abundances than in regions closer to the galactic center (see discussion in Sect. 4).

4 COMPARISON WITH THE LITERATURE

4.1 Literature sample

For the following analysis, we complemented the sample studied in this work with stars from the literature. More in detail, we considered the large compilation of homogenised literature iron abundances for 436 DCEPs presented by Groenewegen (2018, G18 hereinafter), complemented with literature results for a few additional stars by Gaia Collaboration et al. (2017, GC17 hereinafter). To these data we added the sample of 49 stars presented in our previous works (Catanzaro et al. 2020; Ripepi et al. 2021a,b, collectively called R21 hereinafter) and the recently published large sample of 104 stars by Kovtyukh et al. (2022, K22 hereinafter). There is almost no overlap between the G18/GC17 and the R21 sample, apart from the stars V5567 Sgr and X Sct (see Ripepi et al. 2021a). On the contrary, there is some overlap between K22 and the other samples, including the dataset presented in this paper. More precisely, K22 has 13, 2, 14 and 2 stars in common with G18, GC17, R21 and this paper, respectively. In order to use all the data together, we seek for any systematic difference between the K22 and the other datasets. Albeit there is a large scatter, it can be seen that K22 on average tends to overestimate the [Fe/H] value by 0.06±0.02 dex (the error is the standard deviation of the mean). In order to obtain a literature homogenised sample, we decided to remove from the K22 sample the stars in common with the other datasets and to add -0.06 dex to the [Fe/H] of the remaining 73 stars. Therefore, the total sample of DCEPs with [Fe/H] from high-resolution spectroscopy is therefore composed of 637 objects.

Concerning the elements other than iron that are not present in G18 or GC17, we adopted the homogeneous and extensive list published by Luck (2018, L18 hereinafter) for 435 Galactic DCEPs and merged it with that of K22, as performed above for iron. There were 9 stars in common between L18 and K22 which were removed from the merged list.

4.2 Element by element comparison

In Fig. 4 we plot both our abundances and those from the literature, expressed in the form [X/Fe], as a function of metallicity, expressed as [Fe/H]. It is worth mentioning that, as can be seen also in Fig. 3,

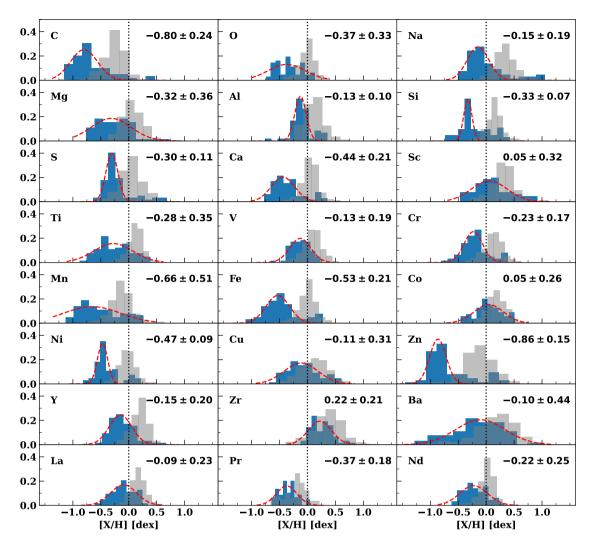


Figure 3. Histograms of the distribution of the chemical abundances derived in this study (blue histograms) compared with literature data as defined in Sect. 4.1 (grey histograms). Gaussian fits have been overimposed in our data (red dashed curves) and the respective mean value and FWHM reported in each box.

most of our stars cover the metallicity region between -0.8/-0.4 dex, previously less populated.

In the following, we describe the behavior of each element with respect to the iron content, dividing each group of elements in a similar way as listed in Sect.3.2.

- Carbon results from the first dredge-up Iben Jr (1967), where the incomplete CN-process outcomes mix to the surface. As for Oxygen, it is mostly released by type II supernovae (SNe II), whose progenitors are young massive stars. Due to their short lifetime, they pollute the interstellar medium essentially instantaneously with respect to the timescale of Galactic evolution, so we expect higher abundances for lower metallicities, with decreasing values as the metallicity increases and other slower mechanisms start to have a major impact. What we find is a negative trend for oxygen, with metal-poor stars having over solar abundances, and an almost flat distribution for carbon.
- both Sodium and Aluminum are odd-z elements that should be produced by core-collapse SNe. Nevertheless, we find a relatively flat trend for sodium and an average overabundance, interpreted by Sasselov (1986) as the result of the Na-Ne cycle for luminous stars.

On the other hand, we find for Al an almost flat trend down to $[Fe/H] \approx -0.5$ and a rise of abundance toward lower metallicities.

- α -elements (Mg, Si, S, Ca, Ti): as for Oxygen, the α -elements production is due to core collapse supernovae, so we should expect a similar trend as Oxygen. However, in Fig. 5 we plotted α -elements vs. metallicity and we observe a general increase of their abundance toward lower metallicities.
- Scandium can be seen as an intermediate element between the α elements and the iron peak group. Similar to α elements, Scandium is produced in the innermost ejected layers of core-collapse SNe (type II) as reviewed by Romano et al. (2010), while the contribution from type Ia SNe seems to be negligible Clayton (2003). For this element we find a quite flat distribution over the metallicities, with the exception of the most metal poor of our sample, that seem to have an overabundance of scandium.
- Iron peak elements (V, Cr, Mn, Co, Ni, Cu, Zn) are those elements close to Iron, produced especially by Type Ia supernovae (SN Ia), the final stage of white dwarfs that undergo a binary merging. In general we observe a increase of abundances toward lower metallicities for elements like vanadium, chromium, cobalt and nickel, an almost flat trend for elements such as manganese and copper, while only zinc seems to increase with metallicities.

• For heavier elements, starting from Y, there are two main processes both based on neutron-capture. The so-called rapid neutronprocess (r-process) whose possible channels refer to neutron star mergers, supernova explosions and electron capture SN (see Argast et al. (2004); Cowan et al. (2021); Surman et al. (2008); Korobkin et al. (2012) and are responsible for the production of Y, Zr, La, Pr and Nd, for which we have found negative trend with metallicities. The slow neutron-process (or s-process) which occurs in low and intermediate mass stars during the AGB phase (Karakas & Lugaro (2016)), is the primary source for barium formation. The trend of barium with respect to iron seems to have a maximum close to [Fe/H] \approx -0.2 dex and decrease both toward higher and lower metallicities, but given the high scatter of the measurements no conclusions can be drawn. The cause of this high scatter of the measurements has been noticed in previous papers (see e.g. Simmerer et al. (2004); Andrievsky et al. (2013)) and ascribed to the variation of microturbulent velocities from star to star.

The behaviour of each element with respect to the iron abundance is in general agreement with recent results based on high-resolution spectroscopy of static stars belonging to the Galactic disc (see for example Silva Aguirre et al. 2018; Spitoni et al. 2019; Hayden et al. 2017, and references therein). A detailed discussion of the evolution of the chemical elements is beyond the scope of this paper. Here we only mention that, in general, the time-delay model (see Matteucci 2021, for a review) represents a robust interpretation for the observed abundance ratio versus metallicity ([Fe/H]) diagrams.

5 THE GALACTIC RADIAL GRADIENT

5.1 Distance estimate

To estimate the distances D to each DCEP in our sample, we used the distance modulus definition $w-W=-5+5\log_{10}D$, where w and W represent the apparent and absolute Wesenheit magnitudes, respectively. These magnitudes are reddening-free by construction (see Madore 1982), assuming that we know the extinction law. We adopted the Wesenheit magnitude in the Gaia bands which was empirically defined by Ripepi et al. (2019) as $w=G-1.90\times(G_{BP}-G_{RP})$, where G, G_{BP} and G_{RP} are the magnitudes in the Gaia bands. The Wesenheit coefficient was estimated on the basis of the synthetic Gaia photometry by Jordi et al. (2010) and then fine-tuned to minimize the spread in the PW relation in the LMC. However, the same coefficient can b safely used in the MW (see Gordon et al. 2003). The absolute Wesenheit magnitude W was calculated according to the period-Wesenheit-metallicity (PWZ) relation published by Ripepi et al. (2022):

$$W = (-5.988 \pm 0.018) - (3.176 \pm 0.044)(\log P - 1.0) - (0.520 \pm 0.090)[Fe/H]$$
 (1)

where P and [Fe/H] are the period and the iron abundance of each DCEP, listed in Table 1 and Table A1. To calculate the w values, we retrieved the *Gaia* magnitudes for our DCEP sample from the EDR3 catalog (Gaia Collaboration et al. 2021). In principle, we should adopt intensity-averaged magnitudes, that is, calculated over the light curves after transforming the magnitudes into intensities and then converting the resulting mean intensity into magnitude (e.g. Bono et al. 1999; Clementini et al. 2016). However, these magnitudes will be available for all our targets only after the publication of *Gaia* data release 3. Luckily enough, we can safely use the mean magnitudes in the *Gaia* EDR3 catalogue because it has been demonstrated

that the difference between the Wesenheit magnitudes calculated in the two different fashions is very small (see a detailed discussion on this point in Poggio et al. 2021; Ripepi et al. 2022). The distances can thus be derived from the values of w and W. To estimate the uncertainty on the distance, we adopted the equation $\sigma_D = 0.4605 \sigma_{\mu} D$, where σ_u is the error on the distance modulus, estimated by adding in quadrature the errors on w and W. The former was estimated by propagating the errors on the Gaia magnitudes taking also into account the uncertainty of ± 0.05 in the Wesenheit coefficient (Ripepi et al. 2019), while for the latter we propagated the errors in the coefficients of Eq. 1, as well as that on the iron abundance⁴. Distances and relative errors are listed in Table 1. Having estimated the distances, we transformed the equatorial coordinates listed in Table 1 into the Galactic coordinate system and adopted standard transformations to calculate Galactocentric Cartesian coordinates (see e.g. eq. 4 in Ripepi et al. 2019), using a distance of 8.277 kpc for the Galactic centre (Gravity Collaboration et al. 2022). From the Cartesian coordinates it was straightforward to calculate the Galactocentric radius R_{GC} for each target.

5.2 Metal radial gradient of the MW disc

The relation between the iron abundance ([Fe/H]) and the Galactocentric radius (R_{GC}), is displayed in Fig. 6, for both our and literature samples. Our data extends significantly the range in R_{GC} over which it is now possible to investigate the metallicity disc gradient, reaching up to 18-20 kpc. It is noticeable the presence of the star ASAS J062939-1840.5 with [Fe/H]= -1.10 ± 0.19 dex, which is perfectly placed at the ideal extension of the metallicity disc gradient at 25 kpc.

We carried out a linear regression adopting the python LtsFit package (Cappellari et al. 2013). This software allows one to use weights on both axes and implement a robust outlier removal. We adopted a conservative 3σ clipping procedure, obtaining the [Fe/H]- R_{GC} relation. At a frist glance, it appears that the fitting line does not represent well the data at low values of [Fe/H]. This could be due to the non-uniform sampling of the data. For this reason we operated a binning division of the entire sample in 12 intervals of around 1.33 kpc and subsequently estimated the coefficients of the [Fe/H]- R_{GC} relation. In the right panel of Fig. 6 we highlight the binned points and the relative fitting line. Furthermore, different regimes might be identified in this diagram. Following the suggestion made by (Genovali et al. 2014), it could be possible to distinguish an inner and an outer sample, with a break at about 9.25 kpc. The extension at lower metallicities presented in this work allows us to better verify this early proposal. Therefore, we decided to quantitatively estimate the metallicity radial gradient in an alternative way, that is dividing the sample into two sub-samples separated at R_{GC} =9.25 kpc. We applied this division to both the data and the binning points. All the coefficients are listed at the beginning of Table 3. For each relation we estimated the root means square (rms) as a test of the goodness of the fit. The first three relations are over-imposed on the data on the left panel in Fig. 6, the last three, corresponding to the fitted relation on the binned points, are plotted on the right panel of the same figure. We point out that in both cases the inner and outer slopes differ at more than 1σ . The two-samples fits appear to reproduce well both the data and the binned point distributions. This occurrence suggests that the break in the Galactic disc metallicity gradient is plausible, but since the rms are comparable with that of the single line fit, for

⁴ The error on the periods is negligible.

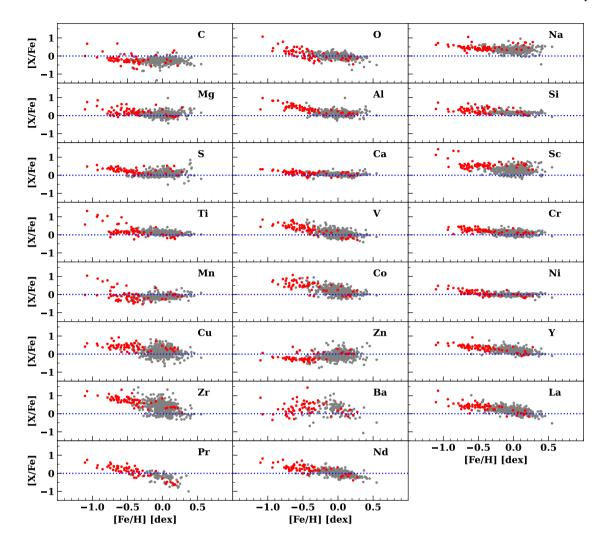


Figure 4. Chemical element abundances (expressed as [X/Fe]) as a function of the iron content for both literature and our sample of stars. Red and gray points are the observed and literature abundances, respectively. The blue dotted horizontal lines point out the solar reference. The corresponding element of each plot is written on the top right.

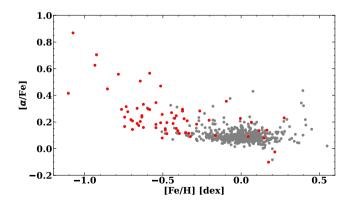


Figure 5. As in Fig. 4 but for α -elements abundance.

both the data and the binned points, we can conclude that a single line fit can certainly reproduce the data, but the hypothesis of the break cannot be ruled out on the basis of the present data sample.

It is instructive to inspect the location on the Galactic disc of the sample adopted for the analysis of the metallicity gradient. This is shown in the left panel of Fig. 7, where we show the location of both literature and our samples in polar coordinates. The metal gradient is qualitatively visible also in this representation, and it is noticeable how our outer sample nicely traces a spiral arm of the MW disc, which we identify as the Outer arm (see e.g. Minniti et al. 2021). The scatter of iron abundance at this location is of the order of 0.4 dex which is not surprising, as we sampled the Outer arm for more than 15 kpc. The right panel of Fig. 7 shows the height above/below the Galactic disc (Z coordinate of the Galactocentric Cartesian representation) as a function of R_{GC} . The sample was divided according to the positive (top panel) or negative (bottom panel) values of the polar angle ϕ . The presence of the disc warp (see e.g. Skowron et al. 2019) can be clearly seen, especially in the top panel, where our outer sample is present. Indeed, in the panel many objects have Z < -0.5 kpc for $R_{GC} > 15$ kpc, while in the bottom panel, in the same region there are very few stars. The lower visibility of the warp for negative values of phi could be due to the fact that this direction is closer to the line of nodes of the warped disc structure (see fig. 2 in Skowron et al.

Also noticeable is the extreme negative height below the Galactic plane of ASAS J062939-1840.5, which appears however in line with

Table 3. Results of the Galactic metallicity gradient derived in this work. Literature estimates are also shown for comparison. The radial gradient has the form: [Fe/H] = $\alpha \times R_{GC} + \beta$. Columns 1 and 2 list the values of the slope (α) and zero point (β) of the radial gradient; column 3 (when possible) the rms; column 4 reports the number of objects used; column 5 and 6 includes the literature source and the notes, respectively.

α (dex kpc ⁻¹)	β (dex)	rms (dex)	n.obj.	Source	Notes				
This work									
-0.060 ± 0.002	0.573 ± 0.017	0.12	637	This Work	$R_{GC} > 4 \text{ kpc}$				
-0.064 ± 0.007	0.588 ± 0.053	0.11	333	This Work	$4 \text{ kpc} \le R_{GC} \le 9.25 \text{ kpc}$				
-0.080 ± 0.003	0.829 ± 0.038	0.13	304	This Work	$R_{GC} > 9.25 \text{kpc}$				
-0.066 ± 0.009	0.64 ± 0.11	0.07	12	This Work	Bin sample, $R_{GC} > 4$ kpc				
-0.068 ± 0.004	0.62 ± 0.27	0.04	4	This Work	Bin sample, $4 \text{ kpc} \le R_{GC} \le 9.25 \text{ kp}$				
-0.078 ± 0.002	0.81 ± 0.26	0.08	8	This Work	Bin sample, $R_{GC} > 9.25 \text{ kpc}$				
				Literature (using Cepheids)					
-0.062 ± 0.002	0.605 ± 0.021		313	Luck & Lambert (2011) (L11)					
-0.051 ± 0.003	0.49 ± 0.03		128	Genovali et al. (2014) (G14)	UVES and FEROS only				
-0.060 ± 0.002	0.57 ± 0.02		450	Genovali et al. (2014) (G14)	Whole sample				
-0.051 ± 0.002			411	Luck (2018) (L18)					
-0.045 ± 0.007			25	Lemasle et al. (2018) (Lem18)	Mixed F/1O Cepheids				
-0.054 ± 0.008	0.52 ± 0.08		30	Minniti et al. (2020) (M20)	Far side of the MW				
-0.062 ± 0.013	0.59 ± 0.13		28	Minniti et al. (2020) (M20)	$R_{GC} \le 17kpc$				
-0.0527 ± 0.0022	0.511 ± 0.022	0.11	489	Ripepi et al. (2022) (R22)					
-0.055 ± 0.003	0.43 ± 0.03			da Silva et al. (2022) (Da22)					
			Li	terature (using Open Clusters)					
-0.035 ± 0.007			29	Cunha et al. (2016) (C16)					
-0.068 ± 0.017			29	Cunha et al. (2016) (C16)	Two-fit line R_{GC} < 12 kpc				
-0.030 ± 0.009				Cunha et al. (2016) (C16)	$R_{GC} > 12 \text{ kpc}$				
-0.025 ± 0.017			7	Cunha et al. (2016) (C16)	age < 0.5 Gyr				
-0.086 ± 0.008	0.72 ± 0.08		88	Netopil et al. (2016) (N16)	R_{GC} < 12 kpc				
-0.066 ± 0.007	0.54 ± 0.07		82	Netopil et al. (2016) (N16)	Excluding outliers				
-0.016 ± 0.007	-0.04 ± 0.12		12	Netopil et al. (2016) (N16)	$R_{GC} > 12 \text{ kpc}$				
-0.079 ± 0.015	0.62 ± 0.12		35	Netopil et al. (2016) (N16)	$Age \leq 0.5 Gyr$				
-0.06 ± 0.01			11	Casamiquela et al. (2019) (C19)	Age < 1.5 Gyr				
-0.068 ± 0.004			128	Donor et al. (2020) (D20)	Whole sample				
-0.068 ± 0.004			71	Donor et al. (2020) (D20)	Two-fit line, R_{GC} < 13.9 kpc				
-0.009 ± 0.011				Donor et al. (2020) (D20)	and $R_{GC} > 13.9 \text{ kpc}$				
-0.050 ± 0.003			13	Donor et al. (2020) (D20)	$Age \le 0.4 Gyr$				
-0.073 ± 0.003			16	Donor et al. (2020) (D20)	$0.4 < Age \le 0.8 \text{ Gyr}$				
-0.076 ± 0.009	0.60 ± 0.08		134	Spina et al. (2021) (S21)	•				
-0.054 ± 0.008	0.32 ± 0.07	0.116	503	Gaia Collaboration et al. (2022) (G22)					

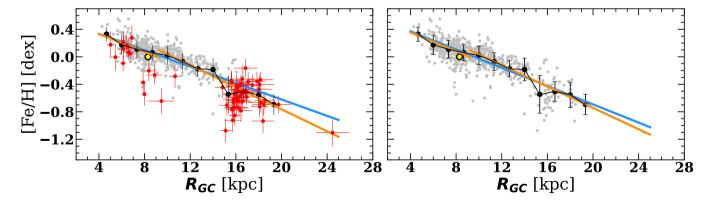


Figure 6. Galactic iron abundance radial gradient. Left: Grey and red dots show the data from the literature and this work, respectively. The big black dots with relative error-bars represent a binning of the data with bins of 1.33 kpc each. The light blue line shows a linear fitting to the data over the entire range of Galactocentric distances, while the two orange lines represent the fit to the data carried out by dividing the sample into two pieces with a break at R_{GC} =9.25 kpc. The sun is shown with a yellow-black symbol. Right: Same as left, where all the data are in grey dots, and the lines represent the fit on the binning points.

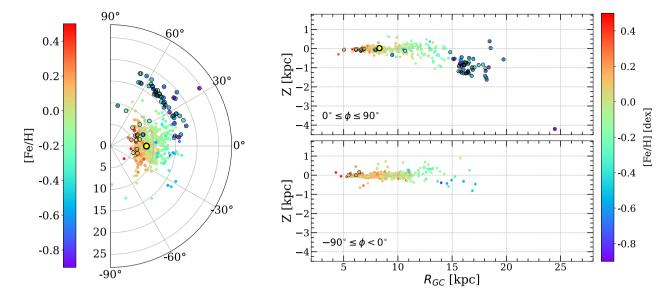


Figure 7. Left panel: polar representation (the radial coordinate is R_{GC}) of the 637 Galactic DCEPs with metallicity from high-resolution spectroscopy (see Sect. 4). The colour is coded according to the measured iron abundance. The stars presented in this work are identified by additional black circles. The position of the sun is shown with a yellow-black symbol. Right panel: Cartesian representation of the height above or below the galactic plane as a function of R_{GC} in two opposite directions with respect to the Galactic centre-Sun line (top and bottom panels, respectively). The colour coding and the symbols are as in the left panel.

the bending of the disc. The same figure exhibits a small but noticeable difference in the metallicity distribution between the upper and lower panels, that is at positive and negative azimuthal angles, respectively. Indeed, for $\phi > 0$ it seems that the iron abundance decreases more steeply than for $\phi < 0$, especially at $R_{GC} > 8-10$ kpc which could tentatively be associated with the previously mentioned break in the radial gradient visible in Fig. 6.

The relation between DCEPs metal abundance and Galactocentric radius can be investigated for elements other than iron. We noted hints of the same break at R_{GC} =9.25 kpc that was suggested for the iron in several elements of his group, especially in V, Cr, Mn and Ni. However, the two-lines fits for these elements were not convincing, so that we only report single line fits for these and all elements other than iron. The result of this procedure is shown in Fig. 8 and Table 4.

6 DISCUSSION

6.1 Iron abundance disc gradient

Several works focused their attention on the radial gradient of the MW disc, using as tracers either DCEPs or other objects such as OCs, groups of stars that formed at the same time from the same material and therefore have similar distances from the sun as well as the same chemical composition and kinematics. They have been used to study Galactic chemical trends since Janes (1979) where it has been shown how they could be treated as tracers of the Galactic iron gradient. Furthermore, OCs span a wide range of ages, from Myr to Gyr, making them optimal tools for Galactic evolution studies as well. Since DCEPs are young stars (spanning approximately the age range between 20 and 500 Myr) we compared, when possible, results from OCs studies that split their sample into different age intervals.

Some estimates for the metal gradient of the Galactic disc, based on both DCEPs and OCs studies are listed in Table 3, and compared graphically with our work in Fig. 9, showing the results only relative

Table 4. Coefficients of the linear fit of the form $[X/H] = \alpha_{rgc} \times R_{gc} + \beta_{rgc}$ with relative dispersion relative to Fig 8.

Element	α_{rgc} (dex kpc ⁻¹)	eta_{rgc} (dex)	rms (dex)	
C	-0.068 ± 0.002	0.371±0.023	0.14	
O	-0.046 ± 0.002	0.414 ± 0.022	0.12	
Na	-0.060 ± 0.002	0.901 ± 0.022	0.15	
Mg	-0.056 ± 0.002	0.588 ± 0.024	0.17	
Al	-0.045 ± 0.002	0.538 ± 0.022	0.14	
Si	-0.053 ± 0.002	0.640 ± 0.022	0.10	
S	-0.060 ± 0.002	0.618 ± 0.023	0.15	
Ca	-0.057 ± 0.002	0.564 ± 0.022	0.13	
Sc	-0.045 ± 0.003	0.731 ± 0.028	0.20	
Ti	-0.046 ± 0.002	0.543 ± 0.022	0.14	
V	-0.028 ± 0.002	0.341 ± 0.023	0.16	
Cr	-0.049 ± 0.002	0.577 ± 0.022	0.14	
Mn	-0.061 ± 0.002	0.436 ± 0.025	0.17	
Co	-0.020 ± 0.003	0.363 ± 0.027	0.18	
Ni	-0.055 ± 0.002	0.479 ± 0.022	0.11	
Cu	-0.041 ± 0.003	0.497 ± 0.034	0.23	
Zn	-0.084 ± 0.003	0.669 ± 0.031	0.21	
Y	-0.040 ± 0.002	0.562 ± 0.021	0.14	
Zr	-0.012 ± 0.003	0.474 ± 0.036	0.25	
Ba	-0.051 ± 0.007	0.636 ± 0.087	0.38	
La	-0.029 ± 0.002	0.421 ± 0.021	0.15	
Pr	-0.010 ± 0.004	-0.157 ± 0.046	0.19	
Nd	-0.026±0.002	0.247±0.021	0.14	

to the data and not to the binned points, since they are comparable within the errors.

We point out that most of the previous gradient estimations come from objects with distances up to $\approx 10\text{-}15$ kpc, so for the following discussion we took in consideration, except when specified, the gradients from the whole sample and the "inner" slope $(R_{GC} < 9.25 kpc)$ from the two-fit case. In more detail:

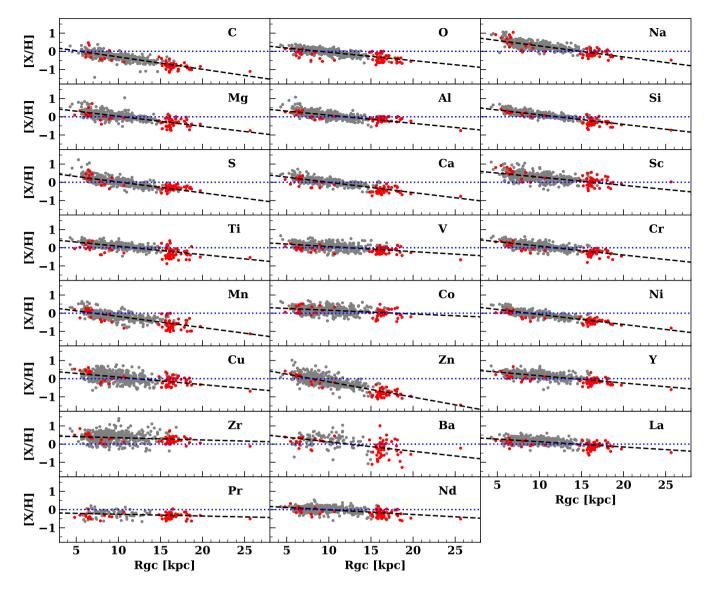


Figure 8. Galactic gradient for all the estimated abundances for our sample of stars (in red) and the literature stars (in gray, see section 4). The black dashed line represents the linear fit computed using both literature and our stars, while the dotted blue horizontal line highlights the solar abundance. The coefficients of the fits are listed in Table 4.

- Genovali et al. (2014) estimated two slopes, first considering UVES, NARVAL and FEROS spectra only and then including also the literature data. The slope obtained in the second case is steeper than the first and in good agreement with our results for both single and two-fit lines (when considering our "inner" slope). Although the same agreement was found with Luck & Lambert (2011) and da Silva et al. (2022), other recent studies (Luck 2018; Lemasle et al. 2018; Ripepi et al. 2022) estimated flatter slopes, but comparable within 2σ . It is interesting the method used by Lemasle et al. (2018), where the metallicity of Galactic F/10⁵ DCEPs was estimated from the P_1/P_0 ratio. The low number of stars used should increase in future Gaia releases.
- Cunha et al. (2016), studying APOGEE OCs, found a generally flatter slope than those provided by our and other literature DCEPs

- studies. It is worth mentioning the presence in Cunha et al. (2016)'s work of an object distant 25 kpc. Following the possible break at about 10-12 kpc hypothesized for OCs as well (see e.g. Frinchaboy et al. (2013); Yong et al. (2012); Magrini et al. (2010), the sample was divided into an inner region, where the slope of the gradient is as steep as ours, and a flatter outer slope (not shown in Fig. 9), in contrast with the results obtained using the DCEPs as tracers. Moreover, fitting only young clusters (age<500 Myr) resulted in a very low slope, which is in complete disagreement with all DCEPs results. But, since this result is based on only 7 OCs, it has a very limited statistical value.
- Netopil et al. (2016) studied the iron gradient using about 100 OCs in the MW disc. They estimated the gradient in different ways, subdividing their sample according to the R_{GC} or age (see Table 3). Using all the OCs within 12 kpc they found a slope significantly steeper than ours both using the whole sample and for $R_{GC} < 9.25$ kpc. The same is true for the comparison with the other literature DCEPs results. The agreement with all DCEPs results improves when

⁵ F/1O indicates DCEPs pulsating simultaneously in the fundamental and first overtone mode.

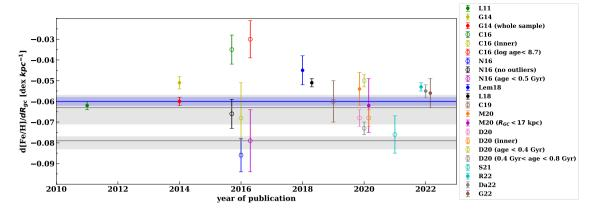


Figure 9. Radial gradient comparison between our work and previous ones listed in Table 3. Open circles symbols represent results from OCs works, filled circles symbols from DCEPs ones. Colors for different works (or same work but different sample configuration) are described in detail in the legend on the right, with reference acronyms the same as Table 3. Results are plotted in order of year publication on the x-axis. In order to avoid overlapping, results from the same work have been slightly shifted on the x-axis. Blue and gray horizontal lines represent the results in our work in the case of one and two-line fitting on the data, while shaded regions correspond to the 1σ dispersion around the respective results.

Netopil et al. (2016) exclude outliers from the calculation. Similarly to Cunha et al. (2016), and at odds with DCEPs results, also Netopil et al. (2016) found that the iron gradient flattens for $R_{GC} > 12$ kpc. However, this result is based on only 12 objects and it should be verified with a more consistent sample. Finally, Netopil et al. (2016) divided their sample into three different age bins. Considering the sample with age<0.5 Myr, that is the age range spanned by DCEPs, they find a steep slope, similar to what we find for $R_{GC} > 9.25$ kpc, but in complete disagreement with Cunha et al. (2016) in the same OCs age range. This occurrence seems to suggest that the results based on young OCs are still significantly sample dependent.

- Casamiquela et al. (2019) investigated the Galactic gradient using new high-resolution spectroscopy for 18 OCs which complemented with a compilation of data by Carrera et al. (2019), finding a present-day gradient for the youngest clusters (having $R_{GC} < 13$ kpc) in good agreement with our results for the whole and the inner DCEPs samples.
- Studying OCs from SDSS/APOGEE DR16, Donor et al. (2020) fitted the data using a two-fit line, obtaining a break at R_{GC} 13.9 kpc, after which the slope is comparable with a null one, thus confirming the results by Cunha et al. (2016) and Netopil et al. (2016), but at variance with ours. However, again this result is based on only a few OCs, which in addition are much older than the typical DCEPs and thus could have migrated from other disc regions, thus not being representative of the present-day iron gradient. As for previous studies involving OCs, the sample was divided in 4 bins of age. The results found for ages lower than 0.4 Gyr and between 0.4 and 0.8 Gyrs are sensitively different from each other, but both in agreement with our inner slope within 2σ .
- On the far side of the MW, beyond the bulge, Minniti et al. (2020) characterized 30 DCEPs using near-infrared VVV photometry, and estimated two different slopes using either the whole sample or DCEPs with $R_{GC} \leq 17$ kpc. Both values are in agreement with our inner slope.
- Spina et al. (2021), used OCs data from the APOGEE and GALAH surveys to estimate the iron gradient up to $R_{GC} \sim 13.9$ kpc, obtaining a slope steeper than ours, but still in agreement within 1σ with our "inner" slope and 2σ with the whole sample slope.
- It is worth mentioning two last papers: Gaia Collaboration et al. (2022) based on the *Gaia* DR3 results and Randich et al. (2022),

which review the outcomes of the *Gaia* ESO survey (GES). In the former, the radial metallicity gradient was estimated for 503 open clusters. Splitting the sample in 4 groups depending on ages, they found a flattening of the gradient slope going toward larger ages (see their sect. 8 for more details). In Table 3 and Fig. 9 we report the radial gradient result obtained by Gaia Collaboration et al. (2022) with the whole OC sample, which is in good agreement with our outcome.

Randich et al. (2022) presented an overview of the GES survey results for the Galactic OCs, comprising a study of the radial gradient. They confirm the flattening of the slope at higher distances, but again the gradient greatly depends on the age of the adopted clusters (see their fig. 26).

6.2 Disc gradient for elements other than iron

In this section we summarize and discuss gradients inferred from the other elements shown in Fig. 8 and compare our results with other studies. In Fig. 10 we compare gradients derived in this study with results obtained by different authors using different tracers, for instance OCs (Donor et al. 2020; Cunha et al. 2016), B-type stars (Daflon & Cunha 2004), and DCEPs (da Silva et al. 2022; Luck 2018). To be comparable with our results, since DCEPs are young objects, we selected from Donor et al. (2020) only clusters younger than 0.4 Gyr.

For light elements such as carbon our results are consistent with Luck (2018) while Daflon & Cunha (2004) analysing a sample of B-type stars found a lower value. This perhaps could be due to the evolution in DCEPs, that alters the abundance of carbon in non homogeneous ways after the first dredge-up. For oxygen, our gradient is consistent with all the determinations found in literature, even when B-type stars are used as tracers as in Daflon & Cunha (2004). This is not surprising since oxygen abundance in DCEPs does not alter during the first dredge-up. As for carbon, sodium abundance is altered by evolution in DCEPs via the Na-Ne cycle (Sasselov 1986), so our gradient is consistent with Luck (2018)'s value while Donor et al. (2020) found a steeper gradient.

Gradients for α -elements derived in this paper are consistent at least within 2σ with other studies, an exception is sulfur for which results from open cluster and B-type stars are not consistent with

those from DCEPs. For the other light elements, namely aluminum and scandium, results from various sources are in good agreement.

With the exception of cobalt, our gradients for iron-peak elements are consistent with the literature. For cobalt, Donor et al. (2020) found a steeper slope.

Also for heavy elements (Z > 30) our slopes are in agreement with the literature, at least at 2σ level.

7 SUMMARY

In the context of the C-MetaLL project, we presented high-resolution UVES@VLT spectra for a sample of 65 DCEPs mostly located in the outskirts of the MW disc, at Galactocentric distances larger than 15 kpc. We analysed the observed spectra in detail to derive the main parameters for each target, such as effective temperature, surface gravity, microturbulence and radial velocity. It is worth noticing that we have carried out the effective temperature estimate using two different procedures: by adopting the LDR method and by minimizing the correlation between the abundance and the excitation potential. The two different approaches provided consistent results.

On this basis, we have derived the chemical abundances of 24 species for which we have detected and measured spectral lines. Studying their distribution we showed how they are sensibly under abundant with respect to the sun, except for Sc, Co and Zr, having nonetheless (as for the other elements) a mean abundance lower than the literature one.

Our sample includes objects in the range -1.1 < [Fe/H] < +0.3 dex, but the majority of the stars have iron abundances lower than about -0.3 dex, constituting the most metal-poor DCEPs ever studied with high-resolution spectroscopy and extending the metallicity range of the MW DCEPs even below the metallicity of the Small Magellanic Cloud (SMC) DCEPs (see Romaniello et al. 2008b). We analyzed all the chemical abundances as a function of iron. All of them either decrease or remain constant as iron increases, with the only exception of Zn that shows a positive trend.

We complemented our sample with recent literature results to obtain a data-set including 637 confirmed DCEPs with individual metallicities from high-resolution spectroscopy. For all these objects, we adopted *Gaia* EDR3 photometry and the iron abundance to calculate accurate distances based on the PWZ relation in the *Gaia* bands by using the same method as in Ripepi et al. (2022). The resulting spatial distribution of our outer sample clearly depicts the shape of a spiral arm extending for about 60 deg in azimuth at approximately constant Galactocentric distance between 16-18 kpc. Based on the comparison with Minniti et al. (2021) disc model, we identify this spiral arm as the Outer.

The distribution of DCEPs in height below/above the Galactic disc plane reveals a larger scatter for $\phi>0$ and $R_{GC}>10$ kpc while the disc warp starts to be visible at at $R_{GC}>10$ kpc. Our data allows us to conclude that the disc continues to bend with the same slope also between 15-18 kpc and possibly up to 25 kpc, even if we have only one star at this distance and no one between 20 and 25 kpc. On the other hand, for $\phi<0$ the warp is barely visible, but we do not have enough data beyond $R_{GC}>13$ kpc, so that no firm conclusion can be driven. Also the metallicity distribution appears different moving from negative to positive ϕ values as in the latter the iron abundance seems to be more metal poor at fixed R_{GC} values for R_{GC} larger than $\sim\!12$ kpc.

We studied the iron abundance Galactic radial gradient, which can now be studied up to 20 kpc from the Galactic centre. The analysis of the data plausibly revealed the presence of an already suggested break in the distribution around 9.25 kpc which led us to divide the DCEP data-set into inner and outer samples. A linear fit to the two samples allows us to estimate two different slopes: -0.063 ± 0.007 and -0.079 ± 0.003 dex kpc⁻¹ for the inner and outer samples, respectively. The two slopes are different at more than 1 σ . A fit to the entire sample provides instead a slope of -0.060 ± 0.002 dex kpc⁻¹, which is in very good agreement with previous literature determinations of the gradient using DCEPs, all conducted without any separation in the sample. Since the rms are comparable, we conclude that the hypothesis of the presence of the break cannot be ruled out. Future works with a more homogeneous and extended sample will allow us to further test the plausibility of the presence of such a break.

We also carried out a detailed comparison between our results and the radial metallicity gradients estimated using the OCs. As a result we found good agreement between the inner slope and most of the previous works. On the other hand, our outer slope reflects a steeper trend, opposite to what is found for OCs for which, in general, the relation becomes almost flat. However, if we restrict the comparison to OCs young enough to have not undergone a significant migration, we find a good agreement with the work by Netopil et al. (2016, for OCs with Age<0.5 Gyr) and Donor et al. (2020, for OCs with 0.4<Age<0.8 Gyr). A good agreement for the outer slope is also found with the work by Spina et al. (2021) which does not show any slope difference with the age of the investigated OCs.

Finally, we studied Galactic radial gradients for the elements other than iron. Our gradients are consistent with the literature.

ACKNOWLEDGEMENTS

We thank the Referee for her/his helpful and insight comments, which helped to improve the manuscript. This work has made use of data from the European Space Agency (ESA) mission Gaia (https://www.cosmos.esa.int/gaia), processed by the Gaia Data Processing and Analysis Consortium (DPAC, https://www.cosmos.esa.int/web/gaia/dpac/consortium). Funding for the DPAC has been provided by national institutions, in particular the institutions participating in the Gaia Multilateral Agreement. In particular, the Italian participation in DPAC has been supported by Istituto Nazionale di Astrofisica (INAF) and the Agenzia Spaziale Italiana (ASI) through grants I/037/08/0, I/058/10/0, 2014-025-R.0, and 2014-025-R.1.2015 to INAF (PI: M.G. Lattanzi). This research has made use of the SIMBAD database, operated at CDS, Strasbourg, France.

DATA AVAILABILITY

The only proprietary data used in this paper are represented by the UVES spectra. They are freely retrievable from the ESO archive also in the fully reduced and calibrated form. Any additional data request can be directed to the corresponding author (E. Trentin).

REFERENCES

Andrievsky S. M., Lépine J. R. D., Korotin S. A., Luck R. E., Kovtyukh V. V., Maciel W. J., 2013, MNRAS, 428, 3252

Argast D., Samland M., Thielemann F.-K., Qian Y.-Z., 2004, Astronomy & Astrophysics, 416, 997

Bono G., Marconi M., Stellingwerf R. F., 1999, ApJS, 122, 167 Breuval L., et al., 2021, ApJ, 913, 38

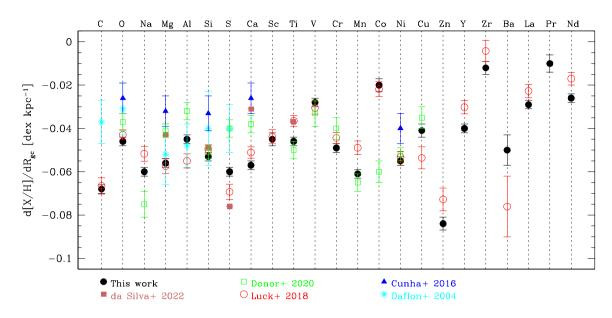


Figure 10. Radial gradients for each chemical species inferred in this study compared with literature.

```
Cappellari M., et al., 2013, MNRAS, 432, 1709
                                                                                    of the Royal Astronomical Society, 426, 1940
Caputo F., Marconi M., Musella I., Santolamazza P., 2000, A&A, 359, 1059
                                                                                Kovtyukh V., Gorlova N., 2000, Astronomy and Astrophysics, 358, 587
Carrera R., et al., 2019, Astronomy & Astrophysics, 623, A80
                                                                                Kovtyukh V., et al., 2022, MNRAS, 510, 1894
Casamiquela L., et al., 2019, Monthly Notices of the Royal Astronomical
                                                                                Kurucz R. L., 1993, in International Astronomical Union Colloquium. pp
    Society, 490, 1821
                                                                                    87-97
Castelli F., Hubrig S., 2004, Astronomy & Astrophysics, 425, 263
                                                                                Kurucz R., 1995, Atomic Line List
Catanzaro G., et al., 2020, A&A, 639, L4
                                                                                Kurucz R. L., Avrett E. H., 1981, SAO Special Report, 391
                                                                                Leavitt H. S., Pickering E. C., 1912, Harvard College Observatory Circular,
Clayton D., 2003, Handbook of Isotopes in the Cosmos
Clementini G., et al., 2016, A&A, 595, A133
                                                                                    173.1
Cowan J. J., Sneden C., Lawler J. E., Aprahamian A., Wiescher M., Langanke
                                                                               Lemasle B., et al., 2018, Astronomy & Astrophysics, 618, A160
    K., Martínez-Pinedo G., Thielemann F.-K., 2021, Reviews of Modern
                                                                                Luck R. E., 2018, AJ, 156, 171
    Physics, 93, 015002
                                                                               Luck R. E., Lambert D. L., 2011, AJ, 142, 136
Cunha K., et al., 2016, Astronomische Nachrichten, 337, 922
                                                                                Madore B. F., 1982, ApJ, 253, 575
Daflon S., Cunha K., 2004, ApJ, 617, 1115
                                                                                Magrini L., Randich S., Zoccali M., Jilkova L., Carraro G., Galli D., Maiorca
Dainotti M. G., De Simone B., Schiavone T., Montani G., Rinaldi E., Lambiase
                                                                                    E., Busso M., 2010, Astronomy & Astrophysics, 523, A11
    G., 2021, ApJ, 912, 150
                                                                                Matteucci F., 2021, A&ARv, 29, 5
Donor J., et al., 2020, The Astronomical Journal, 159, 199
                                                                                Minniti J. H., et al., 2020, A&A, 640, A92
Freedman W. L., 2021, ApJ, 919, 16
                                                                                Minniti J., et al., 2021, arXiv preprint arXiv:2107.03464
Freedman W. L., Madore B. F., Scowcroft V., Burns C., Monson A., Persson
                                                                                Mucciarelli A., Bonifacio P., 2020, Astronomy & Astrophysics, 640, A87
    S. E., Seibert M., Rigby J., 2012, ApJ, 758, 24
                                                                                Netopil M., Paunzen E., Heiter U., Soubiran C., 2016, Astronomy & Astro-
Frinchaboy P. M., et al., 2013, The Astrophysical Journal Letters, 777, L1
                                                                                    physics, 585, A150
Gaia Collaboration et al., 2016, A&A, 595, A1
                                                                                Planck Collaboration et al., 2020, A&A, 641, A6
Gaia Collaboration et al., 2017, A&A, 605, A79
                                                                                Poggio E., et al., 2021, A&A, 651, A104
                                                                                Ralchenko A. K., Reader J., 2019, National Institute of Standards and Tech-
Gaia Collaboration et al., 2018, A&A, 616, A1
Gaia Collaboration et al., 2021, A&A, 649, A1
                                                                                    nology, Gaithersburg, MD. DOI: https://doi. org/10.18434/T4W30F
Gaia Collaboration et al., 2022, arXiv e-prints, p. arXiv:2206.05534
                                                                                Randich S., et al., 2022, arXiv preprint arXiv:2206.02901
Genovali K., et al., 2014, A&A, 566, A37
                                                                                Riess A. G., et al., 2016, ApJ, 826, 56
                                                                                Riess A. G., Casertano S., Yuan W., Macri L. M., Scolnic D., 2019, ApJ, 876,
Gordon K. D., Clayton G. C., Misselt K. A., Landolt A. U., Wolff M. J., 2003,
    ApJ, 594, 279
Gravity Collaboration et al., 2022, A&A, 657, L12
                                                                                Riess A. G., et al., 2021a, arXiv e-prints, p. arXiv:2112.04510
Groenewegen M. A. T., 2018, A&A, 619, A8
                                                                                Riess A. G., Casertano S., Yuan W., Bowers J. B., Macri L., Zinn J. C., Scolnic
Hayden M. R., Recio-Blanco A., de Laverny P., Mikolaitis S., Worley C. C.,
                                                                                    D., 2021b, ApJ, 908, L6
    2017, A&A, 608, L1
                                                                                Ripepi V., Molinaro R., Musella I., Marconi M., Leccia S., Eyer L., 2019,
Iben Jr I., 1967, Annual Review of Astronomy and Astrophysics, 5, 571
                                                                                    A&A, 625, A14
Janes K., 1979, The Astrophysical Journal Supplement Series, 39, 135
                                                                                Ripepi V., et al., 2020, A&A, 642, A230
Jordi C., et al., 2010, A&A, 523, A48
                                                                                Ripepi V., et al., 2021a, MNRAS, 508, 4047
Karakas A. I., Lugaro M., 2016, The Astrophysical Journal, 825, 26
                                                                                Ripepi V., et al., 2021b, A&A, 647, A111
Korobkin O., Rosswog S., Arcones A., Winteler C., 2012, Monthly Notices
                                                                                Ripepi V., et al., 2022, A&A, 659, A167
```

16 E. Trentin et al.

```
Romaniello M., et al., 2008a, Astronomy & Astrophysics, 488, 731
Romaniello M., et al., 2008b, A&A, 488, 731
Romano D., Karakas A. I., Tosi M., Matteucci F., 2010, A&A, 522, A32
Sandage A., Tammann G. A., 2006, ARA&A, 44, 93
Sasselov D. D., 1986, Publications of the Astronomical Society of the Pacific,
    98, 561
Silva Aguirre V., et al., 2018, MNRAS, 475, 5487
Simmerer J., Sneden C., Cowan J. J., Collier J., Woolf V. M., Lawler J. E.,
    2004, ApJ, 617, 1091
```

Skowron D. M., et al., 2019, Science, 365, 478

Spina L., et al., 2021, Monthly Notices of the Royal Astronomical Society, 503, 3279

Spitoni E., Silva Aguirre V., Matteucci F., Calura F., Grisoni V., 2019, A&A, 623, A60

Surman R., Mclaughlin G. C., Ruffert M., Janka H.-T., Hix W. R., 2008, The Astrophysical Journal, 679, L117

Verde L., Treu T., Riess A. G., 2019, Nature Astronomy, 3, 891

Yong D., Carney B. W., Friel E. D., 2012, The Astronomical Journal, 144, 95 da Silva R., et al., 2022, arXiv preprint arXiv:2202.07945

APPENDIX A: ABUNDANCES FOR TARGET STARS

In this appendix we present the complete list of the chemical abundances for the 24 species detected in our stars.

This paper has been typeset from a TFX/IATFX file prepared by the author.

Table A1. Abundances expressed in solar terms for the chemical elements detected in our targets. In the first part of the table elements from C to Ca are shown.

Star	[C/H]	[O/H]	[Na/H]	[Mg/H]	[Al/H]	[Si/H]	[S/H]	[Ca/H]
ASAS J060450+1021.9	-0.83 ± 0.05	-0.61 ± 0.16	-0.07 ± 0.04	-0.40 ± 0.16	-0.17 ± 0.15	-0.44 ± 0.15	-0.41 ± 0.03	-0.46 ± 0.07
ASAS J062939-1840.5	-1.10 ± 0.10	0.40 + 0.16	-0.48 ± 0.19	-0.76 ± 0.11	-0.76 ± 0.15	-0.73 ± 0.20		-0.77 ± 0.14
ASAS J064001-0754.8 ASAS J065758-1521.4	-0.99 ± 0.05 -0.70 ± 0.05	-0.49 ± 0.16 -0.42 ± 0.16	-0.22 ± 0.04 -0.06 ± 0.04	-0.52 ± 0.16 -0.33 ± 0.16	-0.48 ± 0.15 -0.20 ± 0.15	-0.40 ± 0.20 -0.32 ± 0.09	-0.36 ± 0.03 -0.25 ± 0.03	-0.51 ± 0.04 -0.46 ± 0.11
ASAS J003738-1321.4 ASAS J074401-3008.4	-0.70 ± 0.05 -0.79 ± 0.05	-0.42 ± 0.16 -0.45 ± 0.16	-0.00 ± 0.04 -0.20 ± 0.04	-0.55 ± 0.16 -0.65 ± 0.16	-0.20 ± 0.15 -0.23 ± 0.15	-0.32 ± 0.09 -0.32 ± 0.11	-0.23 ± 0.03 -0.38 ± 0.03	-0.40 ± 0.11 -0.53 ± 0.04
ASAS J074925-3814.4	0.77 ± 0.03	-0.61 ± 0.16	-0.11 ± 0.07	-0.15 ± 0.16	-0.17 ± 0.15	-0.22 ± 0.05	-0.28 ± 0.03	-0.50 ± 0.04
ASAS J084127-4353.6	-0.59 ± 0.05	-0.49 ± 0.16	-0.00 ± 0.04	-0.05 ± 0.16	0.02 ± 0.15	0.08 ± 0.06	-0.18 ± 0.03	-0.15 ± 0.04
ASAS J164120-4739.6	_	0.14 ± 0.16	0.92 ± 0.05	0.10 ± 0.16	0.27 ± 0.15	_	_	0.16 ± 0.05
ASAS SN-J061713.86+022837.1	-0.97 ± 0.10	-0.24 ± 0.53	-0.29 ± 0.10	-0.27 ± 0.35	0.02 ± 0.03	-0.54 ± 0.05	-0.29 ± 0.03	-0.59 ± 0.19
ASAS SN-J063841.36-034927.7	-0.63 ± 0.05	-0.36 ± 0.16	0.00 ± 0.04	-0.24 ± 0.16	_	-0.26 ± 0.15	-0.25 ± 0.03	-0.20 ± 0.04
ASAS SN-J072739.70-252241.1	-0.72 ± 0.05	-0.36 ± 0.16	-0.10 ± 0.04	-0.46 ± 0.16	-0.10 ± 0.15	-0.25 ± 0.12	-0.29 ± 0.15	-0.34 ± 0.04
ASAS SN-J074354.86-323013.7	-0.42 ± 0.12	_	0.01 ± 0.04	-0.27 ± 0.16	_	-0.17 ± 0.12	-0.17 ± 0.03	-0.59 ± 0.15
ASAS SN-J091822.17-542444.5	_	-0.64 ± 0.16	0.08 ± 0.04	-0.02 ± 0.16	-0.28 ± 0.15	-0.25 ± 0.09	-0.43 ± 0.03	-0.23 ± 0.04
ATLAS J102.7978-10.2541	-0.78 ± 0.05	-0.61 ± 0.16	-0.03 ± 0.04	-0.11 ± 0.16	-0.23 ± 0.15	-0.29 ± 0.15	-0.31 ± 0.03	-0.29 ± 0.05
ATLAS J106.7120-14.0234	-0.77 ± 0.20	-0.08 ± 0.15	-0.11 ± 0.07	0.05 ± 0.10		-0.36 ± 0.18	-0.32 ± 0.22	-0.47 ± 0.11
ATLAS J113.8534-31.0749	-0.82 ± 0.05	-0.36 ± 0.16	-0.22 ± 0.04	-0.52 ± 0.16	-0.10 ± 0.15	-0.38 ± 0.17	-0.47 ± 0.03	-0.45 ± 0.04
BQ Vel GDS J133950.2-634049	-0.79 ± 0.10	-0.24 ± 0.16	-0.12 ± 0.04	-0.11 ± 0.16	-0.23 ± 0.15	-0.07 ± 0.09	-0.35 ± 0.15	-0.42 ± 0.07
OGLE GD-CEP-0029	-0.33 ± 0.05 -0.30 ± 0.21	-0.17 ± 0.16 -0.05 ± 0.16	0.42 ± 0.05 -0.14 ± 0.04	0.10 ± 0.16 -0.21 \pm 0.16	0.18 ± 0.15 -0.10 ± 0.15	0.26 ± 0.13 -0.02 ± 0.05	0.14 ± 0.03 -0.27 ± 0.03	0.13 ± 0.04 -0.54 ± 0.07
OGLE GD-CEP-0029	-0.80 ± 0.21 -0.81 ± 0.05	-0.05 ± 0.16 -0.36 ± 0.16	-0.14 ± 0.04 -0.18 ± 0.04	-0.21 ± 0.16 -0.52 ± 0.16	-0.10 ± 0.15 -0.23 ± 0.15	-0.02 ± 0.03 -0.38 ± 0.17	-0.27 ± 0.03 -0.31 ± 0.03	-0.34 ± 0.07 -0.39 ± 0.04
OGLE GD-CEP-0089	-0.81 ± 0.03 -0.83 ± 0.16	-0.55 ± 0.16 -0.55 ± 0.16	-0.18 ± 0.04 -0.40 ± 0.04	-0.32 ± 0.10 -0.40 ± 0.16	-0.23 ± 0.15 -0.23 ± 0.15	-0.38 ± 0.17 -0.44 ± 0.10	-0.31 ± 0.03 -0.47 ± 0.03	-0.59 ± 0.04 -0.64 ± 0.12
OGLE GD-CEP-0123	-0.91 ± 0.09	-0.36 ± 0.16	-0.20 ± 0.04	-0.52 ± 0.16	-0.10 ± 0.15	-0.34 ± 0.09	-0.28 ± 0.03	-0.49 ± 0.04
OGLE GD-CEP-0127	-0.76 ± 0.06	-0.74 ± 0.16	0.15 ± 0.04	-0.08 ± 0.16	-0.12 ± 0.15	0.13 ± 0.20	-0.29 ± 0.03	-0.21 ± 0.04
OGLE GD-CEP-0134	-0.66 ± 0.06	-0.11 ± 0.16	-0.25 ± 0.04	-0.52 ± 0.16	-0.11 ± 0.15	-0.32 ± 0.15	-0.25 ± 0.03	-0.59 ± 0.04
OGLE GD-CEP-0156	-0.89 ± 0.05	-0.55 ± 0.16	-0.22 ± 0.04	-0.48 ± 0.16	-0.23 ± 0.15	-0.38 ± 0.09	-0.44 ± 0.03	-0.57 ± 0.04
OGLE GD-CEP-0159	-0.86 ± 0.07	0.01 ± 0.16	-0.14 ± 0.04	-0.24 ± 0.16	-0.04 ± 0.15	-0.37 ± 0.04	-0.33 ± 0.03	-0.34 ± 0.15
OGLE GD-CEP-0162	-0.85 ± 0.05	-0.61 ± 0.16	-0.19 ± 0.04	-0.52 ± 0.16	-0.10 ± 0.15	-0.47 ± 0.18	-0.42 ± 0.03	-0.43 ± 0.04
OGLE GD-CEP-0168	-0.68 ± 0.06	-0.11 ± 0.16	-0.08 ± 0.04	-0.21 ± 0.16	-0.10 ± 0.15	-0.07 ± 0.16	-0.22 ± 0.03	-0.48 ± 0.17
OGLE GD-CEP-0176	-0.85 ± 0.05	-0.61 ± 0.16	-0.25 ± 0.04	-0.71 ± 0.16	-0.35 ± 0.15	-0.47 ± 0.10	-0.42 ± 0.15	-0.55 ± 0.04
OGLE GD-CEP-0179	-0.66 ± 0.06	-0.36 ± 0.16	0.04 ± 0.04	-0.33 ± 0.16	0.02 ± 0.15	-0.27 ± 0.14	-0.19 ± 0.03	-0.21 ± 0.04
OGLE GD-CEP-0181	-1.00 ± 0.05	-0.49 ± 0.16	-0.27 ± 0.04	-0.74 ± 0.16	-0.29 ± 0.15	-0.27 ± 0.14	-0.41 ± 0.03	-0.68 ± 0.14
OGLE GD-CEP-0185 OGLE GD-CEP-0186	-0.88 ± 0.05 -0.74 ± 0.07	-0.24 ± 0.16	-0.13 ± 0.04 0.21 ± 0.05	-0.33 ± 0.16 0.01 ± 0.16	-0.10 ± 0.15 -0.04 ± 0.15	-0.32 ± 0.11 -0.07 ± 0.19	-0.33 ± 0.03 -0.13 ± 0.03	-0.40 ± 0.04 -0.08 ± 0.04
OGLE GD-CEP-0196	-0.74 ± 0.07 -0.85 ± 0.07	-0.24 ± 0.16 -0.30 ± 0.16	-0.25 ± 0.04	-0.55 ± 0.16	-0.04 ± 0.15 -0.23 ± 0.15	-0.07 ± 0.19 -0.27 ± 0.15	-0.13 ± 0.03 -0.25 ± 0.04	-0.08 ± 0.04 -0.54 ± 0.04
OGLE GD-CEP-0206	-0.55 ± 0.07	-0.11 ± 0.16	-0.08 ± 0.04	-0.27 ± 0.16	-0.10 ± 0.15	0.13 ± 0.13	-0.14 ± 0.03	-0.30 ± 0.04
OGLE GD-CEP-0213	-0.89 ± 0.21	0.01 ± 0.15	-0.24 ± 0.06	-0.67 ± 0.04	-0.10 ± 0.10	-0.47 ± 0.17	-0.42 ± 0.03	-0.61 ± 0.07
OGLE GD-CEP-0214	-1.00 ± 0.05	-0.58 ± 0.16	-0.30 ± 0.04	-0.71 ± 0.16	-0.17 ± 0.15	-0.57 ± 0.13	-0.34 ± 0.03	-0.57 ± 0.04
OGLE GD-CEP-0224	-0.72 ± 0.12	_	-0.19 ± 0.06	0.12 ± 0.16	_	-0.07 ± 0.15	-0.23 ± 0.07	-0.38 ± 0.14
OGLE GD-CEP-0228	-0.81 ± 0.05	-0.49 ± 0.16	-0.10 ± 0.04	-0.36 ± 0.16	-0.04 ± 0.15	-0.38 ± 0.11	-0.28 ± 0.03	-0.47 ± 0.08
OGLE GD-CEP-0247	-1.09 ± 0.05	-0.24 ± 0.16	0.12 ± 0.04	-0.33 ± 0.16	0.02 ± 0.15	0.03 ± 0.18	-0.10 ± 0.03	-0.25 ± 0.05
OGLE GD-CEP-0252	-0.71 ± 0.05	-0.49 ± 0.16	-0.05 ± 0.04	-0.27 ± 0.16	0.02 ± 0.15	-0.29 ± 0.06	-0.28 ± 0.03	-0.39 ± 0.08
OGLE GD-CEP-0271	-0.91 ± 0.16	-0.36 ± 0.16	-0.50 ± 0.11	-0.52 ± 0.16	0.02 ± 0.15	-0.27 ± 0.20	-0.20 ± 0.06	-0.51 ± 0.04
OGLE GD-CEP-0316	-0.80 ± 0.07	-0.61 ± 0.16	0.04 ± 0.04	-0.15 ± 0.16	_	-0.28 ± 0.12	-0.21 ± 0.03	-0.29 ± 0.04
OGLE GD-CEP-0342	-1.15 ± 0.05	-0.36 ± 0.16	0.18 ± 0.04	-0.27 ± 0.16	-0.04 ± 0.15	-0.17 ± 0.11	-0.27 ± 0.03	-0.35 ± 0.04
OGLE GD-CEP-0348	-0.92 ± 0.05	-0.36 ± 0.16	-0.24 ± 0.04	-0.71 ± 0.16	0.02 ± 0.15	-0.32 ± 0.20	-0.13 ± 0.06	-0.44 ± 0.05
OGLE CD CEP 0516	-1.09 ± 0.14	-0.36 ± 0.16	0.10 ± 0.04	-0.05 ± 0.16 -0.40 ± 0.16	-0.10 ± 0.15	-0.07 ± 0.04	-0.25 ± 0.03	-0.29 ± 0.05 -0.30 ± 0.11
OGLE GD-CEP-0516 OGLE GD-CEP-0568	-0.45 ± 0.05 -0.40 ± 0.46	-0.14 ± 0.16 -0.05 ± 0.16	-0.04 ± 0.04 0.29 ± 0.04	-0.40 ± 0.16 0.04 ± 0.16	0.02 ± 0.15 -0.17 \pm 0.15	0.08 ± 0.11 0.23 ± 0.15	-0.17 ± 0.03 -0.11 ± 0.03	-0.30 ± 0.11 0.01 ± 0.05
OGLE GD-CEP-0508	-0.40 ± 0.40 -0.41 ± 0.16	-0.49 ± 0.16	0.29 ± 0.04 0.07 ± 0.04	-0.18 ± 0.16	-0.17 ± 0.13 -0.04 ± 0.15	0.23 ± 0.13 0.18 ± 0.13	0.04 ± 0.03	-0.01 ± 0.03 -0.31 ± 0.04
OGLE GD-CEP-0889	0.05 ± 0.20	-0.39 ± 0.06	0.07 ± 0.04 0.41 ± 0.14	-0.18 ± 0.16 -0.11 ± 0.11	-0.04 ± 0.13 -0.07 ± 0.10	0.18 ± 0.13 0.03 ± 0.06	-0.36 ± 0.03	-0.31 ± 0.04 -0.30 ± 0.17
OGLE GD-CEP-0974	0.34 ± 0.16	-0.11 ± 0.16	0.74 ± 0.05	0.10 ± 0.11	0.24 ± 0.15	0.23 ± 0.30	0.37 ± 0.03	0.30 ± 0.17 0.32 ± 0.12
OGLE GD-CEP-0996	_	0.14 ± 0.16	1.05 ± 0.08	0.73 ± 0.16	0.36 ± 0.15	_	0.45 ± 0.03	0.36 ± 0.04
OGLE GD-CEP-1012	-0.16 ± 0.16	-0.05 ± 0.16	0.45 ± 0.04	0.10 ± 0.16	0.11 ± 0.15	0.33 ± 0.20	0.47 ± 0.04	0.23 ± 0.05
OGLE GD-CEP-1111	-0.03 ± 0.19	-0.36 ± 0.16	0.24 ± 0.08	0.51 ± 1.02	0.21 ± 0.10	0.24 ± 0.09	0.18 ± 0.13	-0.23 ± 0.08
OGLE GD-CEP-1210	_	0.14 ± 0.16	0.73 ± 0.04	0.34 ± 0.16	0.24 ± 0.15	0.43 ± 0.30	_	-0.10 ± 0.04
OGLE GD-CEP-1285	-0.39 ± 0.14	-0.00 ± 0.21	-0.36 ± 0.05	-0.32 ± 0.10	-0.10 ± 0.10	-0.35 ± 0.09	-0.59 ± 0.18	-0.74 ± 0.12
OGLE GD-CEP-1311	-0.75 ± 0.16	-0.61 ± 0.16	-0.14 ± 0.04	-0.11 ± 0.16	-0.10 ± 0.15	-0.27 ± 0.05	-0.24 ± 0.03	-0.41 ± 0.07
OGLE GD-CEP-1337	-1.01 ± 0.05	-0.66 ± 0.29	-0.30 ± 0.06	-0.40 ± 0.44	-0.10 ± 0.18	-0.57 ± 0.10	-0.37 ± 0.03	-0.68 ± 0.15
V1253 Cen	-0.50 ± 0.05	-0.55 ± 0.16	0.18 ± 0.04	-0.08 ± 0.16	-0.10 ± 0.15	-0.02 ± 0.17	0.25 ± 0.03	-0.03 ± 0.04
V1819 Ori	-0.60 ± 0.27	-0.17 ± 0.10	-0.25 ± 0.11	-0.51 ± 0.14	-0.02 ± 0.19	-0.62 ± 0.14	-0.48 ± 0.09	-0.60 ± 0.13
V418 CMa	-0.78 ± 0.16	-0.30 ± 0.16	-0.10 ± 0.04	-0.58 ± 0.16	-0.02 ± 0.15	-0.27 ± 0.11	-0.37 ± 0.03	-0.66 ± 0.12
V459 Sct	-0.32 ± 0.05	-0.24 ± 0.16	0.68 ± 0.05	0.17 ± 0.16	0.33 ± 0.15	0.22 ± 0.08	0.21 ± 0.03	0.19 ± 0.04
V480 Aql	0.47 ± 0.06	0.08 ± 0.16	0.91 ± 0.04	0.10 ± 0.16	0.33 ± 0.15	0.21 ± 0.05	0.68 ± 0.04	0.14 ± 0.04
V881 Cen	-0.12 ± 0.07	-0.05 ± 0.16 -0.49 ± 0.05	0.76 ± 0.04	0.04 ± 0.16	0.24 ± 0.15	0.23 ± 0.20 -0.70 ± 0.20	0.59 ± 0.03	0.24 ± 0.11
VX CMa	_	-0.49 ± 0.05	-0.40 ± 0.16	-0.07 ± 0.77	-0.10 ± 0.10	-0.70 ± 0.20	-0.63 ± 0.22	-0.61 ± 0.10

Table A1. Second part of the table, with chemical elements from Sc to Ni.

Star	[Sc/H]	[Ti/H]	[V/H]	[Cr/H]	[Mn/H]	[Fe/H]	[Co/H]	[Ni/H]
ASAS J060450+1021.9	0.05 ± 0.04	-0.41 ± 0.07	-0.03 ± 0.08	-0.05 ± 0.05	-0.80 ± 0.04	-0.50 ± 0.18	-0.11 ± 0.14	-0.47 ± 0.16
ASAS J062939-1840.5	0.02 ± 0.11	-0.53 ± 0.16	-0.66 ± 0.18	_	-1.13 ± 0.07	-1.10 ± 0.19	_	-0.82 ± 0.14
ASAS J064001-0754.8	-0.15 ± 0.04	-0.58 ± 0.17	-0.10 ± 0.08	-0.34 ± 0.05	-0.95 ± 0.16	-0.76 ± 0.12	-0.35 ± 0.16	-0.57 ± 0.16
ASAS J065758-1521.4	0.11 ± 0.04	-0.37 ± 0.11	-0.02 ± 0.08	-0.16 ± 0.04	-0.58 ± 0.55	-0.48 ± 0.11	0.01 ± 0.16	-0.47 ± 0.16
ASAS J074401-3008.4	-0.20 ± 0.04	-0.64 ± 0.15	-0.17 ± 0.08	-0.22 ± 0.05	-0.76 ± 0.16	-0.70 ± 0.15	-0.28 ± 0.17	-0.66 ± 0.16
ASAS J074925-814.4	0.19 ± 0.04 0.23 ± 0.04	-0.38 ± 0.12 -0.28 ± 0.21	-0.27 ± 0.08 -0.34 ± 0.09	-0.34 ± 0.18	-0.68 ± 0.58 -0.83 ± 0.08	-0.58 ± 0.10 -0.28 ± 0.16	0.07 ± 0.10	-0.47 ± 0.16 -0.28 ± 0.16
ASAS J084127-4353.6 ASAS J164120-4739.6	0.23 ± 0.04 0.81 ± 0.05	-0.28 ± 0.21 -0.05 ± 0.14	-0.34 ± 0.09 0.07 ± 0.09	-0.15 ± 0.18 0.32 ± 0.18	-0.83 ± 0.08 0.21 ± 0.16	-0.28 ± 0.16 0.18 ± 0.19	0.33 ± 0.17 0.06 ± 0.16	-0.28 ± 0.16 0.03 ± 0.16
ASAS SN-J061713.86+022837.1	-0.33 ± 0.14	-0.69 ± 0.08	-0.30 ± 0.18	-0.60 ± 0.07	-0.32 ± 0.16	-0.72 ± 0.16	0.00 ± 0.10	-0.38 ± 0.14
ASAS SN-J063841.36-034927.7	0.33 ± 0.04	-0.20 ± 0.19	-0.09 ± 0.08	-0.09 ± 0.06	-0.78 ± 0.05	-0.35 ± 0.14	0.26 ± 0.11	-0.44 ± 0.16
ASAS SN-J072739.70-252241.1	0.05 ± 0.04	-0.34 ± 0.13	0.02 ± 0.09	-0.16 ± 0.09	-0.89 ± 0.05	-0.48 ± 0.16	_	-0.53 ± 0.16
ASAS SN-J074354.86-323013.7	0.08 ± 0.04	-0.15 ± 0.17	0.13 ± 0.09	-0.20 ± 0.19	-0.74 ± 0.04	-0.43 ± 0.18	0.49 ± 0.14	-0.60 ± 0.16
ASAS SN-J091822.17-542444.5	0.10 ± 0.04	-0.65 ± 0.09	-0.38 ± 0.08	-0.19 ± 0.05	-0.57 ± 0.42	-0.40 ± 0.14	-0.46 ± 0.15	-0.47 ± 0.16
ATLAS J102.7978-10.2541	0.14 ± 0.04	-0.34 ± 0.13	-0.09 ± 0.09	-0.19 ± 0.05	-0.92 ± 0.05	-0.41 ± 0.16	0.22 ± 0.20	-0.38 ± 0.16
ATLAS J106.7120-14.0234	-0.18 ± 0.11	0.39 ± 0.09	0.04 ± 0.12	-0.52 ± 0.18	_	-0.58 ± 0.12	_	-0.35 ± 0.16
ATLAS J113.8534-31.0749	-0.13 ± 0.04	-0.57 ± 0.12	-0.11 ± 0.09	-0.41 ± 0.05	-0.70 ± 0.16	-0.66 ± 0.14	-0.38 ± 0.09	-0.41 ± 0.16
BQ Vel	0.14 ± 0.04	-0.40 ± 0.13	-0.35 ± 0.09	-0.34 ± 0.05	-0.61 ± 0.52	-0.50 ± 0.16	-0.05 ± 0.16	-0.47 ± 0.16
GDS J133950.2-634049	0.47 ± 0.04	0.03 ± 0.19	-0.16 ± 0.08	0.11 ± 0.10	-0.23 ± 0.04	0.05 ± 0.14	0.51 ± 0.49	0.03 ± 0.16
OGLE GD-CEP-0029 OGLE GD-CEP-0089	0.12 ± 0.09 0.03 ± 0.04	-0.01 ± 0.15 -0.35 ± 0.16	-0.21 ± 0.08 -0.28 ± 0.08	-0.18 ± 0.14 -0.26 ± 0.13	-0.62 ± 0.04 -0.56 ± 0.47	-0.44 ± 0.16 -0.54 ± 0.16	0.02 ± 0.18	-0.22 ± 0.16 -0.47 ± 0.16
OGLE GD-CEP-0120	-0.03 ± 0.04 -0.08 ± 0.04	-0.35 ± 0.16 -0.51 ± 0.16	-0.28 ± 0.08 -0.27 ± 0.12	-0.26 ± 0.13 -0.47 ± 0.09	-0.56 ± 0.47 -0.73 ± 0.42	-0.54 ± 0.16 -0.69 ± 0.13	-0.04 ± 0.13 -0.20 ± 0.17	-0.47 ± 0.16 -0.66 ± 0.16
OGLE GD-CEP-0123	-0.06 ± 0.04 -0.06 ± 0.04	-0.40 ± 0.13	0.07 ± 0.08	-0.47 ± 0.09 -0.31 ± 0.09	-0.73 ± 0.42 -0.98 ± 0.05	-0.69 ± 0.13 -0.63 ± 0.13	-0.20 ± 0.17 -0.10 ± 0.19	-0.60 ± 0.10 -0.60 ± 0.16
OGLE GD-CEP-0127	0.00 ± 0.04 0.19 ± 0.04	-0.43 ± 0.17	-0.37 ± 0.08	-0.18 ± 0.04	-0.40 ± 0.39	-0.34 ± 0.12	-0.44 ± 0.11	-0.47 ± 0.16
OGLE GD-CEP-0134	-0.39 ± 0.04	-0.01 ± 0.18	0.07 ± 0.00 0.01 ± 0.10	-0.23 ± 0.05	-0.95 ± 0.10	-0.62 ± 0.12	—	-0.41 ± 0.16
OGLE GD-CEP-0156	-0.34 ± 0.04	-0.55 ± 0.21	-0.29 ± 0.09	-0.28 ± 0.07	-0.96 ± 0.04	-0.65 ± 0.11	0.12 ± 0.17	-0.60 ± 0.16
OGLE GD-CEP-0159	0.12 ± 0.04	-0.32 ± 0.14	0.03 ± 0.10	-0.28 ± 0.04	-0.72 ± 0.10	-0.51 ± 0.13	0.16 ± 0.17	-0.47 ± 0.16
OGLE GD-CEP-0162	-0.18 ± 0.04	-0.48 ± 0.19	-0.21 ± 0.08	-0.38 ± 0.14	-0.90 ± 0.06	-0.62 ± 0.10	0.20 ± 0.12	-0.50 ± 0.16
OGLE GD-CEP-0168	0.04 ± 0.04	-0.09 ± 0.17	0.00 ± 0.08	-0.21 ± 0.09	-0.79 ± 0.04	-0.42 ± 0.11	0.15 ± 0.18	-0.34 ± 0.16
OGLE GD-CEP-0176	-0.32 ± 0.04	-0.87 ± 0.11	-0.26 ± 0.08	-0.34 ± 0.09	-0.54 ± 0.55	-0.74 ± 0.16	-0.15 ± 0.14	-0.72 ± 0.16
OGLE GD-CEP-0179	0.06 ± 0.04	-0.17 ± 0.16	-0.04 ± 0.08	-0.15 ± 0.09	-0.64 ± 0.04	-0.32 ± 0.20	_	-0.28 ± 0.16
OGLE GD-CEP-0181	-0.23 ± 0.04	-0.61 ± 0.18	-0.33 ± 0.08	-0.28 ± 0.05	-0.73 ± 0.69	-0.74 ± 0.14	0.01 ± 0.15	-0.60 ± 0.16
OGLE GD-CEP-0185	-0.04 ± 0.04	-0.44 ± 0.17	-0.16 ± 0.08	-0.25 ± 0.05	-0.53 ± 0.41	-0.54 ± 0.17	-0.11 ± 0.17	-0.50 ± 0.16
OGLE CD CEP 0106	0.42 ± 0.04	-0.05 ± 0.13	0.06 ± 0.08	-0.03 ± 0.35	-0.59 ± 0.04	-0.16 ± 0.14	0.04 ± 0.17	-0.22 ± 0.16
OGLE GD-CEP-0196 OGLE GD-CEP-0206	-0.19 ± 0.04 0.15 ± 0.04	-0.62 ± 0.18 -0.02 ± 0.17	-0.36 ± 0.09 -0.16 ± 0.09	-0.45 ± 0.05 -0.18 ± 0.19	-0.82 ± 0.04 -0.61 ± 0.04	-0.73 ± 0.15 -0.37 ± 0.18	0.15 ± 0.13	-0.60 ± 0.16 -0.34 ± 0.16
OGLE GD-CEP-0200	0.13 ± 0.04 0.55 ± 0.07	0.26 ± 0.17 0.26 ± 0.17	-0.10 ± 0.09 -0.27 ± 0.21	-0.18 ± 0.19 -0.33 ± 0.14	-0.01 ± 0.04 -0.00 ± 0.19	-0.37 ± 0.18 -0.78 ± 0.16	0.07 ± 0.13	-0.34 ± 0.10 -0.45 ± 0.15
OGLE GD-CEP-0214	-0.35 ± 0.07 -0.35 ± 0.04	-0.66 ± 0.20	-0.25 ± 0.15	-0.34 ± 0.07	-0.29 ± 0.34	-0.69 ± 0.16	-0.07 ± 0.13 -0.07 ± 0.17	-0.60 ± 0.16
OGLE GD-CEP-0224	-0.05 ± 0.07	0.14 ± 0.16	-0.13 ± 0.15	-0.22 ± 0.18	-0.02 ± 0.10	-0.51 ± 0.13	_	-0.27 ± 0.08
OGLE GD-CEP-0228	0.12 ± 0.04	-0.33 ± 0.15	-0.08 ± 0.08	-0.17 ± 0.05	-0.39 ± 0.35	-0.47 ± 0.16	-0.04 ± 0.17	-0.47 ± 0.16
OGLE GD-CEP-0247	0.03 ± 0.04	-0.13 ± 0.18	-0.07 ± 0.08	-0.18 ± 0.11	-0.57 ± 0.04	-0.36 ± 0.15	0.24 ± 0.17	-0.41 ± 0.16
OGLE GD-CEP-0252	0.13 ± 0.04	-0.18 ± 0.17	-0.12 ± 0.08	-0.11 ± 0.08	-0.82 ± 0.08	-0.39 ± 0.13	_	-0.38 ± 0.16
OGLE GD-CEP-0271	-0.27 ± 0.04	-0.39 ± 0.16	0.11 ± 0.08	-0.52 ± 0.04	-1.00 ± 0.05	-0.66 ± 0.15	-0.29 ± 0.20	-0.47 ± 0.16
OGLE GD-CEP-0316	0.29 ± 0.04	-0.17 ± 0.14	0.14 ± 0.08	-0.18 ± 0.04	-0.40 ± 0.42	-0.33 ± 0.12	0.30 ± 0.15	-0.41 ± 0.16
OGLE GD-CEP-0342	-0.11 ± 0.06	-0.45 ± 0.12	-0.34 ± 0.08	-0.29 ± 0.05	-0.93 ± 0.08	-0.59 ± 0.11	0.18 ± 0.18	-0.53 ± 0.16
OGLE GD-CEP-0348	-0.22 ± 0.04	-0.54 ± 0.19	-0.34 ± 0.08	-0.42 ± 0.18	-1.02 ± 0.04	-0.63 ± 0.12	0.12 ± 0.17	-0.53 ± 0.16
OGLE GD-CEP-0353	0.25 ± 0.04	-0.22 ± 0.20	-0.20 ± 0.08	-0.14 ± 0.05	-0.41 ± 0.33	-0.41 ± 0.13	0.07 ± 0.17	-0.41 ± 0.16
OGLE GD-CEP-0516	0.00 ± 0.04	-0.39 ± 0.21	-0.02 ± 0.11	-0.08 ± 0.05	-0.48 ± 0.10	-0.54 ± 0.16	0.35 ± 0.15	-0.32 ± 0.16
OGLE GD-CEP-0568 OGLE GD-CEP-0575	0.53 ± 0.04 0.17 ± 0.04	-0.27 ± 0.19 -0.38 ± 0.19	-0.14 ± 0.08 -0.26 ± 0.09	-0.12 ± 0.27 -0.18 ± 1.06	-0.41 ± 0.06 -0.35 ± 0.22	-0.20 ± 0.16 -0.37 ± 0.15	0.02 ± 0.13 -0.12 ± 0.16	-0.25 ± 0.16 -0.22 ± 0.16
OGLE GD-CEP-0373	-0.00 ± 0.16	-0.38 ± 0.19 -0.05 ± 0.14	-0.20 ± 0.09 0.18 ± 0.11	-0.18 ± 1.00 -0.30 ± 0.27	-0.35 ± 0.22 -0.05 ± 0.05	-0.57 ± 0.13 -0.64 ± 0.18	-0.12 ± 0.10 0.43 ± 0.10	-0.22 ± 0.10 -0.45 ± 0.19
OGLE GD-CEP-0974	0.74 ± 0.04	0.03 ± 0.14 0.02 ± 0.17	-0.05 ± 0.09	0.23 ± 0.35	0.03 ± 0.03 0.11 ± 0.04	0.04 ± 0.16 0.15 ± 0.14	0.43 ± 0.10 0.11 ± 0.17	-0.03 ± 0.16
OGLE GD-CEP-0996	0.59 ± 0.04	0.38 ± 0.15	-0.01 ± 0.08	0.39 ± 0.10	0.11 ± 0.01 0.18 ± 0.06	0.28 ± 0.18	0.51 ± 0.17 0.51 ± 0.17	0.03 ± 0.16 0.17 ± 0.16
OGLE GD-CEP-1012	0.83 ± 0.05	-0.05 ± 0.19	-0.13 ± 0.11	0.10 ± 0.05	0.26 ± 0.16	0.12 ± 0.16	0.01 ± 0.13	0.03 ± 0.16
OGLE GD-CEP-1111	0.43 ± 0.09	0.33 ± 0.15	0.02 ± 0.19	0.15 ± 0.16	0.27 ± 0.15	-0.09 ± 0.12	0.43 ± 0.18	0.15 ± 0.11
OGLE GD-CEP-1210	0.92 ± 0.04	0.03 ± 0.14	0.23 ± 0.08	0.36 ± 0.18	-0.26 ± 0.10	-0.00 ± 0.20	0.24 ± 0.17	0.03 ± 0.16
OGLE GD-CEP-1285	0.37 ± 0.11	0.25 ± 0.17	-0.23 ± 0.11	_	-0.03 ± 0.19	-1.07 ± 0.17	_	-0.59 ± 0.19
OGLE GD-CEP-1311	0.11 ± 0.04	-0.44 ± 0.12	-0.09 ± 0.08	-0.32 ± 0.05	-0.56 ± 0.45	-0.47 ± 0.10	-0.03 ± 0.17	-0.41 ± 0.16
OGLE GD-CEP-1337	0.00 ± 0.06	0.07 ± 0.14	-0.43 ± 0.14	-0.65 ± 0.07	-0.98 ± 0.20	-0.93 ± 0.17	-0.23 ± 0.16	-0.62 ± 0.14
V1253 Cen	0.31 ± 0.04	-0.13 ± 0.20	-0.08 ± 0.09	-0.06 ± 0.05	-0.50 ± 0.04	-0.26 ± 0.14	0.15 ± 0.20	-0.22 ± 0.16
V1819 Ori	0.50 ± 0.05	-0.07 ± 0.19	-0.17 ± 0.21	-0.81 ± 0.27	-0.13 ± 0.19	-0.85 ± 0.15	-0.30 ± 0.17	-0.49 ± 0.11
V418 CMa	-0.07 ± 0.04	-0.42 ± 0.15	-0.23 ± 0.10	-0.41 ± 0.19	-0.74 ± 0.69	-0.64 ± 0.13	-0.16 ± 0.17	-0.56 ± 0.16
V459 Sct	0.51 ± 0.04	0.18 ± 0.17	0.02 ± 0.08	0.30 ± 0.04	0.11 ± 0.11	0.22 ± 0.16	0.38 ± 0.18	0.22 ± 0.16
V480 Aql	0.70 ± 0.04	0.03 ± 0.19	0.15 ± 0.09	0.27 ± 0.35	0.11 ± 0.08	0.17 ± 0.16	0.15 ± 0.17	-0.03 ± 0.16
V881 Cen	0.64 ± 0.04	-0.11 ± 0.18	-0.09 ± 0.09 -0.34 ± 0.14	0.19 ± 0.18 -0.50 ± 0.13	0.04 ± 0.10	0.07 ± 0.11	-0.02 ± 0.17 -0.14 ± 0.21	0.09 ± 0.16
VX CMa	-0.46 ± 0.06	0.18 ± 0.13	-0.34 ± 0.14	-0.50 ± 0.13	-0.04 ± 0.04	-0.92 ± 0.17	-0.14 ± 0.21	-0.44 ± 0.14

Table A1. Third part of the table. Abundances for chemical elements from Cu to Nd.

Star	[Cu/H]	[Zn]/H]	[Y/H]	[Zr/H]	[Ba/H]	[La/H]	[Pr/H]	[Nd/H]
ASAS J060450+1021.9	0.01 ± 0.05	-0.80 ± 0.16	-0.04 ± 0.04	0.43 ± 0.16	-0.18 ± 0.14	-0.09 ± 0.04	0.04 ± 0.16	-0.08 ± 0.05
ASAS J062939-1840.5	-0.69 ± 0.06	-1.45 ± 0.11	-0.60 ± 0.04	-0.12 ± 0.10	-0.22 ± 0.14	-0.47 ± 0.04	-0.51 ± 0.17	-0.51 ± 0.05
ASAS J064001-0754.8	-0.42 ± 0.07	-0.99 ± 0.16	-0.27 ± 0.04	0.33 ± 0.16	-0.21 ± 0.18	-0.32 ± 0.05	-0.33 ± 0.16	-0.44 ± 0.05
ASAS J065758-1521.4	-0.12 ± 0.08	-0.93 ± 0.16	-0.04 ± 0.04	0.42 ± 0.16	0.24 ± 0.14	-0.01 ± 0.04	-0.39 ± 0.16	-0.15 ± 0.05
ASAS J074401-3008.4	-0.23 ± 0.04	-0.91 ± 0.16	-0.23 ± 0.04	0.14 ± 0.16	-0.44 ± 0.13	-0.35 ± 0.04	-0.51 ± 0.16	-0.38 ± 0.04
ASAS J074925-3814.4	-0.47 ± 0.34	-0.46 ± 0.16	-0.16 ± 0.06	0.15 ± 0.16	0.08 ± 0.09	-0.09 ± 0.04	-0.22 ± 0.16	-0.43 ± 0.54
ASAS J084127-4353.6	0.10 ± 0.04	-0.21 ± 0.16	0.09 ± 0.04 0.22 ± 0.06	0.11 ± 0.16 0.50 ± 0.16	0.45 ± 0.10	-0.05 ± 0.04	-0.14 ± 0.16	-0.11 ± 0.06 0.15 ± 0.05
ASAS J164120-4739.6 ASAS SN-J061713.86+022837.1	0.53 ± 0.20 0.15 ± 0.16	0.42 ± 0.16 -0.90 ± 0.11	-0.20 ± 0.00 -0.20 ± 0.04	0.30 ± 0.16 0.21 ± 0.04	0.39 ± 0.10 -0.88 ± 0.10	0.19 ± 0.13 0.05 ± 0.04	-0.43 ± 0.16	-0.38 ± 0.03
ASAS SN-J063841.36-034927.7	0.13 ± 0.16 0.04 ± 0.06	-0.63 ± 0.11 -0.63 ± 0.16	0.08 ± 0.04	0.21 ± 0.04 0.41 ± 0.16	0.28 ± 0.10	0.03 ± 0.04 0.20 ± 0.04	-0.13 ± 0.16	-0.03 ± 0.11 -0.02 ± 0.12
ASAS SN-J072739.70-252241.1	-0.01 ± 0.09	-0.83 ± 0.16	0.00 ± 0.05	0.41 ± 0.16	0.05 ± 0.09	-0.04 ± 0.04	-0.20 ± 0.16	0.00 ± 0.05
ASAS SN-J074354.86-323013.7	0.08 ± 0.25	-0.71 ± 0.16	_	0.70 ± 0.16	1.01 ± 0.09	_	_	_
ASAS SN-J091822.17-542444.5	-0.21 ± 0.11	-0.87 ± 0.16	-0.27 ± 0.06	-0.11 ± 0.16	-0.36 ± 0.15	-0.19 ± 0.06	-0.64 ± 0.16	-0.27 ± 0.04
ATLAS J102.7978-10.2541	-0.04 ± 0.06	-0.73 ± 0.16	-0.15 ± 0.04	0.20 ± 0.16	0.14 ± 0.15	-0.05 ± 0.04	-0.28 ± 0.16	-0.12 ± 0.04
ATLAS J106.7120-14.0234	-0.10 ± 0.10	-0.52 ± 0.11	0.34 ± 0.11	0.74 ± 0.12	0.33 ± 0.11	-0.18 ± 0.05	-0.53 ± 0.40	0.03 ± 0.12
ATLAS J113.8534-31.0749	-0.35 ± 0.16	-0.99 ± 0.16	-0.25 ± 0.05	0.33 ± 0.16	-0.27 ± 0.14	-0.18 ± 0.04	_	-0.50 ± 0.07
BQ Vel	-0.38 ± 0.09	-0.85 ± 0.16	-0.22 ± 0.04	0.13 ± 0.16	0.04 ± 0.11	-0.14 ± 0.04	-0.24 ± 0.16	-0.52 ± 0.48
GDS J133950.2-634049	0.38 ± 0.05	0.10 ± 0.16	0.10 ± 0.04	0.34 ± 0.16	0.33 ± 0.19	-0.07 ± 0.04	-0.51 ± 0.16	-0.16 ± 0.07
OGLE GD-CEP-0029	0.11 ± 0.04	-0.74 ± 0.16	-0.12 ± 0.10	0.14 ± 0.16	0.23 ± 0.13	-0.07 ± 0.06	-0.28 ± 0.16	-0.18 ± 0.08
OGLE GD-CEP-0089 OGLE GD-CEP-0120	-0.04 ± 0.05 -0.33 ± 0.06	-0.85 ± 0.16 -0.96 ± 0.16	-0.07 ± 0.04 -0.36 ± 0.04	0.17 ± 0.16 0.06 ± 0.16	-0.29 ± 0.11 -0.56 ± 0.10	-0.08 ± 0.04 -0.27 ± 0.04	-0.26 ± 0.16 -0.32 ± 0.16	-0.08 ± 0.04 -0.47 ± 0.05
OGLE GD-CEP-0123	-0.33 ± 0.06 -0.17 ± 0.04	-0.96 ± 0.16 -0.85 ± 0.16	-0.30 ± 0.04 -0.21 ± 0.04	0.00 ± 0.16 0.30 ± 0.16	-0.36 ± 0.10 -0.45 ± 0.10	-0.27 ± 0.04 -0.11 ± 0.05	-0.32 ± 0.16 -0.35 ± 0.16	-0.47 ± 0.03 -0.23 ± 0.04
OGLE GD-CEP-0127	-0.17 ± 0.04 -0.10 ± 0.32	-0.83 ± 0.16 -0.33 ± 0.16	-0.21 ± 0.04 -0.20 ± 0.08	0.00 ± 0.16 0.00 ± 0.16	-0.45 ± 0.10 -0.05 ± 0.14	0.05 ± 0.06	-0.33 ± 0.16 -0.49 ± 0.16	-0.23 ± 0.04 -0.00 ± 0.04
OGLE GD-CEP-0134	0.30 ± 0.04	-0.90 ± 0.16	-0.20 ± 0.00	0.27 ± 0.16	-0.92 ± 0.13	-0.21 ± 0.10	0.47 ± 0.10	-0.13 ± 0.06
OGLE GD-CEP-0156	-0.17 ± 0.06	-1.05 ± 0.16	-0.19 ± 0.06	0.15 ± 0.16	-0.61 ± 0.14	-0.32 ± 0.07	-0.39 ± 0.16	-0.42 ± 0.05
OGLE GD-CEP-0159	-0.13 ± 0.08	-0.83 ± 0.16	-0.08 ± 0.04	0.22 ± 0.16	-0.02 ± 0.10	-0.01 ± 0.04	-0.39 ± 0.16	-0.28 ± 0.32
OGLE GD-CEP-0162	-0.09 ± 0.04	-0.85 ± 0.16	-0.26 ± 0.04	0.15 ± 0.16	-0.46 ± 0.14	-0.61 ± 0.07	-0.51 ± 0.16	-0.18 ± 0.05
OGLE GD-CEP-0168	0.05 ± 0.05	-0.83 ± 0.16	-0.10 ± 0.04	0.35 ± 0.16	-0.19 ± 0.17	-0.07 ± 0.05	-0.51 ± 0.16	-0.49 ± 0.49
OGLE GD-CEP-0176	-0.34 ± 0.04	-1.01 ± 0.16	-0.27 ± 0.04	0.05 ± 0.16	-0.83 ± 0.15	-0.49 ± 0.04	-0.45 ± 0.16	-0.44 ± 0.05
OGLE GD-CEP-0179	0.21 ± 0.05	-0.77 ± 0.16	-0.04 ± 0.04	0.40 ± 0.16	-0.11 ± 0.09	0.10 ± 0.05	-0.38 ± 0.16	-0.14 ± 0.09
OGLE GD-CEP-0181	-0.50 ± 0.06	-1.05 ± 0.16	-0.32 ± 0.04	0.05 ± 0.16	-0.63 ± 0.14	-0.30 ± 0.04	-0.15 ± 0.16	-0.48 ± 0.04
OGLE GD-CEP-0185	-0.29 ± 0.07	-0.82 ± 0.16	-0.23 ± 0.04	0.13 ± 0.16	-0.32 ± 0.10	-0.20 ± 0.04	-0.36 ± 0.16	-0.30 ± 0.11
OGLE GD-CEP-0186	0.00 ± 0.10	-0.46 ± 0.16	0.05 ± 0.04	0.43 ± 0.16	0.50 ± 0.11	0.20 ± 0.04	-0.26 ± 0.16	0.03 ± 0.06
OGLE GD-CEP-0196 OGLE GD-CEP-0206	-0.26 ± 0.04 0.36 ± 0.04	-0.90 ± 0.16 -0.71 ± 0.16	-0.36 ± 0.04 0.05 ± 0.04	0.00 ± 0.16 0.38 ± 0.16	-0.75 ± 0.10 -0.11 ± 0.11	-0.34 ± 0.04 0.05 ± 0.04	-0.22 ± 0.16 -0.13 ± 0.16	-0.33 ± 0.04 0.04 ± 0.05
OGLE GD-CEP-0200	-0.22 ± 0.06	-0.71 ± 0.10 -1.01 ± 0.11	-0.32 ± 0.04	0.38 ± 0.16 0.11 ± 1.06	-0.11 ± 0.11 -0.53 ± 0.16	-0.03 ± 0.04 -0.21 ± 0.15	-0.13 ± 0.16 -0.42 ± 0.16	-0.04 ± 0.03 -0.03 ± 0.14
OGLE GD-CEP-0214	0.03 ± 0.04	-0.87 ± 0.16	-0.35 ± 0.04	0.09 ± 0.16	-0.95 ± 0.10	-0.40 ± 0.12	-0.30 ± 0.16	-0.57 ± 0.06
OGLE GD-CEP-0224	0.08 ± 0.12	-0.76 ± 0.11	-0.15 ± 0.04	0.03 ± 0.16 0.21 ± 0.14	-0.44 ± 0.16	0.10 ± 0.12 0.10 ± 0.11	-0.20 ± 0.16	0.19 ± 0.11
OGLE GD-CEP-0228	-0.12 ± 0.06	-0.71 ± 0.16	-0.04 ± 0.04	0.32 ± 0.16	-0.10 ± 0.11	0.04 ± 0.04	-0.13 ± 0.16	-0.01 ± 0.04
OGLE GD-CEP-0247	0.10 ± 0.05	-0.71 ± 0.16	-0.10 ± 0.04	0.18 ± 0.16	-0.27 ± 0.11	-0.11 ± 0.04	-0.26 ± 0.16	-0.24 ± 0.04
OGLE GD-CEP-0252	0.21 ± 0.05	-0.58 ± 0.16	0.04 ± 0.04	0.38 ± 0.16	0.20 ± 0.09	0.09 ± 0.04	0.02 ± 0.16	-0.30 ± 0.66
OGLE GD-CEP-0271	-0.36 ± 0.06	-0.96 ± 0.16	-0.30 ± 0.05	0.27 ± 0.16	-0.58 ± 0.13	-0.23 ± 0.07	-0.51 ± 0.16	-0.34 ± 0.06
OGLE GD-CEP-0316	-0.06 ± 0.15	-0.58 ± 0.16	0.01 ± 0.04	0.29 ± 0.16	0.23 ± 0.12	0.09 ± 0.04	-0.26 ± 0.16	0.02 ± 0.05
OGLE GD-CEP-0342	-0.23 ± 0.06	-0.93 ± 0.16	-0.30 ± 0.05	0.04 ± 0.16	-0.15 ± 0.16	-0.40 ± 0.04	-0.49 ± 0.16	-0.31 ± 0.04
OGLE GD-CEP-0348	-0.20 ± 0.07	-0.93 ± 0.16	-0.42 ± 0.04	-0.01 ± 0.16	-0.69 ± 0.35	-0.34 ± 0.05	-0.24 ± 0.16	-0.34 ± 0.04
OGLE GD-CEP-0353	-0.20 ± 0.08	-0.65 ± 0.16	-0.15 ± 0.04	0.25 ± 0.16	-0.08 ± 0.09	-0.03 ± 0.04	-0.38 ± 0.16	-0.17 ± 0.08
OGLE GD-CEP-0516	-0.18 ± 0.05	-0.33 ± 0.16	-0.07 ± 0.04	0.24 ± 0.16	-0.36 ± 0.12	0.17 ± 0.05		-0.41 ± 0.04
OGLE GD-CEP-0568 OGLE GD-CEP-0575	-0.09 ± 0.28 -0.30 ± 0.05	-0.09 ± 0.16 -0.16 ± 0.16	0.06 ± 0.04 -0.19 ± 0.04	0.01 ± 0.16 0.07 ± 0.16	0.30 ± 0.14 -0.31 ± 0.09	0.20 ± 0.07 -0.15 ± 0.04	-0.33 ± 0.16 -0.62 ± 0.16	0.09 ± 0.04 -0.25 ± 0.04
OGLE GD-CEP-0889	-0.30 ± 0.03 -0.29 ± 0.35	-0.10 ± 0.10 -0.24 ± 0.11	-0.19 ± 0.04 -0.11 ± 0.12	0.07 ± 0.10 0.29 ± 0.09	-0.31 ± 0.09 0.18 ± 0.20	-0.13 ± 0.04 -0.09 ± 0.14	-0.02 ± 0.10	-0.23 ± 0.04 -0.24 ± 0.16
OGLE GD-CEP-0974	0.40 ± 0.07	0.17 ± 0.16	0.08 ± 0.05	0.51 ± 0.16	-0.02 ± 0.12	0.09 ± 0.14 0.08 ± 0.08	-0.40 ± 0.16	-0.02 ± 0.05
OGLE GD-CEP-0996	-	-	0.66 ± 0.16	0.31 ± 0.16 0.33 ± 0.16	0.37 ± 0.45	-	-	0.05 ± 0.16
OGLE GD-CEP-1012	0.43 ± 0.19	0.13 ± 0.16	0.00 ± 0.09	0.46 ± 0.16	0.08 ± 0.19	0.15 ± 0.11	-0.38 ± 0.16	0.06 ± 0.07
OGLE GD-CEP-1111	0.61 ± 0.08	_	0.09 ± 0.09	0.59 ± 0.27	-0.24 ± 0.41	-0.25 ± 0.07	0.03 ± 0.16	0.17 ± 0.17
OGLE GD-CEP-1210	0.46 ± 0.12	0.29 ± 0.16	0.41 ± 0.19	0.85 ± 0.16	0.15 ± 0.17	0.19 ± 0.09	-0.30 ± 0.16	0.33 ± 0.05
OGLE GD-CEP-1285	-0.48 ± 0.12	-1.01 ± 0.11	-0.44 ± 0.11	0.17 ± 0.11	-1.11 ± 0.16	0.20 ± 0.04	_	-0.25 ± 0.17
OGLE GD-CEP-1311	-0.44 ± 0.36	-0.77 ± 0.16	-0.25 ± 0.04	0.15 ± 0.16	0.08 ± 0.11	-0.13 ± 0.04	-0.51 ± 0.16	-0.29 ± 0.04
OGLE GD-CEP-1337	-0.36 ± 0.12	-1.08 ± 0.11	-0.34 ± 0.11	_	-1.28 ± 0.11	-0.13 ± 0.15	-0.63 ± 0.16	-0.61 ± 0.16
V1253 Cen	-0.01 ± 0.07	-0.51 ± 0.16	0.00 ± 0.06	0.33 ± 0.16	0.17 ± 0.11	-0.04 ± 0.04	-0.40 ± 0.16	-0.11 ± 0.04
V1819 Ori	-0.48 ± 0.05	-1.02 ± 0.11	-0.22 ± 0.31	_	-0.61 ± 0.19	-0.29 ± 0.33	-0.63 ± 0.16	-0.22 ± 0.15
V418 CMa	-0.21 ± 0.06	-0.85 ± 0.16	-0.33 ± 0.04	0.10 ± 0.16	-0.33 ± 0.11	-0.23 ± 0.04	-0.24 ± 0.16	-0.27 ± 0.04
V459 Sct	0.49 ± 0.08	0.23 ± 0.16	0.17 ± 0.04	0.54 ± 0.16	0.15 ± 0.13	0.06 ± 0.04	-0.26 ± 0.16	-0.17 ± 0.10
V480 Aql V881 Cen	0.30 ± 0.25 0.30 ± 0.09	0.20 ± 0.16 0.17 ± 0.16	0.32 ± 0.10 0.10 ± 0.05	0.53 ± 0.16 0.39 ± 0.16	0.36 ± 0.09	0.34 ± 0.05 0.14 ± 0.08	-0.48 ± 0.16 -0.41 ± 0.16	0.15 ± 0.04
VX CMa	-0.45 ± 0.09 -0.45 ± 0.18	-1.12 ± 0.16	-0.47 ± 0.05	0.39 ± 0.16 0.08 ± 0.40	0.14 ± 0.12 -0.96 ± 0.17	-0.50 ± 0.06	-0.41 ± 0.16 -0.48 ± 0.16	-0.08 ± 0.04 -0.33 ± 0.13
v A Civia	-0.45 ± 0.16	-1.12 ± U.11	-0.47 ± 0.11	0.00 ± 0.40	-0.70 ± 0.17	-0.50 ± 0.00	-0. + 0 ± 0.10	-0.33 ± 0.13