Recipes for the Digital Quantum Simulation of Lattice Spin Systems

Guido Burkard

Department of Physics, University of Konstanz, D-78457 Konstanz, Germany

We describe methods to construct digital quantum simulation algorithms for quantum spin systems on a regular lattice with local interactions. In addition to tools such as the Trotter-Suzuki expansion and graph coloring, we also discuss the efficiency gained by parallel execution of an extensive number of commuting terms. We provide resource estimates and quantum circuit elements for the most important cases and classes of spin systems. As resource estimates we indicate the total number of gates N and simulation time T, expressed in terms of the number n of spin 1/2 lattice sites (qubits), target accuracy ϵ , and simulated time t. We provide circuit constructions that realize the simulation time $T^{(1)} \propto nt^2/\epsilon$ and $T^{(2q)} \propto t^{1+\eta} n^{\eta}/\epsilon^{\eta}$ for arbitrarily small $\eta = 1/2q$ for the first-order and higher-order Trotter expansions. We also discuss the potential impact of scaled gates, which have not yet been fully explored.

I. INTRODUCTION

The idea that the simulation of quantum systems, while exponentially hard on a classical computer, can be done efficiently on a quantum computer dates back three decades, to Richard Feynman [1]. A specific task of a digital quantum simulator consists of Hamiltonian simulation, i.e. the propagation of an initial state $\psi(0)$ to the state $\psi(t)$ at a later time t > 0 according to the dynamics generated by a Hamiltonian $H(\tau)$ via the time-dependent Schrödinger equation, $i\hbar\partial_{\tau}\psi(\tau) = H(\tau)\psi(\tau)$, for $0 \le \tau \le t$. Quantum simulation has been studied for a variety of quantum systems on several simulator platforms [2]. Systems that can be simulated include quantum field theories [3], quantum chemistry [4], and fermionic lattice models [5, 6]. Experimental demonstrations of quantum simulation have been realized using superconducting circuits [7, 8], ion traps [9], and semiconductor spin qubits [10].

The resources required to simulate the time evolution of a discrete quantum system on a quantum computer can be quantified in terms of the system size (measured in the number of qubits n required to store its quantum state), as well as the duration t and desired accuracy ϵ of the simulation. For a lattice of spins 1/2, n directly represents the number of lattice sites. The measure we use to quantify the simulation complexity is the duration $T = T(n,t,\epsilon)$ of the simulation, not to be confused with the simulated time t.

One of the early results of quantum simulation was the insight that quantum systems with local interactions can be simulated efficiently on a quantum computer using the Trotter decomposition [11]. The number m of elementary, discrete time increments needed to simulate the quantum evolution of a system during time t within accuracy ϵ turns out to be proportional to t^2/ϵ . The elementary time increments consist of the simulation of a local interaction for a small time step $\Delta t = t/m$. Since $m \propto t^2$ the time steps scale as $\Delta t \propto 1/t$. If time increments can be implemented on a quantum computer with a native gate with a gate time proportional to the simulated time ('scaled gate'), $t_g \propto \Delta t \propto 1/t$, then the overall simulation time T scales as $T = mt_g \propto t$, i.e., the simulation time T is proportional to the simulated time t. In many cases, scaled gates may not be available, but it turns out that the method of higher-order Trotterization can approach com-

putation times $\propto t^{1+\eta}/\epsilon^{\eta}$ where η can be made arbitrarily small [12, 13]. The concept of scaled gates is also related to the analog blocks in digital-analog quantum simulations [8]. Similar estimates can be made for the general class of sparse Hamiltonians [14]. It is also known that there is no sub-linear scaling of T with the simulated time t, a restriction known as "no fast-forwarding theorem" [14].

Another question relates to the scaling of the simulation time T with the size of the simulated system, e.g., measured in the number of qubits n required to store its quantum state. Raeisi et~al.~ [12] find that for k-local Hamiltonians $H = \sum_j H_j$ where each H_j acts on at most k qubits, T asymptotically scales as $n^{(2+\eta)k-1}t^{1+\eta}/\epsilon^{\eta}$, again with arbitrarily small η . If the number of qubits with which each qubit can interact is bounded by a constant, the model is called physically k-local, and T is found to scale as $n^{1+\eta}t^{1+\eta}/\epsilon^{\eta}$, i.e., nearly linear in both the simulated time t and the system size n [12].

A useful observation is that for interacting sites described

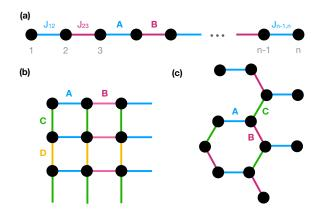


FIG. 1. Lattice spin system with local interactions, in one (a) and two (b,c) spatial dimensions. A spin system can be described as a graph with vertices (edges) representing sites i (non-zero couplings $J_{ij} \neq 0$). In a regular lattice, the coordination number and the chromatic index K are equal. The coordination number counts the number of nearest neighbors, while the chromatic index of a graph is the number of colors needed to color all edges without two same-colored edges meeting at any vertex. (a) One-dimensional lattice, K=2, (b) square lattice, K=4, (b) hexagonal lattice, K=3.

by a regular graph, and in particular for lattices (such as those shown in Fig. 1), graph coloring according to Vizing's theorem allows for the decomposition of the Hamiltonian into a number K of commuting parts which does not grow with the system size. This allows for efficient algorithms with simulation times asymptotically scaling as t, and independent of n, up to poly-logarithmic corrections in nt/ϵ [15]. In this paper, we study the Hamiltonian simulation of spin models on a lattice that constitutes a digital quantum simulation of physically 2-local Hamiltonians. We provide explicit algorithms with the same asymptotic scaling.

The microscopic understanding of magnetic phenomena, starting from ferromagnetism typically requires a quantum model [16]. Magnetic behavior can be modeled by spin models where spins are typically located on a lattice, see Fig. 1. The Heisenberg exchange interaction between the spins is short-range and it is often an excellent approximation to assume that only nearest neighbor spins are coupled. Hamiltonian quantum simulation of such spin models can provide useful insight into the time-dependent phenomena of magnetic systems that is often hard to compute classically, even in cases where the ground state of the system is relatively easy to obtain. Quantum circuits for the digital quantum simulation of disordered one-dimensional Heisenberg chains have been developed and their scaling in n and t analyzed by Childs etal. [13], where typically $t \propto n$ was chosen to simulate selfthermalization where information needs to propagate through the entire system.

It is known that the Heisenberg interaction and other spinspin interactions—when combined with local coupling of individual spins to an (effective) magnetic field—generate a universal set of quantum gates for spin-1/2 qubits [17]. The Heisenberg interaction alone can generate universal quantum computing on three-spin-1/2 exchange-only or decoherencefree subspace qubits [18]. Here, we will be concerned with the opposite simulation direction, where a universal quantum computer simulates a spin system.

II. SPIN MODELS

To begin, we define our general spin model, describing a finite number n of spins $S_i = (S_i^x, S_i^y, S_i^z)$ where $i = 1, 2, \ldots, n$ whose dynamics are described by the Hamiltonian

$$H = \sum_{i < j} H_{ij} = \sum_{i < j} \sum_{\alpha \beta} J_{ij}^{\alpha \beta} S_i^{\alpha} S_j^{\beta} + \sum_{i \alpha} h_i^{\alpha} S_i^{\alpha}, \quad (1)$$

where the spin operators fulfill the angular momentum commutation rules, $\left[S_i^{\alpha}, S_j^{\beta}\right] = i\delta_{ij} \sum_{\gamma} \epsilon_{\alpha\beta\gamma} S_i^{\gamma}$, and where the interactions $J_{ij}^{\alpha\beta}$ and external fields h_i^{α} can be time dependent. The length of the spin is arbitrary at this point but we will later choose S=1/2 where each spin can be represented by one qubit. We choose units in which $\hbar=1$ throughout this paper. The site indices i and i run from 1 to the number of sites i0, and the Cartesian coordinate indices i1, and i2 take the values i3, and i5 for a three-dimensional spin. The term i6 term i7 is defined such that it contains only spin operators i8 and i9.

such that we can, e.g., include the h_i^{α} terms in $H_{i,i+1}$ for i < n and in $H_{n-1,n}$ for i = n. Note that $[H_{ij}, H_{i'j'}] = 0$ for disjoint pairs $\{i,j\} \cap \{i',j'\} = \emptyset$. The connectivity graph defined by all nonzero J_{ij} tensors is completely general at this point, but will be restricted below to regular physical lattices that are constrained by locality and spatial dimension. The isotropic Heisenberg model represents an important special case where $J_{ij}^{\alpha\beta} = \delta_{\alpha\beta}J_{ij}$ and thus

$$H = \sum_{i < j} J_{ij} \mathbf{S}_i \cdot \mathbf{S}_j + \sum_i \mathbf{h}_i \cdot \mathbf{S}_i.$$
 (2)

The Hamiltonian generates the time evolution of the spin system in the form of a time-ordered exponential

$$\psi(t) = \operatorname{T}\exp\left(-i\int_0^t H(\tau)d\tau\right)\psi(0) = U(t)\psi(0), \quad (3)$$

which can be approximated as a product of a finite number m of simple operator exponentials, $U(t) \approx \prod_{p=0}^{m-1} \exp\left\{-i(t/m)H(pt/m)\right\}$ with the earliest times appearing on the right of the product. If the Hamiltonian is time-independent, one has $U(t) = \exp(-itH)$, but this will not be assumed here. In general, these exponentials cannot be decomposed into factors $\exp(-itH_{ij})$ operating on spin pairs because various pairs of terms in H do not commute. To approximate U(t), we divide H into a sum of K non-commuting parts H_k each of which consists only of commuting terms,

$$H = \sum_{k=1}^{K} H_k, \qquad H_k = \sum_{(i,j) \in P_k} H_{ij},$$
 (4)

with $[H_k, H_l] \neq 0$ for $k \neq l$. Here, the sets P_k are chosen such that they do not contain any common spins, and thus $[H_{ij}, H_{nm}] = 0$ for $(i, j), (n, m) \in P_k$, and thus

$$\exp(-i\tau H_k) = \prod_{(i,j)\in P_k} \exp(-i\tau H_{ij}) = \prod_{(i,j)\in P_k} U_{ij}.$$
 (5)

The problem of finding a minimal number K of sets P_k with this property is equivalent to the edge coloring problem of the graph G consisting of n vertices (one for each spin) and an edge for each non-zero J_{ij} . In graph theory, the minimal K is referred to as the chromatic index (Fig. 1). Vizing's theorem [12] states that for a graph G of degree $\deg(G)$, one has $\deg(G) \leq K \leq \deg(G) + 1$. For bipartite lattices, $K = \deg(G)$. Here, the degree $\deg(G)$ of G is defined as the maximum number of edges containing the same vertex, i.e., the maximum number of spins coupled to one and the same spin. In the case of all-to-all coupling where all n(n-1)/2 possible couplings between spins are assumed to be nonzero, the graph describing the spin model is the complete graph with degree n-1 and K=n-1 if K is even and K=n if K=1 is odd. In both cases, we find K=1 if K=1 is even and K=1 if K=1 is odd. In both cases, we find K=1 if K=1 is K=1 if K=1 if K=1 is K=1 if K=1 is K=1 if K=1 is K=1 if K=1 if K=1 is K=1 if K=1 if K=1 is K=1 if K=1

In the following, we will study spin models on a regular lattice with local interactions, with each spin (in the bulk) being coupled to at most its $\deg(G)=z$ adjacent spins where the coordination number z of the lattice is independent of n.

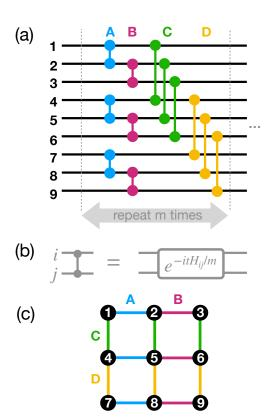


FIG. 2. Quantum circuit for the quantum simulation of a spin system. (a) Quantum circuit for the Hamiltonian simulation of the lattice spin system shown in (c) with K=4 within the first-order Trotterization. Colors and labels A, B, C, and D represent corresponding edges in the lattice. The depicted sequence is repeated m times where $m \sim K^2 t^2 n J^2$. (b) Elementary time increment simulating the interaction between spins i and j during the time t/m.

Examples of lattice spin models in one and two dimensions are shown in Fig. 1. In this case K=z and we will use the notation K for both the coordination number and chromatic index.

III. FIRST-ORDER TROTTER-SUZUKI EXPANSION

The non-commutativity of the H_k can be dealt with using the Trotter-Suzuki expansion. The first-order Trotter-Suzuki formula [19, 20] allows for a digital quantum simulation using alternating simulations of the non-commuting parts H_k of $H = \sum_k H_k$,

$$e^{-it\sum_{k}H_{k}} = \lim_{m \to \infty} \left(\prod_{k=1}^{K} e^{-itH_{k}/m}\right)^{m} = \lim_{m \to \infty} S^{(1)}(t,m)^{m}.$$
(6)

A practical quantum simulation will use only a finite number m of interactions and will thus incur an error

$$\Delta_K^{(1)}(t,m) = \left\| e^{-it\sum_k H_k} - \left(\prod_{k=1}^K e^{-itH_k/m} \right)^m \right\|$$

$$= \frac{t^2}{2m} \left\| \sum_{k < l} [H_k, H_l] \right\| + O\left(\left(\frac{t}{m} \right)^3 \right), \quad (7)$$

where the higher-order contributions can be more precisely written as an exponential [21]. Using the upper bound $\left\|\sum_{k< l} [H_k, H_l]\right\| \leq \sum_{k< l} \left\|[H_k, H_l]\right\| \leq \frac{K(K-1)}{2} \max_{k< l} \left\|[H_k, H_l]\right\|$ and evaluating the commutators for the spin model Eqs. (1) and (4), $[H_k, H_l] = i \sum_i J_{ii_k} J_{ii_l} \sum_{\alpha\beta\gamma} \epsilon_{\alpha\beta\gamma} S_i^{\alpha} S_{i_k}^{\beta} S_{i_l}^{\gamma}$, where i_k is the unique site such that $(i, i_k) \in P_k$, we find $\left\|[H_k, H_l]\right\| \leq \frac{6}{8} n J^2$, and

$$\Delta_K^{(1)}(t,m) \le \frac{3}{4} \frac{t^2}{2m} \frac{K(K-1)}{2} n J^2, \tag{8}$$

where J denotes an upper bound on the interaction strengths, $J_{ij} \leq J$. In order to suppress the error below ϵ , such that $\Delta_K^{(1)}(t,m) \leq \epsilon$, it is thus sufficient to choose a sufficiently fine discretization of time, such that

$$m \ge \frac{3}{16}K(K-1)\frac{t^2}{\epsilon}nJ^2.$$
 (9)

The required number of elementary spin-spin coupling operations $U_{ij}=\exp(-i\tau H_{ij})$ within the first-order Trotter-Suzuki expansion can then be given as

$$N^{(1)} = m\frac{nK}{2} = \frac{3}{32}K^2(K-1)\frac{t^2}{\epsilon}n^2J^2.$$
 (10)

A quantum circuit realizing the digital quantum simulation of a spin system is shown in Fig. 2. The circuit size (gate count) is proportional to $N^{(1)}$; as we show below, the CNOT count for general spin-spin interactions amounts to $6N^{(1)}$, which is reduced to $3N^{(1)}$ in the case of Heisenberg interactions. To quantify the circuit depth (simulation time) we observe that the elementary spin-spin coupling operations $U_{ij} = \exp(-i\tau H_{ij})$ inside each H_k can be executed in parallel (Fig. 2a). Therefore, we find for the simulation time,

$$T^{(1)} = mKt_g = \frac{3}{16}K^2(K-1)\frac{t^2}{\epsilon}nJ^2t_g, \qquad (11)$$

where t_g is the maximum time required to execute $U_{ij}=\exp(-i\tau H_{ij})$ with the simulated time increment $\tau=t/m$. The quantum circuit for U_{ij} may contain 'fixed' quantum gates that require a gate time that is independent of τ , others may be 'scaled', i.e., require a gate time proportional to τ (see also the concept of digital-analog simulation [8]). In the case of a digital quantum simulation, there are some fixed gates, such as CNOT, and thus $t_g=t_\infty+st/m$ with $t_\infty>0$, $s\geq 0$. Assuming that some of the used quantum gates (e.g., CNOT, H, etc.) have a fixed gate time, and noting that for large m the contribution of scaled gates to the gate time is small and can

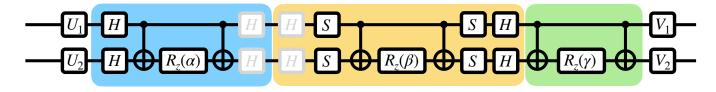


FIG. 3. Quantum circuit for a general two-spin interaction. $U = V_1 \otimes V_2 \exp(-i\alpha S_1^x S_2^x - i\beta S_1^y S_2^y - i\gamma S_1^z S_2^z)U_1 \otimes U_2$ using controlled-NOT (CNOT) and single-qubit gates. The blue, yellow, and green shaded sections implement the commuting operations $\exp(-i\alpha S_1^x S_2^x)$, $\exp(-i\beta S_1^y S_2^y)$, and $\exp(-i\gamma S_1^z S_2^z)$, respectively. The greyed-out Hadamard gates can be omitted as they cancel each other.

be bounded by a constant, we set s=0 and $t_{\infty}>0$, and thus $t_g=t_{\infty}={\rm const.}$

The results for the circuit depth and simulation run time, Eqs. (10) and (11), do not achieve the best possible scaling in n and t. In the following two sections, we discuss two possibilities to further improve the scaling. On the one hand, one can resort to higher-order Trotter-Suzuki expansions within digital quantum simulation. On the other hand, if scaled gates are available, one can proceed without the use of higher-order Trotter-Suzuki expansions.

IV. HIGHER-ORDER TROTTER-SUZUKI EXPANSION

The second-order and higher-order Trotter-Suzuki formulas [22] can be written as

$$S^{(2)}(t,m) = \prod_{k=1}^{K} e^{-itH_k/2m} \prod_{k=K}^{1} e^{-itH_k/2m}, \qquad (12)$$

$$S^{(2q)}(t,m) = (S_{2p-2}(p_q t, m))^2 S_{2p-2}((1-4p_q)t, m) \times (S_{2p-2}(p_q t, m))^2, \qquad (13)$$

with $p_q=(4-4^{1/(2q-1)})^{-1}$ for q>1. As in the first-order case, $\lim_{m\to\infty}S^{(2q)}=e^{-it\sum_k H_k}$, for all $q\geq 1$, but the convergence becomes faster for higher orders of the Trotter-Suzuki formula. This leads to improved error bounds which can be found in Refs. [21, 23, 24],

$$\Delta_K^{(2q)}(t,m) = \left\| e^{-it\sum_k H_k} - \left(S^{(2q)}(t,m) \right)^m \right\|$$

$$= c_1 \frac{t^{2q+1}}{m^{2q}} \sum_{k_1,\dots,k_{2q+1}}^K \left\| \left[H_{k_{2q+1}}, \dots \left[H_{k_2}, H_{k_1} \right] \right] \right\|,$$
(15)

where c_1 is a constant tat can depend on q (similarly for all c_i below). Evaluating the commutators for a local spin Hamiltonian, we find for the error

$$\Delta_K^{(2q)}(t,m) \le c_2 \frac{(Kt)^{2q+1}}{m^{2q}} n.$$
 (16)

Keeping the error below ϵ then requires,

$$m \ge c_3 \frac{(Kt)^{1+1/2q}}{\epsilon^{1/2q}} n^{1/2q},$$
 (17)

which leads to an interaction gate count of

$$N^{(2q)} = c_4 m \frac{nK}{2} \gtrsim c_5 \frac{n^{1+1/2q} K^{2+1/2q} t^{1+1/2q}}{\epsilon^{1/2q}}.$$
 (18)

Again assuming that the interaction gates simulating H_{ij} inside each H_k can be executed in parallel, we find for the simulation time,

$$T^{(2q)} = c_4 m K t_g \gtrsim c_6 \frac{K^{2+1/2q} t^{1+1/2q}}{\epsilon^{1/2q}} n^{1/2q} t_g.$$
 (19)

The fact that both the number of interaction gates $N^{(2q)}$ and the simulation time $T^{(2q)}$ can in principle be made to scale arbitrarily close to linearly in the simulated time t, has been pointed out in Ref. [14]. Also the vanishing influence of the target accuracy ϵ on the simulation time with increasing order has been recognized. The fact that the exponent of the problem size n can also be suppressed is specific to constructions where the interaction gates for commuting interactions [15], as illustrated in Fig. 2.

V. IMPLEMENTATION

To realize elementary interaction gates U_{ij} , we use the decomposition [25] $U = \exp(-i\tau H_{ij}) = V_1 \otimes V_2 \exp(-i\alpha S_1^x S_2^x - i\beta S_1^y S_2^y - i\gamma S_1^z S_2^z) U_1 \otimes U_2$, where $H_{ij} = \sum_{\alpha\beta} J_{ij}^{\alpha\beta} S_i^{\alpha} S_j^{\beta} + \sum_{\alpha} (h_i^{\alpha} S_i^{\alpha} + h_j^{\alpha} S_j^{\alpha})$, and where $U_{1,2}$ and $V_{1,2}$ are one-qubit gates. This unitary can be assembled using elementary gates with the circuit shown in Fig. 3, requiring six CNOT gates. The special case of Heisenberg interactions allows for a simpler circuit with only three CNOT gates, as shown in Fig. 4.

The gate implementations comprise both fixed-length gates such as Hadamard and CNOT, and the scaled gate $R_z(\alpha)$ where $\alpha \propto \tau$ for an interval $\tau \propto 1/m$ of simulated time. With increasing number m of time intervals, the fixed-length gates will dominate the execution time of such interaction gate constructions.

Depending on the quantum hardware, the interaction gates $U = \exp(-i\tau H_{ij})$ for some H_{ij} may be native, i.e., directly implementable in time proportional to τ , similar to the analog blocks in digital-analog simulation [8]. We call this implementation a *scaled gate*. If all required interaction gates are available as scaled gates, then $t_q = st/m$ with s a constant

and $t_{\infty} = 0$, and Eq. (11) turns into

$$T^{(1)} \le Kst, \tag{20}$$

with K and s constants describing the degree of the lattice graph and the ratio between simulation time and simulated time for the slowest scaled gate. In this case, we obtain a simulation time linear in the simulated time already using the first-order Trotter expansion. The higher-order Trotter expansions do not provide any improvement in this case. The exclusive use of scaled gates renders the simulation time T independent of the number m of discrete time steps. Therefore, at least for time-independent problems, one can choose m=1 which corresponds to a direct analog quantum simulation.

VI. CONCLUSIONS

We have shown explicit circuit constructions that realize the resource estimates for first-order and higher-order Trotter-Suzuki product formulas. We conclude with an open question. Given a set of available native one- and two-qubit scaled gates, which other scaled gates can be efficiently constructed with this set? Do universal sets of scaled gates exist that allow for the synthesis of arbitrary scaled gates U_{ij} ? Answering these questions may give further insight into which simulation tasks can be performed even more efficiently than shown here.

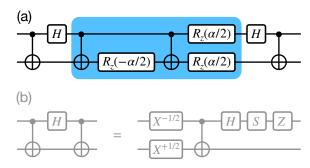


FIG. 4. Quantum circuit for the Heisenberg interaction. (a) Implementation of $\exp(-i\alpha \mathbf{S}_1 \cdot \mathbf{S}_2) = \mathrm{SWAP}^{\alpha/\pi}$ using controlled-NOT (CNOT) and single-qubit gates. The blue-shaded section implements a controlled-phase gate CPHASE(α). (b) Replacement for first three gates in (a) that eliminates one CNOT gate.

- [1] R. P. Feynman, Simulating physics with computers, Int. J. Theor. Phys. 21, 467 (1982).
- [2] I. M. Georgescu, S. Ashhab, and F. Nori, Quantum simulation, Rev. Mod. Phys. 86, 153 (2014).
- [3] S. P. Jordan, K. S. M. Lee, and J. Preskill, Quantum algorithms for quantum field theories, Science 336, 1130 (2012).
- [4] D. Wecker, B. Bauer, B. K. Clark, M. B. Hastings, and M. Troyer, Gate-count estimates for performing quantum chemistry on small quantum computers, Phys. Rev. A 90, 022305 (2014).
- [5] D. S. Abrams and S. Lloyd, Simulation of many-body fermi systems on a universal quantum computer, Phys. Rev. Lett. 79, 2586 (1997).
- [6] D. Wecker, M. B. Hastings, N. Wiebe, B. K. Clark, C. Nayak, and M. Troyer, Solving strongly correlated electron models on a quantum computer, Phys. Rev. A 92, 062318 (2015).
- [7] R. Barends, L. Lamata, J. Kelly, L. García-Álvarez, A. G. Fowler, A. Megrant, E. Jeffrey, T. C. White, D. Sank, J. Y. Mutus, B. Campbell, Y. Chen, Z. Chen, B. Chiaro, A. Dunsworth, I.-C. Hoi, C. Neill, P. J. J. O'Malley, C. Quintana, P. Roushan, A. Vainsencher, J. Wenner, E. Solano, and J. M. Martinis, Digital quantum simulation of fermionic models with a superconducting circuit, Nature Communications 6, 7654 (2015), 1501.07703.
- [8] L. Lamata, A. Parra-Rodriguez, M. Sanz, and E. Solano, Digital-analog quantum simulations with superconducting circuits, Advances in Physics: X 3, 1457981 (2018), https://doi.org/10.1080/23746149.2018.1457981.
- [9] C. Monroe, W. C. Campbell, L.-M. Duan, Z.-X. Gong, A. V. Gorshkov, P. W. Hess, R. Islam, K. Kim, N. M. Linke, G. Pagano, P. Richerme, C. Senko, and N. Y. Yao, Programmable quantum simulations of spin systems with trapped ions, Rev. Mod. Phys. 93, 025001 (2021).

- [10] X. Xue, M. Russ, N. Samkharadze, B. Undseth, A. Sammak, G. Scappucci, and L. M. K. Vandersypen, Quantum logic with spin qubits crossing the surface code threshold, Nature 601, 343 (2022).
- [11] S. Lloyd, Universal quantum simulators, Science 273, 1073 (1996).
- [12] S. Raeisi, N. Wiebe, and B. C. Sanders, Quantum-circuit design for efficient simulations of many-body quantum dynamics, New Journal of Physics 14, 103017 (2012), 1108.4318.
- [13] A. M. Childs, D. Maslov, Y. Nam, N. J. Ross, and Y. Su, Toward the first quantum simulation with quantum speedup, Proceedings of the National Academy of Sciences 115, 9456 (2018).
- [14] D. W. Berry, G. Ahokas, R. Cleve, and B. C. Sanders, Efficient Quantum Algorithms for Simulating Sparse Hamiltonians, Communications in Mathematical Physics 270, 359 (2007).
- [15] J. Haah, M. B. Hastings, R. Kothari, and G. H. Low, Quantum algorithm for simulating real time evolution of lattice hamiltonians, SIAM Journal on Computing FOCS18, 250 (2018).
- [16] D. C. Mattis, *The theory of magnetism I: Statics and Dynamics*, Vol. 17 (Springer, 2012).
- [17] D. Loss and D. P. DiVincenzo, Quantum computation with quantum dots, Phys. Rev. A 57, 120 (1998).
- [18] D. P. DiVincenzo, D. Bacon, J. Kempe, G. Burkard, and K. B. Whaley, Universal quantum computation with the exchange interaction, Nature 408, 339 (2000).
- [19] H. F. Trotter, On the product of semi-groups of operators, Am. Math. Soc. 10, 545 (1959).
- [20] M. Suzuki, On the convergence of exponential operators— the zassenhaus formula, bch formula and systematic approximants, Commun. Math. Phys. 57, 193 (1977).
- [21] A. M. Childs, Y. Su, M. C. Tran, N. Wiebe, and S. Zhu, Theory of trotter error with commutator scaling, Phys. Rev. X 11, 011020 (2021).

- [22] M. Suzuki, General theory of fractal path integrals with applications to many-body theories and statistical physics, J. Math. Phys. 32, 400 (1991).
- [23] N. Wiebe, D. Berry, P. Høyer, and B. C. Sanders, Higher order decompositions of ordered operator exponentials, Journal of Physics A: Mathematical and Theoretical 43, 065203 (2010).
- [24] T. Barthel and Y. Zhang, Optimized Lie-Trotter-Suzuki decompositions for two and three non-commuting terms, Annals
- of Physics 418, 168165 (2020).
- [25] J. Zhang, J. Vala, S. Sastry, and K. B. Whaley, Geometric theory of nonlocal two-qubit operations, Phys. Rev. A 67, 042313 (2003).