Possible enhancement of the superconducting T_c due to sharp Kohn-like soft phonon anomalies

Cunyuan Jiang,^{*a*} Enrico Beneduce,^{*b*} Matteo Baggioli,^{*a,c,d*} Chandan Setty,^{*e*} and Alessio Zaccone^{*b*}

^aSchool of Physics and Astronomy, Shanghai Jiao Tong University, Shanghai 200240, China

^dShanghai Research Center for Quantum Sciences, Shanghai 201315, China

^eDepartment of Physics and Astronomy, Rice Center for Quantum Materials, Rice University, Houston, Texas 77005, USA

E-mail: b.matteo@sjtu.edu.cn, alessio.zaccone@unimi.it

ABSTRACT: Phonon softening is a ubiquitous phenomenon in condensed matter systems which is often associated with charge density wave (CDW) instabilities and anharmonicity. The interplay between phonon softening, CDW and superconductivity is a topic of intense debate. In this work, the effects of anomalous soft phonon instabilities on superconductivity are studied based on a recently developed theoretical framework that accounts for phonon damping and softening within the Migdal-Eliashberg theory. Model calculations show that the phonon softening in the form of a sharp dip in the phonon dispersion relation, either acoustic or optical (including the case of Kohn-type anomalies typically associated with CDW), can cause a manifold increase of the electron-phonon coupling constant λ . This, under certain conditions, which are consistent with the concept of optimal frequency introduced by Bergmann and Rainer, can produce a large increase of the superconducting transition temperature T_c . In summary, our results suggest the possibility of reaching high-temperature superconductivity by exploiting soft phonon anomalies restricted in momentum space.

^bDepartment of Physics "A. Pontremoli", University of Milan, via Celoria 16, 20133 Milan, Italy

^c Wilczek Quantum Center, School of Physics and Astronomy, Shanghai Jiao Tong University, Shanghai 200240, China

Contents

1	Introduction	1
2	Theory and methods	4
3	Results and discussion	8
	3.1 Effect of damping on superconductivity mediated by acoustic modes	8
	3.2 Effect of softening in the acoustic modes on superconductivity	8
	3.3 Effect of softening in the optical modes on superconductivity	13
4	Outlook	16

1 Introduction

In the early days of classic theories of phonon-mediated superconductivity, such as BCS theory and Migdal-Eliashberg theory, phonons were treated essentially as harmonic oscillators. Things started to change in the late 1970s with the discovery of the "high-T" (for that time) superconductivity in Nb-based alloys [1], at temperatures T > 10K.

Those materials were characterized by the presence of structural instabilities connected with quasi-localized lattice (ionic) vibrations, often of the Jahn-Teller type. The early models which addressed the influence, and enhancement, of T_c due to these highly anharmonic quasilocal vibrations were developed by Plakida and co-workers, around 1980 [2, 3], where the quasi-local vibrations (QLV) are described by means of a pseudospin formalism as two-level anharmonic wells. Within the Eliashberg framework, the contribution to the pairing from these QLVs is taken into account, and shown to lead to a significant enhancement of the T_c .

This model was subsequently adapted a few years later by Plakida and co-workers [4] to provide an early explanation for the high T_c in the La(Y)BaCuO cuprates discovered in 1986 by Bednorz and Müller [5]. In this later version of the model, the structural instability in the form of a two-level anharmonic well is attributed to rotational motions of the so-called apical oxygen in the layered perovskite structure, the importance of which has been widely established [6]. The enhancement of T_c is attributed to the fact that highly anharmonic motions, such as those performed by the apical oxygens, are characterized by a large displacement d, much larger than the mean squared harmonic displacements $\langle u^2 \rangle$. Since the electron-phonon coupling λ is approximately proportional to the square of ionic motions, and being $d^2/\langle u^2 \rangle \gg 1$, this implies a very significant enhancement of T_c brought about by the unstable soft localized vibrations and reflected in the enhanced electron-phonon coupling λ with respect to the harmonic one $\lambda_{\text{harm}}, \lambda/\lambda_{\text{harm}} \sim d^2/\langle u^2 \rangle \gg 1$. While the enhancement of superconductivity caused by localized soft vibrational modes is by now well established for different materials [7], it may not be enough to explain all the puzzling features of superconductivity in the cuprates, which include *d*-wave symmetry of the paired wavefunction, charge density waves (CDWs) and the effects of magnetic correlations. Furthermore, these early models do not provide a systematic relationship between T_c and phonon damping/softening. Finally these models, while they predict an enhancement of T_c with anharmonic motions, they do not predict the possibility of regimes where instead anharmonicity is detrimental for superconductivity and causes a reduction of T_c .

The question of how phonon damping affects superconductivity at a more fundamental level has remained largely unexplored until recently. In [8], the effect of anharmonicity of phonons (both acoustic and optical) has been described at the level of BCS theory. For optical phonons, a non-monotonic dependence of T_c on the single parameter which completely characterized the lattice anharmonicity, i.e. the phonon damping or linewidth, was predicted, with a dome in T_c located at an optimum value of phonon damping. An experimental confirmation of this effect came shortly thereafter in the filled skutterudite LaRu₄As₁₂, by using electron irradiation to tune the phonon anharmonicity [9].

Damping-assisted enhancement effects have been predicted also as a function of pressure in high-pressure materials [10], in qualitative agreement with experiments [11], as a result of ferroelectric soft-mode structural instability leading to the dome in T_c at the transition observed in strontium titanate [12], and due to glassy effects in cuprates [13].

Phonon softening has been studied in various metallic systems, where the charge correlations soften the phonon spectrum, giving rise to the widely observed "Kohn anomaly". A similar softening, i.e. a dip, in the phonon dispersion relation has been observed and studied, in recent years, also in the cuprates high-T superconductors [14–17]. The frequency of these soft modes may go down towards zero even when carrying non-zero momenta (similar to the Peierls instability in 1D materials) at the charge density wave (CDW) wave vector below the ordering temperature T_{CDW} , reflecting their origin from CDW order [16, 18–20]. Early studies examined the role of phonon softening on T_c in low density and strongly coupled superconductors such as strontium titanate [21], as well as transition metals and their Carbides [22]. More recently, the role of phonon softening on the superconducting coupling constant was also studied from first principles in dichalcogenides such as TiSe₂ [23] and BiS₂ [24], and simple metals [25]. More specifically, Kohn anomalies were shown to play an important role in determining superconducting properties of many systems, from hydride superconductors [26] to doped graphene [27]. Kohn anomalies have been directly associated to the increase of T_c near the lattice instability in NbC_{1-x}N_x [28].

For the underdoped high-temperature copper-oxide-based superconductors (cuprates), partial softening at the CDW wave vector are observed only below the superconducting critical temperature T_c [16], in stark contrast to other metallic systems [29, 30]. Using a perturbative approach, this anomalous phonon softening can be explained by a complex interplay among the ubiquitous CDW order, the superconducting (SC) order and thermal fluctuations [16]. Phonon softening has been also reported in several cuprate superconductors outside the superconducting region. Examples of this sort are: $La_{1.875}Ba_{0.125}CuO_4$ [31], $La_{2-x}Sr_xCuO_4$ (with x = 0.07, 0.15) [32], $Bi_2Sr_{1.6}La_{0.4}Cu_2O_{6+\delta}$ [33], $La_{2-x}Ba_xCuO_{4+\delta}$ [34], $HgBa_2CuO_{4+\delta}$ [35] (see also [36] for a broader overview).

Let us specify that usually pairing in the cuprates was thought mainly in terms of spin fluctuations [37] and that the normal state from which superconductivity arises is "strange". Nevertheless, experimental evidence points to a large electron-phonon coupling in the cuprates [38] with substantial isotope effects [39, 40]. Additionally, it was already argued sometime ago by Allen [41] that traditional arguments against the relevance of phonons for cuprate superconductivity were not watertight. More recently, it is becoming increasingly clear that phonons might still explain a variety of cuprate phenomenology [42], and that fluctuating charge density waves cover a much larger region in the phase diagram, including the strange metallic phase [43, 44] and even the Fermi liquid one [45]. This has led to various speculations about the role of CDW fluctuations for transport properties of strange metals [46–48] and about the relation of charge order with quantum criticality and high-temperature superconductivity [49, 50] as well. Because of these reasons, and aware of all difficulties related to the physics of cuprates, an approach based on Eliashberg theory and phonon-mediated superconductivity might be relevant even for those materials.

While it is natural that the emergence of CDW order changes the phonon behaviour to anomalous softening, then, would it be possible that the anomalous phonon softening can also change the SC properties, and, in particular the T_c ? This is clearly a question of paramount importance for our understanding of high-temperature superconductivity.

Here, using a phenomenological model, we show, by means of a semi-analytical version of Migdal-Eliashberg theory [51], that the anomalous phonon softening restricted to sharp region in momentum space, such as the one induced by CDW, can lead to a large enhancement in both the electron-phonon coupling and (under certain conditions) in the superconducting T_c .

Earlier results [52] suggest that, in general terms, phonon softening could lead to both an enhancement or a setback of the critical temperature. The main criterion to discern the two situations is linked to the concept of "optimal frequency", intended as the frequency where the functional derivative $\frac{\delta T_c}{\delta \alpha^2 F(\omega)}$ is maximal. Here, $\alpha^2 F(\omega)$ is the Eliashberg function [51]. In particular, an enhancement of T_c is expected whenever the softening shifts the weight of $\alpha^2 F(\omega)$ into a more favourable frequency range, i.e., closer to the optimal frequency.

In a different context, recently, a simulation study revealed that the boson-peak-like anomaly in the vibrational density of states (VDOS) of certain metal alloys known as "strain glasses" is caused by the phonon softening of the non-transforming matrix surrounding martensitic domains, which occurs in a transverse acoustic branch not associated with the martensitic transformation displacements [53]. This means that the phonon softening can support excess modes in the VDOS additional to Debye's law at low frequency, in agreement with the effective theory ("damped phonon" model) for the VDOS of [54, 55]. These excess low-frequency vibrational modes, theoretically, should be good to form a lot of strong Cooper pairs, carriers of SC current, and hence causing the T_c of the system to rise. This idea is supported by the experiment on $(Sr_{1-x}Ca_x)_3Rh_4Sn_{13}$ [56], where superconductivity is enhanced by abundant low-energy soft phonons.

In Ref.[51], a theory of phonon-mediated superconductivity in strong-coupling amorphous materials based on an effective description of disorder and its damping-like effects on the vibrational spectrum was developed. The theory provides a good analytical description of the Eliashberg function $\alpha^2 F(\omega)$ and therefore can be used in the present work to systematically investigate the effect of phonon softening on superconductivity.

In the following sections, firstly, the theoretical framework leading to the analytical Eliashberg function $\alpha^2 F(\omega)$ is discussed. Then, the damping and softening effects on $\alpha^2 F(\omega)$, on the electron-phonon coupling λ and on T_c are shown for acoustic modes. It can be seen that the behaviour of λ and T_c as a function of the phonon damping parameter is monotonic: the stronger the damping the smaller λ and T_c , but the effects are small. Upon introducing they Kohn anomaly-type softening, a peak in the Eliashberg function $\alpha^2 F(\omega)$ arises, whose intensity and position correlate positively with the frequency of the soft phonon. It is shown that this peak in $\alpha^2 F(\omega)$ can enhance both λ and T_c . The softening effect in the optical modes is also studied. Although the analytical expression of $\alpha^2 F(\omega)$ for optical modes is different from the acoustic one, qualitative results are indeed rather similar. A more careful analysis shows that, nevertheless, as expected from the results of [52], an increase of T_c due to phonon softening is not always the case. In particular, we will show that there is an "optimal softening" at which the critical temperature T_c reaches a maximum value. We will provide some heuristic arguments to identify such optimal point.

In the most general setting, this theoretical framework shows the large enhancement of superconductivity arising from soft phonon instabilities, which could be of great importance for the applications of phonon-mediated superconductors on the route towards high-temperature superconductivity. We take an open attitude and we do not exclude that, besides all the aforementioned caveats, our framework might be also relevant for cuprates and stronglycorrelated superconductors.

2 Theory and methods

Let us start our analysis by writing the retarded Green's function of a generic excitation with frequency ω , wave-vector **q** and finite lifetime τ . Assuming rotational invariance, and therefore the Green's function being a function only of $q \equiv |\mathbf{q}|$, the latter can be expressed as

$$\mathcal{G}(\omega,q) = \frac{1}{\omega^2 - \Omega^2(q) + i\omega\Gamma(q)},\tag{2.1}$$

where $\Omega(q)$ is the renormalized energy and $\Gamma(q)$ the linewidth of the corresponding mode which corresponds to the inverse of its lifetime, $\Gamma = \tau^{-1}$. The form of this Green's function is analogous to the response function of a damped harmonic oscillator in which both the characteristic frequency and the damping term are now wave-vector dependent. The linear in frequency scaling of the imaginary part is dictated by the breaking of time reversal which is equivalent to the presence of irreversible dissipation. In the case of interest, i.e. damped sound waves in an elastic continuum (phonons), the linear in frequency term comes from the fact that the viscous dissipative corrections to the stress are proportional to the strain rate and not the strain itself. The structure in Eq.(2.1), and in particular the linear in frequency scaling of the imaginary part, can be computed explicitly using simple arguments (see for example Section 7.3 in [57]). For acoustic phonons, in the limit of small wave-vector and finite temperature, we can take the linewidth to be quadratic, $\Gamma(q) = Dq^2$, where D is the damping constant. This diffusive damping is a direct consequence of momentum conservation derivable using effective field theory and hydrodynamics [57, 58] and it is independent of whether the solid is amorphous or crystalline ¹. On the contrary, for optical phonons, the leading term in the relaxation rate $\Gamma(q)$ is wave vector independent, $\Gamma(q) = \Gamma_0$, and is known as Klemens damping [61]. In all our analysis, we take the frequency ω to be a complex number and the wave-vector q to be a real number. With this choice, a linear excitation contributes to the dynamical response of the system in time as,

$$e^{-i\omega(q)t} = e^{-i\operatorname{Re}[\omega]t} e^{\operatorname{Im}[\omega]t}.$$
(2.2)

The imaginary part of the frequency determines therefore the lifetime of the excitation, $\tau(q) \equiv -1/\text{Im}[\omega(q)]$. The requirement of stability then forces $\text{Im}[\omega(q)] < 0$ and the Green's function in Eq.(2.1) to be analytic in the complex upper plane. Equivalently, this could be derived by imposing causality on the retarded Green's function.

The dispersion relation of the corresponding mode can be obtained by looking at the poles of the retarded Green's function:

$$\omega^2 - \Omega^2(q) + i\omega\Gamma(q) = 0.$$
(2.3)

In this work, for acoustic modes, we assume

$$\Omega(q) = p(q) \left(v q - \frac{v}{2q_{\rm VH}} q^2 \right).$$
(2.4)

where v is the propagating speed and $q_{\rm VH}$ is the maximum wave vector corresponding to the van Hove singularity. The function p(q) is a function which controls the softening and which is given by a Gaussian form,

$$p(q) = 1 - \Delta \cdot \exp\left[-\left(\frac{q/q_{\rm VH} - \alpha}{\beta}\right)^2\right],\tag{2.5}$$

where $\Delta \in [0, 1]$ is a parameter determining the depth of softening, $\alpha \in [0, 1]$ defines the wave-vector at which the softening appears, $q_{\text{soft}} = \alpha q_{\text{VH}}$, and $\beta \in (0, 0.2)$ controls the width of the softening region. At low wave-vectors, Eq.(2.4) reduces to:

$$\omega = \tilde{v}q + \dots \qquad \tilde{v} = v \left(1 - \Delta e^{-\alpha^2/\beta^2} \right), \tag{2.6}$$

¹Here, we avoid complications which arise in the limit of zero temperature where Rayleigh scattering due to harmonic disorder might be dominant in amorphous systems. We also do not consider similar effects on the attenuation constant coming from non-affine motions [59, 60].

which is the typical linear dispersion relation for acoustic modes. For simplicity, we avoid any distinction between transverse and longitudinal modes and consider a single branch with velocity \tilde{v} . Moreover, in the following, we will consider always the situation in which:

$$\Delta e^{-\alpha^2/\beta^2} \ll 1 \tag{2.7}$$

such that, at leading order, we can consistently assume $\tilde{v} = v$. From now on, this distinction will be therefore dropped. Notice also that, by construction, $p(q_{\text{VH}}) = 1$.

On the contrary, for optical phonons, we express the renormalized energy as

$$\Omega(q) = p(q)\,\omega_{\rm max} \tag{2.8}$$

with ω_{max} a q-independent frequency as in the Einstein approximation. Once again, to good accuracy, we will always have $p(0) \approx 1$, such that for optical phonons $\Omega(0) = \omega_{\text{max}}$.

The above propagator in Eq.(2.1) leads to the typical Lorentzian form for the spectral density

$$\mathcal{B}(q,\omega) = -\frac{1}{\pi} \mathrm{Im}\mathcal{G}(\omega,q) = \frac{\omega\Gamma(q)}{\pi[(\omega^2 - \Omega^2(q))^2 + \omega^2\Gamma^2(q)]}.$$
(2.9)

Then, the Eliashberg function can be written as (see [62] for a derivation)

$$\alpha^{2} F(\boldsymbol{k}, \boldsymbol{k}', \omega) \equiv \mathcal{N}(\mu) |g_{\boldsymbol{k}, \boldsymbol{k}'}|^{2} \mathcal{B}(\boldsymbol{k} - \boldsymbol{k}', \omega), \qquad (2.10)$$

where $\mathcal{N}(k_F)$ is the electronic density of states (EDOS) at the Fermi momentum $k_F = \mu$, where μ is the chemical potential, $g_{\mathbf{k},\mathbf{k}'}$ is the electron-phonon matrix element and k, k' are the wave-vectors of the paired electrons. According to Engelsberg and Schrieffer [63], in the case of acoustic phonons as mediators, g_q is given by

$$g_q^2 = \left| \frac{4\pi Z e^2}{q} \left(\frac{N}{M} \right)^{1/2} \frac{q^2}{q^2 + k_s} \right|^2, \qquad (2.11)$$

where, $q = |\mathbf{k} - \mathbf{k}'|$, and $k_s = 4e^2 m k_F / \pi$ is the Thomas-Fermi screening length. Z is the atomic number, N the ion density, M the ionic mass, e the electron charge, and m the electronic mass. In the long wavelength limit, we can approximate the matrix element in Eq.(2.11) with the simpler expression $g_q^2 = C(vq)^2$ [63, 64], where C is conveniently re-parameterizing all the microscopic information. In the case of optical phonons, g_q can be treated as a constant $g_q^2 = C$ [63, 65, 66]. In both cases, C determines the strength of the electron-phonon interactions and the size of the matrix element in Eq.(2.11).

In order to compute the Eliashberg function in Eq.(2.10), let us first consider a generic function $f(\mathbf{q}, \omega)$ where $\mathbf{q} = \mathbf{k}_1 - \mathbf{k}_2$ and $\mathbf{k}_{1,2}$ are wave-vectors defined over the 3D Fermi surface $|\mathbf{k}_{1,2}| = k_F$. In 3D, the Fermi surface is the surface of a sphere with radius k_F . If the function f is rotationally invariant, then the average over the Fermi surface is equivalent to varying the two angles θ, ϕ while keeping

$$\mathbf{q}^2 = 2k_F^2(1 + \cos\theta) \tag{2.12}$$

fixed, so the normalized average is just,

$$\tilde{f}(\omega) = \frac{1}{S} \int_0^{2\pi} \int_0^{\pi} f(q,\omega) k_F^2 \sin\theta d\theta d\phi$$
(2.13)

where,

$$S = \int_0^{2\pi} \int_0^{\pi} k_F^2 \sin\theta d\theta d\phi \tag{2.14}$$

is the area of the surface of the Fermi sphere $S = 4\pi k_F^2$. Then, we obtain

$$\tilde{f}(\omega) = \frac{1}{4\pi} \int_0^{2\pi} \int_0^{\pi} f(q,\omega) \sin\theta d\theta d\phi \,.$$
(2.15)

Doing the trivial integration over the angle ϕ , we then get,

$$\tilde{f}(\omega) = \frac{1}{2} \int_0^{\pi} f(q,\omega) \sin \theta d\theta \qquad (2.16)$$

which can be re-written as

$$\tilde{f}(\omega) = \frac{1}{2} \int_{-1}^{1} f\left(\sqrt{2k_F^2(1+\xi)}, \omega\right) d\xi$$
(2.17)

with $\xi = \cos \theta$. Finally, this expression can be further simplified into,

$$\tilde{f}(\omega) = \frac{1}{4k_F^2} \int_0^{4k_F^2} f\left(\sqrt{\zeta}, \omega\right) d\zeta$$
(2.18)

where we have re-defined $\zeta = 2k_F^2(1+\xi)$.

Applying this procedure, the Eliashberg function in Eq.(2.10), averaged over the Fermi surface (FS) wave-vectors, we obtain

$$\alpha^2 F(\omega) = C \int_0^4 k_F^2 \zeta \mathcal{B}\left(k_F \sqrt{\zeta}, \omega\right) d\zeta, \qquad (2.19)$$

for acoustic modes, and,

$$\alpha^2 F(\omega) = C \int_0^4 \mathcal{B}\left(k_F \sqrt{\zeta}, \omega\right) d\zeta, \qquad (2.20)$$

for optical modes, with $\mathcal{B}(q,\omega)$ the spectral density defined in Eq.(2.9). Given the Eliashberg function in Eq.(2.19) and Eq.(2.20), we can define the electron-phonon mass enhancement parameter λ as [62]

$$\lambda = 2 \int_{-\infty}^{\infty} \frac{\alpha^2 F(\omega)}{\omega} d\omega \,. \tag{2.21}$$

Finally, for the critical temperature, we will follow the approach developed by Allen and Dynes [67] and use the following (Allen-Dynes) formula:

$$T_c = \frac{f_1 f_2 \omega_{log}}{1.2} \exp\left(-\frac{1.04 (1+\lambda)}{\lambda - u^* - 0.62 \lambda u^*}\right)$$
(2.22)

where

$$\omega_{log} = \exp\left(\frac{2}{\lambda} \int_0^\infty d\omega \frac{\alpha^2 F(\omega)}{\omega} \ln \omega\right) \tag{2.23}$$

represents the characteristic energy scale of phonons for pairing in the strong-coupling limit, f_1 , f_2 are semi-empirical correction factors, as defined in [67] and u^* is the Coulomb parameter.

3 Results and discussion

Combining the theoretical framework for the Eliashberg function described above with the Allen and Dynes approach for T_c , we are ready to study in detail the effects of phonon softening instability on superconductivity. Since acoustic and optical branches are treated differently, we will first consider the case of acoustic phonons.

3.1 Effect of damping on superconductivity mediated by acoustic modes

We start our analysis by briefly reviewing the situation in which no softening appears. This will allow us to first describe the effects of phonon damping with no softening in the dispersion relation. The results are shown in Fig.1. For simplicity, we will consider only the situation in which the damping $\Gamma(q)$ is small compared to the renormalized energy $\Omega(q)$. Doing so, the real part of the dispersion is always larger than its imaginary part and the mode is a well-defined quasiparticle (even though with a finite lifetime). In this regime, the effect of damping on the real part of the dispersion relation is modest, particularly when D is not too large, as shown in the panel (a) of Fig.1. However, the change on the VDOS is more pronounced. As shown in the inset of panel (a), the peak corresponding to the van Hove singularity can be reduced sensitively and smoothed out by increasing the damping $\propto D$. A similar effect can also be found in the Eliashberg function $\alpha^2 F(\omega)$ given by Eq.(2.19). This "monotonic" change of $\alpha^2 F(\omega)$ is then reflected in a decrease of λ and T_c as shown in the inset of panel (b) in Fig.1. The peak also moves to lower frequencies since $\operatorname{Re}(\omega) < \Omega$. It should be noticed that the change of λ is quite small, only $\approx 1.5\%$. On the contrary, the critical temperature can be reduced by about $\approx 40\%$. This is just a consequence of the highly nonlinear Allen-Dynes relation between λ and T_c . In a more general setup, whether damping is beneficial or not is a result of the competition between the various factors entering in the Allen-Dynes formula, Eq.(2.22), and depends crucially on the parameters appearing in the dispersion relation of the bosonic mediators [51].

3.2 Effect of softening in the acoustic modes on superconductivity

After reviewing the case with no softening, we are ready to modify the dispersion relation of the acoustic phonon mediating superconductivity and study the consequent effects. For simplicity, in the rest of the discussion we will keep the damping constant fixed. The softening mechanism is described phenomenologically by the following parameters:

I. the energy depth of the softening region which is controlled by the parameter Δ in Eq.(2.5);

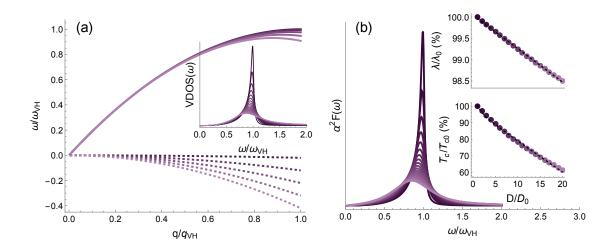


Figure 1: (a): The real (solid) and imaginary (dashed) part of dispersion relation with different damping constant $D \in [100, 2000]$ (from darker to lighter purple). (b): The Eliashberg function $\alpha^2 F(\omega)$ (in arbitrary units) corresponding to the dispersion relation shown in panel (a). The insets show the coupling constant λ and T_c as a function of the damping parameter D. λ_0 and $T_{c,0}$ are the values at the smallest damping $D = D_0 = 100$. In this figure, the other parameters are fixed to v = 5000, $q_{\rm VH} = 1$, $k_F = 1/2$, $\Delta = 0$, C = 0.03 and $\mu^* = 0.1$.

- II. the softening position in wave-vector space, which is determined by the parameter α in Eq.(2.5);
- III. the width of the softening region, which is parameterized by the parameter β in Eq.(2.5).

In the following, we will analyze the independent effects of these three factors.

We start by considering the effects of the softening region depth Δ . In Fig.2, the dispersion relation, VDOS, $\alpha^2 F(\omega)$, λ and T_c for different values of Δ are shown. The effect of softening on the dispersion relation is clearly visible in the panel (a) of Fig.2. In addition to the van Hove peak, both the VDOS and the Eliashberg function $\alpha^2 F(\omega)$ exhibit an additional peak which corresponds to the minimum of the softening region. The peak moves to lower energies by increasing the depth of the softening region Δ , and its intensity increases. Secondary peaks correspond to the inflection points of the dispersion relation due to softening.

When the depth of the softening region is close to the critical one, i.e. when the energy at the minimum of the softening region approaches zero, the electron-phonon coupling constant λ , given by $\int_0^\infty d\omega \frac{\alpha^2 F(\omega)}{\omega}$, can be greatly enhanced by the additional softening peak due to the presence of the $1/\omega$ factor therein. This feature is shown in the inset of panel (b) in Fig.2. There, λ_0 indicates the value of the effective coupling in the absence of softening. Whenever λ_0 is not too large, which corresponds to small values of our parameter C in Eq.(2.19), the critical temperature T_c can be enhanced greatly and follows a trend which is dominated by

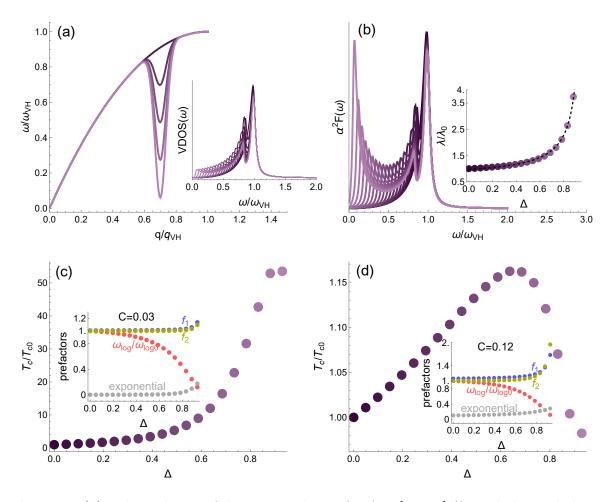


Figure 2: (a): The real part of dispersion relation for $\Delta \in [0, 0.93]$ (from darker to lighter purple). The inset shows the corresponding VDOS. (b): The Eliashberg function $\alpha^2 F(\omega)$ corresponding to the dispersion relation shown in panel (a). The inset shows the coupling constant λ as a function of the softening depth Δ . (c)-(d): The T_c in function of the softening depth Δ with C = 0.03, 0.12 respectively. The insets in panel (c) and (d) show the prefactors f_1, f_2, ω_{\log} and the exponential factor in Allen-Dynes theory. λ and T_c are normalized by their value without softening, λ_0 and T_{c0} . In the calculations of this figure, v = 5000, D = 200, $q_{\rm VH} = 1, k_F = 1/2, \alpha = 0.7$ and $\beta = 0.05$ are used.

the behavior of λ . This scenario is shown in panel (c) of Fig.2. The enhancement is reduced only for very large values of the softening depth Δ . In the inset, we show the contribution to T_c coming from the various terms in the Allen-Dynes formula. We observe that all factors appearing in Allen-Dynes formula, Eq.(2.22), apart from the average logarithmic frequency ω_{\log} , grows with the softening depth Δ . We will discuss this in details later. In the opposite situation, i.e. for strongly coupled superconductors, where λ_0 (and C) values are larger, the behavior of the critical temperature is non-monotonic. This case is shown in panel (d) of Fig.2. First, the normalized critical temperature grows as a function of the softening depth, but then it reaches a maximum at an optimal position and drops down quickly. A first explanation for this behavior can be obtained by looking at the different contributions in the Allen-Dynes formula for T_c , Eq.(2.22). In particular, the non-monotonic behavior is simply a result of the competition between the ω_{log} term which decreases with Δ and the other terms (f_1 , f_2 , and the exponential factor) which, instead, increase with Δ . This implies that, as already noticed in [52], softening is not always beneficial for superconductivity.

Continuing on these lines, in [52], it was argued that there exists an "optimal frequency", ω_{opt} given by the maximum in the functional derivative $\frac{\delta T_c}{\delta \alpha^2 F(\omega)}$. Within that theory, softening would be beneficial only if it moves the spectral weight in the Eliashberg function toward frequencies around the optimal frequency. On the contrary, since the Eliashberg function is normalized, if softening moves the spectral weight away from ω_{opt} , then that would have only a little effect on increasing T_c and the removed weight around ω_{opt} would actually lead to a decreasing of the critical temperature.

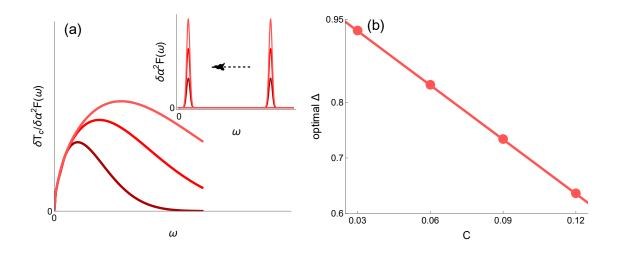


Figure 3: (a): The functional derivative $\frac{\delta T_c}{\delta \alpha^2 F(\omega)}$ obtained from Allen-Dynes theory by moving an isolated peak of Eliashberg function as shown in the inset. Different colors correspond to different intensities for the artificial peak. (b): The linear relation of optimal softening Δ and the constant C obtained from our computations.

In order to understand the concept of optimal frequency better, we have analyzed a simple situation in which an artificial Gaussian peak is added to the Eliashberg function $\alpha^2 F(\omega)$ (see inset in panel (a) of Fig.3) and its energy shifted by hand along the frequency axis. Notice that this situation could be potentially achieved by simply increasing the degree of softening (e.g., making Δ larger in Fig.2). We have considered three different cases corresponding to peaks of different intensity. This also could be achieved by simply increasing the parameter C which controls the electron-phonon matrix elements. The functional derivative $\frac{\delta T_c}{\delta \alpha^2 F(\omega)}$ is then calculated numerically as shown in panel (a) of Fig.3. From there, we clearly notice the

presence of a maximum in the functional derivative as described by [52]. This implies that the isolated peak gives a strong contribution to the critical temperature around the optimal frequency, but an otherwise negligible contribution if it is away from it. In addition, we notice that the location of the optimal frequency shifts to higher frequencies upon increasing the intensity of the peak in the Eliashberg function, and its shape becomes also more smoothed out. This is consistent with our findings. A larger values of the coupling C corresponds to a peak with stronger intensity which will move the optimal frequency to larger values as in panel (a) of Fig.3. A larger optimal frequency implies that a smaller degree of softening, i.e., a smaller Δ , is needed to have a large effect on T_c . This is exactly what we observe in panel (b) of Fig.3, where the optimal value of Δ^2 decreases with C. This means that a larger depth of softening is required to observe the T_c enhancement in weakly-coupled superconductors. Whenever C is very large, and consequently λ_0 is very large (i.e. strongly coupled superconductors) the optimal Δ becomes smaller meaning that a smaller degree of softening is needed to increase the critical temperature. This seems to suggest that softening in strongly coupled superconductors can have a stronger effect on T_c . However, this is not the case. Comparing panels (c) and (d) in Fig.2, one immediately realizes that the percentile increase in T_c is extremely small for large values of C. As such, a great enhancement of T_c due to softening seems to be possible only when the electron-phonon coupling is small. A strong effect of softening in strongly coupled superconductors is therefore unlikely. In summary, we find that:

- A larger electron-phonon coupling (C) reduces the optimal softening depth and makes softening easier to meet the optimal frequency conditions. Nevertheless, as shown in panel (d) of Fig.2, the enhancement will be limited.
- A smaller electron-phonon coupling (C) renders the optimal softening depth huge, and in particular close to the value in which the energy of the soft mode approaches zero. Nevertheless, the enhancement due to softening is very large, even before reaching the optimal Δ, as shown in panel (c) of Fig.2. As such, in this regime, a weak softening in the phonon dispersion can easily increase the critical temperature by a factor 5 - 10. On the contrary, this seems impossible (at least withing our simplified toy model) in the case of strong coupling, even when the optimal Δ is reached.

We continue our study by analyzing the effects of the softening position and width controlled by the parameters α and β in Eq.(2.5). Fig.4 shows the dispersion relation, VDOS, $\alpha^2 F(\omega)$, λ and T_c with different values of α and therefore different positions for the softening region. Here, we keep the depth and width of the softening region constant as shown in panel (a) of Fig.4. The main result is shown in the inset of panel (b). Moving the softening region to higher values of the wave-vector q, closer to the flattening at the Brillouin zone boundary (which leads to a van Hove singularity in the VDOS), both λ and T_c grow significantly. This

²The concept of optimal Δ has not to be confused with the concept of optimal frequency, even if obviously connected.

can be explained by the wave-vector dependent prefactor g^2 in Eq.(2.19). The larger the wave-vector at which the softening appears, the greater g^2 and hence the larger $\alpha^2 F(\omega)$.

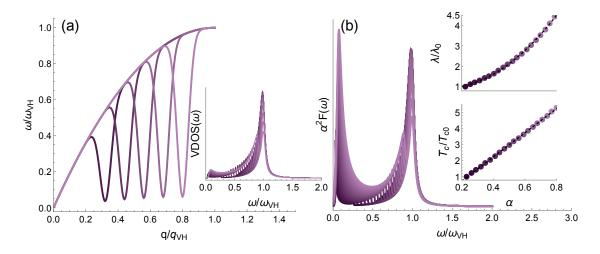


Figure 4: (a): The real part of dispersion relation for different position of the softening region, $\alpha \in [0.2, 0.8]$ (from darker to lighter purple). The inset shows the corresponding VDOS. (b): The Eliashberg function $\alpha^2 F(\omega)$ corresponding to the dispersion relation shown in panel (a). The insets show the coupling constant λ and T_c as a function of α . λ and T_c are normalized by their value for $\alpha = 0.2$. In the calculation of this figure, we have fixed $v = 5000, q_{\rm VH} = 1, k_F = 1/2, \beta = 0.05, D = 200, \mu^* = 0.1$ and C = 0.03.

The width of softening region is also important. Its effects are analyzed in Fig.5. The intensity of the peak corresponding to the minimum of the softening region increases with the width of the latter. By increasing the width of the softening region, both λ and T_c increase (see panel (b) of Fig.5). Interestingly, the increase of T_c as a function of β is linear.

3.3 Effect of softening in the optical modes on superconductivity

As is well known, the properties of optical phonons are quite different from those of acoustic ones. In particular, there are two important differences which need to be emphasized. The first is that, for optical phonons, the lifetime at small wave-vector can be approximately described as a constant, namely $\Gamma(q) = \Gamma_0$, according to Klemens' theory [61]. The second is that the electron-phonon matrix element g^2 is also a constant, namely $g^2 = \gamma$, as explained in the previous sections.

Let's first consider the effect of the softening depth. The top panel of Fig.6 shows the dispersion relation, VDOS, $\alpha^2 F(\omega)$, λ and T_c for different values of the parameter Δ . The qualitative results are the same as for the case of acoustic phonons with a minor quantitative difference. In particular, at least for the range of parameters explored, the enhancement is smaller than in the case of the acoustic branch (cfr. Fig.2(c)) for the weak-coupling case. This outcome can be interpreted as follows. First, at the minimum of the softening region,

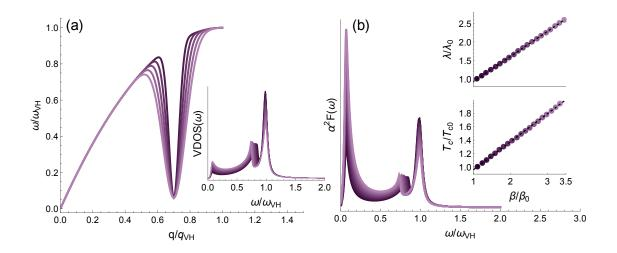


Figure 5: (a): The real part of the acoustic dispersion relation upon increasing the width of the softening region, $\beta \in [0.03, 0.1]$ (from darker to lighter purple). The inset shows the corresponding VDOS. (b): The Eliashberg function $\alpha^2 F(\omega)$ corresponding to the dispersion relation shown in panel (a). The insets show the coupling constant λ and T_c as a function of width parameter β . λ and T_c are normalized by their value at the smallest $\beta = 0.03$. In the calculation of this figure, we have fixed v = 5000, $q_{\rm VH} = 1$, $k_F = 1/2$, $\alpha = 0.7$, $\Delta = 0.93$, D = 200, C = 0.03 and $\mu^* = 0.1$.

the characteristic energy of the optical mode ω_{max} is usually significantly larger than for the acoustic case. Therefore, the baseline spectral weight corresponding to the optical mode '*per se*" is much larger than the one emerging because of softening, rendering the softening effects comparatively weaker. Second, in the case of the acoustic branch, the coupling g^2 is wave-vector dependent: $g^2 = C(vq)^2$. This means that the modes with larger wave-vector (softened modes) can contribute more to the Eliashberg function $\alpha^2 F(\omega)$ and hence this can enhance the effect of softened modes on the electron-phonon coupling. This is not the case anymore for the optical branch; g^2 is wave-vector independent, i.e. a constant, and hence the effects of softened modes are weakened.

The optimal frequency effect discussed in the previous sections for acoustic modes can also be found for optical modes, as shown in the central panels of Fig.6 using a larger coupling γ . As shown in the inset of panel (d), the behavior of T_c is again non-monotonic. This implies that the concept of optimal frequency is more general and could be extended also to the case of optical modes. Moreover, it implies that the softening of optical modes is not always beneficial to superconductivity as in the case of acoustic mediators. Finally, let us consider the effect of the position of the softening region. The bottom panels of Fig.6 show the dispersion relation, VDOS, $\alpha^2 F(\omega)$, λ and T_c with different values of the parameter α . The enhancement of superconductivity is again not as large as in the case of acoustic mediators. This result can also be interpreted based on the form of the prefactor g^2 which is wave-vector

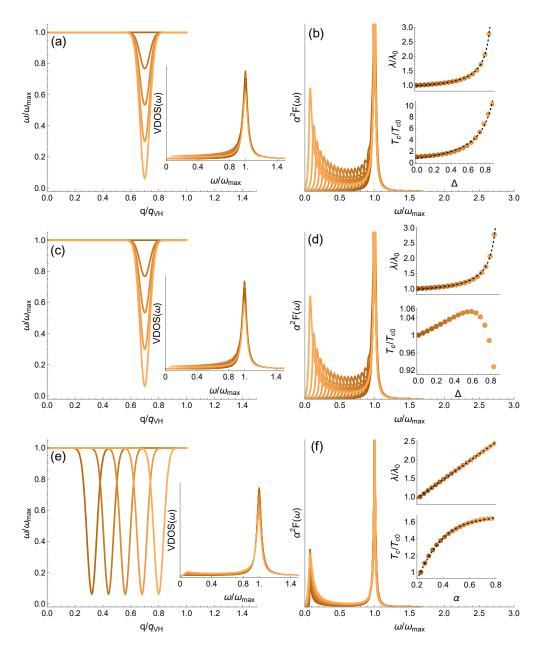


Figure 6: Top: The effects of the softening depth in the case of optical phonons as mediators of the Cooper pairing. The softening parameter Δ varies in the interval [0,0.93]. Here, $\gamma = 5 \times 10^5$ and $\alpha = 0.7$. Center: Same as top panel with $\gamma = 10^6$. Bottom: The effects of the softening position in the case of optical phonons as mediators. The parameter α varies in the interval [0.2, 0.8]. Here, $\Delta = 0.93$ and $\gamma = 5 \times 10^5$. In all figures, the other parameters are fixed to $\omega_{max} = 3000$, $q_{\rm VH} = 1$, $k_F = 1/2$, $\Gamma_0 = 200$, $\beta = 0.05$ and $\mu^* = 0.1$.

independent in this case, and therefore insensitive to the wave-vector related to the location of the softening region. We find that the electron-phonon coupling λ grows approximately

linearly with α , while T_c first grows linearly and then saturates to a constant value. The effects of the softening width have been also analyzed and found to be similar to the acoustic case. Both λ and T_c can be enhanced in a linear way as the softening region becomes wider. To avoid clutter, we have decided not to show them.

4 Outlook

In this work, we have considered the effects of phonon softening, localized in a small range of wave vectors, on the critical temperature of superconducting materials using the Eliashberg formalism. To simplify the mathematical treatment, we have parameterized the phonon softening as a Gaussian-shaped dip in the dispersion relation of the phonon modes. We have considered both the cases of acoustic and optical modes and analyzed the effects of softening in terms of three parameters: the energy depth of the dip in the phonon dispersion relation, its width and its location in wave-vector space.

We have observed that, under optimal conditions, the softening can strongly enhance both the electron-phonon coupling and the superconducting critical temperature. Our results suggest that for materials in which the electron-phonon coupling is larger, a smaller degree of softening is needed to reach the optimal effect on T_c but the latter is rather limited. On the contrary, for systems with a smaller electron-phonon coupling, a larger degree of softening is required but the final effect is much larger. It would be interesting to improve our analysis and quantify this statement more precisely. Finally, as anticipated by Bergmann and Rainer [52], we have explicitly verified that phonon softening does not always lead to an enhancement of the critical temperature as our conclusions agree with the concept of "optimal frequency" introduced in [52].

In this work, we have restricted our study to a phenomenological model of dispersion relations with softening for the bosonic mediators and to a qualitative analysis that has nevertheless already revealed several interesting features. More in general, the interplay and competition of charge order (or other types of order) with superconductivity is an extremely important question in condensed matter physics. Our calculations demonstrate that these sharp soft phonon anomalies induced by charge order can lead to a strong enhancement of electron-phonon coupling and of the superconducting critical temperature compatible with high-temperature superconductivity despite the softening being restricted in momentum space.

The enhancement of the superconducting temperature due to the onset of charge order or to giant phonon softening has been observed in a large class of materials [68–76] and theoretically rationalized in the past [77–79]. The same type of phonon softening described here is present in metallic hydrogen at high pressures [80], at temperatures compatible with the onset of superconductivity.

Here, we provided a simple but concrete verification of this possibility in the context of boson-mediated Eliashberg theory. We also notice that our results are not at odd with several other situations (e.g., [81–84]) in which the competition between CDWs and superconductivity has been observed to be detrimental for the critical temperature T_c . In fact, as verified by

our computations, and already envisaged by the seminal work by Bergmann and Rainer [52], softening does not always lead to an increase of T_c . In a nutshell, whether or not CDW (and phonon softening in general) boosts, competes or coexists with superconductivity is still unknown, as there are experimental measurements which support both scenarios. Our theoretical model justifies this landscape of possibilities by mean of the "optimal softening" criterion. It would be important to provide a more physical explanation for this criterion. From a material design perspective, it is fundamental to realize this concept in order to identify materials in which the effect of softening can be highly beneficial for superconductivity.

For this purpose, it would be helpful to consider scenarios in which the softening of the phonons can be controlled by means of external pressure and strain as performed in [85, 86]. There, an inverse correlation between the strength of the CDW and the superconducting temperature T_c has been observed. A possible explanation for these cases might be given by the fact that the softening regime appears far from the optimal frequency in the sense of Bergmann and Reiner [52]. From a model building perspective, it would be interesting to understand and describe how the optimal softening/frequency changes under external mechanical deformations to verify whether the above picture can be confirmed.

An interesting class of materials to which our framework could be applied include $NbSe_2$ and $BaNi_2As_2$ in which soft phonons are widely observed above the critical superconducting temperature but their origin with CDW instabilities is not fully understood yet [87–90].

Finally, it would be interesting to expand our analysis to more realistic scenarios, e.g. d-wave superconductivity (see for example [91]), and to attempt a more quantitative analysis of the problem. This would allow us to ascertain whether our results might be relevant to Kohn-type soft phonon anomalies observed in the cuprates, which are closely associated with the ubiquitous charge density wave (CDW) order [43]. Interestingly, in YBa₂Cu₃O_{6.6} [14] (see also [92]), giant phonon softening was observed below the superconducting critical temperature. This is quite different from our setup, in which phonon softening is considered in the normal phase above the superconducting critical temperature³. Nevertheless, it would be interesting to investigate whether our calculations bear any relations with the findings of [14]. More in general, cuprate superconductors are often associated to phonon softening due to charge order [31–36], and despite their "strange" features, are good candidates to test our model.

Undoubtedly, a more quantitative estimate of the effects of phonon softening on the critical temperature would be very desirable. At this stage, we are only able to come up with an estimate of the percentile increase of T_c as a function of softening. In order to provide a more precise prediction for the enhancement, several difficulties have to be overcome. First, realistic values for the input parameters of the model have to be obtained from experiments or simulations. Second, the validity of our phenomenological softening-function must be validated using the actual phonon dispersions in concrete materials. Third, one should verify that

³We thank Matthieu Le Tacon for explanations about this point.

pairing, and the corresponding Eliashberg function, are dominated by the phonons which soften and other modes have only a subdominant effect on T_c . We leave these tasks for future research.

Acknowledgements

This work is dedicated to the memory of K. Alex Müller, who passed away while this manuscript was prepared, and whose work on soft modes and superconductivity has been a constant inspiration for one of us (A.Z.). We would like to thank A. Balatsky, C. Pepin, M. Le Tacon and Y. Ishii for fruitful discussions and comments on a preliminary version of this draft. M.B. acknowledges the support of the Shanghai Municipal Science and Technology Major Project (Grant No.2019SHZDZX01) and the sponsorship from the Yangyang Development Fund. M.B. would like to thank IFT Madrid, NORDITA, GIST, APCTP and Chulalongkorn University for the warm hospitality during the completion of this work and acknowledges the support of the NORDITA distinguished visitor program and GIST visitor program. A.Z. gratefully acknowledges funding from the European Union through Horizon Europe ERC Grant number: 101043968 "Multimech", and from US Army Research Office through contract nr. W911NF-22-2-0256.

References

- V. L. Ginzburg and D. A. Kirzhnits, <u>Problems in the high-temperature superconductivity</u>. Nauka, Moscow, 1977.
- [2] G. Vujicic, V. Aksenov, N. Plakida and S. Stamenkovic, <u>On the role of quasilocal excitations in</u> the lattice of high-Tc superconductors, Physics Letters A **73** (1979) 439–441.
- [3] G. M. Vujicic, V. L. Aksenov, N. M. Plakida and S. Stamenkovic, <u>Quasilocal structural</u> excitations in the lattice of high-Tc superconductors, <u>Journal of Physics C: Solid State Physics</u> 14 (jun, 1981) 2377–2386.
- [4] N. M. Plakida, V. L. Aksenov and S. L. Drechsler, <u>Anharmonic model for high-Tc</u> superconductors, <u>Europhysics Letters (EPL) 4 (dec, 1987) 1309–1314</u>.
- [5] J. G. Bednorz and K. A. Muller, Possible high Tc superconductivity in the Ba-La-Cu-O system, Zeitschrift fur Physik B Condensed Matter 64 (Jun, 1986) 189–193.
- [6] B. Rosenstein and B. Y. Shapiro, <u>Apical oxygen vibrations dominant role in d-wave cuprate</u> superconductivity and its interplay with spin fluctuations, <u>Journal of Physics Communications</u> 5 (may, 2021) 055013.
- B. Rosenstein and B. Y. Shapiro, <u>High-temperature superconductivity in single unit cell layer</u> <u>FeSe due to soft phonons in the interface layer of the SrTiO₃ substrate</u>, <u>Phys. Rev. B</u> 100 (Aug, 2019) 054514.
- [8] C. Setty, M. Baggioli and A. Zaccone, Anharmonic phonon damping enhances the T_c of BCS-type superconductors, Phys. Rev. B **102** (Nov, 2020) 174506.

- [9] Y. Mizukami, M. Konczykowski, O. Tanaka, J. Juraszek, Z. Henkie, T. Cichorek et al., Suppression of anharmonic phonons and s-wave superconductivity by defects in the filled skutterudite LaRu₄As₁₂, Phys. Rev. Research 2 (Dec, 2020) 043428.
- [10] C. Setty, M. Baggioli and A. Zaccone, <u>Anharmonic theory of superconductivity in the high-pressure materials</u>, Phys. Rev. B 103 (Mar, 2021) 094519.
- S. Yesudhas, N. Yedukondalu, M. K. Jana, J. Zhang, J. Huang, B. Chen et al., <u>Structural</u>, vibrational, and electronic properties of 1D-TlInTe2 under high pressure: A combined experimental and theoretical study, <u>Inorganic Chemistry</u> 60 (2021) 9320–9331, [https://doi.org/10.1021/acs.inorgchem.0c03795].
- [12] C. Setty, M. Baggioli and A. Zaccone, <u>Superconducting dome in ferroelectric-type materials</u> from soft mode instability, Phys. Rev. B 105 (Jan, 2022) L020506.
- [13] C. Setty, <u>Glass-induced enhancement of superconducting t c: Pairing via dissipative mediators</u>, Physical Review B **99** (2019) 144523.
- [14] M. Le Tacon, A. Bosak, S. M. Souliou, G. Dellea, T. Loew, R. Heid et al., <u>Inelastic X-ray</u> scattering in YBa2Cu3O6.6 reveals giant phonon anomalies and elastic central peak due to charge-density-wave formation, <u>Nature Physics</u> 10 (Jan, 2014) 52–58.
- [15] E. J. Woll and W. Kohn, <u>Images of the fermi surface in phonon spectra of metals</u>, <u>Phys. Rev.</u> 126 (Jun, 1962) 1693–1697.
- [16] S. Sarkar, M. Grandadam and C. Pepin, <u>Anomalous softening of phonon dispersion in cuprate</u> superconductors, Phys. Rev. Research 3 (Feb, 2021) 013162.
- [17] H. Y. Huang, A. Singh, C. Y. Mou, S. Johnston, A. F. Kemper, J. van den Brink et al., Quantum fluctuations of charge order induce phonon softening in a superconducting cuprate, Phys. Rev. X 11 (Nov, 2021) 041038.
- [18] B. Renker, H. Rietschel, L. Pintschovius, W. Glaser, P. Bruesch, D. Kuse et al., <u>Observation of giant Kohn anomaly in the one-dimensional conductor K₂Pt(CN)₄Br_{0.3}· 3H₂O, <u>Phys. Rev.</u> Lett. **30** (May, 1973) 1144–1147.</u>
- [19] K. Carneiro, G. Shirane, S. A. Werner and S. Kaiser, <u>Lattice dynamics of K₂Pt(CN)₄Br_{0.3}.3.2 D₂O (KCP) studied by inelastic neutron scattering, <u>Phys. Rev. B</u> 13 (May, 1976) 4258–4273.</u>
- [20] J. A. Wilson, F. J. D. Salvo and S. Mahajan, <u>Charge-density waves and superlattices in the</u> metallic layered transition metal dichalcogenides, <u>Advances in Physics</u> 50 (2001) 1171–1248, [https://doi.org/10.1080/00018730110102718].
- [21] J. Appel, Soft-mode superconductivity in $SrTiO_{3-x}$, Physical Review 180 (1969) 508.
- [22] W. Weber, <u>Phonon anomalies in strongly coupled superconductors</u>, <u>Physical Review B</u> 8 (1973) 5093.
- [23] M. Calandra and F. Mauri, <u>Charge-density wave and superconducting dome in TiSe₂ from</u> electron-phonon interaction, Physical review letters **106** (2011) 196406.
- [24] T. Yildirim, Ferroelectric soft phonons, charge density wave instability, and strong electron-phonon coupling in BiS2 layered superconductors: A first-principles study, Physical Review B 87 (2013) 020506.

- [25] B. Rousseau, I. Errea and A. Bergara, <u>Kohn anomalies and enhanced superconductivity in</u> <u>simple systems under pressure: Insights from the nearly free electron model</u>, <u>Journal of Physics</u> <u>and Chemistry of Solids</u> **71** (2010) 1159–1164.
- [26] J. S. Tse, Y. Yao and K. Tanaka, <u>Novel superconductivity in metallic snh₄ under high pressure</u>, Phys. Rev. Lett. **98** (Mar, 2007) 117004.
- [27] G. Savini, A. C. Ferrari and F. Giustino, <u>First-principles prediction of doped graphane as a high-temperature electron-phonon superconductor</u>, Phys. Rev. Lett. **105** (Jul, 2010) 037002.
- [28] S. Blackburn, M. Côté, S. G. Louie and M. L. Cohen, <u>Superconductivity near lattice instability:</u> the case of nbc $\{1 - x\}$ n x and nbn, arXiv preprint arXiv:0911.0096 (2009).
- [29] J. Lorenzo, R. Currat, P. Monceau, B. Hennion, H. Berger and F. Levy, <u>A neutron scattering</u> study of the quasi-one-dimensional conductor, <u>Journal of Physics: Condensed Matter</u> **10** (1998) 5039.
- [30] H. Requardt, J. E. Lorenzo, P. Monceau, R. Currat and M. Krisch, <u>Dynamics in the charge-density-wave system nbse₃ using inelastic x-ray scattering with mev energy resolution, Phys. Rev. B 66 (Dec, 2002) 214303.</u>
- [31] H. Miao, D. Ishikawa, R. Heid, M. Le Tacon, G. Fabbris, D. Meyers et al., <u>Incommensurate phonon anomaly and the nature of charge density waves in cuprates</u>, <u>Phys. Rev. X</u> 8 (Jan, 2018) 011008.
- [32] D. Reznik, L. Pintschovius, M. Ito, S. Iikubo, M. Sato, H. Goka et al., <u>Electron-phonon</u> <u>coupling reflecting dynamic charge inhomogeneity in copper oxide superconductors</u>, <u>Nature</u> 440 (Apr, 2006) 1170–1173.
- [33] J. Graf, M. d'Astuto, C. Jozwiak, D. R. Garcia, N. L. Saini, M. Krisch et al., Bond stretching phonon softening and kinks in the angle-resolved photoemission spectra of optimally doped $bi_2sr_{1.6}la_{0.4}cu_2o_{6+\delta}$ superconductors, Phys. Rev. Lett. **100** (Jun, 2008) 227002.
- [34] M. d'Astuto, G. Dhalenne, J. Graf, M. Hoesch, P. Giura, M. Krisch et al., <u>Sharp optical-phonon</u> softening near optimal doping in la_{2-x}ba_xcuo_{4+δ} observed via inelastic x-ray scattering, <u>Phys.</u> Rev. B 78 (Oct, 2008) 140511.
- [35] H. Uchiyama, A. Q. R. Baron, S. Tsutsui, Y. Tanaka, W.-Z. Hu, A. Yamamoto et al., <u>Softening</u> of cu-o bond stretching phonons in tetragonal hgba₂cuo_{4+δ}, <u>Phys. Rev. Lett.</u> **92** (May, 2004) 197005.
- [36] D. Reznik, <u>Phonon anomalies and dynamic stripes</u>, <u>Physica C: Superconductivity</u> 481 (2012) 75–92.
- [37] D. J. Scalapino, <u>Superconductivity and spin fluctuations</u>, <u>Journal of Low Temperature Physics</u> 117 (Nov, 1999) 179–188.
- [38] A. Lanzara, P. V. Bogdanov, X. J. Zhou, S. A. Kellar, D. L. Feng, E. D. Lu et al., Evidence for ubiquitous strong electron-phonon coupling in high-temperature superconductors, Nature 412 (Aug, 2001) 510–514.
- [39] G.-H. Gweon, T. Sasagawa, S. Zhou, J. Graf, H. Takagi, D.-H. Lee et al., <u>An unusual isotope</u> effect in a high-transition-temperature superconductor, Nature 430 (2004) 187–190.
- [40] H. Iwasawa, J. Douglas, K. Sato, T. Masui, Y. Yoshida, Z. Sun et al., Isotopic fingerprint of

electron-phonon coupling in high-Tc cuprates, Physical Review Letters 101 (2008) 157005.

- [41] P. B. Allen, Is kinky conventional?, Nature 412 (Aug, 2001) 494–495.
- [42] F. Schrodi, P. M. Oppeneer and A. Aperis, <u>Unconventional superconductivity mediated solely</u> by isotropic electron-phonon interaction, Phys. Rev. B 104 (Oct, 2021) L140506.
- [43] R. Arpaia and G. Ghiringhelli, <u>Charge order at high temperature in cuprate superconductors</u>, Journal of the Physical Society of Japan **90** (2021) 111005.
- [44] R. Arpaia, S. Caprara, R. Fumagalli, G. De Vecchi, Y. Peng, E. Andersson et al., <u>Dynamical charge density fluctuations pervading the phase diagram of a Cu-based high-Tc superconductor</u>, Science **365** (2019) 906–910.
- [45] Q. Li, H.-Y. Huang, T. Ren, E. Weschke, L. Ju, C. Zou et al., <u>Prevailing charge order in</u> overdoped cuprates beyond the superconducting dome, arXiv preprint arXiv:2208.08634 (2022).
- [46] G. Seibold, R. Arpaia, Y. Y. Peng, R. Fumagalli, L. Braicovich, C. Di Castro et al., <u>Strange</u> metal behaviour from charge density fluctuations in cuprates, <u>Communications Physics</u> 4 (2021) 1–6.
- [47] R. Arpaia, S. Caprara, E. Andersson, R. Fumagalli, M. Rossi, Y. Peng et al., <u>Discovering the</u> <u>connection between transport and charge order in cuprate high critical temperature</u> <u>superconductors</u>, .
- [48] M. Baggioli and B. Goutéraux, Colloquium: Hydrodynamics and holography of charge density wave phases, Rev. Mod. Phys. 95 (Jan, 2023) 011001.
- [49] H. Lu, M. Hashimoto, S.-D. Chen, S. Ishida, D. Song, H. Eisaki et al., <u>Identification of a characteristic doping for charge order phenomena in Bi-2212 cuprates via RIXS</u>, <u>Phys. Rev. B</u> 106 (Oct, 2022) 155109.
- [50] R. Arpaia, L. Martinelli, M. M. Sala, S. Caprara, A. Nag, N. B. Brookes et al., <u>Signature of quantum criticality in cuprates by charge density fluctuations</u>, <u>arXiv preprint arXiv:2208.13918</u> (2022).
- [51] M. Baggioli, C. Setty and A. Zaccone, Effective theory of superconductivity in strongly coupled amorphous materials, Phys. Rev. B 101 (Jun, 2020) 214502.
- [52] G. Bergmann and D. Rainer, The sensitivity of the transition temperature to changes in $\alpha 2$ f (ω), Zeitschrift für Physik **263** (1973) 59–68.
- [53] S. Ren, H.-X. Zong, X.-F. Tao, Y.-H. Sun, B.-A. Sun, D.-Z. Xue et al., <u>Boson-peak-like anomaly</u> caused by transverse phonon softening in strain glass, <u>Nature communications 12 (2021) 1–10</u>.
- [54] M. Baggioli and A. Zaccone, <u>Universal origin of boson peak vibrational anomalies in ordered</u> crystals and in amorphous materials, Phys. Rev. Lett. **122** (Apr, 2019) 145501.
- [55] M. Baggioli and A. Zaccone, <u>Unified theory of vibrational spectra in hard amorphous materials</u>, Phys. Rev. Research 2 (Mar, 2020) 013267.
- [56] Y. Terasaki, R. Yamaguchi, Y. Ishii, Y. Tada, A. Yamamoto and S. Mori, <u>Superconductivity</u> enhanced by abundant low-energy phonons in $(Sr_{1-x} Ca_x)$ 3Rh4Sn13, <u>Journal of the Physical</u> Society of Japan **90** (2021) 113704.
- [57] P. M. Chaikin and T. C. Lubensky, Principles of Condensed Matter Physics. Cambridge

University Press, 1995, 10.1017/CBO9780511813467.

- [58] L. D. Landau and E. M. Lifshitz, <u>Course of Theoretical Physics</u>, Vol. 7, Theory of Elasticity. Pergamon Press, 1970.
- [59] G. Szamel and E. Flenner, <u>Microscopic analysis of sound attenuation in low-temperature</u> amorphous solids reveals quantitative importance of non-affine effects, <u>The Journal of Chemical</u> Physics **156** (2022) 144502.
- [60] M. Baggioli and A. Zaccone, <u>Theory of sound attenuation in amorphous solids from nonaffine</u> motions, Journal of Physics: Condensed Matter **34** (mar, 2022) 215401.
- [61] P. G. Klemens, Anharmonic decay of optical phonons, Phys. Rev. 148 (Aug, 1966) 845–848.
- [62] J. P. Carbotte and F. Marsiglio, <u>Electron-Phonon Superconductivity</u>, pp. 233–345. Springer Berlin Heidelberg, Berlin, Heidelberg, 2003.
- [63] S. Engelsberg and J. R. Schrieffer, <u>Coupled electron-phonon system</u>, <u>Phys. Rev.</u> 131 (Aug, 1963) 993–1008.
- [64] G. Bergmann, Eliashberg function $\alpha^2(e)f(e)$ and the strong-coupling behavior of a disordered superconductor, Phys. Rev. B **3** (Jun, 1971) 3797–3801.
- [65] F. Giustino, M. L. Cohen and S. G. Louie, <u>Small phonon contribution to the photoemission</u> kink in the copper oxide superconductors, <u>Nature 452</u> (Apr, 2008) 975–978.
- [66] C. Verdi and F. Giustino, <u>Frohlich electron-phonon vertex from first principles</u>, <u>Phys. Rev. Lett.</u>
 115 (Oct, 2015) 176401.
- [67] P. B. Allen and R. C. Dynes, <u>Transition temperature of strong-coupled superconductors</u> reanalyzed, Phys. Rev. B 12 (Aug, 1975) 905–922.
- [68] K. Kudo, M. Takasuga, Y. Okamoto, Z. Hiroi and M. Nohara, <u>Giant phonon softening and enhancement of superconductivity by phosphorus doping of bani₂as₂, <u>Phys. Rev. Lett.</u> 109 (Aug, 2012) 097002.</u>
- [69] R. Lortz, Y. Wang, U. Tutsch, S. Abe, C. Meingast, P. Popovich et al., <u>Superconductivity</u> mediated by a soft phonon mode: Specific heat, resistivity, thermal expansion, and magnetization of Yb₆, Phys. Rev. B **73** (Jan, 2006) 024512.
- [70] K. Houben, J. K. Jochum, S. Couet, E. Menendez, T. Picot, M. Y. Hu et al., <u>The influence of phonon softening on the superconducting critical temperature of Sn nanostructures</u>, <u>Scientific Reports 10 (Mar, 2020) 5729</u>.
- [71] K. Gornicka, G. Kuderowicz, E. M. Carnicom, K. Kutorasiski, B. Wiendlocha, R. J. Cava et al., Soft-mode enhanced type-i superconductivity in Lipd₂Ge, Phys. Rev. B 102 (Jul, 2020) 024507.
- [72] C. Heil, S. Ponce, H. Lambert, M. Schlipf, E. R. Margine and F. Giustino, <u>Origin of superconductivity and latent charge density wave in nbs₂</u>, <u>Phys. Rev. Lett.</u> **119** (Aug, 2017) 087003.
- [73] D. C. Freitas, P. Rodiere, M. R. Osorio, E. Navarro-Moratalla, N. M. Nemes, V. G. Tissen et al., <u>Strong enhancement of superconductivity at high pressures within the</u> <u>charge-density-wave states of 2*h*-tas₂ and 2*h*-tas₂, Phys. Rev. B **93** (May, 2016) 184512.</u>
- [74] T. Gruner, D. Jang, Z. Huesges, R. Cardoso-Gil, G. H. Fecher, M. M. Koza et al., Charge

density wave quantum critical point with strong enhancement of superconductivity, Nature Physics 13 (Oct, 2017) 967–972.

- [75] S. Park, S. Y. Kim, H. K. Kim, M. J. Kim, T. Kim, H. Kim et al., <u>Superconductivity emerging</u> from a stripe charge order in IrTe2 nanoflakes, Nature Communications 12 (May, 2021) 3157.
- [76] H.-C. Jiang and S. A. Kivelson, <u>Stripe order enhanced superconductivity in the Hubbard</u> model, <u>Proceedings of the National Academy of Sciences</u> **119** (2022) e2109406119, [https://www.pnas.org/doi/pdf/10.1073/pnas.2109406119].
- [77] Y. Wang and A. V. Chubukov, <u>Enhancement of superconductivity at the onset of charge-density-wave order in a metal</u>, Phys. Rev. B 92 (Sep, 2015) 125108.
- [78] C. Castellani, C. Di Castro and M. Grilli, <u>Singular quasiparticle scattering in the proximity of charge instabilities</u>, Phys. Rev. Lett. **75** (Dec, 1995) 4650–4653.
- [79] L. Fanfarillo, M. Mori, M. Campetella, M. Grilli and S. Caprara, <u>Glue function of optimally</u> and overdoped cuprates from inversion of the raman spectra, <u>Journal of Physics: Condensed</u> Matter 28 (jan, 2016) 065701.
- [80] H. Y. Geng, Full temperature-dependent potential and anharmonicity in metallic hydrogen: Colossal nge and the consequences, <u>The Journal of Physical Chemistry C</u> 126 (2022) 19355–19366.
- [81] M. E. Barber, H.-h. Kim, T. Loew, M. L. Tacon, M. Minola, M. Konczykowski et al., <u>Suppression of superconductivity by charge density wave order in YBa 2 Cu 3 O {6.67}</u>, arXiv preprint arXiv:2101.02923 (2021).
- [82] O. Cyr-Choiniere, D. LeBoeuf, S. Badoux, S. Dufour-Beausejour, D. A. Bonn, W. N. Hardy et al., <u>Sensitivity of T_c to pressure and magnetic field in the cuprate superconductor $yba_2cu_3o_y$:</u> Evidence of charge-order suppression by pressure, Phys. Rev. B **98** (Aug, 2018) 064513.
- [83] F. H. Yu, D. H. Ma, W. Z. Zhuo, S. Q. Liu, X. K. Wen, B. Lei et al., <u>Unusual competition of superconductivity and charge-density-wave state in a compressed topological kagome metal</u>, <u>Nature Communications</u> 12 (Jun, 2021) 3645.
- [84] A. Chikina, A. Fedorov, D. Bhoi, V. Voroshnin, E. Haubold, Y. Kushnirenko et al., <u>Turning</u> charge-density waves into cooper pairs, npj Quantum Materials 5 (Apr, 2020) 22.
- [85] S. M. Souliou, H. Gretarsson, G. Garbarino, A. Bosak, J. Porras, T. Loew et al., <u>Rapid</u> suppression of the charge density wave in yba₂cu₃o_{6.6} under hydrostatic pressure, <u>Phys. Rev. B</u> 97 (Jan, 2018) 020503.
- [86] H.-H. Kim, S. M. Souliou, M. E. Barber, E. Lefrançois, M. Minola, M. Tortora et al., <u>Uniaxial</u> pressure control of competing orders in a high-temperature superconductor, <u>Science</u> 362 (2018) 1040-1044, [https://www.science.org/doi/pdf/10.1126/science.aat4708].
- [87] M. Leroux, M. Le Tacon, M. Calandra, L. Cario, M.-A. Méasson, P. Diener et al., <u>Anharmonic</u> suppression of charge density waves in 2h-nbs₂, Phys. Rev. B 86 (Oct, 2012) 155125.
- [88] S. Souliou, T. Lacmann, R. Heid, C. Meingast, L. Paolasini, A.-A. Haghighirad et al., <u>Soft-phonon and charge-density-wave formation in nematic bani</u> <u>2 as</u> <u>2</u>, <u>arXiv preprint</u> <u>arXiv:2207.07191 (2022)</u>.
- [89] C. Meingast, A. Shukla, L. Wang, R. Heid, F. Hardy, M. Frachet et al., Charge density wave

transitions, soft phonon, and possible electronic nematicity in $\text{bani}_2(\text{as}_{1-x}\text{p}_x)_2$, Phys. Rev. B 106 (Oct, 2022) 144507.

- [90] F. Weber, S. Rosenkranz, J.-P. Castellan, R. Osborn, R. Hott, R. Heid et al., <u>Extended phonon</u> collapse and the origin of the charge-density wave in 2h-nbse₂, <u>Phys. Rev. Lett.</u> 107 (Sep, 2011) 107403.
- [91] A. Perali, C. Castellani, C. Di Castro and M. Grilli, <u>d-wave superconductivity near charge</u> instabilities, Phys. Rev. B 54 (Dec, 1996) 16216–16225.
- [92] S.-M. Souliou, K. Sen, R. Heid, S. Nakata, L. Wang, H.-h. Kim et al., <u>In-plane isotropy of the low energy phonon anomalies in yba2cu3o6+x</u>, <u>Journal of the Physical Society of Japan</u> 90 (2021) 111006.