Transit Duration and Timing Variations from Binary Planets

Joheen Chakraborty,^{1,2}★ David Kipping,²

¹MIT Kavli Institute for Astrophysics and Space Research, Massachusetts Institute of Technology, Cambridge, MA 02139

Accepted 2022 December 1. Received 2022 November 21; in original form 2022 September 16

ABSTRACT

Systems of two gravitationally bound exoplanets orbiting a common barycenter outside their physical radii ("binary planets") may result from tidal capture during planet-planet scattering. These objects are expected to form in tight orbits of just a few times their summed radii due to dynamical tides. As a result of their close proximity, their transits overlap heavily, leading to the deceptive illusion of a single planet of larger effective size, an effect compounded in the presence of noisy data and/or long integration times. We show that these illusory single-component transits, dubbed "chimera transits", exhibit large-amplitude Transit Duration Variation (TDV) effects on the order of hours, as well as smaller Transit Timing Variations (TTVs). We compute an analytic approximation for the transit duration upper bound, assuming binary planets with low impact parameter and orbits coplanar with the stellarcentric orbit. We verify the accuracy of our expressions against dynamical simulations of binary Jupiters using the luna algorithm, and provide a Python code for numerical calculations of the TDV signal in binary planet systems (github.com/joheenc/binary-planet-transits). Additionally, chimera transits from binary planets exhibit TTVs of detectable amplitude and high frequency, falling within the recently identified exomoon corridor. Due to their anomalous shapes, depths, and durations, such objects may be flagged as false positives, but could be clearly surveyed for in existing archives.

Key words: planets and satellites: detection – methods: analytical – methods: numerical

1 INTRODUCTION

Astronomical objects across a wide range of mass scales—from asteroids to stars to black holes—can exist in binary systems. Studying the ubiquity and characteristics of these binary populations is key to our understanding of dynamics and formation mechanisms across many physical regimes. However, although over 5100 exoplanets have been discovered to date¹ (Akeson et al. 2013), the case of a "binary planet"—defined as a system of two planets orbiting a common barycenter outside their physical radii (e.g. the Pluto-Charon system, as opposed to an exomoon where the barycenter lies within the planet, Sartoretti & Schneider (1999); Stern & Levison (2002))—has eluded us.

This non-detection is not due to a definitive consensus that binary planets cannot exist: in fact, there are multiple formation mechanisms discussed in the literature which could possibly give rise to systems of binary compact planets. Though generally thought that in-situ formation of similar-mass planetary companions within a protoplanetary disk is infeasible (Canup & Ward 2006), it has been shown that in-situ formation followed by tidal evolution (Moraes & Vieira Neto 2020), or even independent formation followed by tidal capture (Hamers & Portegies Zwart 2018), is a possible explanation for massive exomoons. On the scale of binary super-Earths, Chrenko et al. (2018) found that close encounters of multiple super-Earth embryos assisted by disk gravity can result in stable binary planets with a $\sim 10^4$ year lifetime before merger into the core of a giant planet. On the scale of binary Jupiters, the most promising formation channel arises from planet-planet scattering, an important dynamical mechanism thought to play a key role early in the formation and evolution of many planetary systems (Rasio & Ford 1996; Ford & Rasio 2008). Though these events typically result in the ejection of planets from the system or collision of the planets, planet-planet tides from orbital crossings of two gas giants may result in tidal capture and circularization into a binary planet system in about 5-20% of cases, loosely increasing with stellarcentric semimajor axis of the initial interaction (Podsiadlowski et al. 2010). Ochiai et al. (2014) found similar results for initial three-body interactions, finding that tidal dissipation resulted in binary planets in $\sim 10\%$ of cases from 0.5-10 AU, almost independent of semimajor axis. Subsequent long-term evolution occurs due to quasi-static planet-planet and planet-star tides, resulting in typical eccentricities of zero and separations of just a few times their summed radii. Furthermore, for orbital barycentric radii ≥ 0.3 AU, the binaries are not destroyed during the main-sequenc

There has also been working looking into long-term stability of massive satellites of exoplanets. To first order, we expect a requirement that binary planets or exomoons should exist between the Roche and Hill spheres of the primary. In fact multiple studies (Domingos et al.

²Department of Astronomy, Columbia University, 550 W 120th Street, New York, NY 10027

^{*} E-mail: joheen@mit.edu

https://exoplanetarchive.ipac.caltech.edu/

2006; Rosario-Franco et al. 2020; Quarles et al. 2021) find that planet-satellite systems are only stable for separations within about *half* the combined planetary Hill sphere, with a dependence on the orbital eccentricity of the planet, aligned qualitatively with the findings of Ochiai et al. (2014) that only compact binary orbits remain stable and that orbit tend to circularize. Barnes & O'Brien (2002) found that giant planets cannot host massive satellites at close stellarcentric orbits, but by about 0.3 AU a Jupiter-like satellite can host an Earth-like satellite, and that no meaningful mass limits can be placed on satellite mass beyond ~ 0.6 AU. Notably, Spalding et al. (2016) found that in planet-moon systems which experience a significant inward migration event, evection resonance can remove any companions within about ~10 planetary radii of the host—this result is in direct tension with the findings of existing binary planet stability models (Podsiadlowski et al. 2010; Ochiai et al. 2014; Lewis et al. 2015), and continued non-detection of binary planets may point to this mechanism as an underlying cause.

After formation and stability considerations, the question then becomes whether these systems leave any detectable signatures distinguishing them from a single-planet fit. Initially, Podsiadlowski et al. (2010) found that deviations from conventional radial velocity curves in binary Jupiter systems would be of order 0.3 cm s⁻¹, too small to be detected in current observations. More recent work in Vanderburg et al. (2018) and Vanderburg & Rodriguez (2021) found that precise constraints on binary planets can be placed from radial velocities on directly imaged exoplanets themselves; this is an exciting direction of further study considering the advances in directly imaged systems and high-resolution spectroscopy, but is not our focus in this paper. Agol et al. (2015) suggested the idea of spectroastrometry for detection of exomoons; however, in the case of binary planets where both bodies are presumed to have similar physical properties, and thus similar spectra, this technique becomes difficult. Lewis et al. (2015) further noted the difficulty of detection via gravitational microlensing (such events would be too infrequent) or the Rossiter-McLaughlin effect (the sample of sufficiently bright stars with transiting gas giants beyond 0.3 AU was too limited at the time of writing; however, we now note the presence of a sample of post-Kepler exoplanets beyond a > 0.3 AU and $m_V < 10$ which may provide an attractive sample for this approach, e.g. Delrez et al. (2021)). Instead, Lewis et al. (2015) turned to measurement of modulations of the transit light curve from a single-planet fit and deviations from transit to transit. However, given that these systems only remain stable for small separations of the individual planets, the transits will appear to be heavily intermixed. Moreover, the orbital period of the binary will not in general be in resonance with the stellarcentric orbital period of the barycenter; thus, when phase-folding across multiple orbits, the occultations of the secondary planet will be smeared out (Kipping 2021b), resulting in a transit light curve that is generally difficult to distinguish from an individual planet fit (Fig. 1, bottom panels).

One possible binary planet detection approach that has not yet been considered extensively in the literature is measuring the Transit Duration Variation (TDV) signal (for a recent review, see Agol & Fabrycky (2018)). There are many physical mechanisms which can give rise to TDVs in exoplanetary systems, including orbital plane reorientation from multi-planet interactions or secular precession (Almenara et al. 2015; Mills et al. 2017; Boley et al. 2020), torques due to rotational oblateness of the host star (Szabó et al. 2012; Barnes et al. 2013), or eccentricity variations due to mean-motion resonance interactions (Nesvorný et al. 2013), making TDVs a powerful approach in the exoplanet observer's toolbox. Most relevant to our case of binary planets, however, is another known source of TDVs: the presence of a low-mass companion orbiting an exoplanet, i.e. an exomoon (Kipping 2008). The larger satellite mass in our binary planet case results in a qualitative difference with the case of exomoons: whereas for an exomoon signal, the transit depth induced by the satellite is often not detectable, and thus the TTV/TDV is only a result of the slight gravitational tug of the satellite on the planet, for binary planets both the planet and the satellite result in measurable transits. Yet more, their anticipated close separation leads to a single chimera transit (Figure 1) whose TDVs (and TTVs) defy predictions for either component individually. As a result, the TTV/TDV effect is much more pronounced. The significant change in binary orbital phase from transit ingress to egress, and thus the varying radial extent of the binary, will vary greatly in each separate transit, giving rise to a TDV signal on the scale of hours—comparatively larger than most other known sources of TDVs (though not unheard of, e.g. circumbinary planets as in Orosz et al. (2012) or orbital plane reorientation near a grazing geometry as in Hamann et al. (2019)). And as with the case of exomoons, the TDV signal is also accompanied by a measurable Transit Timing Variation (TTV), which we model in this paper as another tool with which to distinguish binary planet systems.

In Section 2, we present an analytic equation for the transit duration of binary planet systems with arbitrary radii, separation, and period under the key assumptions of (i) 2-d motion, (ii) circular binary and stellarcentric orbits (relaxed slightly in Sec. 2.1), and (iii) binary orbit coplanar with the stellarcentric orbit; these assumptions, along with the derivation, are justified in Appendix A. We also provide a Python code for numerical computation of the transit duration and peak-to-peak TDV amplitudes, and compare our obtained results to transit simulations. Then, in Section 3 we present time-domain simulations of binary planets and analyze the TTV signals, examining the whole range of transit signatures left by these remarkable systems. Finally, we perform some rough calculations of the transit SNR required for detection of a binary planet via TDV, and point to a list of promising *Kepler* candidates for further inspection.

2 ANALYTIC APPROXIMATION FOR THE TRANSIT DURATION

2.1 Case-by-case transit duration approximations

As seen in Figure 1, the overlapping transit signal from binary planets results in a light curve which can be difficult to distinguish from a conventional planetary transit, particularly in the case of infrequent sampling. Thus, in this work, we are interested in calculating the variations of the transit duration as a function of the phase angle λ_{sp} , which can then be extended to time domain simulations (Section 3) to establish identifiable patterns in actual data. The transit duration waveform varies from a constant value as a result of the rapid rotation of the binary planets about their barycenter over the course of a transit. Podsiadlowski et al. (2010) and Ochiai et al. (2014) both found that these systems are

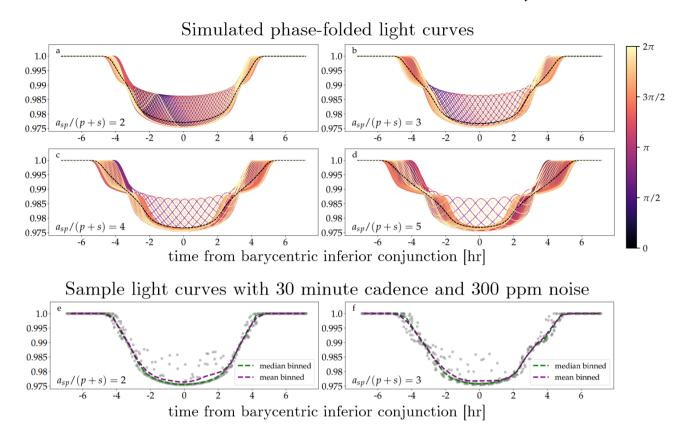


Figure 1. a-d: Transit light curves of a binary Jupiter around a Sun-like star calculated via numerical simulations. Due to the small orbital separation required for formation and stability of binary planet systems, the transits of both planets overlap and combine to create a single signal, the "chimera transit". e-f: We also show simulated "realistic" light curves of 20 phase-folded transit observations with a 30 minute cadence and 300 ppm injected noise. These light curves are not easily distinguished from single-planet transits, which may explain the lack of binary planets discovered from direct light curve inspection thus far.

Table 1. Index of important variables used multiple times throughout the paper.

Symbol	Units	Definition
а	distance	Stellarcentric orbital radius of the binary
a_p	distance	Distance from binary barycenter to planet (physical units)
$\widetilde{\widetilde{a}_p}$	dimensionless (factors of R_*)	Distance from binary barycenter to planet (dimensionless units)
$\hat{\widetilde{a}}$	dimensionless (factors of R_*)	Stellarcentric orbital radius of the binary
a_s	distance	Distance from binary barycenter to satellite (physical units)
\tilde{a}_s	dimensionless (units of R_*)	Distance from binary barycenter to satellite (dimensionless units)
a_{sp}	dimensionless (factors of $p + s$)	Distance from planet to satellite, in factors of summed planet radii
\vec{b}	dimensionless	Impact parameter
M_p	mass	Mass of planet
M_s	mass	Mass of satellite
p	dimensionless (factors of R_*)	Radius of planet
P	time	Stellarcentric orbital period of binary barycenter
P_{s}	time	Orbital period of planet and satellite about their barycenter
$R_{\rm bin}(t)$	dimensionless (factors of R_*)	Instantaneous 2-d radius subtended by the binary at a given time
R_*	distance	Stellar radius
S	dimensionless (factors of R_*)	Radius of satellite
T'_{14}	time	Transit duration
t_e^{17}	time	Time of transit egress
t_i	time	Time of transit ingress
$v_{\rm bary}$	$time^{-1}$	Speed of the barycenter; calculated with dimensionless distance
λ_{sp}	dimensionless (angle)	Binary orbital phase (runs from 0 to 2π)
ω	dimensionless (angle)	Argument of pericenter

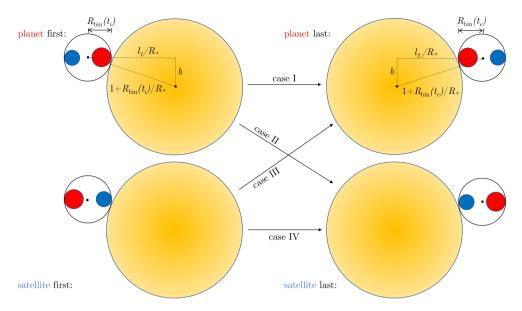


Figure 2. Possible configurations at t_i (left) and t_e (right). Red is the "planet", blue is the "satellite". Four possible transit cases arise from this construction, resulting in the piecewise form of Eqs. 1 and 2.

stable only when their orbital radii are a small multiple ($\sim 2-5x$) of their summed radii, and thus their angular velocities about the barycenter will be large compared to the velocity of the barycenter about the star. Several transit waveforms are overplotted in Fig. 1 for the range of values $\lambda_{SD} \in [0, 2\pi]$ at ingress.

For notational convenience, we define the more massive object as the planet, "P", and the less massive object the satellite "S" (this choice is irrelevant in the case of an exact binary). $\lambda_{sp} = 0$ then corresponds to exact alignment of the planet and satellite as viewed by the observer, with the planet in front such that the satellite is completely obscured (i.e. inferior conjunction). $\lambda_{sp} = \pi$ corresponds to the inverse case with the satellite exactly in front of the planet, and $\lambda_{sp} = \pi/2$ and $\lambda_{sp} = 3\pi/2$ correspond to cases of maximum orbital separation. The transit duration then becomes a piecewise function, with four separate cases (illustrated in Fig. 2; these collapse into two cases for exact binaries):

- I Planet enters transit first, planet exits transit last.
- II Planet enters transit first, satellite exits transit last.
- III Satellite enters transit first, planet exits transit last.
- IV Satellite enters transit first, satellite exits transit last.

Which of these cases is physically realized during a transit will be a function of the particular phase at ingress λ_{sp} , the angular orbital velocity of the binary planets about their barycenter, the separation radii (a_s, a_p) , and the chimera transit's 1st-to-4th contact duration $(T'_{14})^1$. Because of the dependence on the latter parameter, T'_{14} , the piecewise equation for the transit duration will be transcendental, thus making an exact closed-form solution intractable. Still, in the limiting case of a equatorial transit (b = 0) (which we relax later), we find that this transcendental equation has the form:

$$T'_{14} = \begin{cases} \frac{P}{2\pi \overline{a}} \left[2 + 2p + \widetilde{a}_{p} \sin(\lambda_{sp}) - \widetilde{a}_{p} \sin\left(\lambda_{sp} + \frac{2\pi T'_{14}}{P_{s}}\right) \right] & \text{case I} \\ \frac{P}{2\pi \overline{a}} \left[2 + p + s + \widetilde{a}_{p} \sin(\lambda_{sp}) + \widetilde{a}_{s} \sin\left(\lambda_{sp} + \frac{2\pi T'_{14}}{P_{s}}\right) \right] & \text{case II} \\ \frac{P}{2\pi \overline{a}} \left[2 + p + s - \widetilde{a}_{s} \sin(\lambda_{sp}) - \widetilde{a}_{p} \sin\left(\lambda_{sp} + \frac{2\pi T'_{14}}{P_{s}}\right) \right] & \text{case III} \\ \frac{P}{2\pi \overline{a}} \left[2 + 2s - \widetilde{a}_{s} \sin(\lambda_{sp}) + \widetilde{a}_{s} \sin\left(\lambda_{sp} + \frac{2\pi T'_{14}}{P_{s}}\right) \right] & \text{case IV} \end{cases}$$

where P is the period of the binary planets' barycenter about the star, \widetilde{a} is the corresponding orbital radius, p and s and the radii of the planet and satellite respectively, \widetilde{a}_p and \widetilde{a}_s are their orbital radii about the barycenter (all distances given in units of R_* , which is denoted by the tilde symbol), and P_s (equivalently P_p) is the period of the binary planets about the barycenter, which is treated as following Kepler's Third Law as:

¹ Where we use the notation T'_{14} rather than simply T_{14} to indicate that this is the duration of the chimera transit, not the resolved transit duration of the planet or satellite individually.

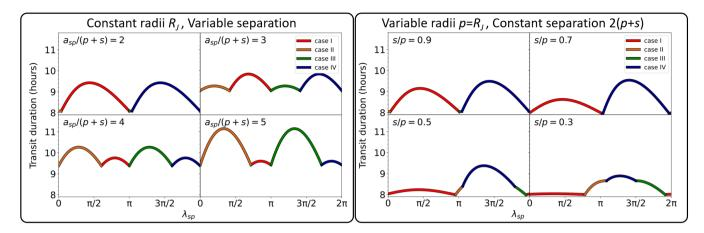


Figure 3. Variable transit durations of binary Jupiters around a Sun-like star, calculated from Eq. 2 using the numerical solver provided at github.com/joheenc/binary-planet-transits. Left: cases of exact binary Jupiters. The separation (in units of the summed planet radii) is varied from 2 to 5. The symmetry arising from equal radii and masses of the planet and satellite is manifestly visible in these plots. Right: cases with variable radius ratios s/p (with p fixed at R_J , M_J) and separation fixed to 2(p+s). The planet mass is scaled down assuming constant desnity. Notably, the TDV effects occur on the scale of ~hours, much larger than most other known source of TDVs, with some exception e.g. circumbinary planets or orbital plane reorientation in grazing geometries.

$$P_{s} = 2\pi \left(\frac{(a_{s} + a_{p})^{3}}{G(M_{p} + M_{s})}\right)^{1/2}$$

Eq. 1 is derived explicitly in Appendix A, but we include a broad-strokes description of the procedure here. Working entirely in a 2-d, face-on view of the transit, and assuming b = 0 for now, we model the two-planet system as being contained "within" one larger sphere of a variable radius equal to the total radial extent of the binary (as in Fig. 2). For b = 0, the larger sphere enters and exits transit exactly at the same time as the binary. Then, by writing out the expressions for the radius of the larger sphere at ingress and egress, we can write a piecewise expression for T'_{14} in much the same way as the standard derivation for transit duration, but using a variable planet radius. Note that we also assume zero eccentricity for the planet-satellite system itself, as tides will rapidly circularize the binary for such small separations (Ochiai et al. 2014).

The approximation of Equation 1 will always overestimate T'_{14} for non-zero impact parameters. For b > 0, a better approximation is:

$$T'_{14} = \begin{cases} \frac{P}{2\pi \tilde{a}} \left[2\sqrt{(1+p)^2 - b^2} + \tilde{a}_p \sin(\lambda_{sp}) - \tilde{a}_p \sin\left(\lambda_{sp} + \frac{2\pi T'_{14}}{P_s}\right) \right] & \text{case I} \\ \frac{P}{2\pi \tilde{a}} \left[\sqrt{(1+p)^2 - b^2} + \sqrt{(1+s)^2 - b^2} + \tilde{a}_p \sin(\lambda_{sp}) + \tilde{a}_s \sin\left(\lambda_{sp} + \frac{2\pi T'_{14}}{P_s}\right) \right] & \text{case II} \\ \frac{P}{2\pi \tilde{a}} \left[\sqrt{(1+s)^2 - b^2} + \sqrt{(1+p)^2 - b^2} - \tilde{a}_s \sin(\lambda_{sp}) - \tilde{a}_p \sin\left(\lambda_{sp} + \frac{2\pi T'_{14}}{P_s}\right) \right] & \text{case III} \\ \frac{P}{2\pi \tilde{a}} \left[2\sqrt{(1+s)^2 - b^2} - \tilde{a}_s \sin(\lambda_{sp}) + \tilde{a}_s \sin\left(\lambda_{sp} + \frac{2\pi T'_{14}}{P_s}\right) \right] & \text{case IV} \end{cases}$$

For a full derivation of the impact parameter corrections, see Appendix B. The correction terms are derived by approximately subtracting off the differences in position between the larger sphere and the planet/satellite themselves. We note, as a check of the analytical result, that upon taking the limiting case of a single planet in Eq. 2—i.e., $\tilde{a}_p = \tilde{a}_s = 0$ and s = p—we exactly recover the usual solution for circular orbits, Eq. (16) from Seager & Mallén-Ornelas (2003).

Furthermore, in general the stellarcentric orbit of the barycenter will not be perfectly circular. A simple, first-order correction for this can be taken from Winn (2010): for nonzero eccentricity e and argument of pericenter ω , first replace the impact parameter b with the eccentricity-corrected version, then multiply Eq. 1 and 2 by a dimensionless factor:

$$b \to b \left(\frac{1 - e^2}{1 + e \sin \omega} \right)$$
 and $T'_{14} \to T'_{14} \left(\frac{\sqrt{1 - e^2}}{1 + e \sin \omega} \right)$

Both changes need to be made for systems with non-negligible stellar centric eccentricity, i.e. recalculate T'_{14} with the updated b and then multiply by the above dimensionless factor. This factor accounts for the altered speed of the planet at conjunction, as in a non-circular orbit we may no longer assume a constant speed.

Both Equations 1 and Eq. 2 are transcendental for T'_{14} -a result of writing the radius of the larger sphere at egress as a function of T'_{14} itself-and therefore cannot be accurately approximated by simple analytical methods. This stems from the fact the final phase position of the binary, which affects the duration, will itself depend on how many revolutions the binary performed, which in turn depends on the duration. Accordingly, we now turn to numerical solvers to obtain values for T'_{14} as a function of the binary system parameters. We have provided a

simple Python library for calculations of T'_{14} , available at github.com/joheenc/binary-planet-transits. Fig. 3 plots some sample T'_{14} waveforms calculated numerically with this code.

We also note that these equations yield a relationship between the transit duration and the phase of the binary planets at ingress. However, because one does not know *a-priori* the entry phase for each transit, reconstructing a full T'_{14} waveform from several orbits of real transit data is not possible. Thus we turn to measurements of the peak-to-peak transit duration variation amplitude, i.e. the TDV signal, as computed from the total waveform. For a sample system of binary Jupiters at a orbital radii of 0.3-1 AU, these TDVs occur on the scale of hours.

In the large-separation, high-inclination limit, it is possible for the planet and satellite to transit separately in the light curve, complicating detection via TTV/TDV for single chimera transits. However, we show that this does not occur in cases of interest considered in this paper. The condition representing transit separation is:

$$2\sqrt{1-b^2} \lesssim \widetilde{a}_p + \widetilde{a}_s + p + s$$

Mathematically, this represents the planet (satellite) leaving transit just as the satellite (planet) enters for the extreme case of maximum separation. For b=0.5, the highest impact parameter we consider in this paper (as this is the limit for the validity of the Winn (2010) correction), we require $\tilde{a}_p + \tilde{a}_s + p + s \gtrsim 1.73$. In the case of exact binary Jupiters, for example, this would require $0.2 \times (1 + a_{sp}) \gtrsim 1.73$, or equivalently $a_{sp} = 7.65$. Even though we have taken extreme cases of both phase-dependent separation and detectable impact parameter, separation of planet and satellite transits would require a separation higher than the maximum value found in simulations of stable binary Jupiters formed via tidal interaction ($a_{sp} = 5$, Ochiai et al. (2014)). Geometrically, we expect such binaries to always have overlapping transits then.

In sufficiently high quality data, the chimera nature of the transit may still be distinguishable despite their overlap (e.g. the exomoon candidate Kepler-1708b-i displays such behaviour; Kipping 2022). However, in automated searches, the duration of this combined chimera transit signal is easily measured and cataloged. In this way, we envisage the large chimera TDVs as being a simple way to quickly scour a large number of signals for potential candidates warranting more detailed photometric modeling. Moreover, because we have assumed binary planet orbits coplanar with the stellarcentric orbits, in some transit configurations (cases I and IV described above) there will be a mutual event in which one planet occults the other, causing a *rise* in flux during the transit. Our transit duration derivation still holds for such brightening events, and these could be used as an additional signature to determine a deviation from a single-planet fit. In fact, such behavior has already been considered for mutual events of multi-planet systems (Ragozzine & Holman 2010) and observed to impart distinct signatures on the light curves (Masuda 2014; Luger et al. 2017) and spectra (Hirano et al. 2012), so in principle should be detectable for our binary planet case as well.

2.2 Comparison of numerical TDV approximations to luna dynamical simulations

We compared our numerical approximations of the peak-to-peak amplitude calculated from our analytic approximation against dynamical modelling of binary planet transits using the 1una algorithm (Kipping 2011). 1una is an efficient analytic code initially designed for generating dynamic planet-moon transits, which is easily extended to our case of planet-planet transits. The algorithm accounts for limb darkening and all orbital elements (eccentricity, longitude of the ascending node, etc.), modelling the reflex motion of the planet due to the satellite at each time step.

The agreement of 1una results with our analytic formulation to within 10% within the physical parameter space for binary gas giants provides an independent confirmation of the validity of our results. At low b, the small deviations likely occur due to limb-darkening effects or discrete time steps. At higher b, our approximation of treating the two planets as one larger body breaks down, and so the larger deviation is expected. Moreover, since we have not made any limiting assumptions about the planet radii or separation in developing our approximation, in principle one could apply the same equations to, e.g. binary terrestrial planets (though these would likely result in smaller-amplitude TDV effects, and formation mechanisms for these systems are unexplored). Figure 4 overplots the 1una simulation results with our numerically computed peak-to-peak TDV amplitudes using the code provided in Section 2.1.

3 TIME-DOMAIN SIMULATIONS AND DETECTABILITY WITH KEPLER

In addition to large-amplitude TDV signals, we find that binary gas giants are also associated with a significant TTV effect, typically of order ~tens of minutes. As with our TDV discussion, it should be emphasized that these TTVs are not the TTVs of any individual component in the system, but of the chimera signal itself. We calculate the flux weighted transit mid-time of our simulated chimera transits using

$$t_{\text{mid}} = \frac{\sum_{i=1}^{N} (1 - f_i) t_i}{\sum_{i=1}^{N} (1 - f_i)}.$$
(3)

Figure 5 plots the TTV and TDV amplitudes over $\lambda_{sp} \in [0, 2\pi)$ for sample systems of symmetric binary Jupiters and asymmetric binary planets with a 0.5 radius-ratio. While the standard elliptical TTV-TDV curve (Heller et al. 2016) is roughly traced out in the symmetric case, in general we do not expect such symmetric behavior, as shown in the latter case. We simulated several sample systems to develop an intuition for the range of expected TTV-TDV behavior across the physical parameter space; the results are discussed in Appendix E and Fig. C.1.

To determine the TTV periodicity, we drew 2000 sample systems from a uniform distribution in R_S/R_P between 0.5 and 1, and a log-uniform

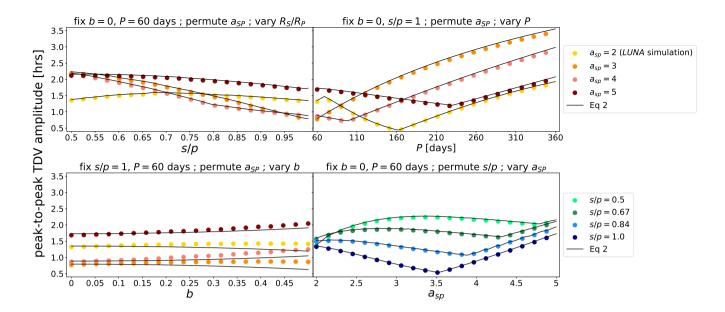


Figure 4. Verification of the analytic approximation in Eq. 2 (black lines) against dynamical transit simulations using 1 una (colored dots) across a wide range of physical parameters. In each panel we vary some parameter for four trial values of a_{sp} (panels 1, 2, and 3) or s/p (panel 4). The agreement is almost exact for nearly all explored regions of parameter space, with slight deviations likely occurring due to limb-darkening effects or discrete time steps. The exception is of higher values of b, at which our approximation breaks down. For all planets we assume Jupiter density.

distribution in a_{SP} between 2 and 5 times the summed planetary radii (motivated by findings from Ochiai et al. (2014)). We then ran 200 orbits of each sample system with 1una, and used the Fast Fourier Transform (FFT) algorithm to measure the TTV periodicity in planetary cycles. We find the TTV signal is of high measured frequency, falling within the recently identified exomoon corridor (Kipping 2021a). In the case of exomoons, nearly half of all measured TTVs are expected to fall within a narrow period range of 2-4 cycles; for our sample runs, we find half of TTVs between 2 and 4.67 cycles (Figure 6), in close agreement with the exomoon result (see also Teachey 2021).

3.1 TTV signal associated with Binary Planets

The result may at first be surprising since the TTVs considered in Kipping (2021a) are from small exomoons and ultimately driven by a different underlying mechanism: with exomoons, TTVs result from the gravitational tug of the moon on its host planet, but the flux dip from the moon itself is generally too small to result in a significant shift of the transit mid-time as calculated by the flux-weighted average. In the case of binary planets, both the primary planet and its satellite cause observable flux dips, resulting in a more dramatic shift of the measured transit mid-times between successive cycles. Nevertheless, the binary planet signal falls within the exomoon corridor for the same statistical reason as with exomoons: the TTV is of high frequency due to the rapid orbital period of the binary (on the scale of days) compared to the stellarcentric orbital period (on the scale of ~dozens to hundreds of days). Thus, the TTV signal will always be undersampled due to having a frequency higher than the Nyquist rate, and the signal becomes aliased. The exomoon corridor can then be thought to apply generically to any high-frequency, undersampled source of TTVs; however, these are rare among currently known astrophysical sources, for now only belonging to exomoons and binary planets.

In Appendix Fig. C.1 we include TTV, TDV, and joint plots for 9 trial systems in the range of $R_S/R_P = 0.5$ -1 and $a_{SP} = 2$ -4 for transits simulated using LUNA. We note some unusual properties of the TTV-TDV plots (third column), namely (I) they diverge significantly from the traditional elliptical shape of e.g. exomoon TTV-TDV curves (Heller et al. 2016) and (II) while symmetry about the TTV axis is maintained, there is a symmetry-breaking for the TDV axis. For the case of TTVs, symmetry is expected, as we are calculating flux-weighted transit midtimes, and thus each rise in flux during transit ingress is mirrored by a corresponding occultations during egress (the same is true for occultations which occur after/before ingress/egress). However, for duration variations, the asymmetric behavior is manifestly visible in the TDV-phase (column 2) plots, with discontinuous derivatives at each intersection of piecewise cases. As we are calculating transit durations as time of first-to-fourth contact, for asymmetric binary planets the larger planet will preferentially eclipse the star for a larger fraction of entry phases. These unique, half-symmetric TTV-TDV curves make for another observational signature in searching for potential binary planet systems.

3.2 Detectability with Kepler

Holczer et al. (2016) catalogs the timings of 2599 Kepler Objects of Interest (KOIs), of which 779 are sufficiently high-SNR to derive transit

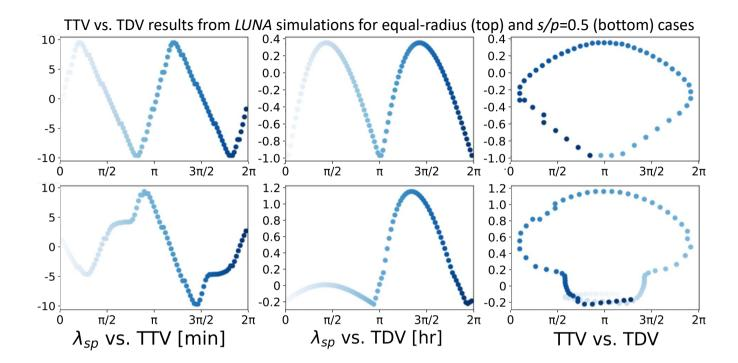


Figure 5. TTV and TDV amplitudes as functions of λ_{SP} obtained from LUNA dynamical simulations, alongside TTV-TDV curves. In the symmetric (top) case of binary Jupiters separated by twice the summed radii, we see the familiar elliptical path (Heller et al. 2016) traced out in TTV-TDV space. However, this symmetry is broken for general, asymmetric binary planet systems, as seen in the bottom panel with s/p = 0.5 and $a_{SP} = 3$.

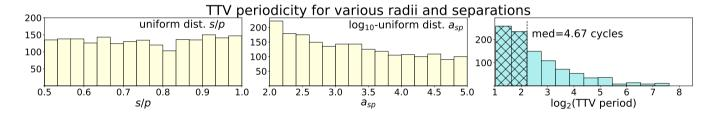


Figure 6. TTV periodicity measured by applying the Fast Fourier Transform. 2000 systems are drawn from a uniform distribution in $s/p \in [0.5, 1]$ (assuming Jupiter density for all planets), and a log-uniform distribution in $a_{sp} \in [2, 5]$, resulting in a similar distribution of TTV periodicities with half of measured periods falling between $\sim 2 - 4.7$ cycles. This hatched region represents the "exomoon corridor" (Kipping 2021a).

timing, duration, and depth. Of these, 260 show significant TTVs with long-term variations. For a rough calculation of the SNR required for a robust detection of a binary planet-induced TDV, we begin from the empirical result of Holczer et al. (2016) (see their Figure 2), a remarkably coherent inverse linear relationship between transit SNR and transit timing uncertainty:

$$\sigma_{\text{tmid}} = (100 \text{ min})/\text{SNR}$$

For a trapezoidal transit, Carter et al. (2008) used Fisher covariance analysis to derive the following analytic approximations for uncertainty on transit timing and duration as a function of SNR:

$$\sigma_{\text{tmid}} = \text{SNR}^{-1} T_{14}' \sqrt{\frac{\tau}{2T}}$$

$$\sigma_T = \text{SNR}^{-1} T_{14}' \sqrt{\frac{2\tau}{T}}$$

with T is the transit duration as measured from the planet's center entering to exiting the stellar disk and τ the average duration of ingress and egress. Although $T \neq T'_{14}$, the uncertainties are similar and thus we adopt this in what follows. Thus, combining the two equations, we expect the uncertainty on transit duration to scale as $\sigma_T = 2\sigma_{\text{tmid}} \simeq (200 \text{ min})/(\text{SNR})$.

We now turn to detectability of a typical binary planet system using this approximation. For our example cases of binary Jupiter-like planets

orbiting 0.3 AU from a Sun-like star, we see average transit durations of ~ 10 hours, with a root-mean-squared TDV amplitude of 0.943 hours (Figure 3). For a robust 10σ detection of the TDV signal, measurements satisfying $\sigma_{T'_{14}} < 0.943$ hr/10 = 5.6 min would suffice, thus yielding a required transit SNR= 36.

We filtered the results of Holczer et al. (2016) for planets with SNR> 36 and orbital period > 60 days, yielding a total of 113 candidates which could be inspected on a case-by-case basis for evidence of binary planet-like TTV and TDV behavior (these are listed in github.com/joheenc/binary-planet-transits). To our knowledge, there are no examples of hour-amplitude, short-period TDV signals at this time, but our simple estimate here demonstrates that they are in principle detectable with current facilities. A detailed effort to measure the upper limit on the occurrence rate of such binary planets is beyond the scope of this paper, but is eminently possible and a subject for future work.

4 CONCLUSION

Our work argues that binary planets should be detectable via large-amplitude TDVs. To this end, we have investigated the following:

- An analytic approximation of the transit duration of binary planets, under the assumptions of a stellarcentric orbit coplanar with the binary planet orbit. Our approximation for the transit duration is exact for impact parameter b = 0 (Equation 1), and accurate up to $b \le 0.5$ (Equation 2). In the case of binary planet orbits misaligned with the stellarcentric orbit, we expect the TDV amplitude to decrease by some inclination-dependent factor; thus our work presents an upper limit on the expected TDVs.
- A Python code for numerical computation of the transit duration as a function of orbital phase (λ_{sp}) , as well as the peak-to-peak Transit Duration Variation amplitude, at github.com/joheenc/binary-planet-transits
- Identification of 113 high-SNR KOIs (also in the above GitHub) from the Holczer et al. (2016) Kepler TTV catalog; these sources make for promising candidates for an initial inspection for the binary planet TTV/TDV behavior.
- Identification of a significant short-period TTV signal, falling in the exomoon corridor of Kipping (2021a), as well as TTV-TDV curves (Fig 5, Fig C.1) for a grid of sample systems to contribute another observational signature of binary planets.

To verify that our approximation gives valid results, we have compared against simulated transit durations and TDV amplitudes using the luna dynamical simulation code, and found that the results agree to within 10% in the region of parameter space explored. Most notably, we have found that binary gas giant transits exhibit TDVs on the scale of hours—significantly larger than other known sources, making them a promising candidate for detection via TDV. Moreover, we find that the TDVs are also accompanied by significant TTVs, and that the high-frequency TTV signal falls within the exomoon corridor. Binary planets thus join exomoons in the 2-4 cycle TTV period range, much lower than other known sources of timing variation, and thus marking a strong indicator that a system may be host to an orbiting companion around the larger-mass planet.

ACKNOWLEDGEMENTS

We thank the anonymous referee for many extremely helpful comments which improved the quality of the paper. Special thanks to donors to the Cool Worlds Lab: Mark Sloan, Methven Forbes, Douglas Daughaday, Andrew Jones, Elena West, Tristan Zajonc, Chuck Wolfred, Lasse Skov, Graeme Benson, Alex de Vaal, Mark Elliott, Stephen Lee, Zachary Danielson, Chad Souter, Marcus Gillette, Tina Jeffcoat, Jason Rockett, Scott Hannum, Tom Donkin, Andrew Schoen, Jacob Black, Ms. Reza Ramezankhani, Steven Marks, Gary Canterbury, Nicholas Gebben, Mike Hedlund, Dhruv Bansal, Jonathan Sturm, Rand Corporation, Leigh Deacon, Ryan Provost, Brynjolfur Sigurjonsson, Benjamin Paul Walford, and Nicholas De Haan.

DATA AVAILABILITY

Code and data produced during the preparation of this manuscript is available at github.com/joheenc/binary-planet-transits.

REFERENCES

Agol E., Fabrycky D., 2018, Handbook of Exoplanets. Springer, Cham. Agol E., Jansen T., Lacy B., Robinson T. D., Meadows V., 2015, ApJ, 812, 5 Akeson R. L., et al., 2013, PASP, 125, 989
Almenara J., Díaz R., Mardling R. et al., 2015, MNRAS, 453, 2644
Barnes J. W., O'Brien D. P., 2002, ApJ, 575, 1087
Barnes J., van Eyken J., Jackson B. et al., 2013, ApJ, 774, 53
Boley D., van Laerhoven C., Granados Contreras A., 2020, AJ, 159, 207
Canup R. M., Ward W. R., 2006, Nature, 441, 834
Carter J., Yee J., Eastman J. et al., 2008, ApJ, 689, 499
Chrenko O., Brož M., Nesvorný D., 2018, ApJ, 868, 145
Delrez L., et al., 2021, Nature Astronomy, 5, 775

```
Domingos R. C., Winter O. C., Yokoyama T., 2006, MNRAS, 373, 1227
Ford E., Rasio F., 2008, ApJ, 686, 621
Hamann A., Montet B. T., Fabrycky D. C., Agol E., Kruse E., 2019, AJ, 158, 133
Hamers A. S., Portegies Zwart S. F., 2018, ApJ, 869, L27
Heller R., Hippke M., Placek B. et al., 2016, A&A, 591, id.A67
Hirano T., et al., 2012, ApJ, 759, L36
Holczer T., Mazeh T., Nachmani G. et al., 2016, ApJS, 225, 9
Kipping D., 2008, MNRAS, 392, 181
Kipping D., 2011, MNRAS, 416, 689
Kipping D., 2021a, MNRAS, 500, 1851
Kipping D., 2021b, MNRAS, 507, 4120
Kipping D., 2022, Nature Astronomy, 6, 367
Lewis K., Ochiai H., Nagasawa M. et al., 2015, ApJ, 805, 27
Luger R., et al., 2017, Nature Astronomy, 1, 0129
Masuda K., 2014, ApJ, 783, 53
Mills S., Fabrycky D., Migaszewski C. et al., 2017, AJ, 153, 45
Moraes R. A., Vieira Neto E., 2020, MNRAS, 495, 3763
Nesvorný D., Kipping D., Terrell D. et al., 2013, ApJ, 777, 3
Ochiai H., Nagasawa M., Ida S., 2014, ApJ, 790, 92
Orosz J., Welsh W., Carter J. et al., 2012, Science, 337, 1511
Podsiadlowski P., Rappaport S., Fregeau J. et al., 2010, arXiv:1007.1418
Quarles B., Eggl S., Rosario-Franco M., Li G., 2021, AJ, 162, 58
Ragozzine D., Holman M. J., 2010, arXiv e-prints, p. arXiv:1006.3727
Rasio F., Ford E., 1996, Sci, 274, 954
Rosario-Franco M., Quarles B., Musielak Z. E., Cuntz M., 2020, AJ, 159, 260
Sartoretti P., Schneider J., 1999, A&AS, 134, 553
Seager S., Mallén-Ornelas G., 2003, ApJ, 585, 1038
Spalding C., Batygin K., Adams F. C., 2016, ApJ, 817, 18
Stern S. A., Levison H. F., 2002, Highlights of Astronomy, 12, 205
Szabó G., Pál A., Derekas A. et al., 2012, MNRAS: Letters, 421, L122
Teachey A., 2021, MNRAS, 506, 2104
Vanderburg A., Rodriguez J. E., 2021, ApJ, 922, L2
Vanderburg A., Rappaport S. A., Mayo A. W., 2018, AJ, 156, 184
Winn J., 2010, EXOPLANETS, University of Arizona Press
```

APPENDIX A: DERIVATION OF TRANSIT DURATION

We work with dimensionless distances given in units of R_* (see Tab 1 for an index of variables) and make the following assumptions:

- 2-d motion over the course of a transit (i.e. constant barycenter velocity).
- The binary and stellarcentric orbits are both circular (we relax the latter assumption following the method adopted in Winn 2010).
- The binary orbit is coplanar with the stellarcentric orbit. We adopt this assumption for the sake of simplicity, as writing down an expression for variable binary-stellarcentric obliquity is a more difficult problem, and the coplanar case considered in our paper is a first step towards a more complete treatement of binary planet TDVs. This is not to say that there cannot be binary planets with their orbital plane misoriented with respect to the stellarcentric orbit; we expect such systems to have their TDV amplitudes scaled down by some inclination-dependent factor, but the determination of this factor is beyond the scope of this work. Thus, the TDVs discussed in our paper (e.g. in Fig. 4) are really upper limits on the TDV amplitude.

Let the moment at which the binary begins its transit (ingress) be t_i and the moment at which the transit ends (egress) be t_e . There are four transit cases, defined in Sec. 2, corresponding to the planet or satellite leading ingress and the planet or satellite trailing egress. We can approximate the binary planets as one larger "planet" with a center coincident with the binary barycenter and a radius $R_{bin}(t)$ equal to the maximum radial extent of the two planets. This definition means the larger "planet" has a variable radius, equal at t_i to:

$$R_{\text{bin}}(t_i) = \begin{cases} \widetilde{a}_p \sin(\lambda_{sp}) + p & \text{cases I, II} \\ -\widetilde{a}_s \sin(\lambda_{sp}) + s & \text{cases III, IV} \end{cases}$$

where λ_{sp} is defined as the orbital phase of the binary at the moment of ingress (limiting cases of $\lambda_{sp} = 0$, $\pi/2$, π , and $3\pi/2$ are defined in Sec. 2); and \widetilde{a}_p and \widetilde{a}_s are the separations of the planet (radius p) and satellite (radius s) from the binary barycenter.

Now, we can write $R_{bin}(t_e)$ at egress in terms of the transit duration T'_{14} :

$$R_{\text{bin}}(t_e) = \begin{cases} -\widetilde{a}_P \sin\left(\lambda_{sp} + 2\pi \frac{\text{mod}(T'_{14}, P_s)}{P_s}\right) + p & \text{cases I, III} \\ \widetilde{a}_s \sin\left(\lambda_{sp} + 2\pi \frac{\text{mod}(T'_{14}, P_s)}{P_s}\right) + s & \text{cases II, IV} \end{cases}$$

Note that in all cases within the physical parameter space, T'_{14} is shorter than P_s , so $\operatorname{mod}(T'_{14}, P_s)$ will henceforth be written simply as T'_{14} .

We are now interested in calculating l_1 and l_2 , the horizontal lengths spanned by the star and large "planet" at times t_i and t_e , respectively (Fig. 2). These will be:

$$l_1 = \sqrt{(1 + R_{\text{bin}}(t_i))^2 - b^2}$$

$$l_2 = \sqrt{(1 + R_{\text{bin}}(t_e))^2 - b^2}$$

Then we can write:

$$\sin(\alpha_1) = \frac{l_1}{\tilde{a}}$$
; $\sin(\alpha_2) = \frac{l_2}{\tilde{a}}$

where α_1 is the angle subtended by the barycenter of the binary from ingress to transit midpoint, α_2 is the same angle subtended from transit midpoint to egress, and \tilde{a} is the semimajor axis of the binary system around the star. Then we can write the transit duration:

$$T_{14}' = P \frac{\alpha_1 + \alpha_2}{2\pi}$$

where P is the orbital period of the binary barycenter around the star. Thus, we can write down a piecewise equation for T'_{14} :

$$T'_{14} = \begin{cases} \frac{P}{2\pi} \left[\sin^{-1} \left(\frac{\sqrt{(1+\widetilde{a}_{p}\sin(\lambda_{sp})+p)^{2}-b^{2}}}{\widetilde{a}} \right) + \sin^{-1} \left(\frac{\sqrt{\left(1-\widetilde{a}_{p}\sin(\lambda_{sp}+2\pi\frac{T'_{14}}{P_{s}}\right)+p}\right)^{2}-b^{2}}}{\widetilde{a}} \right) \right] - t_{\text{cor},i} - t_{\text{cor},e} \quad \text{case I} \end{cases}$$

$$T'_{14} = \begin{cases} \frac{P}{2\pi} \left[\sin^{-1} \left(\frac{\sqrt{(1+\widetilde{a}_{p}\sin(\lambda_{sp})+p)^{2}-b^{2}}}{\widetilde{a}} \right) + \sin^{-1} \left(\frac{\sqrt{\left(1+\widetilde{a}_{s}\sin(\lambda_{sp}+2\pi\frac{T'_{14}}{P_{s}}\right)+s}\right)^{2}-b^{2}}}{\widetilde{a}} \right) \right] - t_{\text{cor},i} - t_{\text{cor},e} \quad \text{case II} \end{cases}$$

$$\frac{P}{2\pi} \left[\sin^{-1} \left(\frac{\sqrt{(1-\widetilde{a}_{s}\sin(\lambda_{sp})+s)^{2}-b^{2}}}{\widetilde{a}} \right) + \sin^{-1} \left(\frac{\sqrt{\left(1-\widetilde{a}_{p}\sin(\lambda_{sp}+2\pi\frac{T'_{14}}{P_{s}}\right)+p}\right)^{2}-b^{2}}}{\widetilde{a}} \right) \right] - t_{\text{cor},i} - t_{\text{cor},e} \quad \text{case III} \end{cases}$$

$$\frac{P}{2\pi} \left[\sin^{-1} \left(\frac{\sqrt{(1-\widetilde{a}_{s}\sin(\lambda_{sp})+s)^{2}-b^{2}}}{\widetilde{a}} \right) + \sin^{-1} \left(\frac{\sqrt{\left(1+\widetilde{a}_{s}\sin(\lambda_{sp}+2\pi\frac{T'_{14}}{P_{s}}\right)+s}\right)^{2}-b^{2}}}{\widetilde{a}} \right) \right] - t_{\text{cor},i} - t_{\text{cor},e} \quad \text{case IV} \end{cases}$$

where the $t_{\text{cor},e}$ are small terms accounting for the overestimation effect of our large "planet" approximation at nonzero impact parameters (derived in Appendix B below). Noting that α_1 , α_2 will be small ($T'_{14} \ll P$), we can Taylor approximate $\sin^{-1}(\frac{l_1}{\bar{a}}) + \sin^{-1}(\frac{l_2}{\bar{a}}) \approx \frac{l_1 + l_2}{\bar{a}}$ to first order and combine with the impact parameter correction terms derived in Appendix B to arrive at Eq. 2. Further assuming b = 0 gives Eq. 1. Unfortunately, this is a transcendental equation for T'_{14} which is difficult to approximate analytically. We thus defer to numerical codes for calculations involving these equations.

APPENDIX B: DERIVATION OF IMPACT PARAMETER CORRECTION TERMS

Our approximation of the binary planets as one large "planet" will overpredict transit durations for any nonzero impact parameter by erroneously assuming an earlier-than-physical time of first contact/ingress and later-than-physical time of last contact/egress. Here we derive a simple correction term to improve accuracy for small nonzero values of b.

First consider the transit ingress case. The leading planet travels some small distance during the elapsed time between t_i , the time of first contact of the large "planet", and the actual beginning of the transit, the time of first contact of the leading body (the planet in cases I and II, the satellite in cases III and IV). Taking the phase λ_{sp} to be approximately constant during this motion, we can solve for the elapsed time using v_{bary} along with the distance between true ingress and approximate ingress:

$$t_{\text{cor,i}} = \begin{cases} \frac{-\sqrt{(1+p)^2 - b^2} - \left(-\sqrt{(1+R_{\text{bin}}(t_i))^2 - b^2} + \tilde{a}_p \sin(\lambda_{sp})\right)}{\nu_{\text{bary}}} & \text{cases I, II} \\ \frac{-\sqrt{(1+s)^2 - b^2} - \left(-\sqrt{(1+R_{\text{bin}}(t_i))^2 - b^2} - \tilde{a}_s \sin(\lambda_{sp})\right)}{\nu_{\text{bary}}} & \text{cases III, IV} \end{cases}$$

For an illustrative reference, see Fig. B.1. A similar treatment of the end-of-transit case gives:

$$t_{\text{COT,e}} = \begin{cases} \frac{\sqrt{(1 + R_{\text{bin}}(t_e))^2 - b^2} + \widetilde{\alpha}_P \sin\left(\lambda_{s_P} + 2\pi \frac{T_{14}'}{P_S}\right) - \sqrt{(1 + p)^2 - b^2}}{\nu_{\text{bary}}} & \text{cases I, III} \\ \frac{\sqrt{(1 + R_{\text{bin}}(t_e))^2 - b^2} - \widetilde{\alpha}_s \sin\left(\lambda_{s_P} + 2\pi \frac{T_{14}'}{P_S}\right) - \sqrt{(1 + s)^2 - b^2}}{\nu_{\text{bary}}} & \text{cases II, IV} \end{cases}$$

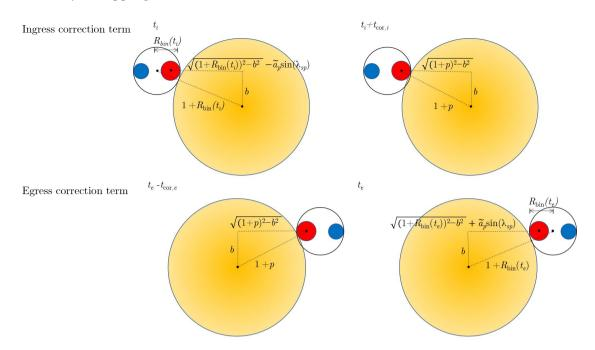


Figure B.1. Guiding figure for the impact parameter correction terms derived in Appendix b. **Top:** the top-left panel shows the binary planet as the larger "planet" is at ingress. Shortly after, the top-right panel shows the binary as the actual (red) planet is at ingress, i.e. the true first contact of the transit. The time between these two events is derived by assuming a constant orbital velocity and binary phase λ_{SP} . **Bottom:** a similar argument for egress.

Then, under the approximation of circular orbits, we can make the substitution of

$$v_{\rm bary} = \frac{2\pi \tilde{a}}{P}$$

The full approximation for small b is then given by subtracting the appropriate $t_{\text{cor},i}$ amd $t_{\text{cor},e}$ from the corresponding T'_{14} in Eq. A.1, Taylor approximated to $\sin^{-1}(\frac{l_1}{\bar{d}}) + \sin^{-1}(\frac{l_2}{\bar{d}}) \approx \frac{l_1 + l_2}{\bar{d}}$, which leads to further cancellation of several terms, ultimately resulting in Eq. 2.

APPENDIX C: TTV-TDV BEHAVIOR FOR SAMPLE BINARY PLANET SYSTEMS

As discussed in Sec. 3.1, there is a significant short-period TTV signal associated with binary planet transits. In addition to the sample systems considered in Fig. 5, we compute the TTV-TDV behavior for a wider range of systems and show them in Fig. C.1 below. This exotic TTV-TDV behavior provides another observational feature to distinguish binary planets compared to low-mass planet companions.

This paper has been typeset from a TEX/LATEX file prepared by the author.

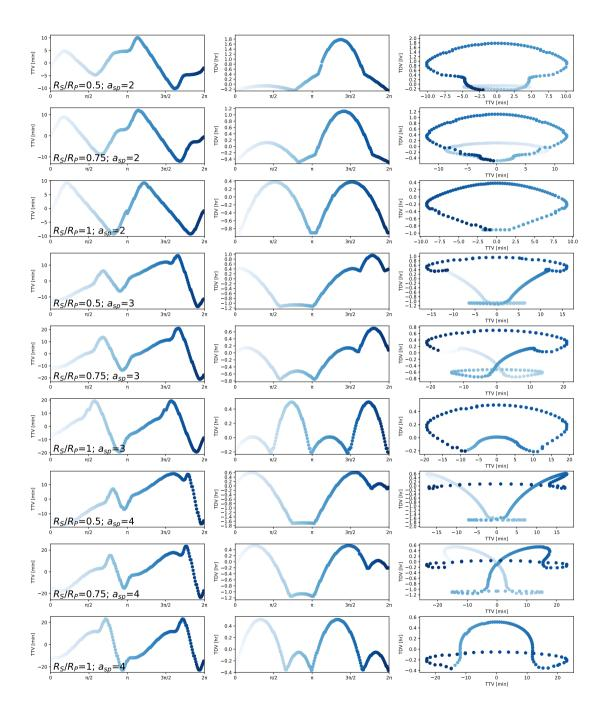


Figure C.1. TTV, TDV, and joint plots for 9 sample binary planet systems across various values of s, p, and a_{sp} (assuming Jupiter density for all planets). Opacity increases with $\lambda_{sp} \in [0, 2\pi)$.