# POPULATIONS OF THE KREUTZ SUNGRAZER SYSTEM IN A SOHO DATABASE

# ZDENEK SEKANINA

Jet Propulsion Laboratory, California Institute of Technology, 4800 Oak Grove Drive, Pasadena, CA 91109, U.S.A. Version December 27, 2022

### ABSTRACT

Discovery of nine populations in a set of 193 select SOHO Kreutz sungrazers (Sekanina 2021) is confirmed for the first time via a histogram of the *true* longitudes of the ascending node, constructed for a revised set of 220 select sungrazers imaged exclusively by the SOHO's C2 coronagraph. Marsden's orbits are approximately corrected for effects of the out-of-plane nongravitational force. Population I displays two peaks in the histogram, one presumably belonging to a side branch alike to Population Pe, but with no related naked-eye sungrazer known. Swarms/clusters of objects are commonplace, providing evidence on cascading fragmentation proceeding throughout the orbit. Augmentation to all C2-only SOHO Kreutz comets, aimed at removing deliberate bias against Populations I and Pe, reduces the appearance of Populations Ia and Pre-I to bulges along the slopes of the histogram because of the swollen wings of Populations I and Pe, respectively. Populations II through IV change very little or not at all. The high Population I-to-II abundance ratio, of 14:1, may be a product of temporal limitations in fragment release. A drop in the number of fragments toward the ends of the nodal-longitude distribution, especially from Population II to IV, is in line with the contact-binary model.

Subject headings: comets general: SOHO sungrazers; comets individual: X/1106 C1, C/1843 D1, C/1882 R1, C/196 R1, C/1965 S1, C/1970 K1, C/2011 W3; methods: data analysis

### 1. INTRODUCTION

More than 4500 comets had been discovered by the end of October 2022 in the images taken by the C2 and C3 LASCO coronagraphs on board the Solar and Heliospheric Observatory (SOHO), of which an estimated 85 percent are members of the Kreutz sungrazer system. With a little over 200 comets typically reported per year (e.g., Battams & Knight 2017), the corresponding average discovery rate of the Kreutz sungrazers by SOHO is almost exactly one per two days, even though strongly season dependent.

It has long been known that orbitally the Kreutz system is extremely complex (e.g., Kreutz 1901, Marsden 2005). Marsden (1967) and others remarked on two major subgroups, one represented by the Great March Comet of 1843 (C/1843 D1), the other by the Great September Comet of 1882 (C/1882 R1) and comet Ikeya-Seki (C/1965 S1). The subgroups' orbits differ in both the perihelion distance and angular elements, the largest disparity of nearly 20° in the longitude of the ascending node. Three years after Marsden's paper was published, this classification was defied by comet White-Ortiz-Bolelli (C/1970 K1), necessitating the introduction of a third subgroup (Marsden 1989, 1990). The extended model held until 2011, when the orbit of a new sungrazing comet Lovejoy (C/2011 W3) made it indispensable to add a fourth population (to use the term I prefer to subgroup), as argued for example by Sekanina & Chodas (2012). A novel method, recently used to examine Marsden's orbits for 193 select objects, a subset of 1565 SOHO Kreutz sungrazers from 1996–2010, revealed a total of nine populations (Sekanina 2021: referred to hereafter as Paper 1). The present study displays the populations in a different manner for the first time, augmenting their distribution by employing a greatly expanded dataset.

Electronic address: Zdenek.Sekanina@jpl.nasa.gov.

# 2. NEW PORTRAYAL OF THE SOHO KREUTZ POPULATIONS

All bright, naked-eye Kreutz sungrazers share a common line of apsides. On this condition it was alarming to see Marsden's orbits of the SOHO Kreutz sungrazers to exhibit a strong dependence of the latitude of perihelion on the longitude of the ascending node, by up to  $\sim\!25^\circ$  over a nodal-longitude range of nearly 90°. This anomaly was shown by Sekanina & Kracht (2015) to be a product of the neglected effects of the out-of-plane component of the sublimation-driven nongravitational force.

Forcing the standard orientation of the line of apsides effectively circumvents the need to compute the magnitude of the acceleration, replacing a nominal value of the longitude of the ascending node,  $\Omega$ , in Marsden's orbit with its true value,  $\widehat{\Omega}$ . The difference between the nominal and true nodal longitudes,  $|\Omega - \widehat{\Omega}|$ , was shown by Sekanina & Kracht (2015) to be a crude proxy for the parameter of the out-of-plane nongravitational effect to which a given SOHO sungrazer was subjected: the greater the difference, the higher the parameter's value.

In a plot of the set of 193 select SOHO Kreutz objects, whose orbits were determined exclusively from the astrometric positions of the C2 coronagraphic images, the nominal latitude of perihelion,  $B_{\pi}$ , was shown in Paper 1 to satisfy with high accuracy a linear relationship with the nominal longitude of the ascending node,  $\Omega$ ,

$$B_{\pi} = \widehat{B}_{\pi} + b\left(\Omega - \widehat{\Omega}\right),\tag{1}$$

where  $\widehat{B}_{\pi}$  is the standard latitude of perihelion of the naked-eye Kreutz sungrazers, b is a dimensionless slope coefficient, b = 0.28, and

$$B_{\pi} = \arcsin(\sin \omega \sin i). \tag{2}$$

The nominal latitude of perihelion is here expressed as a function of the nominal argument of perihelion,  $\omega$ , and

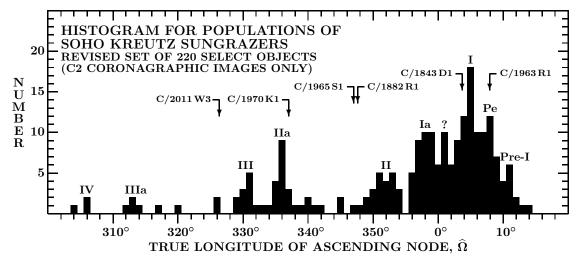


Figure 1. Histogram of the true longitudes of the ascending node for the revised set of 220 select SOHO Kreutz sungrazers, whose orbits were derived exclusively from the C2 coronagraphic images. The nine populations are marked. Population Pe is considered a side branch of Population I. Also depicted are the nodal longitudes of six associated naked-eye sungrazers. With the exception of Populations Pe and IIa the peaks of the related SOHO sungrazer swarms or clusters appear to be shifted by a few degrees toward the larger longitudes. An additional, previously undetected cluster has a peak at the nodal longitude of 1°, labeled by a question mark and probably another side branch of Population I with no known associated naked-eye object.

nominal inclination, i. The true longitude of the ascending node of a k-th SOHO object is then given by an expression

$$\widehat{\Omega}_k = \Omega_k + \frac{1}{b} \left[ \widehat{B}_{\pi} - (B_{\pi})_k \right]. \tag{3}$$

The nine populations of the SOHO sungrazers were detected in Paper 1 as sets of data points distributed along nine parallel lines in the plot of the nominal latitude of perihelion against the nominal nodal longitude,  $B_{\pi} = B_{\pi}(\Omega)$ , shifted relative to each other in the ordinate. On each such line, the abscissa of the point at which the nominal and true nodal longitudes coincide marks the averaged true value of the nodal longitude  $\langle \hat{\Omega} \rangle$  of the population, which is given by

$$\langle \widehat{\Omega} \rangle = \frac{1}{\nu} \sum_{k=1}^{\nu} \widehat{\Omega}_k, \tag{4}$$

where  $\nu$  is the number of the sungrazers in the population

In the mentioned plot the range of the population's nominal nodal longitudes (i.e., the scatter along the line) is — as already briefly noted — a measure of the overall span of the out-of-plane nongravitational accelerations that the plotted sungrazers were subjected to, whereas the minor scatter of the points in the ordinate (i.e., the scatter across the line) provides information on the effects of progressive fragmentation of the SOHO sungrazers. A tendency of two neighboring populations to overlap suggests that the overall range of fragmentation scatter in the true longitude of the ascending node is comparable to the size of the gap between the nodal longitudes of the populations.

As determined in Paper 1, in the order of decreasing true nodal longitude the detected populations were Pre-I, Pe, I, Ia, II, IIa (with a sub-population IIa\*), III, IIIa, and IV. Population Pe, associated with comet Pereyra (C/1963 R1), is considered a side branch of Population I.

The set of the 193 select SOHO Kreutz sungrazers, which was assembled in Paper 1 and tabulated in a recent summary paper (Sekanina 2022; referred to hereafter as Paper 2), was markedly biased against Populations I, Pe, and Pre-I, because included were only the sungrazers, for which Marsden's gravitational orbits were based on at least 12 astrometric observations. Less strongly biased was Population Ia, for which the minimum required number of astrometric observations was 10. Other populations had the lower limit of only five observations.

By performing the operation (3) it is possible to portray the populations in a manner very different from the parallel straight lines, because any SOHO sungrazer is now described not by two quantities —  $\Omega$  and  $B_{\pi}$  — but by a single quantity, the true nodal longitude  $\widehat{\Omega}$ . The obvious aim is to examine the distribution of the true nodal longitudes by generating their *histogram*.

Re-inspection of Marsden's catalogue of 1500+ gravitational orbits for the SOHO Kreutz sungrazers showed the need to revise the set of the 193 comets imaged exclusively by the C2 coronagraph on board the SOHO spacecraft. As a result, a new set of 220 select objects, displayed in Figure 1, was obtained by removing a few entries (whose astrometry turned out to be contaminated by imaging with the C3 coronagraph) from the existing set and adding 30 entries that previously were missed. Several entries needed to be reclassified, but they had of course no effect on the distribution of the longitudes of the ascending node. The deliberate bias against Populations I and Pe, introduced in the original set to mitigate the dominant influence of Population I (and its side branch, Population Pe), was preserved by allowing to include only the members whose orbits were computed from at least 12 C2 astrometric positions. The bias was slightly reduced for Population Pre-I, which now included members with the orbits based on at least 11 positions. The lower limits for the other populations were not changed: 10 positions for Population Ia and five for Populations II through IV.

	Range of nodal longitudes $\widehat{\Omega}$	Width	$N_{ m obs}$	Node of related naked-eye member
Pre-I	9°.5–14°.5	5°	14	
Pe	$6^{\circ}.5 - 9^{\circ}.5$	$3^{\circ}$	29	7°.94 (C/1963 R1)
I	$359^{\circ}.5-6^{\circ}.5$	$7^{\circ}$	71	3°.69 (C/1843 D1)
Ia	$354^{\circ}.5 - 359^{\circ}.5$	$5^{\circ}$	34	
II	$343^{\circ}.5 - 354^{\circ}.5$	11°	26	347°.66 (C/1882 R1)
IIa	$332^{\circ}.5 - 343^{\circ}.5$	11°	24	337°.01 (C/1970 K1)
III	$324^{\circ}.5 - 332^{\circ}.5$	8°	13	326°.37 (C/2011 W3)
IIIa	${\sim}310^{\circ}{-}{\sim}320^{\circ}$	$\sim \! 10^{\circ}$	6	
IV	${\sim}300^{\circ}{-}{\sim}319^{\circ}$	$\sim \! 10^{\circ}$	3	

Although the line of apsides is considered to be fixed, it actually differs slightly from population to population. Although neglecting this effect influences the true nodal longitudes by only a small fraction of  $1^{\circ}$ , I did take it into account by using a standard latitude of perihelion equaling  $+35^{\circ}.29$  for Population I and  $+35^{\circ}.26$  for Population Ia. For Populations II through IV I adopted a value of  $+35^{\circ}.23$  and for Populations Pe and Pre-I a value of  $+35^{\circ}.33$  (all for Equinox J2000).

With an adopted step of 1°, the histogram for the set of the 220 select SOHO Kreutz sungrazers in Figure 1 largely confirms the introduction in Paper 1 of nine detected populations. There are however two caveats. One, an additional peak, at a nodal longitude of 1°, is located between the peaks of Populations I and Ia. This is probably another side branch of Population I, with an associated brilliant, naked-eye sungrazer still awaiting discovery. And two, except for Populations Pe and IIa, the peaks of the SOHO sungrazer clusters appear to be moved by a few degrees toward the greater true longitudes of the ascending node than are the nodal longitudes of the related bright Kreutz sungrazers. The respective shifts are  $\sim$ 1° for Population I,  $\sim$ 3° to  $\sim$ 5° for Population II, and  $\sim$ 4° for Population III.

Keeping the caveats in mind, I note that in general no gaps are evident between the neighboring populations (except when the number of members is low). This is not surprising, as overlaps can be due to two obvious, though very different, causes of data scatter. One is dynamical in nature: given that all SOHO sungrazers are fragments, and a significant fraction presumably high-generation fragments, the scatter is a cumulative product of the orbital perturbations associated with multiple breakup events. The other cause is due to errors in measuring and reducing the astrometric positions, which are responsible for low accuracy of Marsden's orbital elements.

The overlaps of populations notwithstanding, it is useful to estimate a range of the (true) longitudes of the ascending node over which each population dominates. The other two angular elements are determined by the nodal longitude and the fixed position of the line of apsides. The perihelion distance and the perihelion time are besides the nodal longitude the only other independent elements of the parabolic orbits.

Table 1 presents the range of the longitudes of the ascending node that I adopted for each of the nine populations, the wings of some extending across the postulated limits of the assigned spans as noted above. If a naked-eye sungrazer is related to the population in that its nodal longitude is in the same interval, it is, with its osculating value of the longitude, presented in column 5; if more such objects are known, the intrinsically brightest one is listed. The limits of Populations IIIa and IV are poorly defined because of extremely low numbers of members, as seen from Figure 1.

The feature to the immediate left of the main peak of Population I in Figure 1 is, unlike in the case of Pe, not classified as a separate population, primarily because no naked-eve sungrazer with a nodal longitude near 1° is known. On the other hand, it is appropriate to again emphasize the bias: the memberships of Populations I and Pe — and to a lesser degree, Populations Pre-I and Ia are in Figure 1 underestimated in comparison with the memberships of Populations II through IV. This underscores the enormity of the difference between the total number of fragments in the SOHO Populations I and II. The major deficit of minor members in Population II is either related to dramatic differences in the fragmentation properties of the two populations or there is a severe selection effect. I will return to this issue in Section 5 of this paper.

The adoption of a specific range of the nodal longitudes for each population provided the basis for revising its membership in the set of select SOHO sungrazers. Together with the Kreutz sungrazers added to, or removed from, the original set of 193 select objects in the course of re-inspection of Marsden's catalogue of the SOHO comets, several objects had to be reclassified in order to fit the correct populations in Table 1. The 41 cases of additions, eliminations, and reclassifications are summarized in Table 2. The search technique employed in the process of re-inspection as well as the encountered pitfalls are described in Section 4. Here I only remark that for dates before mid-March 2005 only a prohibitively time-consuming method would in every single case reliably discriminate between the objects imaged exclusively with the C2 coronagraph, which were of interest to this investigation, and the objects imaged either exclusively with the C3 coronagraph or with both coronagraphs.

# 3. PAIRS AND CLUSTERS OF SOHO KREUTZ SUNGRAZERS AS FRAGMENTS

Marsden (1989) commented on two pairs of Kreutz sungrazes detected by a coronagraph on board the Solar Maximum Mission (SMM) that approached perihelion in close succession, less than two weeks apart. The coronagraphs on board SOHO have routinely been detecting pairs and less often clusters of Kreutz sungrazers on timescales as short as a fraction of a day. These objects were proposed to be the outcome of a sequence of events of nontidal cascading fragmentation, which — following a tidal breakup at perihelion — have continued along the outbound leg of the orbit to and, presumably, past aphelion (Sekanina 2000).

It turns out that the nearly-simultaneous arrival of the SOHO sungrazers in pairs and/or clusters is not the only signature of their strongly nonuniform orbital distribution. As an example, Table 3 lists eight SOHO sungrazers

Table 2
List of Select SOHO Kreutz Sungrazers Added, Removed, or Reclassified for the Revised Set of 220 Objects

	Populat	ion memb	ership	
Object	Paper 2	revised	$N_{ m obs}$	Action
C/1997 K7		II	6	added
C/1999 V5		II	6	added
C/1999 Y3	Pe	I	14	reclass.
C/2000 F3		IIIa	5	added
C/2000  M6		I	14	added
C/2000 M8	Pe		21	removed
C/2001 M2	Pe	I	38	reclass.
C/2001 V1		II	6	added
C/2001 V2		Pre-I	12	added
C/2002 H6		Pre-I	11	added
C/2002 X13		II	7	added
C/2003 L3		Pre-I	11	added
C/2003 X5	Pe	I	12	reclass.
C/2004 H9		II	7	added
C/2004 H10		II	7	added
C/2004 J11		Pre-I	11	added
C/2004 M1		Pe	37	added
C/2004 X11		Ia	10	added
C/2005 E9		II	5	added
C/2005 G4		II	7	added
C/2005 L10	Ia	II	18	reclass.
C/2006 J1		II	8	added
C/2006 L5	Ia	II	17	reclass.
C/2006 X3		Pe	13	added
C/2006 X8	Ia	II	10	reclass.
C/2006 Y12		Pre-I	11	added
C/2006 Y17	Pe	I	17	reclass.
C/2007 H4		II	6	added
C/2007 L4	I	Ia	13	reclass.
C/2007 L5		II	11	added
C/2007 T14	IIa		11	removed
C/2007 W4	Pe		15	removed
C/2007 W8		II	9	added
C/2008 Y9		II	10	added
C/2009 H5		III	6	added
C/2009 K10		Ia	11	added
C/2009 U8		IIa*	5	added
C/2009 X6		Pe	13	added
C/2009 X17		I	12	added
C/2010 H12		III	7	added
C/2010  J6		II	7	added

from the set plotted in Figure 1, whose true longitudes of the ascending node equaled almost exactly 4°.5 and were thus very close to both the main peak of Population I and the nodal line of the spectacular 1843 sungrazer. For each of the eight sungrazers I tabulate the difference between the nominal and true nodal longitudes,

$$\partial\Omega = \Omega - \widehat{\Omega},\tag{5}$$

which shows that the overall true-longitude range of 0°.2 is equivalent to an overall range of nominal longitudes of nearly 22°! As noted in Section 2,  $\partial\Omega$  is an approximate measure of the cumulative effect of the sublimation-driven nongravitational acceleration in the direction normal to the orbital plane. A set of n objects is characterized by an averaged quadratic difference  $\langle\partial\Omega\rangle$  given

by

$$\langle \partial \Omega \rangle = \sqrt{\frac{1}{n} \sum_{k=1}^{n} (\partial \Omega_k)^2}.$$
 (6)

For the eight sungrazers in Table 3 I find  $\langle \partial \Omega \rangle = 6^{\circ}.72$ . Judging from an approximate correlation between the nongravitational parameter in the out-of-plane direction,  $A_3$ , and the magnitude of the effect in the nodal longitude in Table 4 of Sekanina & Kracht (2015), this value of  $\langle \partial \Omega \rangle$  implies an approximate average of  $\langle A_3 \rangle \simeq 10^{-5} \,\text{AU day}^{-2}$ , about three orders of magnitude higher than is expected for the radial component of the nongravitational acceleration exerted on a cometary nucleus a kilometer or so across and  $\sim 30$  times higher than the long-period comet C/1998 P1 with an anomalously large nongravitational effect (Marsden & Williams 2008).

The remaining columns of Table 3 list the nominal perihelion distance, q, and perihelion time,  $t_{\pi}$ ; the overall time span is a few weeks short of 12 years. The nominal perihelion distance cannot readily be converted into a true perihelion distance; the only general conclusion from the extensive computations by Sekanina & Kracht (2015) on a few SOHO Kreutz sungrazers is that the true perihelion distances have a tendency to be lower than the nominal values. The perihelion time is largely immune to the nongravitational forces because they are limited to small heliocentric distances at which the process of fragmentation is, if in progress at all, in its early stage and the fragments' dimensions are too large to be subjected to substantial sublimation-driven effects.

Table 3 demonstrates that a coincidence of true longitudes of the ascending node is another property of SOHO Kreutz sungrazers that corroborates the argument on their highly nonuniform orbital distribution. Among the tabulated objects is a pair arriving almost simultaneously, within 8 hr of one another, and a third object less than 3 weeks earlier, reminiscent of Marsden's example of the SMM sungrazers.

While all or nearly all of the eight objects in Table 3 are obviously rather closely related to one another, it is not possible to pinpoint the sequence of fragmentation events responsible for their birth. However, some insight is gained by comparing the *averaged* scatter among the eight objects in the orbital elements. Let the true lon-

Object	True nodal longitude, $\widehat{\Omega}$	Nodal difference, $\partial\Omega$	Nominal perihelion distance, $q(R_{\odot})$	Perihelion time, $t_{\pi}$ (TT)
C/1998 L5 C/1999 K14 C/2005 L14 C/2007 K15 C/2007 L8 C/2007 L9 C/2008 K5 C/2010 J16	4°56 4.51 4.44 4.47 4.54 4.40 4.60 4.45	$-7^{\circ}.46$ $+4.57$ $+3.26$ $+9.84$ $+4.02$ $+4.22$ $-1.04$ $-11.91$	1.18 1.38 1.14 1.81 1.53 1.55 1.51	1998 June 5.87 1999 May 28.46 2005 June 13.05 2007 May 22.75 2007 June 11.25 2007 June 11.57 2008 May 24.10 2010 May 16.38

				Perturbation	of orbital eleme	ent by separati	on velocity						
At time of	fragmentation	ascendi	ng node	perihelion d	istance $(R_{\odot})$	tiı	time to next perihelion (days)						
Distance	Time to next	nor	mal	trans	verse	rad	lial	trans	verse				
from Sun (AU)	$\begin{array}{c} \text{perihelion} \\ \text{(yr)} \end{array}$	$+1 \text{ m s}^{-1}$	$-1 \text{ m s}^{-1}$	$+1 \text{ m s}^{-1}$	$-1 \text{ m s}^{-1}$	$+1 \text{ m s}^{-1}$	$-1 \text{ m s}^{-1}$	$+1 \text{ m s}^{-1}$	$-1 \text{ m s}^{-1}$				
0.5	899.97	-0°.01	+0°.01	0.000	0.000	+6199	-6009	+651	-648				
1	899.92	-0.03	+0.03	+0.001	-0.001	+4370	-4275	+325	-324				
2	899.79	-0.06	+0.06	+0.002	-0.002	+3076	-3028	+163	-162				
3	899.61	-0.09	+0.09	+0.002	-0.002	+2502	-2471	+108	-108				
5	899.15	-0.15	+0.15	+0.004	-0.004	+1925	-1907	+65.0	-64.9				
10	897.58	-0.31	+0.31	+0.008	-0.008	+1341	-1332	+32.5	-32.4				
20	893.04	-0.62	+0.62	+0.015	-0.015	+920	-916	+16.3	-16.2				
50	870.90	-1.54	+1.55	+0.038	-0.038	+527	-526	+6.50	-6.40				
100	807.21	-3.07	+3.11	+0.077	-0.075	+302	-301	+3.15	-6.05				
160	659.75	-4.90	+4.99	+0.125	-0.119	+153	-152	+1.66	-1.58				
186.4	450.00	-5.69	+5.81	+0.146	-0.138	+67.6	-67.6	+0.90	-0.85				
160	240.25	-4.90	+4.99	+0.125	-0.119	+23.7	-23.7	+0.42	-0.40				
100	92.79	-3.08	+3.11	+0.077	-0.075	+5.82	-5.81	+0.15	-0.15				
50	29.10	-1.55	+1.56	+0.038	-0.038	+1.16	-1.16	+0.05	-0.05				
20	6.96	-0.62	+0.62	+0.015	-0.015	+0.17	-0.17	+0.01	-0.01				
10	2.42	-0.31	+0.31	+0.008	-0.008	+0.04	-0.04	0.00	0.00				
5	0.85	-0.16	+0.16	+0.004	-0.004	+0.01	-0.01	0.00	0.00				

gitude of the ascending node of a k-th tabulated sungrazer be  $\widehat{\Omega}_k$ , its nominal perihelion distance  $q_k$ , and its perihelion time  $(t_{\pi})_k$ ; the averaged quadratic differences between any two among the n objects are

$$\langle \Delta \widehat{\Omega} \rangle = \sqrt{\frac{2}{n(n-1)} \sum_{(i \neq j)} \left( \widehat{\Omega}_j - \widehat{\Omega}_i \right)^2},$$

$$\langle \Delta q \rangle = \sqrt{\frac{2}{n(n-1)} \sum_{(i \neq j)} \left( q_j - q_i \right)^2},$$

$$\langle \Delta t_\pi \rangle = \sqrt{\frac{2}{n(n-1)} \sum_{(i \neq j)} \left[ (t_\pi)_j - (t_\pi)_i \right]^2}.$$
(7)

Applying (7) to the eight objects in Table 3, I get

$$\langle \Delta \widehat{\Omega} \rangle = 0^{\circ}.096,$$
  
 $\langle \Delta q \rangle = 0.31 \, R_{\odot},$   
 $\langle \Delta t_{\pi} \rangle = 2229 \, \text{days}.$  (8)

In order to find out what do these numbers mean in terms of "effective" orbital locations of fragmentation events as a function of the separation velocity, the computed perturbations of the three elements in Equations (7) and (8) extracted from more extensive tables are presented in Table 4. It shows that the effects on the longitude of the ascending node are triggered by the separation velocity's normal (out-of-plane) component, the effects on the perihelion distance by the transverse component, and the effects on the perihelion time primarily by the radial component, with a minor contribution from

the transverse component. As the objects in Table 3 belong to Population I, the computations were made for the orbit of the Great March Comet of 1843. In line with my preliminary model for the SOHO Kreutz sungrazers in Paper 2 (see its Section 4.6), I assume that the fragments split from the Great Comet of 1106 at perihelion, requiring an orbital period of just about 900 years to return at the beginning of the 21st century. Table 4 is computed for a velocity of  $\pm 1~{\rm m~s^{-1}}$  in each component in the right-handed RTN orthogonal coordinate system, with the positive radial direction away from the Sun and the positive normal direction toward the northern orbital pole. The orbital effects vary approximately linearly with the separation velocity as long as it remains low.

The table illustrates quantitatively what was said in Papers 1 and 2 in more general terms. In particular, the perturbations — per 1 m s<sup>-1</sup> separation velocity — of the nodal longitude and perihelion distance peak, at nearly 6°(!) and 0.15  $R_{\odot}$ , respectively, when the fragmentation event occurs at aphelion. By contrast, the time of the next perihelion passage is perturbed most when the event takes place at or near perihelion, the magnitude of the perturbation declining systematically with time.

Comparison of the effective values from (8) with the tabulated values provides some interesting results. First of all, the *nominal* perihelion distances are meaningless, offering a perturbation that is much too large by a wide margin. On the other hand, both the nodal longitudes and the perihelion times do, rather surprisingly, correspond to approximately the same heliocentric distance at fragmentation when the separation velocity is near 1 m s<sup>-1</sup>. Assuming a single event and neglecting the contribution from the transverse component, the eight sungrazers in Table 3 could derive from a parent that fragmented at 3 AU (0.4 yr after the 1106 per-

ihelion) with an effective radial separation velocity of  $\sim 0.9~{\rm m~s^{-1}}$  and an effective normal separation velocity of  $\sim 1.1~{\rm m~s^{-1}}$ . If the parent fragmented instead at 2 AU from the Sun (0.2 yr after the 1106 perihelion), the radial velocity should be  $\sim 0.7~{\rm m~s^{-1}}$  and the normal velocity  $\sim 1.6~{\rm m~s^{-1}}$ . If at 5 AU (0.85 yr after perihelion), the numbers are  $\sim 1.2~{\rm m~s^{-1}}$  and  $\sim 0.6~{\rm m~s^{-1}}$ , respectively. Because the perturbation of the nodal longitude increases with time, while the perturbation of the time of next perihelion decreases with time, the range of plausible fragmentation times is limited, if the radial and normal velocities should be of comparable magnitudes. One also notes that a second solution that fits the perturbation of the nodal longitude, a fraction of a year prior to observation, is unacceptable because it requires that the eight sungrazers of Table 3 arrive essentially simultaneously, within a few days of each other.

The assumption of a single fragmentation event is unrealistic because it is in conflict with the standing hypothesis of cascading fragmentation. Let each of the eight sungrazers in Table 3 be a product of a sequence of nfragmentation events and let in each step of the process the parent fragment split into two subfragments of equal characteristic dimension. If the characteristic dimension of a tabulated sungrazer is  $\mathcal{D}_n$ , the characteristic dimension of its direct parent is  $\mathcal{D}_{n-1} = 2^{\frac{1}{3}}\mathcal{D}_n$ , etc. The characteristic dimension of the parent of a k-th generation is  $\mathcal{D}_k = 2^{\frac{1}{3}}\mathcal{D}_{k+1} = 2^{\frac{n-k}{3}}\mathcal{D}_n$  and for the original parent,  $\mathcal{D}_0$ , it obviously equals  $\mathcal{D}_0 = 2^{\frac{n}{3}}\mathcal{D}_n$ . The distance between the centers of mass of two fragments of a k-th generation  $(k \leq n)$  can be shown to become  $\zeta \mathcal{D}_{k-1}$ , where statistically  $\zeta = 0.3473...$  If  $P_{\rm rot}$  is the rotation period, the two fragments move away from each other with a separation velocity equaling twice the rotation velocity of their centers of mass or  $2\pi \zeta \mathcal{D}_{k-1}/P_{\text{rot}}$ . The perturbations of the orbital elements of a sungrazer in Table 3 (as a fragment of an n-th generation) reflect the integrated effect of the perturbations of all its parent fragments, caused by the sum  $V_{\text{sum}}$  of the separation velocities

$$V_{\text{sum}} = \frac{2\pi\zeta}{P_{\text{rot}}} \sum_{k=0}^{n-1} \mathcal{D}_k.$$
 (9)

This is of course the case of a hypothetical, maximum effect when the perturbations accumulate in the same

Table 5
Cluster of Eight SOHO Kreutz Sungrazerswith Perihelion
Times in May–July 2006 (Equinox J2000)

Object	True nodal longitude, $\widehat{\Omega}$	Nodal difference, $\partial\Omega$	Nominal perihelion distance, $q(R_{\bigodot})$	Perihelion time, $t_{\pi}$ (TT)
C/2006 K18	5°.79	+2°.98	1.53	2006 May 26.92
C/2006 K19	0.19	+6.22	1.14	2006 May 29.74
C/2006 K20	1.05	+10.45	1.14	2006 May 29.84
C/2006 L3	359.73	+15.69	1.05	2006 June 2.34
C/2006 L4	3.22	-17.98	1.08	2006 June 5.02
C/2006 L6	0.80	+21.37	1.08	2006 June 9.32
C/2006 M6	5.75	+35.49	1.05	2006  June  19.60
C/2006 M9	4.89	-1.52	1.05	2006  June  27.58

direction. More realistically, the total perturbation is a square root of the sum of squares of the perturbations of the fragments of the individual generations, so that, using in part the properties of the geometric series,

$$V_{\text{sum}} = \frac{2\pi\zeta}{P_{\text{rot}}} \sqrt{\sum_{k=0}^{n-1} \mathcal{D}_{k}^{2}}$$

$$= \frac{2\pi\zeta}{P_{\text{rot}}} \mathcal{D}_{0} \sqrt{\sum_{k=0}^{n-1} 2^{-\frac{2k}{3}}}$$

$$\approx \frac{2\pi\zeta}{P_{\text{rot}}} \mathcal{D}_{0} \sqrt{\sum_{k=0}^{\infty} 2^{-\frac{2k}{3}}}$$

$$= \frac{2\pi\zeta}{P_{\text{rot}}} \frac{\mathcal{D}_{0}}{\sqrt{1 - 2^{-\frac{2}{3}}}}$$

$$\approx \frac{3.59\mathcal{D}_{0}}{P_{\text{rot}}}.$$
(10)

The approximation used employs the fact that the contributions from the generations of ever smaller fragments are also progressively smaller. This is not only logical but is supported by the fact that a very small fragment would separate from the original parent with a velocity of  $\pi \mathcal{D}_0/P_{\rm rot}$ , which happens to amount to 7/8 the velocity in (10). The hypothesis of a single fragmentation event is therefore not really useless in the light of this finding, at least as a first approximation. The likelihood that the fragments spin up as their dimensions diminish could of course increase the effect of multiple fragmentation to a degree. Because of the wide range of perihelion times, the data are also affected to some extent by the differential planetary perturbations.

The results for the swarm of SOHO sungrazers in Table 3 should not be understood to mean that fragmentation is only limited to early months or, at most, a few years after the parent comet's initial tidal breakup near perihelion. The results depend of course on the choice of swarm sungrazers; in Table 3 the selection was dictated by a common value of the nodal longitude. A tight cluster of eight sungrazers from the set of 220 select SOHO comets, also belonging to Population I, is presented in Table 5. Because they arrived at perihelion — unlike the objects in Table 3 — at about the same time, within two weeks or so of mid-June 2006, the differential planetary perturbations were trivial. The computation of their averaged quadratic differences gave

$$\langle \Delta \widehat{\Omega} \rangle = 3^{\circ}.60,$$
  
 $\langle \Delta q \rangle = 0.23 R_{\odot},$   
 $\langle \Delta t_{\pi} \rangle = 15.77 \text{ days.}$  (11)

Comparison with the data in Table 4 shows that  $\langle \Delta q \rangle$  is again much too high and useless, while  $\langle \Delta \widehat{\Omega} \rangle$  and  $\langle \Delta t_\pi \rangle$  imply an effective fragmentation time at large heliocentric distance post-aphelion, if the normal and radial separation velocities were comparable in magnitude: the normal was 0.7 m s $^{-1}$  at 160 AU from the Sun, 0.9 m s $^{-1}$  at 130 AU, and 1.2 m s $^{-1}$  at 100 AU; and the radial one was 0.7 m s $^{-1}$  at 160 AU, 1.3 m s $^{-1}$  at 130 AU, and

 $2.7~\rm m~s^{-1}$  at 100 AU. At aphelion the required values of the two velocity components would be 0.6 and 0.2 m s $^{-1}$ , respectively. The normal velocity could not be lower than 0.6 m s $^{-1}$ .

A third example that I consider is a pair of relatively bright SOHO Kreutz sungrazers, C/1998 K10 and C/1998 K11, whose perihelion times were 0.18 day apart and were clearly fragments of a larger object. They both reached a peak magnitude of about 0. Even though they did not survive the perihelion passage, their substantial brightness suggested that their dimensions significantly exceeded the dimensions of most other SOHO sungrazers (including those in Tables 3 and 5). The two 1998 objects are not listed among the 220 select SOHO sungrazers because they were heavily imaged by the C3 coronagraph. They are members of Population I, their true longitudes of the ascending node differ by 5°.0, and their nominal perihelion distances by  $0.17R_{\odot}$ . There is no question that they did not follow each other in the same path; comparison of the difference in the nodal longitude with the computations in Table 4 suggests that the normal separation velocity could not be lower than 0.9 m s<sup>-1</sup>. even if the two sungrazers separated from their common parent at aphelion.

The difference of 4 hours between the two 1998 sungrazers in their perihelion times offers a very different result. It requires a radial separation velocity of 1 m s<sup>-1</sup> at a fragmentation time of  $\sim$ 22 AU post-aphelion, but at aphelion the needed radial velocity is only 0.003 m s<sup>-1</sup> (!) or a transverse velocity of 0.2 m s<sup>-1</sup>. It appears that the normal component dominates. The same conclusion was reached by Sekanina & Kracht (2015) about the sublimation-driven nongravitational acceleration affecting the motions of the SOHO sungrazers near the end of the trajectory. However, no nongravitational acceleration could play a role at extremely large heliocentric distance, where sublimation (especially of less volatile substances) is out of question.

It is highly probable that fragmentation of the Kreutz sungrazers among the SOHO objects continues episodically throughout the orbit, resulting in a systematic size-distribution effects. The fragments begin as relatively large, subkilometer to kilometers-sized bodies, many of which keep splitting into ever smaller pieces. Others suffer relatively little disruption, arriving at perihelion as more sizable objects. The separation velocities, submeter-per-second to meter-per-second, inferred to fit pairs and clusters or swarms of SOHO Kreutz sungrazers, are of unclear origin. If they are rotational in origin, many fragments should be tumbling wildly out of control, especially in the post-aphelion period of time on their approach to the Sun.

# 4. AUGMENTING THE DATABASE OF THE SOHO KREUTZ POPULATIONS

The revised set of 220 select SOHO sungrazers proved a useful tool for examining the orbital distribution of the Kreutz system, but there was need to augment the database in order to remove the deliberate bias against some populations and thereby to estimate the actual abundances, of Populations I and II in particular. This process has three potential steps:

(a) Expand the population membership classification to all SOHO Kreutz sungrazers, for which Marsden's gravitational orbits are available and which were imaged exclusively by the C2 coronagraph (with at least five astrometric observations). This step should increase primarily the number of members of Populations I and Pe, whose presence among the 220 select sungrazers was limited to objects with at least 12 astrometric observations; and to a lesser extent, the numbers of members of Populations Pre-I and Ia, limited to objects with at least 11 and 10 astrometric observations, respectively. This step is demonstrated below to increase the size of the set of 220 select sungrazers by a factor of more than three.

- (b) Further expand the classification to the SOHO Kreutz sungrazers with Marsden's orbits, imaged by both the C2 and C3 coronagraphs, by separating for each object the C2 astrometry from the C3 astrometry and computing a Marsden-like gravitational orbit only from the former (if the number of observations is at least five). This should increase the size of the set made up of the objects under (a) by probably less than a factor of two.
- (c) Tap the SOHO Kreutz sungrazers' C2 database [i.e., the objects under (a) and (b)] beyond the final entry of  $\rm C/2010~M2$  in Marsden's set of 1500+ Kreutz objects. This should increase the size of the set under (b) by more than a factor of two (as of 2022).

In the following I get involved with the first step, described in point (a). A potentially difficult task is to recognize the SOHO Kreutz sungrazers whose gravitational orbits computed by Marsden are based exclusively on the C2 astrometric observations. To achieve this, I employ six sources of data:

- (1) A total of 1470 sets of orbital elements for the SOHO comets in Marsden & Williams' (2008) Catalogue of Cometary Orbits, starting with C/1996 A2 and ending with C/2008 J16. This is my primary source of information; it is complete up to May 14, 2008.
- (2) A total of 57 Minor Planet Circulars (MPC), listing orbits for 452 SOHO (and STEREO) comets, starting with C/2008 K1 and ending with C/2010 M2. The astrometry precedes each orbit in the same batch of MPCs (there are a few exceptions to this rule).
- (3) A total of 103 Minor Planet Electronic Circulars (MPEC), providing the orbits and astrometry for the same SOHO (and STEREO) comets. The difference between the MPCs and MPECs is that starting with MPEC 2005-E87 in mid-March 2005, the MPECs have explicitly been discriminating between C2 and C3 astrometric observations. There has been no such feature in MPC format.
- (4) Circulars of the International Astronomical Union (IAUC)<sup>2</sup> announcing the SOHO (and STEREO) comet discoveries. They usually, but not always, specify whether the object was discovered in C2 or C3 images and later also observed with the other coronagraph. The IAUCs with discovery announcements of the SOHO Kreutz sungrazers issued before 2000 January 1 are provided in Table 6, showing for each object the respective MPEC with the astrometry and orbital elements and the MPC with the orbit.

<sup>&</sup>lt;sup>1</sup> See https://minorplanetcenter.net/mpec/RecentMPECs.html.

 $<sup>^2</sup>$  See https://www.cbat.eps.harvard.edu.

(5) British Astronomical Association Comet Section (BAA)<sup>3</sup> offers a list of SOHO comets discovered each year, starting with 2000. It lists the coronagraph with which the comet was *discovered*: C2 is inconclusive because a subsequent detection in C3 is not a priori ruled out; on the other hand, a discovery in C3 eliminates exclusive imaging with C2.

(6) National Research Laboratory's Sungrazer Project (NRL)<sup>4</sup> lists the Kreutz sungrazers by year, column 4 of the table identifying the *Telescope*. By clicking on the perihelion distance in column 5, a link to the relevant MPEC becomes activated. The lists of the Kreutz objects are grossly incomplete in 2002 and 2003, with nearly 40 and about 70 objects missed, respectively.

Before I continue with the description of my work, I should interject comments on two issues that the reader should be aware of. First, the method of reduction of measured positions of the SOHO comets underwent major changes after mid-1998. It appears that C/1998 G2 was the last SOHO comet, whose positions were reduced the old way (by converting measured polar coordinates into right ascension and declination; see MPEC 1998-H05). Starting in January 1999 at the latest, the equatorial coordinates were determined by the method of plate constants. An early notification of this change came on IAUC 6952, issued on 1998 June 25; it stated that for the nine newly discovered SOHO comets "orbit computations are deferred until more definitive astrometry can be done." The eight Kreutz sungrazers among the nine objects, marked on IAUC 6952 with X/, as well as two more on IAUC 6984, are identified in Table 6 with asterisks. From C/1998 G4 on, the astrometry obtained by applying the new method and the derived orbital elements are presented on the given MPEC, the orbit also on the MPC. For C/1998 G2 and all entries preceding it in Table 6, the old orbits (on the MPEC) were subsequently recalculated, using the new astrometry (they are on MPCs; a few also on MPECs are not shown). The old and new orbital elements for C/1998 G2 are compared here in Table 7.

The archival discoveries are the second issue I was confronted with. There are three groups of them. The first group includes the SOHO comets detected early enough that their computed orbits met the deadline for, and are listed in, the 17th edition of the Marsden-Williams Catalogue. The second group includes the objects whose orbits became available between mid-May 2008 and November 2010; these orbits were published by Marsden in one of the MPECs (such as 2010-L60, 2010-O33, or 2010-T37) and the MPCs (such as 70810, 71681-82, or 72848-49) from that period of time. In the third group are the comets discovered after Marsden had passed away; no orbits are available for these objects except in some special cases. It was the second of the three groups that had to be checked for potential additions to make the set as complete as possible.

To generate a list of SOHO Kreutz sungrazers with Marsden's orbit, imaged exclusively with the C2 coronagraph at least five times, I consulted all six sources of data listed above. In an overwhelming number of instances, they consistently referred to the coronagraph(s)

Table 6
Discovery Announcements of SOHO Kreutz Sungrazers
Before the Year 2000

	_	Before the Year	2000		
IAUC	Date issued	Object	$N_{ m obs}$	Astrometry MPEC	Orbit MPC
6653	1997/05/10	C/1996 Q2	15	1997-J06	33856
		C/1996 Q3	11	1997-J07	35204
		C/1996 S3	22	1997-J08	35204
		C/1996 Y1	32	1997-J09	34420
6669	1997/05/23	C/1996 B3	20	1997-K10	34420
		C/1996 X1	9	1997-K11	35204
		C/1996 X2	9	1997-K12 1997-K13	40668
6676	1997/06/06	C/1997 B2 C/1997 K1	5 18	1997-K13 1997-L02	34420 $34420$
6685	1997/06/20	C/1997 L3	17	1997-M07	35205
0000	1001/00/20	C/1997 L4	29	1997-M08	35205
6688	1997/06/27	C/1996 D1	10	1997 - M10	35204
6692	1997/07/03	C/1997 M1	12	1997-N04	35205
6693	1997/07/05	C/1996 F2	23	1997-N05	35204
6701	1997/07/17	C/1996 H1	10	1997-O05	39790
6713	1997/08/07	C/1996 M1	15	1997-P05	41156
6715	1997/08/09	C/1997 P1 C/1996 M2	62 16	1997-P04 1997-P06	$35205 \\ 35204$
6727	1997/08/29	C/1996 O1	8	1997-Q03	34733
0.2.	100.700720	C/1996 O2	10	1997-Q04	34125
		C/1996 O3	6	1997-Q05	34125
		C/1996 O4	9	1997-Q06	34125
6733	1997/09/04	C/1997 Q1	17	1997-R03	33856
o=	100= /05 /5:	C/1997 Q2	24	1997-R04	34125
6745	1997/09/22	C/1997 R1	12	1997-S05	33856
		C/1997 R2	18	1997-S06	33856
6750	1997/10/03	C/1997 R3 C/1997 S1	26 19	1997-S07 1997-T01	$33856 \\ 35205$
6754	1997/10/07	C/1997 T2	46	1997-T05	35205
6759	1997/10/22	C/1997 T4	6	1997-U06	35205
	, ,	C/1997 T5	12	1997-U07	35206
6771	1997/11/14	C/1997 V2	36	1997-V29	35206
6781	1997/12/05	C/1997 W1	24	1997-X08	35206
	1000 /01 /00	C/1997 X1	24	1997-X09	35206
6811	1998/01/23	C/1997 H3	10	1998-B11	41156
		C/1997 P3 C/1998 A1	12 14	1998-B12 1998-B13	$35205 \\ 35206$
6813	1998/01/27	C/1997 S2	14	1998-B22	35205
6825	1998/02/20	C/1997 U1	14	1998-D09	33856
6837	1998/03/11	C/1997 W2	5	1998-E21	33856
		C/1998 E1	7	1998-E22	35206
6862	1998/04/04	C/1998 F2	4	1998-G11	41157
6879	1998/04/18	C/1998 G2	5	1998-H05	33857
6952	1998/06/25	*C/1998 G4	18	1999-D02 1999-D03	33857
		*C/1998 H2 *C/1998 J2	30 31	1999-D03 1999-D04	33857 $33857$
		*C/1998 K7	33	1999-D04 1999-A24	33650
		*C/1998 K8	8	1999-C21	33857
		*C/1998 K9	25	1999-A25	33650
		*C/1998 K10	40	1999-A26	33650
05.5	100-1-1	*C/1998 K11	56	1999-A27	33650
6984	1998/08/05	*C/1998 L1	21	1999-A28	33650
7199	1000 /02 /00	*C/1998 M7	9 46	1999-C20	33857 $34126$
$7123 \\ 7142$	1999/03/09 1999/04/14	C/1999 C1 C/1999 G2	46 11	1999-E18 1999-G25	34126 $34421$
7142	1999/04/19	C/1999 H2	11	1999-H07	34421
7162	1999/05/10	C/1999 J1	13	1999-J29	34734
7173	1999/05/20	C/1999 K1	40	1999-K14	34735
7197	1999/06/11	C/1999 L1	28	1999-L23	34735
7204	1999/06/18	C/1999 K9	33	1999-M08	34735
		C/1999 K10	30	1999-M09	34735
7000	1000 /00 /05	C/1999 L4	10	1999-M10	34736
7208	1999/06/25	C/1999 L5 C/1999 M1	$\frac{43}{22}$	1999-M23 1999-M24	39021
7212	1999/06/30	C/1999 M1 C/1999 M2	11	1999-M24 1999-M40	$35208 \\ 35208$
7212 $7213$	1999/00/30	C/1999 N1	18	1999-N140 1999-N02	35208
7222	1999/07/14	C/1999 N3	30	1999-N24	35208
7234	1999/08/09	C/1999 P2	23	1999-P26	38307
7256	1999/09/17	C/1999 S1	57	1999-S04	40668

 $<sup>^3</sup>$  See https://people.ast.cam.ac.uk/ $\sim$ jds.

<sup>&</sup>lt;sup>4</sup> See https://sungrazer.nrl.navy.mil.

Table 7
Marsden's Orbital Elements for SOHO Sungrazer C/1998 G2
From Observations Before and After Introduction of
New Reduction Method (Equinox J2000)

	Parabolic orbit published on							
Orbital element	April 18, 1998 <sup>a</sup>	March 2, 1999 <sup>b</sup>						
Perihelion time, 1998 (TT) Argument of perihelion Longitude of ascending node Orbit inclination Perihelion distance $(R_{\odot})$	April 2.40 76°.25 356°.84 144°.64 1.05	April 2.42 79°.41 354°.60 146°.08 1.05						
Number of observations used	6	5						

#### Notes.

involved. However, before 2005 (see source 3) the task became challenging in a limited number of cases, when two or more sources offered conflicting information and it was necessary to decide, which source is the most likely to be correct. I do not provide detailed descriptions of all such instances, but mention one in detail and several additional ones briefly.

A very confusing situation involved the sungrazers C/2000 M6, C/2000 M7, and C/2000 M8. The last of the three is one of the entries removed from the set of 193 select Kreutz objects (cf. Table 2). It was initially (in Paper 1) included in the set on the strength of the claim by NRL that C/2000 M8 was observed with C2, while C/2000 M6 and C/2000 M7 with C2 and C3. More recently I checked the BAA source, according to which C/2000 M6 was discovered with C3 while C/2000 M7 and C/2000 M8 with C2. This information is clearly in line with NRL for C/2000 M6 and C/2000 M8 and not in conflict for C/2000 M7: although the object would of course appear in C3 first, it might have been overlooked and its detection in C3 only later confirmed. The doubts arose after I checked the original report on IAUC 7453, which claims that C/2000 M6 was observed only with C2, while C/2000 M7 and C/2000 M8 with C3 and C2. This is inconsistent with both NRL (for C/2000 M6 and C/2000 M8) and BAA (at least for C/2000 M6). MPEC 2000-N31 lists 14 observations spanning 0.19 day for C/2000 M6, 40 observations spanning 0.74 day for C/2000 M7, and 21 observations spanning 0.38 day for C/2000 M8. This suggests that the information on the IAU Circular is almost certainly the correct one as a Kreutz sungrazer is seldom observed in C2 over a period of time longer than 7 hours.

Several additional contradictions of the same type: (i) C/2002 K6 was claimed to be discovered in C3 by BAA, but observed only in C2 by NRL. It was reported in IAUC 7913 as found in C2 and also seen in C3; (ii) C/2002 X13 was discovered in C3 according to BAA, left out by NRL, and found with and visible only in C2 according to IAUC 8266; (iii) C/2003 M3 is listed as discovered in C3 by BAA, but in C2 by IAUC 8327, being ignored by NRL; and (iv) C/2004 V6 and C/2004 V7 are particularly confusing: BAA says they were discovered in

C2 and C3, respectively, while NRL and IAUC 8455 disagree on their visibility: the first object was seen in C3 and C2 and the second only in C2 according to NRL, but the other way around according to the IAU Circular; BAA is not in conflict with the Circular but it is with NRL (in the case of the second object), yet MPEC 2004-X72 shows the observations of C/2004 V6 and C/2004 V7 covered 0.37 day and 0.08 day, respectively, implying that it was the latter object that was followed in C2 only; this is in line only with NRL.

I could submit a number of other similar contradictory cases, but the few examples should convince the reader that none of the sources listing the instrument appears to be flawless. Accordingly, one likewise should expect a few problems with the following tabulated data, which summarize the population membership classification for all SOHO Kreutz comets with Marsden's gravitational orbits derived exclusively from the C2 astrometry (with a minimum of five observations). To be absolutely certain that all objects satisfying the criteria are in the set and all objects not conforming to the criteria have been eliminated from it, one would have to compare the time of each observation with the archive of SOHO imaging times, a task deemed here prohibitively time consuming to undertake.

The classification of the population membership in Tables 8–11 is based on the computed true longitude of the ascending node and its comparison with the populations' boundaries in Table 1. Since the wings of the major populations, Population I in particular, spill across these boundaries, the actual membership of borderline objects is questionable. The 753 sungrazers, 48 percent of all SOHO Kreutz sungrazer orbits that Marsden derived, are chronologically divided into four groups: 202 comets from the years 1997–2001 are in Table 8, 188 comets from 2002–2004 in Table 9, 195 comets from 2005–2007 in Table 10, and the remaining 168 comets from 2008–2010 in Table 11. No object from 1996. The 220 select sungrazers from the limited set are marked with asterisks.

Not listed in the tables are seven objects with extreme orbital properties. Four probably are not Kreutz sungrazers: C/2001 N1, whose inclination is 95°; C/2007 A7, whose perihelion distance is  $4.1\,R_{\odot}$ ; C/2007 M5, whose inclination is  $154^{\circ}$  and perihelion distance is  $0.24\,R_{\odot}$ ; and C/2009 Y9, whose inclination is  $152^{\circ}$  and argument of perihelion 43°.5. The remaining three — C/2007 W5, C/2007 Y6, and C/2008 W12 — may have the nominal elements within a range acceptable for Kreutz comets, but imply anomalous values for the true longitude of the ascending node,  $\widehat{\Omega}$ : 21°.5, 17°.2, and 31°.6, respectively.

One objective for expanding the present investigation to cover the large data set was to generate a histogram of the true longitudes of the ascending node free from the deliberate bias of the limited sets in order to obtain a good estimate for the relative abundances of Populations I and II. The second objective was to get potentially new evidence on the other populations discovered in Paper 1 in the set of 193 sungrazers.

The histogram of the true nodal longitudes for the 753 SOHO Kreutz comets is displayed in Figure 2. The significance of introducing the true longitude is plainly demonstrated by comparing the distribution in this histogram with that of the *nominal* nodal longitudes of the same objects, which is shown to the same scale in

<sup>&</sup>lt;sup>a</sup> Appeared in MPEC 1998-H05.

<sup>&</sup>lt;sup>b</sup> Appeared in MPC 33857.

Table 8

List of Nominal and True Longitudes of the Ascending Node (Equinox J2000) and Assigned Population Membership of SOHO Kreutz Sungrazers Observed Exclusively with C2 Coronagraph in 1997–2001

	Nodal		_		Nodal	long.	-		Nodal				Nodal	long.	
Object	nom.		Popu- lation	Object	nom.		Popu- lation	Object	nom.		Popu- lation	Object	nom.		Popu- lation
	1997			C/1998 M9*	350°.68	8°.33	Pe	C/1999 V3	357°.22	5°.48	I	C/2000 Y8	3°25	10°.12	Pre-I
				C/1998 M10	2.73	2.68	I	C/1999 V4	10.38	2.74	I	C/2000 Y9	343.96	5.20	I
C/1997 G4	358°.58	358°.69		C/1998 U6	3.67	2.20	Ι	C/1999 V5*	358.13	352.02	II				
C/1997 G6*	358.15	358.91	Ia	C/1998 V2	358.30	1.06	I	C/1999 W1*	9.34	340.24	IΙa		2001		
C/1997 J3	334.41		Ia	C/1998 V3	351.18	4.11	I	C/1999 W2	13.36	1.72	I	C /0001 II0*	11.70	0.40	
C/1997 J4	23.14	2.51	I	C/1998 V4	7.78	7.93	Pe	C/1999 X2	346.83	8.17	Pe	C/2001 H3*	11.76	8.42	
C/1997 K3	4.71 $12.54$	4.66	I I	C/1998 V9*	327.81 $359.98$	350.57 3.33	II I	C/1999 Y3*	6.49	6.04	I	C/2001 H4	$6.90 \\ 5.98$	3.81 $2.28$	
C/1997 K4 C/1997 K7*		5.55 $345.35$	II	C/1998 W4 C/1998 W5	12.86	4.11	I		2000			C/2001 H7 C/2001 H8	345.62	355.51	
C/1997 L5	356.96	5.88	I	C/1998 W6	8.43	3.98	I		2000			C/2001 II6 C/2001 J2	14.97	8.51	
C/1997 N3		357.65	Ia	C/1998 W8	1.75	1.53	Ī	C/2000 F2*	337.53	328.68	III	C/2001 J3*	332.57	335.64	
C/1997 U3	7.91	7.28	Pe	C/1998 X3	355.68	8.46	Pe	C/2000 F3*	323.69		IIIa	C/2001 J4	7.06	1.78	
C/1997 U4	358.73	3.38	I	C/1998 X5	356.25	1.10	I	C/2000 H3	6.32	6.17	I	C/2001 J5*	13.43	3.55	I
C/1997 U5	2.87	357.79	Ia	C/1998 X6	351.42	0.63	I	C/2000 H4	8.34	9.38	Pe	C/2001 K4*	3.06	8.77	Pe
C/1997 U7	6.94	5.81	I	C/1998 X7	359.36	359.30	Ia	C/2000 H5	9.18	9.72	Pre-I	C/2001 K6	324.74	4.48	I
C/1997 V4	3.37	2.19	I	C/1998 X8	13.18	6.72	Pe	C/2000 H6*	337.89	349.83	II	C/2001 K7	8.10	3.78	
C/1997 V5*	342.67	335.58	IΙa	C/1998 X9	354.66	359.86	I	C/2000 H7*	8.17	6.85	Pe	C/2001 K8*	11.75	6.99	
C/1997 V6	356.55	358.53	Ia	C/1998 X10	340.33	358.60	Ia	C/2000 J5*	341.35	336.32	IΙa	C/2001 K9	12.89	1.59	
C/1997 W3	22.77	2.16	I	C/1998 X11	13.51	359.85	I	C/2000 J6	10.21	2.58	I	C/2001 L1*	18.23	7.82	
C/1997 X3 C/1997 X4	0.23	2.21 $0.35$	I	C/1998 X12	354.81	0.27	Ι	C/2000 J7	4.59	1.69	I I	C/2001 L2	323.04	357.90 1.41	
C/1997 X4 C/1997 X5	6.09 $355.15$	4.06	I I		1999			C/2000 K3 C/2000 K4*	353.01 $2.79$	$0.49 \\ 8.13$	Pe	C/2001 L4* C/2001 L5	347.67 $14.76$	1.41	
C/1997 X6	351.41	3.68	I		1999			C/2000 K4 C/2000 K5*	2.78	2.58	I	C/2001 L5*	330.92	358.72	
C/1997 Y2	9.52	4.62	I	C/1999 G2	358.79	1.04	I	C/2000 K6	6.27	1.49	I	C/2001 L7	17.76	8.08	
C/1997 Y3	348.04	5.96	Ī	C/1999 G3	2.98	6.72	Pe	C/2000 K7	9.68	4.29	Ī	C/2001 L8	24.73	0.68	
-,				C/1999 G4	1.74	7.44	Pe	C/2000 K8	358.92	3.60	I	C/2001 L9*	29.69	359.13	
	1998			C/1999 G5	2.66	1.37	I	C/2000 L1*	12.66	10.37	Pre-I	C/2001 L11	1.06	2.17	
				C/1999 H2	3.33	6.72	$_{\mathrm{Pe}}$	C/2000 L2*	4.67	0.97	I	C/2001 M2*	4.76	6.15	I
C/1998 G2	354.60	1.83	I	C/1999 H5	5.51	5.46	I	C/2000 L3	340.31	359.25	Ia	C/2001 M4*		2.63	
C/1998 G5	359.89	1.82	I	C/1999 H6	1.33	4.36	Ι	C/2000 L4*	4.89	356.54	Ia	C/2001 M5	5.25	2.92	
C/1998 G6	7.71	8.74	Pe	C/1999 H7	6.99	1.92	I	C/2000 L5*	9.05	6.76	Pe	C/2001 M6*		1.92	
C/1998 G7	356.63	356.63	Ia	C/1999 H8	3.73	6.30	I	C/2000 L6	309.34	6.06	I	C/2001 M9*		2.89	
C/1998 G8	7.24	8.55 358.81	Pe	C/1999 H9* C/1999 J7	330.00	336.74 $6.12$	IIa I	C/2000 M1*	5.22 $12.65$	7.06 10.29	Pe Dre I	C/2001 M11	4.48	7.06 7.76	
C/1998 H4 C/1998 H5	359.69 5.76	3.34	Ia I	C/1999 J7 C/1999 J8	11.90 7.60	358.37	Ia	C/2000 M2* C/2000 M3*	347.41	359.68	I I	C/2001 T6 C/2001 U1	358.68 7.79	6.76	
C/1998 H6	1.02		Ia	C/1999 J9	0.53	359.98	I	C/2000 M3	343.32	1.58	I	C/2001 U1 C/2001 U2	7.05	2.98	
C/1998 J3	3.11	0.16	I	C/1999 J10	10.20	2.39	Ī	C/2000 M5	354.90	7.02	Pe	C/2001 U8	8.56	6.05	
C/1998 J4	1.54	4.63	I	C/1999 J11	4.02	4.06	I	C/2000 M6*	2.90	6.04	Ι	C/2001 U10	4.08	6.43	
C/1998 J5	354.37	1.51	I	C/1999 J12	352.92	4.13	I	C/2000 N3	7.75	10.84		C/2001 V1*	337.44	352.09	
C/1998 K13	334.35	357.68	Ia	C/1999 J13	351.72	5.26	I	C/2000 T3	4.77	6.77	Pe	C/2001 V2*	11.81	14.44	Pre-I
C/1998 K14	359.45	358.11	Ia	C/1999 K11	7.16	2.84	I	C/2000 T5	355.75	9.73		$C/2001 \ V3$	349.53	2.83	
C/1998 K15	7.41	4.76	I	C/1999 K12*		2.37	I	C/2000 T6*	317.90		IIa*	C/2001 V4	4.71	5.58	
C/1998 K16	13.52	359.81	I	C/1999 K13*		335.61	IΙa	C/2000 U1	10.96	9.47	Pe	C/2001 V5	358.22	4.77	
C/1998 K17*			II	C/1999 K14*	9.08	4.51	I	C/2000 U4*	359.74	6.77	Pe	C/2001 W3	13.58	3.81	
C/1998 L2	22.49	3.97	I	C/1999 K15	358.08	1.23	I	C/2000 W2	353.04	3.48	I Do	C/2001 W4	18.18	2.76	
C/1998 L3 C/1998 L4	6.05	0.87 6.08	I Po	C/1999 K17 C/1999 L6*	12.31 $332.27$	1.78 $356.28$	I	C/2000 W3 C/2000 W5	8.23 5.15	7.47	Pe Pro I	C/2001 W5 C/2001 X4	300.29	356.71 $4.22$	
C/1998 L5*	6.36 $357.10$	6.98 4.56	Pe I	C/1999 L6* C/1999 L7*	0.20	7.08	Ia Pe	C/2000 W5 C/2000 X1	5.15 7.00	9.56 1 11.78 1		C/2001 X4 C/2001 X5	336.54 $23.35$	3.38	
C/1998 L6	9.30	5.68	I	C/1999 L7* C/1999 L8*	337.71	357.64	Ге Ia	C/2000 X1 C/2000 X4	314.54	0.61	I I	C/2001 X5 C/2001 X6	328.76	5.70	
C/1998 L7*	321.10		III	C/1999 M2	6.91	5.96	I	C/2000 X4 C/2000 X5	3.76	0.47	I	C/2001 X7	353.27	8.23	
C/1998 L8	337.13	355.83	Ia	C/1999 U6	2.23	1.92	Ī	C/2000 X6*	346.04		ΙΙa	C/2001 X9	309.62		Pre-I
C/1998 L9	2.97	1.75		C/1999 U7	3.57	7.42	Pe	C/2000 X7	340.27		Pe	C/2001 Y2*	5.16	2.69	
C/1998 L10*				C/1999 U8	5.31	3.71	I	C/2000 X8	23.50	10.55		C/2001 Y3	6.49		Pe
C/1998 M8	347.41	2.80	I	C/1999 U9	4.02	358.78	Ia	C/2000 Y5	315.39	2.08	I	C/2001 Y4	324.05	7.36	Pe
	341.41	2.00	1	0/1000 09	4.02	300.10	10	C/2000 10	310.03	2.00	1	0/2001 14	524.00	1.50	

Figure 3. It is noted that the sharp, discrete peaks and a limited range of the nodal longitudes in Figure 2 are replaced in Figure 3 with a noisy pseudo-Gaussian distribution, whose flat, inconspicuous peak near the nodal longitude of the Great March Comet of 1843 is less than one half the size of the peak of Population I in Figure 2. Not counting the side branch Pe, the Population I-to-II estimated abundance ratio is at least 14:1 in Figure 2, much higher than in Figure 1.

In regard to the second objective, Figure 2 confirms that the bias of the limited dataset against Population I and its side branch Pe was helpful in that it allowed the nearby less prominent Populations Ia and Pre-I to stand out. The dominance of the unrestricted Populations I and Pe is so overwhelming that Populations Ia and Pre-I become almost completely absorbed by the wings of the neighboring populations and protrude only as minor bulges along the slopes of the histogram in Figure 2.

Table 9
List of Nominal and True Longitudes of the Ascending Node (Equinox J2000) and Assigned Population Membership of SOHO Kreutz Sungrazers Observed Exclusively with C2 Coronagraph in 2002–2004

	Nodal	long.	Popu-		Nodal		Popu-			Nodal		Popu-		Noda	l long.	Popu-
Object	nom.	true	lation	Object	nom.		lation	Object		nom.		lation	Object	nom.	true	lation
	2002			C/2002 W14	9°30	3°.96	I	C/2003	Т8	6°.09	1°77		C/2004  J6	6°.26	5°.18	
				C/2002 W15	9.26	10.95	Pre-I	C/2003	T11	4.99	9.94	Pre-I	C/2004 J7	356.13	5.21	
C/2002 F3	6°.72		Pre-I	C/2002 W16*	357.85	335.61	IIa	C/2003	U5	8.93	9.08		C/2004 J9	16.14	2.48	
C/2002 G2	3.48	4.99	I	C/2002 W17	357.85	7.20	$_{\mathrm{Pe}}$	C/2003	U7	12.13	11.39	Pre-I	C/2004 J11'	13.61	11.50	Pre-I
C/2002 G5*	5.63	7.70		C/2002 X3	13.32	2.58	I	C/2003	U8*	294.41	335.84		C/2004  J14	10.45	8.33	
C/2002 H3	4.29	8.73	Pe	C/2002 X4	17.23	5.18	I	C/2003	V2	9.93	11.69	Pre-I	C/2004 J19	3.16	6.15	I
C/2002 H4	359.38	4.52	I	C/2002 X7	24.10	359.54	I	C/2003	V4	9.22	10.98	Pre-I	C/2004 K4	11.22	8.92	Pe
C/2002 H5*	307.81	335.50	IIa*	C/2002 X8	314.04	357.47	Ia	C/2003	V6	7.73	9.79	Pre-I	C/2004 K5	11.45	2.39	I
C/2002 H6*	18.23	10.29	Pre-I	C/2002 X9*	331.62	344.61	II	C/2003	W3	11.32	2.63	I	C/2004 K6	11.05	2.36	I
C/2002 H7	5.76	8.59	Pe	C/2002 X11	13.86	9.35	Pe	C/2003	W4	18.15	4.90	I	C/2004 K7	23.35	0.04	I
C/2002  J1	0.57	5.43	I	C/2002 X12	25.65	11.30	Pre-I	C/2003	$W_5$	8.51	8.36	Pe	C/2004 K8	317.62	356.80	Ia
C/2002 J2	15.62	11.60	Pre-I	C/2002 X13*	305.70	350.53	II	C/2003	W7	6.62	6.63	Pe	C/2004 K9	18.25	4.73	I
C/2002  J6	11.71	6.93	Pe	C/2002 X15	33.03	359.32	Ia	C/2003	W8*	35.43	304.32	IV	C/2004 K10	5.45	3.23	I
C/2002 J7	8.35	4.60	I	C/2002 X16	0.57	4.89	I	C/2003	X1	17.90	13.35	Pre-I	C/2004 K11	* 9.39	7.82	Pe
C/2002 K3	13.19	5.34	I	C/2002 Y3	356.64	9.19	$_{\mathrm{Pe}}$	C/2003	X2*	17.48	341.09	IIa	C/2004 L4	32.40	5.23	I
C/2002 K5	15.52	12.15	Pre-I	C/2002 Y4	353.20	10.52	Pre-I	C/2003	X4	29.52	3.45	I	C/2004 L5	12.36	3.77	I
C/2002 K7*	12.54	12.00	Pre-I					C/2003	X5*	21.99	6.03	I	C/2004 L6	25.12	1.64	I
C/2002 K8	15.75	5.57	I		2003			C/2003	X6	325.80	0.86	I	C/2004 L9*	22.25	10.60	Pre-I
C/2002 K9	15.08	10.10	Pre-I					C/2003	X7	26.19	11.47	Pre-I	C/2004 L11	343.04	8.45	Pe
C/2002 K10	17.22	4.41	I	C/2003 G4	1.78	4.85	I	C/2003	X8	20.45	9.15	Pe	C/2004 M1*	0.01	6.84	Pe
C/2002 K11	9.39	4.80	I	C/2003 G5	4.20	3.18	I	C/2003	X9	316.87	356.51	Ia	C/2004 M3	320.26	7.83	Pe
C/2002 L1	17.21	13.15	Pre-I	C/2003 H8	8.63	7.98	$_{\mathrm{Pe}}$	C/2003	X10	328.24	7.57	$_{\mathrm{Pe}}$	C/2004 M5*	341.83	358.74	Ia
C/2002 L2	345.87	5.47	I	C/2002 H9	8.35	5.62	I	C/2003	X11	13.35	9.00	Pe	C/2004 M6	344.20	357.35	Ia
C/2002 L3*	12.96	8.15	Pe	C/2003 H10*	5.90	3.85	I	C/2003	Y2	353.43	8.67	Pe	C/2004 M7	6.15	4.99	I
C/2002 L4*	13.56	12.51	Pre-I	C/2003 H11*	306.78	333.55	IIa*	C/2003	Y3	322.68	12.60	Pre-I	C/2004 N1	0.49	6.82	Pe
C/2002 L5	329.14	1.96	I	C/2003 H12	5.25	4.45	I	C/2003	Y4	352.48	1.49	I	C/2004 U4	356.43	9.50	Pre-I
C/2002 L6	0.46	357.40	Ia	C/2003 J2	7.47	3.35	I	C/2003	Y5	3.81	4.52	I	C/2004 U6*	323.07	331.43	III
C/2002 L7	346.92	1.76	I	C/2003  J3	8.48	2.42	I	C/2003	Y8	4.15	12.97	Pre-I	C/2004~U7	11.41	11.23	Pre-I
C/2002 L8*	350.37	5.37	I	C/2003 J4	12.80	12.49	Pre-I	C/2003	Y9	350.70	3.89	I	C/2004 U10	9.44	6.55	Pe
C/2002 M1*	7.31	8.76	Pe	C/2003 J5*	11.87	9.28	$_{\mathrm{Pe}}$	C/2003	Y10	355.72	8.40	$_{\mathrm{Pe}}$	C/2004 U12	358.95	8.33	Pe
C/2002 M3	344.39	4.28		C/2003 J9	14.40	12.66	Pre-I	C/2003	Y11	6.94	8.81	$_{\mathrm{Pe}}$	C/2004 V7	11.45	8.42	Pe
C/2002 M4	335.55	4.36	I	C/2003 K8	28.75	357.92	Ia	C/2003	Y12	346.72	2.51	Ι	C/2004 V11	6.52	2.45	I
C/2002 M5*	7.18		Pre-I	C/2003 K11	17.80	6.89	$_{\mathrm{Pe}}$	C/2003	Y14	352.76	3.91	I	C/2004 W1	15.30		Pre-I
C/2002 M6*	15.24	9.03		C/2003 K12*	4.80	338.27	IIa						C/2004 W4	15.21		Pre-I
C/2002 M7	14.18	9.39		C/2003 K13*	348.81	9.29	Pe			2004			C/2004 W5		359.69	
C/2002 M8*	8.17	329.99		C/2003 L3*	18.74	12.01							C/2004 W6	11.82	4.74	
C/2002 U1*	6.96		Pre-I	C/2003 L4	20.72	11.77		C/2004		8.43	7.63		C/2004 W8	13.85	3.25	
C/2002 U7	2.71	6.24		C/2003 L6	32.28	3.67	I	C/2004		7.31	8.78		C/2004 W9	21.98	8.27	
C/2002 U8	4.42	2.77		C/2003 L7	37.11	8.03	$_{\mathrm{Pe}}$	C/2004		3.21	3.12		C/2004 W1		3.94	
C/2002 U9	10.22	8.75		C/2003 L8*	14.55	3.52	I	C/2004		8.21	7.70		C/2004 X5	4.84	6.46	
C/2002 V7	8.80	5.35		C/2003 M3*	20.06	9.44	$_{\mathrm{Pe}}$	C/2004		8.85	7.57		C/2004 X6	18.43	5.18	
C/2002 W1*	320.24	339.86		C/2003 M4	10.56	0.69	I	C/2004		10.51	8.91	$_{\mathrm{Pe}}$	C/2004 X8	7.14	5.40	
C/2002 W2*	11.08	9.26		C/2003 M6	13.06	7.86	$_{\mathrm{Pe}}$	C/2004		1.38	3.69		C/2004 X9*	6.60	4.87	
C/2002 W3	12.58	4.05		C/2003 M7	344.94	359.31	Ia	C/2004		339.72	353.38		C/2004 X10		4.26	
C/2002 W4	12.68		Pre-I	C/2003 M8*	345.29	7.68	$_{\mathrm{Pe}}$	C/2004			349.27		C/2004 X11		359.23	
C/2002 W6	13.31	3.40		C/2003 M9	358.61	10.69		C/2004		4.60	3.92		C/2004 Y2*		313.75	
C/2002 W10	18.30	5.63		C/2003 M10	341.76		Pre-I	C/2004	J2	1.73		Pre-I	C/2004 Y6	325.97	9.25	
C/2002 W11	13.74	8.39		C/2003 M11*	341.37	1.94	I	C/2004		6.14	2.17	I	C/2004 Y7*	14.41		Pre-I
C/2002 W13	9.07	4.87	I	C/2003 M12*	8.42	2.93	I	C/2004	J5	356.93	4.99	I	C/2004 Y9	356.27	10.22	Pre-I

The second peak of Population I not only confirms its existence established from the limited set, but now surpasses the peak of Population Pe in size and moves from  $\widehat{\Omega}=1^{\circ}$  to  $2^{\circ}$ . The large number of dwarf sungrazers in this part of Population I is bound to imply the existence of a bright, naked-eye sungrazer, which somewhat inexplicably has as yet remained undetected.

The other populations from the limited dataset appear to remain in Figure 2 essentially unchanged, with decreasing prominence from IIa through III and IIIa to IV. I see no evidence for any additional populations. The anomalous values of the true nodal longitude for

the three eliminated potential Kreutz sungrazers were widely scattered and it would be preposterous to take them for some sort of seeds of new populations.

# 5. POSSIBLE EXPLANATION OF THE POOR SHOWING OF POPULATION II RELATIVE TO POPULATION I AMONG THE SOHO SUNGRAZERS

In Paper 2 I developed a simple model of Population I among the SOHO dwarf sungrazers, which showed the range of their orbital dimensions to be enormously protracted. Because these objects do not survive their first return to perihelion, their life span does not exceed their orbital period.

Table 10
List of Nominal and True Longitudes of the Ascending Node (Equinox J2000) and Assigned Population Membership of SOHO Kreutz Sungrazers Observed Exclusively with C2 Coronagraph in 2005–2007

	Noda	l long.			Nodal	long.			Nodal	l long.			Nodal	l long.	
Object	nom.		Popu- lation	Object	nom.		Popu- lation	Object	nom.		Popu- lation	Object	nom.		Popu- lation
	2005			C/2005 X4	27°.46	0°90	I	C/2006 M8	325°.64	9°09	Pe	C/2007 K7	6901	352°.79	II
	2003			C/2005 X4 C/2005 X6*	326.76	356.31	Ia	C/2006 M8*	3.37	4.89	I	C/2007 K7 C/2007 K9	357.17		Ia
C/2005 E3*	3/13°19	330°.83	III	C/2005 X7*	16.19	3.49	I	C/2006 T5	5.66	359.26	Ia	C/2007 K3 C/2007 K11	6.82	358.83	
C/2005 E9*		354.28	II	C/2005 X1 C/2005 X8	13.45	2.75	I	C/2006 T7	10.75	7.47	Pe	C/2007 K11 C/2007 K13*	10.78	8.38	
C/2005 E3*	350.21		II	C/2005 X9*	344.26	357.23	Ia	C/2006 T9	5.39	8.29	Pe	C/2007 K13	10.73	8.34	
C/2005 F5*	0.74	0.92	I	C/2005 Y4	5.31	8.09	Pe	C/2006 T10	353.81	8.88	Pe	C/2007 K14*	14.31	4.47	
C/2005 G4*	350.04	350.26	II	C/2005 Y5	349.40	1.64	I	C/2006 U12	1.57	2.35	I	C/2007 K16*	6.64	4.11	Ī
C/2005 G5	3.14	0.85	I	C/2005 Y6	322.90	3.09	Ī	C/2006 U13	356.90	5.12	Ī	C/2007 K17	5.69	4.26	
C/2005 G6	0.57	1.00	Ī	C/2005 Y10	344.36	3.86	Í	C/2006 U15	358.99	1.50	Ī	C/2007 K19*	12.41		
C/2005 G7	2.54	0.20	I	0/2000 110	011.00	0.00	-	C/2006 U16	8.59	6.36	Ī	C/2007 K20*	307.96	356.88	
C/2005 H4	2.71		Ia		2006			C/2006 V3	7.96	3.82	Ī	C/2007 K21*	16.27	358.89	
C/2005 H5	8.18	6.48	I					C/2006 V5	351.91	2.70	I	C/2007 L4*	12.48	359.25	
C/2005 H6*	309.11	330.81	III	C/2006 E4*	18.49	351.17	II	C/2006 V6	0.34	3.64	I	C/2007 L5*	340.06	352.51	II
C/2005 H8	0.59	4.40	I	C/2006 F7	3.42	7.74	Pe	C/2006 V7	0.02	3.43	Ī	C/2007 L6*	10.65	4.67	
C/2005 J3	0.41	1.18	I	C/2006 G2	353.13	8.26	Pe	C/2006 V8	357.76	5.99	I	C/2007 L7	1.29	3.53	
C/2005 J4	356.52	5.33	Ī	C/2006 G3	359.35	0.82	I	C/2006 V10	359.31	359.92	Ī	C/2007 L8*	8.56	4.54	
C/2005 J8	4.37	2.90	I	C/2006 H2	0.00	3.93	I	C/2006 W5	311.44	357.88	Ia	C/2007 L9*	8.62	4.40	
C/2005 J9	17.07		Pre-I	C/2006 H3	2.74	2.15	I	C/2006 W6	323.33	357.66	Ia	C/2007 L12*		337.28	
C/2005 J10	9.56	4.21	I	C/2006 H5	3.47	359.67	I	C/2006 W7	14.66	0.41	I	C/2007 M7*	342.27	357.41	Ia
C/2005 J11	7.81	1.42	I	C/2006 J1*	348.56	351.76	II	C/2006 X2*	28.68	5.35	I	C/2007 M9*	353.21	2.85	
C/2005 J12	7.95	2.11	I	C/2006 J2	1.27	359.48	Ia	C/2006 X3*	25.84	9.00	Pe	C/2007 R6*		329.63	
C/2005 K5	9.16	0.95	I	C/2006 J3	5.68	5.98	I	C/2006 X5	20.39	4.05	I	C/2007 S7		351.70	
C/2005 K6	2.00	0.72	I	C/2006 J6	2.91	1.67	I	C/2006 X6	1.53	3.95	I	C/2007 T11	359.32	359.12	
C/2005 K7	17.59	8.32	Pe	C/2006 J7	5.04	1.60	I	C/2006 X8*	346.90	353.12	II	C/2007 T12	352.14		
C/2005 K8	6.51	6.03	I	C/2006 J8	3.86	359.95	I	C/2006 X9*	332.65	330.64	III	C/2007 T13	9.46	8.29	
C/2005 K10	15.81	2.59	I	C/2006 J9*	9.93	5.41	I	C/2006 X11	344.66	358.64	Ia	C/2007 U4	1.80	4.74	
C/2005 L5	18.49		Pre-I	C/2006 J10*	356.70	5.01	I	C/2006 Y4*	350.75	357.34	Ia	C/2007 U6	1.28	2.51	I
C/2005 L6	330.17	0.30	I	C/2006 J11	6.41	358.21	Ia	C/2006 Y7	335.09	357.83	Ia	C/2007 U11	354.13	2.08	
C/2005 L8*	29.42	0.63	I	C/2006 J12	15.99	2.78	I	C/2006 Y8	347.22	2.87	I	C/2007 V3	4.56	6.93	Pe
C/2005 L10*		353.34	II	C/2006 K7	14.54	2.01	I	C/2006 Y9	344.25	357.39	Ia	C/2007 V5	359.55	359.65	
C/2005 L13*	334.50	336.20	$_{ m IIa}$	C/2006 K8	13.50	9.43	Pe	C/2006 Y12*	4.61	11.45	Pre-I	C/2007 V6	352.82	5.43	I
C/2005 L14*	7.70	4.44	I	C/2006 K9	14.16	1.93	I	C/2006 Y14	8.37	5.45	I	C/2007 V7	1.81	0.48	I
C/2005 M4*	4.47	0.17	I	C/2006 K10	4.77	1.65	I	C/2006 Y16	354.78	3.57	I	C/2007 V8	348.03	2.87	I
C/2005 M5*	341.52	357.28	Ia	C/2006 K12	0.13	354.83	Ia	C/2006 Y17*	13.47	6.03	I	C/2007 V12	18.14	3.55	I
C/2005 M6	341.90	0.22	I	C/2006 K13	5.31	1.86	I	,				C/2007 V13	1.12	1.57	I
C/2005 M8	337.42	7.23	Pe	C/2006 K14	6.05	359.94	I		2007			C/2007 V14	11.32	358.83	Ia
C/2005 M9*	345.73	356.55	Ia	C/2006 K15	17.35	3.11	I					C/2007 W6*	8.13	1.49	I
C/2005 M10	346.00	359.02	$_{\mathrm{Ia}}$	C/2006 K16	9.02	1.43	I	C/2007 F5	10.85	0.82	I	C/2007 W8*	28.29	353.88	II
C/2005 T10	3.30	5.46	I	C/2006 K17	15.29	3.32	I	C/2007 G2	3.25	2.74	I	C/2007 W9*	339.67	336.23	IIa
C/2005~U4	359.13	2.74	I	C/2006 K18*	8.77	5.79	I	C/2007 H4*	8.21	352.70	II	C/2007 W10*	12.23	0.64	I
C/2005~U7	10.08	13.09	Pre-I	C/2006 K19*	6.41	0.19	I	C/2007 H5	1.95	359.84	I	C/2007 W11 <sup>3</sup>	351.32	4.93	I
C/2005~U8	344.14	9.90	$\operatorname{Pre-I}$	C/2006 K20*	11.50	1.05	I	C/2007~H6	8.55	7.77	$_{\mathrm{Pe}}$	C/2007 W12	2.55	5.12	
C/2005 V2	354.90	4.67	I	C/2006 L3*	15.42	359.73	I	C/2007 H7	1.83	1.66	I	C/2007 X2	334.17	3.96	I
C/2005  V3	4.00	7.62	$_{\mathrm{Pe}}$	C/2006 L4*	345.24	3.22	I	C/2007 H8	357.26	0.07	I	C/2007 X3	315.29	0.52	I
C/2005  V5	354.74	4.95	I	C/2006 L5*	333.20	354.02	II	C/2007 H9	0.72	359.83	I	C/2007 X6	18.68	2.73	I
C/2005 V7	7.85	6.26	I	C/2006 L6*	22.17	0.80	I	C/2007 J2	0.42	0.54	I	C/2007 X11	2.32	358.81	Ia
C/2005 W10	5.51	9.62	Pre-I	C/2006 L7*	17.51	312.94	IIIa	C/2007  J4	0.66	359.97	I	C/2007 X13	305.98	7.77	$_{\mathrm{Pe}}$
C/2005 W12	6.21	2.47	I	C/2006 L8*	317.61	348.23	II	C/2007  J5	358.87	359.26	Ia	C/2007 X15*	333.02	351.31	II
C/2005 W17	19.02	9.63	$\operatorname{Pre-I}$	C/2006 M5*	37.31	356.19	Ia	C/2007  J6	2.22	5.08	I	C/2007 Y3	350.64	357.89	Ia
C/2005 X2*	14.98	10.28	$\operatorname{Pre-I}$	C/2006 M6*	41.24	5.75	I	C/2007 J8	20.64	359.26	Ia	C/2007 Y7	359.96	8.91	$_{\mathrm{Pe}}$
C/2005 X3*	14.92	6.98	Pe	C/2006 M7	356.10	1.04	I	C/2007  J10	4.42	5.40	I				

I employed a mechanism of spontaneous separation of fragments from the surface of a sizable parent comet nucleus. At the moment of its separation, a fragment shared the parent's orbital velocity but its heliocentric distance differed, in general, from the heliocentric distance of the parent's center of mass. These two conditions suffice to warrant that the fragment ended up in an orbit different, potentially very different, from the parent's. The orbital period of the fragment was shorter than the comet's for a separation from the sunward hemisphere; it was longer for a separation from the other hemisphere. In Paper 2 I

showed that the relation between the fragment's orbital period,  $P_{\rm frg}$ , and the parent comet's orbital period,  $P_{\rm par}$ , is given by an expression

$$P_{\text{frg}} = P_{\text{par}} \left[ 1 - \frac{2\Delta U}{r_{\text{frg}}^2} P_{\text{par}}^{\frac{2}{3}} \right]^{-\frac{3}{2}},$$
 (12)

where  $\Delta U$  is the difference between the heliocentric distances (in AU) in the sense "fragment minus parent's center of mass" and  $r_{\rm frg}$  is the heliocentric distance of

Table 11

List of Nominal and True Longitudes of the Ascending Node (Equinox J2000) and Assigned Population Membership of SOHO Kreutz Sungrazers Observed Exclusively with C2 Coronagraph in 2008–2010

	Nodal		Donu		Nodal		Donu		Noda	l long.	Donu		Nodal		Donu
Object	nom.		Popu- lation	Object	nom.		Popu- lation	Object	nom.		Popu- lation	Object	nom.		Popu- lation
	2008			C/2008 U10	0°.21	6°.60		C/2009 J9	356°.44	1°10		C/2009 X14	335°.57	7°.37	
				C/2008 U12	16.94	5.90		C/2009 J10	1.28	359.89	Ι	C/2009 X15*	338.27	357.84	Ia
C/2008 G3	355°.34	0°.11	I	C/2008 U14	358.70	4.40		C/2009 K6	17.31	3.60	I	C/2009 X17*	4.69	3.83	I
C/2008 G4*	359.06	358.47	Ia	C/2008 U15	356.16	359.88		C/2009 K8	14.63	1.50	Ι	C/2009 Y5	13.93	1.90	I
C/2008 G5	358.49	358.20	$_{\mathrm{Ia}}$	C/2008 U16	3.39	4.83		C/2009 K10*	357.49	359.25	$_{\mathrm{Ia}}$	C/2009 Y6	6.10	7.69	$_{\mathrm{Pe}}$
C/2008 H2	0.99	3.68	I	C/2008 V3	28.47	7.68		C/2009 K12	4.97	359.20	Ia	C/2009 Y7	12.25	3.07	I
C/2008 H6	9.59	2.60	I	C/2008 V4	347.02	1.98	I	C/2009 K13	348.01	1.86	I				
C/2008 H7	10.46	4.09	I	C/2008 V6	5.15	3.35	I	C/2009 K14*	20.68	306.41	IV		2010		
C/2008 H8	358.71	1.68	I	C/2008 W2*	359.57	5.13	I	C/2009 L3*	358.82	3.57	I				
C/2008 H9	356.87	3.91	I	C/2008 W4	359.01	0.21	I	C/2009 L5*	355.06	357.88	Ia	C/2010 F7*	325.40	330.04	III
C/2008 J7*	347.71	356.13	Ia	C/2008 W6	339.48	358.21	$_{\mathrm{Ia}}$	C/2009 L7*	17.51	2.23	I	C/2010 F11	1.29	359.00	Ia
C/2008 J8	4.75	4.89	I	C/2008 W8	358.32	358.59	$_{\mathrm{Ia}}$	C/2009 L9*	7.70	4.86	I	C/2010 G6	359.48	359.48	Ia
C/2008 J9*	1.11	358.37	Ia	C/2008 W9	14.59	1.70	I	C/2009 L10*	332.29	357.74	Ia	C/2010 H6	1.28	4.01	I
C/2008 J11	6.86	8.23	$_{\mathrm{Pe}}$	C/2008 W10	10.53	4.64	I	C/2009 L11	16.41	2.26	I	C/2010 H7	6.16	0.00	I
C/2008 J13*	20.06	358.31	Ia	C/2008 W11	16.16	1.44	I	C/2009 L12*	337.68	335.34	IIa	C/2010 H9*	7.90	1.32	I
C/2008 J15	3.15	4.54	I	C/2008 X7	6.20	358.56	Ia	C/2009 L14	343.73	354.91	Ia	C/2010 H10*	11.21	6.81	Pe
C/2008 J16	352.07	359.16	Ia	C/2008 X8	2.92	354.68	Ia	C/2009 L15*	8.54	0.06	I	C/2010 H11	357.01	1.38	I
C/2008 K1	2.03	1.22	I	C/2008 X9*	4.46	4.81	I	C/2009 L16*	4.76	4.73	I	C/2010 H12*	300.83	331.74	III
C/2008  K2	0.38	1.13	I	C/2008 X10	5.05	0.20	I	C/2009 M1	9.38	6.04	I	C/2010 J6*	277.65	351.79	II
C/2008 K3*	10.61	4.15	I	C/2008 X13*	5.02	7.80	Pe	C/2009 M5	15.77	359.25	Ia	C/2010 J8	11.55	1.29	I
C/2008 K5*	3.56	4.60	I	C/2008 X14	359.61	2.19	I	C/2009 M6	7.02	4.16	I	C/2010 J9	354.51	359.87	I
C/2008 K8*	32.42	1.34	I	C/2008 Y4	6.02	6.20	I	C/2009 M7	357.01	358.31	Ia	C/2010 J10	335.07	356.18	Ia
C/2008  K9	0.12	357.74	Ia	C/2008 Y5	9.72	1.57	I	C/2009 T4	1.52	359.13	Ia	C/2010 J11*	5.86	5.68	I
C/2008 K11	35.40	356.31	Ia	C/2008 Y9*	352.91	358.24	Ia	C/2009 T6	1.90	5.65	I	C/2010 J12	355.55	359.62	I
C/2008 L4*	2.40	4.93	I	,				C/2009 T7	1.10	359.87	I	C/2010 J13	2.25	4.67	I
C/2008 L5*	358.23	358.69	Ia		2009			C/2009 T9	6.97	4.07	I	C/2010 J15	6.48	0.18	I
C/2008 L8*	9.40	313.27	IIIa					C/2009 U8*	268.04	339.44	IIa*	C/2010 J16*	352.84	4.45	I
C/2008 L12*	15.36	8.21	Pe	C/2009 E5*	333.68	326.15	III	C/2009 V4	14.96	4.39	I	C/2010 K3*	331.64	334.85	IIa
C/2008 L13*	356.62	357.92	Ia	C/2009 F10	3.50	356.26	Ia	C/2009 W6	11.04	7.64	Pe	C/2010 K4	350.10	355.25	Ia
C/2008 M1*	350.46	357.12	Ia	C/2009 G2*	323.24	329.35	III	C/2009 W9	355.03	4.81	I	C/2010 K5*	8.03	5.57	I
C/2008 M2*		6.56	Pe	C/2009 G4	353.14	1.68		C/2009 W10	327.86	359.04	Ia	C/2010 K7	339.79	2.20	I
C/2008 M3	12.00	4.40	I	C/2009 G5	3.27	358.01	Ia	C/2009 W11	10.73	2.47	I	C/2010 K8*	25.12	356.16	Ia
C/2008 M4*			Ia	C/2009 G6	358.51	359.11	Ia	C/2009 W12	0.44	5.15	I	C/2010 K9	4.58	358.85	Ia
C/2008 M5	22.08	7.76	Pe	C/2009 H3*	337.23	348.67		C/2009 W13*		336.55	IIa	C/2010 K10*	351.20	5.87	I
C/2008 M6		359.03	Ia	C/2009 H4	4.59	5.93		C/2009 W14*		357.39	Ia	C/2010 K11*	355.29	5.03	I
C/2008 M7	336.23	0.96	I	C/2009 H5*	283.73	331.48		C/2009 W15	346.50	357.23	Ia	C/2010 K12*	20.29	2.25	I
C/2008 N3	354.62		Ia	C/2009 H6	357.07	359.82		C/2009 W16	9.97	6.71	Pe	C/2010 L6*	36.96	358.10	Ia
C/2008 N7	333.88	7.13	Pe	C/2009 H7	357.44	359.83		C/2009 X4*	27.54	317.47	IIIa	C/2010 L7	357.90	1.38	I
C/2008 T12	5.60	5.11	I	C/2009 J1	1.30	5.00		C/2009 X5	324.36	5.85	I	C/2010 L8	314.94	356.59	Ia
C/2008 U2	359.41		Ia	C/2009 J2	3.94	3.90		C/2009 X6*	326.42	8.63	Pe	C/2010 L9	11.97	4.94	I
C/2008 U3	357.94		I	C/2009 J4*	329.50	342.22		C/2009 X7		358.75	Ia	C/2010 L10	7.91	1.33	Ī
C/2008 U5*	335.03	349.86	II	C/2009 J5*	349.05	2.65		C/2009 X8	18.23	9.94		C/2010 L10 C/2010 L12	332.95	1.78	Ī
C/2008 U8	356.22	6.66	Pe	C/2009 J7*	0.60	358.40		C/2009 X10	10.70	359.83	I	C/2010 L15*	25.90	312.29	IIIa
C/2008 U9	0.67	1.67	I	C/2009 J8	3.55	4.41		C/2009 X11	11.09	6.82		C/2010 L10*	5.90	0.43	I
-, -000 00	0.01	1.51	-	=, =000 00	0.00	1.11	-	5,2000 1111	11.00	0.02	- 0	5, <b>2</b> 010 E10	0.00	0.10	

the fragment's separation (also in AU). Note that when the orbital period is in years,  $P_{\rm par}^{2/3}$  numerically equals the parent's semimajor axis in AU and the second term in the brackets becomes dimensionless, as expected.

Applying this formula to the SOHO sungrazers of Population I, whose parent was, in the framework of the contact-binary model, the Great Comet of 1106 (X/1106 C1), I assumed that an ensemble of fragments separated from the entire surface of the comet at perihelion. For the sake of argument I adopted that the nucleus extended for 50 km along the radius vector, so that  $\Delta U$  varied from -25 km to +25 km (or from  $-\frac{1}{6} \times 10^{-6}$  AU to  $+\frac{1}{6} \times 10^{-6}$  AU). A SOHO-like swarm of dwarf comets was returning to perihelion starting in the late 14th century (the fragments at  $\Delta U \simeq -25$  km) and it will continue for nearly 80,000 yr (fragments at

 $\Delta U \simeq +25$  km), even though at dramatically lower rates. In about 3000 yr from now the rate was in Paper 2 predicted to drop about ten times from today's.

Examining the production of SOHO comets in Population II, I now assume that their birth coincided with the splitting of the Chinese comet of 1138 into the Great September Comet of 1882 (C/1882 R1) and comet Ikeya-Seki (C/1965 S1). Sekanina & Kracht (2022) derived for the 1138 comet a perihelion distance of 1.73  $R_{\odot}$  and argued that its breakup into the 1882 and 1965 sungrazers took place nearly  $2\frac{1}{2}$  hr after perihelion at a heliocentric distance of 4.15  $R_{\odot}$  or 0.0193 AU. For the diameter of the 1138 parent the authors adopted a value of 60 km, so that  $\Delta U$  varied in the range from -30 km to +30 km. The orbital period of the 1138 comet was  $P_{\rm par} = 754$  yr (Sekanina & Kracht 2022), so that Equation (12) gives

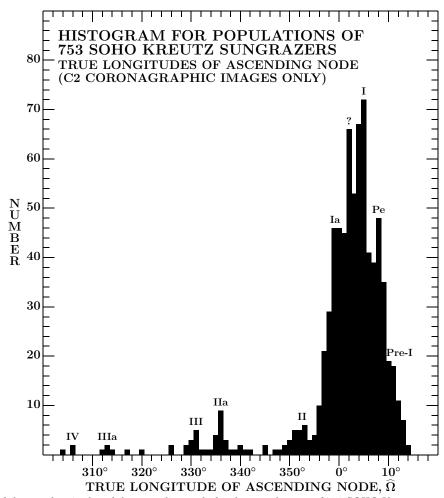


Figure 2. Histogram of the true longitudes of the ascending node for the complete set of 753 SOHO Kreutz sungrazers from 1997 to 2010, whose orbits were derived by Marsden exclusively from the astrometry of C2 coronagraphic images (a minimum of five positions). The nine populations are marked. Population Pe is considered a side branch of Population I. The two peaks of Population I now dominate the distribution of the nodal longitudes. On the other hand, Populations Ia and Pre-I are hidden by the swollen wings of, respectively, Populations I and Pe. Compared to Figure 1, Populations II through IV are changed little or not at all. The Population I-to-II abundance ratio is estimated at not less than 14:1.

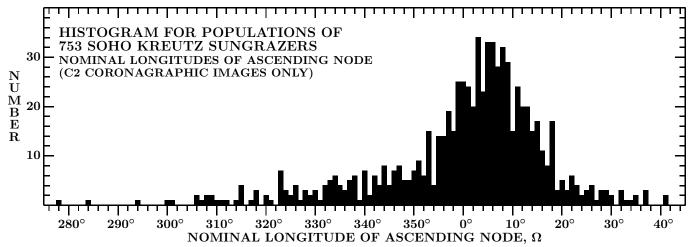


Figure 3. Histogram of the nominal longitudes of the ascending node, derived by Marsden for the same set of 753 SOHO Kreutz sungrazers, as in Figure 2. Another single entry is at  $\Omega=268^{\circ}$ . The distribution of the nodal longitudes looks noisy and much broader, an effect of the normal component of the sublimation-driven nongravitational acceleration. The peak is poorly defined, but rather close to the nodal longitude of the Great March Comet of 1843, and its size is barely one half the size of the most prominent peak of Population I in Figure 2.

at the two limits of  $\Delta U$  the orbital periods of 663 yr and 867 yr. This simple model predicts that the fragments should have been returning to perihelion over a period of about two centuries between AD 1801 and 2005. The swarm of Population II is thus predicted to cease in the middle of the investigated SOHO database. Given the uncertainties of the estimate, one is justified to make a preliminary conclusion that a possible reason for the poor showing of the Population II SOHO comets is the physical termination of the stream because of the dynamical constraints. Future observations will show whether this conclusion is correct.

### 6. CLOSING COMMENTS

This study exploits the opportunity offered by the fixed slope of the relationship between the nominal longitude of the ascending node and the nominal latitude of perihelion among the SOHO Kreutz sungrazers. This feature puts forward an option of portraying the distribution of their population membership in a histogram of the true longitude of the ascending node, a method implemented in this paper for the first time. The database is limited to the dwarf sungrazers observed (on at least five occasions) exclusively with the C2 coronagraph on board the SOHO spacecraft, whose imager has a small enough pixel size to allow, unlike the C3 coronagraph, fairly accurate astrometry. Even though the Kreutz sungrazers detected in C2 as well as in at least one of the COR2 coronagraphs on board the two spacecraft of the Solar Terrestrial Relations Observatory (STEREO) — one is no longer operational at present — have orbital elements of higher quality than those imaged with C2 alone, too few such objects are available for a meaningful statistical

By introducing the true longitude of the ascending node,  $\widehat{\Omega}$ , equaling its nominal value that fits the Kreutz system's standard latitude of perihelion, each sungrazer is assigned a single parameter, which approximately corrects the motion for effects of the normal component of the sublimation-driven nongravitational acceleration. The histogram for a revised set of 220 select Kreutz sungrazers displays the nine populations, previously detected in the plots of the two nominal quantities for a smaller set of 193 sungrazers. In the histogram, all nine populations are apparent, but Population I shows two peaks located nearly symmetrically in  $\widehat{\Omega}$  relative to the nodal longitude of the Great March Comet of 1843.

The limited set of 220 select SOHO Kreutz sungrazers is biased deliberately to reduce the overwhelming contribution from Populations I and Pe and thereby to allow the less prominent Populations Ia and Pre-I to stand out. The limited set is also used to single out groups of the Kreutz sungrazers related to one another by sharing essentially the same value of an orbital element. However, because of the lack of algorithm, the nominal perihelion distance could not be converted to a true perihelion distance, so this element provides no information on the fragmentation process that gradually modifies the size distribution of SOHO-like fragments in a stream with time. On the other hand, the true longitude of the ascending node and the perihelion time are both free from major effects of the nongravitational forces, which makes the statistical averages of their quadratic differences of diagnostic value in constraining the preferred locations of fragmentation events along the orbit. Fragmentation appears to have proceeded along the entire orbit, both before and after aphelion. The separation velocities, although difficult to determine, may have been as high as  $\sim 1~{\rm m~s^{-1}}$ . If rotational in nature, they would suggest rapid, out-of-control tumbling of the fragments.

Next, I augmented the revised set of select objects to all SOHO Kreutz sungrazers, for which Marsden determined an orbit and which were imaged exclusively with the C2 coronagraph (at least on five occasions) to obtain a more representative abundance ratio between Populations I and II, as well as to detect potential changes in the other populations. I described pitfalls encountered in an effort to recognize the C2-only objects and determined that in the augmented set of 753 SOHO sungrazers Population I overwhelmed Population II at a ratio of at least 14:1. Of the other populations, Pe remained clearly visible in the histogram in Figure 2, but Ia and Pre-I were not prominent enough to avoid being essentially overrun by the wings of Populations I and Pe, respectively. As a result, Populations Ia and Pre-I showed up merely as minor bulges on the slopes of the histogram. On the other hand, Populations II through IV changed very little or

Clearly of interest was to compare the histograms of the *true* and *nominal* longitudes of the ascending node. The difference between the two was shown to be enormous, the relatively narrow range of the nodal longitudes and the discrete population peaks in the former contrasting with a much wider range and a noisy, pseudo-Gaussian distribution of the longitudes in the latter. The magnitude of either of the two prominent peaks of Population I's true nodal longitudes is in Figure 2 about twice the magnitude of the maximum of the flat distribution of nominal nodal longitudes in Figure 3.

The present investigation confirms the existence of the nine populations among the SOHO Kreutz sungrazers discovered in Paper 1. The higher peak of Population I is probably related directly to the Great March Comet of 1843, while the lower peak at a (true) nodal longitude of 1–2° is likely to refer to another side branch similar to Pe, except that, unlike C/1963 R1, its naked-eye member is still to be discovered. Although the high abundance ratio of Population I to Population II could be affected by temporal issues in fragment release, the increasingly dramatic drop in the number of detected sungrazers on the side of Population II is in line with the fragmentation scenario proposed in Paper 1 and plainly visible from Figure 6 of Paper 2: following the primary breakup of the progenitor, ever smaller amounts of the surviving mass of Lobe II were available, as one proceeds from Fragment II to Fragments IIa\*, III, IIIa, and IV, where the first phase of the advancing process of cascading fragmentation appears to finally come to an end. Populations II, IIa, III, IIIa, and IV are seen in Figures 1 and 2 to rather faithfully emulate the early trends in the proposed evolution of the Kreutz system, even though mass-wise on scales orders of magnitude smaller.

This research was carried out at the Jet Propulsion Laboratory, California Institute of Technology, under contract with the National Aeronautics and Space Administration.

## REFERENCES

Battams, K., & Knight, M. M. 2017, Phil. Trans. Roy. Soc. A, 375,

Kreutz, H. 1901, Astron. Abhandl., 1, 1 Marsden, B. G. 1967, AJ, 72, 1170 Marsden, B. G. 1989, AJ, 98, 2306

Marsden, B. G. 1990, in Asteroids, Comets, Meteors III, ed. C.-I. Lagerkvist, H. Rickman, & B. A. Lindblad (Uppsala: Universitet), 393

Marsden, B. G. 2005, Annu. Rev. Astron. Astrophys., 43, 75 Marsden, B. G., & Williams, G. V. 2008, Catalogue of Cometary Orbits 2008, 17th ed. Cambridge, MA: Minor Planet Center/ Central Bureau for Astronomical Telegrams, 195pp

Sekanina, Z. 2000, ApJ, 542, L147

Sekanina, Z. 2021, eprint arXiv:2109.01297 (Paper 1)

Sekanina, Z. 2022, eprint arXiv:2211.03271 (Paper 2)

Sekanina, Z., & Chodas, P. W. 2012, ApJ, 757, 127 (33pp) Sekanina, Z., & Kracht, R. 2015, ApJ, 801, 135 (19pp)

Sekanina, Z., & Kracht, R. 2022, eprint arXiv:2206.10827