Understanding the swap Monte Carlo algorithm in a size-polydisperse model glassformer

Niklas Küchler and Jürgen Horbach

Institut für Theoretische Physik II: Weiche Materie,

Heinrich-Heine-Universität Düsseldorf, Universitätsstraße 1, 40225 Düsseldorf, Germany

(Dated: May 9, 2023)

The dynamics of a polydisperse model glassformer are investigated by augmenting molecular dynamics (MD) simulation with swap Monte Carlo (SMC). Three variants of the SMC algorithm are analyzed with regard to convergence and performance. We elucidate the microscopic mechanism responsible for the drastic speed-up of structural relaxation at low temperature. It manifests in a stepwise increase of the mean squared displacement when the time scale between the application of swap sweeps is significantly larger than a characteristic microscopic time scale. Compared to Newtonian dynamics, with the hybrid MD-SMC dynamics the glass transition shifts to a lower temperature and a different temperature dependence of the localization length is found.

I. INTRODUCTION

The swap Monte Carlo (SMC) algorithm [1–3] has been proven successful to efficiently equilibrate glassforming liquids with a size polydispersity [4–15]. SMC introduces trial moves attempting to exchange the diameters between particles. In combination with conventional canonical Monte Carlo (MC) or molecular dynamics (MD) simulation, a dynamics is realized where the positional changes of the particles are accompanied by the fluctuations of their diameters. Ninarello *et al.* [5] optimized a model toward such a hybrid MC-SMC or MD-SMC dynamics to obtain ultrastable amorphous solid states. These states are comparable to those realized in experiments of structural glassformers and are far out of reach for any conventional MC or MD simulation.

Apart from the issue of generating well-equilibrated samples, the investigation of hybrid MC-/MD-SMC dynamics has been used to discuss fundamental aspects of the glass transition. SMC provides a proper sampling of the canonical ensemble on a frozen configuration (see also below) and thus its use does not affect thermodynamic properties of liquid and amorphous solid states in equilibrium. Based on this fact, Wyart and Cates [16] argued that the observed acceleration of the dynamics via SMC is not consistent with theories that explain the glass transition in terms of a growing static length scale. Via the analysis of the Hessian of soft- and hard-sphere systems, Brito et al. [8] associated the speed-up due to SMC with the appearance of soft-elastic modes. They also demonstrated that the jamming transition is strongly altered by SMC. An interesting simulation study of a twodimensional polydisperse soft-sphere system by Gopinath et al. [14] introduced a swap model where only a selected fraction of particles can swap locally with neighboring particles. The authors interpreted the resulting "defect diffusion" in terms of a kinetically constrained lattice model. For such a lattice system, the kinetically constrained East model, Gutiérrez et al. [17] showed that swap moves lead to the suppression of dynamic heterogeneities, as also seen in polydisperse structural glassformers (see, e.g., Ref. [15]).

The SMC dynamics has also been investigated in the framework of dynamic theories that predict a transition from a liquid to a non-ergodic amorphous solid, varying a control parameter such as temperature T or packing density η . In this manner, Szamel [18, 19] added a swap term to the mode coupling theory (MCT) [20] equations for a binary hard-sphere system. Here, MCT predicts a liquidsolid transition at a critical packing fraction η_c that depends on the size ratio of the hard-sphere species. While η_c is around 0.515 without swaps, it increases up to about 0.535 with swaps. Note that a similar shift of the glass transition was found in the framework of a replica liquid theory by Ikeda et al. [21, 22]. The dynamic MCT transition is intimately related to the cage effect, i.e., each particle is localized in a cage formed by the neighboring particles. According to MCT, in the non-ergodic solid state, the particles are trapped in their cages. However, upon decreasing the packing density toward η_c (or increasing the temperature toward a critical T_c), the length l that quantifies the localization of the particles in their cages increases toward a critical value l_c at which the amorphous solid becomes unstable and transforms to a liquid state. In this sense, l_c can be interpreted in terms of a Lindemann criterion for amorphous solids [20]. Remarkably, Szamel's MCT as well as the replica approach by Ikeda *et al.* indicate that with swaps the value of l_c is significantly smaller than without swaps.

The latter theoretical approaches predict that swaps lead to a modification of the cage dynamics and a shift of the kinetic glass transition. However, these works do not provide a microscopic picture on how swaps change the structural relaxation of particles without affecting static equilibrium properties of the system. In the present work, we use hybrid MD-SMC simulations of a polydisperse model glassformer to address this issue and thus elucidate why swaps accelerate the dynamics so drastically.

A central idea of our work is to disentangle the effects of diameter fluctuations from the Newtonian dynamics of the particles. To this end, we first consider the application of swap moves on a given equilibrated configuration, keeping the positions of the particles fixed. We discuss different SMC algorithms, specified by the proposal probability with which the particle pairs for a diameter exchange are selected. Here, in particular, we find that a size-bias SMC scheme (or swap-sector scheme in Ref. [23]), selecting only particle pairs that have a similar diameter, is more efficient than the standard SMC where one randomly chooses a pair of particles. With a diameter correlation function, we estimate the number of swap sweeps, $s_{\rm rel}$, required to thermalize the diameter configuration on a fixed set of particle positions (here, one sweep corresponds to N trial swaps, where N is the number of particles). At low temperatures, we find $s_{\rm rel} \approx 3$ for the size-bias SMC and $s_{\rm rel} \approx 13$ for the standard SMC. This information is used in a second step where we consider the full hybrid MD-SMC dynamics. First, we show that MD-SMC can be used to properly adjust the temperature of the system without the need for another thermostat. Then, to study the structural relaxation, we vary the time $t_{\rm MD}$ between swap sweeps. We identify the "physically" (however not computationally) most efficient MD-SMC scheme, for which $s_{\rm rel}$ sweeps are performed every integration time step Δt , i.e., $t_{\rm MD} = \Delta t$. Choosing a sufficiently large $t_{\rm MD}$ at low temperatures allows to infer the effect of the swap moves. After $s_{\rm rel}$ sweeps, the diameter permutation *instantaneously* imposes a new cage geometry around each particle. Then, during the subsequent MD part, the particles shift to new mean positions on a *microscopic time scale*. In this sense, this mechanism explains the drastic speed-up of the dynamics. It is reflected, e.g., in plateau steps of the mean squared displacement (MSD). The step-like behavior turns into a continuous increase of the MSD when $t_{\rm MD} = \Delta t$ is chosen. In the latter case we find, in agreement with the MCT prediction, that the glass transition shifts to a lower temperature in comparison to the pure Newtonian dynamics, accompanied by a smaller critical localization length l_c .

The next section II is on the interaction model and the simulation details. Sec. III presents the theory of SMC, assuming a fixed set of particle coordinates. Furthermore, we introduce three different SMC schemes with regard to the selection of particle pairs for the swap trial moves. In Sec. IV, we study the relaxation dynamics of particle diameters using SMC on fixed particle configurations. The full hybrid MD-SMC dynamics is analyzed in Sec. V. Finally, we draw conclusions in Sec. VI.

II. MODEL AND SIMULATION DETAILS

A. Model

Interaction model. The model of the polydisperse glassforming system that we use in this work was proposed by Ninarello *et al.* [5]. We consider N particles with varying diameters $\sigma = \sigma_1, \ldots, \sigma_N$ and identical masses m in a cubic box of volume $V = L^3$, using periodic boundary conditions. As specified below, the diameters are chosen according to a probability density f. In the following, positions and momenta of the particles are respectively denoted by the vectors \mathbf{r}_i and \mathbf{p}_i , i = 1, ..., N. The velocity \mathbf{v}_i of particle i is given by $\mathbf{v}_i = \mathbf{p}_i/m$. The particles move according to Hamilton's equations of motion with a Hamilton function H = K + U. Here, $K = \sum_{i=1}^{N} \mathbf{p}_i^2/m$ is the kinetic energy and the total potential energy U can be written as

$$U = \sum_{i=1}^{N-1} \sum_{j>i}^{N} u(r_{ij}/\sigma_{ij}), \qquad (1)$$

$$u(x) = u_0 \left(x^{-12} + c_0 + c_2 x^2 + c_4 x^4 \right) \Theta(x_c - x), \quad (2)$$

where the function u describes the interaction between a particle pair (i, j), separated by the distance $r_{ij} =$ $|\mathbf{r}_i - \mathbf{r}_j|$. The argument of u is scaled by the "interaction diameter" σ_{ij} that is related to the diameters σ_i and σ_j , as specified below. With the Heaviside step function Θ a dimensionless cutoff $x_c = 1.25$ is introduced. The unit of energy is defined by u_0 . The constants $c_0 = -28/x_c^{12}$, $c_2 = 48/x_c^{14}$, and $c_4 = -21/x_c^{16}$ ensure continuity of u at x_c up to the second derivative.

The interaction diameter σ_{ij} introduces a *non-additivity* of the particle diameters,

$$\sigma_{ij} = \frac{\sigma_i + \sigma_j}{2} \left(1 - 0.2 |\sigma_i - \sigma_j| \right) \,, \tag{3}$$

which is a significant ingredient to the model to suppress crystallization and demixing [5]. This is especially important when the swap Monte Carlo is used, since this algorithm provides the equilibration of samples at very low temperatures, where models with additive diameters become increasingly prone to crystallization.

Polydispersity. Now we specify how we select the particle diameters σ_i . The target distribution f of the diameters is defined via the probability density

$$f(s) = \begin{cases} As^{-3}, & \sigma_{\rm m} \le s \le \sigma_{\rm M}, \\ 0, & \text{otherwise.} \end{cases}$$
(4)

Here, a minimum $\sigma_{\rm m}$ and maximum diameter $\sigma_{\rm M}$ are introduced. The normalization condition $\int f(s) ds = 1$ sets $A = 2/(\sigma_{\rm m}^{-2} - \sigma_{\rm M}^{-2})$. The unit of length is defined as the expectation value of the diameter, $\bar{\sigma} = \int \sigma f(\sigma) d\sigma$. This implies $\sigma_{\rm M} = \sigma_{\rm m}/(2\sigma_{\rm m} - 1)$. The distribution f has one degree of freedom left, which is fixed by the choice $\sigma_{\rm m} = 0.725$. Then the upper bound is given by $\sigma_{\rm M} =$ $29/18 = 1.6\overline{1}$ and the amplitude by $A = 29/22 = 1.3\overline{18}$. The degree of polydispersity δ can be defined via $\delta^2 =$ $\int (s - \bar{\sigma})^2 f(s) ds/\bar{\sigma}^2$, so that $\delta \approx 22.93\%$. In our work the ratio $\sigma_{\rm M}/\sigma_{\rm m} = 20/9 = 2.\overline{2}$ deviates by less than 0.24% from the value 2.219 reported in Ref. [5].

Deterministic diameter choice. In Ref. [5] the diameters σ were chosen randomly and independently from the density f. Different from this stochastic approach,

3

we use a deterministic method that we extensively compared to the stochastic approach in Ref. [15]. The deterministic method has the following advantages: (i) It leads to smaller finite-size effects, as the "most representative sample" [24] is used for any system size N. Statistical outliers are prevented in this way. This is especially important for glassforming liquids at low temperatures, which are very sensitive to density fluctuations. (ii) The histogram of the diameters converges to f faster than for the stochastic approach. (iii) A quenched disorder in the diameters is excluded, which would otherwise be present and superimpose sample-to-sample fluctuations. The latter point is not crucial to our analysis though, since we do not investigate sample-to-sample fluctuations here.

For the deterministic method the N diameters are constructed as follows. In the first step, we introduce N + 1equidistant nodes $h_i = i/N$, $i = 0, \ldots, N$, along the codomain [0, 1] of the cumulative distribution function $F(s) = \int_{-\infty}^{s} f(\sigma) d\sigma$. The pre-images $s_i = F^{-1}(h_i)$ are well-defined, since F is strictly monotonic and thus bijective when restricted to $[\sigma_m, \sigma_M]$. Finally, the diameters σ_i are defined via $\sigma_i^3 = N \int_{s_{i-1}}^{s_i} \sigma^3 f(\sigma) d\sigma$. This scheme provides the same set of diameters for each sample. More details can be found in Ref. [15].

B. Simulation details

Simulation methods. In all simulated samples, the number density is fixed to N/V = 1. The temperature T is used as a control parameter. For the parts that include molecular dynamics (MD) simulations, we numerically integrate the equations of motion via the velocity form of the Verlet algorithm with a time step $\Delta t = 0.01 t_0$. Here, $t_0 = \bar{\sigma} \sqrt{m/u_0}$ defines the unit of time. Eventually, for the hybrid scheme (MD-SMC) combining MD with SMC as introduced in [10], we apply $N \times s$ elementary SMC trials after every $t_{\rm MD}$ simulation time of MD dynamics. Here, N trials define one sweep, so that s defines an SMC density in a system-size-independent way. One elementary SMC trial refers to an attempt to exchange the diameters of a single pair of particles according to the Metropolis criterion. Which of the N(N-1)/2 pairs are chosen depends on the proposal probability (also called a priori probability), defining the specific SMC variant. Three different variants will be discussed in Sec. III. Unless noted otherwise, we apply the standard SMC variant for which a random particle pair is chosen.

Equilibration protocol. To equilibrate the samples, we use the hybrid MD-SMC scheme with $t_{\rm MD} = 0.25$ and s = 1. Only during equilibration, we couple the system to the Lowe-Andersen thermostat [25] for identical masses m with a frequency $\Gamma_{\rm T} = 4$ and a cutoff $R_{\rm T} = x_c$. For different system sizes (specified by the number of particles, N = 256, 500, 2048, and 8000), we prepare 60 samples, respectively. Each sample is equilibrated at different temperatures T according to the following protocol. We start with the assignment of N diameters as described in the previous subsection. The particles are placed on a face-centered-cubic lattice in the cubic box of length L, eventually with cavities in the case that $N \neq 4n^3$ for all natural numbers n. The velocities \mathbf{v}_i are initialized with a constant absolute value as $\mathbf{v}_i^2 = 3T/m$ at the very high temperature T = 5, but each with a random orientation. We subtract the mean momentum $\sum_{i=1}^{N} \mathbf{p}_i / N$ from each \mathbf{p}_i to set the total momentum vector to zero. Then, the initial crystal is melted for a simulation time of $t = 2 \times 10^3$ with a short time step $\Delta t = 10^{-3}$ while the hybrid MD-SMC scheme and the Lowe-Andersen thermostat is applied. After that, we cool to T = 0.3 for the same duration. Then, for each of the target temperatures T, a long run for a time span $t = 10^5$ is performed with a time step $\Delta t = 0.01$. Then, we switch off the SMC algorithm and continue each simulation for another $t = 0.8 \times 10^5$, during which the mean total energy \overline{H} and fluctuations with the standard deviation std(H) are calculated for each run separately. After that, we simulate for $t = 0.2 \times 10^5$. Here, as soon as the condition $|H - \bar{H}| < 0.01 \times \text{std}(H)$ is satisfied, we switch off the thermostat to ensure that the energy H is constant for the remaining time.

As shown in Ref. [15], for temperatures $T \gtrsim 0.06 \equiv T_{\rm g}^{\rm SMC}$, the prepared samples are fully equilibrated. Here, $T_{\rm g}^{\rm SMC}$ is the glass-transition temperature for MD-SMC. We do not observe any signs for ordering processes above $T_{\rm g}$, consistent with Ref. [5]. As a reference point, for pure MD simulations in the microcanonical ensemble (NVE), the glass-transition temperature is around $T \approx 0.10$.

We draw pseudorandom numbers with the *Mersenne Twister* algorithm [26]. A different seed for each sample is used to ensure independent sequences.

III. SMC ON A FROZEN CONFIGURATION

In this section, we give an explicit mathematical description of the swap Monte Carlo algorithm (SMC) when applied to a fixed set of coordinates. By exchanging particles, SMC samples from a constrained phase space, the space of all particle permutations of a given configuration. Mathematically, SMC represents a discrete-time Markov chain, created via the Metropolis-Hastings algorithm [27] with the canonical distribution as a target distribution. We analyze three different SMC variants that only differ with respect to the proposal probability, i.e. the selection of particle pairs: (i) the standard SMC in Sec. III B, which allows transpositions between all particles, (ii) a local SMC, for which only neighboring particles are exchanged in Sec. IIIC, and (iii) a size-bias SMC, which only selects particles with *similar diameters* in Sec. IIID. We discuss under which conditions each SMC variant converges.

A. Mathematical description

Notation. We denote phase-space coordinates as a matrix $x \in \mathbb{R}^{6 \times N}$. Here the *n*-th column of xcontains all coordinates of particle n, i.e., $x_{:,n} = (r_n^x, r_n^y, r_n^z, p_n^x, p_n^y, p_n^z)^{\mathrm{T}}$, where r_n^k and p_n^k are components of the vectors \mathbf{r}_n and \mathbf{p}_n , respectively. Similarly, the diameters of the particles are given by $\sigma = (\sigma_1, \ldots, \sigma_N) \in \mathbb{R}^{1 \times N}$. In the following, we consider an arbitrary initial configuration x_0 .

Transpositions τ_{ij} . Starting from x_0 , each SMC algorithm below subsequently performs transpositions. A transposition τ_{ij} of particles $i \neq j$ is defined as

$$\left(\tau_{ij}(x)\right)_{:,n} = \begin{cases} x_{:,i} & \text{if } n = j, \\ x_{:,j} & \text{if } n = i, \\ x_{:,n} & \text{otherwise.} \end{cases}$$
(5)

This corresponds to an exchange of columns i and j in a configuration x. Trivially, a transposition conserves the total momentum.

Permutations π . From an algebraic perspective, a composition of transpositions is a permutation π . The reverse is also true: each permutation can be written as the composition of transpositions, such that the set \mathcal{P} of all permutations is given by

$$\mathcal{P} = \left\{ \prod_{k=1}^{K} \tau_{i_k j_k} \mid K \in \mathbb{N}, \, i_k \neq j_k \in \{1, \dots, N\} \right\}, \quad (6)$$

with

$$\prod_{k=1}^{K} \tau_{i_k j_k} = \tau_{i_K j_K} \circ \dots \circ \tau_{i_1 j_1}.$$

$$(7)$$

 \mathcal{P} defines a group where the group operation is the composition, \circ . The number of elements in \mathcal{P} is $|\mathcal{P}| = N!$.

Symmetry. A permutation of the coordinates x is equivalent to the inverse of the same permutation of the diameters σ . This symmetry can be formulated in terms of the Hamilton function H as

$$H(\pi(x) \mid \sigma) = H(x \mid \pi^{-1}(\sigma)), \qquad \forall \pi \in \mathcal{P}.$$
 (8)

This identity can be verified as follows: Applying a permutation π simultaneously to the coordinates x as well as the diameters σ is just a re-labeling of the particles. Thus, we have $H(\pi(x)|\pi(\sigma)) = H(x|\sigma)$, from which Eq. (8) follows. Note that here we assume identical particle masses in the model definition. Otherwise one had to incorporate the different masses into a generalized parameter matrix $\sigma \in \mathbb{R}^{2 \times N}$. Equation (8) implies that in simulations computationally efficient diameter exchanges can be used (right-hand side of Eq. (8)), but we can interpret their effect in terms of a sampling from a phase space at a fixed σ (left-hand side of Eq. (8)).

Phase space Γ_{x_0} . By sequentially applying swap moves, we sample from a discrete phase space Γ_{x_0} and

eventually visit the set of all N! possible permutations π of the configuration x_0 :

1

$$\Gamma_{x_0} = \{ \pi(x_0), \ \pi \in \mathcal{P} \} \,. \tag{9}$$

Note that Γ_{x_0} has exactly the same number of elements as \mathcal{P} , since $\mathbf{r}_i \neq \mathbf{r}_j$ for $i \neq j$ is guaranteed by the pair interaction potential u. We emphasize that Γ_{x_0} is only a subset of the total phase space of the hybrid MD-SMC dynamics.

Target distribution W. The Metropolis-Hastings algorithm involves a target distribution W. We impose the canonical distribution with a temperature parameter T_{SMC} on the phase space Γ_{x_0} , i.e.,

$$W(x) = Z_{x_0}^{-1} e^{-H(x|\sigma)/(k_B T_{\rm SMC})}, \qquad x \in \Gamma_{x_0}, \quad (10)$$

$$Z_{x_0} = \sum_{\pi \in \mathcal{P}} e^{-H(\pi(x_0)|\sigma)/(k_B T_{\text{SMC}})}.$$
 (11)

Here Z_{x_0} is the partition sum with respect to the frozen configuration x_0 . Note that for the sake of readability we leave out the index x_0 from the target distribution W and other expressions below.

Metropolis-Hastings algorithm. SMC uses the Metropolis-Hastings algorithm [27] to construct a Markov chain $(x_0, x_1, x_2, ...)$. In each of the following SMC schemes, the same target distribution W (defined above) is used, starting from the configuration x_0 . Assume a configuration x_{n-1} at "time" step n-1. To obtain the next configuration x_n , one first generates a trial configuration x_* from a proposal probability $q(.|x_{n-1})$. The choice of q(.|.) defines the different SMC variants, discussed below. The trial configuration x_* is accepted with a probability $\alpha(x_{n-1}, x_*)$. If it is accepted, $x_n := x_*$, otherwise it is rejected, setting $x_n := x_{n-1}$. Here, the acceptance probability is defined as

$$\alpha(x,y) = \min\left(1, \frac{W(y)q(x|y)}{W(x)q(y|x)}\right).$$
(12)

We will show that the proposal probability q for each of the SMC schemes considered below is symmetric, i.e., q(x|y) = q(y|x), so that the acceptance probability α simplifies to the special case of the *Metropolis criterion*,

$$\alpha(x,y) = \min\left(1, e^{-[H(y|\sigma) - H(x|\sigma)]/(k_B T_{\rm SMC})}\right).$$
(13)

Convergence. Now we discuss the conditions under which the SMC algorithm converges to the target distribution W. The transition probability P(y|x) to migrate from a state x to a state y is a conditional probability,

$$P(y|x) = \alpha(x, y)q(y|x).$$
(14)

Since the state space Γ_{x_0} is finite, $|\Gamma_{x_0}| = N! < \infty$, P(y|x) can be identified with a finite-dimensional transition matrix **P**. The matrix notation demands that we count the state space and uniquely identify each state

with one of these numbers. Similarly, let us denote the *n*step transition probability to migrate from state x to y after n steps by $P^{(n)}(y|x)$. Here the Kolmogorov-Chapman equation [28] hold for all $n, m \ge 0$,

$$P^{(n+m)}(y|x) = \sum_{z \in \Gamma_{x_0}} P^{(m)}(y|z) P^{(n)}(z|x).$$
(15)

They can be used to express $P^{(n)}(y|x)$ by the associated entry of the matrix \mathbf{P}^n . By construction, the Metropolis-Hastings method satisfies the *detailed-balance condition*

$$W(x)P(y|x) = W(y)P(x|y), \qquad (16)$$

which is also called *reversibility of the chain*. It guarantees that W is a *stationary distribution* of the Markov chain, in the sense that

$$\sum_{x \in \Gamma_{x_0}} W(x)P(y|x) = W(y).$$
(17)

In general, the existence of a stationary distribution itself is not sufficient to imply convergence. Before we state a theorem of convergence, we first need to define the properties *aperiodicity* and *irreducibility*.

Aperiodicity. If a return to state x can only occur in a multiple of k steps, then x is said to have a period of k. The period k of a state x is formally defined as

$$k(x) = \gcd\left\{n \ge 1 \mid P^{(n)}(x|x) > 0\right\},$$
 (18)

where gcd denotes the greatest common divisor. The Markov chain is said to be aperiodic if at least one state x is aperiodic in the sense that k(x) = 1.

The Metropolis-Hastings algorithm with (i) a canonical distribution W [cf. Eqs. (10) and (11)] as a target distribution and with (ii) a symmetric proposal probability q is also called Metropolis algorithm. In this case, the Markov chain is aperiodic under very weak physical conditions: Consider that any state $x \in \Gamma_{x_0}$ exists from which a state $x_*(x)$ with a higher energy can be proposed. Formally, this means that we assume $q(x_*(x)|x) > 0$ and $H(x|\sigma) < H(x_*(x)|\sigma)$. Then, there is a finite probability to reject x_* , cf. Eq. (13), since $\alpha(x, x_*) < 1$. Therefore, $P^{(1)}(x|x) \ge (1 - \alpha(x, x_*))q(x_*|x) > 0$ and thus k(x) = 1.

Irreducibility. A state y is said to be accessible from another state x if the probability to transition from x to y in a finite number of steps is finite, i.e., if an integer $k(x, y) \ge 0$ exists with $P^{(k)}(y|x) > 0$. If x is accessible from y and y from x, then both states are said to communicate. Communication defines an equivalence relation, whereby the maximal sets of communicating states represent equivalence classes. A Markov chain is said to be irreducible if each state communicates with each of the other states, i.e., the whole state space is one communicating class.

Ergodic theorem [28]. Assume that a Markov chain is irreducible, aperiodic, and that a stationary distribution

W exists. Then, W is the only stationary distribution and the Markov chain converges to W, in the sense that

$$\lim_{n \to \infty} P^{(n)}(y|x) = W(y). \tag{19}$$

This type of weak convergence states that, no matter in which state x we currently are, after a sufficient number of steps we reach any state y with probability W(y).

In the following, three SMC schemes are discussed. For each variant, we introduce the algorithm, calculate its corresponding proposal probability q, and show that qis symmetric. The question of convergence comes down to whether the Markov chain is irreducible, since the Metropolis method ensures that (i) the target distribution W is a stationary distribution, and (ii) aperiodicity is guaranteed except for trivial configurations x_0 .

B. Standard SMC

The standard SMC, to be introduced below, was first applied to binary mixtures [1, 2, 29, 30]. In the case of a polydisperse system, one randomly chooses a particle pair (i, j) from a given configuration $x \in \Gamma_{x_0}$ and attempts a transposition to obtain the trial configuration $x_* = \tau_{ij}(x)$. Since each transposition is attempted with the same probability, the proposal probability q(.|x) is a uniform distribution on the space of transpositions of x,

$$q(y|x) = \begin{cases} \frac{2}{N(N-1)}, & \text{if } i \neq j \text{ exist} : y \equiv \tau_{ij}(x), \\ 0, & \text{otherwise.} \end{cases}$$
(20)

The symmetry q(y|x) = q(x|y) holds since $\tau_{ij}(\tau_{ij}(x)) = x$.

In the following we show that the Markov chain of the standard SMC converges to the target distribution W. First, we note that the Markov chain is *aperiodic* (except for trivial energetically degenerated configurations x_0 , as discussed before) and that W is a *stationary distribution*. Both statements hold since SMC is a Metropolis algorithm. As a next step, irreducibility will be shown; then all three conditions of the ergodic theorem above are satisfied, so that convergence toward W is established in the sense of Eq. (19).

Proof of irreducibility. Let $x, y \in \Gamma_{x_0}$ be any configurations from the phase space of particle permutations, as introduced above. Since $y = \pi_1(x_0)$ and $x = \pi_2(x_0)$ for some $\pi_1, \pi_2 \in \mathcal{P}$, we can write $y = \pi(x)$ with $\pi = \pi_1 \circ \pi_2^{-1}$. According to group theory, every permutation can be written as a composition of transpositions. This means $\pi = \prod_{k=1}^{K} \tau_{i_k j_k}$ for a $K \in \mathbb{N}$ and transpositions $\tau_{i_k j_k}$. Let us now recursively define $z_k := \tau_{i_k j_k}(z_{k-1})$ with $z_0 := x$. This implies $z_K \equiv y$. From the Kolmogorov-Chapman Eq. (15), the inequality $P^{(K)}(y|x) \geq \prod_{k=1}^{K} P(z_k|z_{k-1})$ follows, which describes that the probability to transition from x to y in K steps along any path is greater than (or equal to) the probability to transition along the unique path specified by

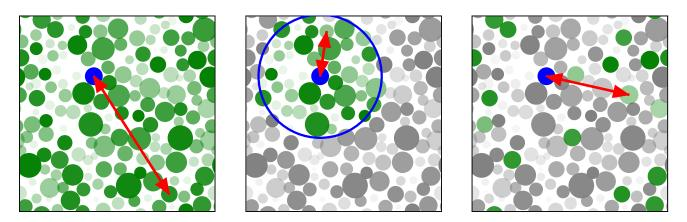


FIG. 1. Illustration of three SMC algorithms: standard (left), local (mid), and size-bias SMC (right panel). For a given blue particle, the green particles represent all of its *allowed* transposition candidates. One of the possible swap attempts is indicated by a red arrow. The grey particles are not allowed to be exchanged with the blue one. For the standard SMC, transpositions between all particle pairs are considered. For the local SMC, only neighbors of the blue particle are allowed candidates, as indicated by the open blue circle. For the size-bias SMC, only particles with a similar diameter are considered.

the K transpositions. Now, by definition (14), we express the one-step transition probability $P(z_k|z_{k-1}) = \alpha(z_{k-1}|z_k)q(z_k|z_{k-1})$ via the acceptance probability (13) and proposal distribution (20). Both probabilities are finite; it is $q(z_k|z_{k-1}) > 0$ because $z_k = \tau_{i_k j_k}(z_{k-1})$ is a transposition of z_{k-1} . Therefore, we have $P^{(K)}(y|x) > 0$, i.e., the state y is accessible from x. Since the states x, y are arbitrary, the Markov chain is irreducible by definition.

C. Local SMC

The local SMC was introduced by Fernandez *et al.* [3]. The idea of this method is to only exchange particles for which the distance $r_{ij} \equiv |\mathbf{r}_i - \mathbf{r}_j|$ is smaller than a parameter $\Delta r > 0$. Given a configuration $x \in \Gamma_{x_0}$, let $\mathcal{N}(x)$ denote the list of all particles which have at least one neighbor,

$$\mathcal{N}(x) = \{ i = 1, \dots, N \mid \exists j \neq i : r_{ij} < \Delta r \}.$$
 (21)

For $\Delta r \gtrsim 1$ and dense liquid samples with number density N/V = 1 considered in our work, we have $\mathcal{N}(x) = \{1, \ldots, N\}$ for all typical configurations. Analogously, let $\mathcal{N}_i(x)$ be the list of all the neighbors of a particle i,

$$\mathcal{N}_i(x) = \{ j = 1, \dots, N \mid j \neq i, r_{ij} < \Delta r \}.$$
 (22)

In the trivial case where no neighboring particles at all exist, $|\mathcal{N}(x)| = 0$, we propose $x_* = x$ such that q(x|x) = 1. In the non-trivial case, the local SMC algorithm first randomly picks a particle $i \in \mathcal{N}(x)$, subsequently chooses a random neighbor $j \in \mathcal{N}_i(x)$, and then proposes the transposition $x_* = \tau_{ij}(x)$. The corresponding proposal

probability is

$$q(y|x) = \begin{cases} \frac{1}{|\mathcal{N}(x)|} \left(\frac{1}{|\mathcal{N}_i(x)|} + \frac{1}{|\mathcal{N}_j(x)|} \right), & \text{if } \exists i \in \mathcal{N}(x) \\ & \wedge \exists j \in \mathcal{N}_i(x) : \\ & y \equiv \tau_{ij}(x), \\ 0, & \text{otherwise.} \end{cases}$$

$$(23)$$

The sum in the first row accounts for the two possibilities by which a transposition $\tau_{ij}(x)$ can be proposed with the algorithm: One option is to first choose the particle *i* and then to pick $j \in \mathcal{N}_i(x)$. The second option is to first choose *j* and then select $i \in \mathcal{N}_i(x)$.

One can show the symmetry q(y|x) = q(x|y) as follows: The neighbors of particle *i* in configuration *x* are the same as the neighbors of particle *j* in configuration $y = \tau_{ij}(x)$, since *j* now occupies the former coordinates of *i*. This means that $\mathcal{N}_j(y) = \mathcal{N}_i(x)$. Similarly, the particles with neighbors remain the same, i.e., $\mathcal{N}(x) = \mathcal{N}(y)$.

Regarding the question of convergence, in the most general case, irreducibility of the SMC Markov chain depends on the relation between the swap range Δr and the frozen configuration x_0 (and thus the density and the temperature at which x_0 was prepared). In the case that Δr is too small (smaller than the typical distance between neighboring particles), there might exist distinct communicating classes (separated clusters of particles), between which particles cannot be exchanged.

A sufficient condition for the convergence of the local SMC, which should be satisfied in typical configurations of dense liquids, can be obtained as follows. We assume that for any two particles (i, j) we can find a path from i to j along a chain of neighboring particles. Formally, this means that particle indices i_k exist such that $\mathbf{r}_i - \mathbf{r}_j = \sum_{k=1}^{K} \mathbf{r}_{i_k} - \mathbf{r}_{i_{k+1}}$ is a telescoping sum with $|\mathbf{r}_{i_k} - \mathbf{r}_{i_{k+1}}| < \Delta r$ for all $k = 1, \ldots, K$. Note that $i_1 \equiv i$ and $i_{K+1} \equiv j$. Then, the transposition τ_{ij} can be obtained by a sequence of swaps between neighboring particles, $\tau_{ij} = \left(\prod_{k=1}^{K-1} \tau_{i_{K-k}i_{K-k+1}}\right) \circ \left(\prod_{k=1}^{K} \tau_{i_ki_{k+1}}\right)$. This expression means that we first sequentially swap particle *i* until we reach *j* and then reversely swap *j* along the same path to the former position of *i*. Now that we can realize *any* transposition with a finite sequence of the local SMC, also *any* permutation can be obtained, cf. Eq. (6). Thus we can transition from any state to any other in a finite number of steps with a finite probability (for more mathematical details, see the proof of irreducibility for the standard SMC). Hence the Markov chain is irreducible by definition and it converges according to the ergodic theorem above in the sense of Eq. (19).

From the local SMC, the standard SMC can be recovered in the limit $\Delta r \to \infty$. In our simulations the algorithms are identical if $\Delta r \ge L\sqrt{3}/2$.

In the introduction of the local SMC algorithm in Ref. [3], an erroneous assumption about the proposal probability q was made. Here the authors did not take into account the second summand in the first row of Eq. (23), and thus the proposal probability q that they assumed was not symmetric. With this q, an incorrect expression for the acceptance probability was obtained.

The local SMC might be well suited as a potential candidate for a parallelized implementation of SMC.

D. Size-bias SMC

The size-bias SMC was introduced in a work by Brumer and Reichman [23] who referred to this method as "swap-sector Monte Carlo". The idea of this variant is to avoid attempts of transpositions which are rejected with a high probability due to a large difference between the diameters. The anatomy of the size-bias SMC is similar to the local SMC, except that the metric to identify "neighboring" particles is applied within the diameter space with a cutoff $\Delta \sigma > 0$. Formally, we adopt exactly the same algorithm and definitions as in Sec. III C, but we replace r_{ij} by $|\sigma_i - \sigma_j|$ and Δr by $\Delta \sigma$. Note that we do not take into account the non-additivity of the diameters in the calculation of $\Delta \sigma$.

While the convergence of the local SMC generally depends on the configuration x_0 , the convergence of the size-bias Markov chain toward the target distribution Wcan always be ensured by the choice of a sufficiently large system size N: again, the question of convergence boils down to whether all states communicate with each other (irreducibility). To this end, we have to show that we can realize any permutation with the size-bias SMC. Here, the argumentation is as follows. As before, we only need to show that *any* transposition τ_{ij} between any two particles (i, j) can be realized, because each permutation can be written as a composition of transpositions, see Eq. (6). The apparent problem for the size-bias SMC is, however, that only transpositions between *similar* diameters are allowed. To this end, let us first assume, without loss of generality, that the diameters σ_k are sorted in any order. For any given $\Delta \sigma > 0$, we can choose a sufficiently large system size N such that $|\sigma_{k+1} - \sigma_k| < \Delta \sigma$ for all $k = 1, \ldots, N - 1$. This means that each particle has a smaller and a larger "neighbor" within the cutoff $\Delta \sigma$, except for the boundary particles. Note that this assumes a deterministic method [15] to choose the diameters in the polydisperse model, as well as a compact domain of the diameter distribution density f, cf. Sec. II A. Then, each transposition τ_{ij} can be obtained by swapping sequentially only between particles with a similar diameter: $\tau_{ij} = \left(\prod_{j=i-1}^{j-i-1} \tau_{ij} - \sigma_{ij} \right) \circ \left(\prod_{j=i-1}^{j} \tau_{ij} - \sigma_{ij} \right)$

$$\tau_{ij} = \left(\prod_{k=1}^{j-i-1} \tau_{(j-k)j}\right) \circ \left(\prod_{k=i+1}^{j} \tau_{ik}\right).$$

An efficient implementation of the proposal part of the size-bias SMC with pseudo code reads:

$\mathbf{i} = \text{RNDM}_{\text{INTEGER}}(\text{generator}); // \text{random particle p}[\mathbf{i}]$	1
while(true){	2
$\mathbf{j} = \text{RNDM}_{\text{INTEGER}}(\text{ generator });$	3
dij = fabs(p[i].sigma - p[j].sigma) // distance i to j	4
if(dij < DS && j != i) break;	5
}	6

This short code snippet illustrates the simplicity of the algorithm: in comparison to the standard SMC, we only add the calculation of $|\sigma_i - \sigma_j|$ alias "dij" in line 4 and a float comparison "dij < DS" in line 5.

For our model, the size-bias SMC outperforms the local as well as the standard SMC, as we will show in Sec. IV.

IV. NUMERICAL RESULTS FOR SMC ON A FROZEN CONFIGURATION

In this section we consider swap Monte Carlo (SMC) on a frozen configuration x_0 and evaluate the performance of the three SMC schemes introduced above. To this end, we determine the acceptance rate P_{accept} , a diameter correlation function C_{σ} , and a relaxation time s^{rel} . For an initial configuration x_0 that was equilibrated at a specific temperature T before, cf. Sec. II B, we now apply SMC at the same temperature, i.e., $T_{\text{SMC}} = T$ in Eq. (13). In this sense, the numerical results of this section can be transferred to the *equilibrium* simulations with hybrid MD-SMC in Sec. V.

Acceptance rate P_{accept} . In Fig. 2, we show the acceptance rate P_{accept} of trial swaps as a function of temperature T. Here, P_{accept} is calculated by dividing the number of accepted attempts x_* by the total number of attempts of a Markov chain of length $10^3 \times N$, averaged over 60 initial configurations x_0 with N particles each. Under equilibrium conditions, i.e., for temperatures $T > T_{\rm g}^{\rm SMC} \approx 0.06$, the acceptance rates are above 8.4% for all three specified SMC methods.

In the work of Fernandez *et al.* [3], local SMC for a binary system is proposed, resulting in a larger acceptance rate P_{accept} than for the standard SMC. In contrast, for our polydisperse model, the local SMC with $\Delta r = 1.5$ has a slightly smaller P_{accept} than the standard scheme.

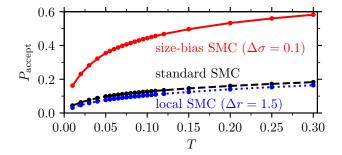


FIG. 2. Probability P_{accept} of accepting a trial diameter exchange as a function of temperature T for three SMC schemes.

This qualitatively different behavior presumably results from a different chemical ordering in a binary and a polydisperse system.

We want to emphasize that P_{accept} is not a suitable measure to compare the *performance* of SMC algorithms. This will become clear for the size-bias SMC below: while decreasing $\Delta \sigma$ always leads to higher acceptance rates, the SMC moves between too similar diameters are inefficient. Instead, we will now propose a diameter relaxation function as a reasonable performance measure. From this correlation function, we shall infer that the local SMC is inferior to the standard SMC for any Δr (for our model system at a low temperature T = 0.065).

Diameter autocorrelation function C_{σ} . An appropriate quantity to compare the performance of the different SMC methods is a diameter (auto-)correlation function $C_{\sigma}(s)$, applying swaps (permutations) of the diameters on fixed phase-space coordinates x_0 , cf. Eq. (8). In order to measure the elapsed "time" s in a system-size independent way, we use the number of swap sweeps; here one sweep is defined as N elementary SMC trials. The function $C_{\sigma}(s)$ quantifies the time correlation of a diameter fluctuation $\sigma_i(s) - \sigma_{\rm av}$ around the average diameter $\sigma_{\rm av} = \frac{1}{N} \sum_{i=1}^{N} \sigma_i \approx \bar{\sigma}$. It is defined by

$$C_{\sigma}(s) = \frac{\mathbb{E}\left[\sum_{i=1}^{N} (\sigma_i(s) - \sigma_{\rm av})(\sigma_i(0) - \sigma_{\rm av})\right]}{\mathbb{E}\left[\sum_{i=1}^{N} (\sigma_i(0) - \sigma_{\rm av})^2\right]}.$$
 (24)

Here, $\mathbb{E}[.]$ denotes an expectation value with respect to the Markov chain as well as the distribution of initial configuration x_0 . In practice, we use only one realization of the Markov chain at a given x_0 and then average over the ensemble of 60 independent samples x_0 .

In Fig. 3a, we show $C_{\sigma}(s)$ for different temperatures T. One observes that in the long-time limit the correlation function decays onto a well-defined temperature-dependent plateau,

$$C_{\sigma}^{\infty} := \lim_{s \to \infty} C_{\sigma}(s) > 0.$$
⁽²⁵⁾

A finite value means that the system keeps some memory of its initial diameter configuration forever. From a nu-

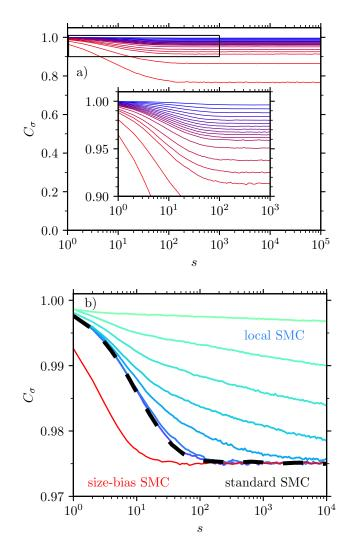


FIG. 3. Correlation function C_{σ} as a function of time *s* (corresponding to the number of swap sweeps) in frozen configurations, averaged over 60 samples with N = 2048 particles each. a) Standard SMC for different temperatures T = 1, 0.5, 0.3, 0.25, 0.2, 0.15, 0.12, 0.11, 0.1, 0.09, 0.08, 0.07, 0.06, 0.05, 0.04, 0.03, 0.02, 0.01, changing the color with decreasing temperature from red to blue. b) At the fixed temperature T = 0.065 for the standard SMC (black dashed line), the size-bias SMC with $\Delta \sigma = 0.1$ (red line), and the local SMC for $\Delta r = 1$, 1.25, 1.5, 1.75, 2, 3, 4 (with increasing Δr the color of the curves changes from turquoise over blue to purple).

merical perspective, large values $C_{\sigma}(s) > 0.75$, even at a very high temperature T = 1, imply that the "allowed" diameter fluctuations within a frozen configuration are rather small.

Figure 3b shows $C_{\sigma}(s)$ at a fixed temperature T = 0.065 for the three SMC variants. For the size-bias SMC (red line, $\Delta \sigma = 0.1$), the function $C_{\sigma}(s)$ decays much faster than for the standard SMC (black dashed line), which in turn outperforms the whole set of local SMC algorithms (Δr increases from turquoise over blue to purple

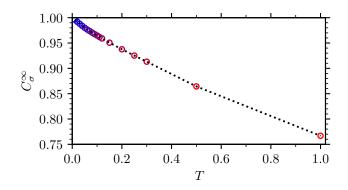


FIG. 4. Plateau $C_{\sigma}^{\infty} \equiv \lim_{s \to \infty} C_{\sigma}(s)$ as a function of T.

lines). Upon increasing Δr for the local SMC, $C_{\sigma}(s)$ continuously approaches that of the standard SMC. Already for $\Delta r = 3$ the curves of the local and standard SMC are very close. This finding is relevant with respect to a possible parallelization of SMC using the local SMC. Independent of the SMC variant, the function $C_{\sigma}(s)$ seems to approach the same plateau value C_{σ}^{∞} as $s \to \infty$; this numerical result is an implication of our analytical result from Sec. III, that each SMC scheme converges to the same target distribution W (under the conditions elaborated in Sec. III).

Figure 4 shows the plateau height C^{∞}_{σ} as a function of temperature T. The function $C^{\infty}_{\sigma}(T)$ is monotonically decreasing, which means that the lower T is, the smaller is the "accessible" diameter space of each particle. This finding represents an analogy to the cage effect, where an increasing localization of the particles upon decreasing Tcan be observed (see below).

Relaxation time s^{rel} . To quantify how fast SMC "thermalizes" the diameters, we first measure the decay of $C_{\sigma}(s)$ onto the plateau C_{σ}^{∞} with a normalized correlation function $\tilde{C}_{\sigma}(s)$, and then define a relaxation time s^{rel} . To this end, we introduce

$$\tilde{C}_{\sigma}(s) = \frac{C_{\sigma}(s) - C_{\sigma}^{\infty}}{C_{\sigma}(0) - C_{\sigma}^{\infty}}.$$
(26)

In Fig. 5, we display \tilde{C}_{σ} as a function of s for the standard SMC at the same temperatures T as in Fig. 3a. We define a relaxation time s^{rel} via

$$\tilde{C}_{\sigma}(s^{\mathrm{rel}}) = e^{-1}.$$
(27)

If we ignore the lowest five temperatures $T < T_{\rm g}^{\rm SMC}$ corresponding to glassy non-equilibrium states, we find a relaxation time $s^{\rm rel} \approx 10$, almost independent of the temperature T.

Figure 6 shows the relaxation time s^{rel} as a function of the parameter $\Delta \sigma$ of the size-bias SMC for the temperatures T = 0.065, 0.1, and 0.3. We observe that $s^{\text{rel}}(\Delta \sigma)$ has a minimum, $\Delta \sigma_{\min}(T)$. For the specified temperature range we have $0.1 \leq \Delta \sigma_{\min} \leq 0.2$. Since we are interested in optimizing SMC at low temperatures close to

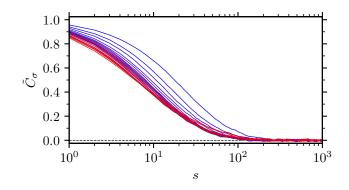


FIG. 5. Correlation function $\tilde{C}_{\sigma}(s)$, see Eq. (26), as a function of SMC sweeps s in frozen coordinates. Temperatures T increase from blue to red, see the caption of Fig. 3a.

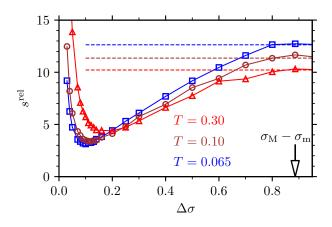


FIG. 6. Relaxation time $s^{\rm rel}$ as a function of the parameter $\Delta \sigma$ of the size-bias SMC for three different temperatures T. The dashed horizontal lines denote the relaxation times of the standard SMC. The black arrow marks $\sigma_{\rm M} - \sigma_{\rm m}$, the difference between the maximum and minimum diameter.

the numerical glass-transition temperature $T_{\rm g}^{\rm SMC} \approx 0.06$, we propose $\Delta \sigma_{\rm min} = 0.1$ as the optimized value for this model system. The existence of a minimum for the sizebias SMC is intuitively clear: while too large $\Delta \sigma$ lead to "unnecessary" SMC trials which are rejected most of the times, too small values are also inefficient since then only very similar diameters are exchanged such that the swap moves have essentially no effect.

Computational efficiency. Above, we have quantified the "physical" performance of the different SMC schemes in terms of the diameter correlation function $C_{\sigma}(s)$. However, this does not fully account for the computational efficiency, for which the computational load has to be considered as well. We find that the three considered SMC variants can be implemented efficiently, as we demonstrated with the code snippet in Sec. III D. Their computational load is similar, as we will see below in Fig. 11 in Sec. V.

V. HYBRID MD-SMC DYNAMICS

Definition and parameters. In this section we analyze the hybrid MD-SMC dynamics, introduced in Ref. [10]. This dynamics consists of microcanonical (NVE) molecular dynamics (MD) simulation where, periodically after a time interval $t_{\rm MD}$, s consecutive swap sweeps are inserted. Here, one sweep is defined by N subsequent elementary SMC attempts to exchange the diameters of particle pairs while the coordinates are frozen, as defined in Sec. III. The numerical results presented below refer to the standard SMC scheme, however the same results are expected for the other two variants. Their efficiency is different but with the choice of appropriate parameters they sample from the same target distribution.

Following Ref. [10], we define the SMC frequency

$$f_{\rm SMC} = \frac{s}{t_{\rm MD}} \tag{28}$$

to fully characterize MD-SMC by these three parameters, among which only two are independent. In the following, we will refer to MD-SMC with a specific choice of $t_{\rm MD}$ and s as SMC($t_{\rm MD}, s$). By a comprehensive analysis of SMC($t_{\rm MD}, s$) with varying $t_{\rm MD}$ and s, we give insight into the mechanism of the drastically accelerated structural relaxation. Before that, we demonstrate that the system is properly thermostatted when coupled to SMC. Unless noted otherwise, we use $t_{\rm MD} = 0.01 \equiv \Delta t$ as a default value in the following.

A. MD-SMC as a thermostat

The sole addition of SMC to microcanonical MD can be used to adjust the temperature T of the system. Thus, it is not necessary to couple MD to a thermostat such as the Nosé-Hoover or the Berendsen thermostat [31], or the Lowe-Andersen thermostat applied in our equilibration protocol, cf. Sec. IIB. To see this, we perform the following protocol: We start from equilibrated configurations at the initial temperature $T_0 = 0.30$, followed by MD-SMC simulation at a target temperature $T_{\rm SMC}$ that enters the Metropolis criterion of the swap moves, cf. Eq. (13). We determine the instantaneous temperature $T := \langle \frac{2K}{3N} \rangle$, averaged over 60 simulations, via the kinetic energy K of a sample with N particles.

Figure 7a shows the instantaneous temperature T as a function of time t for the target temperatures $T_{\rm SMC} =$ 0.07 (dashed lines) and $T_{\rm SMC} = 0.50$ (solid lines), i.e., a very low and a relatively high temperature (see below). For the frequencies $f_{\rm SMC} \in \{10^{-1}, 1, 10^2\}$, both target temperatures are approached on a time scale that decreases with increasing frequency $f_{\rm SMC}$. A nonmonotonic behavior occurs for $f_{\rm SMC} = 10^5$, where the time scale increases again.

For a quantitative analysis, let us introduce the relax-

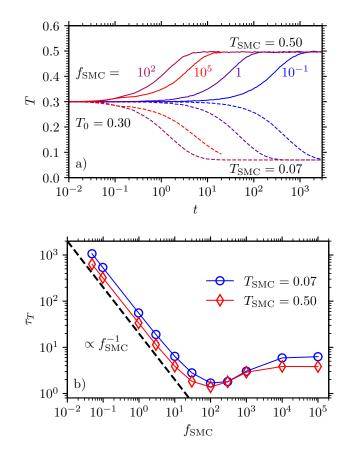


FIG. 7. a) Instantaneous temperature T as a function of time t with MD-SMC dynamics ($t_{\rm MD} = 0.01$). The initial temperature is $T_0 = 0.30$ for each curve. Two different target temperatures $T_{\rm SMC}$ are imposed (cf. Metropolis criterion of swap trial moves, Eq. (13)); results for $T_{\rm SMC} = 0.07$ are shown as dashed lines and $T_{\rm SMC} = 0.50$ as solid lines. The frequency $f_{\rm SMC}$ is varied for both $T_{\rm SMC}$, as indicated. b) Relaxation time τ_T , see Eq. (29), as a function of frequency $f_{\rm SMC}$ for the two target temperatures $T_{\rm SMC}$ used in a). The dashed black line indicates a proportionality $\tau_T \propto f_{\rm SMC}^{-1}$.

ation time τ_T of the temperature, defined by

$$\frac{T(\tau_T) - T_{\rm SMC}}{T_0 - T_{\rm SMC}} = e^{-1}.$$
(29)

Figure 7b shows τ_T as a function of $f_{\rm SMC}$ for $T_{\rm SMC} = 0.07$ and $T_{\rm SMC} = 0.50$. The quantitative behavior is very similar in both cases. For $f_{\rm SMC} \lesssim 10$, we observe $\tau_T \propto f_{\rm SMC}^{-1}$. Then, upon increasing $f_{\rm SMC}$, the relaxation time τ_T reaches a shallow minimum at a value $\tau_T^{\rm min} \approx 2$ around $f_{\rm SMC}^{\rm min} \approx 10^2$. For larger $f_{\rm SMC}$, τ_T increases mildly and then saturates at the values $\tau_T \approx 6$ for $T_{\rm SMC} = 0.07$ and $\tau_T \approx 4$ for $T_{\rm SMC} = 0.50$. The saturation of τ_T can be understood from our findings for SMC on a frozen configuration in Sec. IV. Here, we saw that about $s^{\rm rel} \approx 10$ swap sweeps are required for the decay of the diameter correlation function onto a plateau. By performing more than $s^{\rm rel}$ swap sweeps per microscopic time scale $t_{\rm mic} \approx 0.2$ (to

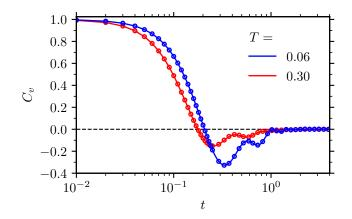


FIG. 8. Velocity correlation function $C_v(t)$ for N = 8000particles and the two temperatures T = 0.06 and T = 0.30, computed with pure NVE dynamics (solid lines) and with NVE dynamics subjected to a singular distortion at t = 0(circles). The distortion is defined as a full thermalization of diameters by performing $10^3 \times N$ swap attempts.

be defined shortly), we expect a saturation of the MD-SMC dynamics with respect to the speed with which the target temperature is approached. The swap frequency at which this saturation threshold is approached can be estimated as $f_{\rm SMC}^* = s^{\rm rel}/t_{\rm mic} \approx 50$ which roughly corresponds to the "onset" of the shallow minimum in τ_T . The reason for the increase from $f_{\rm SMC}^{\rm min}$ to the final saturation above $f_{\rm SMC}^{\rm min}$ is however not clear to us.

A microscopic time scale $t_{\rm mic}$ can be estimated via the first zero-crossing of the velocity autocorrelation function

$$C_v(t) = \langle \mathbf{v}(t)\mathbf{v}(0) \rangle / \langle \mathbf{v}^2(0) \rangle.$$
(30)

Thus, the microscopic time scale is given by $t_{\rm mic} = \min\{t | C_v(t) = 0\}$. As we shall see below, a similar estimate of $t_{\rm mic}$ is the location of the maximum of the derivative of the mean squared displacement. As can be inferred from Fig. 8 for the two temperatures T = 0.06 and T = 0.30, the microscopic time scale is $t_{\rm mic} \approx 0.2$. Note that the temperature dependence of $t_{\rm mic}$ is very weak for $T \in [0.06, 0.30]$, as expected.

Temperature shift? As already reported in Ref. [10], there can be a problem with a slight temperature shift if one chooses $t_{\rm MD} = 0.01$, which coincides with the time step $\Delta t = 0.01$. Here, we show that this is not a principal problem of the choice of a very small time $t_{\rm MD}$. Instead, it is a numerical problem with regard to the integration of the equations of motion and can be simply solved by choosing a smaller time step. This is demonstrated in Fig. 9, plotting the instantaneous (but sampleaveraged) temperature T as a function of time t for the example $T_{\rm SMC} = T_0 = 0.30$, choosing $f_{\rm SMC} = 1000$ with $t_{\rm MD} = 0.01$ and the two integration time steps $\Delta t = 0.01$ (green curve) and $\Delta t = 0.002$ (blue curve). For the pure NVE dynamics (brown curve), the time step $\Delta t = 0.01$ is sufficiently small to maintain the correct temperature. In

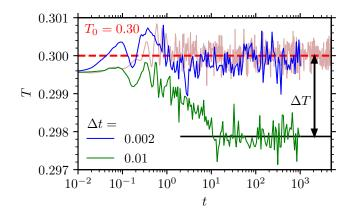


FIG. 9. Instantaneous temperature T as a function of time t at $T_{\rm SMC} = T_0 = 0.30$. For NVE dynamics (brown curve), MD-SMC with the default time step $\Delta t = 0.01$ (green curve), and MD-SMC with $\Delta t = 0.002$ (blue curve). For the MD-SMC dynamics, $f_{\rm SMC} = 1000$ with $t_{\rm MD} = 0.01$ is chosen. Curves are averaged over 60 samples (each with N = 2048 particles).

contrast, for the MD-SMC dynamics with the same time step, a relative temperature shift $|T - T_0|/T_0 \approx 0.7\%$ occurs. With a smaller time step $\Delta t = 0.002$, one avoids this shift within the accuracy of our measurement. We have checked that the small shift for $\Delta t = 0.01$ has a negligible effect on the properties reported below and thus we keep using the time step $\Delta t = 0.01$ in the following.

Microscopic equilibrium. We have seen that MD-SMC guarantees a correct thermostatting of the system, provided that the time step for the integration of the equations of motion is sufficiently small. Now we show that, after the application of swap moves in frozen coordinates, the particle velocities remain in equilibrium (during the subsequent MD time – remember that SMC *itself* does not affect the velocity distribution at all). To this end, we reconsider the velocity autocorrelation function in Fig. 8. Here, the solid lines refer to standard NVEdynamics, while the circles correspond to NVE dynamics with an imposed singular distortion of the system at time t = 0 by performing $10^3 \times N$ swap trials. That the circles are on top of the solid lines indicates that the Maxwell-Boltzmann velocity distribution is stationary during MD-SMC simulation. In this sense, MD-SMC seems to preserve microscopic equilibrium.

B. Structural relaxation

In this section we investigate the structural relaxation with MD-SMC and aim at elucidating the mechanisms how MD-SMC affects dynamic processes. The starting point for all simulations discussed below are configurations that were fully equilibrated via MD-SMC. For the analysis of the dynamics, we consider the mean squared displacement (MSD),

$$MSD(t) = \left\langle (\mathbf{r}(t) - \mathbf{r}(0))^2 \right\rangle, \qquad (31)$$

and the self-part of the overlap function,

$$Q(t) = \langle \Theta(a - |\mathbf{r}(t) - \mathbf{r}(0)|) \rangle.$$
(32)

In these definitions, the angular brackets $\langle . \rangle$ indicate the particle as well as ensemble average, $\mathbf{r}(t)$ is the particle position vector at time t, Θ the Heaviside-step function, and a = 0.3 a microscopic length scale. We use the overlap function Q(t) to define a relaxation time τ via

$$Q(\tau) \equiv e^{-1}.\tag{33}$$

For the results below, we have chosen $t_{\rm MD} = \Delta t \equiv 0.01$ and thus we vary $f_{\rm SMC}$ via the parameter s, cf. Eq. (28).

In Fig. 10a, we show the time dependence of the overlap function Q at a low temperature T = 0.07. For pure NVE dynamics ($f_{\rm SMC} = 0$), we observe that Q(t) falls onto a plateau the value of which is close to one. Thus the system behaves like an amorphous solid on the considered time scales. In fact, the glass-transition temperature of NVE dynamics is $T_{\rm g}^{NVE} \approx 0.10$ if one considers time scales up to about 10^5 . Upon increasing the swap frequency $f_{\rm SMC}$, the time scale on which Q(t) decays first rapidly decreases and eventually saturates for $f_{\rm SMC} \gtrsim 10^3$.

In Fig. 10b, the relaxation time τ , as extracted from Q(t), is displayed as a function of inverse temperature 1/T for different values of $f_{\rm SMC}$. Note that a similar plot is shown in Ref. [10]. As pointed out in this work, even at very small frequencies (the smallest one here is $f_{\rm SMC} = 0.0125$, red curve) the gap in τ between NVE and SMC, $\Delta \tau := \tau_{NVE} / \tau_{SMC}$, covers several orders of magnitude at low T. This gap increases upon decreasing T. Upon increasing $f_{\rm SMC} \gtrsim 10^3$ (corresponding to $s \gtrsim 10$ here), there is the aforementioned saturation of τ . For the most efficient parameters, we have $\Delta \tau \approx 0.5 \times 10^4$ at T = 0.09. If one extrapolates τ for NVE dynamics below T = 0.09, as done in Ref. [10], the gap $\Delta \tau$ covers many more orders of magnitude. In this sense, the gap between simulations and experiments of glassforming liquids is eventually closed.

Asymptotic SMC_{∞}. As observed in Fig. 10, variation of the number of sweeps $s \propto f_{\rm SMC}$, cf. Eq. (28), interpolates between two limiting cases of MD-SMC dynamics: (i) for s = 0 (or $f_{\rm SMC} = 0$), pure NVE dynamics is recovered and (ii) for $s \to \infty$ ($f_{\rm SMC} \to \infty$), MD-SMC is "physically most efficient" in the sense of a minimum relaxation time τ . Formally, we define

$$\mathrm{SMC}_{\infty} := \mathrm{SMC}(t_{\mathrm{MD}} \to 0, \ s \to \infty)$$
 (34)

$$\approx$$
 SMC($t_{\rm MD} = 0.01, s = 10^3$). (35)

Of course, the value $t_{\rm MD} = 0.01 \equiv \Delta t$ is the smallest possible value for MD simulations with a time step Δt (with the caveat that there might be a small temperature shift if Δt is too large, see Fig. 9).

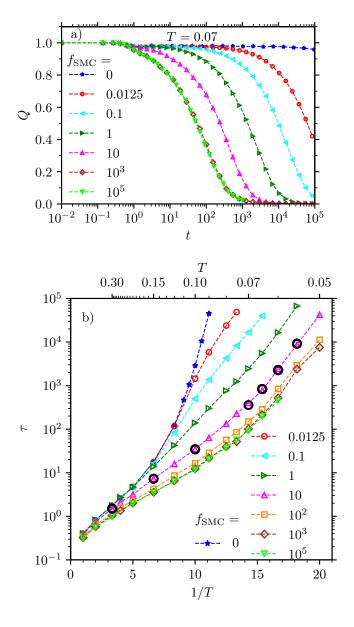


FIG. 10. a) Overlap function Q as a function of time t at the temperature T = 0.07 for different values of $f_{\rm SMC}$. b) Relaxation time τ as a function of inverse temperature 1/T for the same values of $f_{\rm SMC}$ as in a). Systems with N = 8000 particles are chosen for $f_{\rm SMC} = 0$, 0.0125, and 0.1, with N = 500 particles for $f_{\rm SMC} = 1$ and 10, and with N = 256 particles for $f_{\rm SMC} = 10^2$, 10^3 , and 10^5 . The black circles show results for $f_{\rm SMC} = 10$ with the time step $\Delta t = 0.002$ (otherwise the time step $\Delta t = 0.01$ is used).

The observation that the asymptotic behavior occurs at $s \gtrsim 10 \approx s^{\text{rel}}$ is perfectly reasonable with regard to Sec. IV, where we saw that for the standard SMC the diameter autocorrelation function decays onto a plateau after a relaxation time $s^{\text{rel}} \approx 10$, almost independently of the temperature T. Thus for $s \gg s^{\text{rel}}$ we expect a "full thermalization" of the diameters and asymptotic behavior of MD-SMC.




FIG. 11. Normalized CPU time $t_{\text{CPU}}/t_{\text{CPU}}^{NVE}$ of MD-SMC as a function of f_{SMC} . Temperature T = 0.07, N = 2048 particles.

Note that the SMC_{∞} is by far not the *computationally* most efficient parameter setting.

Computationally most efficient SMC. To find the frequency $f_{\rm SMC}^*$ for the computationally most efficient SMC, one has to take into account the required CPU time $t_{\rm CPU}$ of MD-SMC simulations. In Fig. 11, inspired by Ref. [10], we show $t_{\rm CPU}$, normalized by that of the pure NVE dynamics, as a function of $f_{\rm SMC}$. Obviously, the additional computational load of the size-bias SMC compared to the standard SMC is negligible. To estimate $f_{\rm SMC}^*$, a reasonable approach is to minimize the product of CPU time $t_{\rm CPU}$ with relaxation time τ . This method was proposed in Ref. [10] and the authors found $f_{\text{SMC}}^* \in [20, 100]$. In the latter interval, the SMC part requires between 50% and 240% of the CPU time of the MD part. We can understand this range of values for $f_{\rm SMC}^*$ a priori from the discussion in Sec. IV, from which we expect $f_{\rm SMC}^* := s^{\rm rel}/t_{\rm mic} \approx 50$. A similar estimate can be obtained by $f_{\rm SMC}^* := s^{\rm rel}/t_{\rm vib}$, where $t_{\rm vib}$ is the microscopic time scale on which a particle rattles inside its cage in an amorphous solid state. The latter time scale can be estimated via $t_{\rm vib} := l/v_{\rm thm}$, with l(T) a temperaturedependent localization length and $v_{\rm thm}(T)$ the average thermal velocity of a particle at temperature T. The localization length l can be calculated from the MSD, see Eq. (36) below. For an amorphous solid at T = 0.07, we obtain $l(T) \approx 0.063$, $v_{\rm thm}(T) \approx \sqrt{k_{\rm B}T/m} \approx 0.26$, and thus $f_{\rm SMC}^* = s^{\rm rel} v_{\rm thm} / l \approx 40.$

Variation of $t_{\rm MD}$. Now we analyze how the MD-SMC dynamics changes under the variation of $t_{\rm MD}$, keeping the number of swap sweeps fixed to large value $s = 10^3$. As we shall see below, the choice $t_{\rm MD} \gg t_{\rm mic} \approx 0.2$ enables us to disentangle the Newtonian dynamics of MD from the effect of swapping with SMC.

Figure 12 shows the relaxation time τ as a function of $t_{\rm MD}$ for different temperatures T. For all considered temperatures, the relaxation time increases upon increasing $t_{\rm MD}$, as the diameters are thermalized less frequently, reducing the effect of SMC on the dynamics. Upon increasing $t_{\rm MD}$ beyond the microcanonical (*NVE*) relaxation time τ_{NVE} , the chronologically first full thermalization of the diameters at $t = t_{\rm MD}$ has no influence on the calculation of the relaxation time τ , see Eq. (33). Thus we

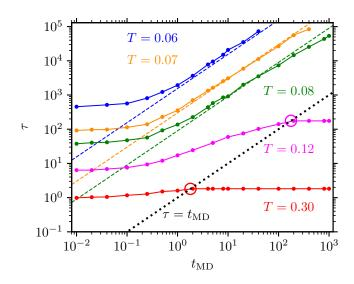


FIG. 12. Relaxation time τ as a function of $t_{\rm MD}$ for different temperatures T. A fixed value $s = 10^3$ and N = 2048 particles are used. The dashed lines indicate a proportionality $\tau \propto t_{\rm MD}$, while the dotted black line shows $\tau = t_{\rm MD}$.

have $\tau_{\text{SMC}} \equiv \tau_{NVE}$ for $t_{\text{MD}} \geq \tau_{NVE}$. The equality can numerically only be observed for the two higher temperatures, as for the other T the NVE relaxation times are beyond the viable simulation time.

Now let us analyze the other limit: upon decreasing $t_{\rm MD}$ and approaching a microscopic time scale, $t_{\rm MD} \approx t_{\rm mic} \approx 0.2$, a saturation sets in. For $t_{\rm MD} = 0.01 \equiv \Delta t$ the curves have converged within numerical precision. In the previous subsection we showed that, for any given T, SMC($t_{\rm MD} = 0.01, s$) has numerically converged with respect to s if $s \gtrsim 10^3$. Now we see that SMC($t_{\rm MD}, s = 10^3$) has also numerically converged with respect to the parameter $t_{\rm MD}$ when close to 0.01. We can conclude that SMC($t_{\rm MD} = 0.01, s = 10^3$) in fact resembles the converged SMC_{∞} dynamics up to a decent numerical precision, confirming Eq. (35).

A remarkable observation in Fig. 12 is that a linear regime develops for T below the microcanonical glass-transition temperature $T_{\rm g}^{NVE} \approx 0.10$. It seems that $\tau \propto t_{\rm MD}$ when $t_{\rm mic} < t_{\rm MD} < \tau_{NVE}$. To understand this observation, we analyze the MSD at a low temperature T = 0.07 in the next subsection.

C. The relaxation mechanism of MD-SMC in an amorphous solid

We saw that hybrid MD-SMC is particularly efficient at low temperatures, i.e. at temperatures T far below the glass-transition temperature $T_g^{NVE} \approx 0.10$ of a conventional MD simulation. This is possible since MD-SMC opens a new relaxation channel, the origin of which shall be revealed in the following. For this purpose we consider the temperature T = 0.07, which was characterized as an

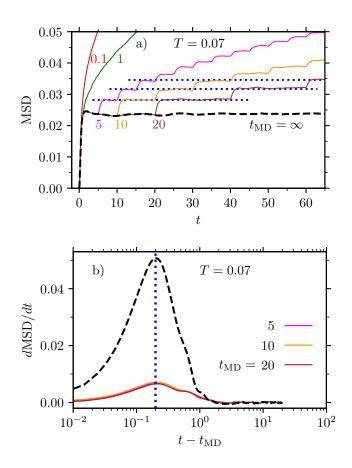


FIG. 13. a) MSD as a function of time t for different values of $t_{\rm MD}$, as indicated by the colored numbers. Blue dotted lines act as a guide to the eye. b) The derivative dMSD/dt as a function of $t - t_{\rm MD}$ for finite values of $t_{\rm MD}$ and as a function of t for $t_{\rm MD} = \infty$ (black dashed line). The vertical dotted line marks the microscopic time $t_{\rm mic} = 0.2$. In both panels, number of swap sweeps $s = 10^3$ and N = 8000 particles.

amorphous solid state of pure MD before: in Fig. 10a, we showed that the overlap function Q(t) has a pronounced plateau-like region up to a time scale $t \approx 10^4$.

In Fig. 13a, we show the mean squared displacement (MSD) as a function of time t for relatively short times. $t < 10^2$. For NVE dynamics (black dashed curve, $t_{\rm MD} = \infty$), the MSD exhibits a plateau, which quantifies the localization of each particle inside its cage. The colored curves and numbers represent the hybrid MD-SMC dynamics for varying $t_{\rm MD}$. After every $t_{\rm MD}$, we perform a full thermalization of the diameters, i.e., $10^3 \times N$ swap moves are attempted. An intriguing feature of the MSDs in Fig. 13a is that, after every $t_{\rm MD}$, there is a jump of the plateau value to a higher level (for $t_{\rm MD} \ge 5$). Here the MSD at time $t \in [nt_{MD}, (n+1)t_{MD}]$ only depends on $n \in \mathbb{N}$, the number of jumps or diameter thermalizations, as indicated by the blue horizontal lines. This explains the linear regime $\tau \propto t_{\rm MD}$ observed in Fig. 12 and Ref. [10]. The time scale t_{imp} of the jumps, i.e. the relaxation time from one plateau to the next, is short but

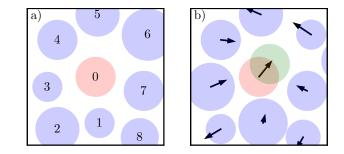


FIG. 14. Schematic illustration of the proposed relaxation mechanism of the MD-SMC dynamics. A sketch of a twodimensional system is shown a) just before SMC, b) immediately after SMC; the particle positions are exactly the same in a) and b). Before SMC, each particle is shown at its assumed time-averaged position. After SMC, each particle finds itself in a new cage geometry, and thus each mean position has changed. The corresponding shifts are indicated by black arrows. As an example, for the red sphere labeled by 0, its new mean position is indicated by the green sphere.

finite.

In Figure 13b, we quantify the time scale $t_{\rm jmp}$ of the jumps, by plotting the derivative $d{\rm MSD}/dt$ as a function of $t - t_{\rm MD}$ for different values of $t_{\rm MD}$. For $t_{\rm MD} = \infty$ (black dashed line), we show t on the x-axis instead. We can infer from the figure, that the time scale $t_{\rm jmp}$ coincides with the microscopic time scale $t_{\rm mic} \approx 0.2$ (vertical blue line) on which a particle relaxes within its cage as a consequence of collisions with its neighbors during MD.

For $t_{\rm MD} \lesssim 1$, the time scale $t_{\rm MD}$ starts to interfere with the microscopic time scale $t_{\rm mic} \approx 0.2$. Here, $t_{\rm MD}$ is too short to allow a complete relaxation onto a new plateau before just another thermalization of the diameters is imposed by SMC. Thus, in Fig. 13a, the phenomenology of a stepwise relaxation vanishes for $t_{\rm MD} \lesssim 1$.

Relaxation mechanism. The stepwise increase of the MSD reveals the origin of the very efficient structural relaxation at low temperatures via the MD-SMC dynamics. The occurrence of a plateau in the MSD indicates a "frozen" structure where each particle is localized in a cage formed by surrounding neighboring particles. A step in the MSD after a thermalization with swap moves is associated with a rearrangement of the cage structure: As shown in Sec. III, the application of SMC on a configuration with fixed particle coordinates assigns a new equilibrium permutation of diameters and thereby a new cage geometry around each particle is imposed. After SMC, during MD over the time $t_{\rm MD}$, each particle continues to perform vibrations in a cage, however, and this is the crucial point, now within a differently shaped cage. Here the particle can explore a (slightly) different region in coordinate space. The relaxation toward a new mean position, as manifested by a jump in the MSD, occurs on a microscopic time scale $t_{\rm mic}$, cf. Fig. 13. The proposed mechanism clarifies the drastic speed-up of the dynamics: While the diameters are exchanged *instantaneously* during the SMC part, the subsequent relaxation within a new cage occurs on a short *microscopic time scale*.

To reveal this relaxation mechanism, we disentangled the SMC from the MD part by choosing a relatively large (computationally inefficient) value $t_{\rm MD} > t_{\rm mic} \approx 0.2$. The stepwise increase of the MSD turns into a continuous increase for small values of $t_{\rm MD}$, cf. Fig. 13a. Here MD-SMC is most efficient.

Figure 14 schematically illustrates the MD-SMC relaxation mechanism. Before SMC, a), each particle is trapped inside a cage with a specific geometry. We show each particle at its assumed time-averaged position. In b), after the diameters were swapped via SMC, the cage geometry around each particle has changed. Thus, during the subsequent MD part, each particle will fluctuate around a new mean position. The corresponding shifts of the mean positions are indicated by black arrows. As an example, for the red sphere labeled by 0, the green sphere shows its new average position after SMC. In the illustration, we purposely did not change the diameter of particle 0. Thereby we want to emphasize that the altered cage environment of a tagged particle is the essential ingredient to the relaxation mechanism. In this sense the mechanism is consistent with the finding in Ref. [5], that the displacement of a tagged particle via SMC is not always linked to a change of its own diameter.

Above, we identified the time scale $t_{\rm jmp} = t_{\rm mic} \approx 0.2$ on which the jumps in the MSD occur. To quantify the distribution of jump lengths, we measure shifts $\Delta \bar{x}$ of subsequent mean positions \bar{x}_n , which are triggered by the application of SMC. Here, $\Delta \bar{x} = \bar{x}_{n+1} - \bar{x}_n$, where $\bar{x}_n = t_{\rm MD}^{-1} \int_{nt_{\rm MD}}^{(n+1)t_{\rm MD}} x(t) dt$ is calculated by averaging the *x*-coordinate of a particle over the *n*-th MD block of time span $t_{\rm MD}$. These definitions are robust when $t_{\rm mic} \ll$ $t_{\rm MD} \ll \tau_{NVE}$.

In Fig. 15, we show the distribution of $\Delta \bar{x}$ (blue), considering many particles and MD blocks. As a reference, we show a zero-centered normal distribution (black dashed line) with a variance calculated from the data.

We want to compare $\Delta \bar{x}$ with the fluctuations of the particles inside their cage during the MD part. To this end, we introduce $\xi(t) = x(t) - \bar{x}_n$ on the interval $t \in [nt_{\text{MD}}, (n+1)t_{\text{MD}}]$. The distribution of ξ over many particles and MD blocks is shown in Fig. 15 (red). Also here, we plot a zero-centered normal distribution (black solid line) with a variance calculated from the data. We find that the distribution of the mean-position shifts $\Delta \bar{x}$ is comparable to, but slightly narrower than, the fluctuations ξ of the particles inside their cage. Note that the variance of ξ (with $\langle \xi \rangle = 0$) is related to the MSD via $\langle \xi^2 \rangle = \frac{1}{6}$ MSD = l^2 . Here we introduced a localization length l, which is in the focus of the next section.

D. Glass transition: NVE vs. SMC_{∞}

We saw that the stepwise increase of the MSD is associated with a sequence of rearrangements of the cage

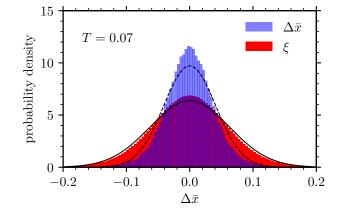


FIG. 15. Probability distributions of $\Delta \bar{x} = \bar{x}_{n+1} - \bar{x}_n$ (blue) and of $\xi(t) = x(t) - \bar{x}_n$ (red). For both quantities, a fit of a normal distribution is shown (black lines). Results are calculated from a sample with N = 8000 particles, considering 10 MD time-blocks, each of length $t_{\rm MD} = 100$.

structure around each particle. In each of these steps, the particles shift to new mean positions. However, this dynamic process cannot be described as a random walk, since the new configuration after the rearrangement of cages is still strongly correlated with the previous one. This correlation manifests in a shoulder of the MSD on intermediate time scales – even when the physically most efficient SMC [SMC_{∞}, see Eq. (34)], is used. At sufficiently low *T*, we can identify a plateau in the MSD also for SMC_{∞} dynamics. In this section, we extract the associated length scale with a *von Schweidler law* and compare it with that of *NVE* dynamics.

Note that now we include temperatures $T < T_{\rm g}^{\rm SMC} \approx 0.06$ below the glass-transition temperature. Here, our preparation protocol does not provide fully equilibrated configurations anymore.

In Fig. 16, we show the MSD as a function of time t for NVE (solid lines) and SMC_{∞} dynamics (dashed lines). We cover a wide range of temperatures: In Fig. 16a, results for four higher temperatures T are displayed, for which the initial configurations were fully equilibrated with MD-SMC. In Fig. 16b, the dynamics for lower temperatures are shown, where the initial configurations could not be fully equilibrated. We observe the typical phenomenology of glassforming liquids, i.e., the MSDs develop shoulders and plateaus upon decreasing the temperature T. These plateaus reflect the localization of the particles in a cage. Their height describes a characteristic squared length scale which is significantly smaller than the squared nearest-neighbor distance between particles.

Interestingly, in Fig. 16b it seems that the overshoots in the MSDs around a time $t \approx 1$ for NVE dynamics are absent for SMC_{∞}. Since the overshoot is associated with particle vibrations, its absence in MD-SMC seems plausible in consideration of the proposed relaxation mechanism, which qualitatively changes the cage dynamics.

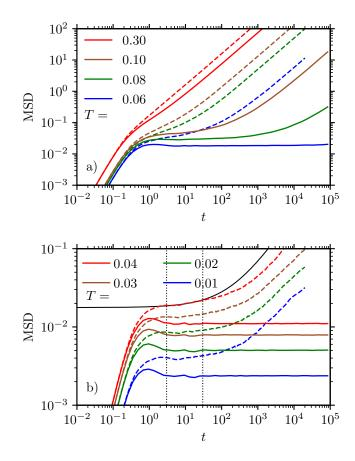


FIG. 16. Mean squared displacement MSD as a function of time t for NVE (solid lines) and SMC_{∞} dynamics (dashed lines) for different temperatures T, respectively. In a) equilibrium data (higher T), while in b) non-equilibrium curves (lower T) are shown. For T = 0.04 and SMC_{∞} , we fit a solid black curve according to von Schweidler, cf. Eq. (36). The fitting interval is indicated by dotted vertical lines.

Localization length l. Mode coupling theory (MCT) [20] predicts the asymptotic behavior of the MSD around the plateau region. According to this theory, the initial increase from the plateau toward the diffusive regime is given by a von Schweidler law. This is a power law that can be seen as a fingerprint of glassy dynamics. It reads

$$MSD(t) = 6l^2 + ct^b, \qquad (36)$$

where the exponent b is predicted to be universal for a given system and c > 0 is a critical amplitude. We use fits to Eq. (36) to estimate the temperature dependence of the localization length l from the MSDs. We choose b = 0.7 and a time interval $t \in [3, 30]$. Then the parameters l^2 and c appear linear in Eq. (36) and thus they can be calculated via a linear regression model. An example of such a fit for the temperature T = 0.04 and SMC_{∞} dynamics is shown in Fig. 16b.

Figure 17 shows the localization length l as a function of temperature T for NVE dynamics (blue circles) and SMC_{∞} (red circles). The vertical lines show the re-

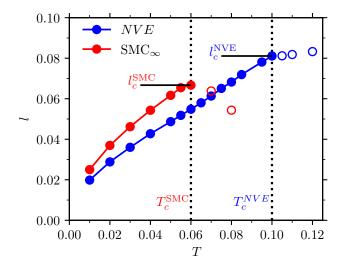


FIG. 17. Localization length l as a function of temperature T for NVE and SMC_{∞} dynamics. The plateau height l is calculated from the MSDs via a *von Schweidler* fit, see Fig. 16. The vertical lines indicate the critical temperatures T_c .

spective critical MCT temperatures T_c , identified by the maximal T beyond which the fitting procedure (subjectively) fails. MCT predicts that coming from temperatures $T < T_c$ the localization length reaches a critical value l_c at T_c that marks the stability limit of the amorphous solid state and thus above T_c the system is in a liquid state.

In experiments and simulations of glassforming liquids, an ideal glass transition, as predicted by MCT, does not exist. In real systems, the temperature T_c can be interpreted as a crossover temperature between a liquidlike dynamics for $T > T_c$ and a solid-like dynamics for $T < T_c$. We use the von Schweidler law (36) with the aim to determine the localization length l. While at low temperatures the estimated values for l are very robust, the fitting procedure becomes more problematic at higher temperatures where a plateau or even a shoulder in the MSD can hardly be identified. However, this behavior of the MSD manifests the gradual crossover from a solid- to a liquid-like dynamics with increasing temperature. In the real system, when the temperature is increased from below T_c , the stability limit is associated with a vanishing life time of the amorphous solid state and thus the plateau in the MSD gradually disappears when T_c is approached [13].

In correspondence with MCT, we observe a saturation of the localization length at the critical values $l_c^{\rm SMC} \approx$ 0.067 for SMC_{∞} and $l_c^{NVE} \approx$ 0.081 for NVE dynamics. That the critical localization length l_c is significantly larger for the SMC_{∞} than for the NVE dynamics is in agreement with the theoretical prediction of Szamel [19] in the framework of an MCT model.

We find $l^{\text{SMC}} > l^{NVE}$ (for $T < T_c^{\text{SMC}}$, where the comparison is meaningful). This result can be understood

with a simple geometric picture: Let us pin all coordinates of all particles except for one tagged particle. When the diameters of the particles which form a cage around the tagged one fluctuate, the tagged particle can explore a slightly larger region in its cage than without SMC.

We can also infer from Fig. 17 that toward low temperatures the localization lengths of SMC_{∞} and NVEdynamics tend to approach each other. In fact, this is expected from the geometric picture above and our finding in Fig. 4 that the plateau value of C_{σ} approaches 1 for $T \to 0$. This explains that the thermalization of diameters has a diminishing effect on the localization length lwith decreasing temperature.

VI. CONCLUSIONS

In this work, we have investigated a polydisperse model glass former by augmenting MD simulations with SMC. Our aim has been to reveal the mechanisms by which MD-SMC allows to obtain equilibrated states at very low temperatures that are far below the glass-transition temperature of any viable pure MD. In fact, ultrastable states can be generated that are comparable to those realized in typical experiments of glass forming systems. As we have shown in this work, this is possible because the MD-SMC dynamics qualitatively changes the caging of each particle in a dynamic manner while it provides a proper equilibrium sampling. As a consequence, the glass transition as identified via the critical MCT temperature T_c shifts to a much lower temperature when compared to pure Newtonian dynamics and the critical localization length at T_c is significantly lower, $l_c^{\rm SMC} \approx 0.067 < l_c^{NVE} \approx 0.081$.

A central idea of our study has been to disentangle the effect of swap moves from the exploration of coordinate space via Newtonian dynamics. To this end, we first studied SMC on a frozen configuration. Here, we elaborated a full mathematical description of SMC as a Metropolis-Hastings algorithm on a confined phase space of particle permutations. Three different SMC variants (standard, size-bias, local) were introduced and characterized by symmetric proposal probabilities. For each variant, we discussed the conditions under which the Markov chain converges to the target distribution. Numerically we compared the performance of each SMC variant with a diameter correlation function and its relaxation time $s_{\rm rel}$. For the standard SMC, we found that $s_{\rm rel} \approx 10$ swap sweeps are required to "thermalize" the diameters on a frozen configuration. For the size-bias SMC, we found the optimized parameter $\Delta \sigma \approx 0.1$. At a low temperature, this optimized size-bias SMC only requires about 1/4 of the swap trials of the standard SMC. The local SMC scheme tends to have the worst performance for the considered polydisperse system, but if one chooses $\Delta r \gtrsim 3$ for the range of the local SMC, it is as efficient as the standard SMC. The local SMC is particularly interesting as a possible candidate for a parallel implementation of SMC for large systems, with the option to optimize the efficiency by combining it with the size-bias SMC.

For the hybrid MD-SMC dynamics, we have shown that it is not necessary to use an additional thermostat (provided that the time step Δt is sufficiently small); MD-SMC itself guarantees a proper thermostatting of the system. To implement the physically most efficient MD-SMC, denoted by SMC_{∞} above, the time $t_{\rm MD}$ between swap sweeps is as small as possible (i.e., $t_{\rm MD} = \Delta t$) and in each swap round at least $s_{\rm rel}$ sweeps are performed.

We have shown how SMC qualitatively changes the dynamics at low temperatures by choosing $t_{\rm MD}$ such that it is significantly larger than the microscopic time scale $t_{\rm mic} \approx 0.2$. Then, the MSD shows a stepwise increase with MD-SMC (instead of a single plateau for pure MD dynamics). At each of these steps, a new diameter permutation is instantaneously imposed with SMC, changing the cage geometry around each particle. Then, during MD, a shift of the mean position of each particle occurs on the microscopic time scale $t_{\rm mic}$. It is this mechanism that explains the drastic speed-up of the dynamics.

- N.-H. Tsai, F. F. Abraham, and G. Pound, The structure and thermodynamics of binary microclusters: A monte carlo simulation, Surface Science 77, 465 (1978).
- [2] T. S. Grigera and G. Parisi, Fast monte carlo algorithm for supercooled soft spheres, Physical Review E 63, 045102 (2001).
- [3] L. A. Fernandez, V. Martin-Mayor, and P. Verrocchio, Optimized monte carlo method for glasses, Philosophical Magazine 87, 581 (2007).
- [4] R. Gutiérrez, S. Karmakar, Y. G. Pollack, and I. Procaccia, The static lengthscale characterizing the glass transition at lower temperatures, EPL (Europhysics Letters) 111, 56009 (2015).
- [5] A. Ninarello, L. Berthier, and D. Coslovich, Models and algorithms for the next generation of glass transition studies, Physical Review X 7, 021039 (2017).

- [6] C. J. Fullerton and L. Berthier, Density controls the kinetic stability of ultrastable glasses, EPL (Europhysics Letters) 119, 36003 (2017).
- [7] M. Ozawa, L. Berthier, G. Biroli, A. Rosso, and G. Tarjus, Random critical point separates brittle and ductile yielding transitions in amorphous materials, Proceedings of the National Academy of Sciences 115, 6656 (2018).
- [8] C. Brito, E. Lerner, and M. Wyart, Theory for swap acceleration near the glass and jamming transitions for continuously polydisperse particles, Physical Review X 8, 031050 (2018).
- [9] L. Berthier, P. Charbonneau, and J. Kundu, Bypassing sluggishness: Swap algorithm and glassiness in high dimensions, Physical Review E 99, 031301 (2019).
- [10] L. Berthier, E. Flenner, C. J. Fullerton, C. Scalliet, and M. Singh, Efficient swap algorithms for molecular dynam-

ics simulations of equilibrium supercooled liquids, Journal of Statistical Mechanics: Theory and Experiment **2019**, 064004 (2019).

- [11] L. Berthier, P. Charbonneau, A. Ninarello, M. Ozawa, and S. Yaida, Zero-temperature glass transition in two dimensions, Nature communications 10, 1 (2019).
- [12] L. Klochko, J. Baschnagel, J. P. Wittmer, O. Benzerara, C. Ruscher, and A. N. Semenov, Composition fluctuations in polydisperse liquids: Glasslike effects well above the glass transition, Physical Review E **102**, 042611 (2020).
- [13] K. Lamp, N. Küchler, and J. Horbach, Brittle yielding in supercooled liquids below the critical temperature of mode coupling theory, Journal of Chemical Physics 157, 034501 (2022).
- [14] G. Gopinath, C.-S. Lee, X.-Y. Gao, X.-D. An, C.-H. Chan, C.-T. Yip, H.-Y. Deng, and C.-H. Lam, Diffusioncoefficient power laws and defect-driven glassy dynamics in swap acceleration, Physical Review Letters 129, 168002 (2022).
- [15] N. Küchler and J. Horbach, Choice of diameters in a polydisperse model glassformer: Deterministic or stochastic?, Physical Review E 106, 064103 (2022).
- [16] M. Wyart and M. E. Cates, Does a growing static length scale control the glass transition?, Physical review letters 119, 195501 (2017).
- [17] R. Gutiérrez, J. P. Garrahan, and R. L. Jack, Accelerated relaxation and suppressed dynamic heterogeneity in a kinetically constrained (east) model with swaps, Journal of Statistical Mechanics: Theory and Experiment **2019**, 094006 (2019).
- [18] G. Szamel, Theory for the dynamics of glassy mixtures with particle size swaps, Physical Review E 98, 050601 (2018).
- [19] G. Szamel, Theory for the single-particle dynamics in glassy mixtures with particle size swaps, Journal of Statistical Mechanics: Theory and Experiment 2019,

104016 (2019).

- [20] W. Götze, Complex dynamics of glass-forming liquids: A mode-coupling theory, Vol. 143 (Oxford University Press on Demand, 2009).
- [21] H. Ikeda, F. Zamponi, and A. Ikeda, Mean field theory of the swap monte carlo algorithm, The Journal of chemical physics 147, 234506 (2017).
- [22] H. Ikeda and F. Zamponi, Effect of particle exchange on the glass transition of binary hard spheres, Journal of Statistical Mechanics: Theory and Experiment 2019, 054001 (2019).
- [23] Y. Brumer and D. R. Reichman, Numerical investigation of the entropy crisis in model glass formers, The Journal of Physical Chemistry B 108, 6832 (2004).
- [24] L. Santen and W. Krauth, Liquid, glass and crystal in two-dimensional hard disks, arXiv preprint condmat/0107459 (2001).
- [25] E. Koopman and C. Lowe, Advantages of a lowe-andersen thermostat in molecular dynamics simulations, The Journal of chemical physics 124, 204103 (2006).
- [26] M. Matsumoto and T. Nishimura, Mersenne twister: a 623-dimensionally equidistributed uniform pseudorandom number generator, ACM Transactions on Modeling and Computer Simulation (TOMACS) 8, 3 (1998).
- [27] C. P. Robert, G. Casella, and G. Casella, Monte Carlo statistical methods, Vol. 2 (Springer, 1999).
- [28] D. Gusak, A. Kukush, A. Kulik, Y. Mishura, and A. Pilipenko, Theory of stochastic processes, Problem Books in Math. Springer, New York (2010).
- [29] D. Gazzillo and G. Pastore, Equation of state for symmetric non-additive hard-sphere fluids: An approximate analytic expression and new monte carlo results, Chemical physics letters 159, 388 (1989).
- [30] W. Kranendonk and D. Frenkel, Computer simulation of solid-liquid coexistence in binary hard sphere mixtures, Molecular physics 72, 679 (1991).
- [31] M. P. Allen and D. J. Tildesley, Computer simulation of liquids (Oxford university press, 2017).