Irreducibility of Recombination Markov Chains in the Triangular Lattice

Sarah Cannon^{*} Claremont McKenna College

Abstract. In the United States, regions (such as states or counties) are frequently divided into districts for the purpose of electing representatives. How the districts are drawn can have a profound effect on who's elected, and drawing the districts to give an advantage to a certain group is known as gerrymandering. It can be surprisingly difficult to detect when gerrymandering is occurring, but one algorithmic method is to compare a current districting plan to a large number of randomly sampled plans to see whether it is an outlier. Recombination Markov chains are often used to do this random sampling: randomly choose two districts, consider their union, and split this union up in a new way. This approach works well in practice and has been widely used, including in litigation, but the theory behind it remains underdeveloped. For example, it's not known if recombination Markov chains are irreducible, that is, if recombination moves suffice to move from any districting plan to any other.

Irreducibility of recombination Markov chains can be formulated as a graph problem: for a planar graph G, is the space of all partitions of G into k connected subgraphs (k districts) connected by recombination moves? While the answer is yes when districts can be as small as one vertex, this is not realistic in real-world settings where districts must have approximately balanced populations. Here we fix district sizes to be $k_1 \pm 1$ vertices, $k_2 \pm 1$ vertices, ... for fixed k_1, k_2, \ldots , a more realistic setting. We prove for arbitrarily large triangular regions in the triangular lattice, when there are three simply connected districts, recombination Markov chains are irreducible. This is the first proof of irreducibility under tight district size constraints for recombination Markov chains beyond small or trivial examples. The triangular lattice is the most natural setting in which to first consider such a question, as graphs representing states/regions are frequently triangulated. The proof uses a sweep-line argument, and there is hope it will generalize to more districts, triangulations satisfying mild additional conditions, and other redistricting Markov chains.

Keywords. Markov chain, irreducible, triangular lattice, recombination, math of redistricting, graph partition

Declarations of interest. None

Funding. S. Cannon is supported in part by NSF grants CCF-2104795 and DMS-1803325.

Previous Versions. A 10 page conference version of this paper, not including any proofs, appeared in the Proceedings of the SIAM Conference on Applied and Computational Discrete Algorithms (ACDA23), May 31-June 2, 2023. This version is available at https://epubs.siam.org/doi/10.1137/1.9781611977714.9 [9].

^{*}Corresponding author. scannon@cmc.edu. 850 Columbia Ave, Claremont, CA 91711.

1 Introduction

In the United States, regions (such as cities, counties, or states) are frequently divided into *districts* for the purpose of electing officials to positions ranging from a local school board to the U.S. House of Representatives. The way these districts are drawn can have a large effect on who is elected. Drawing the lines of these districts so as to give an advantage to a certain individual, group, or political party is known as *gerrymandering*. It can be surprisingly difficult to detect if gerrymandering is occurring or whether outcomes considered 'unfair' are a result of other factors, such as the spatial distribution of voters (for example, see [28]).

One method to detect gerrymandering is to see where the current or proposed districting plan lies within the context of all possible districting plans for a region. Districting plans are generally expected to have contiguous, compact districts, even when not explicitly required by law, though there are a variety of competing notion of compactness (see, for example, [27]). Other legal requirements, such as respecting communities of interest, avoiding county splits, or incorporating incumbency, are considered in certain jurisdictions as well. However, no matter the restrictions placed on a districting plan, the number of possible districting plans for any state or region is far too large to be studied in its entirety. For example, the number of ways to divide a 9×9 square grid into 9 contiguous, equally-sized districts is more than 700 trillion [35].

Because of this, random sampling of political districting plans has become an important tool to help understand the space of possible plans, beginning with the work of Chen and Rodden [16, 17]. A collection of randomly sampled districting plans has come to be called an *ensemble*. If a current or proposed districting plan is an outlier with respect to the ensemble, this may be evidence it is gerrymandered.

A variety of methods for creating ensembles of randomly sampled districting plans exist (see Related Work, below). In this paper, the focus is on recombination Markov chains. These chains create random districting plans by repeatedly choosing two random districts; merging these two districts together; and splitting this union up in a new way so that population balance and other constraints are still satisfied. Recombination Markov chains have been used in a variety of academic papers [4, 5, 7, 11, 12, 14, 18, 21, 24, 25, 30, 45], technical reports [8, 22, 23, 40, 41, 42], and court cases [6, 15, 29], including in 2021–2022 litigation in Pennsylvania, South Carolina, and Texas.

One common problem with all recombination Markov chains is that it's not known whether they're irreducible. That is, it's not known whether recombination moves suffice to reach all districting plans, or if there are some plans that cannot be created by the repeated merging and splitting process. This could potentially create problems if ensembles are created by sampling from only the reachable subset of plans rather than the entire space of plans. While there is no evidence so far that any real-world examples of recombination Markov chains are not irreducible, proofs have largely remained elusive.

1.1 Dual Graphs, balanced partitions, and recombination

Recombination Markov chains work with a discretization of the real-world political districting problem by considering *dual graphs*: graphs whose nodes are small geographic units (such as census blocks, census block groups, or voting precincts) and whose edges show geographic adjacency [31]. While political districts may occasionally split census blocks or voting precincts, this is rare, and it is generally agreed that considering districting plans built out of only whole geographic units is both a good approximation to considering all districting plans as well as necessary to make the problem tractable. This means districting plans are partitions of the nodes of the dual graphs into k connected sugraphs, where k is the number of districts. In real-world examples, nodes also have attached populations and districts must be population-balanced. This is usually operationalized by ensuring the population of each district doesn't differ by more than an ε multiplicative factor from its ideal population, which is the total population divided by the number of districts. In practice, ε is typically about 1-2%; if tighter population balance is required, this can be achieved by making targeted local changes after the fact.

Recombination Markov chains are a family of algorithms for randomly sampling connected, approximately population balanced partitions of a dual graph. Variants include ReCom [25], Fore-stReCom [4], and ReversibleReCom [11]. At a high level, all these Markov chains choose two random adjacent districts; merge the districts together; find a way of splitting the vertices in these two district up in a new way; and accept the new partition with some probability. One can ask both about the *probability* of these moves, which vary between the different versions of recombination, or about the *valid steps*, the moves that occur with non-zero probability, which are the same between all these variants. These chains all put positive probability on every possible recombination step, that is, every way of recombining two adjacent districts to produce two new districts that are connected and satisfy the population constraints. As we will later use, one consequence is if a move from partition σ to partition τ is valid, so is the reverse move from τ to σ . We focus only on these valid moves, and our results will apply to any recombination Markov chain that puts non-zero probability on every possible recombination step (as ReCom, ForestReCom, and ReversibleReCom do).

1.2 Irreducibility, Aperiodicity, and Ergodicity

A Markov chain is *irreducible* if the transitions of the chain suffice to go from any state of the Markov chain to any other state (here, each state is a partition of the dual graph into k connected subgraphs with some population balance constraint). The set of states of a Markov chain is known as the *state space*, and if the chain is irreducible the state space is said to be *connected*. Determining whether a Markov chain is irreducible only requires looking at the valid moves (the moves with non-zero probability) rather than at the probabilities of those moves, which is why our results apply to the entire family of recombination Markov chains at once.

A Markov chain is *ergodic* if it is both irreducible and *aperiodic*, meaning there is no periodicity in the way the chain moves around the state space. A chain is aperiodic if there is at least one *self-loop*, that is, at least one state that has a non-zero probability of remaining in the state after one step. All of ReCom, ForestReCom, and ReversibleReCom have self-loops, so they are aperiodic. If a chain is not aperiodic, it is easy to make it aperiodic as follows: At each step, with probability 0.01 remain in the current state and with probability 0.99 do a transition of the Markov chain (the values of 0.01 and 0.99 were chosen arbitrarily, and any values summing to one suffice). As it is easy to achieve aperiodicity, to know whether a Markov chain is ergodic the key question is whether it is irreducible, the focus of this paper.

We care a great deal about ergodicity because every ergodic Markov chain eventually converges to a unique *stationary distribution* over the states of the chain. This is a necessary requirement for using a Markov chain to draw samples from this stationary distribution. We show recombination Markov chains are irreducible on the triangular lattice, and we know they can easily be made aperiodic (if they are not already), meaning they are ergodic. Once we know Recombination Markov chains converge to a unique stationary distribution, we can begin to develop the theory behind them and consider questions such as how long this convergence takes: a long-term goal of this research community is to be able to say something rigorous about the mixing and/or relaxation times of recombination Markov chains, and knowing the chains are irreducible is a necessary first step. Gaining a rigorous understand of these Markov chains and their behavior is essential so that we can have confidence in the conclusions about gerrymandering they are used to produce.

1.3 Irreducibility of Recombination

In beginning to study the irreducibility of recombination Markov chains, researchers have introduced a simplification: assume each node has the same population (see, for example, [3]). This means one can determine if a districting plan is population-balanced by looking only at the number of nodes in each district, rather than the populations at those nodes. In this setting, the *ideal size* of a district is n/k, the total number of vertices divided by the number of districts. In [3], authors show (1) when districts sizes can get arbitrarily large or small, recombination Markov chains are irreducible; (2) when the underlying graph is Hamiltonian, recombination Markov chains are irreducible when districts are allowed to get as small as one vertex or as large as twice their ideal size; and (3) there exist Hamiltonian planar graphs on which recombination is not irreducible when district sizes are constrained to be at least (2/3)n/k and at most (4/3)n/k. This last result shows how imposing tight size constraints makes it much harder to reach all possible districting plans. The only known positive irreducibility results under tight size constraints are for double-cycle graphs and grid-witha-hole graphs, where the large amount of structure present makes the proofs nearly trivial [14]. No positive irreducibility results are known for recombination Markov chains beyond these trivial examples when district sizes are constrained any tighter than in result (2) above.

The result of [3] is related to one approach to irreducibility sometimes taken in practice: Initially allow districts to get arbitrarily small, and then gradually tighten population constraints ('cool' the system) until the districts are as balanced in size or population as desired. However, if the state space is disconnected when restricted to partitions whose districts are close to their ideal sizes, this process may not end in each connected component of the state space with the correct relative probabilities. This means certain parts of the state space may be oversampled or undersampled as a result, though approaches such as parallel tempering can address this. However, this tempering process is computationally expensive and is often skipped in practice. On the other hand, new work suggests under certain stationary distributions population-balanced partitions are polynomiallylikely [13] and thus rejection sampling can be used to obtain balanced partitions as proposed in [14], but this certainly does not hold for all distributions one might want to use a recombination Markov chain to sample from.

Because of this, irreducibility results under tight size constraints are very desireable. The negative result of [3] mentioned above implies general results for planar graphs are impossible. However, their examples are far from the types of planar graphs that might be encountered in real-world applications, which don't usually have faces with long boundary cycles. However, there are also some negative irreducibility results even for grids when district sizes are constrained to take on an exact value. For example, see Figure 1(a) for an example that is rigid under recombination moves when districts are restricted to be size 3: any attempt to merge two districts and split the resulting union into two equal-sized pieces will always produce this exact partition [44]. It's worth noting such examples also exist in the triangular lattice, which will be our focus. For example, in a triangle with three vertices along each side (six vertices total), recombination is not irreducible when districts are constrained to be size exactly two; see Figure 1(b). This indicates that even in simple graphs such as grids, requiring exact sizes for districts is likely too much to ask for.

1.4 Results

In both examples in Figure 1, irreducibility can easily be achieved by allowing districts sizes to get one larger or one smaller than their prescribed ideal sizes. This motivates the following definitions

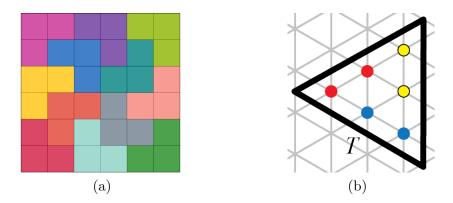


Figure 1: (a) From [44], a partition of a 6×6 grid into 12 districts of size exactly 3 that is rigid under recombination moves. (b) A partition of a triangular subgraph T of the triangular lattice into 3 districts of size exactly 2 that is rigid under recombination moves.

used in this work. We assume districts have prescribed sizes k_1, k_2, \ldots A partition is balanced if each district *i* has exactly k_i vertices, and a partition is nearly balanced if the partition is not balanced but the number of vertices in district *i* is at least $k_i - 1$ and at most $k_i + 1$. While the case $k_1 = k_2 = \ldots$ is most interesting, equality of district sizes in not required for our results.

This paper provides the first irreducibility results for an infinite class of graphs for the recombination Markov chain whose state space is all balanced and nearly balanced partitions. The graphs we consider, chosen to strike a balance between having enough structure for proofs to be possible while still being motivated by real world examples, are subsets of the triangular lattice. The triangular lattice was chosen instead of the more frequently used square lattice because dual graphs derived from geography frequently have mostly triangular faces: it's rare to have four or more geographic domains (such as census blocks or voting precincts) meet at a single point, making faces with a boundary cycle of length four or more rare in the corresponding dual graphs. Triangulations also have a nice feature that is incredibly important for our proofs: The neighbors of any vertex form a cycle.

Our main result is that for arbitrarily large triangular subgraphs of the triangular lattice (e.g., Figure 1(b)), recombination Markov chains for three districts are irreducible on the state space of balanced and nearly balanced partitions. There is one small caveat: we require districts to be simply connected rather than just connected, and this is crucially used at several points in our proofs. However, this is not an unreasonable restriction: it's rare in practice to see one district completely encircling another. We also require the minor technical condition that the districts are not too small: if the triangular subgraph has side length n, then k_i must be at least n for all i = 1, 2, 3. We also assume $n \geq 5$. We summarize this result in the following theorem.

Theorem 1. Let T be a triangular subset of the triangular lattice with side length $n \ge 5$. Let k_1 , k_2 , and k_3 be integers satisfying $k_1 + k_2 + k_3 = n(n+1)/2 = |V(T)|$ and each $k_i \ge n$. Let Ω be all partitions of T into three simply connected pieces P_1 , P_2 , and P_3 where $|P_i| \in [k_i - 1, k_i + 1]$ for i = 1, 2, 3. Recombination Markov chains on Ω are irreducible.

This is a significant step beyond previous irreducibility results. We go beyond small, computationallyverified examples to an infinite class of graphs, and do so under extremely tight conditions on the district size: districts never get more than one vertex larger or smaller than their prescribed size. It is surprising that relaxing district sizes by just one vertex is sufficient for proofs to be successful. It is hoped this first step showing irreducibility for arbitrarily large graphs, and the ideas and approaches contained in this paper, can be used as a springboard for further irreducibility results. Future work includes generalizing this result to more than three districts, other subsets of the triangular lattice, and perhaps eventually all planar triangulations. These all now seem plausibly within reach.

Our proof is constructive, that is, we give a sequence of moves that can transform any partition into any other partition. As a consequence, analyzing the number of recombination steps in these paths gives us a bound on the diameter of the state space.

Theorem 2. Let T be a triangular subset of the triangular lattice with side length $n \ge 5$. Let k_1 , k_2 , and k_3 be integers satisfying $k_1 + k_2 + k_3 = n(n+1)/2 = |V(T)|$ and each $k_i \ge n$. Let Ω be all partitions of T into three simply connected pieces P_1 , P_2 , and P_3 where $|P_i| \in [k_i - 1, k_i + 1]$ for i = 1, 2, 3. At most $O(n^3)$ recombination steps are required to transform any partition of Ω into any other partition of Ω .

If we let N = n(n+1)/2 be the number of vertices in the region T we consider, this bound is $O(N^{3/2})$, which is much smaller than expected. Because we do not claim to have found the most efficient way of moving between any two partitions, it is possible the true diameter of the state space is even smaller.

1.5 Related Work

Extensions of Recombination Markov Chains: While recombination Markov chains have been widely used in practice to create ensembles and evaluate potential gerrymandering, they have also formed the basis for further explorations. For example, [5] gives a multi-level version of the recombination Markov chain that, in addition to computational speed-ups, can help preserve communities of interest, such as counties. Additionally, [12] uses the recombination Markov chain to find districting plans that have many majority-minority districts by repeatedly running short 'bursts' of the recombination chain from carefully chosen starting points. Since new algorithms are being created with recombination Markov chains as a key underlying process, it's essential we continue to develop a rigorous understanding of recombination Markov chains, as we do here.

Flip Markov Chains: Another type of Markov chain that has been used for sampling districting plans is flip Markov chains [37, 32, 33]. In these chains, only a single vertex is reassigned to a new district in each step. Flip moves are a subset of recombination moves: any flip move can be achieved by a recombination step that merges two districts and splits them up such that only one vertex has changed its district assignment. It is known that flip moves sometimes connect the state space and sometimes do not. For example, in [2], authors show in 2-connected graphs when districts can get arbitrarily large or small, flip moves connect all districting plans. In [33], the authors note their flip Markov chain may not be irreducible (and give an example of this) and instead restrict their attention to the connected pieces of the state space. However, in many instances, whether or not flip moves connects the state space remains an open question.

In our work, because flip moves are a subset of recombination moves and are simpler, we frequently focus on flip moves. Most results apply to both recombination moves and flip moves. The main exception is the *Cycle Recombination Lemma* (Lemma 32) which requires a recombination step rather than a flip step. Recombination steps are also used at the end of our sweep line process to ultimately reach a ground state (Lemma 57), and to move between ground states. If alternate proofs of these lemmas using flip steps rather than recombination moves is found, our results would also imply flip Markov chains are irreducible in the same settings. We believe such a result is likely possible, but we have not pursued it because our focus is on recombination moves.

While Markov chains have been most often used to create random samples, requiring running the chains for many steps, flip Markov chains have also been used to detect 'careful crafting' of districting plans by detecting whether a plan is an outlier with respect to the stationary distribution [20, 19]. These methods do not require the Markov chains to be irreducible, but provide a single significance value rather than a more robust understanding of the space of possible districting plans.

Other Methods for Generating Ensembles: It should be noted Markov chains are not the only methods employed to generate ensembles of districting plans. For example, the first papers introducing the idea of ensembles created them by randomly merging precincts to form the correct number of districts, and then exchanging precincts between districts to achieve population balance [16, 17]; it is challenging to know which distribution of districting plans this samples from. A technique known as Sequential Monte Carlo [39] generates random districting plans by iteratively sampling one district at a time using spanning tree methods and reweighting at each step to ensure convergence to a desired target distribution. The authors of [36, 34] use a two-stage method to generate districting plans that allows the incorporation of a notion of fairness into the district selection process.

Proving Irreducibility: The proof of irreducibility we give here has some features in common with the irreducibility proofs in [10, 43]. The first shows a Markov chain on simply connected subgraphs of the triangular lattice is irreducible, and the second does the same in the presence of a fixed vertex that is constrained to always be in the subgraph. As in [10], the main idea we use is a sweep-line procedure, adjusting the districting in a left-to-right fashion; sweep line approaches are common throughout the field of computational geometry. As in [10, 43], the idea of *towers* we use is inspired by the towers of [38].

1.6 Discussion and Next Steps

Before providing both a proof outline and a complete proof, which occupies the rest of this paper, we discuss the significance of our results and some potential next steps. First, we believe there are ample opportunities to simplify and shorten this proof. The focus of this paper was getting a complete proof rather than getting the most concise, elegant proof, so improvements can likely be made. This should be a first step before attempting to extend these results to new settings.

The constraints placed on the problem (such as $n \ge 5$, $k_i \ge n$) were done so to simplify certain parts of the proofs; it's likely these conditions are not required for this result to be true, and additional work could weaken or entirely remove these constraints. Similarly, one could also hope to remove the simple connectivity constraint on each district. If one could show that from any districting plan where each district is connected but one or more districts are not simply connected, there exists a sequence of valid moves producing a simply connected districting plan, this would imply that Recombination is irreducible for all (not necessarily simply) connected districting plans. Such a result is likely possible using the approaches and lemmas of this paper, but this has not yet been pursued.

More significant next steps include generalizing the proof to more than three districts or other subregions of the triangular lattice. A main challenge in extending to more that three districts is case explosion: while a sweep-line argument like we use is likely possible, each step in this sweep line process can result in a nearly balanced partition, and we must rebalance the partition before proceeding with the next step of the sweep line process. We accomplish this rebalancing step by considering four cases, based on which districts are adjacent and whether these adjacencies occur along the boundary or not (see Figure 17). For even just four districts, the number of cases here would be much, much larger, and the corresponding rebalancing step much more difficult. Once the first district has been handled by the sweep-line algorithm, however, handling the remaining three districts should be straightforward using our results. Alternately, using an inductive approach by fixing one district and considering only the other three is also challenging, as the resulting region is not a triangle and can be extremely irregularly shaped. Extending our results beyond triangles to other convex shapes such as hexagons and parallelograms is likely possible, but non-convex regions - especially those with narrow bottlenecks - seem much more difficult. While we believe extending to more than three districts and the related problem of non-convex regions is possible, significant additional work will likely be required.

A major next step would be to prove a similar result beyond the triangular lattice. The class of bounded-degree Hamiltonian planar triangulations seems the most likely candidate for success. Restricting our attention to triangulations is helpful because the neighbors of any given vertex form a cycle, meaning we can easily understand when a vertex can be removed from one district and added to another. Triangulations are also relevant to real-world redistricting applications, as the dual graphs representing states or regions are frequently triangulated or nearly triangulated. Hamiltonicity makes the definition of a ground state straightforward, and was also used in some of the results of [2, 3], suggesting its usefulness. Several of the arguments included here would break down in the presence of large degree vertices, which is why we propose degree restrictions. However, there will be significant challenges in moving beyond the triangular lattice, as the assumption that the underlying graph is a regular lattice pervades nearly all of the proof.

The fundamental challenges in these kinds of results are finite-scale and non-local: in order to adjust a partition near a particular vertex, one may be constrained by the partition in the neighborhood of that vertex, necessitating first considering and adjusting the partition far away. While some recent results have considered infinite limits of graph partitions as partitions of the plane [1, 13], these resolve such problems by assuming one can always look at a finer scale. For the redistricting application, it is interesting to understand how problems can be resolved without resorting to refinement, which is not always practicable for graphs arising from real-world geography.

Finally, one might wonder about the more general case of population-weighted nodes. If one implements a multiplicative population tolerance ε , each district has an ideal population P, and each vertex has population less than $(\varepsilon/2)P$, this means from a partition balanced within a multiplicative tolerance $\varepsilon/2$, any single vertex can be reassigned while staying within the overall tolerance ε . In this case, there is hope an approach similar to ours might work, where we reassign single vertices in one step and rebalance (to within $\varepsilon/2$) when necessary. However, if node populations are larger, this presents additional difficulties that seem hard to resolve using our approaches.

Overall, this result is a major advancement that holds promise for inspiring future results. Knowing that recombination Markov chains are irreducible is a necessary first step to developing the theory behind them. A rigorous understanding of these Markov chains and their behavior is needed so that we can have confidence in the conclusions about gerrymandering they are used to produce.

2 Proof Overview

The proof proceeds largely from first principles. The most complicated mathematics used are breadth-first search trees and some facts about boundaries of planar sets. Despite this, an incredible attention to detail and extensive careful constructions are still required to account for the intricacies that are possible in the partitions we consider.

Let G_{Δ} be the infinite graph whose edges and vertices are those of the infinite triangular lattice. Let T be a triangular subgraph of G_{Δ} . We let n denote the number of vertices along one side of (equilateral) triangle T, meaning T contains n(n+1)/2 vertices total; Figure 1(b) gives an example when n = 3 and Figure 2 gives an example when n = 8. Our proof will apply when $n \ge 5$. For simplicity, we assume T is always oriented so that it has a vertical edge on its right side, as in both figures.

Let k_1, k_2 , and k_3 be such that each $k_i \ge n$ and $k_1 + k_2 + k_3 = n(n+1)/2$. We are interested in partitions of the vertices of T into three simply connected subgraphs P_1 , P_2 , and P_3 , of sizes $k_1 \pm 1, k_2 \pm 1$, and $k_3 \pm 1$, respectively. The three sets P_1 , P_2 , and P_3 must be disjoint and their union must be T. In analogy to the redistricting motivation, we will call each of P_1 , P_2 , and P_3 a *district* of this partition. In an abuse of notation, we will let P_i represent both the vertices in district i as well as the induced subgraph of T on this vertex set. Because it is a partition, the three sets P_1 , P_2 , and P_3 must be disjoint and their union must be T. To avoid cumbersome language, throughout this paper we will say 'partition' to mean a partition of T into three simply connected districts. If $|P_1| = k_1$, $|P_2| = k_2$, and $|P_3| = k_3$, the partition is *balanced*. If the partition is such that $k_i - 1 \le |P_i| \le k_i + 1$ for i = 1, 2, 3 but it is not balanced, we say the partition is *nearly balanced*.

We will consider the state space Ω consisting of the balanced and nearly-balanced partitions of T into three districts. We will examine the graph G_{Ω} whose vertices are the partitions in Ω where an (undirected) edge exists between σ and τ if one district of σ is identical to one district of τ . These are exactly the transitions allowed by recombination Markov chains, which recombine two districts but leave a third untouched. If G_{Ω} is connected, this implies recombination Markov chains are irreducible, and our main theorem is equivalent to showing G_{Ω} is connected. We now outline our approach for proving this theorem, in order to give the reader an idea what to expect, before proceeding with the details in later sections.

2.1 Ground States and Sweep Line

We show, for every balanced or nearly balanced partition, there exists a sequence of moves transforming it into one of six ground states. Throughout this paper we consider a left-to-right, top-to bottom ordering of the vertices of T, where the leftmost vertex of T is first; followed by the vertices in the next column, ordered from top to bottom; followed by the vertices in the third column, ordered from top to bottom; etc. This ordering when n = 8 is shown in Figure 2(a). Using this ordering, ground state σ_{123} has the first k_1 vertices in P_1 , the next k_2 vertices in P_2 , and the final k_3 vertices in P_3 ; see Figure 2(b) for an example when n = 8 and $k_1 = k_2 = k_3 = 12$. Other ground states σ_{132} , σ_{213} , σ_{231} , σ_{312} , and σ_{321} are defined similarly. Because each $k_i \ge n$, this is always a valid partition. It is straightforward to see the six ground states are connected to each other by recombination moves: any transposition of two adjacent indices in the ground state can be accomplished with one recombination step. Because for every recombination step, the reverse step is also valid, for irreducibility it suffices to show every balanced or nearly balanced partition can be transformed into one of these ground states.

Without loss of generality, we suppose T's single leftmost vertex, which we call C_1 , is in P_1 , and we are trying to reach the ground state σ_{123} . We let C_i be the first column which contains vertices not in P_1 ; see Figure 3(a) for an example. We will show how to (1) increase the number of vertices in $C_i \cap P_1$ and (2) if necessary, transform the result from a nearly balanced to a balanced partition without decreasing $C_i \cap P_1$. In both (1) and (2), any vertices left of C_i remain unaffected. Figure 3 (b,c) gives an example of what this process looks like. After repeating this process for gradually increasing i, we eventually reach a state where there are no vertices in P_1 right of C_i . In this case, a small number of recombination steps suffice to reach σ_{123} .

We begin by outlining some key definitions and lemmas, and then give a high-level overview of how (1) and (2) are achieved. The lemmas presented here lack some formality for ease of

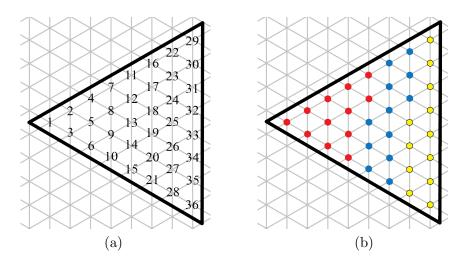


Figure 2: (a) The left-to-right, top-to-bottom ordering we consider throughout this paper, shown for triangle T with side length n = 8. (b) The ground state σ_{123} when $k_1 = k_2 = k_3 = 12$, with district 1 shown in red, district 2 shown in blue, and district 3 shown in yellow. The condition $k_i \ge n$ ensures this is a valid partition.

presentation; formal statements and complete proofs of these lemmas can be found in later sections.

2.2 Key facts and lemmas

Let bd(T) be the vertices in T that are adjacent to a vertex outside of T. We let N(v) be all neighbors of vertex v in G_{Δ} , and note N(v) is always a cycle of length 6. For $i \in \{1, 2, 3\}$, we say v's *i*-neighborhood is $N(v) \cap P_i$, that is, all vertices in P_i that are adjacent to v. This *i*neighborhood is connected if $N(v) \cap P_i$ has only one connected component. While our overall proof is about recombination Markov chains, flip moves (where one vertex is assigned to a new district) are a subset of recombination moves, and we will often focus on flip moves because it makes our arguments easier. The following flip lemma describes when flip moves are possible. The simplicity of this flip lemma is a large reason why it is convenient to be working in the triangular lattice.

Lemma (Flip Lemma, informal; Formally stated as Lemma 9). If P is a partition of T into three simply connected districts, and $v \in P_i$ has a connected *i*-neighborhood and a connected, nonempty *j*-neighborhood for $j \in \{1, 2, 3\}, j \neq i$, then removing v from P_i and adding it to P_j produces another partition of T into three simply connected districts.

The following lemma suggests in most cases, when a vertex can be removed from P_i , it can always be added to one of the two other districts, P_j or P_l with $j, l \in \{1, 2, 3\}$ and i, j, l all distinct.

Lemma (Alternation Lemma, informal; Formally stated as Lemma 13). Let P be a partition of T into three simply connected districts, and suppose $v \in P_i$ has a connected *i*-neighborhood, is not in bd(T), and is adjacent to at least one vertex in a different district. Then v's *j*-neighborhood or l-neighborhood is connected and nonempty, for $j \neq l$.

This is called the Alternation Lemma because its proof involves showing districts j and l cannot alternate too much in N(v): having an ordered sequence of four vertices a, b, c, d in N(v) with $a, c \in P_j$ and $b, d \in P_l$ is impossible because then P_j and P_l cannot both be connected.

Not every vertex can be removed from one district and added to another while maintaining simple connectivity of all districts. We say a simply connected subgraph $S \subset P_i$ is *shrinkable* if it

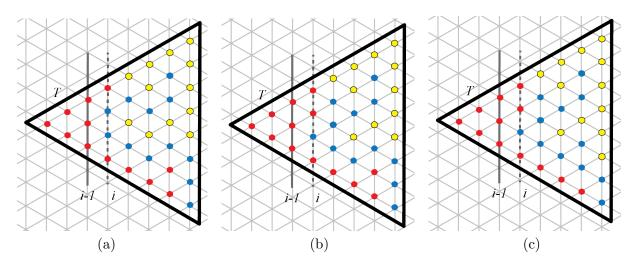


Figure 3: An example of our sweep line process on a partition where $k_1 = k_2 = k_3 = 12$. P_1 is red, P_2 is blue, and P_3 is yellow. (a) A balanced partition where the first i-1 columns are in P_1 but the i^{th} column is not entirely within P_1 yet. (b) After applying a tower move, the number of vertices of P_1 in the i^{th} column has increased, but the partition is now nearly balanced instead of balanced, with $|P_1| = k_1 + 1$ and $|P_3| = k_3 - 1$. (c) After applying Case A of our rebalancing procedure by making changes near where P_2 and P_3 are adjacent in bd(T), we reach a balanced partition.

contains a vertex that can be removed from P_i and added to a different district. Most sets will be shrinkable, but there are two notable exceptions: If S does not contain any vertices adjacent to other districts, or if S is a path ending with a single vertex in bd(T). Figure 4 gives an example of each.

The following lemma gives sufficient conditions for $S \subseteq P_i$ to be shrinkable, and was crafted exactly to avoid the two non-shrinkable examples of Figure 4. Note we only consider the S that can be produced by removing a simply connected subset of P_i ; this ensures, for example, that S is not entirely contained in the interior of P_i .

Lemma (Shrinkability Lemma, informal; Formally stated as Lemma 15). If $S \subseteq P_i$ is simply connected and $P_i \setminus S$ is simply connected, the following two conditions are each sufficient for S to be shrinkable:

- (I) $S \cap bd(T) = \emptyset$.
- (II) S is adjacent to a different district, and P_i contains at least two vertices in bd(T).

While the Shrinkability Lemma allows us to find a single vertex to remove, we cannot repeatedly remove vertices from the same district because this will produce partitions that are not balanced or nearly balanced. Instead, if we wish to remove multiple vertices from a particular district, we must alternate with adding new vertices to that district somewhere else. It is important the vertices we are adding are not adjacent to the vertices we are removing, otherwise we can't know any real progress is being made. The following Unwinding Lemma gets at this idea, where we have $S_1 \subseteq P_1$ that we want to add to P_2 and $S_2 \subseteq P_2$ that we want to add to P_1 . This lemma is only applied in the case where $|P_3| = k_3 - 1$, so adding a vertex to P_3 to bring it up to its ideal size is also considered a successful outcome. It is called the Unwinding Lemma because S_1 and S_2 are frequently long, winding arms of P_1 and P_2 , respectively, that we wish to contract so our partition is less intertwined.

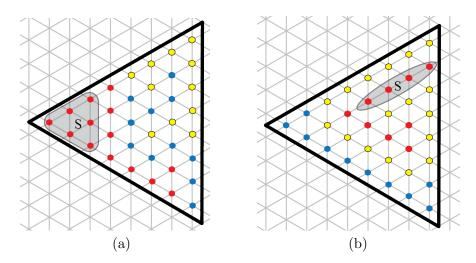


Figure 4: Two examples of simply connected subsets S (grey) of P_1 (red) that are not shrinkable. In (a), S is not shrinkable because no vertex of S is adjacent to any district besides P_i . In (b), S is not shrinkable because the removal of any vertex except the rightmost will disconnect P_1 , and while the rightmost vertex of S can be removed from P_1 , adding it to P_2 (blue) produces something not connected and adding it to P_3 (yellow) produces something that is not simply connected.

Lemma (Unwinding Lemma, informal; Formally stated as Lemma 29). Let $S_1 \subseteq P_1$ and $S_2 \subseteq P_2$ be shrinkable and not adjacent. There exists a sequence of moves after which (1) a vertex has been added to P_3 , (2) all vertices in S_1 have been added to P_2 , or (3) all vertices in S_2 have been added to P_1 .

Finally, at times we will need to work with $S_1 \subseteq P_1$ and $S_2 \subseteq P_2$ that are adjacent. This arises when S_1 and S_2 are both inside some cycle C, where all vertices of C are in P_1 except for one, x, which is in P_2 . If y is one of the vertices in C adjacent to x and y is a cut vertex of P_1 , the case where other approaches fail is when one component of $P_1 \setminus y$ is inside C. We would like y's 1-neighborhood to be connected but the component S_1 of $P_1 \setminus y$ that is inside C prevents that from happening; see Figure 5(a) for an example. Instead of removing vertices from S_1 one at a time, we rearrange the entire interior of C with one recombination step.

Lemma (Cycle Recombination Lemma, informal; Formally stated as Lemma 32). Let C be a cycle of vertices in P_1 with one vertex, x, in P_2 . Suppose no vertices of P_3 are inside C. There exists one recombination step, changing only district assignments of vertices enclosed by C, after which x's neighbor y in C has a connected 1-neighborhood (at least when looking in or inside C).

The main idea of this recombination step is to erase all district assignments of vertices enclosed by C and build a breadth first search tree of the interior of C. If initially there were m vertices of P_1 enclosed by C, the last m vertices added to the BFS tree are added to P_1 while the remaining vertices are added to P_2 . An example of this process is shown in Figure 5. Because the vertices in N(y) that are inside C monotonically increase in their distance from x, after this recombination step N(y) will consist of x, followed by some vertices in P_2 , followed by some vertices in P_1 , followed by y's other neighbor in C. While the lemma does not say anything about the parts of N(y) that are outside C, we will apply it in cases where knowing y's 1-neighborhood in or inside C is connected implies y's entire 1-neighborhood is connected.

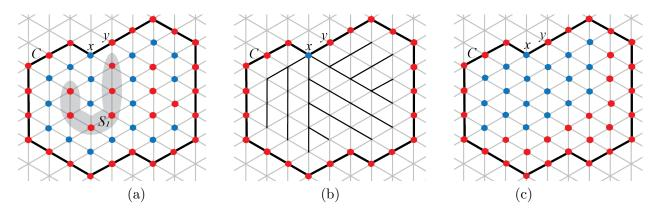


Figure 5: An example application of the Cycle Recombination Lemma. (a) An example satisfying the hypotheses of the lemma: A cycle C of vertices in P_1 (red) plus one vertex x in P_2 (blue), such that x's neighbor y in C is a cut vertex of P_1 and $P_1 \setminus y$ has a component S_1 (grey) inside C. The district assignments of vertices outside C are not shown. (b) All district assignments inside C are erased, and we build a breadth first search tree of the vertices inside C. (c) If initially there were m vertices of P_1 inside C, the last m vertices added to the BFS tree are added to P_1 while the remaining vertices are added to P_2 . After this process y will have a connected 1-neighborhood.

2.3 Advancing toward Ground State: Towers

In our sweep line procedure, the two main steps are (1) increase the number of vertices in $C_i \cap P_1$ and (2) if necessary, transform the result from a nearly balanced to a balanced partition without decreasing $C_i \cap P_1$. The way we achieve (1) is using *towers*. For a particular vertex in C_i , we may want to add it to P_1 but be unable to because doing so produces a partition with districts that are not simply connected. Let v_1 be a vertex in C_i that is not in P_1 but adjacent to a vertex of $P_1 \cap C_i$, and suppose without loss of generality that $v_1 \in P_2$; see Figure 6(a) for an example. This means v_1 has three neighbors in P_1 , and it's the middle of its other three neighbors that is crucial for determining whether v_1 can be added to P_1 or not. If it can't, we then examine this middle neighbor, which must have a similar neighborhood structure to v_1 . This process is repeated and must eventually end at a vertex that can be added to the district of the vertex before it in the tower. Flip moves are then made all the way back up the tower, ultimately producing a configuration in which v_1 can be added to P_1 . We do not state our tower lemma, or even formally define a tower, because of the technical details involved, but depict a sample application of the tower procedure in Figure 6.

2.4 Rebalancing: Cases

Performing a tower move as described in the previous section increases the number of vertices of P_1 in C_i , but can also move us from a balanced partition to a nearly balanced partition, because the number of vertices in P_1 has increased by one. Before proceeding further, we must return to a balanced partition, and do so without decreasing the number of vertices in $P_1 \cap C_i$. This is the most challenging part of the proof.

Without loss of generality, we suppose we have $|P_2| = k_2$ and $|P_3| = k_3 - 1$. We can use the Shrinkability Lemma to always find a vertex of P_1 that can be removed from P_1 and added to a different district; however, it may be that all such vertices can only be added to P_2 , not P_3 , and additionally all vertices that can be removed from P_2 can only be added to P_1 . In these cases we need to do some rearranging with P_1 (in columns i + 1 and greater) and P_2 before finding a vertex

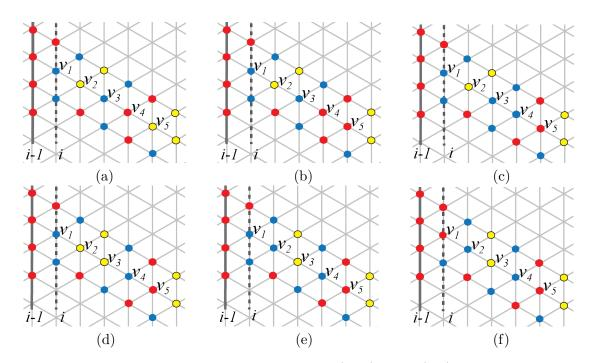


Figure 6: An example where we wish to add $v_1 \in P_2$ (blue) to P_1 (red), but cannot because this would disconnect P_2 . Instead we look at the middle of v_1 's three neighbors not in P_1 , which we call v_2 , and see if it can be added to P_2 ; in this example, it can't because doing so would create a cycle in P_2 . We continue along the line spanned by v_1 and v_2 until we find a vertex that can be added to the district of the vertex before it, which we prove must eventually happen. (a) In this example, vertex v_5 can be added to the district of v_4 , and the result of this move is shown in (b). Now v_4 can be added to the district of v_3 , and the result is (c). The same procedure for v_3 , v_2 , and v_1 gives the results shown in (d), (e), and (f), respectively. The end result is that there is one additional vertex of P_1 (v_1) in column *i*.

that can be added to P_3 to reach a balanced partition. It is in this rearranging that the Unwinding Lemma and the Cycle Recombination Lemma play crucial roles.

Our proof considers four main cases for the rebalancing process, depending on the type of adjacency between P_2 and P_3 : (A) There exists $a \in P_2 \cap bd(T)$ and $b \in P_3 \cap bd(T)$ that are adjacent; (B) $P_2 \cap bd(T) = \emptyset$; (C) $P_3 \cap bd(T) = \emptyset$; and (D) No vertex of P_2 is adjacent to any vertex of P_3 . See Figure 17 for cartoonish examples of the four cases. We prove these four cases are disjoint and cover all possibilities, and consider each separately, though there are certainly common elements between their proofs. Cases (A) and (D) are the most straightforward because we only need to consider reassigning vertices near bd(T), while (B) and especially (C) are more challenging because we must work in the interior of T, far from bd(T).

2.5 Reaching a Ground State

After performing our sweep line procedure, for some i we have P_1 occupying all of the first i - 1 columns, some of C_i , and none of columns i + 1 or greater. At this point we describe a sequence of steps alternating recombining P_2 and P_3 with moving a vertex of P_1 higher in column i. The end result is a partition where the vertices of P_1 in C_i occupy all of the topmost positions in C_i , as they must in the ground state σ_{123} . One final recombination step for P_2 and P_3 reaches the ground state σ_{123} . Because the ground states are all easily connected by recombination moves, this proves there exists a sequence of moves from any balanced partition to any other balanced partition, moving through balanced and nearly balanced partitions.

The proof outlined so far assumes we begin at a balanced partition. Some additional work is required to show any nearly balanced partition can be transformed into a balanced partition (Lemma 58). Similar lemmas and approaches to the rebalancing step described above are used to do so, completing the proof.

3 Preliminary Lemmas and Towers

We now begin to formalize some of the notions describe above in the proof overview. We will first show that for every balanced partition, there is a sequence of steps in G_{Ω} (possibly passing through some nearly balanced partitions) leading to a ground state, which is the bulk of our proof. We then show that for every nearly balanced partition, there exists a sequence of steps producing a balanced partition.

First, we present some definitions and lemmas we will use throughout this paper. Though recombination moves can change the district assignments of many nodes at once, our sweep-line argument will focus on changing the district assignment of one vertex at a time. Because of this, moves reassigning one vertex to a new district (which are just one type of simple recombination step) will play an important role.

3.1 *i*-neighborhoods and the Flip Lemma

Central to our arguments will be the notion of a vertex's *i*-neighborhood.

Definition 3. Let P be a partition of T. For a vertex $v \in T$, its i-neighborhood is all neighbors of v in T that are in P_i .

At times we will concretely refer to a vertex's 1-neighborhood, 2-neighborhood, or 3-neighborhood; this will mean all neighbors of the vertex that are in P_1 , P_2 , or P_3 , respectively, not the vertices at distance 1, 2, or 3 away.

Definition 4. For a set of vertices Q in T, the neighborhood of Q, N(Q), is all vertices in G_{Δ} that are not in Q but are adjacent to a vertex of Q.

Note that we include in N(Q) any vertices that may be adjacent to a vertex of Q but not in T; if we want the neighbors of Q that are also in T, we will explicitly clarify $N(Q) \cap T$. For a single vertex v, N(v) is always a cycle of length 6.

These next two lemmas give conditions under which one can remove a vertex from a district or add a vertex to a district while maintaining simple connectivity.

Lemma 5. Let P be a partition of T. For a vertex $v \in P_i$, if v's *i*-neighborhood is connected and of size at most 5, then $P_i \setminus \{v\}$ is simply connected.

Proof. Recall that by a partition of T, we mean a partition of T into three simply connected districts, so P_i is simply connected.

First we show $P_i \setminus \{v\}$ is connected. Because P_i is connected, this means for any pair of vertices x and y in P_i , there exists a path between them consisting entirely of vertices in P_i . If that path passes through v, let n_1 be the neighbor of v that is before v on this path, and let n_2 be the neighbor of v that is after v on this path. Because the *i*-neighborhood of v is connected, there exists a path in P_i from n_1 to n_2 through $N(v) \cap P_i$. Replacing the path segment $n_1 - v - n_2$ with this path from n_1 to n_2 through $N(v) \cap P_i$ results in a walk from x to y that does not pass through v. Because all pairs of vertices x and y are connected by walks that do not pass through v, $P_i \setminus \{v\}$ is connected.

Because v has at most 5 neighbors in P_i , removing it cannot possibly create a hole in P_i that was not there before. We conclude $P_i \setminus \{v\}$ is simply connected.

The inverse of this lemmas is also true.

Lemma 6. Let P be a partition of T. For $v \in P_i$, if v's i-neighborhood is not connected then $P_i \setminus \{v\}$ is not connected.

Proof. Let $v \in P_i$ be such that v's *i*-neighborhood is not connected. Let a and b be two neighbors of v in P_i that are not connected by a path in $N(v) \cap P_i$. This means each of the two paths from a to b in N(v) must either contain a vertex not in T or a vertex in T that is in a different district of P_i . Suppose for the sake of contradiction that $P_i \setminus \{v\}$ is connected. Then, there would need to exist a path from a to b in $P_i \setminus \{v\}$. We have already seen such a path must leave the neighborhood of v. Consider the cycle formed by this path from a to b together with v. This cycle is entirely contained in P_i , and necessarily encircles one of the two paths from a to b in N(v). This means the cycle encircles a vertex not in P_i , a contradiction as P is a valid partition and so P_i must be simply connected. We conclude that $P_i \setminus \{v\}$ cannot be connected, and v must be a cut vertex of P_i . \Box

The two previous lemmas show us that v is a cut vertex of P_i if and only if v's *i*-neighborhood is disconnected.

Corollary 7. Let P be a partition of T. Vertex $v \in P_i$ is a cut vertex of P_i if and only if its *i*-neighborhood is disconnected.

Proof. The two directions of this if and only if statement are Lemma 5 and Lemma 6. \Box

For here on, we will interchangeably use the conditions v being a cut vertex of P_i and v having a disconnected *i*-neighborhood. Having considered the remove of a vertex from district P_i , we now consider the addition of a vertex to P_i . **Lemma 8.** Let P be a partition of T. For a vertex v of T that is not in P_i , if v's i-neighborhood is nonempty and connected, then $P_i \cup \{v\}$ is simply connected.

Proof. Because P is a partition, we know that P_i is simply connected. Because v is adjacent to at least one vertex in P_i , adding it to P_i cannot disconnect P_i , so $P_i \cup \{v\}$ is connected. It only remains to show that $P_i \cup \{v\}$ does not surround any vertices that are not in $P_i \cup \{v\}$.

Suppose $P_i \cup \{v\}$ surrounds some vertex $x \notin P_i \cup \{v\}$. This means there exists a cycle C consisting of vertices in $P_i \cup \{v\}$ that encircles x. Because P_i is simply connected, $C \subseteq P_i$ is not possible, so v must be one of the vertices of C. Let a be the vertex before v in C, and let b be the vertex after v in C. Because a and b are both in v's *i*-neighborhood and v's *i*-neighborhood is connected, there must be a path Q from a to b in $N(v) \cap P_i$. There is then a cycle C' which is the same as C except v is replaced by this path Q from a to b in $N(v) \cap P_i$. Because $x \notin P_i$ and therefore x is not one of the vertices in Q, C' also surrounds x. Because C' is a cycle in P_i that surrounds a vertex $x \notin P_i$, this implies P_i is not simply connected, a contradiction. It follows that $P_i \cup \{v\}$ does not have any holes and therefore is simply connected.

Lemmas 5 and 8 together show us that if $x \in P_i$ has a connected *i*-neighborhood and a connected *j*-neighborhood, then reassigning x from P_i to P_j results in a valid partition (this partition may not be balanced or nearly balanced); this is formalized as follows, which is the formal version of the Flip Lemma presented in the proof overview.

Lemma 9 (Flip Lemma). Let P be a partition of T, and suppose $v \in P_i$ and v is adjacent to a vertex in P_j for $j \neq i$. If v's i-neighborhood and j-neighborhood are both connected, then removing v from P_i and adding it to P_j produces a valid partition.

Proof. Because v has a neighbor in P_j , it's *i*-neighborhood is connected and of size at most 5. By Lemma 5, when v is removed from P_i then $P_i \setminus \{v\}$ is simply connected. Because v's *j*-neighborhood is nonempty and simply connected, by Lemma 8, $P_j \cup \{v\}$ is simply connected. Thus this is a valid move.

3.2 Finding a single vertex to reassign: Alternation and Shrinkability Lemmas

In order to know whether a vertex that can be removed from P_i can be added to another district, we have to first know that it's adjacent to another district.

Definition 10. Let P be a partition of T. A vertex in P_i is exposed if it is adjacent to a vertex in a different district P_j , $j \neq i$.

We begin by showing that if a connected component of P_i has an exposed vertex, then it has an exposed vertex whose *i*-neighborhood is connected.

Lemma 11. Let P be a partition of T, and let P_i be one district of P. Let $W \subseteq P_i$ be a simply connected subset of P_i . Let S be a connected component of $P_i \setminus W$ that has at least one exposed vertex. Then there exists an exposed vertex $x \in S$ such that $P_i \setminus x$ is simply connected.

Proof. This proof proceeds by strong induction on |S|.

First, suppose |S| = 1. This means S consists of exactly one vertex, x. Because S contains an exposed vertex, x must be exposed. We claim that $N(x) \cap W$ is connected. To see this, suppose that $N(x) \cap W$ is not connected, and let a and b be two vertices in different connected components of $N(x) \cap W$. Because W is connected and $x \notin W$, there must be a path Q in W from a to b. Together, x and Q form a cycle that is entirely within P_i , and encircles some vertex of N(x) that

is not in W. Note because |S| = 1, x cannot have any neighbors in P_i that are not in W, as these vertices would then also be in connected component S and we would have |S| > 1. This means the vertex of N(x) that is not in W and is encircled by $Q \cup x$ is not in P_i . This contradicts the simple connectivity of P_i . Thus it must be that $N(x) \cap W$ is connected. Because W is simply connected, $|N(x) \cap W| \neq 6$, otherwise x would be a hole in W. It follows from Lemma 5 that $P_i \setminus \{x\}$ is simply connected. This concludes the proof when |S| = 1.

Next, suppose |S| > 1. Consider all exposed vertices in S, which by assumption is a nonempty set. If S has an exposed vertex that is not a cut vertex of P_i , by Lemma 5 and Corollary 7, $P_i \setminus x$ is simply connected and we are done. Otherwise, let w be any exposed cut vertex of S. Consider $P_i \setminus \{w\}$, and look at any connected component S' of $P_i \setminus \{w\}$ that does not contain W. Note it must be that $S' \subseteq S$, and because $w \in S \setminus S'$, |S'| < |S|. Furthermore, look at $N(w) \cap S'$, which must be connected. Look at the two vertices in N(w) that are not in S' but are adjacent to S'; these vertices cannot be in P_i , because if they were they would be in S'. While one of these vertices could be outside of T, because of the shape of T it is not possible that both are. Thus at least one vertex in $S' \cap N(w)$ is adjacent to a vertex in a different district, so S' has an exposed vertex. By the induction hypothesis, using W' = w and S' in place of W and S, S' has an exposed vertex well.

When $W = \{w\}$ is a cut vertex of P_i , it is not necessary to check the extra condition that S contains an exposed vertex as we can show it always will, just as we did in the proof of the previous Lemma.

Lemma 12. Let P be a partition of T, and let P_i be one district of P. Let $w \in P_i$ be a cut vertex of P_i . For any connected component S of $P_i \setminus w$, there exists an exposed vertex $x \in S$ such that $P_i \setminus x$ remains simply connected.

Proof. Because w is a cut vertex of P_i , $N(w) \cap P_i$ must have at least two connected components. Becuase of this, w can't be a corner vertex of T, and so w has at most two neighbors outside T, and any such neighbors must be adjacent. We also note that N(w), as defined, is always a cycle of length 6, though this cycle may include some vertices outside T.

Let S be any connected component of $P_i \setminus w$, and let s be any vertex in $S \cap N(w)$. Let S' be any other component of $P_i \setminus w$, and let $s' \in S' \cap N(w)$. Examine both paths from s to s' in N(w): at most one can leave T, so at least one must be entirely contained in T. Let Q be a path from s to s' in N(w) that is entirely contained in T. Because $s \in S$ and $s' \in S'$ are in different connected components of $P_i \setminus w$, path Q must contain at least one vertex $q \notin P_i$. The last vertex along Q before q is in S and is adjacent to a vertex of T that is not in P_i , meaning it is an exposed vertex. Because S contains an exposed vertex, we can apply Lemma 11 with $W = \{w\}$, and we conclude there exists an exposed vertex $x \in S$ such that $P_i \setminus x$ is simply connected.

The previous lemmas identify a vertex x that can be removed from P_i while keeping P_i simply connected; the next lemma will help with understanding when that vertex x can be added to another district. Now that we will be regularly discussing multiple districts at the same time, without loss of generality we focus on removing a vertex from P_1 and adding it to P_2 or P_3 . Recall a vertex's 1-neighborhood is all of its neighbors that are in set P_1 , not all vertices at distance 1 away, and similarly for a vertex's 2-neighborhood and 3-neighborhood. We say a vertex of T is a *boundary vertex* if it has neighbors in G_{Δ} that are outside of T. We use bd(T) to denote all boundary vertices of T. The following is the formal statement of the Alternation Lemma.

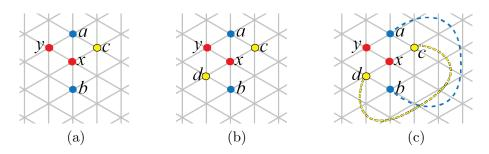


Figure 7: Examples from the proof of Lemma 13. (a) Vertex $x \in P_1$ (red), with neighbor y in P_1 and neighbors a and b in different components of x's 2-neighborhood (blue). Because x's 1-neighborhood is connected and $x \notin bd(T)$, one of the two paths from a to b in N(x) must contain a vertex $c \in P_3$ (yellow). (b) If x's 3-neighborhood is also disconnected, then there must be a another vertex $d \in P_3 \cap N(x)$, and each path from c to d in N(x) must contain a vertex of P_1 or P_2 . (c) Because P_2 and P_3 must 'alternate' around x, it's impossible for a and b to be connected by a path in P_2 while c and d are simultaneously connected by a path in P_3 .

Lemma 13 (Alternation Lemma). Let P be a partition of T, and let x be a vertex of P_1 that is not in bd(T), has a connected 1-neighborhood, and is exposed. Then x's 2-neighborhood or 3-neighborhood is connected and nonempty.

Proof. First, suppose x is adjacent to vertices of only one of P_2 and P_3 , and without loss of generality suppose it is P_2 . Because x is not adjacent to the boundary of T, all of x's neighbors that are not in P_1 must be in P_2 . As x's 1-neighborhood is connected, $P_2 \cap N(x)$ must also be a connected set. This implies x's 2-neighborhood is connected and nonempty, proving the lemma.

Next, suppose that x is adjacent to vertices of both P_2 and P_3 . Suppose, for the sake of contradiction, that x's 2-neighborhood is disconnected and x's 3-neighborhood is disconnected. Because x's 2-neighborhood is disconnected, this means x must have two neighbors, a and b, that are both in P_2 but are not connected by a path in $N(x) \cap P_2$. There are two paths from a to b in N(x), and because x's 1-neighborhood is connected, at most one of these paths can contain a vertex $y \in P_1$. The other path must contain at least one vertex c that is not in P_1 and not in P_2 . This means $c \in P_3$, because it is impossible for N(x) to contain a vertex outside of T as $x \notin bd(T)$. See Figure 7(a).

Because x's 3-neighborhood is disconnected, this means x must have another neighbor $d \in P_3$, and at least one of the paths from c to d in N(x) must not contain any vertices of P_1 . For the same reasons as above, this means this path, which we will call Q, must contain a vertex of P_2 . However, Q cannot contain both a and b because c is on the path from a to b in N(x) that avoids P_1 . This means there exists at least one vertex of P_2 in Q and at least one vertex of P_2 in N(x) but not in Q. This implies P_2 and P_3 alternate around N(x), though not necessarily consecutively, as shown in the example in Figure 7(b).

Consider the cycle formed by a path from c to d in P_3 (which exists because P_3 is connected) together with x; this path from c to d in P_3 is shown as a yellow dashed line in Figure 7(c). This cycle contains no vertices of P_2 , but has at least one vertex of P_2 inside it and at least one vertex of P_2 outside it. This implies P_2 is disconnected, a contradiction. We conclude x's 2-neighborhood and 3-neighborhood can't both be disconnected, proving the lemma.

We now show how one can find a single vertex that can be removed from one district and added to another district. We informally defined what it means for a component to be *shrinkable* in the proof overview, but here we include the formal definition. **Definition 14.** Let P be a partition of T, and let P_i be one district of P. Let $W \subseteq P_i$ be a simply connected subset of P_i . Let S be a connected component of $P_i \setminus W$. We say S is shrinkable if it contains a vertex that can be removed from P_i and added to another district, producing a valid partition.

Recall Figure 4 gives two different examples of sets that are not shrinkable: one because it contains no exposed vertices, and the other because S is a path ending at bd(T). The informal Shrinkability Lemma stated in the proof overview gave two sufficient conditions for S to be shrinkable: (I) $S \cap bd(T) = \emptyset$ or (II) S contains an exposed vertex and $|P_i \cap bd(T)| \ge 2$. While these remain the two main conditions we will use, we also present Conditions (III)-(V) which are sufficient to imply Condition (II) and included here to make future applications of this lemma more straightforward.

Lemma 15 (Shrinkability Lemma). Let P be a partition of T, and let P_i be one district of P. Let $W \subseteq P_i$ be a simply connected subset of P_i . Let S be a simply connected component of $P_i \setminus W$. Each of the following is a sufficient condition for S to be shrinkable:

(I) $S \cap bd(T) = \emptyset$

- (II) S contains an exposed vertex and P_i contains at least two vertices in bd(T)
- (III) S contains an exposed vertex and P_i contains a corner of T
- (IV) W is a cut vertex and P_i contains at least two vertices in bd(T)
- (V) W is a cut vertex and P_i contains a corner of T.

Proof. First, consider Condition (I). Consider N(S), all vertices of G_{Δ} not in S but adjacent to a vertex of S. Because W is simply connected, $N(S) \setminus W$ is nonempty; if all vertices of N(S)were in W, W would necessarily contain a cycle encircling S, a contradiction. We also note that because $S \cap bd(T) = \emptyset$, $N(S) \subseteq T$. This means N(S) must contain at least one vertex in a district that is not P_i . This means S has at least one exposed vertex, and so by Lemma 11, this means there is an exposed vertex $x \in S$ such that $P_i \setminus x$ is simply connected. By Lemma 13, appropriately interchanging the roles of districts 1, 2, and 3, then for $j, k \neq i$, x's *j*-neighborhood or *k*-neighborhood is connected and nonempty. By Lemma 9, this means x can be removed from P_i and added to P_j or P_k , meaning S is shrinkable, as desired.

Next, consider Condition (II). By Lemma 11, there exists an exposed vertex $x \in S$ such that $P_i \setminus x$ is simply connected. If $x \notin bd(T)$ then S is shrinkable by Lemma 13 as above. If $x \in bd(T)$, let P_j and P_k be the other two districts, with $j \neq i \neq k$. Because x is exposed, x has a neighbor in P_j or P_k . If x's j-neighborhood or k-neighborhood is nonempty and connected, then we are done by Lemma 9. If x is adjacent to both P_j and P_k , then because x must have at least one neighbor in P_i and x has at most four neighbors in T, in at least one of P_j and P_k it must have exactly one neighbor. This neighborhood is thus connected and we are done.

All that remains is to prove Condition (II) is sufficient for shrinkability in the case where x has neighbors in exactly one of P_j and P_k ; without loss of generality suppose it is P_j . Because we are done if x's *j*-neighborhood is connected, we assume x has two neighbors, a and b, that are both in P_j but are not connected by a path in $N(x) \cap P_j$. There are two paths from a to b in N(x), and because x's 1-neighborhood is connected, at most one of these paths can contain vertices in P_1 . The other path must contain a vertex outside of T. If this were to be the case, x could not be added to P_j while maintaining simple connectivity; for an example, see Figure 8, where adding x to P_j results in a cycle in P_j encircling vertices not in P_j . However, because a and b are both in P_j , they

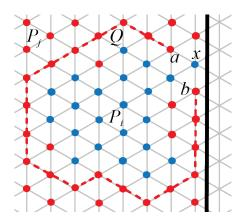


Figure 8: An example of an exposed vertex x in P_i (blue) that, despite having a connected *i*neighborhood, cannot be added to a different district while maintaining simple connectivity: adding it to P_j (red) causes P_j to no longer be simply connected because a and b must be connected by some path Q in P_j (dashed red). Vertex x also can't be added to P_k for $k \neq i, j$ because it has no neighbors in P_k .

must be connected via a path Q in P_j , and Q must be in T (one example of such a Q is shown as a dashed red line in Figure 8). This path Q, together with x, creates a cycle C whose only vertex in P_i is x, while all other vertices of C are in P_j . Because x's *i*-neighborhood is connected, x cannot have neighbors in P_i both inside and outside C. Because a and b are in different components of $N(x) \cap P_j$, the path from a to b in N(x) that goes inside C must contain a vertex not in P_j , and because x has no neighbors in P_k , this vertex must be in P_i . Therefore x has a neighbor inside C in P_i and therefore no neighbors in P_i outside C. This means all of P_i must be inside C, except for $x \in C$. This means x is the only vertex in $P_i \cap bd(T)$, a contradiction as Condition (II) assumes $|P_i \cap bd(T)| \geq 2$. Therefore this case is impossible under the assumptions of Condition (II), and in fact x must fall into one of the previous cases in which x can be successfully added to P_j or P_k .

The remaining conditions all imply Condition (II) holds in a fairly straightforward way, and are meant to make later applications of this lemma easier. Consider Condition (III). If P_i contains a corner of T, then because each district has more than one vertex, this corner vertex cannot be the only vertex of P_i . Any corner vertex has two neighbors in T, and both are in bd(T). At least one of these must be in P_i , meaning P_i has at least two boundary vertices, the corner and its neighbor. Therefore P_i containing a corner vertex of P_i implies $|P_i \cap bd(T)| \ge 2$, so Condition (III) implies Condition (II).

Next consider Conditions (IV) and (V). By Lemma 12, when W is a single cut vertex of P_i , then each component of $W \setminus P_i$ contains an exposed vertex. Therefore Conditions (IV) and (V) imply Conditions (II) and (III), respectively.

3.3 Tower Moves and the Tower Lemma

There will be certain points in our sweep-line proof where we will want to add a particular vertex to a different district, but may not be able to in one move. Instead, a whole sequence of moves might be required. This motivates the following definition.

Definition 16. A tower is a sequence of at least two adjacent vertices v_1, v_2, \ldots, v_t lying on a straight line such that:

• v_1 is in the same district as its two common neighbors with v_2 .

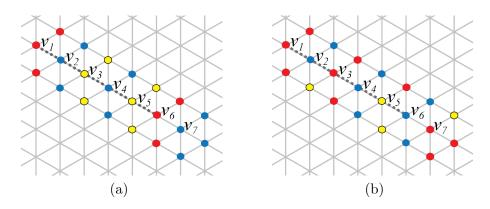


Figure 9: (a) Vertices v_1, v_2, \ldots, v_6 form a tower of height 6 where each v_i 's common neighbors with v_{i+1} are in the same district as v_i . Note v_7 is not part of the tower, because it can be added to the district of v_6 . (b) Vertices v_1, v_2, \ldots, v_6 form a tower of height 6 where it is not true that each v_i 's common neighbors with v_{i+1} are in the same district as v_i . Note v_7 is not part of the tower, because it can be added to the district of v_6 .

- No two adjacent vertices v_i and v_{i+1} are in the same district
- For any l = 2, ..., t, vertex v_l cannot be removed from its current district and reassigned to the district of v_{l-1} .
- The vertex on this line after v_t cannot be added to the tower.

The height of this tower is t, the number of vertices in it. We call v_1 the top of the tower and v_t the bottom of the tower.

This definition of a tower is similar to that of [38] and [10]. The simplest example of a tower has v_i in the same district as its common neighbors with v_{i+1} , as seen in Figure 9(a). However, towers do not exclusively have this property. Figure 9(b) gives a tower whose second vertex does not satisfy this property; this vertex v_2 cannot be added to the district containing v_1 because its 1-neighborhood is not connected. Despite this, towers must have a fairly rigid structure. For the following lemma which restricts what a tower can look like, you may find it helpful to reference Figure 10.

Lemma 17. Let T be a tower, and let v_{l-2} , v_{l-1} , and v_l be three consecutive vertices in the tower for $3 \leq l \leq t$. Let x and y be the two common neighbors of v_{l-1} and v_l , let z be y and v_l 's common neighbor that is not v_{l-1} , and let w be y and v_{l-1} 's common neighbor that is not v_l . Without loss of generality, suppose $v_{l-1} \in P_1$ and $v_l \in P_2$. The following district assignments are impossible: $x \in P_1, y \in P_3, z \in P_1$, and $w \notin P_1$.

Proof. This proof will have two cases, for $w \in P_2$ and $w \in P_3$, finding a contradiction in both. First, suppose $w \in P_2$; see Figure 10(b). This means that sequentially in N(y), we have $w \in P_2$, $v_{l-1} \in P_1$, $v_l \in P_2$, and $z \in P_1$. Because w and v_l are both in P_2 , there must exist a path between them in P_2 . This path, together with y, forms a cycle that encircles exactly one of v_{l-1} and z. This cycle contains no vertices in P_1 but separates two vertices of P_1 , namely v_{l-1} and z, implying that P_1 is not connected. This is a contradiction. Therefore if $w \in P_2$, this partition in the neighborhood of v_{l-1} and v_l is impossible.

Next, suppose $w \in P_3$. In this case we will need to look at v_{l-2} . This vertex cannot be in P_1 because $v_{l-1} \in P_1$ and sequential tower vertices must be in different districts. If $v_{l-2} \in P_3$,

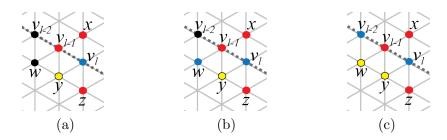


Figure 10: Images from the proof of Lemma 17, with P_1 in red, P_2 in blue, and P_3 in yellow. Vertices whose district has not been specified are shown in black. (a) The partition (up to permuting districts, rotation, and reflection) in the neighborhood of a tower that is proved to be impossible in Lemma 17. (b) When $w \in P_2$, the cycle formed by any path from w to v_l in P_2 together with y separates $v_{l-1} \in P_1$ from $z \in P_1$, a contradiction. (c) When $w \in P_3$ and $v_{l-2} \in P_2$, the cycle formed by any path from v_{l-2} to v_l in P_2 together with w and y separates $v_{l-1} \in P_1$ from $z \in P_1$, a contradiction.

then v_{l-1} 's 1-neighborhood and 3-neighborhood would both be connected; this contradicts that v_{l-1} cannot be added to P_3 , which is part of the definition of a tower. Thus, v_{l-2} must be in P_2 . However, in this case, clockwise around $w \cup y$, we have $v_{l-2} \in P_2$, $v_{l-1} \in P_1$, $v_l \in P_2$ and $z \in P_1$. Because v_{l-2} and v_l are both in P_2 , there must exist a path between them in P_2 . This path, together with y and w, forms a cycle that encircles exactly one of v_{l-1} and z. This cycle contains no vertices in P_1 but separates two vertices of P_1 , implying that P_1 is not connected, a contradiction. Thus when $w \in P_3$, this is also not an allowable partition. We conclude the lemma is true.

In an abuse of notation, for the bottom vertex v_t in a tower of height t, v_{t+1} will refer to the next vertex along the line defining the tower past v_t , despite the fact that this vertex is not in the tower. For a tower of height t, we begin by proving some facts about v_{t+1} , under assumptions that we will later show must always hold.

Lemma 18. Consider a tower of height t. Assume of the two common neighbors of v_t and v_{t-1} , both are in T; at least one is in the same district as v_{t-1} ; and neither is in the same district as v_t . Furthermore, if $t \ge 3$, assume the same is true for t-1: the two common neighbors of v_{t-1} and v_{t-2} are in T, at least one is in the same district as v_{t-2} , and neither is the same district as v_{t-1} . Then v_{t+1} is in T and is not in the same district as v_t .

Proof. Without loss of generality, assume $v_{t-1} \in P_1$ and $v_t \in P_2$. Suppose, for the sake of contradiction, that $v_{t+1} \notin T$. Then $v_t \in bd(T)$ and $|N(v_t) \cap T| \leq 4$. By the assumptions of the lemma, v_t and v_{t-1} 's common neighbors x and y are in T, at least one is in P_1 , and neither is in P_2 ; see Figure 11(a). Three of v_t 's neighbors must be v_{t-1} , x, and y, none of which are in P_2 , so v_t 's one remaining neighbor must be in P_2 , otherwise P_2 would be disconnected. Because v_t has only one neighbor in P_2 , its 2-neighborhood is connected. Because of the presence of the boundary of T, v_t 's 1-neighborhood consists of v_{t-1} and at least one of its common neighbors with v_{t-1} ; in any case, this 1-neighborhood is connected. Because v_t 's 1-neighborhood and 2-neighborhood are both connected, by Lemma 9, v_t can be removed from P_2 and added to P_1 . This contradicts that v_t is in the tower. Because of this contradiction, it must be that $v_{t+1} \in T$.

Next, suppose for the sake of contradiction that v_{t+1} and v_t are in the same district, so $v_{t+1} \in P_2$ because we have assumed (without loss of generality) that v_t is. See Figure 11(b). By the Lemma's assumptions, v_t 's common neighbors with v_{t-1} , which we call x and y, are not in P_2 . Let w and zbe v_t 's two common neighbors with v_{t+1} . Vertices w or z may or may not be in P_2 , but regardless

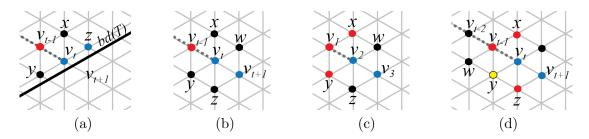


Figure 11: Images from the proof of Lemma 18. (a) The case where $v_{t+1} \notin T$. (b) An example where v_t and v_{t+1} are in the same district. (c) When t = 2, v_2 's 1-neighborhood must be connected. (d) When t = 2 and v_t and v_{t+1} are in the same district, v_t 's 1-neighborhood being disconnected implies the partition around v_t must be the impossible configuration described in Lemma 17.

of whether they are or not, because they are adjacent to $v_{t+1} \in P_2$, v_t 's 2-neighborhood will always be connected.

If t = 2, see Figure 11(c). In this case v_2 's 1-neighborhood also must be connected, because v_1 and v_2 's common neighbors x and y must both be in P_1 by the definition of a tower. This contradicts that v_2 cannot be added to P_1 , so we conclude that $v_{t+1} = v_3$ must be in a different district than $v_t = v_2$.

If $t \geq 3$, then v_{t-2} must be in the tower. Because v_t is part of the tower, it cannot be removed from P_2 and added to P_1 , so by Lemma 9, it must be that v_t 's 1-neighborhood is not connected. The only way for this to occur is if one of v_t and v_{t+1} 's common neighbors z is in P_1 , and its neighbor y in $N(v_{t-1}) \cap N(v_t)$ is not in P_1 ; by our assumptions, $y \notin P_2$, so it must be that $y \in P_3$. See Figure 11(d). Because at least one of v_{t-1} and v_t 's common neighbors must be in P_1 , their other common neighbor x must be in P_1 , as shown. By Lemma 17, y's common neighbor $w \neq v_l$ with v_{l-1} cannot be in P_2 or P_3 ; the Lemma's assumptions also imply w must be in T and cannot be in P_1 . This gives a contradiction, as w must be in one of the three districts. We conclude v_{t+1} and v_t cannot be in the same district.

This enables us to prove the following lemma about vertices v_l in a tower, even when $v_l = v_t$ is the bottom vertex of the tower.

Lemma 19. Consider a tower of height t. For any l = 1, ..., t, of the two common neighbors of v_l and v_{l+1} , both are in T; at least one is in the same district as v_l ; and neither is in the same district as v_{l+1} .

Proof. We will prove this by induction. First, by the definition of a tower, v_1 's two common neighbors with v_2 are both in T and in the same district as v_1 , which is a different district than v_2 , and the lemma is satisfied.

Now, for some $2 \leq l \leq t$, consider v_l and v_{l+1} , and assume the lemma is true for all pairs of consecutive vertices earlier in the tower. If l < t, $v_{l+1} \in T$ because it is a tower vertex. If l = t, then $v_{l+1} \in T$ by Lemma 18, where the hypotheses of that lemma hold because of the induction hypothesis here. In either case, it must be true that $v_{l+1} \in T$.

Without loss of generality, suppose that $v_{l-1} \in P_1$ and $v_l \in P_2$. Label the six neighbors of v_l in G_{Δ} in clockwise order as $n_1 = v_{l-1}$, n_2 , n_3 , $n_4 = v_{l+1}$, n_5 , and n_6 ; see Figure 12(a). It is n_3 and n_5 that are v_l 's common neighbors with v_{l+1} . We know that $n_1 = v_{l-1}$, n_2 , $n_4 = v_{l+1}$, and n_6 are all in T. It follows that n_3 and n_5 must also be in T, because T is convex. This proves the first claim.

By induction, we know that $v_{l-1} = n_1$, n_2 , and n_6 are not in P_2 , and at least one of n_2 and n_6 is in P_1 . If l < t, then v_{l+1} is not in P_2 by the definition of a tower. If l = t, then by Lemma 18,

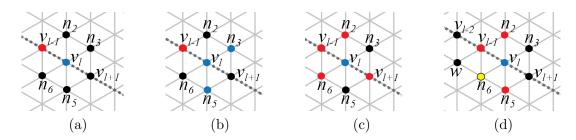


Figure 12: Images from the proof of Lemma 19. (a) The labeling of the vertices in $N(v_l)$. (b) When v_l has a disconnected 2-neighborhood, it must be that $n_3 \in P_2$ and $n_5 \in P_2$, and the claims of the lemma are satisfied. (c) When v_l has a disconnected 1-neighborhood and $n_2, n_6 \in P_1$, then $v_{l+1} \in P_1$ and the claims of the lemma are satisfied. (d) When v_l has a disconnected 1-neighborhood and one of n_2 and n_6 is not in P_1 – without loss of generality, n_6 – and $n_5 \in P - 1$, we find a contradiction via Lemma 17.

whose hypotheses follow from the induction hypothesis, v_{l+1} is not in P_2 . This leaves n_3 and n_5 as v_l 's only potential neighbors in P_2 . Because P_2 is connected, at least one of these vertices must be in P_2 , the same district as v_l . This proves the next part of the lemma.

Recall we have assumed without loss of generality that $v_{l-1} \in P_1$ and $v_l \in P_2$. Because v_l cannot be removed from P_2 and added to P_1 , it must be that v_l 's 2-neighborhood is disconnected or v_l 's 1-neighborhood is disconnected. If v_l 's 2-neighborhood is disconnected, it must be that n_3 and n_5 are both in P_2 while we know $n_4 = v_{l+1}$ is not in P_2 ; see Figure 12(b). In this case v_l and v_{l+1} 's two common neighbors are both in the same district as v_l and neither is in the same district as v_{l+1} , proving the lemma.

If v_l 's 2-neighborhood is connected but its 1-neighborhood is not connected, there are more cases to consider. First, we will do the easier case, when both n_2 and n_6 (along with $n_1 = v_{l-1}$) are in P_1 ; see Figure 12(c). Then, for v_l 's 1-neighborhood to be disconnected, it must be that $v_{l+1} \in P_1$, while $n_3, n_5 \notin P_1$, as required.

Next, suppose exactly one of n_2 and n_6 is in P_1 . Note when l = 2, n_2 and n_6 are necessarily in the same district because of the definition of a tower, so if we are in this case it must be that $l \geq 3$. This is important because we will need to look at v_{l-2} , and we now know that $l - 2 \geq 1$. Because we know by induction neither n_2 nor n_6 can be in P_2 , without loss of generality assume $n_2 \in P_1$ and $n_6 \in P_3$; see Figure 12(d). For v_l 's 1-neighborhood to not be connected, one or both of $v_{l+1} = n_4$ and n_5 must be in P_1 . Assume for the sake of contradiction that $n_5 \in P_1$. Applying Lemma 17, where $x = n_2$, $y = n_6$, $z = n_5$, we see that the vertex w, which is n_6 and v_{l-1} 's common neighbor that is not v_l , cannot be in P_2 or P_3 . It also cannot be in P_1 , by the induction hypothesis for v_{l-1} and v_{l-2} . The only remaining option is that vertex w is not in T. By convexity, this would necessarily imply that v_{l-2} is also not in T, a contradiction as $l \geq 3$. Thus it cannot be the case that $n_5 \in P_1$.

If v_l 's 1-neighborhood is to be disconnected, it must be that $v_{l+1} = n_4$ is in P_1 while n_3 and n_5 are not. Thus v_{l+1} is in a different district than both of its common neighbors with v_l , as desired. This completes the proof for v_l and v_{l+1} 's common neighbors, and by induction we conclude it is true for all l.

Lemma 20. Consider a tower with top vertex $v_1 \in P_i$, bottom vertex v_t , and $v_{t+1} \in P_j$ the next vertex along the line of the tower past v_t . There exists a sequence of recombination steps, where only vertices $v_2, v_3 \ldots, v_{t+1}$ change to different districts, after which v_2 has been added to P_i . After this sequence of moves $|P_i|$ has increased by one and $|P_j|$ has decreased by one; if i = j, the sizes of

the districts remain unchanged after this sequence of moves. At every intermediate step, the size of P_j is equal to or one less than its initial size, while the size of the other two partitions are equal to or one greater than their initial sizes.

Proof. We prove this by induction on the number of vertices in the tower. First, suppose the tower is height 2, with $v_1 \in P_i$, $v_2 \in P_l$, and $v_3 \in P_j$. It must be that $i \neq l$ and $l \neq j$, but possibly i = j. Because v_3 is not in the tower, it can be added to to P_l , causing $|P_j|$ to decrease by one and causing $|P_l|$ to increase by one. Now that v_3 has been added to P_l , v_2 and v_3 are in the same district. This means v_2 cannot be the bottom of a tower, because if it were, v_2 and v_3 would need to be in different districts. It follows that because v_1 and v_2 are still in different districts, that it must be possible to add v_2 to P_i . This causes $|P_i|$ to increase by one and $|P_l|$ to decrease by one. If $i \neq j$, the net result of this process is that $|P_i|$ has increased by one and $|P_j|$ has decreased by one; if i = j, the net result is that all parts stayed the same size. During these two steps, $|P_j|$ was equal to or one less than its original size, and all other parts were the size or one greater than their original size. This proves the lemma when t = 2.

Now, consider a tower of some height t > 2. Let $v_{t-1} \in P_m$ and $v_t \in P_l$, where $m \neq l$ and $l \neq j$. Because vertex v_{t+1} isn't in the tower, and by Lemmas 18 and Lemma 19 it is in a different district than v_t , v_{t+1} can be removed from its current district and reassigned to P_l . After this step, we claim that v_1, \ldots, v_{t-1} is still a tower, albeit one of a slightly smaller height. The first three properties of a tower are still satisfied by v_1, \ldots, v_{t-1} because v_{t+1} is the only vertex that has changed districts. We will now see why v_t cannot be included in this tower, making it a tower of height t-1. Note that after adding v_{t+1} to P_l , v_t 's *l*-neighborhood must be connected. If v_t 's m-neighborhood isn't connected, then we are in the same situation as in Lemma 17, and we get a contradiction. Thus v_t 's *m*-neighborhood must also be connected. This means v_t could be removed from its current district and added to the district of v_{t-1} . Thus v_t does not satisfy the requirements to be in the tower. For all other vertices in the tower, their neighborhood has remained unchanged, and thus they are still part of the tower. This is now a tower of height t-1, from v_1 to v_{t-1} . By the induction hypothesis, there exists a sequence of moves for this tower after which v_2 has been added to P_i . These moves had increased the size of P_i by one and decreased the size of P_l by one. When this process started, P_i was one smaller than its original size and P_i was one larger than its original size (before v_{t+1} was reassigned). During this process, the size of P_i remained its original size or one less, P_l remained its original size or one more, and the other district remained its original size or one more. Together with the first move that decreased the size of the partition P_i of v_{t+1} by one and increased the size of P_l , this is a sequence of moves after which v_2 has been added to P_i . The net result is that $|P_i|$ has decreased by one and $|P_i|$ has increased by one. If $P_i = P_i$, there is no net change in the district sizes.

4 Sweep Line Procedure for Balanced Partitions

Let P be a balanced partition of T. Without loss of generality, suppose that T's single leftmost vertex is in P_1 . We will give a sequence of steps that transforms P into the ground state σ_{123} . We will proceed column-by-column, left to right, modifying the partition so that all vertices in one column are in P_1 before continuing on the the next column. Eventually we will reach a configuration where for some integer c, all vertices in the first c columns are in P_1 ; there may be some vertices in P_1 in the $(c+1)^{st}$ column; and there are no vertices in P_1 in any other columns. For here it is then easy to reach a ground state using recombination steps, as we describe at the end of this section. For simplicity throughout this section, in images vertices in P_1 will be red, vertices in P_2 will be blue, and vertices in P_3 will be yellow.

Let $C_i \subseteq T$ be vertices that are in the *i*th column of T, where T's single leftmost corner vertex is C_1 and T's rightmost column is C_n . We further define $C_{<i} = C_1 \cup \ldots \cup C_{i-1}$, $C_{\leq i} = C_1 \cup \ldots \cup C_i$, $C_{\geq i} = C_i \cup \ldots \cup C_n$, and $C_{>i} = C_{i+1} \cup \ldots \cup C_n$.

We begin with a simple lemma we will need regarding the pattern of sequential vertices in bd(T).

Lemma 21. Let a, b, c, and d be four consecutive vertices in bd(T). In any partition P, it is impossible to have $a, c \in P_i$ and $b, d \in P_j$ for $i \neq j$.

Proof. Because a and c are both in P_i and P_i is connected, there exists a path in P_i from a to c. There also exists a path from a to c with two intermediate vertices, namely b's two neighbors in G_{Δ} that are outside of T. Putting these two paths together creates a cycle in G_{Δ} that contains no vertices of P_2 , has $b \in P_2$ on its interior, and has $d \in P_2$ on its exterior. This is a contradiction, as b and d must be connected by a path in P_2 . We conclude this partition is impossible.

In fact this lemma is true even if a, b, c and d are not consecutive on the boundary of T, though we will not need this fact.

We now show, if we are at an intermediate step of our sweep-line procedure, that one can always find a sequence of moves through balanced or nearly balanced partitions resulting in an additional vertex of P_1 in C_i . For this lemma and throughout the rest of this section, we will assume we are at a stage where: The first i - 1 columns of T are already in P_1 ; we have not yet added all vertices in the i^{th} column to P_1 ; and there remain vertices in P_1 in columns with indices greater than i.

Lemma 22. Let P be a balanced partition of T where $C_{\langle i} \subseteq P_1$, $C_i \cap P_1 \neq C_i$, and $C_{\langle i} \cap P_1 \neq \emptyset$. There exists a sequence of moves, though balanced and nearly balanced partitions, that maintains $C_{\langle i} \subseteq P_1$ and increases $|C_i \cap P_1|$. The resulting partition is balanced or has $|P_1| = k_1 + 1$.

Proof. Let v and w be any adjacent vertices in C_i where $v \notin P_1$ and $w \in P_1$. Without loss of generality, suppose $v \in P_2$ and that w is above v.

First, suppose that v is a boundary vertex of T. This means v must have exactly one neighbor in \mathcal{C}_{i-1} , which must be in P_1 ; v only has one neighbor (w) in \mathcal{C}_i , and this neighbor is in P_1 ; and v has two neighbors in C_{i+1} . Vertex v must have at least one neighbor in P_2 because P_2 is connected, and this neighbor must be in \mathcal{C}_{i+1} because v's neighbors in \mathcal{C}_{i-1} and \mathcal{C}_i are all in P_1 . At most v can have two neighbors in P_2 , specifically its two neighbors in \mathcal{C}_{i+1} . Regardless, v's 2-neighborhood must be connected. If v's 1-neighborhood is also connected, then we can remove v from P_2 and add it to P_1 (giving $|P_1| = k_1 + 1$), satisfying the lemma. So, we assume v's 1-neighborhood is not connected. Let x and y be v's two neighbors in \mathcal{C}_{i+1} , where x is a boundary vertex of T and y is the common neighbor of v and w. The only way for v's 1-neighborhood to not be connected is if $x \in P_1$ and $y \in P_2$; see Figure 13a. In this case, we first examine x. Note x has at most four neighbors in T, and two of them (v and y) are in P_2 . At least one and at most two of x's two remaining neighbors must be in P_1 , and because these neighbors are adjacent, x's 1-neighborhood must be connected. The only way it is possible for x's 2-neighborhood to be disconnected is if x's boundary neighbor z in column C_{i+2} is in P_2 and x's other neighbor in C_{i+2} is in P_1 ; see Figure 13b. However, this gives us four sequential vertices along the boundary of T where the first and third are in P_1 while the second and fourth are in P_2 ; by Lemma 21, this configuration is impossible. We conclude x's 2-neighborhood must be connected. Because x's 1-neighborhood and 2-neighborhood are both connected, x can be removed from P_1 and added to P_2 . Now v's 1-neighborhood is also connected, so v can be removed from P_2 and added to P_1 . This results in a balanced partition satisfying the conditions of the lemma.



Figure 13: Cases from the proof of Lemma 22 when $v \in bd(T)$. (a) If $v \in P_2$ (blue) cannot be added to P_1 (red), its neighborhood must consist of this configuration. (b) If v's neighbor $x \in P_1 \cap C_{i+1}$ cannot be added to P_2 , its neighborhood must consist of this configuration. Note there four vertices in alternating districts along the boundary, which Lemma 21 shows is impossible.

Next, suppose that v is not a boundary vertex of T. Label v's two neighbors in \mathcal{C}_{i-1} as x and y, where x is adjacent to w. If v can be immediately removed from P_2 and added to P_1 , such a move results in a configuration satisfying the conditions of the lemma with $|P_1| = k_1 + 1$. If not, then note that x and v form the start of a tower: their common neighbors are in the same district as x, x and v are in different districts, and v cannot be added to P_1 . Because v cannot be added to P_1 , this begins a tower. Examine this tower, whose first vertex is x and whose second vertex is v. By Lemma 20, there exists a sequence of recombination steps, where only vertices in the tower are reassigned, after which v has been added to P_1 . All other vertices in the tower are in columns \mathcal{C}_{i+1} or greater, so no other vertices in \mathcal{C}_i have changed to a different district and it is still true that $\mathcal{C}_{<i} \subseteq P_1$. The resulting partition is balanced or has $|P_1| = k_1 + 1$, and $|P_1 \cap \mathcal{C}_i|$ has increased by one because v has been added to P_1 . This proves the lemma.

If applying Lemma 22 results in a balanced partition, then we have successfully made progress in our sweep line algorithm. However, if applying Lemma 22 results in a partition with $|P_1| = k_1+1$, we must first correct this imbalance before continuing with our sweep line procedure. While correcting this imbalance, we must be sure not to decrease the number of vertices in $P_1 \cap C_{\leq i}$. This rebalancing process is the most challenging part of our proof.

4.1 Rebalancing: Lemmas

We will need to following lemmas so that we are able to reach a balanced partition without decreasing $|\mathcal{C}_{\leq i} \cap P_1|$. Throughout this section, without loss of generality we assume it is the case that $|P_2| = k_2$ and $|P_3| = k_3 - 1$. We begin with two preliminary results about finding vertices in $P_1 \cap \mathcal{C}_{>i}$ that can be removed from P_1 .

Lemma 23. Let P be a nearly balanced partition of T where $C_{\langle i} \subseteq P_1, C_i \cap P_1 \neq C_i$, and $C_{\geq i} \cap P_1 \neq \emptyset$. There exists a vertex in $P_1 \cap C_{\geq i}$ that can be removed from P_1 and added to another district.

Proof. Let v be any vertex in $P_1 \cap C_{i+1}$, which exists because $C_{>i} \cap P_1 \neq \emptyset$ and P_1 is connected. Consider the connected component S of $P_1 \cap C_{>i}$ containing v. To begin, look specifically at the component of $S \cap C_{i+1}$ containing v. This component of $S \cap C_{i+1}$ cannot extend for all of C_{i+1} : $C_i \setminus P_1$ is nonempty, so C_i contains some vertices not in P_1 . Each district has at least n vertices, C_i has fewer than n vertices, and $C_{<i} \subseteq P_1$, so because P_2 and P_3 are connected, there must be some vertices of P_2 or P_3 in C_{i+1} . Because the component of $S \cap C_{i+1}$ containing v doesn't extend for all of C_{i+1} , this means a vertex above or below this component is not in P_1 , meaning its adjacent vertex in $C_{i+1} \cap S$ is exposed and therefore S contains an exposed vertex.

Let Q be any path from v to $\mathcal{C}_{\langle i}$ in P_1 . Let w be the first vertex in $\mathcal{C}_i \cap P_1$ along this path, and let W be the connected component of $\mathcal{C}_i \cap P_1$ containing w. We know W has both a neighbor in $P_1 \cap \mathcal{C}_{i-1}$ and a neighbor in $P_1 \cap \mathcal{C}_{i+1}$, and W's removal separates P_1 into at least two parts, one of which is S. Because S contains an exposed vertex and P_1 contains corner vertex \mathcal{C}_1 , by Condition (III) of Lemma 15, S is shrinkable. This means it contains a vertex that can be removed from P_1 and added to a different district, completing the proof.

The following lemma can be used in conjunction with Lemma 15 to find a vertex that can be removed from P_1 and added to another district in a different way, by looking at cut vertices.

Lemma 24. Let P be a partition such that $C_{\langle i} \subseteq P_1$ and $P_1 \cap C_{\geq i} \neq \emptyset$. Suppose x is a cut vertex of P_1 and S_1 is a component of $P_1 \setminus \{x\}$ that does not contain C_1 . Then $S_1 \subseteq C_{\geq i}$.

Proof. Suppose, for the sake of contradiction, that there is a vertex $s \in S_1$ where $s \in C_{\leq i}$. Let y be a vertex in the component of $N(x) \cap P_1$ containing C_1 , and let z be a vertex in $N(x) \cap S_1$. Consider the closed walk C in P_1 formed by any path from C_0 to y; vertex x; any path in S_1 from z to s; and any path from s to C_0 within $C_{\leq i}$. One path from y to z in N(x) must be enclosed by C. This path must have at least one vertex not in P_1 because y and z are in separate components of $P_1 \cap N(x)$, and must be in T because it's inside C, which means C - a closed walk entirely contained in P_1 surrounds a vertex not in P_1 , contradicting that P_1 is simple connected. Because we have found a contradiction, it is impossible for S_1 to contain a vertex of $C_{\leq i}$, so $S_1 \subseteq C_{>i}$, as desired. \Box

If there is a vertex in $P_1 \cap C_{>i}$ that can be removed from P_1 and added to P_3 which has $|P_3| = k_3 - 1$, then we can perform this step to obtain a valid balanced partition. However, while the previous lemma guarantees there is a vertex in $P_1 \cap C_{>i}$ that can be removed, there is no guarantee it can be added to P_3 : for example, maybe every vertex that can be removed from $P_1 \cap C_{>i}$ can only be added to P_2 . Doing so is not sufficient to produce a balanced partition. In such situations significantly more work is needed to reach a balanced partition.

4.1.1 Disconnected 3-neighborhoods

There are some cases that are easy to resolve and will not require extensive case analysis to discover how to reach a balanced partition. These revolve around vertices in P_1 or P_2 that have disconnected 3-neighborhoods. We present these results here, first as a general lemma for P_j where j = 1 or 2 and then as corollaries for P_1 and P_2 specifically.

Lemma 25. Let P be a partition. Suppose there exists $x \in P_j$ for j = 1, 2 such that x's 3neighborhood is disconnected. Furthermore, suppose that if C is a cycle formed by any path in P_3 connecting different components of $P_3 \cap N(x)$ together with x, there is at least one vertex of P_ℓ outside C for $\ell = 1, 2, \ell \neq j$. Then there exists a move assigning a vertex of P_j inside C to P_3 .

Proof. Consider vertex x, and let $y, z \in N(x) \cap P_3$ be in two different components of $N(x) \cap P_3$, possible because we know x's 3-neighborhood is disconnected; see Figure 14 where $P_j = P_2$ is blue, though the picture is identical when j = 1 with red vertices replacing blue. Because y an z are both in P_3 , they must be connected by a path in P_3 , shown in dashed yellow in Figure 14. Consider the cycle C formed by this path from y to z in P_3 together with x, shown as dashed in Figure 14. By assumption, there is at least one vertex of P_ℓ outside of C. Because cycle C is entirely comprised of vertices in P_j and P_3 , it must be that all of P_ℓ is outside of C. It follows that all vertices enclosed by C are in P_j or P_3 .

We next consider N(x) in more detail, and look at the paths from y to z in N(x): there are two, one of which goes outside C and the other of which goes inside C, and we focus on the path that goes inside C, shown as bold black in Figure 14. Because it is surrounded by C, all vertices

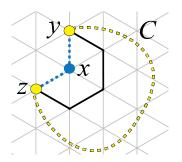


Figure 14: From the proof of Lemma 26 when $P_j = P_2$; the same argument applies when $P_j = P_1$. Vertex $x \in P_2$ has neighbors y and z in different connected components of $N(x) \cap P_3$. Vertices y and z must be connected by some path in P_3 (dashed yellow). When looking at the path from y to z in N(x) enclosed by C (black lines), some vertex on this path must be in P_2 .

on this path must be in T. Because y and z are in different connected components of $N(x) \cap P_3$, this path must contain a vertex that is not in P_3 . It cannot contain a vertex of P_ℓ because P_ℓ is outside of C, so it must contain a vertex of P_j . We let S be the component of $P_j \setminus x$ that is inside C, and note S must be nonempty and must be simply connected. It follows that $S \cap bd(T) = \emptyset$. Therefore by Condition (I) of Lemma 15, S is shrinkable and there exists a vertex $v \in S$ that can be removed from P_j and added to another district. Because all vertices enclosed by C are in P_j or P_3 , v can be removed from P_j and added to P_3 , proving the lemma.

The following corollary shows how to rebalance when a vertex of P_2 has a disconnected 3-neighborhood.

Lemma 26. Let P be a partition such that $C_{\langle i} \subseteq P_1$, $C_i \cap P_1 \neq C_i$, $C_{\geq i} \cap P_1 \neq \emptyset$, $|P_1| = k_1 + 1$, and $|P_3| = k_3 - 1$. Suppose vertex $x \in P_2$ has a disconnected 3-neighborhood. Then there exists a sequence of one or two moves resulting in a balanced partition that does not reassign any vertices in $P_1 \cap C_{\langle i}$.

Proof. By Lemma 23, there exists a vertex $v \in P_1 \setminus C_{\leq i}$ that can be removed from P_1 and added to another district. If v can be added to P_3 , we do so and reach a balanced partition. We therefore assume v can only be added to P_2 .

First, we note that because $C_{\langle i} \subseteq P_1$, this means P_1 contains a vertex of bd(T). If C is a cycle formed by any path in P_3 connecting different components of $P_3 \cap N(x)$ together with x, then C_1 must be outside of C, so P_1 contains a vertex outside of C. By Lemma 25, we know there exists a vertex v' of P_2 inside C that can be added to P_3 . Because $v \in P_1$ is outside C and $v' \in P_2$ is inside C, v and v' are not adjacent and so adding v to P_2 doesn't affect whether v' can be added to P_3 . We add v to P_2 and subsequently add v' to P_3 , reaching a balanced partition.

We can prove a similar lemma about vertices in P_1 with a disconnected 3-neighborhood.

Lemma 27. Let P be a partition such that $C_{\langle i} \subseteq P_1$, $C_{\langle i} \cap P_1 \neq \emptyset$, $|P_1| = k_1 + 1$, and $|P_3| = k_3 - 1$. Suppose there exists $x \in P_1$ such that x's 3-neighborhood is disconnected. Furthermore, suppose that if C is a cycle formed by any path in P_3 connecting different components of $P_3 \cap N(x)$ together with x, there is at least one vertex of P_2 outside C. Then there exists a move resulting in a balanced partition that does not reassign any vertices in $P_1 \cap C_{\langle i}$.

Proof. First, by Lemma 25 with j = 1 and $\ell = 2$, there exists a move reassigning a vertex $v \in P_1$ inside C to P_3 . That $v \notin P_1 \cap \mathcal{C}_{\leq i}$ follow from Lemma 24.

The following lemma provides an alternate condition on P_2 that can be used, that will make future applications of this lemma more straightforward.

Lemma 28. Let P be a partition such that $C_{\langle i} \subseteq P_1$, $P_1 \cap C_{\langle i} \neq \emptyset$, $|P_1| = k_1 + 1$, and $|P_3| = k_3 - 1$. Suppose there exists $x \in P_1$ such that x's 3-neighborhood is disconnected and $P_2 \cap bd(T) \neq \emptyset$. Then there exist a move resulting in a balanced partition that does not reassign any vertices in $P_1 \cap C_{\langle i}$.

Proof. Consider vertex x, and let $y, z \in N(x) \cap P_3$ be in two different components of $N(x) \cap P_3$, possible because we know x's 3-neighborhood is disconnected. Consider the cycle C formed by any path from y to x in P_3 together with x. Because this cycle is in T, every vertex inside C is in $T \setminus bd(T)$. It follows that because $P_2 \cap bd(T)$ is nonempty, there exists a vertex of P_2 outside C. The conclusion follows from Lemma 27.

4.1.2 Unwinding Lemmas

In this section we give some rebalancing lemmas which we call unwinding lemmas. While attempting to rebalance a partition, we cannot repeatedly remove vertices from the same district because this will produce partitions that are not balanced or nearly balanced. Instead, if we wish to remove multiple vertices from a particular district, we must alternate with adding new vertices to that district somewhere else. It is important the vertices we are adding are not adjacent to the vertices we are removing, otherwise we can't know any real progress is being made.

The following Unwinding Lemma gets at this idea, where we have $S_1 \subseteq P_1$ that we want to add to P_2 and $S_2 \subseteq P_2$ that we want to add to P_1 . This lemma is only applied in the case where $|P_3| = k_3 - 1$, so adding a vertex to P_3 to bring it up to its ideal size is also considered a successful outcome. It is called the Unwinding Lemma because S_1 and S_2 are frequently long, winding arms of P_1 and P_2 , respectively, that we wish to contract so that our partition is less intertwined.

In order for this lemma to be true, we must know that both S_1 and S_2 are shrinkable. Additionally, we need both to remain shrinkable even as vertices are removed from S_1 and added to $P_2 \setminus S_2$ and as vertices are removed from S_2 and added to $P_1 \setminus S_1$. We accomplish this by only considering S_1 where one of three conditions hold: $C_1 \in P_1 \setminus S_1$; $S_1 \cap bd(T) = \emptyset$; or $(P_1 \setminus S_1) \cap bd(T) \neq \emptyset$. Because S_1 only shrinks as vertices are removed and added to P_2 , and $P_1 \setminus S_1$ only grows as vertices from S_2 are added to it, if these conditions are initially true they will remain true throughout the unwinding process. Similar conditions are used for S_2 , though we omit the $C_1 \in P_2 \setminus S_2$ condition because we will never need it.

For S_1 , the first condition $C_1 \in P_1 \setminus S_1$ implies the last condition $(P_1 \setminus S_1) \cap bd(T) \neq \emptyset$ also holds, but we include both to ease future applications of this lemma. While we will always know that $C_1 \in P_1$ during our rebalancing process described in this section, when we consider the steps necessary to turn an arbitrary nearly balanced partition into a balanced partition in Section 4.8, we will not be able to rely on this assumption and instead will use one of the other two hypotheses for S_1 .

Lemma 29 (Unwinding Lemma). Consider a partition where $|P_1| = k_1 + 1$, $|P_2| = k_2$, and $|P_3| = k_3 - 1$. Suppose $w_1 \in P_1$ is a cut vertex of P_1 and $w_2 \in P_2$ is a cut vertex of P_2 . Suppose $S_1 \subseteq P_1$ is a component of $P_1 \setminus w_1$ and $S_2 \subseteq P_2$ is a component of $P_2 \setminus w_2$, where no vertex of S_1 is adjacent to any vertex of S_2 . Suppose one of the following is true for $S_1: C_1 \in P_1 \setminus S_1$, $S_1 \cap bd(T) = \emptyset$, or $(P_1 \setminus S_1) \cap bd(T) \neq \emptyset$. Suppose one of the following is true for $S_2: S_2 \cap bd(T) = \emptyset$ or $(P_2 \setminus S_2) \cap bd(T) \neq \emptyset$.

There exists a sequence of moves through balanced or nearly balanced partitions after which (1) the partition is balanced, (2) all vertices in S_1 have been added to P_2 , or (3) all vertices in S_2 have

been added to P_1 . In these moves only vertices in S_1 and S_2 have been reassigned, and in outcomes (2) and (3) the resulting partition has $|P_1| = k_1 + 1$ and $|P_3| = k_3 - 1$.

Proof. First, we note that the hypothesis $C_1 \in P_1 \setminus S_1$ implies the hypothesis $(P_1 \setminus S_1) \cap bd(T) \neq \emptyset$, so we only work with the latter (the former is included to ease later applications of this lemma).

We will show that we reach outcome (1), (2), or (3), or we do two moves and find new sets $\overline{S_1} \subseteq S_1$ and $\overline{S_2} \subseteq S_2$ that still satisfy the hypotheses of the lemmas but have $|\overline{S_1}| + |\overline{S_2}| < |S_1| + |S_2|$. In particular, we will see $\overline{S_1}$ is S_1 with a single vertex removed and added to P_2 , and $\overline{S_2}$ is S_2 with a single vertex removed and added to P_1 . Because set sizes must be positive integers, we cannot indefinitely continue to find smaller and smaller sets satisfying the hypotheses of the lemma. This means that, unless we reach outcome (1) along the way, we continue until $|\overline{S_1}|$ or $|\overline{S_2}|$ is empty and we have reached outcome (2) or (3), respectively.

First, if $S_1 \cap bd(T) = \emptyset$, then S_1 is shrinkable by Condition (I) of Lemma 15. If $S_1 \cap bd(T) \neq \emptyset$, then because S_1 satisfies at least one of the hypotheses given in the lemma, it must be true that $(P_1 \setminus S_1) \cap bd(T) \neq \emptyset$ as well. This implies $|bd(T) \cap P_1| \ge 2$. Because S_1 was created by removing a single cut vertex from P_1 , it follows that S_1 is shrinkable by Condition (IV) of Lemma 15. In either case, there must exist a vertex $v_1 \in S_1$ that can be removed from S_1 and added to another district. Following the same reasoning for P_2 and S_2 , there also exists $v_2 \in S_2$ that can be removed from S_2 and added to another district.

If v_1 can be added to P_3 , we do so and the result is a balanced partition. If v_1 can't be added to P_3 , it can be added to P_2 . If v_2 can be added to P_3 , we do so and also add v_1 to P_2 ; because S_1 and S_2 are not adjacent, adding v_1 to P_2 will not affect whether v_2 can be added to P_3 . This results in a balanced partition.

If neither v_1 nor v_2 can be added to P_3 , we add v_1 to P_2 and add v_2 to P_1 , both of which must be valid: because S_1 and S_2 are not adjacent, adding v_1 to P_2 cannot affect whether v_2 can be added to P_1 . This results in a partition that still has $|P_1| = k_1 + 1$, $|P_2| = k_2$, and $|P_3| = k_3 - 1$. Let $\overline{S_1}$ be $S_1 \setminus v_1$, and let $\overline{S_2}$ be $S_2 \setminus v_2$, and note $|\overline{S_1}| + |\overline{S_2}| = |S_1| + |S_2| - 2$. If $|\overline{S_1}| = 0$, then all vertices of S_1 have been added to S_2 , and we have reached outcome (2). If $|\overline{S_2}| = 0$, then all vertices of S_2 have been added to S_1 , and we have reached outcome (3). Otherwise, now that v_1 has been added to P_2 , $\overline{S_1}$ is a component of $P_1 \setminus w_1$ and so w_1 is still a cut vertex of P_1 . Similarly, $\overline{S_2}$ is a component of $P_2 \setminus w_2$ and w_2 is still a cut vertex of P_2 . $\overline{S_1}$ and $\overline{S_2}$ are not adjacent because S_1 and S_2 were not. Whichever of $S_1 \cap bd(T) = \emptyset$ or $(P_1 \setminus S_1) \cap bd(T) \neq \emptyset$ was true for S_1 must still be true for $\overline{S_1}$: $\overline{S_1} \cap bd(T) = \emptyset$ or $(P_1 \setminus \overline{S_1}) \cap bd(T) = \emptyset$ or $(P_2 \setminus S_2) \cap bd(T) \neq \emptyset$ was true for S_2 must still be true for $\overline{S_2}$. Therefore sets $\overline{S_1}$ and $\overline{S_2}$, smaller than S_1 and S_2 , satisfy the hypotheses of the lemma. We repeat this process until one of the three outcomes occurs, which must eventually happen because discrete sets cannot get arbitrarily small.

Throughout the entire process outlined above, only vertices originally in S_1 and S_2 have been reassigned.

We will also need a modified version of the lemma, which allow us to specify a vertex of S_2 adjacent to w_2 that is removed from S_2 last. This will be needed in certain cases to ensure progress is always made. The proof largely proceeds similarly to the above proof, but with extra care taken around S_2 and w_2 . While the previous lemma and the next lemma could be integrated into one lemma, we've kept them separate for the sake of readability. Because the following lemma is only applied when $C_1 \in P_1 \setminus S_1$ and $S_2 \cap bd(T) = \emptyset$, this lemma includes fewer possible hypotheses for S_1 and S_2 than the previous lemma.

Lemma 30. Consider a partition where $|P_1| = k_1 + 1$, $|P_2| = k_2$, and $|P_3| = k_3 - 1$. Suppose $w_1 \in P_1$ is a cut vertex of P_1 and $w_2 \in P_2$ is a cut vertex of P_2 . Suppose $S_1 \subseteq P_1$ is a component of $P_1 \setminus w_1$ and $S_2 \subseteq P_2$ is a component of $P_2 \setminus w_2$, where no vertex of S_1 is adjacent to any vertex of S_2 . Suppose $C_1 \in P_1 \setminus S_1$ and $S_2 \cap bd(T) = \emptyset$. Let x be a vertex in S_2 that is adjacent to w_2 , and suppose S_2 contains at least one additional vertex in addition to x.

There exists a sequence of moves through balanced or nearly balanced partitions after which (1) the partition is balanced, (2) all vertices in S_1 have been added to P_2 , or (3) all vertices in S_2 except x have been added to P_1 . In these moves only vertices in S_1 and $S_2 \setminus x$ have been reassigned, and in outcomes (2) and (3) the resulting partition has $|P_1| = k_1 + 1$ and $|P_3| = k_3 - 1$.

Proof. We will show that we reach outcome (1), (2), or (3), or we do two moves and find new sets $\overline{S_1}$ and $\overline{S_2}$ that still satisfy the hypotheses of the lemmas but have $|\overline{S_1}| + |\overline{S_2}| < |S_1| + |S_2|$. Because set sizes must be positive integers, we cannot indefinitely continue to find smaller and smaller sets satisfying the hypotheses of the lemma. This means that, unless we reach outcome (1) along the way, we continue until $\overline{S_1} = \emptyset$ or $\overline{S_2} = x$ and we have reached outcome (2) or (3), respectively.

First, because $C_1 \in P_1$ and S_1 was created by removing a single cut vertex from P_1 , by Condition(V) of Lemma 15, S_1 is shrinkable. Therefore there exists $v_1 \in S_1$ that can be removed from S_1 and added to another district. We note that $P_2 \setminus \{w_2, x\}$ has at least one connected component contained in S_2 ; we will call this component S'_2 . We note the hypotheses of the lemma imply $|S'_2| \geq 1$. As $S_2 \cap bd(T) = \emptyset$, then $S'_2 \cap bd(T) = \emptyset$ as well and S'_2 is shrinkable by Condition (I) of Lemma 15. Therefore we have shown there exists a vertex $v_2 \in S'_2 \subseteq S_2$, $v_2 \neq x$, that can be removed from S_2 and added to another district.

If v_1 can be added to P_3 , we do so and the result is a balanced partition. If v_1 can't be added to P_3 , it can be added to P_2 . If v_2 can be added to P_3 , we do so and also add v_1 to P_2 ; because S_1 and S_2 are not adjacent, adding v_1 to P_1 cannot affect whether v_2 can be added to P_3 . This results in a balanced partition.

If neither v_1 nor v_2 can be added to P_3 , we add v_1 to P_2 and add v_2 to P_1 , both of which must be valid: because S_1 and S_2 are not adjacent, adding v_1 to P_2 cannot affect whether v_2 can be added to P_1 . This results in a partition that still has $|P_1| = k_1 + 1$, $|P_2| = k_2$, and $|P_3| = k_3 - 1$. Let $\overline{S_1}$ be $S_1 \setminus v_1$ and let $\overline{S_2}$ be $S_2 \setminus v_2$, and note $|\overline{S_1}| + |\overline{S_2}| = |S_1| + |S_2| - 2$ and $x \in \overline{S_2}$ because $v_2 \neq x$. If $|\overline{S_1}| = 0$, then all vertices of S_1 have been added to P_2 , and we ave reached outcome (2). If $|\overline{S_2}| = 1$, then because $x \in \overline{S_2}$, all vertices of S_2 except x have been added to P_1 , and we have reached outcome (3). Otherwise, after v_1 has been added to P_2 , $\overline{S_1}$ is still a component of $P_1 \setminus w_1$ and so w_1 is still a cut vertex of P_1 . Because $C_1 \in P_1 \setminus S_1$, it remains true that $C_1 \in P_1 \setminus \overline{S_1}$. Similarly, $\overline{S_2}$ is a component of $P_2 \setminus w_2$, w_2 is still a cut vertex of P_2 , and because $S_2 \cap bd(T) = \emptyset$ it remains true that $\overline{S_2} \cap bd(T) = \emptyset$. It also remains true that $x \in \overline{S_2}$ is adjacent to w_2 and, because we did not reach outcome (3), $\overline{S_2}$ contains at least one vertex in addition to x. Furthermore, $\overline{S_1}$ and $\overline{S_2}$ are not adjacent because S_1 and S_2 were not. Therefore sets $\overline{S_1}$ and $\overline{S_2}$, smaller than S_1 and S_2 , satisfy the hypotheses of the lemma. We repeat this process until one of the three outcomes occurs, which must eventually happen because discrete sets cannot get arbitrarily small.

Throughout the entire process outlined above, only vertices originally in S_1 and $S_2 \setminus x$ have been reassigned.

4.1.3 Cycle Recombination Lemmas

At times we will need to rearrange the partition inside a cycle beyond just reassigning a single vertex, as we did in the previous two lemmas. We will use a breadth-first search tree to determine how we want to rearrange districts inside this cycle, so begin with the following lemma.

Lemma 31. Let U be a simply connected subset of the triangular lattice and let x be any vertex of U. In any breadth-first search tree of U rooted at x, let v be the last vertex added to this tree. Then $N(v) \cap U$ is connected and of size less than six.

Proof. Let l be the distance from x to v in U, which means v is in level l of the BFS tree. Because v was the last vertex added to the BFS tree, there are no vertices in U at distance larger than l from v.

First, we show that $|N(v) \cap U| < 6$. This follows immediately from the regular structure of the triangular lattice, as it is impossible for all six neighbors of v to be at distance less than or equal to l from v.

Next, we suppose that $N(v) \cap U$ is disconnected. Let Q be any path from v to x in U, and let N_1 be the component of $N(v) \cap U$ containing the first vertex along this path. Suppose, for the sake of contradiction, that there exists a second component of $N(v) \cap U$ containing a vertex w. Let Q' be a shortest path from w to x in S. If Q' passes through v, then because the distance from v to x in U is l, w must be at distance at least l+1 from v. This is a contradiction, as there are no vertices in U at distance larger than l from v. Suppose instead that Q' does not contain v. Combining Q and Q', together with the edge from v to w, forms a closed walk in U. However, because this closed walk passes through two different components of $N(v) \cap U$, it necessarily encircles some vertex of N(v) that is not in S, namely at least one vertex separating component N_1 of $N(v) \cap U$ from component N_2 of $N(v) \cap U$. This is also a contradiction, as we know S is simply connected. \Box

Here we give the situation in which we rearrange the entire partition enclosed by a cycle, as well as what we can guarantee as a result of this recombination. This is the formal Cycle Recombination Lemma, which was stated informally in the Proof Overview in Section 2. We note it is one of the two main lemmas in this paper which requires a non-flip recombination step, reassigning multiple vertices to new districts at the same time (the other is Lemma 57).

Lemma 32 (Cycle Recombination Lemma). Let P be a partition of T. Let C be a cycle in T consisting entirely of vertices in P_1 except for one vertex $x \in P_2$. Suppose all vertices enclosed by C are in P_1 or P_2 . Let y be one of the two vertices in C adjacent to x. Let $N_C(y)$ be all vertices in N(y) that are in or inside C, and suppose $N_C(y) \cap P_1$ is disconnected. Then there exists a recombination step for P_1 and P_2 , only changing the district assignment of vertices enclosed by C and leaving $|P_1|$ and $|P_2|$ unchanged, after which $N_C(y) \cap P_1$ is connected.

Proof. Let C, x, and y, be as described, with $N_C(y) \cap P_1$ disconnected. See Figure 15(a,b) for two examples, which are not meant to be exhaustive.

Consider the connected components of $T \setminus C$, of which some are inside C and some are outside C. Of the ones inside C, at least one and at most two can be adjacent to x. In Figure 15(a), $T \setminus C$ has a single component inside C, and in Figure 15(b), $T \setminus C$ has two connected components inside C, both of which are adjacent to x. If there are two components of $T \setminus C$ inside C that are adjacent to x, then x's neighborhood must include vertices r and s that are in P_2 and inside C but in different components of x's 2-neighborhood; the path between them in N(x) that does not include y must include some $t \in P_1 \cap C$. These vertices are labeled in the example in Figure 15(b). Because C includes a path from y to t, we simply replace C with C' consisting of the path from y to t in C together with $x \in P_2$; see Figure 15(c). This cycle C' still satisfies the hypotheses of the lemma, as $N_{C'}(y) \cap P_1 = N_{C'}(y) \cap P_1$, but now there is only one internal component of $T \setminus C'$ adjacent to x. Therefore, we assume without loss of generality that there is at most one component of $T \setminus C$ that is inside C and adjacent to x.

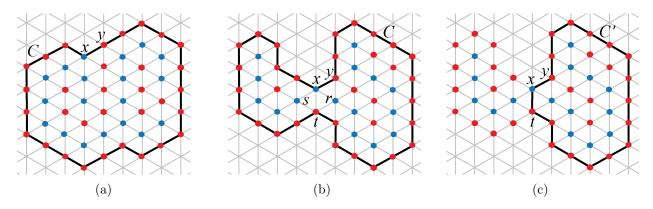


Figure 15: From the proof of Lemma 32. (a) An example of a cycle C and vertices x and y satisfying the hypotheses of the lemma, where $T \setminus C$ has one connected component inside C that is adjacent to x. (c) An example of a cycle C and vertices x and y satisfying the hypotheses of the lemma, where $T \setminus C$ has two connected components inside C that are adjacent to x. (c) When $T \setminus C$ has two connected components inside C that are adjacent to x, we can replace C with a smaller cycle C' that only has one connected component of $T \setminus C$ inside C and adjacent to x.

We now show there must be at least one component of $T \setminus C$ inside C adjacent to x. Because $N_C(y) \cap P_1$ is disconnected, $N_C(y)$ contains only vertices in or inside C, and all vertices enclosed by C are in P_1 or P_2 , this means y must have a neighbor inside C that is in P_2 . There must be a path from this vertex to $x \in P_2$, and this path must be entirely enclosed by C (except for its last vertex x) because C (except x) is in P_1 . Therefore this path must be part of a component of $T \setminus C$ inside C and adjacent to x, showing such a component must exist. We label the unique component of $T \setminus C$ inside C and adjacent to x as S, and note S initially includes vertices of both P_1 and P_2 . The same reasoning also shows any vertices of P_2 in $N_C(y)$ must be in S.

We will construct a new partition P' from P using a single recombination step. P and P' will agree on all vertices of T that are not in S. Note S must be simply connected, because it is connected and cannot possibly have any holes. Additionally, every vertex that is not in S but adjacent to a vertex of S must be in C and therefore, unless it is x itself, must be in P_1 .

We now explain why $P_1 \setminus S$ must be simply connected. For any two vertices in P_1 that are in or outside C, they can be connected by a path in P_1 that does not go inside C: any path going inside C can be replaced by a path going along C instead. Any vertices inside C but not in S can be connected by a path to C, and therefor to all other vertices in P_1 . It follows that $P_1 \setminus S$ must be connected. To see that it is simply connected, note there could not have been a cycle in P_1 surrounding S because S contains some vertices of P_2 , so removing S cannot create a hole in P_1 . Therefore $P_1 \setminus S$ is simply connected.

We also note that $P_2 \setminus S$ must be simply connected as well. It must be connected because no shortest paths in P_2 connecting vertices of $P_2 \setminus S$ will go inside C and S is entirely inside C, meaning all vertices of $P_2 \setminus S$ are connected by paths in this set. It is simply connected because P_2 cannot contain a cycle encircling S as S contains vertices not in P_2 , contradicting that P_2 itself is simply connected.

We now explore how to recombine the vertices of S to satisfy the lemma. While we describe the below process in terms of erasing all district assignments in S and then adding vertices to P_1 one at a time, the resulting configuration can in fact be reached in one recombination step, recombining P_1 and P_2 to reach the final partition.

Let m be the number of vertices of P_1 that are initially in S before any recombination. We

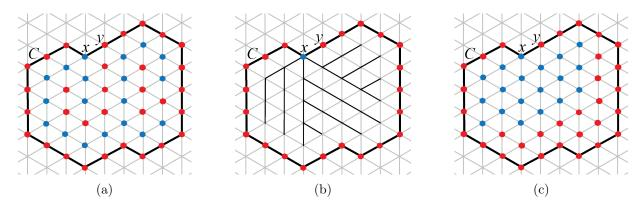


Figure 16: An example of the recombination step described in Lemma 32. For the example shown in (a), S is all 28 vertices inside C, m = 10 of which are in P_1 (red) while the remaining 18 are in P_2 (blue). (b) A breadth-first search tree for $S \cup x$ rooted at x. (b) The result of the described recombination step inside C which leaves $|P_1|$ and $|P_2|$ unchanged while ensuring $N_C(y) \cap P_1$ is now connected: the last 10 vertices added to the breadth first search tree are in P_1 , while all remaining vertices are in P_2 .

initially label all vertices in S as 'unassigned' and put them in a set U. We will sequentially find m vertices that can be removed from U and assigned to P_1 such that P_1 remains simply connected and, when the remaining unassigned vertices in U are added to P_2 , P_2 is simply connected as well. The way this process is done will ensure $N_C(y) \cap P_1$ is connected.

Because U is connected, we create a breadth-first search tree of U rooted at x, and let v be the last vertex added to this tree. By Lemma 31 applied to $U \cup x$, $N(v) \cap (U \cup x)$ is connected and of size at most 5. This means $N(v) \setminus (U \cup x)$ must also be connected and have size at least 1. The neighbors of v that are not in $U \cup x$ must be in P_1 , so this means v's 1-neighborhood is connected and nonempty. We add v to P_1 and remove it from U: P_1 remains simply connected by Lemma 8 and $U \cup \{x\}$ remains simply connected by Lemma 5. We repeat this process on the now-smaller set $U \subseteq S$ until m vertices have been added to P_1 . At this point P_1 is simply connected and the correct size. We add all remaining unassigned vertices in U to P_2 , and P_2 remains simply connected because $U \cup \{x\}$ is a tree. Looked at in its totality, this process assigns the last m vertices added to the original breadth first search tree for S to P_1 , while all remaining vertices in S are in P_2 . See Figure 16 for an example of this process.

It only remains to check that $N_C(y) \cap P_1$ is now connected. Note $N_C(y)$ consists of x, some sequence of vertices that are inside C, and ends with y's other neighbor in C, which we will call z. Note the vertices of N(y) inside C have their distances from x in S monotonically increasing from x to z. Because vertices are assigned to P_1 in order of decreasing distance from x, this means it is impossible for a vertex closer to x to be assigned to P_1 while a vertex farther from x is assigned to P_2 . Thus $N_C(y) \cap P_1$ consists of z possibly with some sequential vertices along the path from zback to x in N(y). Regardless, $N_C(y) \cap P_1$ is connected, as desired.

This lemma and Lemma 57 are the main ones in this paper to use a recombination move rather than a flip move. We expect, without too much additional work, it could be modified to show the same resulting configuration is achievable with flip moves, but we have not pursued that option as our focus for this paper is irreducibility of recombination chains.

On one occasion, we will need to ensure that a particular neighbor of x inside C remains in P_2 . This is a straightforward corollary of the previous lemma.

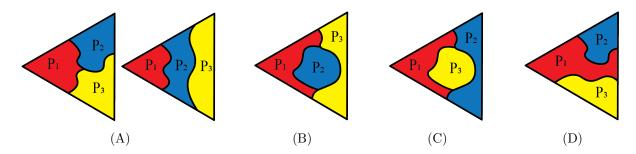


Figure 17: Cartoon representations of the relationship between P_1 , P_2 , and P_3 in the four rebalancing cases we consider: (A), (B), (C), and (D). There are two possibilities in Case (A), but we handle them simultaneously.

Lemma 33. Let P be a partition of T. Let C be a cycle in T consisting entirely of vertices in P_1 except for one vertex $x \in P_2$. Suppose all vertices enclosed by C are in P_1 or P_2 . Let y be one of the two vertices in C adjacent to x. Let $N_C(y)$ be all vertices in N(y) that are in or inside C, and suppose $N_C(y) \cap P_1$ is disconnected. Let z be any neighbor of x inside C. Then there exists a recombination step for P_1 and P_2 , only changing the district assignment of vertices enclosed by C and leaving $|P_1|$ and $|P_2|$ unchanged, after which $N_C(y) \cap P_1$ is connected and $z \in P_2$.

Proof. Because $N_C(y)$ is disconnected and P_3 is outside C, y must have a neighbor inside C that is in P_2 , meaning there is at least one vertex of P_1 inside C. The proof of Lemma 32 works with any breadth first search tree for the interior of T, so we choose a breadth first search tree in which z is the very first vertex visited from x. This means that z is guaranteed to be in P_2 when the vertices inside C are reassigned: only the last m vertices added to the BFS tree are put in P_1 , and m is strictly less than the number of vertices inside C, so as the first vertex added to the tree zwill never be placed in P_1 .

4.2 Correcting Imbalances: Overview of Cases

We will suppose throughout the rest of this section that we have a partition with districts P_1 , P_2 , and P_3 where $|P_1| = k_1 + 1$ and $|P_3| = k_3 - 1$. We wish to correct this imbalance without affecting any of the vertices in $P_1 \cap C_{\leq i}$, and we assume P_1 has at least one vertex in C_{i+1} , that is, that the sweep line procedure is not yet completed. By Lemma 23 there exists at least one $v \in P_1 \cap C_{>i}$ that can be removed from P_1 and added to another district; we assume all such v can be added to P_2 but not to P_3 , as otherwise we are done.

The four cases we will consider, which will show are disjoint and span all possibilities for a partition P where $C_1 \in P_1$, are as follows:

(A) There exists $a \in P_2 \cap bd(T)$ and $b \in P_3 \cap bd(T)$ that are adjacent

- (B) $P_2 \cap bd(T) = \emptyset$
- (C) $P_3 \cap bd(T) = \emptyset$
- (D) No vertex of P_2 is adjacent to any vertex of P_3

Cartoonish depictions of what the relationship between P_1 , P_2 , and P_3 looks like in each of these four cases can be found in Figure 17.

We begin with a series of lemmas that show these four cases are disjoint and cover all possible partitions, and some lemmas about additional structures that must exist in the various cases. We then, in subsequent subsections, consider each case individually and show how to reach a balanced partition without changing $P_1 \cap C_{\leq i}$. This lemma first shows Case (B) and Case (C) cannot occur at the same time.

Lemma 34. Let P be a partition. It is not possible to have both $P_3 \cap bd(T) = \emptyset$ and $P_2 \cap bd(T) = \emptyset$.

Proof. Suppose, for the sake of contradiction, that $P_2 \cap bd(T) = \emptyset$ and $P_3 \cap bd(T) = \emptyset$. Then it must be that every vertex in bd(T) is in P_1 . The vertices of bd(T) form a cycle. This cycle, consisting entirely of vertices in P_1 , must encircle all the vertices of P_2 and P_3 . This implies P_1 is not simply connected, a contradiction. Therefore at least one of $P_2 \cap bd(T) \neq \emptyset$ and $P_3 \cap bd(T) \neq \emptyset$ must be true.

It is straightforward to see that if Case (A) occurs, then Cases (B), (C), and (D) cannot occur. This next lemma shows the converse: if Cases (B), (C), and (D) do not occur, then Case (A) must occur.

Lemma 35. Let P be a partition where $C_1 \in P_1$, P_2 and P_3 are adjacent, $P_2 \cap bd(T) \neq \emptyset$, and $P_3 \cap bd(T) \neq \emptyset$. Then there exist adjacent vertices $a \in P_2 \cap bd(T)$ and $b \in P_3 \cap bd(T)$.

Proof. Let $a' \in P_2$ and $b' \in P_3$ be adjacent, and suppose it is not true that $a' \in bd(T)$ and $b' \in bd(T)$. Because $P_2 \cap bd(T) \neq \emptyset$ there exists some vertex $x_2 \in P_2 \cap bd(T)$, and because $P_3 \cap bd(T) \neq \emptyset$ there exists some vertex $x_3 \in P_3 \cap bd(T)$. Let Q_2 be any path in P_2 from a' to x_2 , and let Q_3 be any path in P_3 from b' to x_3 . Form a cycle C consisting of Q_2 , Q_3 , and any path outside T from x_2 to x_3 . Because this cycle contains no vertices of P_1 and P_1 is connected, all of P_1 must lie on the same side of this cycle. Consider the path Q_{bd} in bd(T) from x_2 to x_3 that does not contain $C_1 \in P_1$; this path is entirely on the opposite side of C from P_1 , so does not contain any vertices of P_1 . Because it begins at a vertex of P_2 and ends at a vertex in P_3 , somewhere along path Q_{bd} there must be a vertex of P_2 adjacent to a vertex of P_3 . These vertices $a \in P_2$ and $B \in P_3$ satisfy the conclusions of the lemma as $Q_{bd} \subseteq bd(T)$.

The next lemma tells us that if Case (B) or (C) occurs, then Case (D) cannot also occur.

Lemma 36. Let P be a partition such that $P_i \cap bd(T) = \emptyset$. Then P_i must be adjacent to both other districts.

Proof. Suppose, for the sake of contradiction, that P_i is adjacent to P_j but not P_k for distinct i, j, k. Let F be the union of all faces in G_{Δ} that have at least one vertex in P_i . Let E consist of all edges e of G_{Δ} such that one of the faces e is incident on is in F and the other face e is incident on is in the infinite component of $G_{\Delta} \setminus F$. Note no edges in E can have an endpoint in P_i . Note that these edges separate P_i from the infinite region $G_{\Delta} \setminus T$, and all are necessary for this separation, so E is a minimal cut set. It follows that the edges of E must form a cycle C surrounding P_i (see, for example, Proposition 4.6.1 of [26]). Because $P_i \cap bd(T) = \emptyset$ and each vertex of C is at distance at most one from a vertex of P_i , then every vertex of C is in T. Because both other districts must be simply connected, it is impossible for all vertices of C to be in the same district, so C must contain some vertices of each of the other districts. Because all vertices in C are incident on a face containing a vertex of P_i and thus adjacent to a vertex of P_i , this means P_i must be adjacent to both other districts.

We can now use the previous four lemmas to show that exactly one of the four cases (A), (B), (C), or (D) must apply to any partition satisfying our intermediate step of the rebalancing procedure.

Lemma 37. Let P be a partition of T such that $C_1 \in P_1$. The the partition satisfies exactly one of conditions (A), (B), (C), and (D).

Proof. By Lemma 35, if Conditions (B), (C), and (D) are not met, then condition (A) must be met; this implies that every partition such that C_1 satisfies at least one of the four conditions.

It is straightforward to see that if Condition (A) is met, then none of (B), (C), and (D) can be satisfied. Lemma 34 implies (B) and (C) cannot occur at the same time. Finally, Lemma 36 implies that if (B) or (C) is satisfied, then (D) cannot be satisfied. This means at most one of these four conditions can be satisfied at once, proving the lemma.

We now move on to exploring what structures must be present in each of the cases. These lemmas are included here rather than in each case separately because some apply to multiple cases, and additionally there is some overlap in the ideas and techniques used to show each. This first lemma applies to both Case (B) and Case (C).

Lemma 38. Let P be a partition where $P_2 \cap bd(T) = \emptyset$ or $P_3 \cap bd(T) = \emptyset$. Then there exists exactly two distinct triangular faces F' and F'' whose three vertices are in three different districts. Exactly one of these triangular faces has its vertices in P_1 , P_2 , and P_3 in clockwise order, and the other must have its vertices of P_1 , P_2 , and P_3 in counterclockwise order.

Proof. Without loss of generality, we suppose $P_2 \cap bd(T) = \emptyset$; the same argument applies if $P_3 \cap bd(T) = \emptyset$ $bd(T) = \emptyset$. Let F be the union of all faces in G_{Δ} that have at least one vertex in P_2 . For each edge e of G_{Δ} , it is incident on exactly two faces of G_{Δ} . Let set E contain all edges e of G_{Δ} incident on both a face of F and a face in the infinite component of $G_{\Delta} \setminus F$. Note no edges in E can have an endpoint in P_2 . Note that these edges separate P_2 from the infinite region $G_{\Delta} \setminus T$, and all are necessary for this separation, so E is a minimal cut set. It follows that the edges of E must form a cycle C surrounding P_2 (see, for example, Proposition 4.6.1 of [26]). Because $P_2 \cap bd(T) = \emptyset$ and each vertex of C is at distance at most one from a vertex of P_2 , then every vertex of C is in T. Because P_1 and P_3 must both be simply connected, it is impossible for all vertices of C to be in the same district, so C must contain some vertices of P_1 and some vertices of P_3 . In particular, C must contain at least two distinct edges e with one endpoint in P_1 and the other endpoint in P_3 . Each edge is incident on a face of F, and so by the definition of F the third vertex in that face of F must be in P_2 and inside C. Therefore we have found two triangular faces whose three vertices are in three different districts. It follows easily, because both have their vertex in P_2 inside C but have their vertices in P_1 and P_3 in opposite orders around C, that exactly one of these triangular faces has its vertices in P_1 , P_2 , and P_3 in clockwise order, and the other must have its vertices of P_1 , P_2 , and P_3 in counterclockwise order.

The following two lemmas give some additional information about what the partition must look like in Case (D).

Lemma 39. Let P be a partition of T where P_2 and P_3 are not adjacent. Then P_2 and P_3 must both touch the boundary of T.

Proof. If $P_2 \cap bd(T) = \emptyset$ then by Lemma 36, P_2 must be adjacent to P_3 , a contradiction, so we conclude $P_2 \cap bd(T) \neq \emptyset$. The same argument holds for P_3 .

Lemma 40. Let P be a partition of T where P_2 and P_3 are not adjacent. Then $P_2 \cap bd(T)$ is connected and $P_3 \cap bd(T)$ is connected.

Proof. Suppose, for the sake of contradiction, that $P_2 \cap bd(T)$ is not connected. Let Q be one connected component of $P_2 \cap bd(T)$ and let Q' be a different connected component of bd(T). Note these two components must be connected by a path $Q'' \subseteq P_2$. Consider the vertices in bd(T) immediately before and after Q: because P_2 and P_3 are not adjacent, they must both be in P_1 . However, this is a contradiction, as path $Q'' \subseteq P_2$ separates these two vertices from each other and P_1 is connected. We conclude there can be at most one component in $bd(T) \cap P_2$ and, for the same reasons, in $bd(T) \cap P_3$.

We will also use the following lemma throughout multiple cases, so we include it here. It is a striaghforward consequence of our assumption that each $k_i \ge n$.

Lemma 41. Let P be a partition such that $C_{\leq i} \subseteq P_1$ and $P_1 \cap C_{>i} \neq \emptyset$. Then $i \leq n-2$.

Proof. Recall T is a triangle of side length n, and $k_1, k_2, k_3 \ge n$. Assume, for the sake of contradiction, that i = n - 1 or i = n. In either case the remaining vertices in T that are not in P_1 would be strictly less than 2n - 1. The number of vertices in P_2 and P_3 in a balanced or nearly balanced partition is at least $k_2 + k_3 - 1 \ge 2n - 1$. This is a contradiction, so i = n - 1 or i = n is not possible. We conclude that $i \le n - 2$.

4.3 Case A: P_2 and P_3 adjacent along boundary

In this case, there exists $a \in P_2 \cap bd(T)$ and $b \in P_3 \cap bd(T)$ that are adjacent. We split our main result into two cases: when removing a from P_2 and adding it to P_3 is a valid move, and when it is not. Each of the following two lemmas considers one of these cases.

Lemma 42. Let P be a partition such that $C_{\langle i} \subseteq P_1$, $P_1 \cap C_{\langle i} \neq \emptyset$, $|P_1| = k_1 + 1$, and $|P_3| = k_3 - 1$. Suppose there exists adjacent vertices $a \in P_2 \cap bd(T)$ and $b \in P_3 \cap bd(T)$ where a's 2-neighborhood and 3-neighborhood are connected. There there exists a sequence of moves resulting in a balanced partition that does not reassign any vertices in $P_1 \cap C_{\langle i}$.

Proof. Let $v \in P_1 \cap \mathcal{C}_{>i}$ be a vertex that can be removed from P_1 and added to another district; v exists by Lemma 23. If v can be added to P_3 we are done, so we assume v can only be added to P_2 . Note because a has a connected 2-neighborhood and 3-neighborhood, a can be removed from P_2 and added to P_3 . If $v \notin N(a)$, we add v to P_2 and subsequently add a to P_3 , producing a balanced partition. However, if $v \in N(a)$, adding v to P_2 could potentially disconnected a's 2-neighborhood. We consider the case $v \in N(a)$ in more detail.

We examine $P_1 \cap N(a)$, which must be nonempty if $v \in N(a)$. First, suppose the component of $N(a) \cap P_1$ containing v has only one vertex, v. Because this component of $N(a) \cap P_1$ does not contain any vertices other than v, both of v's neighbors in N(a) must be in P_2 , in P_3 , or outside of T. Note $(P_3 \cup (G_\Delta \setminus T)) \cap N(a)$ must be connected because a has a connected 3-neighborhood and $b \in P_3 \cap bd(T)$. Therefore, it cannot be the case that both of v's neighbors in N(a) are in $P_3 \cup (G_\Delta \setminus T)$: this would mean $N(a) \subseteq \{v\} \cup P_3 \cup (G_\Delta \setminus T)$, impossible because a must have at least one neighbor in P_2 . We conclude v must have at least one neighbor in P_2 . This means adding v to P_2 cannot result in a's 2-neighborhood becoming disconnected, because it simply grows an existing component of $N(a) \cap P_2$ rather than creating a new one. In this case, we add v to P_2 and then add a to P_3 , which will remain a valid move.

If the component of $P_1 \cap N(a)$ containing v is of size 2, we must be more careful. Note because a only has four neighbors in T, has neighbor $b \in P_3$, and has at least one neighbor in P_2 as $|P_2| > 1$, two is the largest possible size for $P_1 \cap N(a)$. Let $W = P_1 \cap N(a)$ be this component of size 2. If $P_1 \setminus W$ has at least two connected components, we let S be one component not containing C_1 .

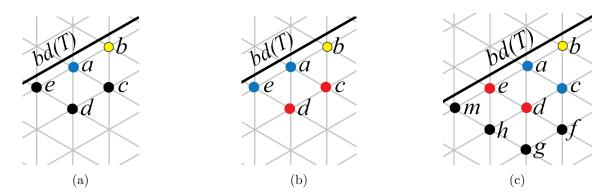


Figure 18: In Lemma 42, vertex $a \in P_2 \cap bd(T)$ is adjacent to $b \in P_3 \cap bd(T)$, and a has a connected 2-neighborhood and 3-neighborhood. In this figure P_2 is blue, P_3 is yellow, and vertices whose district is unknown are black. (a) The labeling used for the vertices in a's neighborhood. (b,c) The two possibilities for when a's 1-neighborhood has a component of size 2.

We will show using the Shrinkability Lemma applied to S (Lemma 15) we can find another vertex $v' \in P_1 \cap \mathcal{C}_{>i}$ that can be removed from P_1 and added to another district, where $v' \notin N(a)$. To apply Condition (III) to this lemma, we first check if S has at least one exposed vertex. Let $c \in S$ be a vertex adjacent to W, and let d be a vertex adjacent to W in the component of $P_1 \setminus W$ containing \mathcal{C}_1 . In N(W), which is a cycle of length 8, there are two paths from c to d, one clockwise and one counterclockwise. Because c and d are in separate components of $P_1 \setminus W$, each of these paths must contain a vertex not in P_1 . Let e be the first vertex that is not in P_1 on one of these paths. It is not possible that both $e \notin T$ and $f \notin T$, so it must be that at least one of e and f is in P_2 or P_3 , meaning S has an exposed vertex, the last vertex on the appropriate path before e or f. By Condition (III) of Lemma 15, there exists a vertex $v' \in S$ that can be removed from P_1 and added to another district; such a vertex must be in $\mathcal{C}_{>i}$ by Lemma 24. If v' can be added to P_3 , we do so and are done. If v' can only be added to P_2 , we do so. Note that $v' \notin N(a)$, so a still has a connected 2-neighborhood and 3-neighborhood. We then add a to P_3 to reach a balanced partition.

If $W = P_1 \cap N(a)$ is a component of size 2 and $P_1 \setminus W$ only has one component, additional cases are required. Label a and b's common neighbor in T as c, and label a and c's other common neighbor as d, and label a and d's other common neighbor as e, where $e \in bd(T)$; see Figure 18(a). Because a only has four neighbors in T, there are only two ways for $P_1 \cap N(a)$ to have a component of size 2: either c and d are in P_1 while $e \in P_2$, or d and e are in P_1 while $c \in P_2$; see Figure 18(b,c).

First, suppose $c, d \in P_1$. If $v \in P_1$ is not in $\{c, d\}$, we can add v to P_2 and subsequently add a to P_3 to produce a balanced partition. If v = d, adding v to P_2 doesn't disconnect a's 2-neighborhood, so we add v = d to P_2 and add a to P_3 . The most challenging case is when v = c, as adding it to P_2 will disconnect a's 2-neighborhood, meaning we can't subsequently add a to P_3 . In this case, because v = c, we know c's 1-neighborhood is connected and $c \in C_{>i}$. We know c's 3-neighborhood is not empty because c is adjacent to $b \in P_3$. If c's 3-neighborhood is not connected, we apply Lemma 28; if c's 3-neighborhood is connected, we can add c directly to P_3 . In either case we reach a balanced partition.

Next, suppose $d, e \in P_1$. If $v \neq e$, just as in the previous case we can add v to P_2 and subsequently add a to P_3 . If v = e, we will show that in fact v' = d is also a vertex in $\mathcal{C}_{>i}$ that can be removed from P_1 and added to P_2 and use v' instead. We begin by examining e's other neighbor $m \neq a$ in bd(T); see Figure 18(c). We note m must be in P_1 : if $m \in P_2$ then the path from e to \mathcal{C}_1 in P_1 separates m from a, while if $m \in P_3$ then the path from e to \mathcal{C}_1 in P_1 separates m from b. We also note that as $P_1 \setminus \{d, e\}$ has only one component (because $W = \{d, e\}$ and we are in the case where $P_1 \setminus W$ has only one component), $P_1 \cap N(\{d, e\})$ must be connected: if it was not connected, P_1 would have a hole and not be simply connected. Let h be e and m's common neighbor in T, let g be h and d's other common neighbor, and let f be d and g's other common neighbor (see Figure 18(c); these labels were chosen for consistency with later lemmas). Because we know e's 1-neighborhood is connected, h must be in P_1 . It follows that g may or may not be in P_1 , and if g is in P_1 , f may or may not be in P_1 . In any case, we see that d's 1-neighborhood is connected. We know (by the Alternation Lemma, Lemma 13) that d must have a connected 2-neighborhood or 3-neighborhood, and thus can be added to P_2 or P_3 . If d can be added to P_3 , do so; if d can be added to P_2 , we add d to P_2 and then add a to P_3 . It only remains to check that $d \in \mathcal{C}_{>i}$. If a and b are adjacent to the top or bottom of T with a left of b, then e is also left of d and $d \in \mathcal{C}_{>i}$ because e = v is in $\mathcal{C}_{>i}$. If a and b are adjacent to the top or bottom of T with b left of a, then $b \notin P_1$ is left of d: because $\mathcal{C}_{\langle i} \subseteq P_1$, this means $b \in \mathcal{C}_{\geq i}$ and so $d \in \mathcal{C}_{\geq i}$. If a and b are along the vertical right edge of T, then $a, b \in \mathcal{C}_n$ and $d \in \mathcal{C}_{n-1}$. By Lemma 41, $i \leq n-2$, so $d \in \mathcal{C}_{>i}$. This completes the proof.

Lemma 43. Let P be a partition such that $C_{\langle i} \subseteq P_1$, $P_1 \cap C_{\langle i} \neq \emptyset$, $|P_1| = k_1 + 1$, and $|P_3| = k_3 - 1$. Suppose there exists adjacent vertices $a \in P_2 \cap bd(T)$ and $b \in P_3 \cap bd(T)$ where a's 2-neighborhood is not connected or a's 3-neighborhood is not connected. Then there exists a sequence of moves resulting in a balanced partition that does not reassign any vertices in $P_1 \cap C_{\langle i}$.

Proof. If a's 3-neighborhood is disconnected, we apply Lemma 26 and are done. Therefore we assume a's 3-neighborhood is connected, in which case it must be that a's 2-neighborhood is disconnected.

Let $v \in P_1 \cap \mathcal{C}_{>i}$ be a vertex that can be removed from P_1 and added to another district; v exists by Lemma 23. If v can be added to P_3 we are done, so we assume v can only be added to P_2 .

Let c be a and b's common neighbor in T; let d be a and c's other common neighbor; and let e be a and d's other common neighbor, where $e \in bd(T)$. The only way for a to have a connected 3neighborhood but a disconnected 2-neighborhood is to have $c, e \in P_2$ and $d \in P_1$; see Figure 19(a). If a and b are along the top or bottom of T, then d has one of $e, c \notin P_1$ to its right, so d cannot be in $\mathcal{C}_{\leq i}$ and so $d \in \mathcal{C}_{>i}$. If a and b are along the vertical right edge of T, then $a, b \in \mathcal{C}_n$ and $d \in \mathcal{C}_{n-1}$, and because $i \leq n-2$ (Lemma 41), $d \in \mathcal{C}_{>i}$. In either case $d \in \mathcal{C}_{>i}$, so if d can be removed from P_1 and added to P_2 , we do so, after which we can remove a from P_2 and add it to P_3 , resulting in a balanced partition satisfying the conclusion of the lemma.

If d cannot be removed from P_1 and added to P_2 , it must be that d's 1-neighborhood or 2neighborhood is disconnected. Let $f \neq a$ be d and c's common neighbor; let $g \neq c$ be d and f's common neighbor; and let $h \neq f$ be d and g's common neighbor; see Figure 19(b). We do further cases based on d's neighborhood.

<u>d's 2-neighborhood is disconnected</u>: First, we suppose d's 2-neighborhood is not connected. In this case, it must be that $g \in P_2$ and $h, f \notin P_2$. First, note that $h \notin P_3$: If $h \in P_3$, the cycle Q formed by any path in P_3 from h to b together with e and a separates $d \in P_1$ from bd(T), a contradiction as P_1 is connected and includes some vertices of bd(T). It follows that $h \in P_1$. Next, suppose $f \in P_3$. In this case d will necessarily have a connected 1-neighborhood and a connected 3-neighborhood. For the same reasons as above $d \in C_{>i}$, so we remove d from P_1 and add d to P_3 and are done.

It remains to consider the case where $f, h \in P_1$; see Figure 19(c), which we will resolve using the Unwinding Lemma (Lemma 29). Consider all paths from g to a in P_2 . Either all of these paths

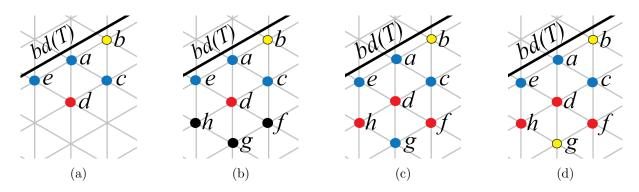


Figure 19: Figures from the proof of Lemma 43. Vertices in P_1 are red, P_2 is blue, P_3 is yellow, and vertices whose district is unknown are black. (a) The districts of *a*'s neighborhood if *a*'s 3-neighborhood is connected but *a*'s 2-neighborhood is disconnected. (b) The labeling of *d*'s neighborhood from the proof of Lemma 43 (c,d) The main configurations that must be considered when *d*' 2-neighborhood is disconnected; both $g \in P_2$ and $g \in P_3$ are possible.

use c, or all of these paths use e: if there were paths using both, P_2 would not be simply connected. First, suppose all paths from g to a use e. Let Q be any such path from g to a in P_1 . Let S_1 be the component of $P_1 \setminus d$ containing h, and let S_2 be the component of $P_2 \setminus a$ containing c. Note that $S_1 \subseteq \mathcal{C}_{>i}$ by Lemma 24, so moves reassigning vertices in S_1 will not change $P_1 \cap \mathcal{C}_{\leq i}$. Note further that S_1 and S_2 have no adjacent vertices, as they are separated by the cycle formed by path Q from g to a together with d. Because $\mathcal{C}_1 \in P_1 \setminus S_1$ and $(P_2 \setminus S_2) \cap bd(T) \neq \emptyset$ because it contains a and e, Lemma 29 (the Unwinding Lemma) applies. Thus there exists a sequence moves after which (1) the partition is balanced, and we are done; (2) all vertices of S_1 have been added to P_2 , or (3) all vertices of S_2 have been added to P_1 . No vertices outside of S_1 and S_2 have been reassigned, and in outcomes (2) and (3), it remains true after these moves that $|P_1| = k_1 + 1$ and $|P_3| = k_3 - 1$. For outcome (2), if all vertices of S_1 have been added to P_2 , then in particular $h \in S_1$ has been added to P_2 . Because no vertices outside of S_1 and S_2 have been reassigned, a, e, and g remain in P_2 while f remains in P_1 , while c may be in P_1 or P_2 . No matter the district of c, d now has a connected 2-neighborhood and 1-neighborhood, an earlier case of this lemma we have already resolved. For outcome (3), if all vertices of S_2 have been added to P_1 , then in particular now $c \in P_2$ while d remains in P_1 and e remains in P_2 . This means a now has a connected 2-neighborhood and 3-neighborhood, and Lemma 42 applies so we know it is possible to reach a balanced partition.

If all paths from f to a in P_2 use c, we perform a similar process, with S_2 being the component of $P_2 \setminus a$ containing e and S_1 being the component of $P_1 \setminus d$ containing f. Note $S_1 \subseteq C_{>i}$ by Lemma 24. Components S_1 and S_2 are separated by the cycle C formed by any path Q from a to gin P_2 together with d, so are not adjacent. Because $C_1 \in P_1 \setminus S_1$ and $(P_2 \setminus S_2) \cap bd(T) \neq \emptyset$ because it contains a, Lemma 29 applies. Thus there exists a sequence moves after which (1) the partition is balanced, and we are done; (2) all vertices of S_1 have been added to P_2 , or (3) all vertices of S_2 have been added to P_1 . No vertices outside of S_1 and S_2 have been reassigned, and in outcomes (2) and (3), it remains true after these moves that $|P_1| = k_1 + 1$ and $|P_3| = k_3 - 1$. For outcome (2), if all vertices in S_1 have been added to P_2 , then in particular f has been added to P_2 and dnow has a connected 2-neighborhood and 1-neighborhood, an earlier case of this lemma we have already resolved. For outcome (3), if all vertices of S_2 have been added to P_1 , then in particular ehas been added to P_1 and a now has a connected 2-neighborhood and 3-neighborhood. This means Lemma 42 applies and so we can reach a balanced partition.

d's 2-neighborhood is connected: Because we have already resolved the case where d has a con-

nected 1-neighborhood and 2-neighborhood, we assume d's 1-neighborhood is disconnected. It must be that $g \in P_3$ and $f, h \in P_1$; see Figure 19(d). Let S_1 be the component of $P_1 \setminus d$ containing f, and let S_2 be the component of $P_2 \setminus a$ containing e. Consider the cycle Q formed by any path from b to g in P_3 together with a and d. This cycle separates S_1 from bd(T), meaning $C_1 \notin S_1$, and so by Lemma 24, $S_1 \subseteq C_{>i}$. This cycle also separates S_1 from S_2 , as S_1 is inside it and S_2 is outside it. Additionally $P_2 \setminus S_2$ contains $a \in bd(T)$. We again apply the Unwinding Lemma, Lemma 29. After this, we have (1) reached a balanced partition without reassigning any vertices in $P_1 \cap C_{\leq i}$, (2) all vertices of S_1 have been added to S_2 , or (3) all vertices of S_2 have been added to S_1 . Only vertices in S_1 and S_2 have been reassigned, and in outcomes (2) and (3), the resulting partition has $|P_1| = k_1 + 1$ and $|P_3| = k_3 - 1$. For outcome (2), d's 1-neighborhood and 2-neighborhood are now connected, an earlier case we've already resolved. For outcome (3), a's 2-neighborhood and 3-neighborhood are now connected, and Lemma 42 applies.

In all cases, we have shown there exists a sequence of moves resulting in a balanced partition that does not reassign any vertices in $P_1 \cap C_{\leq i}$.

The following corollary resolves Case A, where P_2 and P_3 have adjacent vertices in bd(T).

Corollary 44. Let P be a partition such that $C_{\langle i} \subseteq P_1$, $P_1 \cap C_{\geq i} \neq \emptyset$, $|P_1| = k_1 + 1$, and $|P_3| = k_3 - 1$. Suppose there exists adjacent vertices $a \in P_2 \cap bd(T)$ and $b \in P_3 \cap bd(T)$. Then there exists a sequence of moves resulting in a balanced partition that does not reassign any vertices in $P_1 \cap C_{\leq i}$.

Proof. If a's 2-neighborhood is connected and a's 3-neighborhood is connected, we apply Lemma 42. If at least one of a's 2-neighborhood and 3-neighborhood is disconnected, we apply Lemma 43. \Box

4.4 Case B: $P_2 \cap bd(T) = \emptyset$

In this case and the next, P_2 and P_3 are adjacent but there do not exist adjacent vertices $a \in P_2 \cap bd(T)$ and $b \in P_3 \cap bd(T)$.

We begin with the following lemma; we note it does not use the condition that $P_2 \cap bd(T) = \emptyset$, so it applies in both this case (Case B) and the next case (Case C).

Lemma 45. Let P be a partition such that $C_{\langle i} \subseteq P_1$, $P_1 \cap C_{\langle i} \neq \emptyset$, $|P_1| = k_1 + 1$, and $|P_3| = k_3 - 1$. Suppose there exists adjacent vertices $a \in P_2$ and $b \in P_3$ such that a and b are not both in bd(T). If a's 2-neighborhood and 3-neighborhood are both connected, there exists a sequence of moves resulting in a balanced partition that does not reassign any vertices in $P_1 \cap C_{\langle i}$.

Proof. By Lemma 23, there exists $v \in P_1 \cap \mathcal{C}_{>i}$ that can be removed from P_1 and added to another district. If there exists any such $v \in P_1 \cap \mathcal{C}_{>i}$ that can be removed from P_1 and added to P_3 , we do so and are done, so we assume all such v can only be added to P_2 . If there are multiple vertices of $P_1 \cap \mathcal{C}_{>i}$ that can be removed and added to P_2 , we let v be the one whose distance to \mathcal{C}_1 along paths in P_1 is longest.

Because a's 2-neighborhood and 3-neighborhood are connected, removing a from P_2 and adding it to P_3 is a valid move. If a and v are not adjacent, we add a to P_3 and subsequently add v to P_2 . However, if a and v are adjacent, adding a to P_3 may mean that subsequently adding v to P_2 is no longer a valid move (and/or vice versa). Even if a and v are adjacent, it may still be that adding v to P_2 remains a valid move even after a has been added to P_3 , and if so we do that.

We now consider cases where v and a are adjacent and adding a to P_3 means adding v to P_2 would no be longer a valid move. Adding a to P_3 does not change v's 1-neighborhood. However, adding a to P_3 could result in v's 2-neighborhood becoming disconnected or becoming empty.

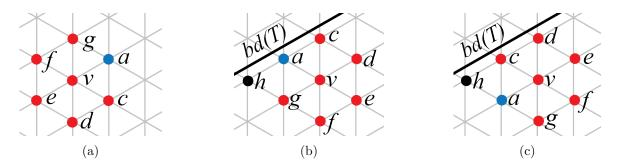


Figure 20: Images from the proof of Lemma 45 when $N(v) \cap P_3 = \emptyset$ and $v \notin bd(T)$. (a) The labeling used for N(v). (b) The case where $c \in bd(T)$ and $a \in bd(T)$. (c) The case where $c \in bd(T)$ and $a \notin bd(T)$.

First, suppose adding a to P_3 would result in v's 2-neighborhood becoming disconnected. If this is the case, it must be that a's two common neighbors with v are both in P_2 ; we call these neighbors c and d. One path from c to d in N(a) is of length 2 and passes through only $v \in P_1$. Because $b \in P_3$ is also a neighbor of a, the other path from c to d in N(a) must pass through b. This means c and d are not connected within $N(a) \cap P_2$, as each of the two possible paths between them in N(a) contains a vertex that is not in P_2 . This is a contradiction, as we assumed a's 2-neighborhood was connected. We conclude that adding a to P_3 cannot disconnect v's 2-neighborhood.

The last case to consider is when a is v's only neighbor in P_2 , and adding a to P_3 results in v's 2-neighborhood becoming empty. We will do cases based on $N(v) \cap P_3$ and whether or not $v \in bd(T)$.

<u>Case:</u> $N(v) \cap P_3 = \emptyset$, $v \notin bd(T)$. In this case, it must be that v has five neighbors in P_1 and a single neighbor, a, in P_2 . Label v's neighbors in P_1 , in (clockwise or counterclockwise) order beginning with a, as c, d, e, f, and g, with g also adjacent to a; see Figure 20a for an example. We note b may be adjacent to c, may be adjacent to g, or may be adjacent to neither. We let Qbe the shortest path in P_1 from v to C_1 . We note by minimality this path uses at most one of v's neighbors in P_1 , so in particular it avoids at least one of the sets $\{c,d\}$ or $\{f,g\}$. Without loss of generality, suppose Q doesn't use c or d. We let N be the component of $N(a) \cap P_1$ containing c, v, and g, and let $W = Q \cup C_{\leq i} \cup (C_i \cap P_1) \cup N$. We note $d \notin W$ because $d \notin Q$, so $P_1 \setminus W$ has at least one nonempty component, and we let S be the component of $P_1 \setminus W$ containing d. We now must show S has at least one exposed vertex so that we can apply Lemma 15 and find a vertex of P_1 outside of N(a) that can be removed from P_1 and added to a different district. To show this, we examine N(c) in order, beginning with v followed by d. Each vertex in P_1 around c is in component S, and the last vertex of N(c) in P_1 in this order is either (1) a boundary vertex because the next vertex around c is not in T, meaning $c \in bd(T)$, as in Figure 20(b,c), or (2) exposed because the next vertex around c is not in P_1 .

We consider option (1) first. Because we know $v \notin bd(T)$, if $c \in bd(T)$ then either $a \in bd(T)$ or $d \in bd(T)$. If $a \in bd(T)$, see Figure 20b. Vertex *a*'s two neighbors in $T \setminus bd(T)$ must be *v* and *g*, leaving only one more neighbor of *a* in *T* unaccounted for: this neighbor *h* must be in P_2 because $|P_2| > 1$, but *h* must also be in P_3 because we chose *a* to be adjacent to $b \in P_3$. A vertex cannot simultaneously be in P_2 and P_3 , so this contradiction implies $a \notin bd(T)$. Thus it must be that $d \in bd(T)$; see Figure 20c. Vertex *c*'s two neighbors in $T \setminus bd(T)$ must be *v* and *a*, and its remaining neighbor in bd(T) that is not *d* we call *h*. If $h \in P_2$ or $h \in P_3$, instead of adding *v* to another district, we will add *c* to another district. Note that *c*, *v*, and *a* form a triangle, and so exactly two of these must be in the same column. If *c* and *v* are in the same column, then $c \in C_{>i}$ because *v*

is; if a and c are in the same column, then h must be right of c and – when $h \in P_2$ or $h \in P_3$ – this means $c \in C_{>i}$; if a and v are in the same column, then it must be that $c \in C_n$. Regardless, $c \notin C_{\leq i}$. If $h \in P_3$, then c's 1-neighborhood and 3-neighborhood are both connected, so (without adding a to P_3 first) we add c to P_3 , immediately resulting in a balanced partition. If $h \in P_2$, then adding a to P_3 will result in c having a connected 1-neighborhood and a connected 2-neighborhood, so we add c to P_2 (instead of adding v to P_2), and the end result after these two valid moves is a balanced partition, as required. Finally, we must consider when $h \in P_1$, meaning c is a cut vertex of P_1 . In this case we find a contradiction. Let S' be the component of $P_1 \setminus c$ containing h; this component must not contain C_1 , because the shortest path from v to C_1 doesn't go through c. By Condition (V) of Lemma 15, there exists a v' in S' that can be removed from P_1 and added to another district. This contradicts our choice of v as being the farthest such vertex from C_1 via paths in P_1 , as v' is necessarily farther from C_1 than v. Because we have found a contradiction this case, $h \in P_1$ is not possible.

The remaining option to consider is (2), when component S has an exposed vertex. By Condition (III) of Lemma 15, there exists $v' \in S$ that can be removed from P_1 and added to another district; because $v' \notin W$ and W contains all of $P_1 \cap \mathcal{C}_{\leq i}$, $v' \in \mathcal{C}_{>i}$. If v' can be added to P_3 , we do so and are done. If v' is not in N(a), we add v' to P_2 and subsequently add a to P_3 , both valid because v' and a are not adjacent, resulting in a balanced partition and proving the lemma. Because W contains the component N of $N(a) \cap P_1$ containing v, v' cannot be in this component N. We wish to claim that $v' \notin N(a)$, however it is still possible for v' to be in a different component of $N(a) \cap P_1$; the only way this can happen is if a's unique neighbors adjacent to c and g are not in P_1 (one must be $b \in P_3$ and the other must be in P_2), and a's unique neighbor that is not adjacent to c or g is in P_1 , and this neighbor is v'. However, in this case v' is adjacent to P_3 and has a connected 1-neighborhood. If v' has a connected 3-neighborhood, we can remove v' from P_1 and add it to P_3 (without first adding a to P_3), resulting in a balanced partition and completing the proof. If v' has a disconnected 3-neighborhood, we will carefully apply Lemma 27. Because $W \subseteq P_1$ contains both \mathcal{C}_0 and neighbors of a, there is a path from $a \in P_2$ to bd(T) that doesn't use v' or any vertices of P_3 . That means if C is a cycle formed by any path in P_3 connecting different components of $P_3 \cap N(v')$ together with v', there is at least one vertex of P_2 outside of c, namely a. We conclude by Lemma 27 that there exists a move resulting in a balanced partition that does not reassign any vertices in $P_1 \cap \mathcal{C}_{\leq i}$.

<u>Case:</u> $N(v) \cap P_3 = \emptyset$, $v \in bd(T)$, $a \in bd(T)$. Let v and a be adjacent along the boundary, and suppose first that neither is a corner of T. Let a and v's common neighbor be c, let v and c's other common neighbor be d, and let v and d's other common neighbor (in bd(T)) be e. Note $c, d, e \in P_1$ because we assume $N(v) \cap P_3 = \emptyset$ and $N(v) \cap P_2 = \{a\}$. See Figure 21(a). Note that a has neighbor $b \in P_3$, and by assumption a and b cannot both be in bd(T), so b must be a and c's other common neighbor (not v). Additionally, a must have a neighbor in P_2 because $|P_2| > 1$. Thus a's other neighbor in bd(T), which we will call f, must be in P_2 . See Figure 21(b). Note this means c has a neighbor in P_3 . We assume by Lemma 27 that c's 3-neighborhood is connected.

If c's 1-neighborhood is also connected, then provided $c \notin \mathcal{C}_{\leq i}$ we can add c to P_3 and reach a balanced partition. To verify that $c \notin \mathcal{C}_{\leq i}$, first suppose that v and a are both part of the top or bottom boundary of T. In this case, c is in the same column as v or to the right of v; in either case, $c \notin \mathcal{C}_{\leq i}$ because $v \notin \mathcal{C}_{\leq i}$. If a and v are both in T's vertical right boundary, then $c \in \mathcal{C}_{n-1}$. By Lemma 41, $i \leq n-2$ so $c \in \mathcal{C}_{>i}$. Thus if c's 1-neighborhood is connected, we can remove c from P_1 and add it to P_3 , completing the lemma.

If c's 1-neighborhood is not connected, it must be that c and b's common neighbor $g \in P_1$ and c and g's other common neighbor $h \in P_2$; see Figure 21(c). In this case, let S be the component of $P_1 \setminus \{v, c\}$ that doesn't contain C_1 ; S necessarily contains an exposed vertex (d or g) and $S \subseteq C_{>i}$

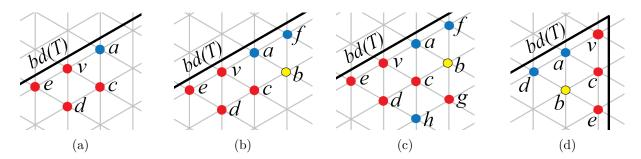


Figure 21: Images from the proof of Lemma 45 when $N(v) \cap P_3 = \emptyset$, $v \in bd(T)$, and $a \in bd(T)$. (a) The labeling and district assignments of v's neighborhood; a is v's only neighbor in P_2 , so all of v's other neighbors must be in P_1 . (b) The labeling and district assignment of a's neighborhood. (c) When c has a disconnected 1-neighborhood, this is the labeling and district assignment of c's neighborhood. (d) The labeling and district assignment near v when v is a corner of T.

by Lemma 24 (applied to cut vertex c). By Condition (III) of Lemma 15, there exists $v' \in S \subseteq C_{>i}$ that can be removed from P_1 and added to another district. If v' can be added to P_3 , we do so and are done. Otherwise, the way S was chosen ensures $v' \notin N(a)$. In this case, we add v' to P_2 and add a to P_3 , resulting in a balanced partition.

The last remaining case to check is if a or v is a corner of T. Note a cannot be a corner of T because it must have three neighbors: $v \in P_1$, $b \in P_3$, and some neighbor in P_2 because $|P_2| > 1$. Suppose v is a corner of T. One of its neighbors must be a, and its other neighbor must be $c \in P_1$. Because we know $b \in P_3$ is adjacent to a but not in bd(T), it must be that b is a and c's common neighbor. Vertices b and c must have common neighbor $e \in P_1$, and b and a's common neighbor must be $d \in P_2$; see Figure 21(d). In this case, clearly v and c are both in $\mathcal{C}_{\geq n-1}$ and so are are in $\mathcal{C}_{>i}$. We achieve a balanced partition as follows. First, add v to P_2 . Then, apply Condition (II) of Lemma 15 to the new district $P_2 \cup v$ with $W = \{v\}$ to find $v' \in P_2$ that can be removed from P_2 and added to another district. If v' can be added to P_3 , we have reached a balanced partition and are done. Otherwise, v' can be added to P_1 and we do so. We then subsequently add c to P_3 , reaching a balanced partition and proving the lemma.

<u>Case:</u> $N(v) \cap P_3 = \emptyset$, $v \in bd(T)$, $a \notin bd(T)$. In this case, note that v cannot be a corner of T because every corner's two neighbors are in bd(T). Let c be v and a's common neighbor that is not in bd(T), let d be v and c's common neighbor in bd(T), and let e be v and a's common neighbor in bd(T). Because we know a is v's only neighbor in P_2 and $N(v) \cap P_3 = \emptyset$, it must be that $c, d, e \in P_1$. However, note that in this case v's 1-neighborhood is not connected, as it has two components: $\{e\}$ and $\{c, d\}$. This is a contradiction as v was chosen so that it can be removed from P_1 and added to another district. Therefore this case cannot occur and we do not need to consider it further.

<u>Case:</u> $N(v) \cap P_3 \neq \emptyset$. If v's 3-neighborhood is connected, we add v to P_3 and are done, so we assume that v's 3-neighborhood is not connected. Let d and e be two vertices in different connected components of $N(v) \cap P_3$. Let C be the cycle formed by any path from d to e in P_3 together with v. If P_2 is outside this cycle we are done by Lemma 27, so we assume P_2 is entirely inside this cycle. Examine the path from d to e in N(v) that goes inside C. This path cannot contain any vertices of bd(T), and so must contain a vertex in P_1 or P_2 . First, suppose it contains a vertex $f \in P_1$. Note no simple path from v to C_1 in P_1 can go through f as v is the only vertex in C that is also in P_1 , so any such path would not be able to leave the interior of C. Thus, v must have a neighbor $g \in P_1$ that is outside of C, where g is the first vertex on the path from v to C_1 . Note that one path from f to g in N(v) will contain d, and the other path from f to g in N(v) will contain c. This means that f and g are in different connected components of $N(v) \cap P_1$. This means v's 1-neighborhood

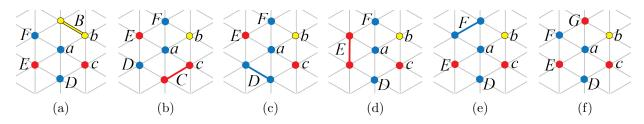


Figure 22: In Lemma 46, the six possible cases for N(a). (a) |B| = 2; (b) |C| = 2, (c) |D| = 2; (d) |E| = 2; (e) |F| = 2; (f) |G| = 1.

is disconnected, a contradiction as we know v can be removed from P_1 and added to P_2 . Thus it cannot be the case that the path from d to e in N(v) inside c contains any vertices of P_1 , and so there are no vertices of P_1 inside C. This path therefore must contain a vertex in P_2 .

Let h be any vertex in P_2 on the path from d to e in N(v) that goes inside C, and let H be the component of $N(v) \cap P_2$ containing h (possibly $H = \{h\}$). Note that $P_2 \setminus H$ is nonempty, H cannot be adjacent to P_1 , and $H \cap bd(T) = \emptyset$. Applying Condition (I) of Lemma 15 to P_2 and H, there exists $v' \in P_2$ that can be removed from P_2 and added to another district. Because $P_2 \setminus H$ is not adjacent to P_1 , it must be that v' can be added to P_3 . Adding v to P_2 and subsequently adding v' to P_3 results in a balanced partition, as required.

The more difficult case occurs when removing a from P_2 and adding it to P_3 is not a valid move. To address this case we will need the additional structure we described above, namely that if $P_2 \cap bd(T) = \emptyset$ then $P_3 \cap bd(T) \neq \emptyset$ (Lemma 34) and that there exists at least one tricolor triangle consisting of $a \in P_2$, $b \in P_3$, and $c \in P_1$ (Lemma 38).¹

Lemma 46. Let P be a partition such that $C_{\langle i} \subseteq P_1$, $P_1 \cap C_{\langle i} \neq \emptyset$, $|P_1| = k_1 + 1$, and $|P_3| = k_3 - 1$. Suppose there exists vertices $a \in P_2$, $b \in P_3$, and $c \in P_1$ that are incident on a common triangular face of T, where $a \notin bd(T)$ and $P_2 \cap bd(T) = \emptyset$. If a's 3-neighborhood is connected but a's 2-neighborhood is not connected, there exists a sequence of moves resulting in a balanced partition that does not reassign any vertices in $P_1 \cap C_{\leq i}$.

Proof. We begin by looking at N(a), which is a cycle of size 6. We note $N(a) \subseteq T$ because $a \in P_2$ and $P_2 \cap bd(T) = \emptyset$. Note N(a) must contain adjacent vertices $b \in P_3$ and $c \in P_1$, and $N(a) \cap P_2$ must be disconnected. In (clockwise or counterclockwise) order around a, this means there there must be: (1) a component B of $P_3 \cap N(a)$ containing b; (2) a component C of $P_1 \cap N(a)$ containing c; (3) a nonempty component D of $P_2 \cap N(a)$; (4) a nonempty component E of $N(a) \setminus P_2$; and (5) a nonempty component F of $P_2 \cap N(a)$. There then may or may not be an additional sixth component G of $P_1 \cap N(a)$ between F and B (that is, G may be empty or may be nonempty). Note E cannot contain any vertices of P_3 as then a's 3-neighborhood would be disconnected and we would be done by Lemma 26, so it must be that $E \subseteq P_1$. We also note there can be no other unique components in N(a): there cannot be a vertex of P_2 between B and C as b and c are adjacent, and there cannot be a vertex of P_3 between any of C, D, E, F, and G (if G is nonempty). If G is empty, because N(a) has five unique components but six vertices, it must be that exactly one of B,C, D, E, and F is of size 2 while the others are of size 1. If G is nonempty, then each component of N(a) is of size 1, including G. This means there are six cases for what N(a) can look like; these are shown in Figure 22.

¹We will not need the existence of a second tricolor triangle in this Case B, but will in the next Case C, when we no longer have $P_2 \cap bd(T) = \emptyset$.

We already know $b \in B$ and $c \in C$; we will let $d \in D$ be such that d is adjacent to E; we let $f \in F$ such that f is adjacent to E; and we let $e \in E$ such that e is adjacent to d. In all cases for N(a) except when |E| = 2, e is also adjacent to f.

We now focus on the vertices e and c. We will show there exists a sequence moves, not reassigning any vertices of $P_1 \cap C_{\leq i}$, that results in a balanced partition. We begin with the case where $e \in C_{\leq i}$.

Case: $e \in C_{\leq i}$. First, note it is impossible to have both $e \in C_{\leq i}$ and $c \in C_{\leq i}$, as e and c have a common neighbor a but are not adjacent, and some of the vertices between them in N(a) are not in P_1 and therefore can't be in $C_{<i}$. Therefore in this case it must hold that $c \notin C_{\leq i}$. If adding c to P_3 is valid, we do so and are done. This means c's 3-neighborhood or 1-neighborhood must be disconnected.

Suppose c's 3-neighborhood is not connected. We know $b \in P_3$ is one of c's neighbors, and let $h \in P_3$ be a vertex in a different component of $N(c) \cap P_3$ than b. Look at the cycle C formed by any path from b to h in P_3 together with c. Because this cycle includes no vertices of P_2 , then P_2 must be entirely inside this cycle or entirely outside this cycle. We note $a \in P_2$ is adjacent to $e \in C_{\leq i}$. Additionally, e cannot be inside this cycle because it is connected to $C_1 \in bd(T)$ by a path not containing c, and if e were inside C every path from e to bd(T) would need to include c, the only vertex of P_1 in the cycle. Because $a \in P_2$ is adjacent to a vertex outside C, then all of P_2 must be outside of C. Therefore, by Lemma 27 applied to P_1 and c, there exists a move resulting in a balanced partition that does not reassign any vertices of $P_1 \cap C_{\leq i}$.

Suppose that c's 3-neighborhood is connected. This means c's 1-neighborhood is not connected and thus c is a cut vertex of P_1 . Note c's 1-neighborhood can have at most two components, because c already has $a, b \notin P_1$ as two of its adjacent neighbors. Consider the cycle C formed by any shortest path from c to e in P_1 together with a. Let S_1 be the component of $P_1 \setminus c$ not containing any vertices of C. Because $e \in C$ and $e \in C_{\leq i}$, then all of $C_{\leq i} \cap P_1$ must be in the same component of $P_1 \setminus c$ as e, meaning $C_1 \notin S_1$. We note $P_2 \setminus a$ has exactly two components, one of which is inside C and one of which is outside C. If S_1 is inside C, we let S_2 be the component of $P_2 \setminus a$ outside C; if S_1 is outside C, we let S_2 be the component of $P_2 \setminus a$ inside C. When chosen this way, S_1 and S_2 do not have any adjacent vertices. Furthermore, $S_2 \cap bd(T) = \emptyset$ because $P_2 \cap bd(T) = \emptyset$. By Lemma 29, there exists a sequence of moves after which (1) the partition is balanced, (2) all vertices in S_1 have been added to P_2 , or (3) all vertices of S_2 have been added to P_1 . In these moves only vertices in $S_1 \subseteq \mathcal{C}_{>i}$ and S_2 have been reassigned, and in outcomes (2) and (3) the resulting partition has $|P_1| = k_1 + 1$ and $|P_3| = k_3 - 1$. In the first outcome, we are done; in the second outcome, as c's 1-neighborhood is now connected we can add c directly to P_3 ; and in the third outcome, as a's 2-neighborhood is now connected and a's 3-neighborhood remains connected, Lemma 45 applies. In any case, we have reached a balanced partition, as desired.

Case: $e \notin C_{\leq i}$ and $e \in bd(T)$: We note e must have two adjacent neighbors in P_2 : a and d. Because $P_2 \cap bd(T) = \emptyset$, these neighbors must not be in bd(T), and e cannot be a corner vertex of T because $a \notin bd(T)$. It follows that e's two neighbors in bd(T) must not be in P_2 . If one of these neighbors is in P_1 and the other is in P_3 , we can add e to P_3 and have reached a balanced partition. As e must have at least one neighbor in P_1 it's not possible for both of e's neighbors in bd(T) to be in P_3 , so the only remaining case to consider is when both of e's neighbors in bd(T)are in P_1 . We note this means that in N(a) we have |E| = 2, so |B| = 1, |C| = 1, |D| = 1, |F| = 1, and |G| = 0. We let e and a's common neighbor in bd(T) be $g \in P_1$, and we let e and d's common neighbor in bd(T) be $h \in P_1$; see Figure 23(a) for an example, when a's neighbors b,c,d, e, are oriented clockwise around a. Note e must be a cut vertex of P_1 ; we let S_1 be the component of $P_1 \setminus e$ not containing C_1 . If S_1 contains g, we let S_2 be the component of $P_2 \setminus a$ containing d, that is, the component of $P_2 \setminus a$ containing f; see Figure 23(c). This ensures that in $N(a) \cup N(e)$, S_1 and S_2

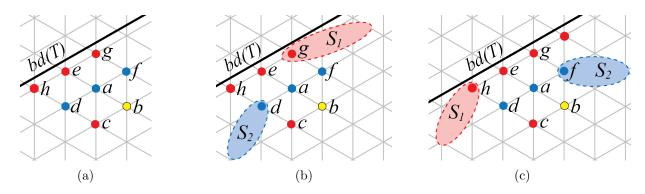


Figure 23: In Lemma 46, in the case where $e \notin C_{\leq i}$ and $e \in bd(T)$. (a) What the partition must look like near a and e when a's neighbors b, c, d, e, and f are oriented clockwise around a; e's two neighbors in bd(T) are labeled as g (next to f) and h (next to d). (b) When the component S_1 of $P_1 \setminus e$ not containing C_1 contains g, we let S_2 be the component of $P_2 \setminus a$ containing d. (c) When the component S_1 of $P_1 \setminus e$ not containing C_1 contains h, we let S_2 be the component of $P_2 \setminus a$ containing f.

are not adjacent, but we additionally need to argue that they are not adjacent elsewhere.

Suppose, for the sake of contradiction, that S_1 and S_2 are adjacent outside of N(a), with vertex $x_1 \in S_1$ next to $x_2 \in S_2$. Let C be the cycle formed by any path from e to x_1 going through S_1 , together with any path from x_2 to a going through S_2 . Not that because of the way S_2 was chosen, this cycle C must encircle $b \in P_3$, and therefore encircle all of P_3 . This is a contradiction, as we know $P_3 \cap bd(T) \neq \emptyset$. We conclude that S_1 and S_2 do not have any adjacent vertices.

We now apply Lemma 29; we know $S_2 \cap bd(T) = \emptyset$ because $P_2 \cap bd(T) = \emptyset$. This lemma implies there exists a sequence of moves after which (1) the partition is balanced, (2) all vertices in S_1 have been added to P_2 , or (3) all vertices of S_2 have been added to P_1 . In these moves only vertices in $S_1 \subseteq C_{>i}$ and S_2 have been reassigned, and in outcomes (2) and (3) the resulting partition has $|P_1| = k_1 + 1$ and $|P_3| = k_3 - 1$. In the first outcome, we are done. In the second outcome, one of gor h has been added to S_2 . This means that it is no longer true that $P_2 \cap bd(T) = \emptyset$. In fact, because no vertices of P_3 have been reassigned, it is now the case that $P_2 \cap bd(T) \neq \emptyset$, $P_3 \cap bd(T) \neq \emptyset$, and P_2 and P_3 are adjacent, for example because $a \in P_2$ remains adjacent to $b \in P_3$. By Lemma 35, this means there exists adjacent vertices $a' \in P_2 \cap bd(T)$ and $b' \in P_3 \cap bd(T)$. Applying Corollary 44 gives a sequence of valid steps resulting in a balanced partition. Finally, in outcome (3), now a has a connected 2-neighborhood and 3-neighborhood, and applying Lemma 45 completes the proof in this case.

Case: $e \notin C_{\leq i}$, $e \notin bd(T)$, |E| = 1: At this point we split the argument into two further cases: when |E| = 1 and |E| = 2. We consider the |E| = 1 case first, and then show how the |E| = 2 case can be reduced to the |E| = 1 case.

If |E| = 1, then *E* consists of the single vertex *e*, which is adjacent to both *d* and *f*. If *e* can be added to P_2 , we do so; this results in *a* having a connected 2-neighborhood, so we can subsequently add *a* to P_3 , reaching a balanced partition. If *e* cannot be added to P_2 , then it must have a disconnected 2-neighborhood or a disconnected 1-neighborhood.

Suppose e has a connected 1-neighborhood. Because $e \notin bd(T)$, by the Alternation Lemma (Lemma 13) e must have a connected 2-neighborhood or a connected 3-neighborhood. If e has a connected 2-neighborhood, we add e to P_2 , after which a has a connected 2-neighborhood and can be added to P_3 . If e has a connected 3-neighborhood, we add e directly to P_3 and are done. Therefore, we assume e has a disconnected 1-neighborhood. This means $P_1 \setminus e$ has two connected



Figure 24: In Lemma 46, in the case where $e \notin C_{\leq i}$, $e \notin bd(T)$, and |E| = 1. These figures assume (without loss of generality) that triangle a - b - c is oriented clockwise and show what the partition must look like near a and e. In both cases, e's common neighbor with f, which we call g, and e's common neighbor with d, which we call h, must both be in P_1 . e's unlabeled sixth neighbor, shown in black, can be in P_2 or P_3 . (a) When b is adjacent to f; the black vertex on the right can be in P_1 or P_2 . (b) When c is adjacent to d the black vertex on the top can be in any district.

components. Because e only has six neighbors and we already know its neighbors a, d, and f are in P_2 , it must be that e's neighbor adjacent to f, which we will call g, is in P_1 and e's neighbor adjacent to d, which we will call h, is in P_1 while e's sixth neighbor, between g and h, is not in P_1 ; we will not care whether this neighbor is in P_2 or P_3 . See Figure 24.

We now show how to find two components $S_1 \subseteq P_1 \setminus e$ and $S_2 \subseteq P_2 \setminus a$ that do not share any adjacent vertices, so that we will then be able to apply Lemma 30 to unwind them (Lemma 29 is insufficient here, so we need Lemma 30 instead).

First, suppose c and C_1 are in the same connected component of $P_1 \setminus e$. Let C be the cycle formed by any path from c to e in P_1 together with a. Note this cycle will pass through exactly one of g or h, and will encircle exactly one of d or f; all four combinations are possible. Regardless, we let S_1 be the component of $P_1 \setminus e$ not containing c and C_1 , and note this means S_1 doesn't contain any vertices of C. If S_1 is outside C, we let S_2 be the component of $P_2 \setminus a$ inside C, and if S_1 is inside C, we let S_2 be the component of $P_2 \setminus a$ outside C. In either case, S_1 and S_2 are not adjacent because they are separated by C. This means S_1 contains g and S_2 contains d, or S_1 contains hand S_2 contains f.

Alternately, suppose c and C_1 are in different components of $P_1 \setminus e$. Note this can only happen if $c \notin C_{\leq i}$. Let C be the cycle formed by any path from e to c in P_1 together with a. Note that this cycle cannot encircle $b \in P_3$ because then it would separate P_3 from bd(T) and we know $P_3 \cap bd(T) \neq \emptyset$. Therefore this cycle cannot encircle f and must encircle d. Let S_1 consist of the component of $P_1 \setminus e$ containing c, which also contains C. If C were to contain g and encircle d, not f, that would imply the component of $P_1 \setminus e$ containing h must be inside C. This is a contradiction, as this component must contain $C_1 \in bd(T)$. Therefore we conclude C (and therefore, S_1) must contain h, not g. We let S_2 be the component of $P_2 \setminus a$ containing f. We note S_1 and S_2 do not have any adjacent vertices within N(a) or N(e). Suppose, for the sake of contradiction, that S_1 and S_2 are adjacent outside of N(a) and N(e), with vertex $x_1 \in S_1$ next to $x_2 \in S_2$. Let C' be the cycle formed by any path from e to x_1 going through S_1 , together with any path from x_2 to a going through S_2 . Note that because of the way S_1 and S_2 were chosen and because C_1 and hare both in $P_1 \setminus S_1$, this cycle C' must encircle $b \in P_3$, and therefore encircle all of P_3 . This is a contradiction, as $P_3 \cap bd(T) \neq \emptyset$. We conclude S_1 and S_2 do not have any adjacent vertices.

In either case, we have found component S_1 of $P_1 \setminus e$ not containing \mathcal{C}_1 and component S_2 of

 $P_2 \setminus a$ such that S_1 and S_2 do not have any adjacent vertices. Further, we know $S_2 \cap bd(T) = \emptyset$ because $P_2 \cap bd(T) = \emptyset$. We do not apply Lemma 29, because we need to additionally ensure that whichever of d and f is in S_2 and adjacent to e is the last vertex of S_2 added to P_2 . We use Lemma 30 instead. Let x denote whichever of d or f is in S_2 . If S_2 includes vertices in addition to x, this lemma tells us there exists a sequence of moves through balanced or nearly balanced partitions after which (1) the partition is balanced, (2) all vertices in S_1 have been added to P_2 , or (3) all vertices of S_2 except x have been added to P_1 . In these moves only vertices in S_1 and $S_2 \setminus x$ have been reassigned and in outcomes (2) and (3) the resulting partition has $|P_1| = k_1 + 1$ and $|P_3| = k_3 - 1$.

If outcome (1) is achieved, we are done. If outcome (2) is achieved, then e now has a connected 1-neighborhood and 2-neighborhood: All of a, d, and f remain in P_2 , because one of d or f is not in S_2 and the other is x; exactly one of g and h, whichever was in S_1 , is now also in P_2 ; and the other of g and h remains in P_1 . No matter the district of e's sixth neighbor, e can be removed from P_1 and added to P_2 . This results in a having a connected 2-neighborhood, consisting of d, e, f, and possibly an additional vertex adjacent to d or f (the black vertex in Figure 24). Ensuring a has a connected 2-neighborhood at this point is exactly why we need Lemma 30 rather than Lemma 29 so that d, e, and f are all in P_2 . As no vertices in P_3 have been reassigned, a still has a connected 3-neighborhood, so we add a to P_3 to reach a balanced partition. If outcome (3) is achieved but outcome (2) is not achieved, it is now the case that the component of $P_2 \setminus a$ containing x only has a single vertex, x. This is the last case we must consider.

Suppose that $S_2 = \{x\}$. This means x has a connected 2-neighborhood, consisting only of a. We note $x \notin bd(T)$, because $x \in P_2$ and $P_2 \cap bd(T) = \emptyset$. Therefore x must have a connected 1-neighborhood or 3-neighborhood by Lemma 13. We can also find v_1 in the component of $P_1 \setminus e$ not containing C_1 (what remains of S_1) that can be removed and added to another district by Condition (V) of Lemma 15. If v_1 can be added to P_3 we do so and are done, so we assume that v_1 can be added to P_2 . Note that because of how S_1 , S_2 , and x were chosen, v_1 is not adjacent to x. If x has a connected 3-neighborhood, we add x to P_3 and add v_1 to P_2 to reach a balanced partition. If x has a connected 1-neighborhood, we add v_1 to P_2 and add x to P_1 . As x was the only vertex in its component of $P_2 \setminus a$, there is now only a single component in $P_2 \setminus a$, meaning a now has a connected 2-neighborhood. As no vertices in P_3 have been reassigned, a still has a connected 3-neighborhood as well, so we are done by Lemma 45. This concludes the case where |E| = 1.

Case: $e \notin C_{\leq i}$, $e \notin bd(T)$, |E| = 2: Recall E is the component of $N(a) \cap P_1$ containing e. We now consider the case where |E| = 2; see Figure 22d or Figure 25a. The approach will be similar to the case where |E| = 1, but rather than showing we can reach a balanced partition directly, we show we can reach a balanced partition or reach a configuration where |E| = 1, $|P_1| = k_1$, and $|P_2| = k_2 + 1$; later, we show how this can be transformed into a balanced partition or the previous case where |E| = 1, $|P_1| = k_1 + 1$, and $|P_2| = k_2$, which we have already resolved.

Let e and e' be the two vertices in E, with e adjacent to d and e' adjacent to f; see Figure 25a. Note e' has three consecutive neighbors that are not in bd(T), e, a, and f; the first because it's an assumption of this case, and the latter two because $P_2 \cap bd(T) = \emptyset$. It follows that $e' \notin bd(T)$. It remains possible that $e' \in C_i \subseteq C_{\leq i}$.

If e or e' can be added to P_2 without changing any vertices in $\mathcal{C}_{\leq i}$, we do so and have met our first objective, where now |E| = 1, $|P_1| = k_1$, and $|P_2| = k_2 + 1$. Therefore, we assume neither e nor e' can be removed from P_1 and added to P_2 . For e, this means e's 1-neighborhood or 2neighborhood is disconnected; for e', this means $e' \in \mathcal{C}_{\leq i}$ or e' has a disconnected 1-neighborhood or 2-neighborhood. Consider N(e); traversing it beginning with a then d, let h be the first vertex not in P_2 . Two examples of h are shown in Figure 25(b,c). Suppose, for the sake of contradiction,

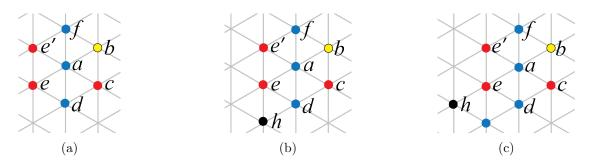


Figure 25: Images from the case where |E| = 2 in the proof of Lemma 46. (a) The labeling of N(a) we use when |E| = 2. (b,c) We let h be the first vertex of N(e) not in P_2 , when N(e) is traversed beginning at a followed by d, and two examples are shown here. We show $h \in P_1$, so when e has a disconnected 1-neighborhood these are the only two possibilities for h.

that $h \in P_3$. Consider the cycle formed by any path from b to h in P_3 together with the path from h to a in N(e) passing through d. This cycle contains only vertices in P_2 and P_3 . One of e and c is inside this cycle, and one of e and c is outside this cycle. As both e and c are in P_1 , this is a contradiction. Therefore $h \in P_3$ is not possible. Furthermore, $h \in P_2$ is not possible because of how h was chosen and $h \notin T$ is not possible because $e, e' \notin bd(T)$, so we conclude $h \in P_1$. Note because we are assuming e has a disconnected 1-neighborhood, h cannot be adjacent to or equal to e', so the only two possibilities for h are the two shown in Figure 25(b,c).

Suppose first e has a connected 1-neighborhood. Because $e \notin bd(T)$, it must be that all vertices in N(e) on the path from $h \in P_1$ to $e' \in P_1$ that does not pass through a are in P_1 . This means e has only neighbors in P_1 and P_2 , and e's 1-neighborhood and 2-neighborhood are both connected. We add e to P_2 , after which we have met our first objective, where now |E| = 1, $|P_1| = k_1$, and $|P_2| = k_2 + 1$.

Suppose instead e has a disconnected 1-neighborhood. This means $P_1 \setminus e$ has two components; it cannot have three because e already has two adjacent neighbors not in P_1 , a and d. One of the connected components of $P_1 \setminus e$ must contain e', and the other must contain h. Similar to the previous case above, we show how to find two components $S_1 \subseteq P_1 \setminus e$ and $S_2 \subseteq P_2 \setminus a$ that do not share any adjacent vertices, so that we will then be able to apply Lemma 29 to unwind them. (We do not need Lemma 30 as above because when |E| = 2 then |D| = 1 and |F| = 1, so the problem case addressed by that lemma cannot occur).

First, suppose c and C_1 are in the same connected component of $P_1 \setminus e$. We let S_1 be the component of $P_1 \setminus e$ not containing c and C_1 , and note this means $C_1 \in P_1 \setminus S_1$, one of the hypotheses of Lemma 29. Let C be the cycle formed by any path from c to e in P_1 together with a. Because $c \notin S_1$, this means $C \cap S_1 = \emptyset$. However, S_1 may be outside C or may be inside C. If S_1 is outside C, we let S_2 be the component of $P_2 \setminus a$ inside C, and if S_1 is inside C, we let S_2 be the component of $P_2 \setminus a$ inside C, and if S_1 is inside C, we let S_2 be the component of $P_2 \setminus a$ inside C, and if S_1 is inside C, we let S_2 be the component of $P_2 \setminus a$ inside C.

Alternately, suppose c and C_1 are in different components of $P_1 \setminus e$. Note this can only happen if $c \notin C_{\leq i}$. Let S_1 be the component of $P_1 \setminus e$ containing c but not C_1 . Let C be the cycle formed by any path from e to c in P_1 together with a; note that, except for a and e, all vertices of Care in S_1 . Note C cannot encircle $b \in P_3$ because then it would separate P_3 from bd(T) and we know $P_3 \cap bd(T) \neq \emptyset$. Therefore this cycle must instead encircle $d \in P_2$. Suppose for the sake of contradiction that C does not pass through the component of $P_1 \cap N(e)$ containing h, which means it must pass through the component of $N(e) \cap P_1$ containing e'. This means the component of $N(e) \cap P_1$ containing e' is in S_1 , and so the component of $N(e) \cap P_1$ containing h must be in the other component of $P_1 \setminus e$, which contains C_1 . However, as d is encircled by C then h must also be encircled by C. This implies the component of $P_1 \setminus e$ containing h is encircled by C, a contradiction as it contains boundary vertex C_1 . Therefore, we conclude C must pass through the component of $P_1 \cap N(e)$ containing h. This means S_1 must be the component of $P_1 \setminus e$ containing h while the component of $P_1 \setminus e$ containing C_1 contains e'.

We let S_2 be the component of $P_2 \setminus a$ containing f. We note S_1 and S_2 do not have any adjacent vertices within N(a) or N(e). Suppose, for the sake of contradiction, that S_1 and S_2 are adjacent outside of N(a) and N(e), with vertex $x_1 \in S_1$ next to $x_2 \in S_2$. Let C' be the cycle formed by any path from e to x_1 going through S_1 , together with any path from x_2 to a going through S_2 . Note because S_1 and S_2 contain h and f, respectively, C' must encircle e' or b. The first is impossible because e' is in the same component of $P_1 \setminus e$ as $C_1 \in bd(T)$, and the second is impossible because $b \in P_3$ and $P_3 \cap bd(T) \neq \emptyset$. We conclude that S_1 and S_2 do not have any adjacent vertices.

In either case, we have found component S_1 of $P_1 \setminus e$ not containing \mathcal{C}_1 and component S_2 of $P_2 \setminus a$ such that S_1 and S_2 do not have any adjacent vertices. We know $S_2 \cap bd(T) = \emptyset$ because $P_2 \cap bd(T) = \emptyset$. Before applying Lemma 29, we additionally show $S_1 \cap bd(T) = \emptyset$, which will be necessary to know the application of this lemma maintains the main condition defining our current Case B, that $P_2 \cap bd(T) = \emptyset$. Suppose, for the sake of contradiction, that $S_1 \cap bd(T) \neq \emptyset$, that is, that there exists $x \in S_1 \cap bd(T)$. Because e has a disconnected 1-neighborhood, both paths from e' to h in N(e) must contain a vertex not in S_1 . One contains a and d, and let $y \notin P_1$ be any vertex not in P_1 on the other path from e' to h in N(e). Consider the cycle formed by any path from \mathcal{C}_1 via e to x in P_1 , together with any path from x to \mathcal{C}_1 in G_Δ where all vertices except x and \mathcal{C}_1 are outside T. This cycle must separate y from both $a \in P_2$ and its neighbor $b \in P_3$. Whether $y \in P_2$ or $y \in P_3$, this implies a district is disconnected, a contradiction. We conclude that $S_1 \cap bd(T) = \emptyset$.

We now apply Lemma 29 to S_1 and S_2 , which tells us there exists a sequence of moves through balanced or nearly balanced partitions after which (1) the partition is balanced, (2) all vertices in S_1 have been added to P_2 , or (3) all vertices of S_2 have been added to P_1 . In these moves only vertices in S_1 and S_2 have been reassigned and in outcomes (2) and (3) the resulting partition has $|P_1| = k_1 + 1$ and $|P_3| = k_3 - 1$. If outcome (1) occurs, we are done.

If outcome (3) is achieved, all vertices in $N(a) \cap S_2$ have been added to P_1 . However, before concluding that a now has a connected 2-neighborhood, we must also consider whether vertices in $S_1 \cap N(a)$ may have been added to a's 2-neighborhood during this process. Because S_1 is always a component of $P_1 \setminus e$, it holds that $e \notin S_1$, so e has not been added to P_2 . The remaining vertices in $N(a) \cap P_1$ are e' and c. If $e' \in S_1$, then because S_1 and S_2 are not adjacent, it must be that $d \in S_2$. This means that $f \notin S_2$, so f remains in P_2 even after Lemma 29 is applied. Because e' is adjacent to f in N(a), even if e' is added to P_2 , this cannot disconnect a's 2-neighborhood. Alternately, if $c \in S_1$, then from the arguments above we also know $h \in S_1$, so $f \in S_2$. In particular this means $d \notin S_2$, so d remains in P_2 even after Lemma 29 is applied. Because c is adjacent to d in N(a), even if c is added to P_2 , this cannot disconnect a's 2-neighborhood. Alternately, if added to P_2 , this cannot disconnect a's 2-neighborhood. Because a originally had a connected 3-neighborhood and no vertices in P_3 have been reassigned, a still has a connected 3-neighborhood. This means a can be added to P_3 , reaching a balanced partition.

If outcome (2) is achieved but outcome (3) is not achieved, e now has a connected 1-neighborhood because one connected component of $P_1 \setminus e$ has been added in its entirety to P_2 . By Lemma 13, emust have a connected 2-neighborhood or 3-neighborhood. If e has a connected 3-neighborhood, we add e to P_3 and have reached a balanced partition. If e has a connected 2-neighborhood, we add e to P_2 . If e' was in S_1 , then e' has already been added to P_2 , meaning that a now has a connected 2-neighborhood (in this case $c \notin S_1$ so we do not have to consider the case where c has been also added to P_2). Because *a* also has a connected 3-neighborhood then *a* can be added to P_3 , producing a balanced partition. If e' was not in S_1 , then e' remains in P_1 , and we have met our first objective, where now |E| = 1 (*E* now only contains e'), $|P_1| = k_1$, and $|P_2| = k_2 + 1$. Additionally, as $S_1 \cap bd(T) = \emptyset$, no vertices in bd(T) have been added to P_2 , so $P_2 \cap bd(T) = \emptyset$ remains true. We now show what to do once our first objective has been met.

All that remains is to show that if we have added e or e' to P_2 , resulting in a configuration where |E| = 1, $|P_2| = k_2 + 1$, and $|P_1| = k_1$, that there exists a move transforming this into a balanced partition or an earlier case where |E| = 1, $|P_1| = k_1 + 1$, and $|P_2| = k_2$, a case which we have already resolved. As P_2 has greater than four vertices (because $k_2 \ge n \ge 5$), there must be at least one vertex of $P_2 \setminus a$ that is not in N(a). Let S_2 be non-empty component of $P_2 \setminus \{a \cup N(a)\}$; by Condition (I) of Lemma 15, S_2 contains a vertex v_2 that can be removed from P_2 and added to another district. If v_2 can be added to P_3 , we do so and have reached a balanced partition. Otherwise, v_2 can be added to P_1 . Doing so does not change N(a), so we are now in the case where |E| = 1, $|P_1| = k_1 + 1$, and $|P_2| = k_2$. This case was already resolved earlier in this proof, so we know there exists a sequence of moves resulting in a balanced partition, completing this proof. \Box

Corollary 47. Let P be a partition such that $C_{\langle i} \subseteq P_1$, $P_1 \cap C_{\langle i} \neq \emptyset$, $|P_1| = k_1 + 1$, and $|P_3| = k_3 - 1$. Suppose $P_2 \cap bd(T) = \emptyset$. There exists a sequence of moves resulting in a balanced partition that does not reassign any vertices in $P_1 \cap C_{\langle i}$.

Proof. Because $P_2 \cap bd(T) = \emptyset$, by Lemma 36 we know that P_2 must be adjacent to both P_1 and P_3 . By Lemma 38, there exists a tricolor triangle whose three vertices are in three different districts. Let $a \in P_2$, $b \in P_3$, and $c \in P_1$ be three such vertices incident on a common triangular face. Because $P_2 \cap bd(T) = \emptyset$, $a \notin bd(T)$. If a's 2-neighborhood and 3-neighborhood are both connected, then Lemma 45 completes the proof. If a's 3-neighborhood is not connected, Lemma 26 completes the proof. If a's 3-neighborhood is connected but a's 2-neighborhood is disconnected, Lemma 46 completes the proof.

This concludes Case B, where $P_2 \cap bd(T) = \emptyset$. We proceed to our remaining two cases.

4.5 Case C: $P_3 \cap bd(T) = \emptyset$

In this case, we must be much more careful. Because $P_2 \cap bd(T) \neq \emptyset$, it's not always true that for a cut vertex a, any connected component of $P_2 \setminus a$ is shrinkable, but we will show how we can always find such a component.

However, we begin with an easier subcase: when there is a tricolor triangle whose vertex in P_2 is in bd(T). Recall that if $P_3 \cap bd(T) = \emptyset$, then there must exist a tricolor triangle, as we assume in this lemma. Note this lemma focuses on the case where a's 2-neighborhood is not connected because Lemma 45 applies when a's 2-neighborhood is connected.

Lemma 48. Let P be a partition such that $C_{\langle i} \subseteq P_1$, $P_1 \cap C_{\geq i} \neq \emptyset$, $|P_1| = k_1 + 1$, and $|P_3| = k_3 - 1$. Suppose there exists vertices $a \in P_2$, $b \in P_3$, and $c \in P_1$ that are incident on a common triangular face of T, where $a \in bd(T)$ and $b \notin bd(T)$. If a's 2-neighborhood is not connected, there exists a sequence of moves resulting in a balanced partition that does not reassign any vertices in $P_1 \cap C_{\leq i}$.

Proof. Let $a \in bd(T)$, and let $a \in P_2$, $b \in P_3$, and $c \in P_1$ be incident on a common triangular face F. If a's 2-neighborhood is disconnected, it must be that a's two neighbors in bd(T) are in P_2 , while its two interior neighbors are b and c. Let d be a's neighbor in bd(T) that is adjacent to c, and let e be a's neighbor in bd(T) that is adjacent to b; see Figure 26(a).



Figure 26: Figures from the proof of Lemma 48, where tricolor triangle abc has $a \in bd(T)$ and a's 2-neighborhood is disconnected. (a) The labeling of the vertices in a' neighborhood that we use and the district assignment of these vertices resulting from our assumptions. (b) The labeling of c's neighborhood that we use and the district assignment of these vertices resulting from our assumptions.

First, note that c's 3-neighborhood must be connected: if it is not, by Lemma 28 we are done. Note also that $c \in \mathcal{C}_{>i}$: If a is along the top or bottom of T, then $a \in P_2$ or $d \in P_2$ is left of c, while if a is in T's right boundary, then $c \in \mathcal{C}_{n-1}$ which, because $i \leq n-2$ by Lemma 41, means $c \in \mathcal{C}_{>i}$. If c's 1-neighborhood is connected, we remove c from P_1 and add it to P_3 , completing the lemma.

If c's 1-neighborhood is disconnected, it must be that c and b's common neighbor $f \in P_1$; c and f's common neighbor $g \in P_2$ (g cannot be in P_3 because c already has neighbor $B \in P_3$ and c's 3-neighborhood is connected); and c and g's common neighbor $h \in P_1$; see Figure 26(b). Consider any shortest path Q from g to a in P_2 ; together with vertex c, this forms a cycle C. We let S_1 be the component of $P_1 \setminus c$ inside this cycle, and note S_1 cannot contain \mathcal{C}_1 because $\mathcal{C}_1 \in bd(T)$. We let S_2 be the component of $P_2 \setminus \{a\}$ not containing any vertices of Q, which must exist because a is a cut vertex of P_2 and, because Q is a shortest path, will only contain vertices in one component of $P_2 \setminus a$. We also note that $(P_2 \setminus S_2) \cap bd(T) \neq \emptyset$ because it contains exactly one of d or e, and S_1 and S_2 have no adjacent vertices because they are separated by cycle C. This means we can apply Lemma 29, meaning there exists a sequence of moves through balanced or nearly balanced partitions after which either (1) the partition is balanced, (2) all vertices in S_1 have been added to S_2 , or (3) all vertices of S_2 have been added to S_3 . In these moves only vertices in S_1 and S_2 have been reassigned, and in outcomes (2) and (3) the resulting partition has $|P_1| = k_1 + 1$ and $|P_3| = k_3 - 1$. If outcome (1) occurs we are done. If outcome (2) occurs, now c's 1-neighborhood is connected, so c can be added to P_3 . If outcome (3) occurs, now a's 2-neighborhood and 3-neighborhood are both connected, and we are done by Lemma 45. In all three cases, we have reached a balanced partition without reassigning any vertices in $P_1 \cap \mathcal{C}_{\leq i}$.

When we do not have a tricolor triangle whose vertex in P_2 is in bd(T), it is much harder to find a component of S_2 that is shrinkable. However, it is still possible to do so, using Lemma 38, which states when $P_3 \cap bd(T) = \emptyset$ there must be two tricolor triangles with opposite chiralities. This is what we do next.

Lemma 49. Let P be a partition such that $C_{\langle i} \subseteq P_1$ and $P_3 \cap bd(T) = \emptyset$. Let $a' \in P_2$ be in one tricolor triangle and let $a'' \in P_2$ be in the other tricolor triangle (note a' = a'' is possible). Suppose a' and a'' are both cut vertices of P_2 , neither is in bd(T), and each has a connected 3-neighborhood. Then there exists a tricolor triangle with vertices $a \in P_2$, $b \in P_3$, and $c \in P_1$ where, if d is the first vertex in $N(a) \cap P_2$ on the longer path from c to b in N(a), the component S_2 of $P_2 \setminus a$ containing d has $S_2 \cap bd(T) = \emptyset$. Furthermore, a must have another neighbor $e \in P_1$ in a different connected component of $N(a) \cap P_1$ than c, and the cycle consisting of any path from c to e in P_1 together with

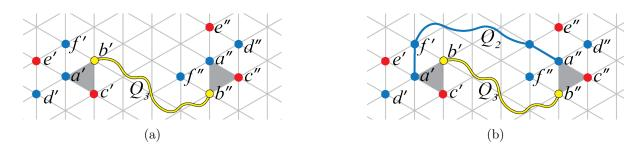


Figure 27: Figures from the proof of Lemma 49, where there exist two tricolor triangles (shaded) of different chiralities. (a) An example of what the partition in the proof of Lemma 49 might look like, though this is not the only possibility as N(a') and N(a''), which must have these five labeled vertices in the order given, may not have these five vertices in these exact locations. Yellow path Q_3 represents any path in P_3 from $b' \in P_3$ to $b'' \in P_3$. (b) Any path Q_2 from a' to a'' in P_2 must use the component of $N(a') \cap P_2$ containing f' and must use the component of $N(a'') \cap P_2$ containing f', otherwise P_1 will be disconnected, a contradiction.

a encircles S_2 .

Proof. By Lemma 38, there exists two tricolor triangles in this partition with opposite chiralities. Let $a' \in P_2$, $b' \in P_3$, and $c' \in P_1$ be the vertices of the tricolor triangle for which these vertices are oriented clockwise, and let $a'' \in P_2$, $b'' \in P_3$, and $c'' \in P_1$ be the vertices of the tricolor triangle for which these vertices are oriented counterclockwise. Because $P_3 \cap bd(T) = \emptyset$, we also know from Lemma 34 that $P_2 \cap bd(T) \neq \emptyset$.

First, we consider the case where $a' \neq a''$, though one or both of b' = b'' or c' = c'' may be true. Because a' is a cut vertex of P_2 and not in bd(T), in N(a') there must exist vertices d' and f' in separate components of $P_2 \cap N(a')$; we label d' and f' such that the longer (clockwise) path from c' to b' in N(a') encounters d' before f'. One path from d' to f' in N(a') contains b' and c', and the other path from d' to f' in N(a') must contain some $e' \notin P_2$; e' cannot be in P_3 because we assume a' has a connected 3-neighborhood, so we must have $e' \in P_1$. Because c' is clockwise from b' in N(a') (by our original assumption), this means N(a') must include in clockwise order (but not necessarily consecutively): b', c', d', e', f'. See Figure 27a for an example. Similarly, because a''is also a cut vertex of P_2 , it must have neighbors d'' and f'' in separate components of $P_2 \cap N(a)$, labeled so that the longer (counterclockwise) path from c'' to b'' in N(a'') encounters d'' before f''. As above for a', N(a'') must include in counterclockwise order (but not necessarily consecutively): $b'', c'', d'' \in P_2, e'' \in P_1, f'' \in P_2$. Both N(a') and N(a'') contain one additional vertex we have not assigned a label to. An example is shown in Figure 27(a), though note this is not the only possibility for what N(a') and N(a'') can look like, especially as b' = b'' or c' = c'' is possible. It is also possible a' and a'' are adjacent, meaning some vertices have been given two names, one based on its position relative to a' and one based on its position relative to a''. Regardless, we will show one of d' or d'' satisfies the conclusions of the lemma.

Let Q_3 be any path from b' to b'' in P_3 ; if b' = b'', then Q_3 is the length 0 path $\{b'\}$. Consider the shortest path Q_2 from a' to a'' in P_2 . This path can use a vertex in the component of $N(a') \cap P_2$ containing d', or a vertex in the component of $N(a') \cap P_2$ containing f', but not both or it would not be a shortest path. Suppose, for the sake of contradiction, that this path uses a vertex in the component of $P_2 \cap N(a')$ containing d'. Consider the cycle C formed by Q_2 and Q_3 together with the edge a'b' and the edge a''b''. Note all vertices in C are in P_2 or P_3 . Because of the ordering of the vertices in N(a'), exactly one of c' or e' will be inside this cycle and the other will be outside it. This contradicts that P_1 is connected. Therefore the shortest path from a' to a'' in P_2 must

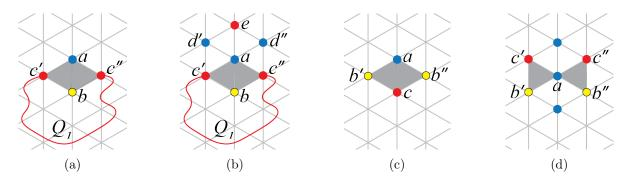


Figure 28: The three cases from the proof of Lemma 49 that occur when a' = a''; this single vertex is simply labeled as a. (a,b) b' = b'' and $c' \neq c''$; (c) $b' \neq b''$ and c' = c''; (d) $b' \neq b''$ and $c' \neq c''$. The first case can be shown to satisfy the conclusions of the lemma by letting S_2 be either the component of $P_2 \setminus a$ containing d' or the component of $P_2 \setminus a$ containing d'', while the second and third cases can be shown to be impossible.

begin with a vertex in the component of $P_2 \cap N(a')$ containing f'. Following the same reasoning, its penultimate vertex must be in the component of $P_2 \cap N(a'')$ containing f''. See Figure 27b for an example.

Let S'_2 be the component of $P_2 \setminus a'$ containing d', and let S''_2 be the component of $P_2 \setminus a''$ containing d''. Both of these components are disjoint from Q_2 . Suppose for the sake of contradiction that both S'_2 and S''_2 contain vertices of bd(T). Consider a cycle formed by: Path Q_2 from a' to a''; any path in S''_2 from a'' to a vertex of $S''_2 \cap bd(T)$; any path outside of T from that vertex of $S''_2 \cap bd(T)$ to any vertex of $S'_2 \cap bd(T)$; and any path from that vertex of $S'_2 \cap bd(T)$ to a'. Just as above, this cycle contains one of c' or e' inside it and the other outside it, but itself contains no vertices of P_1 , contradicting that P_1 is simply connected. Therefore at least one of S'_2 or S''_2 contains no vertices of bd(T). If $S'_2 \cap bd(T) = \emptyset$, we choose $S_2 = S'_2$, a = a', b = b', etc.; Otherwise, we choose $S_2 = S''_2$, a = a'', b = b'', etc. In either case, the first conclusion of the lemma is satisfied: $S_2 \cap bd(T) = \emptyset$. To see the second conclusion of the lemma follows, consider the cycle C formed by any path from c to e in P_1 together with a. Suppose, for the sake of contradiction, this cycle did not encircle S_2 . This means it must encircle the other component of $P_2 \setminus a$, containing f. However, this means the component of $P_2 \setminus a$ containing f does not have any vertices in bd(T). As we already know $S_2 \cap bd(T) = \emptyset$ because of how S_2 was chosen, this implies $P_2 \cap bd(T) = \emptyset$, a contradiction. We conclude C must encircle S_2 , as claimed.

Finally, we consider when a' = a''. For simplicity, we refer to this vertex as a. There are three cases: b' = b'' and $c' \neq c''$; $b' \neq b''$ and c' = c''; and $b' \neq b''$ $c' \neq c''$. Because the two tricolor triangles are distinct by Lemma 38, we do not need to consider the case a' = a'', b' = b'', c' = c''. When b' = b'' we will refer to this vertex as b, and when c' = c'' we will refer to this vertex as c.

First, suppose b' = b'' = b, and $c' \neq c''$; see Figure 28(a). Note that any cycle formed by a path from c' to c'' in P_1 must encircle b, as we know $P_3 \cap bd(T) = \emptyset$ and $P_2 \cap bd(T) \neq \emptyset$. We know by assumption that a has a disconnected 2-neighborhood. Since three of a's neighbors are, in rotational order, c', b, c'', it must be that a's common neighbor with c', which we'll call d', and a's common neighbor with c'', which we'll call d'', are both in P_2 , while the last remaining neighbor of a is not in P_2 . This neighbor cannot be in P_3 because P_3 is enclosed by the cycle described above, so it must be that this final neighbor $e \in P_1$; see Figure 28(b). We know that a is a cut vertex of P_2 , so label the two components of $P_2 \setminus a$ as S'_2 (containing d') and S''_2 (containing d''). Both S'_2 and S''_2 cannot contain a vertex of bd(T): if both did, we could easily find a cycle consisting of a path in P_2 and vertices outside T encircling exactly one of e or c', contradicting the connectivity of P_1 . We therefore pick whichever of S'_2 or S''_2 doesn't contain a vertex of bd(T), and this component together with either c' and d' or c'' and d'', as appropriate, satisfies the first conclusion of the lemma. The second conclusion of the lemma follows from the fact that the cycle C formed by the shortest path from c to e in P_1 together with a must encircle S_2 (note this cycle may or may not also include the other of c' or c'' that was not chosen as c). If it didn't encircle S_2 , then S_2 would necessarily include boundary vertices or P_1 would not be simply connected, neither of which is possible. This concludes the proof of the lemma when a' = a'', b' = b'', and $c' \neq c''$.

Next, suppose $b' \neq b''$ and c' = c'' = c; we show that this case is in fact impossible under the hypotheses of the lemma. See Figure 28(c). Any path from b' to b'' in P_3 will necessarily separate either P_1 or P_2 from bd(T), which we know is impossible because both must intersect bd(T).

Finally, suppose $b' \neq b''$ and $c \neq c''$. Because *a* must have at least two non-adjacent neighbors in P_2 as it is a cut vertex of P_2 , and its neighbors b' and c' are adjacent and its neighbors b'' and c''are adjacent, *a* must have one neighbor in P_2 between b' and b'', and one neighbor in P_2 between c' and c''; see Figure 28(d). Note this means *a* must have a disconnected 3-neighborhood as b' and b'' are in different connected components of $N(a) \cap P_3$. This is a contradiction to the hypotheses of the lemma, so this case cannot occur.

In all cases that are possible under the hypotheses of our lemma, we have shown how to find a tricolor triangle a, b, c and a component S_2 of $P_2 \setminus a$ satisfying the conclusions of the lemma.

Now that we know how to find a shrinkable component of $P_2 \setminus a$, we can use this to eventually reach a balanced partition. The following is the main result of this case, and incorporates all of of earlier results.

Lemma 50. Let P be a partition such that $C_{\langle i} \subseteq P_1$, $P_1 \cap C_{\langle i} \neq \emptyset$, $|P_1| = k_1 + 1$, and $|P_3| = k_3 - 1$. Suppose $P_3 \cap bd(T) = \emptyset$. Then there exists a sequence of moves resulting in a balanced partition that does not reassign any vertices in $P_1 \cap C_{\langle i \rangle}$.

Proof. By Lemma 38, there exist exactly two triangular faces F' and F'' in T whose three vertices are in three different districts. Exactly one of these triangles has its vertices in $c' \in P_1$, $a' \in P_2$, and $b' \in P_3$ in clockwise order and the other must have its vertices $c'' \in P_1$, $a'' \in P_2$, and $b'' \in P_3$ in counterclockwise order. Additionally, $P_2 \cap bd(T) \neq \emptyset$.

First, note that $b', b'' \notin bd(T)$ because $P_3 \cap bd(T) = \emptyset$. If a' or a'' has a connected 2-neighborhood and a connected 3-neighborhood, we are done by Lemma 45. If a' or a'' has a disconnected 3neighborhood, we are done by Lemma 26. Therefore, we conclude that a' and a'' must both have a connected 3-neighborhood and a disconnected 2-neighborhood. This means a' and a'' are both cut vertices in P_2 . If $a' \in bd(T)$ or $a'' \in bd(T)$, we are done by Lemma 48, so we assume $a, a' \notin bd(T)$.

We can now apply Lemma 49, and see there exists a tricolor triangle with vertices $a \in P_1$ (where a = a' or a = a''), $b \in P_2$, and $c \in P_3$ where, if d is the first vertex in $N(a) \cap P_2$ on the longer path from c to b in N(a), the component S_2 of $P_2 \setminus a$ containing d has $S_2 \cap bd(T) = \emptyset$. Furthermore, a must have another neighbor $e \in P_1$, and the cycle consisting of any path from c to e in P_1 together with a encircles S_2 . Finally, because a must have a disconnected 2-neighborhood, a must have another neighbor f in a different component of $P_2 \cap N(a)$ than d; because b and c are adjacent in N(a), just as in the proof of Lemma 49 it must be that f is on the path from e to b that doesn't include c and d. This means N(a) must include in rotational order (clockwise or counterclockwise, as appropriate) but not necessarily consecutively: b, c, d, e, f. Also N(a) contains one additional vertex we have not assigned a label to.

If the component of $N(a) \cap P_2$ containing d is of size 2, we will need to distinguish between the vertex d, which as we've defined it is adjacent to c, and the other vertex in this component, which

we call d' and is adjacent to e. If the component of $N(a) \cap P_2$ containing d is of size 1, we simply let d' = d.

Our remaining argument will focus on the vertices c and e and show there exists a sequence of moves, not reassigning any vertices in $P_1 \cap C_{\leq i}$, that results in (1) a balanced partition or (2) e being added to P_2 such that $|P_2| = k_2 + 1$, $|P_3| = k_3 - 1$, and d' remains in P_2 . First we will explain why such a sequence of moves must exist, and then we will explain why a sequence of moves resulting in (2) where e is added to P_2 is sufficient to prove the lemma.

We begin with the following two claims, which apply in the cases where c or e is a cut vertex of P_1 ; our later explanations include the (much easier) cases when c or e is not a cut vertex of P_1 . *Claim* 51. If c is a cut-vertex of P_1 , c has a connected 3-neighborhood, and one component S_1 of $P_1 \setminus c$ contains neither e nor C_1 , then there exists a sequence of moves, not reassigning any vertices of $P_1 \cap C_{\leq i}$, resulting in a balanced partition.

Proof of Claim 51: Let C be the cycle formed by any path from e to c in P_1 together with a; we already know C encircles S_2 . We will do two cases, based on whether S_1 , the component of $P_1 \setminus c$ containing neither e nor C_1 , is inside C or outside C.

If S_1 is outside of cycle C, we know S_1 and S_2 are not adjacent because they are separated by cycle C, so we apply Lemma 29, the Unwinding Lemma. This means there exists a sequence of moves through balanced or nearly balanced partitions after which (1) the partition is balanced, (2) all vertices of S_1 have been added to P_2 , or (3) all vertices of S_2 have been added to P_1 . Only vertices of S_1 and S_2 have been reassigned, and in outcomes (2) and (3) the resulting partition has $|P_1| = k_1 + 1$ and $|P_3| = k_3 - 1$. If we reach outcome (1) we are done. If we reach outcome (2), then c's 1-neighborhood is now connected, and because we also know that c's 3-neighborhood is connected, c can be added to P_3 producing a balanced partition. If we reach outcome (3), then a's 2-neighborhood is now connected, and we are done by Lemma 45.

If S_1 is inside cycle C, we will instead apply Lemma 32, the Cycle Recombination Lemma, with x = a, and y = c. See Figure 29a for an example that is not meant to be exhaustive of all possibilities. Because of the ordering of vertices in N(a), in which $d \in S_2$ is between c and e but bis not, vertex $b \in P_3$ is outside of C so it follows that all of P_3 is outside of C. By Lemma 32, there exists a recombination step for P_1 and P_2 after which $N_C(c) \cap P_1$ is connected. This means that along the path in N(c) and inside C from a to c's other neighbor in C, which we will call g, there is a sequence of vertices in P_2 followed by a sequence of vertices in P_1 . We know that $N(c) \cap P_1$ previously had two connected components (it could not have three because c has two adjacent neighbors, a and b, that are not in P_1), one containing vertices of S_1 and the other containing g. This rearrangement has made it so that all of e's neighbors in P_1 are now in the same connected component of $P_1 \cap N(c)$ as g. Therefore c now has a connected 1-neighborhood, and because we already knew it had a connected 3-neighborhood, we add c to P_3 , producing a balanced partition. This completes the proof of Claim 51.

Claim 52. If e is a cut-vertex of P_1 and one component S_1 of $P_1 \setminus e$ contains neither c nor C_1 , then there exists a sequence of moves, not reassigning any vertices of $P_1 \cap C_{\leq i}$, resulting in a balanced partition or in e being added to P_2 such that $|P_2| = k_2 + 1$, $|P_3| = k_3 - 1$, and d' remains in P_2 .

Proof of Claim 52: Let C be the cycle formed by any path from e to c in P_1 together with a; we already know C encircles S_2 and $d' \in S_2$ because it is equal to or adjacent to $d \in S_2$. As above, we do two cases, based on whether S_1 , the component of $P_1 \setminus e$ containing neither c nor C_1 , is inside C or outside C.

If S_1 is outside C, we wish to apply Lemma 29, the Unwinding Lemma, to S_1 and S_2 with cut vertices e and a, respectively. However, this lemma is not quite enough, because it cannot guarantee (in the case where S_1 is added to P_2) that $d' \in S_2$ is not removed from P_2 , a condition

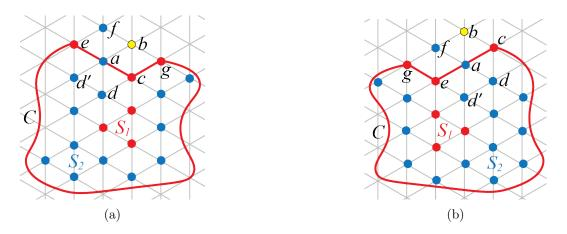


Figure 29: (a) An example of a situation from the proof of Claim 51 where we apply the Cycle Recombination Lemma (Lemma 32). Cycle C (red) encircles both a component S_2 of $P_2 \setminus a$ (blue vertices inside C) and a component S_1 of $P_1 \setminus c$ (the three red vertices inside C). Applying the Cycle Recombination Lemma with a = x and c = y will rearrange all vertices inside C such that afterwards c has a connected 1-neighborhood. (b) An example of a situation from the proof of Claim 52 where we apply a corollary of the Cycle Recombination Lemma (Lemma 33). Cycle C(red) encircles both a component S_2 of $P_2 \setminus a$ (blue vertices inside C) and a component S_1 of $P_1 \setminus e$ (the three red vertices inside C). Applying this corollary with a = x, e = y, and d' = zwill rearrange all vertices inside C such that afterwards e has a connected 1-neighborhood and d'remains in P_2 .

we will critically need later on. If S_2 contains at least one vertex in addition to d' (the case where S_2 contains only a single vertex is handled below), we instead use the closely related Lemma 30, with x = d'. There exists a sequence of moves through balanced or nearly balanced partitions after which either (1) the partition is balanced, (2) all vertices of S_1 have been added to S_2 , or (3) all vertices of S_2 except d' have been added to S_1 . In these moves only vertices in S_1 and $S_2 \setminus d'$ have been reassigned. In the second two outcomes, the resulting partition has $|P_1| = k_1 + 1$ and $|P_3| = k_3 - 1$. If outcome (1) occurs, we are done. More work is required if outcome (2) or outcome (3) occurs.

If outcome (2) occurs, then because $P_1 \setminus e$ has only two components and one of them was S_1 , e now has a connected 1-neighborhood. First, suppose $e \notin bd(T)$; in this case, by Lemma 13, ecan be added to P_2 or P_3 . In the latter case we immediately reach a balanced partition, and in the former case we reach a partition where $|P_2| = k_2 + 1$, $|P_3| = k_3 - 1$, and (because of our use of Lemma 30) d' remains in P_2 . Next, suppose $e \in bd(T)$. Before applying Lemma 30, e necessarily had two adjacent neighbors in P_2 – one of e and a's common neighbors must be in P_2 , and $a \in P_2$ as well – and a disconnected 1-neighborhood. It follows that e's two neighbors in bd(T) were in P_1 while e's two neighbors not in bd(T) were in P_2 . Exactly one of e's neighbors in bd(T) was in S_1 , so after applying Lemma 30, e now has three neighbors in P_2 and one neighbor in P_1 , with the neighbor in P_1 necessarily in bd(T). This implies that e has a connected 1-neighborhood and a connected 2-neighborhood, meaning e can be added to P_2 , resulting in a partition with the desired district sizes and (because of our use of Lemma 30) d' remains in P_2 .

If outcome (3) occurs but outcome (2) does not occur, it is now the case that the component of $P_2 \setminus a$ containing d' has only a single vertex, d'. This means d' has a connected 2-neighborhood, consisting only of a. We note $d' \notin bd(T)$ because $d' \in S_2$ and $S_2 \cap bd(T) = \emptyset$. Therefore d' must have a connected 1-neighborhood or a connected 3-neighborhood by Lemma 13. We can also find v_1 in the component of $P-1 \setminus e$ not containing C_1 (what remains of S_1) that can be removed and added to another district by Condition (V) of Lemma 15. If v_1 can be added to P_3 we are done so we assume that v_1 can be added to P_2 . If d' has a connected 3-neighborhood, we add v_1 to P_2 and add d' to P_3 , reaching a balanced partition. If d' has a connected 1-neighborhood, we add v_1 to P_2 and add d' to P_1 . As d' was the only vertex in its component of $P_2 \setminus a$, there is now only a single component of $P_2 \setminus a$, meaning a now has a connected 2-neighborhood. We already know a's 3-neighborhood is connected and no vertices in P_3 have been reassigned, so we are done by Lemma 45.

If instead S_1 is inside C, we will apply Lemma 33, a corollary of the Cycle Recombination Lemma (Lemma 32) with x = a and y = e. This corollary allows for the additional conclusion that one particular neighbor of a in S_2 remains in P_2 even after this recombination; we use this to ensure that d' remains in P_2 after the recombination. See Figure 29b for an example that is not meant to be exhaustive. First, we check the remaining hypothesis of Lemma 33. Because of the ordering of vertices in N(a), in which $d \in S_2$ is between c and e but b is not, vertex $b \in P_3$ is outside of C so it follows that all of P_3 is outside of C. We now apply this lemma with x = a, y = e, and z = d'. We conclude there exists a recombination step for P_1 and P_2 which only changes the district assignment of vertices enclosed by C and leaves $|P_1|$ and $|P_2|$ unchanged, after which e's 1-neighborhood of vertices enclosed by or in C is connected and d' remains in P_2 . This means within N(e) inside Cfrom a to e's other neighbor g in C, there is a sequence of vertices in P_2 followed by a sequence of vertices in P_1 , with no interleaving. $N(e) \cap P_1$ previously had two connected components: one containing a vertex (or vertices) of S_1 and one containing e's other neighbor in C that is not a; this rearrangement has made it so that all of e's neighbors in P_1 are now in the same connected component of $P_1 \cap N(e)$ as e's other neighbor in C, meaning e's 1-neighborhood is connected.

We note in this case it is impossible to have $e \in bd(T)$ as e must have at least five neighbors: two neighbors in C; at least two neighbors inside C, necessary for satisfying the hypotheses of Lemma 33; and e's other common neighbor with a, which must be in T because $a \notin bd(T)$. By Lemma 13, because $e \notin bd(T)$ and e has a connected 1-neighborhood, e must have a connected 2neighborhood or 3-neighborhood. In the latter case, we add e to P_3 and reach a balanced partition. In the former case, we add e to P_2 , producing a partition with the desired district sizes. This completes the proof of Claim 52.

We will now show that in all cases, we either reach a balanced partition; add e to P_2 reaching a partition where $|P_2| = k_2 + 1$, $|P_3| = k_3 - 1$, and $d' \in P_2$; or satisfy the hypotheses of Claim 51 or Claim 52, either of which then implies one of the first two conclusions is reached. We do cases based on whether e is in $\mathcal{C}_{\leq i}$.

<u>Case:</u> $e \in C_{\leq i}$. Note it is impossible to have both $e \in C_{\leq i}$ and $c \in C_{\leq i}$, as e and c have a common neighbor a but are not adjacent, and some of the vertices between them in N(a) are not in P_1 and so can't be in $C_{<i}$. Therefore in this case it must hold that $c \notin C_{\leq i}$. If c has a connected 1-neighborhood and a connected 3-neighborhood, we add c to P_3 and are done. If c's 3-neighborhood is disconnected, as $P_3 \cap bd(T) = \emptyset$ implies $P_2 \cap bd(T) \neq \emptyset$, we are done by Lemma 28. Therefore we assume c's 3-neighborhood is connected and c's 1-neighborhood is disconnected. Because c is a cut vertex of P_1 and $e \in C_{\leq i}$, e and C_1 must be in the same component of $P_1 \setminus c$. The other component S_1 of $P_1 \setminus c$ satisfies the hypotheses of Claim 51, so there exists a sequence of moves resulting in a balanced partition.

<u>Case:</u> $e \notin C_{\leq i}$. If e can be immediately added to P_2 we do so and have reached one of our goal states (because d' has not been reassigned, it remains in P_2). Therefore we suppose this is not the case, meaning e's 1-neighborhood is disconnected or e's 2-neighborhood is disconnected.

First, we suppose e's 1-neighborhood is connected, which means its 2-neighborhood must be

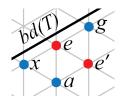


Figure 30: A case from Lemma 50, where $e \in bd(T)$, e has a connected 1-neighborhood, and e has a disconnected 2-neighborhood. When these conditions are met, this is what the partition in N(e)must look like; this leads to a contradiction, as any path from x to g in P_2 separates P_1 from all corner vertices including $C_1 \in P_1$.

disconnected. We do cases for $e \in bd(T)$ and $e \notin bd(T)$. Suppose $e \in bd(T)$, meaning e only has four neighbors in T. We know e is adjacent to a, and at least one of e and a's common neighbors must be d' or f, so e and a have a common neighbor in P_2 . Because e's 2-neighborhood is disconnected and $a \notin bd(T)$, there is only one possibility for what N(e) looks like (see Figure 30): e and a's common neighbor in P_2 , which we call x because it might be d' or might be f, is in bd(T); next to x in $N(e) \cap T$ is a; e and a's other common neighbor, which we will call e', is in P_1 ; and e's other neighbor in bd(T), which we call g, is in P_2 . In this case, consider the cycle formed by any path in P_2 between x and g, together with e's two neighbors outside of T. This cycle entirely encircles P_1 . In the interior of this cycle, P_1 's only vertex in bd(T) is e, a contradiction as $e \notin C_{\leq i}$ and we know $C_1 \in P_1 \cap bd(T)$ as well. As we have found a contradiction, it cannot be the case that both e's 1-neighborhood is connected and $e \in bd(T)$.

Suppose e's 1-neighborhood is connected and $e \notin bd(T)$. By Lemma 13, e must have a connected 2-neighborhood or 3-neighborhood. It cannot have a connected 2-neighborhood because we have assumed e cannot be added to P_2 , so e must have a connected 3-neighborhood. We add e to P_3 and have reached a balanced partition.

We now suppose for the remainder of this proof that e's 1-neighborhood is disconnected, that is, e is a cut vertex of P_1 . If $c \in \mathcal{C}_{\leq i}$, c and \mathcal{C}_1 must be in the same component of $P_1 \setminus e$. The other component S_1 of $P_1 \setminus e$ satisfies the hypotheses of Claim 52, so there exists a sequence of moves resulting in a balanced partition or in e being added to P_2 while d' remains in P_2 . If $c \notin C_{\leq i}$, more work is needed. If adding c to P_3 is valid, we do so and are done. If c's 3-neighborhood is disconnected, as $P_3 \cap bd(T) = \emptyset$ implies $P_2 \cap bd(T) \neq \emptyset$, we are done by Lemma 28. Therefore we assume c's 3-neighborhood is connected and c's 1-neighborhood is disconnected, that is, c and eare both cut vertices of P_1 and $P_1 \setminus c$ and $P_1 \setminus e$ each has at least two components. Additionally, neither can have three components: for this to be true every other neighbor would need to be in P_1 . However, as already mentioned above, e has two adjacent neighbors in P_2 , a and one of d' or f, so $P_1 \setminus e$ must have exactly two components. Similarly, c has two adjacent neighbors a and b that are not in P_1 , so $P_1 \setminus c$ must have exactly two components. Look at any shortest path Q from c to e in P_1 , which together with a forms a cycle C. Let S_1^c be the component of $P_1 \setminus c$ not containing e, and let S_1^e be the component of $P_1 \setminus e$ not containing c. These components are disjoint, so at least one of them must not contain \mathcal{C}_1 . Let S_1 be whichever of S_1^c and S_1^e doesn't contain \mathcal{C}_1 , and let y denote whichever of c and e is the cut vertex separating this component from the remainder of P_1 . If y = c, we apply Claim 51 and are done; if y = e, we apply Claim 52 and are done.

We have shown there always exists a sequence of moves that does not reassign any vertices in $P_1 \cap \mathcal{C}_{\leq i}$ and results in either (1) a balanced partition or (2) e being added to P_2 such that $|P_2| = k_2 + 1$, $|P_3| = k_3 - 1$, and $d' \in P_2$. If (1) occurs the conclusion of this lemma is satisfied, so we now show why this is the case for (2) as well. In outcome (2), the net result is that the size of the component of $P_1 \cap N(a)$ containing e has decreased by one as follows. If that component was originally size 1, its neighbors in N(a) were d' and some vertex f' in the same component of $P_2 \cap N(a)$ as f (possibly f' = f). Vertex f' remains in P_2 because it is not in S_2 and no moves described here changed $P_2 \setminus \{S_2 \cup a\}$, while d' remains in P_2 because we proved it does. Therefore, once e has been added to P_2 , it connects the component of N(a) containing d with the component of N(a) containing f, resulting in a having a connected 2-neighborhood.² We know a has a connected 3-neighborhood because no moves we described changed P_3 , so we add a to P_3 and reach a balanced partition.

If instead the component of $N(a) \cap P_1$ containing e was originally size 2, we have decreased the size of that component by adding e to P_2 while ensuring d' and f' = f remain in P_2 , just as above. If this component's size has decreased by two (perhaps because the other vertex in the component of $N(a) \cap P_1$ containing e was in S_1 and so has already been added to P_2), we are in the same case as the previous paragraph: a now has a connected 2-neighborhood so can be added to P_3 , proving the lemma. If the size of the component of $N(a) \cap P_1$ containing e has only decreased by one, it now contains a single vertex which we call \overline{e} . We show how we can find a vertex v that can be removed from P_2 , resulting in either a balanced partition or other progress toward reaching one.

Let d be the vertex in N(a) adjacent to \overline{e} and in the same connected component of $N(a) \cap P_2$ as d (possibly $\overline{d} = d' = d$ or $\overline{d} = e$, as e has just been added to P_2). If we continue to define S_2 to be the component of $P_2 \setminus a$ containing d, then $\overline{d} \in S_2$. None of the sequences of moves above that result in adding e to P_2 include any changes to the component of $P_2 \setminus a$ not containing d. This component S'_2 of $P_2 \setminus a$ not containing d must have originally contained a vertex of bd(T) – because $P_2 \cap bd(T) \neq \emptyset$ by Lemma 34 and $S_2 \cap bd(T) = \emptyset$ – and so S'_2 must still contain at least one vertex of bd(T) even after this sequence of moves. It cannot be the case that both components of $P_2 \setminus a$ contain a vertex of bd(T): if they did, you could easily construct a cycle consisting only of vertices in P_2 or outside T that separates $c \in P_1$ from $e \in P_1$. Therefore it still holds that $S_2 \cap bd(T) = \emptyset$.

First suppose S_2 contains vertices other than \overline{d} . This means there is at least one nonempty component of $P_2 \setminus \{a, \overline{d}\}$ that is a subset of $S_2 \setminus \overline{d}$; let $\overline{S_2}$ be any such component. Because it must hold that $\overline{S_2} \cap bd(T) = \emptyset$, by Condition (I) of Lemma 15, $\overline{S_2}$ contains a vertex v that can be added to another district. If v can be added to P_3 , we do so and are done. If v can be added to P_1 , we do so, resulting in a partition that once again has $|P_1| = k_1 + 1$ and $|P_3| = k_3 - 1$. It still holds that vertex a and its tricolor triangle satisfy the conclusions of Lemma 49. Because the component of $P_1 \cap N(a)$ containing \overline{e} is now of size 1, we repeat the same argument as above with \overline{e} replacing e. Ultimately we reach a balanced partition or \overline{e} is added to P_2 : as described above, the latter results in a having a connected 2-neighborhood so it can be added to P_3 , and doing so produces a balanced partition.

The last case to consider is when \overline{d} is the only vertex of S_2 . In this case, \overline{d} 's only neighbor in P_2 is a, so it has a connected 2-neighborhood. We know $\overline{d} \notin bd(T)$ because $\overline{d} \subseteq S_2$, so by Lemma 13 it must be that \overline{d} has a connected 1-neighborhood or 3-neighborhood. In the latter case we add \overline{d} to P_3 and are done; in the former case we add it to P_1 , once again reaching a partition where $|P_1| = k_1 + 1$ and $|P_3| = k_3 - 1$. This means, because $P_2 \setminus a$ originally had two components, that now $P_2 \setminus a$ only has one component, so a has a connected 2-neighborhood. We already knew a had a connected 3-neighborhood and that has not changed, so we can now apply Lemma 45 to produce a balanced partition.

We have shown that in any situation, there exists a sequence of moves that does not reassign any vertices in $P_1 \cap \mathcal{C}_{\leq i}$ and results in a balanced partition. This proves the lemma.

²this is the reason we need to be careful about d' remaining in P_2 : If some moves along the way had added d' to P_1 , a would not have a connected 2-neighborhood at this point

As in earlier cases, we sum up our results in a single corollary.

Corollary 53. Let P be a partition such that $C_{\langle i} \subseteq P_1$, $P_1 \cap C_{\langle i} \neq \emptyset$, $|P_1| = k_1 + 1$, and $|P_3| = k_3 - 1$, and $P_3 \cap bd(T) = \emptyset$. The there exists a sequence of moves resulting in a balanced partition that does not reassign any vertices in $P_1 \cap C_{\langle i}$.

Proof. This is exactly Lemma 50; no additional cases need to be considered.

4.6 Case D: P_2 and P_3 are not adjacent

In this last case, we assume that P_2 and P_3 are not adjacent, that is, there is no vertex in P_2 that is adjacent to any vertex in P_3 . This implies that P_1 must be adjacent to both P_2 and P_3 and, by Lemma 39 and Lemma 40, $P_2 \cap bd(T)$ and $P_3 \cap bd(T)$ are both nonempty and connected. We can use this structure to find $a \in P_1 \cap C_{>i} \cap bd(T)$ and $b \in P_3 \cap bd(T)$ that are adjacent; this will be the key we use to reach a balanced partition.

Lemma 54. Let P be a partition such that $C_{\langle i} \subseteq P_1$ and $P_1 \cap C_{\geq i} \neq \emptyset$. Suppose further that P_2 and P_3 are not adjacent. Then there exists adjacent vertices $a \in bd(T) \cap P_1$ and $b \in bd(T) \cap P_3$ such that $a \notin C_{\leq i}$.

Proof. Because $P_3 \cap bd(T)$ is connected and P_2 and P_3 are not adjacent, there exist two possible locations in T where $a \in P_1 \cap bd(T)$ and $b \in P_3 \cap bd(T)$ are adjacent: we will call these pairs (a', b') and (a'', b''). Because $\mathcal{C}_{\langle i} \subseteq P_1$, note $a' \neq a''$ and both are in $\mathcal{C}_{\geq i-1}$ (it is possible to have b' = b'').

Examine the path P' from a' to $\mathcal{C}_{i-1} \cap bd(T)$ in bd(T) that avoids P_3 and the path P'' from a'' to $\mathcal{C}_{i-1} \cap bd(T)$ in bd(T) that avoids P_3 . At least one of these paths must pass through P_2 , because these paths together with $P_3 \cap bd(T)$ and $\mathcal{C}_{<i} \cap bd(T)$ comprise all of bd(T) and $P_2 \cap bd(T)$ is nonempty by Lemma 39. If P' passes through P_2 , then a' must be in $\mathcal{C}_{>i}$; if P'' passes through P_2 , then a' must be in $\mathcal{C}_{>i}$; if P'' passes through P_2 , then a'' must be in $\mathcal{C}_{>i}$. In either case we have found a vertex in $(P_1 \cap bd(T)) \setminus \mathcal{C}_{\leq i}$ adjacent to a vertex in $P_3 \cap bd(T)$, as desired.

The following is the main result of this section; it focuses on the adjacent pair of boundary vertices found in the previous lemma. Note that moves made in an attempt to balance a partition may result in configurations that no longer fall under this case, that is, that have P_2 adjacent to P_3 . In these cases, we simply apply one of the previous cases (Corollary 44, Corollary 47, or Corollary 53) and are done.

Lemma 55. Let P be a partition such that $C_{\langle i} \subseteq P_1$, $P_1 \cap C_{\langle i} \neq \emptyset$, $|P_1| = k_1 + 1$, and $|P_3| = k_3 - 1$, and no vertex in P_2 is adjacent to any vertex in P_3 . Then there exists a sequence of moves resulting in a balanced partition that does not reassign any vertices in $P_1 \cap C_{\langle i}$.

Proof. Let $a \in (P_1 \cap bd(T)) \setminus C_{\leq i}$ and $b \in P_3 \cap bd(T)$ be adjacent; such vertices exist by Lemma 54.

If a's 1-neighborhood is connected and a's 3-neighborhood is connected, then removing a from P_1 and adding it to P_3 is a valid move. We do so and are done. If a's 3-neighborhood is disconnected, by Lemma 28 (applicable because $P_2 \cap bd(T)$ is nonempty by Lemma 39), there exists a move resulting in a balanced partition that does not reassign any vertices in $P_1 \cap C_{\leq i}$, satisfying the lemma.

Therefore, the main case to consider is when a's 3-neighborhood is connected and a's 1neighborhood is disconnected. Label a and b's common neighbor in T as c; label a and c's common neighbor that is not b as d; and label a and d's common neighbor that is not c as e; see Figure 31a. Because a only has three neighbors in T other than b, it must be that $c \in P_1$ and $e \in P_1$. Because



Figure 31: The main case of Lemma 55 where P_2 and P_3 are not adjacent. Here $a \in (P_1 \setminus C_{\leq i}) \cap bd(T)$ and $b \in P_3 \cap bd(T)$. (a) The labeling used for the other vertices in N(a). (b) The districts of the vertices in N(a) if a's 3-neighborhood is connected and a's 1-neighborhood is disconnected: P_1 is red, P_2 is blue, and P_3 is yellow.

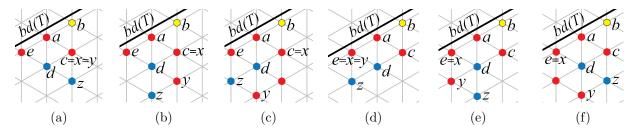


Figure 32: Images from the proof of Lemma 55 from the case where d's 1-neighborhood and 2neighborhood are connected. (a,b,c) The three possibilities for y and z when $c \in S_1$, so x = c. (d,e,f) The three possibilities for y and z when $e \in S_1$, so x = e.

a's 3-neighborhood is connected, it must be that $d \in P_2$; see Figure 31b. We will now do additional cases based on d's neighborhood.

<u>Case 1: d's 1-neighborhood and 2-neighborhood are connected</u>: In this case, we want to remove d from P_2 and add it to P_1 , so that a's 1-neighborhood becomes connected and a can be subsequently added to P_3 . However, this would create a partition that is not nearly balanced as we already have $|P_1| = k_1 + 1$. We need to find another vertex to remove from P_1 before we can do this.

Let S_1 be the component of $P_1 \setminus a$ not containing C_1 . S_1 must contain exactly one of e or c, and we will refer to whichever of e or c is in S_1 as x. By Lemma 24, S_1 does not contain any vertices of $C_{\leq i}$. We consider N(d), which is a 6-cycle, and note it must have at least one vertex in P_2 and has no vertices in P_3 (as P_2 and P_3 are not adjacent). Traverse N(d) beginning with a followed by x, and let y be the last vertex in P_1 before encountering a vertex in P_2 (possibly y = x). Let z be the next vertex in N(d) after y, where $z \in P_2$. See Figure 32 for examples. We do two further cases: when y has a connected 1-neighborhood and when y has a disconnected 1-neighborhood.

First, suppose y has a connected 1-neighborhood. If $y \notin bd(T)$, then by Lemma 13, y has a connected 2-neighborhood or 3-neighborhood. If y has a connected 3-neighborhood, we add y to P_3 and are done, so we assume y has a connected 2-neighborhood. We now show that when $y \in bd(T)$, y also must have a connected 2-neighborhood. Note y cannot be a corner of T because it is part of the 6-cycle N(d) where $d \notin bd(T)$. Suppose for the sake of contradiction that y's 2-neighborhood is not connected. Because no vertex of P_3 is adjacent to any vertex of P_2 and y has a connected 1-neighborhood, the only way for this to happen is for both of y's neighbors in bd(T) to be in P_2 , while one or both of its neighbors not in bd(T) are in P_1 . Consider the cycle formed by any path from y to C_1 in P_1 and then any path from C_1 to y outside of T. This cycle contains no vertices of P_2 but must encircle exactly one of y's neighbors in $bd(T) \cap P_2$, a contradiction. Therefore even when $y \in bd(T)$, y must have a connected 2-neighborhood. Whether $y \in bd(T)$ or $y \notin bd(T)$, we remove y from P_1 and add it to P_2 . Because y is adjacent to $z \in P_2 \cap N(d)$, doing so does not

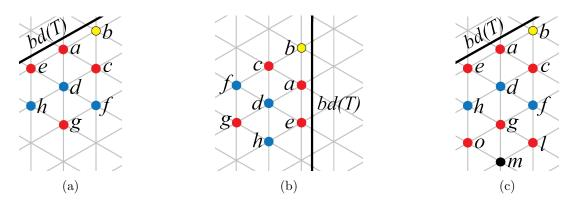


Figure 33: Images from Case 2 of the proof of Lemma 55. (a) When d's 1-neighborhood and 2neighborhood are not both connected, this is what the district assignment must be in N(d), where $f \in P_2$, $g \in P_1$, and $h \in P_2$. (b) In Case 2(a), when g's 1-neighborhood and 2-neighborhood are both connected, and a and b are adjacent to T's vertical right boundary, we must be more careful to check $g \notin C_{\leq i}$. (c) From Case 2(b), when g's 1-neighborhood and 2-neighborhood are not both connected, this what the district assignment must be in N(g), where $l \in P_1$, $o \in P_1$ and $m \notin P_1$: m may be in P_2 or P_3 .

change the fact that d has a connected 1-neighborhood and 2-neighborhood. We add d to P_1 and subsequently add a to P_3 , producing a balanced partition, satisfying the lemma.

Next, suppose that y does not have a connected 1-neighborhood. This means that y is a cut vertex of P_1 . Consider any component $\overline{S_1}$ of $P_1 \setminus y$ that does not contain a; it follows that $\overline{S_1} \subseteq S_1$ and so $\overline{S_1}$ does not contain any vertices of $\mathcal{C}_{\leq i}$. $\overline{S_1}$ also cannot contain any vertices of $P_1 \cap N(d)$, as all such vertices are in the same component of $P_1 \setminus y$ as a and \mathcal{C}_1 . By Condition (V) of Lemma 15, $\overline{S_1}$ contains a vertex v that can be removed from $\overline{S_1}$ and added to another district. If v can be added to P_3 , we do so and reach a balanced partition. If v can be added to P_2 , we do so and note this has not changed N(d). Therefore d still has a connected 1-neighborhood and 2-neighborhood, so we add d to P_1 and subsequently add a to P_3 , producing a valid partition.

We have thus resolved the case when d's 1-neighborhood is connected and d's 2-neighborhood is connected.

<u>Case 2: d's 1-neighborhood or 2-neighborhood is not connected</u>: If it is not the case that d's 1-neighborhood and 2-neighborhood are both connected, then because d cannot have any neighbors in P_3 , there is only one possibility for N(d): d and c's common neighbor f is in P_2 ; d and f's common neighbor g is in P_1 ; and d and g's common neighbor h is in P_2 . See Figure 33a. We do further cases based on g's neighborhood.

<u>Case 2(a):</u> g's 1-neighborhood and 2-neighborhood are connected: First, suppose g's 1-neighborhood and 2-neighborhood are connected. If $g \in C_{>i}$, we add g to P_2 , after which d's 1-neighborhood and 2-neighborhood are connected; we add d to P_1 , after which a's 1-neighborhood and 3-neighborhood are connected; and finally we add a to P_3 , resulting in a balanced partition. Note that if a is adjacent to the top or bottom boundary of T, then because $h \in P_2$ or $f \in P_2$ is in a column to the left of $g, g \in C_{>i}$.

If a is adjacent to T's right boundary, we must be more careful; see Figure 33b for an example. Note g cannot be in \mathcal{C}_{i-1} because $f \in P_2$ is necessarily in the same column as g, but $g \in \mathcal{C}_i$ is possible. In this case, consider any path Q from a to g in P_1 , which uses e or c but not both. Together with d, this forms a cycle C. Let S_1 be the component of $P_1 \setminus a$ not containing any vertices of Q, which implies $\mathcal{C}_1 \notin S_1$. Because S_1 contains a vertex in bd(T) (if $e \in S_1$) or a vertex adjacent to $b \in bd(T)$ (if $c \in S_1$), S_1 cannot be inside C and so must be entirely outside C. Let S_2 be the component of $P_2 \setminus d$ that is inside C. Note this means S_1 and S_2 do not have any adjacent vertices and $S_2 \cap bd(T) = \emptyset$. By Lemma 29, there exists a sequence of moves, involving only vertices in $S_1 \subseteq P_1 \cap C_{>i}$ and $S_2 \subseteq P_2$, after which (1) the partition is balanced, (2) all vertices in S_1 have been added to P_2 , or (3) all vertices in S_2 have been added to P_1 . In the first outcome we are immediately done. In outcome (2) or (3), it remains true after this sequence that $|P_1| = k_1 + 1$ and $|P_3| = k_3 - 1$. In outcome (2), now a's 1-neighborhood is connected and so we can add it to P_3 . In outcome (3), now d's 1-neighborhood and 2-neighborhood are connected. If this sequence of moves has resulted in there being a vertex of P_2 adjacent to a vertex of P_3 , we apply Corollary 44 (Case A), Corollary 47 (Case B), or Corollary 53 (Case C), as appropriate, and are done. Otherwise, if P_2 and P_3 are still not adjacent, we apply Case 1 of this lemma. In all cases, the result is a balanced partition that has not changed any vertices of $P_1 \cap C_{\leq i}$.

<u>Case 2(b):</u> g's 1-neighborhood or 2-neighborhood is not connected: We now suppose that g's 1neighborhood or 2-neighborhood is disconnected. Because g already has three neighbors in P_2 , this is impossible if $g \in bd(T)$, so it must be that $g \notin bd(T)$. Note it is impossible for g's 2-neighborhood to be disconnected while its 1-neighborhood remains connected, as no vertex of P_2 can be next to a vertex of P_3 . It follows that g's 1-neighborhood must be disconnected. Let $l \neq d$ be g and f's other common neighbor; let $m \neq f$ be g and l's other common neighbor; and let $o \neq l$ be g and j's other common neighbor. For g's 1-neighborhood to be disconnected, it must be that $l, o \in P_1$ and $m \notin P_1$. See Figure 33c, where we allow for both possibilities $m \in P_2$ and $m \in P_3$.

Consider the shortest path from a to g in P_1 , which together with d forms a cycle C. We will let S_1^a be the component of $P_1 \setminus a$ not containing any vertices of C, and we will let S_1^g be the component of $P_1 \setminus g$ not any vertices of C. Because S_1^a and S_1^g are disjoint, at most one of them can contain C_1 . We will let S_1 denote whichever of S_1^a or S_1^g does not contain C_1 . We will do cases based on whether S_1 is inside or outside of C.

If S_1 is outside C, let S_2 be the component of $P_2 \setminus d$ that is inside C; it will necessarily be the case that $S_2 \cap bd(T) = \emptyset$ because it is enclosed by C. Note S_1 and S_2 have no adjacent vertices. By Lemma 29, there exists a sequence of moves, involving only vertices in S_1 and S_2 , after which (1) the partition is balanced, (2) all vertices in S_1 have been added to P_2 , or (3) all vertices in S_2 have been added to P_1 . In outcome (2) or (3), it remains true after this sequence of moves that $|P_1| = k_1 + 1$ and $|P_3| = k_3 - 1$. If the first outcome occurs we are immediately done. If in the second or third outcome the sequence of moves results in a vertex of P_2 being adjacent to a vertex of P_3 , we apply Corollary 44 (Case A), Corollary 47 (Case B), or Corollary 53 (Case C), as appropriate, to complete the proof. Otherwise we assume P_2 and P_3 remain not adjacent. Suppose outcome (2) occurred. If $S_1 = S_1^a$, then now a's 1-neighborhood is connected and we can add a to P_3 . If $S_1 = S_1^g$, g now has a connected 1-neighborhood consisting of exactly one vertex (whichever of l or o was not in S_1^g). If g has a neighbor in P_3 , this neighbor must be adjacent to at least one other neighbor of g that is in P_2 , meaning we have already applied Corollary 44, Corollary 47, or Corollary 53 to complete the proof. Therefore g's other five neighbors must all be in P_2 , and so q now also has a connected 2-neighborhood. Because q's 1-neighborhood and 2-neighborhood are both connected, we can apply Case 2(a) to complete the proof. If outcome (3) occurs, then either f or h has been added to P_1 , and d now has a connected 1-neighborhood and 2-neighborhood. This is Case 1 above, which we have already seen how to resolve. In all three outcomes, one can reach a balanced partition via a sequence of moves that has not changed any vertices of $P_1 \cap \mathcal{C}_{\leq i}$. This completes the proof when S_1 is outside C.

Instead, suppose S_1 is inside C. Because $a \in bd(T)$, and for both of a's neighbors c and e there exists a path to bd(T) not using any vertices of C, a component of P_1 containing either of these vertices could not be encircled by C. Therefore in this case it's impossible to have $S_1 = S_1^a$, that

is, it must be that S_1 is a component of $P_1 \setminus g$ and S_1 contains l or o. We will apply Lemma 32 (the Cycle Recombination Lemma) with d = x and g = y. We note because $b \in P_3 \cap bd(T)$ and C contains no vertices of P_3 , all vertices enclosed by C must be in P_1 or P_2 . Furthermore, because component S_1 of $P_1 \setminus g$ is inside C, $N_C(g) \cap P_1$ is disconnected. Since its hypotheses are satisfied, Lemma 32 implies there exists a recombination step for P_1 and P_2 , only changing the district assignment of vertices enclosed by C and leaving $|P_1|$ unchanged, after which $N_C(g) \cap P_1$ is connected. Because g's neighbors in C are d and whichever of l and o is not in S_1 , g's only neighbor outside C is one of $f \in P_2$ or $h \in P_2$. Because g has no neighbors in P_1 outside of C and $N_C(g) \cap P_1$ is now connected, it follows that $N(g) \cap P_1$ is also now connected. Because Lemma 32 only reassigned vertices inside C and P_3 is outside of C, it remains true that P_2 and P_3 are not adjacent. Furthermore, because g had no neighbors in P_3 before this recombination step, g still has no neighbors in P_3 . As $g \notin bd(T)$, g has a connected 2-neighborhood, and g has no neighbors in P_3 , it follows by Lemma 13 that g has a connected 2-neighborhood. Applying the reasoning from Case 2(a), above, completes the proof.

In all cases, the result is a balanced partition that has not changed any vertices of $P_1 \cap C_{\leq i}$. \Box

4.7 Putting it all together

In this section, we pull together all the previous results to show that the sweep line process terminates, and then give the final steps necessary to show a ground state is reached.

Lemma 56. From any balanced partition where $C_1 \in P_1$, there exists a sequence of moves through balanced and nearly balanced partitions after which, for some $2 \le i \le n-2$, $C_{<i} \subseteq P_1$ and $P_1 \subseteq C_{<i}$.

Proof. We prove this by induction on the columns i of T. Initially, we know $C_1 \in P_1$. Let i be the first column of T such that $C_{\leq i} \not\subseteq P_1$. We will give a sequence of moves after which either we have proved the lemma or $C_{\leq i} \subseteq P_1$.

If $P_1 \subseteq \mathcal{C}_{\leq i}$, we are done, so we suppose this is not the case. This means $\mathcal{C}_{>i} \cap P_1 \neq \emptyset$. Because of how *i* was chosen, we also know $P_1 \cap \mathcal{C}_i \neq \mathcal{C}_i$. We can apply Lemma 22 and see there exists a sequence of moves, though balanced and nearly balanced partitions, that maintains $\mathcal{C}_{<i} \subseteq P_1$ and increases $|\mathcal{C}_i \cap P_1|$. The resulting partition is balanced or has $|P_1| = k_1 + 1$. If it is not balanced, by Lemma 37, this partition must fall into Case A, Case B, Case C, or Case D. By Corollary 44, Corollary 47, Corollary 53, or Lemma 55, as appropriate, there exists a sequence of moves resulting in a balanced partition that does not reassign any vertex in $P_1 \cap \mathcal{C}_{\leq i}$. This has increased the number of vertices in $\mathcal{C}_i \cap P_1$ and produced a balanced partition. If now it holds that $P_1 \subseteq \mathcal{C}_i$, we are done. Otherwise, we repeat this process, until either $P_1 \subseteq \mathcal{C}_{\leq i}$ or $P_1 \cap \mathcal{C}_i = \mathcal{C}_i$. In the former case, we're done; in the later case, we now know that $\mathcal{C}_{\leq i} \subseteq P_1$, so we move on to i + 1 and repeat.

Because the number of vertices in P_1 never exceeds $k_1 + 1$, we cannot increase the *i* such that $C_{\leq i} \subseteq P_1$ indefinitely, so eventually we must reach a state where $P_1 \subseteq C_{\leq i}$, proving the lemma. \Box

We now show how to reach a ground state: first, we recombine P_2 and P_3 to untangle them. Then, we recombine P_1 and P_2 so that P_1 is as it should be in σ_{123} . Recall that for an ordering of the vertices from left to right and, within each column, from top to bottom, σ_{123} is the ground state whose first k_1 vertices in this ordering are in P_1 , whose next k_2 vertices are in P_2 , and whose final k_3 vertices are in P_3 .

Lemma 57. Let P be a balanced partition where for some $i \leq n-2$, $C_{\leq i} \subseteq P_1 \subseteq C_{\leq i}$. There exists a sequence of recombination steps through balanced partitions producing ground state σ_{123} .

Proof. If we can show the first k_1 vertices of the left-to-right, top-to-bottom ordering of the vertices are in P_1 , we are done because one additional recombination step for P_2 and P_3 produces σ_{123} . This already holds for P_1 except for its vertices in C_i . If P_1 has m vertices in C_i , we wish those vertices to be the top m vertices in the column, but initially they may be anywhere in the column.

We prove by induction that there exists a sequence of steps after which the top m vertices in C_i are in P_1 . If the number of vertices in $(C_i \setminus P_1) \cup C_{i+1}$ is less than or equal to k_2 , this is trivial: recombine P_2 and P_3 so that P_3 occupies the last k_3 vertices in the left-to-right, top-to-bottom ordering, which means P_2 will necessarily occupy all of $(C_i \setminus P_1) \cup C_{i+1}$. We can then recombine P_1 and P_2 to reach σ_{123} , a step which only reassigns the vertices in C_i . However, if k_2 is less than $|(C_i \setminus P_1) \cup C_{i+1}|$, we need to be more careful. This is the case we now consider.

Suppose that the vertices of P_1 occupy only the top j positions of C_i for some j < m (possibly j = 0); see Figure 34a for an example where j = 1. We give a sequence of steps after which at least the top j + 1 positions of C_i are occupied by P_1 . Let v be the topmost vertex in C_i that is not in P_1 , and let Q be the component of $C_i \setminus P_1$ containing v. This component must have v as its topmost vertex, and if P_1 does not yet occupy the top m position of C_i , the vertex w in C_i immediately below Q must be in P_1 . Let u be v's neighbor in C_{i+1} that is below-left of v. See Figure 34b for what v, w, u, and Q are for the example from Figure 34a.

We recombine P_2 and P_3 as follows. First, we erase all district assignments for P_2 and P_3 and begin constructing them from scratch. We add $Q \cup u$ to P_2 , possible because $|Q|+1 \le i \le n-2 < k_2$. Until P_2 has k_2 vertices, we add additional vertices in $C_i \setminus P_1$ or C_{i+1} according to their distance from u in G_{Δ} ; if a vertex in \mathcal{C}_i and a vertex in \mathcal{C}_{i+1} are at the same distance from u in G_{Δ} , the one in \mathcal{C}_i is added first. See Figure 34c for the result of this process on an example. We know from above that $k_2 < |(\mathcal{C}_i \setminus P_1) \cup \mathcal{C}_{i+1}|$, so we will not need to add any vertices in $\mathcal{C}_{>i+1}$ to P_2 . All vertices not added to P_2 are subsequently added to P_3 . Constructing P_2 and P_3 this way ensures that P_2 is simply connected, as $Q \cup u$ is simply connected and all other vertices added to P_2 are connected to u via a path in $\mathcal{C}_{i+1} \cap P_2$. We also know that v now has a connected 2-neighborhood, consisting of u and one or both of u and v's common neighbors. It also holds that w has a nonempty 2-neighborhood because it is adjacent to a vertex of Q. Furthermore, w's 2-neighborhood is connected because w's remaining neighbors not in P_1 , beginning with its common neighbor with Q, are in increasing distance from u and so are added to P_2 in this order. Because $i \leq n-2$, then $i+2 \leq n$ and so all of \mathcal{C}_{i+2} is added to P_3 . Because a vertex in $\mathcal{C}_i \setminus P_1$ is added to P_2 before a vertex in \mathcal{C}_{i+1} at an equal distance from u, this ensures all vertices in $C_i \setminus P_1$ that are not added to P_2 also have a neighbor in \mathcal{C}_{i+1} that was not added to P_2 , meaning it has a path in P_3 to $\mathcal{C}_{i+2} \subseteq P_3$. This ensures P_3 is simply connected, as required.

After this recombination of P_2 and P_3 , we do a recombination step for P_1 and P_2 that swaps vand w, adding v to P_1 and adding w to P_2 : when viewed as two flips, because v and w both have connected 1-neighborhoods and connected 2-neighborhoods, this produces a valid partition. Now the top j + 1 vertices of C_i are in P_1 , as desired; see Figure 34d.

Repeating this process (at most m times) produces a partition where all of $C_{\langle i}$ and the top m positions of C_i are occupied by P_1 . One additional recombination step of P_2 and P_3 produces σ_{123} , completing the proof.

This concludes our proof that from every balanced partition, there exists a sequence of moves through balanced or nearly balanced partitions that reaches a ground state.

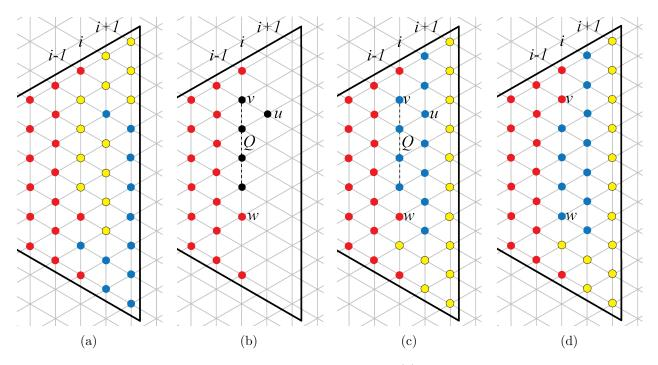


Figure 34: An example illustrating the proof of Lemma 57. (a) An example where $C_{\langle i} \subseteq P_1 \subseteq C_{\leq i}$ and P_1 has m = 3 vertices in C_i . The top j = 1 vertices of C_i are currently in P_1 . (b) When the district assignments of P_2 and P_3 are erased, v is the topmost vertex in C_i not in P_1 ; Q is the component of $C_i \setminus P_1$ containing v; w is the vertex immediately below Q in C_i ; and u is v's lower right neighbor in C_{i+1} . (c) P_2 and P_3 are recombined so that $Q \cup u$ is in P_2 ; additional vertices of C_i and C_{i+1} are added to P_2 in order of increasing distance from u until $|P_2| = k_2$; and all remaining vertices are added to P_3 . (d) We recombine P_1 and P_2 so that v is added to P_1 and w is added to P_2 . Now the top j + 1 = 2 vertices of C_i are in P_1 .

4.8 From a Nearly Balanced Partition to a Balanced Partition

We have shown that from any balanced partition there exists a sequence of moves transforming that partition into a ground state. To prove irreducibility, it only remains to show that from any nearly balanced partition there exists a sequence of moves transforming that nearly balanced partition into a balanced partition. This can be done utilizing the many lemmas and approaches we have learned so far. It is nearly trivial, using prior results, when the district whose size is one larger than ideal contains a corner vertex of T, and fairly straightforward when the district whose size is already equal to its ideal size contains a corner of T as well. However, much more work is needed when all corner vertices are in the district whose size is one smaller than ideal.

Lemma 58. Let P be a nearly balanced partition, with $P_i = k_i + 1$, $P_j = k_j$, and $P_l = k_l - 1$. There exists a sequence of steps producing a balanced partition.

Proof. First, we suppose P_i contains a corner vertex of T. In this case, we simply apply the same rebalancing lemmas from earlier, with P_i replacing P_1 and whichever corner is in P_i replacing C_1 . By Lemma 37, at least one of the four cases described must apply to P_j and P_l , replacing P_2 and P_3 , respectively. Corollary 44 (Case A), Corollary 47 (Case B), Corollary 53 (Case C), or Lemma 55 (Case D), as appropriate, proves the lemma.

Suppose P_i does not contain a corner vertex of T. Now the same lemmas/cases from earlier can't be applied directly, but we use similar ideas and approaches. First, we will show that P_i has a shrinkable component, satisfying one of the Conditions of Lemma 15. We do cases based on the size of $P_i \cap bd(T)$. If P_i has exactly one vertex in bd(T), let w be that vertex. Let S be the (only) component of $P_i \setminus w$, and note S is shrinkable by Condition (I) of Lemma 15 because $S \cap bd(T) = \emptyset$. Otherwise, note that P_i must have at least two exposed vertices, as it's impossible for P_i to only have one vertex adjacent to a vertex of a different district. Let w be any exposed vertex of P_i (w does not necessarily need to be a cut vertex of P_i), and let S be any component of $P_i \setminus w$ containing an exposed vertex; at least one component of $P_i \setminus w$ must contain an exposed vertex because P_i has at least two exposed vertices. Then S is shrinkable by Lemma 15, using Condition (I) if $P_i \cap bd(T) = \emptyset$ and Condition (II) if $|P_i \cap bd(T)| \ge 2$. Regardless, P_i has a shrinkable component S, meaning Scontains a vertex v that can be removed from P_i and added to another district, producing a valid partition.

If any vertex that can be removed from P_i can be added to P_l , we do so, reaching a balanced partition. Therefore we assume all vertices that can be removed from P_i and added to another district can only be added to P_j . If P_j contains any corner vertices of T, we remove vertex v from P_i and add it to P_j , after which $|P_i| = k_i$ and $|P_j| = k_j + 1$. We then apply the same argument as above, replacing P_i with P_j , to prove the lemma. All that remains is the case where all three corner vertices of T are in P_l , the district whose size is currently one less than its ideal size. Note we cannot simply apply our tower lemma (Lemma 22), as doing so may involve decreasing the size of P_l before increasing it, which we cannot do as we already have $|P_l| = k_l - 1$.

Instead, because it's not possible to have $bd(T) \subseteq P_l$ as P_l must be simply connected, there must be somewhere in bd(T) where P_l is adjacent to P_i or P_j , and we focus here. Let $a \in bd(T) \setminus P_l$ and $b \in P_l \cap bd(T)$ be adjacent. We would like a to be in whichever district has size one larger than its ideal size, but this may not always be the case. However, if $a \in P_j$, we remove v from P_i and add it to P_j . Now P_j has size one larger than its ideal size, and a is in this district. For the sake of consistency with the lemma statement, we will relabel P_i and P_j so that $a \in P_i$ where $|P_i| = k_i + 1$. Therefore we can always assume that P_l with $|P_l| = k_l - 1$ and P_i with $|P_i| = k_i + 1$ are adjacent in bd(T).

Let $a \in P_i \cap bd(T)$ be adjacent to $b \in P_l \cap bd(T)$. We know a can't be removed from P_i

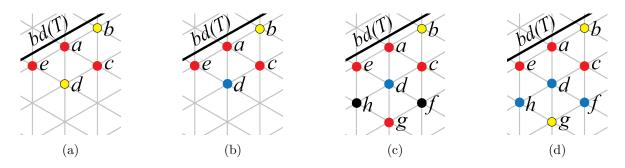


Figure 35: Images from the proof of Lemma 58 when a has a disconnected *i*-neighborhood. P_i is shown in red, P_j in blue, P_l in yellow, and vertices whose district is not uniquely determined in black. (a) When $a \in P_i \cap bd(T)$ has a disconnected *i*-neighborhood and a disconnected *j*-neighborhood, its neighbors must be $b \in P_l, c \in P_i$, $d \in P_l$, and $e \in P_i$, as shown. (b) When $a \in P_i \cap bd(T)$ has a disconnected *i*-neighborhood but a connected *j*-neighborhood, its neighbors must be $b \in P_l, c \in P_i$, $d \in P_j$, and $e \in P_i$, as shown. (c) If $d \in P_j$ has a disconnected *i*-neighborhood, it must be that $g \in P_i$ but $f, h \notin P_i$; at least one of f or h must be in P_j , but the other may be in P_l . (d) If $d \in P_j$ has a connected *i*-neighborhood but a disconnected *j*-neighborhood, it must be that $f \in P_j$.

and added to P_l (otherwise we would be done), so a must have a disconnected *i*-neighborhood or l-neighborhood.

<u>Case:</u> a has a disconnected *i*-neighborhood and a disconnected *l*-neighborhood: First, suppose both are true: a has a disconnected *i*-neighborhood and a disconnected *l*-neighborhood. This means, in order around $a \in P_i$, we must have $b \in P_l$, $c \in P_i$, $d \in P_l$, and $e \in P_i$. See Figure 35a for an example, where we use red to denote P_i because $|P_i| = k_i + 1$ and use yellow to denote P_l because $|P_l| = k_l - 1$; however, recall that now all three corners of T are in P_l , not P_i . Note the cycle Cconsisting of any path in P_l from b to d together with a contains no vertices of P_j , so P_j must be entirely inside or entirely outside this cycle. This means at least one of the components of $P_i \setminus a$ - the one containing c or the one containing e - is not adjacent to any vertices of P_ℓ . Use S to denote this component of $P_i \setminus a$ not adjacent to any vertices of P_ℓ . Because $|P_i \cap bd(T)| \ge 2$ as $a, e \in P_i \cap bd(T)$, by Condition (IV) of Lemma 15 S has a vertex that can be removed from P_i and added to another district. Because S is not adjacent to any vertices of P_j , this vertex can be added to P_l . Doing so produces a balanced partition, as desired.

<u>Case:</u> a has a disconnected *i*-neighborhood and a connected *l*-neighborhood: Next, suppose a has a disconnected *i*-neighborhood but a connected *l*-neighborhood. For this to be true, it must the that a's neighbors, in order, are $b \in P_l$, $c \in P_i$, $d \in P_j$, and $e \in P_i$; see Figure 35b. First, suppose d's *i*-neighborhood and *j*-neighborhood are connected. In this case we would like to add d to P_i , but can't do so immediately because $|P_i| = k_i + 1$. Instead, look at any component of $P_i \setminus N(d)$, of which there must exist at least one as $|P_i| = k_i + 1 > 5$. As P_i does not contain any corner vertices, at least one component S of $P_i \setminus N(d)$ must contain an exposed vertex. By Condition (II) of Lemma 15, there exists a vertex $v \in S$ that can be removed from S and added to a different district. If v can be added to P_l we do so and reach a balanced partition. Otherwise, we add v to P_j , add d to P_i , and, now that a has a connected *i*-neighborhood, add a to P_l , reaching a balanced partition.

If d does not have a connected *i*-neighborhood and *j*-neighborhood, we need to consider additional cases. Suppose first that d has a disconnected *i*-neighborhood. Let $f \neq a$ be d and c's other common neighbor; let g be f and d's other common neighbor; and let h be d's last neighbor,

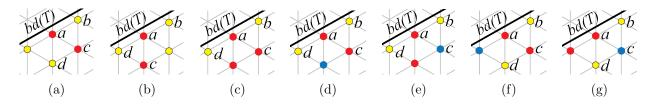


Figure 36: Images from the proof of Lemma 58. P_i is shown in red, P_j in blue, and P_l in yellow. When $a \in P_i \cap bd(T)$ and $b \in P_l \cap bd(T)$ are adjacent, a has a connected *i*-neighborhood, and a has a disconnected *l*-neighborhood, these are all seven possibilities for N(a). In each, d is a vertex in a different component of $N(a) \cap P_l$ than b, and c is a vertex not in P_l on the path from b to d in N(a) that does not leave T; where there are multiple possibilities for c and d, just one is labeled.

between e and g. If d's *i*-neighborhood is disconnected, it must be that $g \in P_i$ but $f, h \notin P_i$; at least one of f or h must be in P_j , but the other may be in P_l . See Figure 35c. Look at the cycle C formed by any path from a to g in P_i together with d. This cycle encircles exactly one of h or f. It also must hold that P_l is entirely outside C, since $b \in P_l$ is outside C. That means that whichever of f or h is inside C must be in P_j . Let S_j be the component of $P_j \setminus d$ which is inside C. Let S_i be the component of $P_i \setminus a$ that does not contain any vertices of C. We know $S_j \cap bd(T) = \emptyset$ because it is inside C, and we know $(P_i \setminus S_i) \cap bd(T) \neq \emptyset$ because it contains a. We apply the Unwinding Lemma, Lemma 29, with P_1 playing the role of P_i , P_2 playing the role of P_j , and P_3 playing the role of P_l . We conclude there exists a sequence of moves, through balanced and nearly balanced partitions, after which (1) the partition is balanced, (2), all vertices in S_i have been added to P_i , or (3) all vertices of S_j have been added to P_i . In these moves only vertices in S_i and S_j have been reassigned, and in outcomes (2) and (3) the resulting partition has $|P_i| = k_i + 1$ and $|P_l| = k_l - 1$. If outcome (1) occurs, we are immediately done. If outcome (2) occurs, then a now has a connected *i*-neighborhood and so can be added to P_l , reaching a balanced partition. If outcome (3) occurs, d now has a connected *i*-neighborhood and *j*-neighborhood, a case we already showed how to resolve above. In all cases, we eventually reach a balanced partition, as desired.

The above paragraph resolves the case where d has a disconnected *i*-neighborhood, so next we consider the case where d has a connected *i*-neighborhood but a disconnected *j*-neighborhood. It must be the case that $f \in P_j$, $g \in P_l$, and $h \in P_j$; see Figure 35d Let S_i be the component of $P_i \setminus a$ containing e, and let S_j be the component of $P_j \setminus d$ containing f. We note $(P_i \setminus S_i) \cap bd(T) \neq \emptyset$ because it contains a. There also must be a path from $b \in P_l$ to $g \in P_l$, which together with a and d forms a cycle C. Because S_i is contained inside this cycle, it must be that $S_i \cap bd(T) = \emptyset$. Because S_i is outside C and S_j is inside C, S_i and S_j do not have any adjacent vertices. Therefore we can apply Lemma 29 with $P_1 = P_i$, $P_2 = P_j$, and $P_3 = P_l$, and conclude there exists a sequence of moves after which (1) the partition is balanced, (2), all vertices in S_i have been added to P_i , or (3) all vertices of S_i have been added to P_i . In these moves only vertices in S_i and S_j have been reassigned, and in outcomes (2) and (3) the resulting partition has $|P_i| = k_i + 1$ and $|P_l| = k_l - 1$. If outcome (1) occurs, we are immediately done. If outcome (2) occurs, then a now has a connected *i*-neighborhood and so can be added to P_l , reaching a balanced partition. If outcome (3) occurs, d now has a connected *j*-neighborhood and still has a connected *i*-neighborhood, a case we already showed how to resolve above. In all cases, we eventually reach a balanced partition, as desired. This completes the case when a has a disconnected *i*-neighborhood and a connected *l*-neighborhood.

<u>Case:</u> a has a connected *i*-neighborhood and a disconnected *l*-neighborhood: The final, and most difficult, case is when a has a connected *i*-neighborhood and a disconnected *l*-neighborhood. Let d be in a different component of $N(a) \cap P_l$ than b, and let $c \notin P_l$ be a vertex in N(a) on the path

in N(a) from b to d that does not leave T. All seven possibilities for N(a) in this case are shown in Figure 36; when there are multiple options for how to label c or d, it does not matter which is chosen. Consider the cycle C formed by any path from b to d in P_l together with a. This path contains no vertices of P_j , so P_j must be entirely inside or entirely outside this cycle. Because a has a connected *i*-neighborhood, $P_i \setminus a$ cannot have two components, so $P_i \setminus a$ must be entirely inside or entirely outside C. If P_2 and $P_1 \setminus a$ are on opposite sides of C (such as in (f,g) of Figure 36, or possibly in (a,b,c) if P_j is outside of C), we are done: $P_1 \setminus a$ must have a removable vertex (Condition (I) or Condition (IV) of Lemma 15), and this vertex is not adjacent to P_j so we must be able to add it to P_l . We also note that $P_i \setminus a$ and P_j both being outside C is impossible, because vertex c, which is inside C, must be in P_i or P_j .

This leaves the last remaining case, when $P_i \setminus a$ and P_j are both inside C. Note this means that $P_j \cap bd(T) = \emptyset$ and $P_i \cap bd(T) = \{a\}$. Because $P_j \cap bd(T) = \emptyset$, by Lemma 38, there exists exactly two distinct triangular faces F' and F'' whose three vertices are in three different districts. Exactly one of these triangular faces has its vertices in P_1 , P_2 , and P_3 in clockwise order, and the other must have its vertices of P_1 , P_2 , and P_3 in counterclockwise order. We label the vertices around F' as $a' \in P_i$, $b' \in P_l$, and $c' \in P_j$ and assume they are in clockwise order, and label the vertices around F'' as $a'' \in P_i$, $b'' \in P_l$, and $c'' \in P_j$ and assume they are in counterclockwise order. If adding a' or a'' to P_l is valid we do so and are done, so we assume a' and a'' cannot be added to P_l . This means a' and a'' must have a disconnected *i*-neighborhood or a disconnected *l*-neighborhood.

Suppose first that a' has a disconnected *l*-neighborhood but a connected *i*-neighborhood, and $a' \notin bd(T)$. This must mean that around a', in order but not necessarily consecutive, are $b' \in P_l$, $c' \in P_j$, $d' \in P_l$, and $e' \in P_i$, with no other connected components of $N(a') \cap P_i$ except for the one containing e'. See Figure 37a for an example, though this is not the only possibility for N(a'). N(a') also cannot contain more components of P_j or P_l as this would require more alternation of P_j and P_l in N(a') than is allowed by Lemma 13. Consider the cycle C formed by any path from b' to d' in P_l together with a'. This cycle cannot encircle $e' \in P_i$ because then it would encircle all of $P_i \setminus a'$ but $a \in P_i \cap bd(T)$, so instead it must encircle $c' \in P_j$ and thus encircle all of P_j . This means that the only place P_i is adjacent to P_j is at a'. By Condition (I) of Lemma 15, in $P_j \setminus N(a')$ there is $v \in P_j$ that can be removed and added to another district; because a' is the only vertex of P_i adjacent to P_j , it must be that v can be added to P_l . We therefore add v to P_l and add a to P_j , possible because a' has a connected *i*-neighborhood and a connected *j*-neighborhood. This resolves the case when $a' \notin bd(T)$ has a connected *i*-neighborhood and, by the same arguments, the case where $a'' \notin bd(T)$ has a connected *i*-neighborhood. We therefore assume that a' and a'' both have a disconnected *i*-neighborhood or are in bd(T).

Suppose a' has a disconnected *i*-neighborhood. Let d' and f' be two vertices in different connected components of $N(a') \cap P_i$ such that, when traversing N(a') beginning with b' followed by c', d' is encountered before f'. When $a' \notin bd(T)$, one path from d' to f' in N(a) must contain b' and c', and the other must contain some vertex $e' \in T$ where $e' \notin P_i$. See Figure 37b for an example, though note this not the only possibility for N(a'). We first consider the case where $a' \notin bd(T)$ and $e' \in P_j$. Then, we show how the case $a' \in bd(T)$ can be resolved by looking at a'' instead; much of this argument resolves reducing to previously solved cases with a'' replacing a'. Our final case then considers when neither a' nor a'' is in bd(T) and e' and the similarly-defined e'' are both in P_i .

Subcase: $a' \notin bd(T)$, $e' \in P_j$. We first consider the case where $a' \notin bd(T)$ and $e' \in P_j$. Look at any path from c' to e' in P_j ; together with a', this path forms a cycle C. Note P_l cannot be inside this cycle because P_l contains boundary vertices, notably all three corners of T. Let S_1 be the component of $P_i \setminus a$ inside this cycle, and note $S_1 \cap bd(T) = \emptyset$. By Condition (I) of Lemma 15, there exists a vertex $v \in S_1$ that can be removed from S_1 and added to another district; because




Figure 37: Figures from the proof of Lemma 58. In these images, P_i is red, P_j is blue, P_l is yellow, and vertices whose district assignment is not yet determined are black. (a) When a', b', c' is a tricolor triangle and $a' \notin bd(T)$, an example of when a' has a connected *i*-neighborhood and a disconnected *l*-neighborhood. (b) When a', b', c' is a tricolor triangle and $a' \notin bd(T)$, an example of when a' has a disconnected *i*-neighborhood; e' may be in P_j or P_l .

 P_l is outside C, we must be able to add v to P_j .

We next focus on $c' \in P_j$. First, suppose removing c' from P_j and adding it to P_l is valid; if it is, we do so. This will not change the fact that v can be removed from S_1 , but it may change which district v can be added to. If v can now be added to P_j , we do so and reach a balanced partition. If v can now be added to P_l we do so; in this case, P_l now has one more than its ideal number of vertices. Now the district with one too many vertices contains a corner vertex (in fact, three corner vertices) of T, and we apply a rebalancing step as above. In either case, we can reach a balanced partition if c' can be added to P_l .

Next, we assume c' cannot be added to P_l , meaning c' must have a disconnected j-neighborhood or a disconnected *l*-neighborhood. Note because we have assumed $P_j \cap bd(T) = \emptyset$, $c' \notin bd(T)$. First, suppose c' has a disconnected *l*-neighborhood, and show it must also have a disconnected *j*-neighborhood We know b' is in one component of $N(c') \cap P_l$, and let g' be in a different component of $N(c') \cap P_l$. Consider the cycle C' formed by any path in P_l from b' to g' together with c'. Note P_i must be entirely outside C', as $P_i \cap bd(T)$ is not empty (it contains vertex a). Consider the path in N(c') from b' to g': This path must contain a vertex not in P_l because b' and g' are in different components of $P_l \cap N(c')$; can't contain a vertex outside T because $c' \notin bd(T)$; can't contain a vertex of P_i because P_i is outside C'; so must contain a vertex of P_j . Therefore c' has a neighbor in P_j inside C'. However c' must also have a neighbor in P_j outside C, namely it's neighbor in cycle C; recall cycle C consists of any path from c' to e' in P_i together with a. Note e' cannot be inside C' because it's adjacent to $a' \in P_i$, so any path from c' to e' in P_j must begin with a neighbor of c' in P_i that is outside C'. Because c' has a neighbor in P_i inside C' and a neighbor in P_j outside C', c' must have a disconnected j-neighborhood. Because we have shown whenever c' has a disconnected *l*-neighborhood it also has a disconnected *j*-neighborhood, it suffices to resolve the case when c' has a disconnected *j*-neighborhood, which we now do.

Suppose c' has a disconnected *j*-neighborhood. We let S_2 be the component of $P_j \setminus c'$ that does not contain any vertices of C, and do cases for whether S_2 is inside or outside of C.

If S_2 is outside C, we use the Unwinding Lemma, Lemma 29, with P_i in place of P_1 and P_j in place of P_2 . This lemmas applies to P_i and P_j because $S_1 \cap bd(T) = \emptyset$ because S_1 is inside C; $S_2 \cap bd(T) = \emptyset$ because $P_j \cap bd(T) = \emptyset$; and S_1 and S_2 are not adjacent because one is inside C and the other is outside C. There exists a sequence of moves through nearly balanced partitions after which (1) the partition is balanced, (2) all vertices in S_1 have been added to P_j , or (3) all vertices of S_2 have been added to P_i . In these moves only vertices in S_1 and S_2 have been reassigned, and in outcomes (2) and (3) the resulting partition has $|P_i| = k_i + 1$ and $|P_j| = k_j$. If outcome (1) occurs, we are done. If outcome (2) occurs, now a' has a connected *i*-neighborhood, a case we have already considered and resolved above. If outcome (3) occurs and outcome (2) does not occur, now c' has a connected *j*-neighborhood. As we already saw it's impossible for c' to have a connected *j*-neighborhood but a disconnected *l*-neighborhood, this means c' must now have a connected *l*-neighborhood as well. This means c' can be added to P_l . Additionally, because what remains of component S_1 is not empty and therefore still contains a removable vertex, we can remove that vertex from P_i and add it to P_j , reaching a balanced partition.

If S_2 is inside C, we instead use Lemma 32 applied to cycle C and district P_j ; cycle C consists entirely of vertices in district j except for one vertex, $a' \in P_i$. All vertices enclosed by C are in P_i or P_j . We focus on the vertex c' which is adjacent to a' in C, and note that $N_C(c') \cap P_j$ must be disconnected because component S_2 of $P_j \setminus c'$ is inside C. By Lemma 32, there exists a recombination step for P_i and P_j , only changing the district assignment of vertices enclosed by Cand leaving $|P_j|$ and $|P_i|$ unchanged, after which $N_C(c') \cap P_j$ is connected. This means that c' now has a connected j-neighborhood, and just as above there exists a sequence of two additional steps leading to a balanced partition, adding c' to P_l and adding a vertex of the new component of $P_i \setminus a'$ inside C to P_j .

If a'' and e'', with e'' defined similarly to e', satisfy $a'' \notin bd(T)$ and $e'' \in P_j$, there also exists a sequence of moves reaching a balanced partition, replacing c' in the arguments with c'', etc.

Subcase: $a' \in bd(T)$. Suppose $a' \in bd(T)$, meaning one of the two tricolor triangles in T contains a vertex of bd(T) (in fact, two vertices of the tricolor triangle must be in bd(T), though we will not need this fact). In this case, we look at the other tricolor triangle, consisting of vertices $a'' \in P_i$, $b'' \in P_l$, and $c'' \in P_j$. Because of how N(a') must look, shown in Figure 36(d,e), it's impossible to have a' = a''. Because P_i contains exactly one boundary vertex, a', we therefore know $a'' \notin bd(T)$. If a'' has a connected *i*-neighborhood, this case is resolved above (for a', but the same arguments apply), so we assume a'' has a disconnected *i*-neighborhood. Let d'' and f'' be two vertices in different connected components of $N(a'') \cap P_i$. Then one path from d'' to f'' in N(a) must contain b'' and c'', and the other must contain some vertex $e'' \in T$ where $e'' \notin P_i$. If $e'' \in P_j$, this subcase is resolved above (for a' and e', but the same arguments apply). Therefore we assume $e'' \in P_l$. In this case, look at any path from b'' to e'' in P_l , which together with a'' forms a cycle C. Let S_1 be the component of $P_i \setminus a''$ inside this cycle. There exists a vertex $v \in S_1$ that can be removed from S_1 and added to another district by Condition (I) of Lemma 15. Note that P_j must be outside of C, because there exists a path from $c' \in P_j$ to bd(T) (via a') not using any vertices of P_l . Therefore it must be that v can be added to P_l , so we do so and reach a balanced partition.

Subcase: $a' \notin bd(T)$, $a'' \notin bd(T)$, $e' \in P_l$, $e'' \in P_l$. This is the final case that must be considered. Let \overline{Q} be any path from a' to a'' in P_i . Let S'_1 be the component of $P_i \setminus a'$ not containing Q, and let S''_1 be the component of $P_i \setminus a''$ not containing Q. At least one of S'_1 and S''_1 must contain no vertices of bd(T) because they are disjoint and P_i only contains one vertex of bd(T). Without loss of generality we assume it's S'_1 that contains no vertices of bd(T), and we now call this component S_1 . Consider any path from b' to e' in P_l which together with a' forms a cycle C. Note that P_j must be outside this cycle because there exists a path from P_j to bd(T) not containing any vertices of C, namely from c'' to a'' and then through P_i to a. Additionally, S_1 must be inside this cycle, as $a \in bd(T)$ must be in the other component of $P_i \setminus a'$ that is not S_1 . We know S_1 must have a vertex that can be removed from P_i and added to another district by Condition (I) of Lemma 15, and this vertex (which is inside C) must be able to be added to P_l , because P_j is entirely outside C. This produces a balanced partition, as desired.

This concludes our proof that from any nearly balanced partition, there exists a sequence of moves producing a balanced partition.

This is sufficient to prove our main theorem.

Theorem 59 (Main Theorem, also stated as Theorem 1). G_{Ω} is connected.

Proof. G_{Ω} is the graph whose vertices are the balanced and nearly balanced partitions of T into three simply connected districts with ideal sizes k_1 , k_2 , and k_3 . Two partitions are adjacent in G_{Ω} (connected by an undirected edge) if a recombination move can transform one into another. By Lemma 58, from any nearly balanced partition there exists a sequence of moves producing a balanced partition. By Lemma 56 and Lemma 57, from any balanced partition there exists a sequence of moves producing one of the six ground states. Because it is straightforward to move among the six ground states with recombination moves, this proves that G_{Ω} is connected.

5 Diameter Bound

Our proof that G_{Ω} is connected is constructive, meaning for any two partitions we find a path between them in G_{Ω} . A natural next question is to ask about the lengths of these paths, which we answer here. This result is stated in terms of n, the side length of the triangle T, and it is worth recalling that triangle T contains $n(n+1)/2 = O(n^2)$ vertices.

Lemma 60. (Theorem 2) For any two partitions σ and τ in Ω , the distance between σ and τ in G_{Ω} is $O(n^3)$.

Proof. We first analyze how many steps are required to transform any balanced partition σ into a ground state partition. Without loss of generality, suppose in σ the vertex $C_1 \in P_1$. The number of steps in the sweep-line process is $O(k_1) = O(n^2)$. In each step of the sweep line process, adding a vertex of P_1 to C_i could require at most on tower move. A tower move could be comprised of up to O(n) individual recombination steps, one at each level of the tower.

We now consider how many recombination steps are required for the rebalancing step. We note that, as written, the Unwinding Lemmas (Lemmas 29 and 30) require $O(k_1 + k_2)$ flip moves. However, all of these flip moves (except possibly the last, which adds a vertex to P_3) only require moving vertices between P_1 and P_2 : therefore, all of the flip steps described carefully in the lemma's proof can in fact be accomplished with one recombination step which jumps directly to either the final partition (if no vertex is added to P_3 during this process, which is Outcome (2) or (3)) or to the step before a single flip step adds a vertex tp P_3 (as in Outcome (1)). This means that using an Unwinding Lemma requires only 1 or 2 recombination steps, or O(1) recombination steps overall. The cycle recombination lemmas (Lemmas 32 and 33) similarly only require 1 recombination step. Each of the four cases (Case A, Case B, Case C, Case D) requires at most O(1) flip moves, O(1)applications of an unwinding lemma, and/or O(1) applications of a cycle recombination lemma. As each can be accomplished with O(1) recombination moves, this means at most O(1) recombination moves are required to rebalance a partition during the sweep line process. In total, this means the sweep line process accomplishing $C_{<i} \subseteq P_1 \subseteq C_{\lei}$ (Lemma 56) takes $O(n^3)$ steps: in each of $O(n^2)$ iterations, at most O(n) + O(1) = O(n) recombination moves are performed.

Once we have satisfied $C_{\langle i} \subseteq P_1 \subseteq C_{\leq i}$, reaching the ground state σ_{123} (as described in Lemma 57) requires at most O(n) additional recombination steps: two for each vertex of $P_1 \cap C_i$ that must be moved up within column *i*, plus one final recombination of P_2 and P_3 . Careful analysis of Lemma 58 shows that, similar to our rebalancing process, it takes at most O(1) flip moves, O(1) unwinding steps, and/or O(1) cycle recombinations to transform an arbitrary nearly balanced partition into a balanced partition. In all, this means that $O(1) + O(n^3) + O(n) = O(n^3)$ recombination moves can be used to move from any partition - balanced or nearly balanced - to a ground state.

Altogether, for two arbitrary partitions σ and τ , it takes $O(n^3)$ recombination moves to transform σ into a ground state; O(1) recombination steps to move among ground states; and $O(n^3)$ recombination moves to transform that ground state into τ . As $O(n^3) + O(1) + O(n^3) = O(n^3)$, this proves the theorem.

Theorem 61. The diameter of G_{Ω} is $O(n^3)$.

Proof. This follows immediately from Lemma 60 and the definition of diameter.

Acknowledgements

The author thanks Jamie Tucker-Foltz and Dana Randall for fruitful discussions during the preparation of this manuscript. S. Cannon is supported in part by NSF grants CCF-2104795 and DMS-1803325.

References

- Hugo A. Akitaya, Andrei Gonczi, Diane L. Souvaine, Csaba D. Tóth, and Thomas Weighill. Reconfiguration of polygonal subdivisions via recombination. 2023. Preprint. Available at https://arxiv.org/abs/2307.00704.
- [2] Hugo A. Akitaya, Matthew D. Jones, Matias Korman, Oliver Korten, Christopher Meierfrankenfeld, Michael J. Munje, Diane L. Souvaine, Michael Thramann, and Csaba D. Tóth. Reconfiguration of connected graph partitions. *Journal of Graph Theory*, 102(1):35–66, 2023.
- [3] Hugo A. Akitaya, Matias Korman, Oliver Korten, Diane L. Souvaine, and Csaba D. Tóth. Reconfiguration of connected graph partitions via recombination. *Theoretical Computer Science*, 923:13–26, 2022.
- [4] Eric Autry, Daniel Carter, Gregory Herschlag, Zach Hunter, and Jonathan C. Mattingly. Metropolized forest recombination for Monte Carlo sampling of graph partitions. SIAM Journal on Applied Mathematics, 2023. To appear. Available at https://arxiv.org/abs/1911. 01503v2.
- [5] Eric A. Autry, Daniel Carter, Gregory Herschlag, Zach Hunter, and Jonathan C. Mattingly. Metropolized multiscale forest recombination for redistricting. *Multiscale Modeling & Simula*tion, 19(4):1885–1914, 2021.
- [6] Amariah Becker, Daryl R. DeFord, Dara Gold, Sam Hirsch, Mary E. Marshall, and Jessica Ring Amunson. Brief of Computational Redistricting Experts as *amici curiae* in support of Appellees and Respondents. Merrill v. Milligan; Merrill v. Caster; United States Supreme Court, 2022. Nos. 21-1086, 21-1087. Available at http://www.supremecourt.gov/DocketPDF/21/21-1086/230272/20220718153650363_ 21-1086%2021-1087%20bsac%20Computational%20Redistricting%20Experts.pdf, 2022.
- [7] Amariah Becker, Moon Duchin, Dara Gold, and Sam Hirsch. Computational redistricting and the Voting Rights Act. *Election Law Journal: Rules, Politics, and Policy*, 20(4):407–441, 2021.

- [8] Sophia Caldera, Daryl DeFord, Moon Duchin, Samuel C Gutekunst, and Cara Nix. Mathematics of nested districts: The case of Alaska. *Statistics and Public Policy*, pages 1–22, 2020.
- [9] Sarah Cannon. Irreducibility of recombination Markov chains in the triangular lattice. In SIAM Conference on Applied and Computational Discrete Algorithms (ACDA23), pages 98– 109, 2023.
- [10] Sarah Cannon, Joshua J. Daymude, Dana Randall, and Andréa W. Richa. A Markov chain algorithm for compression in self-organizing particle systems. In *Proceedings of the 2016 ACM* Symposium on Principles of Distributed Computing (PODC), pages 279–288, 2016.
- [11] Sarah Cannon, Moon Duchin, Dana Randall, and Parker Rule. Spanning tree methods for sampling graph partitions. 2022. Preprint. Available at https://arxiv.org/abs/2210.01401.
- [12] Sarah Cannon, Ari Goldbloom-Helzner, Varun Gupta, JN Matthews, and Bhushan Suwal. Voting rights, Markov chains, and optimization by short bursts. *Methodology and Computing* in Applied Probability, 25(36), 2023.
- [13] Sarah Cannon, Wesley Pegden, and Jamie Tucker-Foltz. Sampling balanced forests of grids in polynomial time. 2023. Preprint. Available at https://arxiv.org/abs/2310.15152.
- [14] Moses Charikar, Paul Liu, Tianyu Liu, and Thuy-Duong Vuong. On the complexity of sampling redistricting plans. Preprint. Available at https://arxiv.org/abs/2206.04883.
- [15] Jowei Chen, Christopher S. Elmendorf, Ruth Greenwood, Theresa J. Lee, Nicholas O. Stephanolpoulos, and Christopher S. Warshaw. Brief of *amici curiae* Professors Jowei Chen, Christopher S. Elmendorf, Nicholas O. Stephanolpoulos, and Christopher S. Warshaw in support of Appellees/Respondents. Merrill v. Milligan; Merrill v. Caster; United States Supreme Court, 2022. Nos. 21-1086, 21-1087. Available at http://www.supremecourt.gov/DocketPDF/21/21-1086/230239/20220718132621523_91539%20HARVARD%20BRIEF%20PR00F3.pdf, 2022.
- [16] Jowei Chen and Jonathan Rodden. Unintentional gerrymandering: Political geography and electoral bias in legislatures. *Quarterly Journal of Political Science*, 8:239–269, 2013.
- [17] Jowei Chen and Jonathan Rodden. Cutting through the thicket: Redistricting simulations and the detection of partian gerrymanders. *Election Law Journal*, 14(4), 2015.
- [18] Jowei Chen and Nicholas O. Stephanopoulos. The race-blind future of voting rights. The Yale Law Journal, 130(4), 2021.
- [19] Maria Chikina, Alan Frieze, Jonathan Mattingly, and Wesley Pegden. Separating effect from significance in Markov chain tests. *Statistics and Public Policy*, 7, 2020.
- [20] Maria Chikina, Alan Frieze, and Wesley Pegden. Assessing significance in a Markov chain without mixing. Proceedings of the National Academy of Sciences, 114(11):2860–2864, 2017.
- [21] Jeanne N. Clelland, Nicholas Bossenbroek, Thomas Heckmaster, Adam Nelson, Peter Rock, and Jade VanAusdall. Compactness statistics for spanning tree recombination. Preprint. Available at https://arxiv.org/abs/2103.02699, 2021.
- [22] Daryl DeFord and Moon Duchin. Redistricting reform in Virginia: Districting criteria in context. Virginia Policy Review, XII:120–146, Spring 2019.

- [23] Daryl DeFord, Moon Duchin, and Justin Solomon. Comparison of districting plans for the Virginia House of Delegates. White Paper. Available at https://mggg.org/VA-report.pdf, 2018.
- [24] Daryl DeFord, Moon Duchin, and Justin Solomon. A computational approach to measuring vote elasticity and competitiveness. *Statistics and Public Policy*, 7(1):69–86, 2020.
- [25] Daryl DeFord, Moon Duchin, and Justin Solomon. Recombination: A Family of Markov Chains for Redistricting. *Harvard Data Science Review*, 3(1), 2021.
- [26] Reinhard Diestal. Graph Theory. Graduate Texts in Mathematics. Springer, 4th edition, 2010.
- [27] Moon Duchin. Explainer: Compactness, by the numbers. In Moon Duchin and Olivia Walch, editors, *Political Genetry: Rethinking Redistricting in the US with Math, Law, and Everything* In Between, chapter 1, pages 29–35. Birkhäuser Books, 2022.
- [28] Moon Duchin. Introduction. In Moon Duchin and Olivia Walch, editors, *Political Geometry*, chapter 0, pages 1–28. Birkhäuser Books, 2022.
- [29] Moon Duchin, Jeanne Clelland, Daryl DeFord, Jordan Ellenberg, Tyler Jarvis, Nestor Guillen, Dmitry Morozov, Elchanan Mossel, Dana Randall, Justin Solomon, Ari Stern, Guy-Uriel Charles, Luis Fuentes-Rohwer, Anna Dorman, Dana Paikowsky, and Robin Tholin. Amicus brief of mathematicians, law professors, and students in support of appellees and affirmance. Rucho v. Common Cause, United States Supreme Court, 2019. Available at https://mggg.org/SCOTUS-MathBrief.pdf, 2019.
- [30] Moon Duchin and Douglas M. Spencer. Models, Race, and the Law. The Yale Law Journal, 130:744–797, 2021.
- [31] Moon Duchin and Bridget Tenner. Discrete geometry for electoral geography. Available at https://arxiv.org/abs/1808.05860.
- [32] Benjamin Fifield, Michael Higgins, Kosuke Imai, and Alexander Tarr. Automated redistricting simulation using Markov chain Monte Carlo. Journal of Computational and Graphical Statistics, 29(4):715–728, 2020.
- [33] Alan Frieze and Wesley Pegden. Subexponential mixing for partition chains on grid-like graphs. In Proceedings of the 2023 Annual ACM-SIAM Symposium on Discrete Algorithms (SODA), pages 3317–3329, 2023.
- [34] Nikhil Garg, Wes Gurnee, David Rothschild, and David Shmoys. Combatting gerrymandering with social choice: The design of multi-member districts. In *Proceedings of the 23rd ACM Conference on Economics and Computation*, EC '22, page 560–561, New York, NY, USA, 2022. Association for Computing Machinery.
- [35] Metric Geometry and Gerrymandering Group. The known sizes of grid metagraphs. Available at mggg.org/table.
- [36] Wes Gurnee and David B. Shmoys. Fairmandering: A column generation heuristic for fairnessoptimized political districting. In Proceedings of the 2021 SIAM Conference on Applied and Computational Discrete Algorithms (ACDA21), pages 88–99, 2021.

- [37] Gregory Herschlag, Han Sung Kang, Justin Luo, Christy Vaughn Graves, Sachet Bangia, Robert Ravier, and Jonathan C. Mattingly. Quantifying gerrymandering in North Carolina. *Statistics and Public Policy*, 7(1):452–479, 2020.
- [38] Michael Luby, Dana Randall, and Alistair Sinclair. Markov chain algorithms for planar lattice structures. *SIAM Journal on Computing*, 31(1):167–192, 2001.
- [39] Cory McCartan and Kosuke Imai. Sequential Monte Carlo for sampling balanced and compact redistricting plans. Submitted. Available at https://arxiv.org/abs/2008.06131.
- [40] Metric Geometry and Gerrymandering Group. Study of voting systems for Santa Clara, CA. White Paper. Available at https://mggg.org/SantaClara.pdf, 2018.
- [41] Metric Geometry and Gerrymandering Group. Findings on the City of Lowell's election systems. Technical Report. Available at https://mggg.org/lowell, 2019.
- [42] Metric Geometry and Gerrymandering Group. Study of reform proposals for Chicago City Council. Technical Report. Available at https://mggg.org/chicago, 2019.
- [43] Shunhao Oh, Dana Randall, and Andréa W. Richa. Brief Announcement: Foraging in Particle Systems via Self-Induced Phase Changes. In Christian Scheideler, editor, 36th International Symposium on Distributed Computing (DISC 2022), volume 246 of Leibniz International Proceedings in Informatics (LIPIcs), pages 51:1–51:3, Dagstuhl, Germany, 2022. Schloss Dagstuhl – Leibniz-Zentrum für Informatik.
- [44] Jamie Tucker-Foltz. Locked polyomino tilings. 2023. Preprint. Available at https://arxiv. org/abs/2307.15996.
- [45] Zhanzhan Zhao, Cyrus Hettle, Swati Gupta, Jonathan Christopher Mattingly, Dana Randall, and Gregory Joseph Herschlag. Mathematically quantifying non-responsiveness of the 2021 Georgia Congressional districting plan. In *Equity and Access in Algorithms, Mechanisms, and Optimization*, EAAMO '22. Association for Computing Machinery, 2022.