Fukushima tritiated water release - What is the polemic all about?

Hans Peter Beck

Laboratory of High Energy Physics, University of Bern, Sidlerstr. 5, Bern, 3012, Switzerland.

Abstract

A mere amount of 2.2 grams (780 TBq) of tritium, diluted in $1.25 \cdot 10^6$ m³ water, contained in 1047 tanks at the Fukushima Daiichi nuclear power plant are being released to the Pacific Ocean. The operation is scheduled to last over **30 years**, with not more than releasing **62 mg** (**22 TBq**) of tritium annually. The outcry in the world's press and the world's population is huge and countries like e.g. China are protesting aloud and are even banning Japanese seafood being sold in their domestic market. The outcry is real, the perceived fears are real, the havoc created on the Japanese fish market is real, but the danger is non-existing. The panic results from over-regulations initiated by the International Commission on Radiological Protection (ICRP) and similar bodies worldwide, prohibiting a reliable assessment of dangers and are thereby also preventing a solid risk analysis of real dangers.

1 The tsunami that changed it all

On 11 March 2011 a magnitude 9.1 undersea earthquake in the Pacific Ocean triggered a tsunami that with a height of 14 m when reaching Japan's Pacific coastline brought unbound destruction. 20'000 lives were lost, entire towns were devastated, and the tsunami was also at the cause of the Fukushima Daiichi nuclear disaster [1]. The nuclear reactors shut down automatically upon registration of the earthquake, but the reactor cores still needed ongoing cooling. Flooding of the area caused the failure of the emergency power generators and resulted in a loss of reactor core cooling that finally led to nuclear meltdowns. The released heat from the meltdown was at the cause of hydrogen explosions, where reactor core material from three reactor

cores was carried into the atmosphere or directly washed out into the ocean.

Regarding radiation exposure, 96% of the workers at Fukushima Daiichi NPP were exposed to less than 50 mSv. A total radiation dose of greater than 200 mSv was observed in nine workers. Of these, two workers were exposed to greater than 600 mSv, with 679 mSv being the highest. There were no deaths from radiation exposure in the immediate aftermath of the incident [2].

2 The problems with Linear No-Threshold and ALARA

Over 110'000 residents in the surrounding areas were evacuated, causing 2'268 non-radiation disaster-related deaths due to many stress factors implied [3]. On the long-term impact, the maximum predicted eventual cancer mortality and morbidity estimate according to the scientifically flawed and heavily disputed linear no-threshold (LNT) hypothesis is about 1800 residents [4]. The LNT hypothesis of ionizing radiation-induced mortality and morbidity assumes that every increment of radiation dose, no matter how small, constitutes an increased cancer risk for humans. LNT is presently the most widely applied model for radiation risk assessment. However, no adverse health effects among Fukushima residents have been documented that are directly attributable to radiation exposure from the Fukushima Daiichi nuclear power station accident [5]. LNT is at the base of all radioprotection measures and regulations, but LNT completely ignores the body's capability to heal any damage made to any of its cells [6-9]. LNT's base assumption is that radiation damage accumulates over time without any healing process taking place. LNT also turns a blind eye to the rate at which radiation is absorbed, and diligently ignores whether a given amount of radiation is absorbed in a fraction of a second or is accumulated evenly over the full course of a year.

A wide range of literature exists, which is based on empirical data collected over decades, shows LNT overestimates effects of low-level radiation by orders of magnitude - see e.g. [6-9] and references mentioned therein. The Swiss Federal Office for Public Health states in [10] still carefully that "the minimum dose at which an effect can be detected varies according to the observation of the collective and is around 100 mSv" and Ref. [7] reports that low dose rates are even beneficial, in stark contrast to the LNT hypothesis: "low dose rates improve tumour suppression, inhibit cancer formation and protect against neoplastic transformation", which is also confirmed in Ref. [6].

One can argue that LNT's intention is to be safe, and radiation shall be as low as reasonably achievable, also called ALARA [11]. However, ALARA ignores known empirical molecular biology data [6, 7, 9] and ignores other risk factors other than radiation exposure that need to be factored in when making decisions to mitigate harm or when defining regulations to mitigate risks. One easily comes to the conclusion that the evacuation radius around the Fukushima Daiichi plant was way too big and

that evacuated people could have reoccupied their homes rather quickly within weeks, after the most active short-lived nuclides have decayed, and that the current LNT and ALARA based scheme created a lot of harm unnecessarily.

3 Clean-up work

The cleaning of the area around the Daiichi nuclear plant is ongoing still today. Radiation levels have become acceptable in most places or, in some places, are not higher than when flying at cruise altitude in a passenger airplane (2000 - 7000 nSv/h, depending on latitude), Fig. 1.

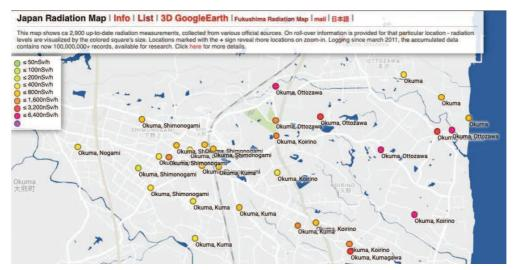


Fig. 1 Japan radiation map as of 1 September 2023, showing radiation measurements in the Fukushima region [12].

Water that was used to cool the melted-down reactor cores got contaminated and is still stored in large tanks at the Daiichi site [13]. Radionuclides in the contaminated water can be and are filtered out, but this is not possible for the tritium dissolved in water. Tritium (T) is chemically identically to hydrogen (H) and binds to oxygen (O), forming tritiated water T-O-H and T-O-T, chemically non-distinguishable from ordinary water H-O-H.

A slow release into the ocean of diluted tritiated water with an activity below 1500 Bq/ ℓ is the agreed way to dispose of the tritiated water, where WHO defines 10'000 Bq/ ℓ as tolerable for drinking water [14]. As an alternative solution, vaporization of the tritiated water into the atmosphere was discussed but not pursued. TEPCO, the Tokyo Electric Power Company that operates the Daiichi nuclear plant and responsible for the cleaning and decontamination, plans to cap the annual level of tritium released at 22 trillion becquerels [22 · 10¹² Bq or 22 TBq] annually over more than 30 years [13].

This release, which started on 24 August 2023, is heavily discussed, and was leading to headlines in major newspapers worldwide. However, releasing tritiated water is common practice, where China who openly condemns Japan for its release of tritiated water is not so quite innocent and regularly releases tritiated water at an order of magnitude higher than the Fukushima tritiated water release, as is reported by the Japanese Government and illustrated in Fig. 2.

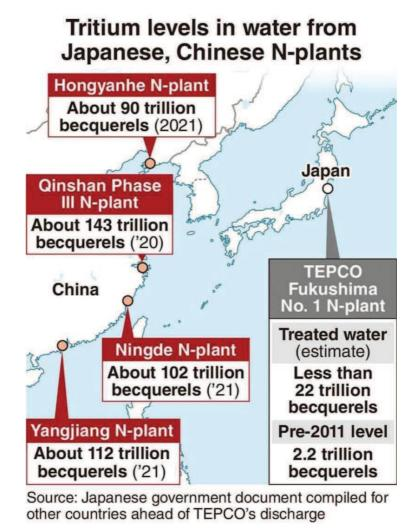


Fig. 2 Annual release of tritiated water in China and at the Fukushima Daiichi site in Japan [15].

4 Estimating the dangers

The question arising is, what is exactly the danger related to tritiated water with an activity of 1500 Bq/ ℓ and of releasing 22 TBq annually to the ocean?

Tritium is a beta emitter with a half-life of 12.32 years. The beta particle, i.e. the decay electron, has an endpoint energy of 18.6 keV, with an average energy of 5.7 keV. Such electrons are immediately slowed down in water and even at their maximum endpoint energy, their maximum range in water is less than 7 μ m before they come to a standstill and can't do any harm anymore. Swimming in tritiated water is completely harmless, as decay electrons are not capable of penetrating the skin's epidermis, which has a thickness of $30-50 \ \mu$ m, even then when a tritium decay shall happen in the ultimate direct vicinity and targeted at 90° to the swimmer's bare skin. Nor can such decay electrons penetrate through fish scales.

Drinking tritiated water is, however, different as the decay electron is ultimately absorbed inside the body. When ingesting tritiated water, the body takes it as ordinary water and passes it through the body's digestive system, where some of it passes fast through the metabolic system and some of it is deposited inside the body's cells, and released after some time. A biological half-time of 10 days for 99.00%, of 40 days for 0.98% and of 350 days for 0.02% of of the ingested tritium is reported in Ref. [16]. A biological half-time of tritium in a human body of $T_{1/2}^{bio} = 12$ days is considered here for simplicity, which covers by a good margin the absorbed dose rate of the small fraction of the ingested tritium that stays long inside the human body.

Drinking one litre of tritiated water with 1500 Bq/ ℓ equates to

$$N_0 = \frac{A}{\lambda} = \frac{A}{\frac{\ln 2}{T_{1/2}}} = \frac{1500 \text{ s}^{-1}}{\ln 2} \cdot 12.32 \cdot 365.25 \cdot 86400 \text{ s} = 841 \cdot 10^9$$

ingested tritium nuclei. Where $A = 1500 \text{ s}^{-1}$ is the activity, λ the decay constant, and $T_{1/2} = 12.32$ years is the half-life of tritium that needs to be converted in units of second.

The number of tritium decays, during the time these ingested nuclei reside in the body, follows as

$$N_{\text{decay}} = \int_0^\infty \lambda \ N_0 \ e^{-\lambda_{\text{bio}}t} \ e^{-\lambda t} \ dt = N_0 \frac{\lambda}{\lambda_{\text{bio}} + \lambda} = 0.0027 \cdot N_0 = 2.2 \cdot 10^9,$$

where $\lambda_{\rm bio} = \frac{\ln 2}{T_{1/2}^{\rm bio}} = 6.7 \cdot 10^{-7} \, {\rm s}^{-1}$ is the biological decay constant, defining the rate at which tritium is washed out from the human body. With an average energy of $E_{\rm avg} = 5.7$ keV per tritium decay, a total energy dose of $E = N_{\rm decay} \cdot E_{\rm avg} = 12.8 \cdot 10^{12} \, {\rm eV} = 2.0 \cdot 10^{-6} \, {\rm J}$ is thereby absorbed.

Assuming a person to be 80 kg of mass, and the tritium evenly distributed, this results in an energy dose of $D = E/80 \text{ kg} = 26 \cdot 10^{-9} \text{ J kg}^{-1} = 26 \cdot 10^{-9} \text{ Gray}$. The radiative weighting factor for electrons is just one, such that this number is also its equivalent value in units of Sievert. We can therefore conclude that drinking one litre of tritiated Fukushima water results in an absorbed dose of 26 nSv.

If the integration time is limited to the first 24 hours only (rather than to infinity, as performed here above), the number of decays during the first day after ingestion follows as $N_{\rm decay}^{24\rm h} = N_{\rm decay} \cdot (1 - e^{-(\lambda_{\rm bio} + \lambda) \cdot 24\rm h}) = N_{\rm decay} \cdot 5.6\% = 0.13 \cdot 10^9$, leading to an exposure of 1.44 nSv in the first day, and correspondingly, to 1.36 nSv in the following day, etc.

Understanding these values needs some context. For instance, banana are radioactive beta emitters themselves, due to their relatively high level of potassium, and with it, its radioactive variant potassium-40. Eating a single banana leads to an exposure of 100 nSv, which is often referred to as the banana equivalent dose [17]. Eating a single banana, therefore, corresponds already to drinking four (!) litres of tritiated Fukushima water.

In Switzerland, an average person is exposed to 6.1 mSv annually from environmental radiation and medical diagnostic, corresponding to an average rate of 750 nSv/h [18]. This means that drinking 1 litre of tritiated water corresponds to about 120 seconds of an average person's exposure in Switzerland. In turn, when flying at cruise altitude in a commercial airplane, the dose rate is tenfold, due to cosmic radiation. Therefore, drinking one litre of tritiated water corresponds to a few 10s of seconds flight at cruise altitude.

If we took the non-diluted tritiated water instead, which is $1.25 \cdot 10^6 \text{ m}^3$ of tritiated water at an average concentration of 620 kBq/ ℓ and resulting to a total amount of 780 TBq, which by the way corresponds to a mere 2.2 grams (!) of pure tritium, that are being released [13], things become slightly different — but are still not alarming.

Drinking one litre of non-diluted tritiated water with 620 kBq/ ℓ , results to an exposure of 11 μ Sv, equivalent to 16 hours of average exposure in Switzerland, or a 100 minute flight, or eating 11 bananas, which can be spread to eating one banana a day for 11 days.

Releasing 22 TBq annually (62 mg per year (!)) into the ocean, where the tritiated water quickly dilutes to extremely small values does not cause harm in any way. Plastic and other toxic chemical waste that finds its way unhindered into the world's seas in turn are of a real concern. The tritium vanishes with a half-life of 12.32 years, where toxic chemicals and other waste stay.

The time it takes to release the full amount of the tritiated water can be estimated by 780 TBq $\cdot (1 - \alpha t) \cdot e^{-\lambda t} < 22$ TBq, where $\alpha = 22/780$ year⁻¹ is the annual release rate, t is time, and λ is the tritium decay rate. When the remaining

amount has reached 22 TBq the final year has come. After ~ 31 years, all the tritiated water will be released, four years shorter than a simple estimate from dividing 780 TBq / 22 TBq year⁻¹ = 35.5 years would result in and taking into account the tritium that will decay while still being inside the tanks.

5 A brief history of radiation protection

Drinking the full amount of 2.2 g tritium (780 TBq) leads to a lethal dose.

$$N_0 = \frac{A}{\lambda} = \frac{780 \cdot 10^{12} \text{ s}^{-1}}{\ln 2} \cdot 12.32 \cdot 365.25 \cdot 86400 \text{ s} = 4.4 \cdot 10^{23}$$

tritium nuclides would be absorbed, of which a small fraction decays in the first 24 hours:

$$N_{\text{decay}}^{24\text{h}} = \int_{0}^{24\text{h}} \lambda \ N_0 \ e^{-\lambda_{\text{bio}}t} \ e^{-\lambda t} \ dt = N_0 \ \frac{\lambda}{\lambda_{\text{bio}} + \lambda} \cdot (1 - e^{-(\lambda + \lambda_{\text{bio}}) \cdot 24\text{h}})$$
$$= 0.15 \cdot 10^{-3} \cdot N_0 = 6.5 \cdot 10^{19}.$$

These lead to an absorbed energy in the first day of

 $E^{24\rm h}=N_{\rm decay}^{24\rm h}\cdot E_{\rm avg}=3.7\cdot10^{23}~{\rm eV/day}=60~{\rm kJ/day}$, corresponding to an absorbed dose of

$$D^{24h} = E^{24h}/80 \text{ kg} = 745 \text{ J kg}^{-1} \text{ day}^{-1} = 745 \text{ Gray}/\text{day} = 745 \text{ Sv}/\text{day}.$$

This dose is definitely and undisputedly deadly! - But what dose would be tolerable not causing harm?

Defining what levels of absorbed dose are acceptable and non-harming has a long history, of which here only the time after the end of World War II is briefly recapitulated. In 1951, the International Commission on Radiological Protection (ICRP) dose rate limit for the general public was set to 4.4 mSv/week (which was defined as 0.5 Röntgen per week in the then used units), which leads to an average of 0.63 mSv/day [19]. From this, the then tolerated dose would have resulted in ingesting 1.8 μ g tritium (0.66 GBq) to be safe. This amount of tritium is contained in 1060 litres of concentrated tritiated water inside the Fukushima tanks - or in 440'000 litres of the diluted tritiated water at 1500 Bq/ ℓ — still at the tolerable radiation dose as they were valid in 1951 !

Ever since 1951, ICRP's recommendations were made more stringent - never on empirical data, but always based on the LNT hypothesis and the ALARA principle. Indeed, in the report of Sub-Committee I in the 1954 recommendations, it was stated that 'since no radiation level higher than the natural background can be regarded as absolutely "safe", the problem is to choose a practical level that, in the light of present knowledge, involves a negligible risk'. However, the Commission had not rejected the possibility of a threshold for stochastic effects [19]. In 1959, ICRP's publication 1 [20] appeared, defining a new limit of 50 mSv/y for nuclear workers and 5 mSv/y for the public. ICRP's publication 9 [21], recommended in 1966 that 'all doses be kept as low as is readily achievable, economic and social consequences being taken into account' and publication 22 [22] reported in 1973 that 'the optimum level of protection might be found by means of differential cost-benefit analysis and that the principle described in Paragraph 52 of Publication 9 was the principle of optimisation of protection.', which is referring to keep radiation doses as low as is readily achievable. Publication 26 [23] from 1977 finally set the limit to 5 mSv/y for nuclear workers and 1 mSv/y for the public, again based on principles of reducing radiation as much as possible, arguing on ethical grounds, under the assumption of the LNT hypothesis.

Applying 1 mSv/y results in an average of 2.7 μ Sv/d. Hence, ingesting 8 ng of tritium is still today considered tolerable, if no other exposures are assumed. This allows drinking 4.6 litres of the concentrated tritiated water at 620 kBq/ ℓ , or drinking of close to 2'000 litres of the diluted tritiated water at 1500 Bq/ ℓ !

Certainly, keeping radiation doses low is good intention of ICRP and similar bodies. However, if the derived limits are not based on scientifically, empirically collected data, but are based only on assumptions such as LNT and on a principled fear, regulations become biased towards other avoidable hazards. The non-necessary evacuation of 110'000 people following the Fukushima accident and causing stress-related deaths, where zero radiation-related deaths are to be mourned, is such an example [3].

Another example follows from the turning off of functional electricity-producing nuclear power plants from a principled fear of radiation, as e.g. Germany does. To compensate for the lost electricity production, Germany reactivates old coal plants [24], emitting huge amounts of CO_2 into the atmosphere. Although filtering systems are employed at modern coal plants, the environment is still polluted with fly ashes that are not only also radioactive themselves, but due to micro particles released, are at the cause of lung diseases, cardio-vascular problems and premature deaths, as is shown in Fig. 3 and discussed in [25]. Over 24 (30) premature deaths are to be mourned per TWh of generated electricity from coal (brown coal), but this could be $\mathcal{O}(1000)$ times less if electricity is produced from nuclear power instead, where disasters like Chernobyl and Fukushima have already been accounted for [25].

The LNT hypothesis and the ALARA principle deserve a deep reevaluation, and possibly need to be abolished to make place to new and better suiting regulations [6–9]. Indeed, no radiation harming effects can be detected below $\sim 100 \text{ mSv}$ [10], and Refs. [6, 7], to name only two, report about beneficial effects of low-dose-rate radiation. ICRP's publication 9 [21], recommended in 1966 that 'economic and social consequences being taken into account', when it introduced the ALARA principle. It seems that economic and social consequences have been forgotten all about when evacuations are ordered unnecessarily, when nuclear power plants have to give way to reactivating old coal plants, or when the resources spent to handle 2.2 grams of tritium are nowhere in balance to the extremely limited danger these 2.2 grams effectively pose.







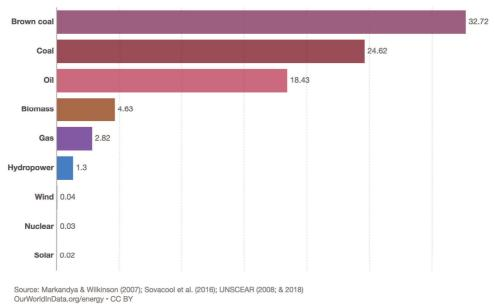


Fig. 3 Mortality from electricity production by energy source [25].

6 Conclusion

In conclusion, the Fukushima disaster could have been prevented with better protection of the emergency cooling system. The core meltdowns caused wider damage that, however, is still a local disaster, but not a world crisis [4, 5], where Ref. [4] calculates mortality and morbidity numbers for various world regions based on LNT, while also criticising its use at low-dose rates. The evacuation of the surrounding population was causing severe stress-related harm [2] and was most likely unnecessary. This is easy to say in the aftermath, but a different and more reasonable approach could have been taken if LNT, ALARA, and the principled fear of radiation would not have prevented proper risk assessment and sensible decision taking.

The release of 2.2 g (780 TBq) of tritiated water is of zero concern at the current rate and activities - 62 mg/a (22 TBq/a) over more than 30 years. Releasing tritiated water is also a standard procedure done by many countries, including China. The released water is of drinking water quality, as defined by WHO [14].

Tritium is produced naturally when cosmic rays penetrate through the atmosphere, and therefore, water collected from rain has a tiny activity of about $1-2 \text{ Bq}/\ell$ just from tritium alone [26]. These, together with other radiocative nuclides constantly produced in the high atmosphere, enter the oceans when it rains, these also rain on our heads and these we also drink on a daily basis. The annual global precipitation volume is about $5 \cdot 10^{14}$ m³ [27], and hence, $\mathcal{O}(10^6)$ TBq of tritium rains on Earth annually, dwarfing the Fukushima release by five orders of magnitude.

Plastic and other toxic chemical waste that finds its way unhindered into the world's seas are in turn of a real concern. The tritium vanishes with a half-life of 12.32 years, where toxic chemicals and other industrial waste stays.

Over-regulations from the strict adoption of the flawed linear no-threshold hypothesis and the resulting ALARA principle are at the cause of creating fears that are unnecessary. These are also prohibiting proper risk analyses and the scientific assessment of real dangers. Proper risk assessments are vital in times when decisions need to be taken. An urgent revision of the radio-protection regulatory framework is not easy to achieve, but given the havoc it produces worldwide, it is of a pure necessity.

References

- [1] TEPCO Fukushima Daiichi Nuclear Power Station Accident in 2011, Fukushima Revitalization Station, Fukushima Prefecture Government. https://www.pref. fukushima.lg.jp/site/portal-english/en03-02.html
- [2] Hasegawa, A., Ohira, T., Maeda, M., Yasumura, S., Tanigawa, K.: Emergency responses and health consequences after the fukushima accident; evacuation and relocation. Clinical Oncology 28(4), 237–244 (2016) https://doi.org/10.1016/j. clon.2016.01.002. Fukushima - Five Years On
- [3] Damage Caused by Earthquake and Tsunami, Fukushima Revitalization Station, Fukushima Prefecture Government. https://www.pref.fukushima.lg.jp/site/ portal-english/en03-01.html
- Ten Hoeve, J.E., Jacobson, M.Z.: Worldwide health effects of the fukushima daiichi nuclear accident. Energy Environ. Sci. 5, 8743–8757 (2012) https://doi.org/ 10.1039/C2EE22019A
- [5] Sources, Effects and Risks of Ionizing Radiation, UNSCEAR 2020/2021 Report Volume I, United Nations. https://www.unscear.org/unscear/en/publications/ 2020_2021_1.html
- [6] Ricci, P.F., Tharmalingam, S.: Ionizing radiations epidemiology does not support the lnt model. Chemico-Biological Interactions 301, 128–140 (2019) https://doi. org/10.1016/j.cbi.2018.11.014 . Assessing the Scientific Basis of the Linear No Threshold (LNT) Model with Threshold Models for Cancer Risk Assessment of Radiation and Chemicals.
- [7] Tharmalingam, S., Sreetharan, S., Brooks, A.L., Boreham, D.R.: Re-evaluation of the linear no-threshold (lnt) model using new paradigms and modern molecular

studies. Chemico-Biological Interactions **301**, 54–67 (2019) https://doi.org/10. 1016/j.cbi.2018.11.013 . Assessing the Scientific Basis of the Linear No Threshold (LNT) Model with Threshold Models for Cancer Risk Assessment of Radiation and Chemicals.

- [8] Calabrese, E.J., Selby, P.B.: Muller mistakes: The linear no-threshold (lnt) dose response and us epa's cancer risk assessment policies and practices. Chemico-Biological Interactions 383, 110653 (2023) https://doi.org/10.1016/j.cbi.2023. 110653
- [9] O'Connor, M.K.: Risk of low-dose radiation and the beir vii report: A critical review of what it does and doesn't say. Phys Med 43, 153–158 (2017) https:// doi.org/10.1016/j.ejmp.2017.07.016
- [10] Bericht zum Kenntnisstand Betreffend Risiken Ionisierender Strahlung Im Niedrigdosisbereich, Abteilung Strahlenschutz, Bundesamt Für Gesundheit BAG. https://www.bag.admin.ch/bag/de/home/gesund-leben/umweltund-gesundheit/strahlung-radioaktivitaet-schall/strahlung-gesundheit/risikenionisierender-niedrigstrahlung.html
- [11] Hansson, S.O.: Alara: What is reasonably achievable? Radioactivity in the Environment 19, 143–155 (2013) https://doi.org/10.1016/B978-0-08-045015-5.00009-5
- [12] Japan Radiation Map. https://jciv.iidj.net/map
- [13] TEPCO Treated Water Portal Site. https://www4.tepco.co.jp/en/ decommission/progress/watertreatment/index-e.html
- [14] Guidelines for Drinking-water Quality: Fourth Edition Incorporating the First and Second Addenda, World Health Organization. https://www.who.int/ publications/i/item/9789240045064
- [15] Chinese N-plants Releasing Water Containing Tritium at Levels 6.5 Times Higher than Planned Fukushima Discharge, The Japan News. June 23, 2023. https:// japannews.yomiuri.co.jp/world/asia-pacific/20230623-118053/
- Bundy, K., Thériault, B., Lane, R., Burtt, J., Thompson, P.: In: Meyers, R.A. (ed.) Tritium, Health Effects and Dosimetry, pp. 11026–11068. Springer, New York, NY (2012). https://doi.org/10.1007/978-1-4419-0851-3_423
- [17] Connor, N.: What Is Banana Equivalent Dose BED Definition. https://www.radiation-dosimetry.org/what-is-banana-equivalent-dose-bed-definition/
- [18] Radiological Protection Report 2021 vol. ENSI-AN-11280. Swiss Federal Nuclear Safety Inspectorate - ENSI (2022). https://www.ensi.ch/en/documents/ radiological-protection-report-2021-ensi-an-11280/

- [19] Clarke, R.H., Valentin, J.: The history of icrp and the evolution of its policies: Invited by the commission in october 2008. Annals of the ICRP **39**(1), 75–110 (2009) https://doi.org/10.1016/j.icrp.2009.07.009 https://doi.org/10.1016/j.icrp.2009.07.009
- [20] ICRP, 1959. Recommendations of the International Commission on Radiological Protection. Now Known as ICRP Publication 1. Pergamon Press, New York. https://www.icrp.org/publication.asp?id=ICRP%20Publication%201
- [21] ICRP, 1966. Recommendations of the International Commission on Radiological Protection. ICRP Publication 9. Pergamon Press, Oxford. https://www.icrp.org/ publication.asp?id=ICRP%20Publication%209
- [22] ICRP, 1973. Implications of Commission Recommendations that Doses Be Kept as Low as Readily Achievable. ICRP Publication 22. Pergamon Press, Oxford. https://www.icrp.org/publication.asp?id=ICRP%20Publication%2022
- [23] ICRP, 1977. Recommendations of the ICRP. ICRP Publication 26. Ann. ICRP 1
 (3). https://www.icrp.org/publication.asp?id=ICRP%20Publication%2026
- [24] Germany Brings Back Mothballed Coal Plants to Help Keep Lights On. Bloomberg (4 October 2023). https://www.bloomberg.com/news/articles/2023-10-04/germany-orders-three-old-lignite-plants-to-operate-in-winter
- [25] Ritchie, H., Roser, M., Rosado, P.: Energy, Our World in Data. https:// ourworldindata.org/energy
- [26] Palcsu, L., Morgenstern, U., Sültenfuss, J., Koltai, G., László, E., Temovski, M., Major, Z., Nagy, J.T., Papp, L., Varlam, C., Faurescu, I., Túri, M., Rinyu, L., Czuppon, G., Bottyán, E., Jull, A.J.T.: Modulation of cosmogenic tritium in meteoric precipitation by the 11-year cycle of solar magnetic field activity. Scientific Reports 8(1), 12813 (2018) https://doi.org/10.1038/s41598-018-31208-9
- [27] Gu, G., Adler, R.F.: Observed variability and trends in global precipitation during 1979–2020. Climate Dynamics 61(1), 131–150 (2023) https://doi.org/10.1007/ s00382-022-06567-9