Generative Learning for Forecasting the Dynamics of Complex Systems

Han Gao^a, Sebastian Kaltenbach^a, Petros Koumoutsakos^{a,*}

^aSchool of Engineering and Applied Sciences, Harvard University, 29 Oxford Street, Cambridge, MA 02138, US

Abstract

We introduce generative models for accelerating simulations of complex systems through learning and evolving their effective dynamics. In the proposed Generative Learning of Effective Dynamics (G-LED), instances of high dimensional data are down sampled to a lower dimensional manifold that is evolved through an autoregressive attention mechanism. In turn, Bayesian diffusion models, that map this low-dimensional manifold onto its corresponding high-dimensional space, capture the statistics of the system dynamics. We demonstrate the capabilities and drawbacks of G-LED in simulations of several benchmark systems, including the Kuramoto–Sivashinsky (KS) equation, two-dimensional high Reynolds number flow over a backward-facing step, and simulations of three-dimensional turbulent channel flow. The results demonstrate that generative learning offers new frontiers for the accurate forecasting of the statistical properties of complex systems at a reduced computational cost.

Keywords: diffusion models, learning effective dynamics, turbulent flows

1. Introduction

Reliable forecasting of critical phenomena, such as weather and epidemics, depends on the efficiency and veracity of numerical simulations. A vast number of these simulations are founded on models described by Partial Differential Equations (PDEs) expressing multiphysics and multiscale dynamics of turbulence [79], neuroscience [11], climate [8] and ocean dynamics [44]. Large-scale simulations that resolve all spatiotemporal scales often address only idealized systems while their computational cost can prevent experimentation, design optimization, and uncertainty quantification [63, 52, 48, 66]. On the other hand, reduced order and coarse-grained models are fast but limited by the simplification/linearization of the complex system dynamics and long-term inaccurate predictions due to unresolved scales [5, 54]. Hybrid approaches rely on judicious approximations of the interactions between processes occurring over different scales, and a number of notable frameworks have been proposed, including the Equation Free Framework (EFF) [31, 32, 4]. Heterogeneous Multiscale Method (HMM) [78], and Flow Averaged Integrators (FLAVOR) [73]. Their success depends on the separation of scales in the system dynamics and the capability to capture the transfer of information between scales. While it is undisputed that EFF, HMM, and FLAVOR have revolutionized the field of multiscale modeling and simulation, two critical issues have limited their potential: (i) the accuracy of propagating the coarse-grained dynamics hinges on the employed time integrators, and (ii) ineffective information transfer, in particular from coarse to fine scale dynamics, greatly limits their potential.

Several notable algorithms have been proposed in the last few years to overcome these limitations by learning a lower-dimensional representation of the current state of the system and evolving the temporal dynamics in the low-dimensional manifold [19, 26, 75, 62, 72, 6, 1]. These approaches, in general, deploy an encoder from the high-dimensional state of the targeted system to its lower-dimensional representation as well as a decoder, the reverse mapping, with DNN [35]. The temporal dynamics can be represented via a recurrent neural network such as an LSTM [75], Echo-State networks [59] or other autoregressive dynamics [13, 16, 26, 27]. Moreover, interpretable latent space dynamics can be constructed [45, 18] based on the Koopman Operator theory and the Mori-Zwanzig formalism [46, 47]. The algorithm of Learned Effective

^{*}Corresponding author

Email addresses: hgao1@seas.harvard.edu (Han Gao), skaltenbach@seas.harvard.edu (Sebastian Kaltenbach), petros@seas.harvard.edu (Petros Koumoutsakos)

Dynamics (LED) [75] addresses the aforementioned issues of hybrid approaches while maintaining the feature of systematically alternating between high-and low-resolution simulations. In LED, Variational Autoencoders (AEs) transfer the information between coarse and fine-scale descriptions and Recurrent Neural Networks (RNNs) with Long-Short Term Memory (LSTMs) gating [21, 76] evolve the latent dynamics. However, to the best of our knowledge, LED as well as the above-mentioned methodologies have not been able to capture complex multiscale dynamics such as those involved in turbulent flows.

In the present work we introduce the Generative Learning of Effective Dynamics (G-LED) framework by deploying recent advances in generative learning [69, 20, 71, 68, 64, 57] to extend our previous work [75, 45, 33] for capturing the dynamics of complex systems. Generative learning has found great success in computer vision and extensions to flow reconstruction [67], multi-fidelity design [51], inverse inference [22], and forward prediction [36, 23, 40, 58, 38]. Within G-LED, a Bayesian diffusion model is employed as a decoder. This diffusion-based decoder is able to incorporate physical information due to a novel formulation based on conditional diffusion [14] and virtual observables [25]. The reverse process of the diffusion model serves as a flexible method for expressing the statistics of the fields described by the governing PDEs. To identify the latent space, we deploy a simple subsampling of the high-dimensional snapshots in G-LED, thus allowing the decoder to be trained independently from the latent dynamics. In the temporal evolution, the critical challenge is to capture the coarse-grained dynamics without sacrificing the expressive power of the diffusion model. The proposed framework applies a multi-head auto-regressive attention model [74, 7, 30]. taking advantage of its low memory footprint and improved expressivity as shown in the latest advances in natural language processing [24]. Due to the mentioned changes, G-LED significantly extends the LED framework and enables the identification of effective dynamics for complex systems such as complex threedimensional (3D) turbulent flows. In case the system of interest is parameterized, we note that by adding explicit dependence on the parameters for the latent-space dynamics similar to parameter embeddings [17, 19] and neural operators [37, 53, 39, 43, 28], G-LED would be applicable to these systems as well.

The remainder of the paper is structured as follows. Section 2 introduces the proposed methodology including the Bayesian Diffusion model and the incorporation of physical information. Section 3 presents three applications of the framework to benchmark problems, including the 1D Kuramoto–Sivashinsky (KS) equation, a 2D high Reynolds number flow over a backward-facing step, and a 3D turbulent channel flow. We show that G-LED outperforms previous state-of-the-art neural surrogates and is able to accurately represent global flow quantities, such as the energy spectrum in a turbulent flow. Finally, Section 4 summarizes this work's contribution and discusses possible extensions.

2. Methodology

2.1. Problem formulation

We investigate the dynamics of complex spatiotemporal systems governed by a set of nonlinear ordinary or partial differential equations. The equations are discretized through a high dimensional representation and numerically advanced in time according to

$$\boldsymbol{s}_{t+\delta t} = \mathcal{F}(\boldsymbol{s}_t),\tag{1}$$

where $s_t \in \mathbb{R}^{d_s}$ is the high-dimensional $(d_s \gg 1)$ micro state vector at time t and $\mathcal{F} : \mathbb{R}^{d_s} \to \mathbb{R}^{d_s}$ denotes a micro propagator (for example a numerical simulator) that advances the state in time by δt .

The system dynamics can be produced by a legacy code or any other simulation software, but the main premise is that (1) is computationally demanding to simulate for an extended time horizon. We assume that the state of the system in (1) can be well-approximated for a short period of time by lower-dimensional macro states $z_t \in \mathcal{M}_z \subset \mathbb{R}^{d_z}$ such that $d_z \ll d_s$. The macro space can be identified by employing various types of autoencoders [3]. Here we deploy a *non-trainable encoder* $\mathcal{E} : \mathbb{R}^{d_s} \to \mathbb{R}^{d_z}$ which maps micro states s_t to macro states z_t

$$\boldsymbol{z}_t = \mathcal{E}(\boldsymbol{s}_t). \tag{2}$$

To map the macro state z_t to the micro state s_t , a decoder based upon the probabilistic diffusion model is introduced,

$$\boldsymbol{s}_t = \mathcal{D}^{\boldsymbol{\theta}_D}(\boldsymbol{z}_t, \boldsymbol{\epsilon}), \tag{3}$$

where $\mathcal{D}^{\boldsymbol{\theta}_D} : \mathbb{R}^{d_z} \times \mathbb{R}^{d_s} \to \mathbb{R}^{d_s}$ represents the diffusion model which implicitly learns how to transform a vector of white noise $\boldsymbol{\epsilon} \in \mathbb{R}^{d_s}$ into a micro state given the macro state \boldsymbol{z}_t . The diffusion model is parameterized by trainable parameters $\boldsymbol{\theta}_D$. The encoder and decoder are detailed in Section 2.2.

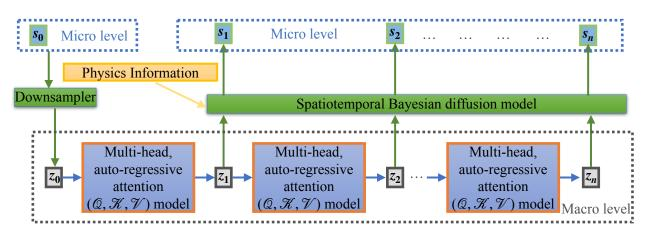


Figure 1: Summary of G-LED (Generative Learning for the effective dynamics): The initial condition, a high-dimensional micro state, is encoded with a non-trainable downsampler to its corresponding macro state. Then, the dynamics are evolved in the low-dimensional space by a multi-head, auto-regressive attention model. All obtained macro states are decoded to their micro states by the spatiotemporal Bayesian diffusion model using the reverse process of the diffusion model and potentially additional physical information.

Correspondingly, a non-linear macro propagator \mathcal{A}^{θ_A} built upon the attention model with trainable parameter θ_A which captures non-Markovian effect is applied to evolve the system dynamics in the macro scale

$$\mathcal{A}^{\boldsymbol{\theta}_{A}} : \begin{cases} (\boldsymbol{z}_{0}, \boldsymbol{z}_{1\Delta t}, ..., \boldsymbol{z}_{(n_{t}-1)\Delta t}) \mapsto \boldsymbol{z}_{n_{t}\Delta t} & \text{if } n_{t} \leq N_{t}, \\ (\boldsymbol{z}_{(n_{t}-N_{t})\Delta t}, \boldsymbol{z}_{(n_{t}-N_{t}+1)\Delta t}..., \boldsymbol{z}_{(n_{t}-1)\Delta t}) \mapsto \boldsymbol{z}_{n_{t}\Delta t} & \text{if } n_{t} > N_{t}, \end{cases}$$
(4)

where $\Delta t \ (\Delta t \gg \delta t)$ is the time step of the macro propagator, and N_t is the maximum number of the time steps the macro propagator can look back at. Section 2.3 provides a detailed explanation of the macro propagator. In Figure 1, we present a summary of the G-LED approach.

We remark that the present approach differs in several key elements with the LED [75] and Ada-LED [33] frameworks. Here, we employ a non-trainable encoder, generative diffusion models for downsampling/lifting, and transformers with attention mechanisms for advancing the latent space dynamics. Moreover the present algorithm does not iterate between high and low dimensional spaces (as in LED and AdaLED) but the generative models are trained to forecast the statistics of the system dynamics. The advantages and drawbacks of G-LED over previous methodologies are discussed along with its applications.

2.2. Restricting and Lifting Operations

The transfer of information between the high-dimensional data and their latent representation is a key component of the method. For the restriction operation, we deploy a linear interpolation to map a microstate s_t to a lower dimensional macro state z_t . This enables decoupling the training of the decoder and the attention model. We note that this operation can also be performed by subsampling or averaging.

Lifting from the latent space dynamics to the high dimensional space is performed by constructing a generative decoder starting with a micro state s_t . A diffusion process introduces a series of noised variables $\epsilon_i \in \mathbb{R}^{d_s}$:

$$s_t \mapsto \epsilon_1 \mapsto \dots \mapsto \epsilon_{N_{\epsilon}-1} \mapsto \epsilon_{N_{\epsilon}} \quad \text{for } 0 < i \leq N_{\epsilon}.$$
 (5)

These variables are sampled from

$$\boldsymbol{\epsilon}_i \sim q_i(\boldsymbol{\epsilon}_i | \boldsymbol{s}_t) \coloneqq \mathcal{N}(\boldsymbol{s}_t, \sigma_i^2 \boldsymbol{I}) \quad \text{for } 0 < i \leqslant N_{\boldsymbol{\epsilon}}, \tag{6}$$

where σ_i are strictly monotonically increasing such that $q_{N_{\epsilon}} \approx \mathcal{N}(\mathbf{0}, \sigma_{N_{\epsilon}}^2 \mathbf{I})$ with $\sigma_{N_{\epsilon}} \gg ||\mathbf{s}_t||_2$ [34]. This diffusion process is also known as variance-exploding diffusion process [70] and has the remarkable property

that the reverse process, conditioned on the micro state s_t , is tractable [20, 68, 34]

$$p(\boldsymbol{\epsilon}_i|\boldsymbol{s}_t, \boldsymbol{\epsilon}_{i+1}) = \mathcal{N}\left(\frac{\sigma_{i+1}^2 - \sigma_i^2}{\sigma_{i+1}^2}\boldsymbol{s}_t + \frac{\sigma_i^2}{\sigma_{i+1}^2}\boldsymbol{\epsilon}_{i+1}, \frac{(\sigma_{i+1}^2 - \sigma_i^2)\sigma_i^2}{\sigma_{i+1}^2}\right).$$
(7)

We now use the macro state z_t to forecast the microstates s_t . This reverse process is approximated (7) with a deep neural network (DNN):

$$p(\boldsymbol{\epsilon}_{i}|\boldsymbol{s}_{t},\boldsymbol{\epsilon}_{i+1}) \approx p_{\boldsymbol{\theta}_{D}}(\boldsymbol{\epsilon}_{i}|\boldsymbol{z}_{t},\boldsymbol{\epsilon}_{i+1},i) = \mathcal{N}\left(\frac{\sigma_{i+1}^{2} - \sigma_{i}^{2}}{\sigma_{i+1}^{2}}\hat{\boldsymbol{s}}_{\boldsymbol{\theta}_{D}}(\boldsymbol{z}_{t},\boldsymbol{\epsilon}_{i+1},i) + \frac{\sigma_{i}^{2}}{\sigma_{i+1}^{2}}\boldsymbol{\epsilon}_{i+1},\frac{(\sigma_{i+1}^{2} - \sigma_{i}^{2})\sigma_{i}^{2}}{\sigma_{i+1}^{2}}\right), \quad (8)$$

Here, $\hat{s}_{\theta_D} : \mathbb{R}^{d_z} \times \mathbb{R}^{d_s} \times \mathbb{N} \to \mathbb{R}^{d_s}$ is the DNN which is parameterized by the trainable weights θ_D . In more detail, we employ an U-Net architecture as proposed by [64]. By minimizing the Kullback-Leibler (KL) divergence between (7) and (8), the training of the DNN is expressed as:

$$\boldsymbol{\theta}_{D}^{*} = \underset{\boldsymbol{\theta}_{D}}{\operatorname{arg\,min}} \quad \sum_{\boldsymbol{s}_{t} \in \mathcal{S}_{\operatorname{train}}} \mathbb{E}_{i \sim \mathcal{U}(1, N_{\epsilon}), \boldsymbol{\epsilon}_{i} \sim q_{i}(\boldsymbol{\epsilon}_{i} | \boldsymbol{s}_{t})} [|| \hat{\boldsymbol{s}}_{\boldsymbol{\theta}_{D}}(\boldsymbol{z}_{t}, \boldsymbol{\epsilon}_{i}, i) - \boldsymbol{s}_{t} ||_{2}], \tag{9}$$

where a set of micro states S_{train} has been used as the training set. Once the model is trained, approximations to s_t can be obtained by using

$$s_t \approx \hat{s}_{\theta_D^*}(z_t, \epsilon_{N_\epsilon}, N_\epsilon) \quad \text{with } \epsilon_{N_\epsilon} \sim q_{N_\epsilon},$$
 (10)

and iteratively applying the reverse process in (8) for decoding.

2.2.1. Incorporation of physical information

The lifting process (from low to high dimensions) is cast within the context of the score-based generative modeling [71]. The gradient of the log probability of ϵ_i can be approximated using the learned function $\hat{s}_{\theta_{\perp}^*}$

$$\nabla_{\boldsymbol{\epsilon}} \log p(\boldsymbol{\epsilon}_i) \approx \frac{\hat{\boldsymbol{s}}_{\boldsymbol{\theta}_D^*}(\boldsymbol{z}_t, \boldsymbol{\epsilon}_i, i) - \boldsymbol{\epsilon}_i}{\sigma_i^2}.$$
(11)

Moreover, we can inject physical information or prior knowledge (e.g., statistical properties of the turbulent flow) or other constraints associated with the microstates, which are expressed as a vector of residuals $\mathbf{R}(\mathcal{H}(\mathbf{s}_t))$. Here, $\mathcal{H} : \mathbb{R}^{d_s} \to \mathbb{R}^{d_R}$ maps the micro state to such physical information. The residuals are assumed to be virtually observed [25] with $\hat{\mathbf{R}} = 0$ and virtual likelihood:

$$p(\hat{\boldsymbol{R}} = 0 | \boldsymbol{s}_t, \sigma_R) = \mathcal{N}(0 | \boldsymbol{R}(\mathcal{H}(\boldsymbol{s}_t)), \sigma_R^2 \boldsymbol{I}).$$
(12)

The parameter σ_R corresponds to the intensity of the enforcement of the virtual observations and the residuals. The incorporation of physical information in the diffusion model is subsequently formulated using Bayes' law:

$$p(\boldsymbol{\epsilon}_i | \hat{\boldsymbol{R}} = 0) = \frac{p(\hat{\boldsymbol{R}} = 0 | \boldsymbol{\epsilon}_i) p(\boldsymbol{\epsilon}_i)}{C}, \qquad (13)$$

where C is the normalizing constant. By taking the gradient of log-likelihood on both sides, we obtain

$$\nabla_{\boldsymbol{\epsilon}} \log p(\boldsymbol{\epsilon}_i | \hat{\boldsymbol{R}} = 0) = \nabla_{\boldsymbol{\epsilon}} \log p(\hat{\boldsymbol{R}} = 0 | \boldsymbol{\epsilon}_i) + \nabla_{\boldsymbol{\epsilon}} \log p(\boldsymbol{\epsilon}_i), \tag{14}$$

where the second term on the right-hand side can be approximated using equation (11). Substituting equation (12) and $\mathbf{s}_t = \hat{\mathbf{s}}_{\theta_D}(\mathbf{z}_t, \boldsymbol{\epsilon}_{i+1}, i)$ into $\nabla_{\boldsymbol{\epsilon}} \log(\boldsymbol{\psi}|\boldsymbol{\epsilon}_i)$, it is trivial to show the first term in (14) is

$$\nabla_{\boldsymbol{\epsilon}} \log p(\hat{\boldsymbol{R}} = 0 | \boldsymbol{\epsilon}_i) = -\frac{1}{\sigma_R^2} \nabla_{\boldsymbol{\epsilon}} || \boldsymbol{R}(\mathcal{H}(\boldsymbol{s}_t)) ||_2 \approx -\frac{1}{\sigma_R^2} \nabla_{\boldsymbol{\epsilon}} || \boldsymbol{R}(\mathcal{H}(\hat{\boldsymbol{s}}_{\boldsymbol{\theta}_D^*}(\boldsymbol{z}_t, \boldsymbol{\epsilon}_i, i))) ||_2,$$
(15)

where $\nabla_{\boldsymbol{\epsilon}} || \boldsymbol{R}(\mathcal{H}(\hat{\boldsymbol{s}}_{\boldsymbol{\theta}_{D}^{*}}(\boldsymbol{z}_{t}, \boldsymbol{\epsilon}_{i}, i)))||_{2}$ can be computed via auto differentiation.

To compute the effect of the changed gradient on the reverse diffusion process, the unit vector $\boldsymbol{n}_{\boldsymbol{\theta}_{D}^{*}}(\boldsymbol{z}_{t},\boldsymbol{\epsilon}_{i}) \coloneqq \nabla_{\boldsymbol{\epsilon}} ||\boldsymbol{R}(\mathcal{H}(\hat{\boldsymbol{s}}_{\boldsymbol{\theta}_{D}^{*}}(\boldsymbol{z}_{t},\boldsymbol{\epsilon}_{i},i)))||_{2})|_{2}}{||\nabla_{\boldsymbol{\epsilon}}||\boldsymbol{R}(\mathcal{H}(\hat{\boldsymbol{s}}_{\boldsymbol{\theta}_{D}^{*}}(\boldsymbol{z}_{t},\boldsymbol{\epsilon}_{i},i)))||_{2}||_{2}}$ that lies in the direction of $\nabla_{\boldsymbol{\epsilon}} \log p(\boldsymbol{\epsilon}_{i}|\hat{\boldsymbol{R}}=0|\boldsymbol{\epsilon}_{i})$ is defined. With this definition the reverse update can be formulated as the sequential sampling procedure [14]

$$\boldsymbol{\epsilon}_{i} \sim \mathcal{N}\left(\frac{\sigma_{i+1}^{2} - \sigma_{i}^{2}}{\sigma_{i+1}^{2}}\hat{\boldsymbol{s}}_{\boldsymbol{\theta}_{D}^{*}}(\boldsymbol{z}_{t}, \boldsymbol{\epsilon}_{i+1}, i) + \frac{\sigma_{i}^{2}}{\sigma_{i+1}^{2}}\boldsymbol{\epsilon}_{i+1} + \boldsymbol{\iota}_{\boldsymbol{\theta}_{D}^{*}}(\boldsymbol{z}_{t}, \boldsymbol{\epsilon}_{i+1}), \frac{(\sigma_{i+1}^{2} - \sigma_{i}^{2})\sigma_{i}^{2}}{\sigma_{i+1}^{2}}\right),$$
(16)

where $\boldsymbol{\iota}_{\boldsymbol{\theta}_{D}^{*}}(\boldsymbol{z}_{t},\boldsymbol{\epsilon}_{i+1})$ is defined as

$$\boldsymbol{\iota}_{\boldsymbol{\theta}_{D}^{*}}(\boldsymbol{\psi}, \boldsymbol{z}_{t}, \boldsymbol{\epsilon}_{i+1}) \coloneqq \beta_{\text{guide}} \max\left(\frac{(\sigma_{i+1}^{2} - \sigma_{i}^{2})\sigma_{i}^{2}}{\sigma_{i+1}^{2}}, \sigma_{\text{guide}}^{2}\right) \boldsymbol{n}_{\boldsymbol{\theta}_{D}^{*}}(\boldsymbol{z}_{t}, \boldsymbol{\epsilon}_{i+1}), \tag{17}$$

where β_{guide} and σ_{guide} are hyper parameters [14]. By iteratively calling (16), the final micro state can be decoded from the sequential sampling $\epsilon_{N_{\epsilon}} \mapsto \epsilon_{N_{\epsilon}-1} \mapsto \cdots \mapsto \epsilon_1 \mapsto s_t$.

2.3. Learning macro dynamics via the attention model

The attention model evolves the macro-dynamics in an auto-regressive way [17]. The three core functions in each employed transformer layer map a macro state z_t to three different hidden states

$$Q: z_t \mapsto Q(z_t), \quad \mathcal{K}: z_t \mapsto \mathcal{K}(z_t), \quad \mathcal{V}: z_t \mapsto \mathcal{V}(z_t),$$
 (18)

where $Q : \mathbb{R}^{d_z} \to \mathbb{R}^{d_{QK}}$ is the query function, $\mathcal{K} : \mathbb{R}^{d_z} \to \mathbb{R}^{d_{QK}}$ is the key function and $\mathcal{V} : \mathbb{R}^{d_z} \to \mathbb{R}^{d_z}$ is the value function. Given a sequence of macro states $\{z_0, z_{1\Delta t}, \ldots, z_{(N-1)\Delta t} | N \leq N_t\}$, the attention model predicts the next macro state

$$\boldsymbol{z}_{N\Delta t} = \sum_{i=0}^{N-1} \frac{\exp(\mathcal{Q}(\boldsymbol{z}_{N\Delta t}) \cdot \mathcal{K}(\boldsymbol{z}_{i\Delta t}))\mathcal{V}(\boldsymbol{z}_{i\Delta t})}{\sum_{i=0}^{N-1} \exp(\mathcal{Q}(\boldsymbol{z}_{N\Delta t}) \cdot \mathcal{K}(\boldsymbol{z}_{i\Delta t}))}.$$
(19)

During the computation, the evaluations of the key and value functions are cached within the length of N_t [60]. The multi-head implementation of the attention model is detailed in [74]. The training in this paper is performed via the standard auto-regressive method used in [17, 72]

$$\boldsymbol{\theta}_{A}^{*} = \underset{\boldsymbol{\theta}_{A}}{\operatorname{arg\,min}} \quad \sum_{i=1}^{N_{t}} \sum_{\mathcal{S} \subset \mathcal{S}_{\text{train}}} ||\boldsymbol{z}_{n_{t}\Delta t} - \mathcal{A}^{\boldsymbol{\theta}_{A}}(\boldsymbol{z}_{(n_{t}-i)\Delta t}, \dots, \boldsymbol{z}_{(n_{t}-1)\Delta t})||_{2}, \tag{20}$$

where $S = \{s_{(n_t-i)\Delta t}, \dots, s_{(n_t-1)\Delta t}\}$ represents all the sequences that are shorter than N_t in the training sequence S_{train} and the macro states are obtained by evaluating the non-trainable encoder $\boldsymbol{z} = \mathcal{E}(\boldsymbol{s})$.

3. Results

We examine the capabilities of G-LED in simulations of three benchmark problems: (i) the 1D KS equation, (ii) the 2D flow past a backward-facing step, and (iii) the 3D turbulent channel flow. We compare its performance to numerical solutions of these equations and other reduced-order modeling methods.

3.1. Kuramoto-Sivashinsky equation

The G-LED is applied to the time-dependent Kuramoto-Sivashinsky (KS) equation,

$$\frac{\partial u}{\partial t} = -\nu \frac{\partial^4 u}{\partial^4 t} - \frac{\partial^2 u}{\partial^2 x} - u \frac{\partial u}{\partial x},\tag{21}$$

on the line $\Omega = [0, 22]$ with periodic boundary conditions u(0, t) = u(L, t) and $\nu = 1$. This equation is a model for a range of non-linear phenomena and has a stable, chaotic attractor. The KS-equation has

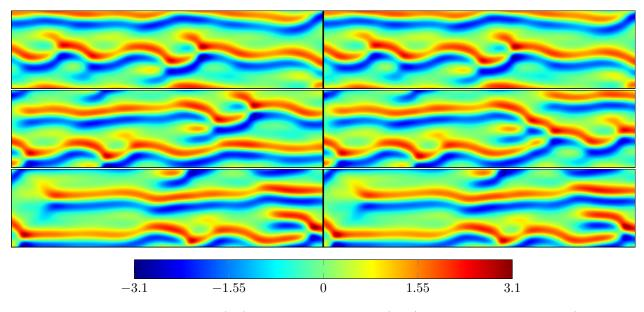


Figure 2: Results obtained with G-LED (*left*) and numerical simulation (*right*) on different test trajectories (*from top to bottom*). The horizontal direction depicts the time $t \in [0, 100]$ and the vertical direction corresponds to the spatial coordinate $x \in [0, 22]$.

been extensively studied using classical numerical methods and machine learning algorithms [9, 77, 42, 41]. The equation is solved with a high order finite difference scheme for stiff PDEs [29] and the simulation details can be found in Appendix B. Figure 2 shows the predictions of several testing sequences with new initial conditions by both G-LED and the numerical simulation. G-LED predicts well the system dynamics in accordance with the results of the numerical method. Due to the chaotic nature of the system, an accumulation of relative error (Figure 3 *left*) is observed over time, and the zero-mean snapshots emphasize this trend. However, the well-matched density distributions (Figure 3 *middle and right*) demonstrate that the proposed G-LED framework can replicate the statistics of the dynamical system and capture the system's stable attractor.

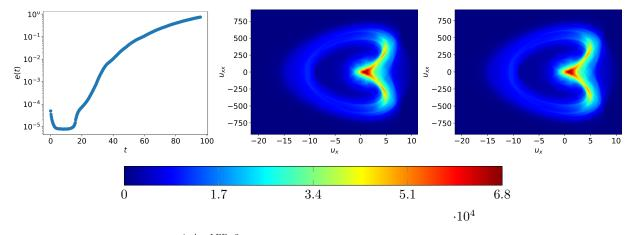


Figure 3: The error $(e(t) = \frac{||s_t^{\text{numerical}} - s_t^{\text{LED}}||_2^2}{||s_t^{\text{numerical}}||_2^2})$ over all testing sequences (*left*); The density of values in the $u_x - u_{xx}$ space computed from all testing sequences from G-LED (*middle*) and numerical simulations (*right*).

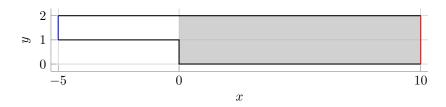


Figure 4: Geometry of flow domain (solid lines), area of interest (shadow zone) for prediction, and boundary conditions of inlet (--), outlet (--), and no-slip wall (--) for the case of flow over backward-facing step.

3.2. Two-dimensional flow over backward-facing step at Re=5000

We examine the performance of G-LED on the 2D viscous, incompressible flow over a backward-facing step described by the Navier-Stokes (NS) equations:

$$\nabla \cdot \boldsymbol{u} = 0, \quad \frac{\partial \boldsymbol{u}}{\partial t} + \nabla \cdot (\boldsymbol{u} \otimes \boldsymbol{u}) = -\frac{1}{\rho} \nabla p + \nu \Delta \boldsymbol{u} \quad \text{in } \Omega \subset \mathbb{R}^{d_{\Omega}}, \tag{22}$$

where $\boldsymbol{u} = [u, v] : \Omega \to \mathbb{R}^{d_{\Omega}}$ is the velocity of the fluid (*u* is the streamwise velocity and *v* is wall normal velocity), $\rho \in \mathbb{R}_+$ is the density, $p : \Omega \to \mathbb{R}$ is the pressure and $\nu \in \mathbb{R}_+$ is the kinematic viscosity. The flow entails a separation region after the step (Figure 4). The NS equations in (22) are solved in the context of Large Eddy Simulations (LES) [49] with a finite-volume method and subgrid-scale stress modeling based on the velocity gradient tensor [50]. Here, we aim to learn the dynamics of this flow at Re = 5000 based on the inlet velocity and height. The setting of the simulations are detailed in Appendix C.

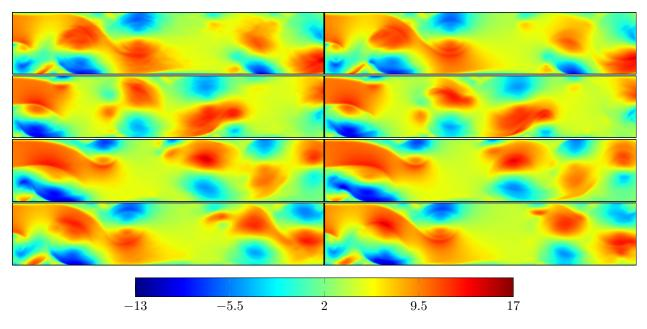


Figure 5: The streamwise velocity rollout of G-LED (*left*) and LES (*right*) given the same initial state at t = 0.05, 0.50, 0.95, 1.25 (*from top to bottom*)

The G-LED forecasts the dynamics in the lower-dimensional manifold (Figure 5 and C.12) for one flow through time ($T_{\rm flowthrough} \approx 1$) providing a online speedup of about 5000X⁻¹, given the initial state from the testing snapshots. The G-LED evolves the dynamic of the turbulent flow in good agreement with the LES results in terms of the streamwise and wall normal velocities. Furthermore, G-LED produces accurate mean statistics. Figure 6 shows the comparison between G-LED and LES for the mean streamwise velocity

¹LES is performed in parallel on AMD Ryzen 9 7950x 16-core processor and LES is on a single NVIDIA A100.

profiles. The comparison is made at nine representative vertical lines in the recirculation, reattachment, and recovery regions. We remark the excellent agreement between G-LED and LES results at all lines.

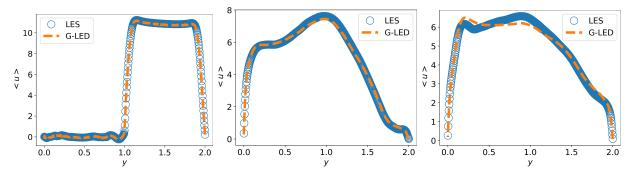


Figure 6: Mean of streamwise velocity at x = 0, 4, 8 (from left to right, top to bottom). LED refers to the proposed G-LED framework.

The root mean square (rms) profiles of the streamwise and wall normal velocity fluctuations and the Reynolds shear stress component are compared for the results of G-LED and LES at the same nine streamwise locations in Figure C.13, C.14 and C.15, respectively. The good agreement between G-LED and LES simulations shows that G-LED can reproduce statistics for the instantaneous velocity fluctuations. Following in Figure C.16, C.17, the energy spectrum at different heights is illustrated, and the overall agreement of energy cascade from the bottom to the top indicates that G-LED captures the vertices at different scales well. The spatial correlations in Figure C.18 and C.19 further show that that G-LED reflects the spacing of vortex shedding well compared with LES. In the proposed G-LED framework, spatial and temporal motions at scales of micro level (LES) are learned. Therefore, the G-LED framework provides opportunities for the accurate capture of temporal statistics, demonstrated in Figure 7 and C.20.

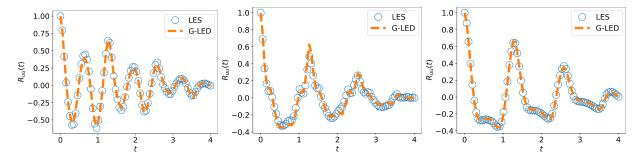


Figure 7: Temporal correlation of streamwise velocity at (x, y) = (0.6, 0.6), (0.6, 1.2), (0.6, 1.8) (from left to right, top to bottom).

3.3. Three-dimensional turbulent channel flow




Figure 8: The overview streawise (left), wallnormal (middle), spanwise (right) velocity field of channel flow at $Re_{\tau} = 395$.

We examine the application of G-LED in simulations of the 3D channel flow at $Re_{\tau} = 395$ (Figure 8). The setting is detailed in Appendix D. Figure 9, D.21, D.22 show the evolution of the three-dimensional velocity using the proposed G-LED and LES [50]. G-LED provides an evolution of the system dynamics with an online speedup of approximately $73X^{-2}$.

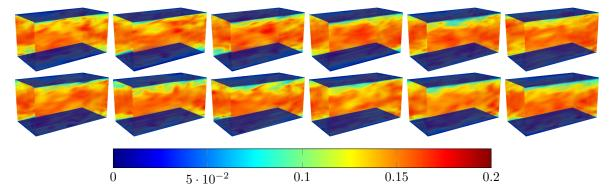


Figure 9: Volume plots of streamwise velocity for the turbulent channel flow from G-LED (top row) and LES (bottom row) at t = 60, 120, 180, 240, 300, 360 which is equivalent to flow-through time at $t_{ft} = 2.27, 4.55, 6.82, 9.10, 11.3, 13.65$ (from left to right).

We compare the average streamwise velocity profiles from G-LED and LES in Figure 10. On the *left* side of Figure 10, the profiles are presented in wall coordinates and scaled with the friction velocity [56]. The results from G-LED and LES are almost indistinguishable. In turbulent flows, the fundamental parameters characterizing the fluctuating motion are encapsulated in the Reynolds stress tensor components. The diagonal components of this tensor are presented in the form of the standard (root-mean-square) deviations (Figure 10 *middle*), and the only one non-zero off-diagonal component is usually referred to as the turbulent shear stress (Figure 10 *right*). The stress tensor components of the stress tensor from G-LED are in reasonable agreement with the LES.

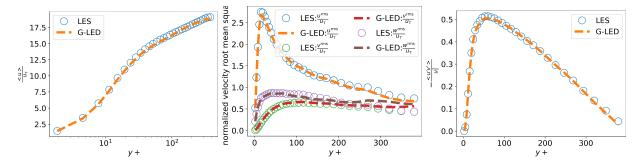


Figure 10: Mean of streamwise velocity (left), root mean square velocity profiles (middle) and non-zero shear stress (right).

The performance of G-LED is further analysed by considering the energy spectrum (Figure D.23), spatial (Figure D.24) and temporal (Figure D.25) correlations of the velocity components. The good agreement of these quantities demonstrates that G-LED can evolve dynamics with internal length scales of the turbulent structures present in the LES.

Several baselines illustrate the merits of the proposed method: Predictions using LSTM [75, 80, 81, 62] to evolve the dynamics of the macro states fall short in accurately capturing turbulent fluctuations. A second baseline are Convolutional Neural networks (CNN) that evolve the dynamics in the micro states in an auto-regressive manner, a technique widely employed in [15, 55, 65]. Subsequently, the ground truth (LES) is downsampled to a coarser grid to represent the optimal performance of coarse LES simulation due to effectively minimizing drift errors. As a final baseline, another CNN is employed to super-resolve the coarse

²LES is performed in parallel on AMD Ryzen 9 7950x 16-core processor and G-LED on a single NVIDIA A100.

LES, representing the optimal performance using a series of hybrid methods proposed in [61, 12, 10, 2, 16]. Overall, while most methods reasonably capture turbulent fluctuations, none have achieved the level of accuracy exhibited by the proposed framework as shown in Figure 11.

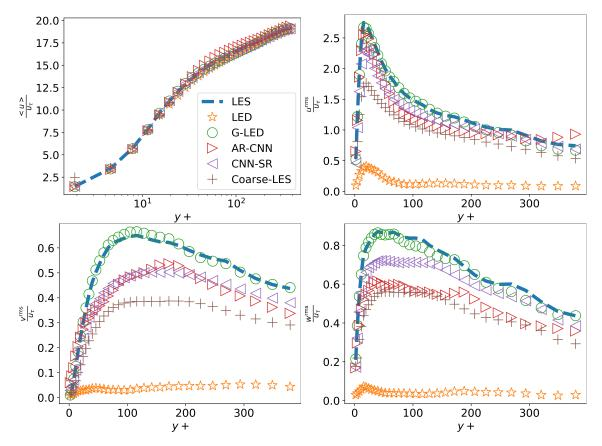


Figure 11: Several baselines are compared for the 3-D channel flow. LES represents the Large Eddy Simulation, which serves as the referred ground truth in this paper. LED represents Convolutional Neural Network and Long Short-Term Memory network. AR-CNN denotes the use of CNN for auto-regressive method, and CNN-SR represents the utilization of CNN to super-resolve the coarse LES.

4. Conclusions

We have presented a generative framework (G-LED) for learning the effective dynamics of complex systems and forecasting their statistics. In G-LED a Bayesian diffusion model is trained on high dimensional simulations integrates physical information in its prior knowledge. The diffusion model is combined a flexible attention model that evolves the latent space dynamics. The generative model projects the latent space dynamics to high dimensional spaces. The capabilities of the framework are demonstrated on three examples of different dimensionality: the KS equation, 2D flow in a backward facing step and 3D turbulent channel flow. We compare the results of G-LED with the LED framework and with forward numerical simulations. We find that G-LED drastically outperforms several related reduced order methods. Moreover, it accurately predict the statistics of key quantities in the challenging problem of turbulent channel flows.

We remark that the present results are used only to demonstrate the methodology and the framework can be applied to other high-dimensional, non-linear systems of interest [58, 38]. Future research directions include extending G-LED to parametric dynamical systems. By explicitly accounting for parameters in G-LED, the framework could be transferred to new systems without the need for costly retraining. We note that the introduced mechanism to incorporate physical information into the diffusion model could be used to account for the parametric dependencies. Another unsolved challenge is the optimal size of the latent dimension. Currently, we choose the latent dimension based on an a-priori defined subsampling encoder but approaches based on sparsity-enforcing priors could be applicable here and remove the need for any hyperparameter optimization with regards to the latent dimension. We believe that the present work provides a first important step towards integrating generative modeling ideas in the simulation of complex systems.

Acknowledgments

H.G. and P.K. acknowledge support by the U.S. Department of Energy, Office of Basic Energy Sciences, under Award Number DE-SC0022199. S.K. and P.K. acknowledge support by The European High Performance Computing Joint Undertaking (EuroHPC) Grant DCoMEX (956201-H2020-JTI-EuroHPC-2019-1).

Hyperparameters for	1-D KS	2-D NS	3-D NS
macro dimension (d_z)	16	32×32	$8 \times 32 \times 8$
attention cache length (N_t)	512	40	20
number of attention layers	8	8	2
number of attention heads	4	4	1
activation function in attention layers	ReLU	ReLU	ReLU
layer normalization constant in transformer	10^{-5}	10^{-5}	10^{-5}
number of convolutional layers in diffusion model	4	4	4
number of channel per convolution layer	32	32	32
number of noise step (N_{ϵ})	20	20	20
noise range in diffusion model	(0.002, 80)	(0.002, 80)	(0.002, 80)
Incorporated prior physical information	None	None	Reynolds stress tensor

Appendix A. Hyperparameters for G-LED

Table A.1: Important hyperparameters of G-LED for all examples.

Appendix B. Simulation Details 1D KS equations

The spatial domain is discretized with a grid of 64 points, and the temporal dynamics are solved using the fourth-order method for stiff PDEs detailed in [29] with time step $\delta t = 0.025$ at the micro level [45]. The model is configured to predict for a duration of $T_{\text{prediction}} = 80$, using an initial trajectory of length $T_{\text{warm-up}} = 16$ for the warm-up phase. The data are subsampled with $\Delta t = 0.25$ at the macro level. We used 2.1×10^4 trajectories of length T = 96 for training and another 1.9×10^4 for validation.

Appendix C. Simulation details and additional results for turbulent flow over backward-facing step

The spatial domain is discretized with a 512×512 uniform grid and the temporal domain is discretized with $\delta t = 2 \times 10^{-4}$. The snapshots are subsampled with a larger time step $\Delta t = 0.05$. 8000 snapshots are used for training, 500 snapshots are for validation and 1500 snapshots are for the testing.

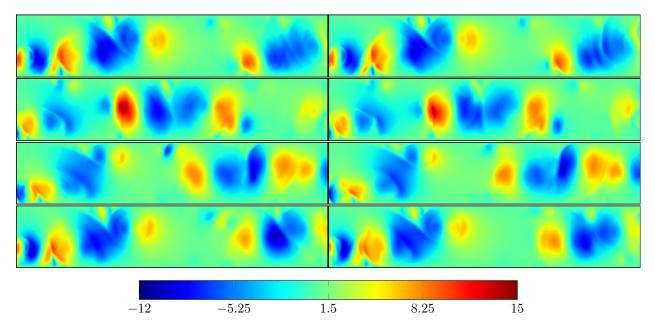


Figure C.12: The wallnormal velocity rollout of LED (*left*) and LES (*right*) given the same initial state at t = 0.05, 0.50, 0.95, 1.25 (from top to bottom)

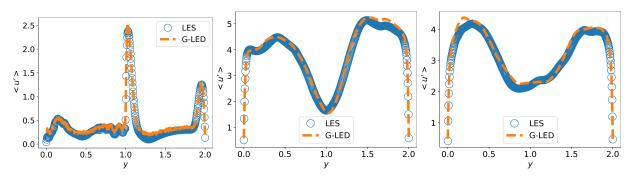


Figure C.13: Root mean square of streamwise velcotiv fluctuation at x = 0, 4, 8 (from left to right).

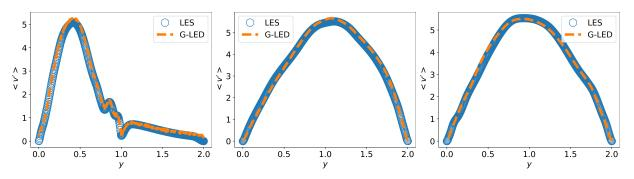


Figure C.14: Root mean square of wallnormal velocity fluctuation at x = 0, 4, 8 (from left to right).

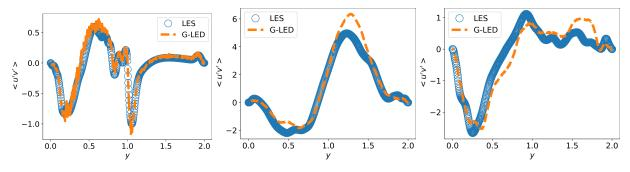


Figure C.15: Mean stress of streamwise-wallnormal velocity at x = 0, 4, 8 (from left to right).

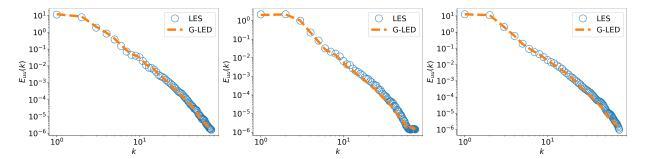


Figure C.16: Energy spectrum of streamwise velocity at y = 0.2, 1, 1.8 (from left to right).

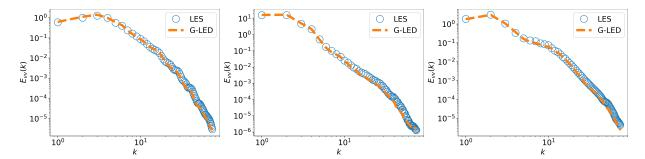


Figure C.17: Energy spectrum of wallnormal velocity at y = 0.2, 1, 1.8 (from left to right).

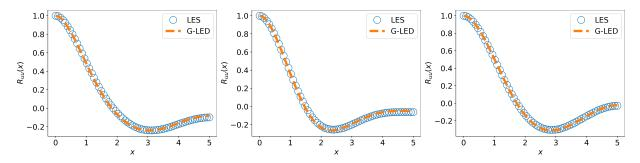


Figure C.18: Spatial correlation of streamwise velocity at y = 0.21, 1.8 (from left to right).

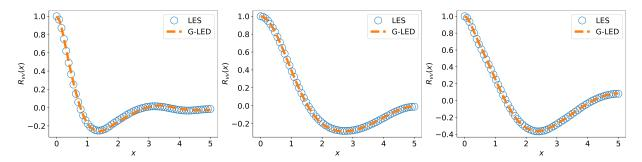


Figure C.19: Spatial correlation of wallnormal velocity at y = 0.2, 1, 1.8 (from left to right).

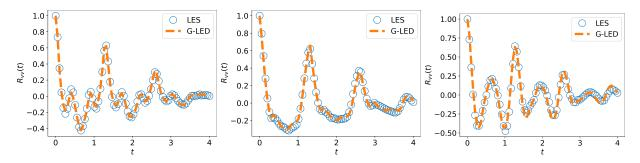


Figure C.20: Temporal correlation of wallnormal velocity at (x, y) = (0.6, 0.6), (0.6, 1.8), (1.8, 1.8) (from left to right).

Appendix D. Simulation details and additional results for turbulent channel flow

The domain of interest is the entire $4 \times 2 \times 2$ cuboid, which is discretized by $40 \times 50 \times 30$ spatially and $\delta t = 0.2$ temporally. The LES is detailed in [49], which serves the truth of the micro-level dynamic. The training, validation, and test data sets consist of 50000, 1000, and 5000 snapshots, respectively, with a macro time-step size of $\Delta t = 4$.

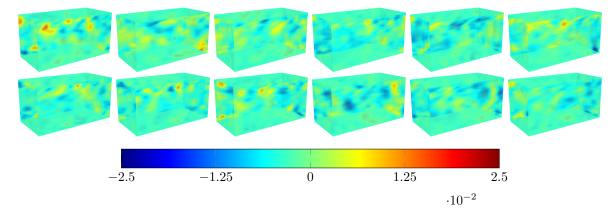


Figure D.21: Volume plots of wallnormal velocity for the turbulent channel flow from G-LED (top row) and LES (bottom row) at t = 60, 120, 180, 240, 300, 360 which is equivalent to flow-through time at $t_{ft} = 2.27, 4.55, 6.82, 9.10, 11.3, 13.65$ (from left to right).

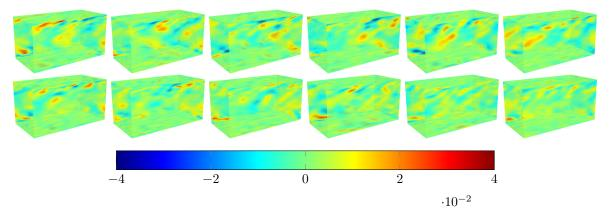


Figure D.22: Volume plots of spanwise velocity for the turbulent channel flow from G-LED (top row) and LES (bottom row) at t = 60, 120, 180, 240, 300, 360 which is equivalent to flow-through time at $t_{ft} = 2.27, 4.55, 6.82, 9.10, 11.3, 13.65$ (from left to right).

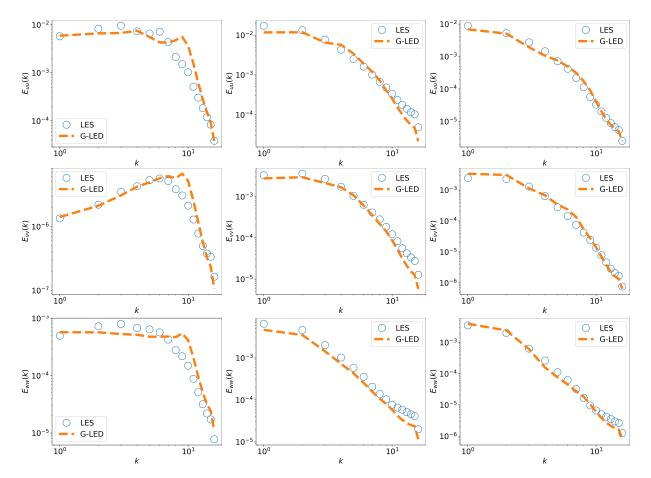


Figure D.23: Energy spectrum at y + = 4.57, 171, 320 (from left to right) for streamwise, wallnormall and spanwise velocity (from top to bottom).

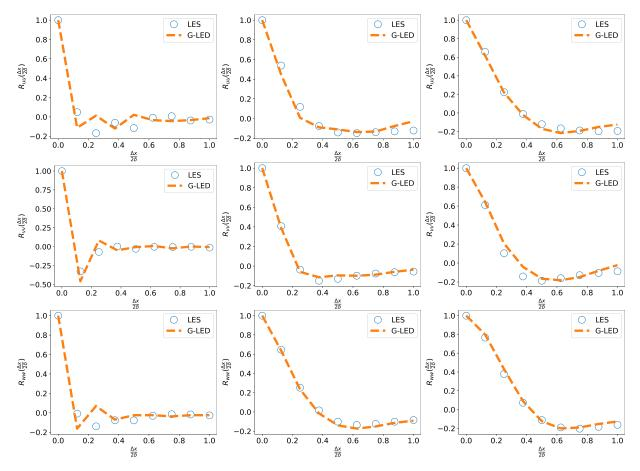


Figure D.24: Spatial correlation at y + = 4.57, 171, 320 (from left to right) for streamwise, wallnormall and spanwise velocity (from top to bottom).

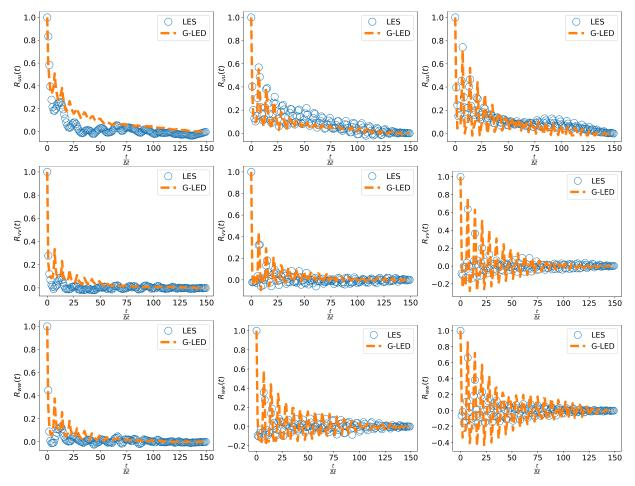


Figure D.25: Temporal correlation at y + = 4.57, 171, 320 (from left to right) for streamwise, wallnormall and spanwise velocity (from top to bottom).

References

- Konstantinos Agathos, Konstantinos Vlachas, Anthony Garland, and Eleni Chatzi. Accelerating structural dynamics simulations with localised phenomena through matrix compression and projection-based model order reduction. International Journal for Numerical Methods in Engineering, page e7445, 2024.
- [2] Deepak Akhare, Tengfei Luo, and Jian-Xun Wang. Physics-integrated neural differentiable (pindiff) model for composites manufacturing. <u>Computer Methods in Applied Mechanics and Engineering</u>, 406:115902, 2023.
- [3] Pierre Baldi. Deep learning in science. Cambridge University Press, 2021.
- [4] Yohai Bar-Sinai, Stephan Hoyer, Jason Hickey, and Michael P Brenner. Learning data-driven discretizations for partial differential equations. <u>Proceedings of the National Academy of Sciences</u>, 116(31):15344– 15349, 2019.
- [5] Tan Bui-Thanh, Karen Willcox, and Omar Ghattas. Model reduction for large-scale systems with high-dimensional parametric input space. <u>SIAM Journal on Scientific Computing</u>, 30(6):3270–3288, 2008.
- [6] Salva Rühling Cachay, Bo Zhao, Hailey James, and Rose Yu. Dyffusion: A dynamics-informed diffusion model for spatiotemporal forecasting. arXiv preprint arXiv:2306.01984, 2023.
- [7] Rewon Child, Scott Gray, Alec Radford, and Ilya Sutskever. Generating long sequences with sparse transformers. arXiv preprint arXiv:1904.10509, 2019.
- [8] National Research Council. <u>A National Strategy for Advancing Climate Modeling</u>. The National Academies Press, 2012.
- [9] Predrag Cvitanović, Ruslan L Davidchack, and Evangelos Siminos. On the state space geometry of the kuramoto-sivashinsky flow in a periodic domain. <u>SIAM Journal on Applied Dynamical Systems</u>, 9(1):1-33, 2010.
- [10] Gideon Dresdner, Dmitrii Kochkov, Peter Christian Norgaard, Leonardo Zepeda-Nunez, Jamie Smith, Michael Brenner, and Stephan Hoyer. Learning to correct spectral methods for simulating turbulent flows. Transactions on Machine Learning Research, 2022.
- [11] Salvador Dura-Bernal, Benjamin A Suter, Padraig Gleeson, Matteo Cantarelli, Adrian Quintana, Facundo Rodriguez, David J Kedziora, George L Chadderdon, Cliff C Kerr, Samuel A Neymotin, et al. Netpyne, a tool for data-driven multiscale modeling of brain circuits. Elife, 8:e44494, 2019.
- [12] Xiantao Fan and Jian-Xun Wang. Differentiable hybrid neural modeling for fluid-structure interaction. Journal of Computational Physics, 496:112584, 2024.
- [13] Kai Fukami, Koji Fukagata, and Kunihiko Taira. Super-resolution reconstruction of turbulent flows with machine learning. Journal of Fluid Mechanics, 870:106–120, 2019.
- [14] Han Gao, Xu Han, Xiantao Fan, Luning Sun, Li-Ping Liu, Lian Duan, and Jian-Xun Wang. Bayesian conditional diffusion models for versatile spatiotemporal turbulence generation. <u>arXiv preprint</u> arXiv:2311.07896, 2023.
- [15] Nicholas Geneva and Nicholas Zabaras. Modeling the dynamics of pde systems with physics-constrained deep auto-regressive networks. Journal of Computational Physics, 403:109056, 2020.
- [16] Nicholas Geneva and Nicholas Zabaras. Multi-fidelity generative deep learning turbulent flows. <u>arXiv</u> preprint arXiv:2006.04731, 2020.
- [17] Nicholas Geneva and Nicholas Zabaras. Transformers for modeling physical systems. <u>Neural Networks</u>, 146:272–289, 2022.

- [18] Priyam Gupta, Peter J Schmid, Denis Sipp, Taraneh Sayadi, and Georgios Rigas. Mori-zwanzig latent space koopman closure for nonlinear autoencoder. arXiv preprint arXiv:2310.10745, 2023.
- [19] XU HAN, Han Gao, Tobias Pfaff, Jian-Xun Wang, and Liping Liu. Predicting physics in mesh-reduced space with temporal attention. In International Conference on Learning Representations, 2021.
- [20] Jonathan Ho, Ajay Jain, and Pieter Abbeel. Denoising diffusion probabilistic models. Advances in neural information processing systems, 33:6840–6851, 2020.
- [21] Sepp Hochreiter and Jürgen Schmidhuber. Long short-term memory. <u>Neural computation</u>, 9(8):1735– 1780, 1997.
- [22] Christian Jacobsen, Yilin Zhuang, and Karthik Duraisamy. Cocogen: Physically-consistent and conditioned score-based generative models for forward and inverse problems. <u>arXiv preprint arXiv:2312.10527</u>, 2023.
- [23] Yayati Jadhav, Joseph Berthel, Chunshan Hu, Rahul Panat, Jack Beuth, and Amir Barati Farimani. Stressd: 2d stress estimation using denoising diffusion model. <u>Computer Methods in Applied Mechanics</u> and Engineering, 416:116343, 2023.
- [24] Albert Q Jiang, Alexandre Sablayrolles, Arthur Mensch, Chris Bamford, Devendra Singh Chaplot, Diego de las Casas, Florian Bressand, Gianna Lengyel, Guillaume Lample, Lucile Saulnier, et al. Mistral 7b. arXiv preprint arXiv:2310.06825, 2023.
- [25] Sebastian Kaltenbach and Phaedon-Stelios Koutsourelakis. Incorporating physical constraints in a deep probabilistic machine learning framework for coarse-graining dynamical systems. <u>Journal of</u> Computational Physics, 419:109673, 2020.
- [26] Sebastian Kaltenbach and Phaedon-Stelios Koutsourelakis. Physics-aware, probabilistic model order reduction with guaranteed stability. ICLR, 2021.
- [27] Sebastian Kaltenbach, Phaedon-Stelios Koutsourelakis, and Petros Koumoutsakos. Interpretable reduced-order modeling with time-scale separation. arXiv preprint arXiv:2303.02189, 2023.
- [28] Sebastian Kaltenbach, Paris Perdikaris, and Phaedon-Stelios Koutsourelakis. Semi-supervised invertible neural operators for bayesian inverse problems. Computational Mechanics, pages 1–20, 2023.
- [29] Aly-Khan Kassam and Lloyd N Trefethen. Fourth-order time-stepping for stiff pdes. <u>SIAM Journal on</u> Scientific Computing, 26(4):1214–1233, 2005.
- [30] Angelos Katharopoulos, Apoorv Vyas, Nikolaos Pappas, and François Fleuret. Transformers are rnns: Fast autoregressive transformers with linear attention. In <u>International conference on machine learning</u>, pages 5156–5165. PMLR, 2020.
- [31] Ioannis G Kevrekidis, C William Gear, and Gerhard Hummer. Equation-free: The computer-aided analysis of complex multiscale systems. AIChE Journal, 50(7):1346–1355, 2004.
- [32] Ioannis G Kevrekidis, C William Gear, James M Hyman, Panagiotis G Kevrekidid, Olof Runborg, Constantinos Theodoropoulos, et al. Equation-free, coarse-grained multiscale computation: Enabling mocroscopic simulators to perform system-level analysis. <u>Communications in Mathematical Sciences</u>, 1(4):715–762, 2003.
- [33] Ivica Kičić, Pantelis R Vlachas, Georgios Arampatzis, Michail Chatzimanolakis, Leonidas Guibas, and Petros Koumoutsakos. Adaptive learning of effective dynamics for online modeling of complex systems. Computer Methods in Applied Mechanics and Engineering, 415:116204, 2023.
- [34] Diederik Kingma, Tim Salimans, Ben Poole, and Jonathan Ho. Variational diffusion models. <u>Advances</u> in neural information processing systems, 34:21696–21707, 2021.

- [35] Diederik P Kingma and Max Welling. Auto-encoding variational bayes. <u>arXiv preprint arXiv:1312.6114</u>, 2013.
- [36] Georg Kohl, Kiwon Um, and Nils Thuerey. Learning similarity metrics for numerical simulations. In International Conference on Machine Learning, pages 5349–5360. PMLR, 2020.
- [37] Nikola Kovachki, Zongyi Li, Burigede Liu, Kamyar Azizzadenesheli, Kaushik Bhattacharya, Andrew Stuart, and Anima Anandkumar. Neural operator: Learning maps between function spaces with applications to pdes. Journal of Machine Learning Research, 24(89):1–97, 2023.
- [38] Lizao Li, Rob Carver, Ignacio Lopez-Gomez, Fei Sha, and John Anderson. Seeds: Emulation of weather forecast ensembles with diffusion models. arXiv preprint arXiv:2306.14066, 2023.
- [39] Zongyi Li, Daniel Zhengyu Huang, Burigede Liu, and Anima Anandkumar. Fourier neural operator with learned deformations for pdes on general geometries. arXiv preprint arXiv:2207.05209, 2022.
- [40] Marten Lienen, Jan Hansen-Palmus, David Lüdke, and Stephan Günnemann. Generative diffusion for 3d turbulent flows. arXiv preprint arXiv:2306.01776, 2023.
- [41] Alec J Linot, Joshua W Burby, Qi Tang, Prasanna Balaprakash, Michael D Graham, and Romit Maulik. Stabilized neural ordinary differential equations for long-time forecasting of dynamical systems. <u>Journal</u> of Computational Physics, 474:111838, 2023.
- [42] Alec J Linot and Michael D Graham. Deep learning to discover and predict dynamics on an inertial manifold. Physical Review E, 101(6):062209, 2020.
- [43] Lu Lu, Pengzhan Jin, Guofei Pang, Zhongqiang Zhang, and George Em Karniadakis. Learning nonlinear operators via deeponet based on the universal approximation theorem of operators. <u>Nature machine</u> intelligence, 3(3):218–229, 2021.
- [44] Amala Mahadevan. The impact of submesoscale physics on primary productivity of plankton. <u>Annual</u> review of marine science, 8:161–184, 2016.
- [45] Emmanuel Menier, Sebastian Kaltenbach, Mouadh Yagoubi, Marc Schoenauer, and Petros Koumoutsakos. Interpretable learning of effective dynamics for multiscale systems. <u>arXiv preprint</u> arXiv:2309.05812, 2023.
- [46] Igor Mezić. Analysis of fluid flows via spectral properties of the koopman operator. <u>Annual review of</u> fluid mechanics, 45:357–378, 2013.
- [47] Igor Mezić. Koopman operator, geometry, and learning of dynamical systems. <u>Not. Am. Math. Soc.</u>, 68(7):1087–1105, 2021.
- [48] Robert D Moser. Numerical challenges in turbulence simulation. In <u>Numerical Methods in Turbulence</u> Simulation, pages 1–43. Elsevier, 2023.
- [49] Timofey Mukha and Mattias Liefvendahl. Large-eddy simulation of turbulent channel flow. Technical Report 2015-014, Department of Information Technology, Uppsala University, May 2015.
- [50] Franck Nicoud and Frédéric Ducros. Subgrid-scale stress modelling based on the square of the velocity gradient tensor. Flow, turbulence and Combustion, 62(3):183–200, 1999.
- [51] Francis Ogoke, Quanliang Liu, Olabode Ajenifujah, Alexander Myers, Guadalupe Quirarte, Jack Beuth, Jonathan Malen, and Amir Barati Farimani. Inexpensive high fidelity melt pool models in additive manufacturing using generative deep diffusion. arXiv preprint arXiv:2311.16168, 2023.
- [52] Tim Palmer. Modelling: Build imprecise supercomputers. Nature, 526(7571):32–33, 2015.
- [53] Shaowu Pan, Steven L Brunton, and J Nathan Kutz. Neural implicit flow: a mesh-agnostic dimensionality reduction paradigm of spatio-temporal data. <u>Journal of Machine Learning Research</u>, 24(41):1–60, 2023.

- [54] Grace CY Peng, Mark Alber, Adrian Buganza Tepole, William R Cannon, Suvranu De, Savador Dura-Bernal, Krishna Garikipati, George Karniadakis, William W Lytton, Paris Perdikaris, et al. Multiscale modeling meets machine learning: What can we learn? <u>Archives of Computational Methods in</u> Engineering, 28:1017–1037, 2021.
- [55] Tobias Pfaff, Meire Fortunato, Alvaro Sanchez-Gonzalez, and Peter W Battaglia. Learning mesh-based simulation with graph networks. arXiv preprint arXiv:2010.03409, 2020.
- [56] Stephen B Pope. Turbulent flows. Measurement Science and Technology, 12(11):2020–2021, 2001.
- [57] Mihir Prabhudesai, Tsung-Wei Ke, Alexander Cong Li, Deepak Pathak, and Katerina Fragkiadaki. Diffusion-tta: Test-time adaptation of discriminative models via generative feedback. In <u>Thirty-seventh</u> Conference on Neural Information Processing Systems, 2023.
- [58] Ilan Price, Alvaro Sanchez-Gonzalez, Ferran Alet, Timo Ewalds, Andrew El-Kadi, Jacklynn Stott, Shakir Mohamed, Peter Battaglia, Remi Lam, and Matthew Willson. Gencast: Diffusion-based ensemble forecasting for medium-range weather. arXiv preprint arXiv:2312.15796, 2023.
- [59] Alberto Racca, Nguyen Anh Khoa Doan, and Luca Magri. Modelling spatiotemporal turbulent dynamics with the convolutional autoencoder echo state network. arXiv preprint arXiv:2211.11379, 2022.
- [60] Alec Radford, Jeffrey Wu, Rewon Child, David Luan, Dario Amodei, Ilya Sutskever, et al. Language models are unsupervised multitask learners. OpenAI blog, 1(8):9, 2019.
- [61] Pu Ren, Chengping Rao, Yang Liu, Zihan Ma, Qi Wang, Jian-Xun Wang, and Hao Sun. Physr: Physicsinformed deep super-resolution for spatiotemporal data. <u>Journal of Computational Physics</u>, 492:112438, 2023.
- [62] Pu Ren, Chengping Rao, Yang Liu, Jian-Xun Wang, and Hao Sun. Phycrnet: Physics-informed convolutional-recurrent network for solving spatiotemporal pdes. <u>Computer Methods in Applied</u> Mechanics and Engineering, 389:114399, 2022.
- [63] Diego Rossinelli, Babak Hejazialhosseini, Panagiotis Hadjidoukas, Costas Bekas, Alessandro Curioni, Adam Bertsch, Scott Futral, Steffen J. Schmidt, Nikolaus A. Adams, and Petros Koumoutsakos. 11 PFLOP/s simulations of cloud cavitation collapse. In <u>Proceedings of the International Conference on High Performance Computing, Networking, Storage and Analysis, SC '13, pages 3:1–3:13, New York, NY, USA, 2013. ACM.</u>
- [64] Chitwan Saharia, William Chan, Saurabh Saxena, Lala Li, Jay Whang, Emily L Denton, Kamyar Ghasemipour, Raphael Gontijo Lopes, Burcu Karagol Ayan, Tim Salimans, et al. Photorealistic text-toimage diffusion models with deep language understanding. <u>Advances in Neural Information Processing</u> Systems, 35:36479–36494, 2022.
- [65] Alvaro Sanchez-Gonzalez, Jonathan Godwin, Tobias Pfaff, Rex Ying, Jure Leskovec, and Peter Battaglia. Learning to simulate complex physics with graph networks. In <u>International conference</u> on machine learning, pages 8459–8468. PMLR, 2020.
- [66] Ashesh Sharma, Michael J Brazell, Ganesh Vijayakumar, Shreyas Ananthan, Lawrence Cheung, Nathaniel deVelder, Marc T Henry de Frahan, Neil Matula, Paul Mullowney, Jon Rood, et al. Exawind: Open-source cfd for hybrid-rans/les geometry-resolved wind turbine simulations in atmospheric flows. Wind Energy, 2024.
- [67] Dule Shu, Zijie Li, and Amir Barati Farimani. A physics-informed diffusion model for high-fidelity flow field reconstruction. Journal of Computational Physics, 478:111972, 2023.
- [68] Jiaming Song, Chenlin Meng, and Stefano Ermon. Denoising diffusion implicit models. <u>arXiv preprint</u> arXiv:2010.02502, 2020.
- [69] Yang Song and Stefano Ermon. Generative modeling by estimating gradients of the data distribution. Advances in neural information processing systems, 32, 2019.

- [70] Yang Song and Stefano Ermon. Improved techniques for training score-based generative models. Advances in neural information processing systems, 33:12438–12448, 2020.
- [71] Yang Song, Jascha Sohl-Dickstein, Diederik P Kingma, Abhishek Kumar, Stefano Ermon, and Ben Poole. Score-based generative modeling through stochastic differential equations. <u>arXiv preprint</u> arXiv:2011.13456, 2020.
- [72] Luning Sun, Xu Han, Han Gao, Jian-Xun Wang, and Liping Liu. Unifying predictions of deterministic and stochastic physics in mesh-reduced space with sequential flow generative model. In <u>Thirty-seventh</u> Conference on Neural Information Processing Systems, 2023.
- [73] Molei Tao, Houman Owhadi, and Jerrold E Marsden. Nonintrusive and structure preserving multiscale integration of stiff odes, sdes, and hamiltonian systems with hidden slow dynamics via flow averaging. Multiscale Modeling and Simulation, 8(4):1269–1324, 2010.
- [74] Ashish Vaswani, Noam Shazeer, Niki Parmar, Jakob Uszkoreit, Llion Jones, Aidan N Gomez, Łukasz Kaiser, and Illia Polosukhin. Attention is all you need. <u>Advances in neural information processing</u> systems, 30, 2017.
- [75] Pantelis R Vlachas, Georgios Arampatzis, Caroline Uhler, and Petros Koumoutsakos. Multiscale simulations of complex systems by learning their effective dynamics. <u>Nature Machine Intelligence</u>, 4(4):359–366, 2022.
- [76] Pantelis R Vlachas, Wonmin Byeon, Zhong Y Wan, Themistoklis P Sapsis, and Petros Koumoutsakos. Data-driven forecasting of high-dimensional chaotic systems with long short-term memory networks. <u>Proceedings of the Royal Society A: Mathematical, Physical and Engineering Sciences</u>, 474(2213):20170844, 2018.
- [77] Pantelis R Vlachas, Wonmin Byeon, Zhong Y Wan, Themistoklis P Sapsis, and Petros Koumoutsakos. Data-driven forecasting of high-dimensional chaotic systems with long short-term memory networks. Proc. R. Soc. A, 474(2213):20170844, 2018.
- [78] E Weinan, Bjorn Engquist, Xiantao Li, Weiqing Ren, and Eric Vanden-Eijnden. Heterogeneous multiscale methods: a review. Communications in computational physics, 2(3):367–450, 2007.
- [79] David C Wilcox. Multiscale model for turbulent flows. AIAA journal, 26(11):1311–1320, 1988.
- [80] Ruiyang Zhang, Zhao Chen, Su Chen, Jingwei Zheng, Oral Büyüköztürk, and Hao Sun. Deep long shortterm memory networks for nonlinear structural seismic response prediction. <u>Computers & Structures</u>, 220:55–68, 2019.
- [81] Ruiyang Zhang, Yang Liu, and Hao Sun. Physics-informed multi-lstm networks for metamodeling of nonlinear structures. Computer Methods in Applied Mechanics and Engineering, 369:113226, 2020.