Background-Induced Forces from Dark Relics

Sergio Barbosa*, Sylvain Fichet

CCNH-Universidade Federal do ABC, Santo Andre, 09210-580 SP, Brazil

Abstract

Light particles quadratically coupled to nucleons induce macroscopic forces in matter. While a quantum effect always exists, an additional force occurs in the presence of a finite density of the light particles. We compute and classify such background-induced forces for particles of spin $0, \frac{1}{2}, 1$ in the framework of effective field theory. We show that, at short distance, the background-induced forces exhibit a universal behavior that depends solely on the moments of the phase space distribution function of the light particles. We compute the forces in the case of thermal-like densities of dark particles that may realistically occur in cosmology. All the background-induced forces remain, unlike the quantum ones, exponentially unsuppressed at large distance, implying that large scale fifth force experiments are highly sensitive to dark relics. Moreover at zero mass the forces from dark bosons are generically enhanced with respect to their quantum counterpart due to Bose-Einstein distribution. Overall, we find that the resulting fifth force bounds can compete with those from quantum forces. A thorough adaptation of the results from the Eöt-Wash experiment may produce powerful additional bounds.

^{*}sergio.barbosa@aluno.ufabc.edu.br

[†]sylvain.fichet@gmail.com

Contents

1	Introduction	3	
2	Propagators at Finite Density	4	
3	Effective Field Theory and Potentials		
	3.1 Effective Operators	6	
	3.2 The Spin-1 Operators	6	
	3.3 The V_b^1 Quantum Potential	8	
	3.4 Computing the Background-Induced Potentials	9	
4	The Short Distance Limit	11	
5	Background-Induced Forces from Dark Relics	13	
	5.1 Dark Relic Phase Space Distribution	13	
	5.2 On Decoupling and EFT	13	
	5.3 Results	14	
6	Bounding Dark Relics Using Fifth Force Searches	17	
	6.1 Experiments with Planar Geometry	17	
	6.2 Molecular Bounds	19	
	6.3 Bounds on Dark Relics	19	
7	Summary	23	
\mathbf{A}	Deriving the Propagators at Finite Density	25	
	A.1 Scalar	25	
	A.2 Fermion	26	
	A.3 Vector	26	
В	Computing the V_b^1 Quantum Potential	27	
\mathbf{C}	Background-Induced Amplitudes	28	
D	Exact Background-Induced Potentials	29	
${f E}$	Computing a Potential	30	
	E.1 Maxwell-Boltzmann Distribution	30	
	E 2 Rose-Einstein Distribution	31	

1 Introduction

The existence of a light particle quadratically coupled to nucleons results in the generation of forces between macroscopic bodies of ordinary matter. There are two distinct versions of this phenomenon: i) a quantum, Casimir-Polder-like force induced from the exchange of virtual light particles, and ii) a background-dependent force induced in the presence of a finite density of real light particles. This work is dedicated to the latter phenomenon, that we refer to as background-induced forces.

The existence of light particles coupled via bilinear operators to Standard Model (SM) operators is a natural possibility occurring in hypothetical extensions of the SM. Such particles can be part of a hidden sector beyond the SM, that can also be referred to as dark sector since it interacts only weakly or not at all with photons. In the context of physics beyond the SM, the macroscopic forces i and ii can be used as probes of the dark sector. We refer then to them as dark forces.

Strikingly, the background-induced force is not a mere correction to the quantum force, it behaves differently and can dominate over its quantum counterpart in certain situations. An analogous phenomenon that occurs in condensed matter is the Casimir force induced by thermal fluctuations in thermodynamic systems, which dominates over the quantum Casimir force when the system is at criticality [1]. The resulting thermal (or critical) Casimir force typically tends to have longer range than the quantum one, a feature that will also appear throughout our study.

In the particle physics context, the background-induced dark force may provide a way to search for cosmological relics of dark particles. We focus on some of these *dark relics* as a natural example of application. A sizeable part of the paper is, however, independent of specific choices of the phase space distribution function.

The phenomenon of a background-induced force has first been pointed out and discussed in the context of neutrino physics in [2-4]. Recently, the topic enjoyed renewed interest. Ref. [13], with further clarifications provided in [14], proposed experimental methods to probe neutrino physics via the neutrino-background induced force. Ref. [15] revisited the local cosmic neutrino background. Ref. [16] proposed a useful classical understanding of these forces, dubbed "wake forces" in this context, and investigated some dark particles. Inspired by these works, we pursue our study of macroscopic dark forces induced by hidden sectors developed in [17–21]. As in our previous studies we work within an effective field theory (EFT) framework with dark particles of spin $0, \frac{1}{2}, 1$, either self-conjugate or not.

The steps of our investigation are as follows. Section 2 presents the propagators for scalar, spinor and vector fields in the presence of a finite density. In section 3 we define the EFT and present the general steps of the background-induced force computations. We also correct a previously computed quantum potential from a spin-1 loop in which a Goldstone loop had been omitted. In section 4 we present general properties of the background-induced potentials in the short distance limit and a relation to the moments

²The quantum component of the neutrino-induced force has been gradually derived and studied in [5–11]. A distinct neutrino-related effect occurs in forces generated by dark particles linearly coupled to neutrinos, that experience screening due to the effective mass induced by the cosmic neutrino background [12].

of the phase space distribution function. In section 5 we define thermal-like distributions motivated by standard cosmic history. We compute the potentials induced by these dark relics. In section 6 we review experimental bounds and apply them to our potentials, hence bounding the parameter space of dark relics. Section 7 contains our conclusion. The Appendix contains a derivation of the propagators (A), details on the V_b^1 quantum potential (B), the background-induced amplitudes (C) and potentials (D), and an example of derivation (E).

2 Propagators at Finite Density

We present the Feynman propagators for scalar, fermion and vector fields. All propagators take the form

$$D(p) = - + - (2.1)$$

where the blob represents the contribution from the nonzero phase space distribution function of the real particles. The derivations in canonical quantization are presented in Appendix A, see also [13, 14, 16].

The key point is that, unlike in vacuum, normal ordered products of creation and annihilation operators do not vanish when evaluated over the background. Instead, the expectation value of a normal ordered product defines the associated phase space distribution of the background:

$$\langle a_{\mathbf{p}}^{\dagger} a_{\mathbf{k}} \rangle_{\text{background}} = (2\pi)^3 \delta^{(3)}(\mathbf{p} - \mathbf{k}) f(\mathbf{k}).$$
 (2.2)

This leads to the second term in (2.1). A similar definition applies for antiparticles and to independent polarizations in case of particles with spin.

For a complex scalar field we find

$$D_0(p) = \frac{i}{p^2 - m^2 + i\epsilon} + 2\pi\delta(p^2 - m^2)(\theta(p^0)f_+(\mathbf{p}) + \theta(-p^0)f_-(\mathbf{p})). \tag{2.3}$$

The first term is the usual vacuum term interpreted as the exchange of a virtual particle. The second term can be interpreted as an absorption of the on-shell particle into the background, followed by the emission of an on-shell particle with same 3-momentum.

In case of fields with spin, the density may in general be polarized. This is encoded by having distinct phase space distribution functions $f^s(\mathbf{p})$ in a given polarization basis labelled by s. The unpolarized case is recovered when all distributions are equal, $f^s(\mathbf{p}) \equiv f(\mathbf{p})$ for all s.

For the fermion field the polarized and unpolarized propagators at finite density are respectively

$$D_{\frac{1}{2}}(p)|_{\text{pol.}} = \frac{i(\not p + m)}{p^2 - m^2 + i\epsilon} - (2\pi)\delta(p^2 - m^2) \sum_{s} u^s(p)\bar{u}^s(p) \left(\theta(p^0)f_+^s(\pmb p) + \theta(-p^0)f_-^s(\pmb p)\right),$$
(2.4)

$$D_{\frac{1}{2}}(p)|_{\text{unpol.}} = (\not p + m) \left(\frac{i}{p^2 - m^2 + i\epsilon} - (2\pi)\delta(p^2 - m^2) \left(\theta(p^0) f_+(\mathbf{p}) + \theta(-p^0) f_-(\mathbf{p}) \right) \right). \tag{2.5}$$

The latter matches the result from [13].

For the vector particles the polarized and unpolarized propagators at finite density in the R_{ξ} gauge are found to be

$$D_1^{\mu\nu}(p)|_{\text{pol.}} = \frac{-iP_{\xi}^{\mu\nu}}{p^2 + m^2 + i\epsilon} + 2\pi\delta(p^2 - m^2) \sum_{i} \epsilon_i^{\mu}(\mathbf{p}) \epsilon_i^{\nu*}(\mathbf{p}) \Big(\theta(p^0) f_+^i(\mathbf{p}) + \theta(-p^0) f_-^i(\mathbf{p})\Big)$$
(2.6)

$$D_1^{\mu\nu}(p)|_{\text{unpol.}} = -\frac{iP_{\xi}^{\mu\nu}}{p^2 + m^2 + i\epsilon} + 2\pi\delta(p^2 - m^2)\left(\theta(p^0)f_{+}(\mathbf{p}) + \theta(-p^0)f_{-}(\mathbf{p})\right)P^{\mu\nu}, \qquad (2.7)$$

with i = (1, 2) for the massless vector and i = (1, 2, 3) for the massive vector. The Lorentz structure of the vacuum term is the usual one,

$$P_{\xi}^{\mu\nu} = g^{\mu\nu} - (1 - \xi) \frac{p^{\mu}p^{\nu}}{p^2 - \xi m^2}, \qquad (2.8)$$

while the Lorentz structure of the unpolarized background term is

$$P^{\mu\nu} = \begin{cases} g^{\mu\nu} & \text{if } m = 0\\ g^{\mu\nu} - \frac{p^{\mu}p^{\nu}}{m^{2}} & \text{if } m \neq 0. \end{cases}$$
 (2.9)

that appears via standard polarization sums.

3 Effective Field Theory and Potentials

We build the local effective operators describing the low-energy interactions between nucleons and particles of the hidden sector, that we refer to as dark particles. While this is a straightforward task for spin 0 and $\frac{1}{2}$, more care is required for spin 1.

The dark particles we consider may be self-conjugate (real scalar and vector, Majorana fermion) or not (complex scalar and vector, Dirac fermion). In the latter case, the fields are charged under a U(1) symmetry of the hidden sector, denoted $U(1)_h$. This $U(1)_h$ symmetry may be gauged or not, this is irrelevant for our purposes. The important feature here is rather that the global part of the $U(1)_h$ implies a Z_2 symmetry that constrains the interactions of the dark particles to be bilinear.

Viewing the $U(1)_h$ as a spontaneously broken gauge symmetry is nevertheless useful to build consistent operators for the spin 1 charged dark particle. Integrating out the heavy $U(1)_h$ gauge boson automatically generates consistent low-energy operators. We use this approach in section 3.2.³

³In this specific realization, the massive (Z'-like) gauge boson of the broken $U(1)_h$ group has to be heavy enough to evade detection, such that the leading way to search for the light hidden sector is via the

3.1 Effective Operators

In the limit of unpolarized non-relativistic nucleons, only the interactions involving the nucleon bilinears $\bar{N}N, \bar{N}\gamma^{\mu}N$ are relevant. For simplicity, we assume a universal coupling to protons and neutrons—all our results are trivially generalized for non-universal couplings to nucleons. The dark scalar, fermion and vector fields —either self-conjugate or not — are respectively denoted as ϕ , χ and X. Results will be presented for a representative subset of interactions for particles of each spin. We consider the following set of operators,

$$\mathcal{O}_{a}^{0} = \frac{1}{\Lambda} \bar{N} N |\phi|^{2} , \qquad \qquad \mathcal{O}_{a}^{1/2} = \frac{1}{\Lambda^{2}} \bar{N} N \bar{\chi} \chi ,
\mathcal{O}_{b}^{0} = \frac{1}{\Lambda^{2}} \bar{N} \gamma^{\mu} N i \phi^{*} \overleftrightarrow{\partial}_{\mu} \phi , \qquad \mathcal{O}_{b}^{1/2} = \frac{1}{\Lambda^{2}} \bar{N} \gamma^{\mu} N \bar{\chi} \gamma^{\mu} \chi ,
\mathcal{O}_{c}^{0} = \frac{1}{\Lambda^{3}} \bar{N} N \partial^{\mu} \phi^{*} \partial_{\mu} \phi , \qquad \mathcal{O}_{c}^{1/2} = \frac{1}{\Lambda^{2}} \bar{N} \gamma^{\mu} N \bar{\chi} \gamma^{\mu} \gamma^{5} \chi ,
\mathcal{O}_{a}^{1} = \frac{m^{2}}{\Lambda^{3}} \bar{N} N |X^{\mu} + \partial^{\mu} \pi|^{2} ,
\mathcal{O}_{b}^{1} = \frac{1}{\Lambda^{2}} \bar{N} \gamma^{\mu} N \left(2 \operatorname{Im}[X_{\mu\nu}^{*} X^{\nu} + \partial^{\nu} (X_{\mu} X_{\nu}^{*})] - \operatorname{Im}[\pi \partial_{\mu} \pi^{*}] - i \partial_{\mu} \bar{c}_{\pm} c_{\pm} \right) ,
\mathcal{O}_{c}^{1} = \frac{1}{\Lambda^{3}} \bar{N} N |X^{\mu\nu}|^{2} , \qquad \mathcal{O}_{d}^{1} = \frac{1}{\Lambda^{3}} \bar{N} N X^{\mu\nu} \tilde{X}^{\mu\nu} . \qquad (3.1)$$

where $\overleftrightarrow{\partial} = \overrightarrow{\partial} - \overleftarrow{\partial}$. The π and c, \overline{c} fields are respectively the Goldstone and ghosts accompanying X.

The \mathcal{O}_b^s operators involve $U(1)_h$ currents, which vanish if the dark particle is self-conjugate. The $2\operatorname{Im}(X_{\mu\nu}^*X^{\nu}) + \ldots$ bilinear corresponds to the $U(1)_h$ gauge current of the vector X. The \mathcal{O}_b^s operators can be thought has arising from integrating out the massive $U(1)_h$ gauge boson.

We introduce a discrete variable for whether or not the dark particle is self-conjugate:

$$\eta = \begin{cases} 0 & \text{if self-conjugate} \\ 1 & \text{otherwise} \end{cases}$$
(3.2)

3.2 The Spin-1 Operators

Some of the spin-1 operators in the set (3.1) require further explanation.

3.2.1 The \mathcal{O}_a^1 Operator

This operator exists if the X_{μ} field is massive. If X_{μ} was massless, it could appear only via the field strength $X_{\mu\nu}$ due to $U(1)_h$ gauge invariance. Conversely, the massive X_{μ} field must be accompanied by its Goldstone boson. The gauge invariant combination is $\Theta^{\mu} \equiv X^{\mu} + \partial^{\mu}\pi$, which is thus what appears in \mathcal{O}_a^1 . The $|X^{\mu} + \partial^{\mu}\pi|^2$ bilinear can arise from a gauged nonlinearly realized U(1), for example in the decoupling limit of a spontaneously broken $U(1)_h$, with Abelian Higgs kinetic term $|DH|^2$ where $H \approx ve^{i\pi}$.

low-energy effective operators. Such a limit can always be taken. We emphasize that this realization is mostly used here to ensure self-consistent effective operators. In the following we remain agnostic to the UV completion of the EFT.

The 2-pt correlators of Θ^{μ} are gauge invariant, this fact is useful when computing diagrams. In the general R_{ξ} gauge we have

$$\langle \Theta(p)\Theta(-p)\rangle = \frac{i}{p^2 - m^2} \left(-g_{\mu\nu} + \frac{p_{\mu}p_{\nu}}{m^2} \right) \tag{3.3}$$

for any ξ . In the unitary gauge $\xi \to \infty$, the π decouples and $\Theta_{\mu} \to X_{\mu}$, in which case (3.3) simply becomes the massive gauge boson propagator.

3.2.2 The \mathcal{O}_b^1 Operator

The \mathcal{O}_b^1 operator involves the $U(1)_h$ current of the vector field. A vector current can always be built by implementation of minimal coupling in the vector kinetic term,

$$|X_{\mu\nu}| \to |D_{\mu}X_{\nu} - D_{\nu}X_{\mu}|^2$$
 (3.4)

with $D_{\mu}X_{\nu} = (\partial_{\mu} + igZ_{\mu})X_{\nu}$ the $U(1)_h$ covariant derivative with gauge field Z. The resulting current is $J_{\mu} = ig\left(X_{\mu\nu}^*X^{\nu} - X_{\mu\nu}X^{\nu*}\right)$. The corresponding effective operator is

$$\mathcal{O}_{b,J}^{1} = \frac{1}{\Lambda^{2}} \, \bar{N} \gamma^{\mu} N \, ig \left(X_{\mu\nu}^{*} X^{\nu} Z^{\mu} - X_{\mu\nu} X^{\nu*} Z^{\mu} \right) \,. \tag{3.5}$$

Independently from the gauge current, a vector particle also has in general a magnetic dipole moment. Hence our dark particle may feature a $U(1)_h$ magnetic moment, described by the operator $Z_{\mu\nu}X^{\mu}X^{\nu*}$, or $2iZ_{\mu}\text{Im}\left[\partial_{\nu}(X^{\mu}X^{\nu*})\right]$ upon integration by part. This magnetic dipole in turn contributes to the EFT as

$$\mathcal{O}_{b,\text{dipole}}^{1} = \frac{1}{\Lambda^{2}} \,\bar{N} \gamma^{\mu} N \, 2 \operatorname{Im} \left[\partial_{\nu} (X^{\mu} X^{\nu*}) \right] \,. \tag{3.6}$$

A method to consistently obtain both the current and the magnetic dipole operator is to identify the charged vector from fields living in the SU(2)/U(1) coset of a gauged SU(2) group broken to U(1). Additionally, the remaining $U(1)_h$ can be used to build the full nucleon-dark particle operator \mathcal{O}_b^1 upon breaking the $U(1)_h$ group and integrating out the massive gauge boson, assuming that the nucleons have $U(1)_h$ charge.

The SU(2) gauge Lagrangian takes the form

$$\mathcal{L} = -\frac{1}{2}|X_{\mu\nu}|^2 - \frac{1}{4}Z_{\mu\nu}^2 - ig\left(Z_{\mu\nu}X^{\mu}X^{\nu*} + X_{\mu\nu}^*X^{\nu}Z^{\mu} - X_{\mu\nu}X^{\nu*}Z^{\mu}\right) + \dots$$
 (3.7)

$$= -\frac{1}{2}|X_{\mu\nu}|^2 - \frac{1}{4}Z_{\mu\nu}^2 + 2g\operatorname{Im}\left[X_{\mu\nu}^*X^{\nu} + \partial_{\nu}(X_{\mu}X_{\nu}^*)\right]Z_{\mu} + \dots$$
(3.8)

where the ellipses represent quartic interactions. The second line simply is a rewriting convenient in order to integrate out the Z_{μ} field. The corresponding vertex computed from these cubic terms for $Z^{\mu}(q)$, $W^{\alpha}(p_1)$, $W^{\beta}(p_2)$ legs is $ig (g_{\mu\beta}(q-p_2)_{\alpha} + g_{\mu\alpha}(p_1-q)_{\beta} + g_{\alpha\beta}(p_2-p_1))$, as expected from a non-Abelian gauge theory.

⁴This is analogous to electroweak theory upon decoupling the $U(1)_B$ field via $\theta_w \to 0$.

From (3.7) we see that the SU(2)/U(1) realization enforces a specific combination of the operators: $\mathcal{O}_{b,J}^1 + g\mathcal{O}_{b,\text{dipole}}^1$. This is the combination we choose to use in our representative set (3.1).

For consistency we have to include the ghosts and the Goldstone bosons of the broken SU(2). This is necessary to perform the loop computation made in section 3.3. The relevant interactions are

$$\mathcal{L} = -igZ^{\mu}\partial_{\mu}\bar{c}_{\pm}c_{\pm} - gZ^{\mu}\operatorname{Im}\left[\pi\partial_{\mu}\pi^{*}\right] + \dots$$
(3.9)

where we have included two pairs of ghosts, c_+ and c_- , which are associated with the X_{μ} and X_{μ}^* fields. See e.g. [22] for a consistent set of Feynman rules of spontaneously broken SU(2) gauge theory.

3.3 The V_b^1 Quantum Potential

We revisit the computation of the quantum (i.e. Casimir-Polder type) force induced by a bubble of charged spin-1 particles interacting with the nucleon via the \mathcal{O}_b^1 operator. Non-relativistic potentials are computed from QFT by taking limits of S-matrix elements $i\mathcal{M}$ (see e.g. [23] for a review and [20], App. B for EFT-related subtleties).

For a massive spin-1 particle, loops of both ghosts and Goldstone bosons contribute,

$$i\mathcal{M}_{b}^{1,\text{massive}} = i\mathcal{M}_{b}^{X} + i\mathcal{M}_{b}^{\pi} + i\mathcal{M}_{b}^{\text{gh}} = X + \pi + c_{\pm}$$

$$(3.10)$$

The expressions for the various contributions are given in App.B. We notice that $i\mathcal{M}_b^{\pi} = -\frac{1}{2}i\mathcal{M}_b^{\mathrm{gh}}$. This is consistent with the heat kernel literature, where it is known that ghosts and Goldstone contribute respectively as -2 and +1 in heat kernel coefficients [24, 25]. The case of a massless spin-1 particle is $i\mathcal{M}_b^{1,\mathrm{massive}} = i\mathcal{M}_b^X + i\mathcal{M}_b^{\mathrm{gh}}$.

Our calculation of V_b^1 corrects the one from [17], in which the overall sign is incorrect and the Goldstone loop is not taken into account in the massive case. We present the results in the massless and massive case:

$$V_b^{1,\text{massless}}(r) = -\frac{5\eta}{8\pi^3\Lambda^4r^5},$$
 (3.11)

$$V_b^{1,\text{massive}}(r) = -\frac{\eta}{32\pi^3\Lambda^4} \left(\frac{36m^3}{r^2} K_1(2mr) + \frac{39m^2}{r^3} K_2(2mr) \right), \tag{3.12}$$

with small distance limit

$$V_b^{1,\text{massive}}(r)|_{r \ll m^{-1}} = -\frac{39\eta}{64\pi^3\Lambda^4 r^5} \,. \tag{3.13}$$

The $V_b^{1,\mathrm{massive}}$ potential differs from $V_b^{1,\mathrm{massless}}$ with $m\to 0$, as expected since a theory

of a massive gauge bosons does not interpolate to the massless one in the $m \to 0$ limit. The effect of the Goldstone loop is however only a small modification to the prediction.

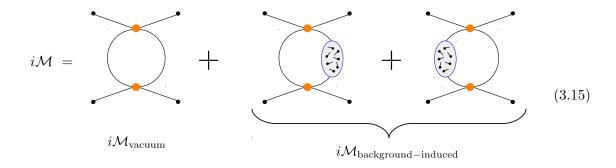
These quantum potentials are attractive. Further investigation shows that this is a consequence of the dipole contribution. In contrast, the pure current contribution from the $\mathcal{O}_{b,I}^1$ operator generates a repulsive potential

$$V_{b,J}^{1}(r)|_{r\ll m^{-1}} = \frac{3\eta}{16\pi^{3}\Lambda^{4}r^{5}}.$$
(3.14)

Here we show the massless result with no ghost. The fact that this potential is repulsive is consistent with the argument given in [26] that, in the vacuum, the potential between any vectorial currents is repulsive. It would be interesting to investigate how exactly the argument is evaded in the presence of the dipole.

3.4 Computing the Background-Induced Potentials

The leading contribution to the macroscopic force induced by the dark particle comes from a bubble diagram. The diagram is here computed at finite density using the propagators computed in section 2. The vacuum and background terms pictured in (2.1) produce the following diagrams:



The first term is the usual bubble producing a Casimir-Polder-like quantum potential such as the one computed in section 3.3. The cross term is the background-induced amplitude from which we compute the background-induced potential. There is also a term featuring the squared densities, which vanishes identically due to the presence of two delta functions and is thus not shown in (3.15).

While the vacuum contribution is purely quantum, one may wonder about a classical view of the background-induced contribution. A classical interpretation should exist since the $i\mathcal{M}_{\text{background-induced}}$ terms involve a single virtual line, similar to a tree-level process. The classical understanding in terms of the sea of real particles has been recently developed in [16], in which context the background-induced force is appropriately called "wake force".

The background-induced amplitudes induced by the effective operators listed in (3.1) are collected in App. C. A detailed calculation for the operator \mathcal{O}_a^0 is given in App. E.

We briefly summarize the key steps of the calculation of the potential starting from $i\mathcal{M}_{\text{background-induced}}$.

We use the conventions from [27]. We take the non-relativistic limit, for which $\bar{u}^{s'}(p')u^s(p) \approx 2m\delta^{ss'}$, $\bar{u}^{s'}(p')\gamma^{\mu}u^s(p) \approx 2m\delta^{ss'}\delta_0^{\mu}$ and $q \approx (0, \mathbf{q})$. The definition of the non-relativistic potential is $i\mathcal{M} = -i\tilde{V}(\mathbf{q})2m\delta^{ss'}2m\delta^{rr'}$. Taking the Fourier transform leads to the spatial potential

$$V(\mathbf{r}) = -\int \frac{d^3q}{(2\pi)^3} e^{i\mathbf{q}\cdot\mathbf{r}} \tilde{V}(\mathbf{q}). \tag{3.16}$$

The amplitude contains the loop integral $\int d^4k$, we integrate in k^0 . The spatial potential takes the form

$$V(\mathbf{r}) \propto -\int \frac{d^3k}{(2\pi)^3} \int \frac{d^3q}{(2\pi)^3} e^{i\mathbf{q}\cdot\mathbf{r}} \frac{(f_+(\mathbf{k}) + f_-(\mathbf{k}))}{E_k} \left[\frac{\mathcal{A}(q,k)}{\mathbf{q}^2 + 2\mathbf{k}\cdot\mathbf{q} - i\epsilon} + \frac{\mathcal{A}(-q,k)}{\mathbf{q}^2 - 2\mathbf{k}\cdot\mathbf{q} - i\epsilon} \right],$$

where the numerator $\mathcal{A}(q,k)$ depends on the interaction and the spin of the exchanged particle. Factoring the fractions above and using spherical coordinates, the $\int d^3q$ integral can be evaluated as follows:

$$\frac{1}{(2\pi)^3} \int_0^{2\pi} d\phi \int_{-1}^1 d(\cos\theta) \int_0^{\infty} dq q^2 e^{iqr\cos\theta} \frac{\mathcal{F}(q^2, k)}{(q + 2k\cos\gamma - i\epsilon)(q - 2k\cos\gamma - i\epsilon)}$$

$$= \frac{4\pi}{(2\pi)^3 r} \int_0^{\infty} dq \frac{q\sin(qr)\mathcal{F}(q^2, k)}{(q + 2k\cos\gamma - i\epsilon)(q - 2k\cos\gamma - i\epsilon)}$$

$$= \frac{4\pi}{(2\pi)^3 r} \frac{1}{4i} \oint dq \frac{qe^{iqr}\mathcal{F}(q^2, k)}{(q + 2k\cos\gamma - i\epsilon)(q - 2k\cos\gamma - i\epsilon)}$$

$$= \frac{1}{4\pi r} \cos(2kr\cos\gamma)\mathcal{F}(4k^2\cos^2\gamma, k), \qquad (3.17)$$

where γ is the angle between k and q and

$$\mathcal{F}(q^2, k) = \frac{1}{q} \Big[q(\mathcal{A}(q, k) + \mathcal{A}(-q, k)) - 2k \cos \gamma (\mathcal{A}(q, k) - \mathcal{A}(-q, k)) \Big]. \tag{3.18}$$

From the second to the third line of (3.17) we analytically continue the integration to the complex plane and close the contour upward. The poles are $q_{\pm} = \pm 2k \cos \gamma + i\epsilon$, both have a positive imaginary part hence both residues contribute to the integral.

It follows that the most general background-induced potential is

$$V(\mathbf{r}) \propto -\frac{1}{r} \int d^3k \cos(2kr\cos\gamma) \frac{(f_+(\mathbf{k}) + f_-(\mathbf{k}))}{\sqrt{k^2 + m^2}} \mathcal{F}(4k^2\cos^2\gamma, k).$$
 (3.19)

The angular integrals can be done when the distributions are isotropic, $f_{\pm}(\mathbf{k}) = f_{\pm}(k)$.

	$r \ll \mu^{-1}, m \ll \mu$	$r \ll \mu^{-1}, m \gg \mu$
V_a^0	$-\frac{n\langle k^{-1}\rangle}{4\pi\Lambda^2r}$	$-\frac{n}{4\pi\Lambda^2mr}$
V_b^0	$-rac{\eta n \langle k angle}{\pi \Lambda^4 r}$	$-\frac{\eta nm}{\pi\Lambda^4 r}$
V_c^0	$-\frac{2n\langle k^3\rangle}{5\pi\Lambda^6r}$	$-\frac{nm^3}{2\pi\Lambda^6r}$
$V_a^{\frac{1}{2}}$	$-\frac{n\langle k\rangle}{3\pi\Lambda^4r}$	$-rac{nm}{\pi\Lambda^4r}$
$V_b^{\frac{1}{2}}$	$-\frac{2\eta n\langle k\rangle}{3\pi\Lambda^4 r}$	$-\frac{\eta nm}{\pi\Lambda^4 r}$
$V_c^{\frac{1}{2}}$	$-\frac{2n\langle k\rangle}{3\pi\Lambda^4r}$	$-\frac{2n\langle k^2\rangle}{3\pi\Lambda^4 mr}$
V_a^1	$-rac{n\langle k^3 angle}{15\pi\Lambda^6r}$	$-\frac{nm^3}{4\pi\Lambda^6r}$
V_b^1	$-\frac{7\eta n\langle k\rangle}{18\pi\Lambda^4 r}$	$-\frac{\eta nm}{\pi\Lambda^4 r}$
V_c^1	$-\frac{32n\langle k^3\rangle}{15\pi\Lambda^6r}$	$-rac{4nm^3}{\pi\Lambda^6 r}$
V_d^1	$-\frac{32n\langle k^3\rangle}{15\pi\Lambda^6r}$	$-\frac{32nm\langle k^2\rangle}{9\pi\Lambda^6r}$

Table 1. Potentials induced by an isotropic background of particles of spin s coupled to nucleons via the \mathcal{O}_i^s interactions, approximated in the small distance limit $r \ll \mu^{-1}$. μ is a physical cutoff for the momentum in the phase space distribution function. Real scalar, Majorana fermion, real vector have $\eta = 0$. Complex scalar, Dirac fermion, complex vector have $\eta = 1$.

4 The Short Distance Limit

We study the background-induced potentials at short distance. We assume isotropic distributions from now on, $f(\mathbf{k}) = f(k)$.

Starting from the general form (3.19), we write the $\cos(2kr\cos\gamma)$ as a series. A necessary condition for the integral of the series to be well defined is that the individual integral of each term be finite. The $\mathcal F$ numerator being polynomial in k, term-by-term finiteness is ensured if the phase space distribution function decays faster than any polynomial at large k. In the rest of the section we assume that this property of the distribution function is true. The decay at large momentum of the phase space distribution function is controlled by a dimensionful scale denoted μ . We define the short distance limit with respect to this physical scale, $r \ll \frac{1}{\mu}$.

Let us study the short distance behavior of the potential. The domain of integration in k in (3.19) for which the integrand is unsuppressed is roughly $[0, \mu]$. In the short distance limit we have $\mu \ll r^{-1}$, therefore $k \ll r^{-1}$ in the region where the integrand is unsuppressed. We can thus safely expand the integrand in kr and truncate the expansion.

The leading term of this expansion simply amounts to setting the cosine in (3.19) to one. As a result the integrand is r-independent, leaving only the overall 1/r factor. This proves the following property:

All background-induced potentials behave as
$$V(r) \propto \frac{1}{r}$$
 at small r. (4.1)

The overall coefficient of the short distance potential contains the factor

$$\int d^3k \frac{k^a}{E} f(k) \tag{4.2}$$

with a an integer depending on the specific potential. Upon expanding the energy in the denominator for either small or large m, this factor can be expressed as a moment of the phase space distribution function. That is, the background-induced potentials with arbitrary phase-space distribution at small r are expressed in terms of one specific characteristic of the phase space distribution function. Which characteristic appears depends on the value of a.

We define the moments as follows. We introduce the standard number density

$$n = g \int \frac{d^3k}{(2\pi)^3} f(k) \tag{4.3}$$

where $g = 2^{\eta}$ for scalar, $g = 2^{\eta+1}$ for fermion and $g = 3 \cdot 2^{\eta}$ for massive vector. Using n as a normalization factor, we define the a-th moment of the phase space distribution function as

$$\langle k^a \rangle = \frac{g}{n} \int \frac{d^3k}{(2\pi)^3} k^a f(k) = \frac{g}{2\pi^2 n} \int_0^\infty dk k^{a+2} f(k) \,.$$
 (4.4)

We have $\langle k^0 \rangle = 1$ and $\langle k \rangle$ is the mean momentum. By dimensional analysis we have $\langle k^a \rangle \sim \mu^a$ since it is the only dimensionful scale in f.

The fact that the effect of the phase space distribution is encapsulated into a single number is very useful for practical purposes. For any given phase space distribution, it is enough to compute the first moments to readily know all the potentials at small r.

We compute the potentials induced by particles of spin $0, \frac{1}{2}, 1$ coupled to nucleons via the effective operators listed in (3.1). The results are presented in Table 1. It turns out that all potentials from the table describe an attractive force. This is nontrivial because the sign of the finite density term in the propagators differs for bosons and fermions, see section 2. Furthermore we expect that for quantum potentials the sign depend on the interaction with nucleons [26]. The contribution of the dipole can also affect the sign as noticed in section 3.3. Here, in contrast, the results in Table 1 suggest a universally attractive behavior. Such a behavior is reminiscent of the emergent long range forces observed in Bose-Einstein condensates [28, 29] and of the Kohn-Luttinger effect in case of fermions [30]. We leave the proof of this effect as an interesting open question.

5 Background-Induced Forces from Dark Relics

In this section and the following we specify the phase space distribution function and study its consequences. Our focus is on hypothetical cosmological relics.

5.1 Dark Relic Phase Space Distribution

Phase space distribution functions at thermal equilibrium feature Boltzmann suppression $f_{\rm thermal}(p) \sim e^{-\frac{E}{T}}$ in the high energy limit $E \gg T$, where $E = \sqrt{p^2 + m^2}$. This in turn implies an exponential suppression $V(r) \sim e^{-2mr}$ in the background-induced potential for $rm \gg 1$, $rT \gg 1$ (see e.g. [4] for a computation with neutrinos). This suppression is the same as the one occurring in any quantum potential beyond twice the Compton wavelength of the particles in the loop [26], $r \sim \frac{1}{2m}$. In short,

$$V_{\rm background}, \ V_{\rm quantum} \propto e^{-2mr} \quad {\rm when} \quad r \gg \frac{1}{m}, \frac{1}{T} \,.$$
 (5.1)

The total force is thus irremediably exponentially suppressed at long distance, at thermal equilibrium. Conversely, exponentially-unsuppressed background-induced potentials that satisfy $V_{\text{background}} \gg V_{\text{quantum}}$ in certain regimes may arise in systems beyond thermal equilibrium.

Departure from thermal equilibrium happens all the time along the standard history of the Universe. Whenever a species kinetically decouples from the thermal plasma it becomes a thermal relic and its phase space distribution function gets frozen in the form it had at decoupling time. The phase space distribution keeps evolving but only due to the expansion of the spacetime background. The distributions of relics that were non-relativistic at decoupling time feature a Boltzmann factor $e^{-\frac{E}{T}}$. In contrast, the distribution of species that were relativistic at decoupling time behave as if the species was massless, with a $e^{-\frac{p}{T}}$ Boltzmann factor. This phenomenon happens for example for active neutrinos. Such relics do become non-relativistic at later time, but this does not affect their frozen-out phase space distribution.

Assuming a homogeneous isotropic distribution, a fairly general ansatz that encapsulates the phase space distribution of these warm relics is [31]

$$f_{\text{relic}}(k) = \frac{a}{e^{bk/T} \pm 1} \tag{5.2}$$

with a, b real numbers. For example the distribution for each polarization of each active neutrino has a = 1, $b = (4/11)^{1/3}$. The distribution (5.2) can also describe warm dark matter, see e.g. [31–33].

5.2 On Decoupling and EFT

A condition for the phase space distribution (5.2) to be valid is that the species be relativistic at decoupling time. This condition translates as a condition on the strength of the effective interaction, controlled by the Λ parameter, as a function of the particle mass

m. The decoupling temperature is estimated by equating Hubble scale $H \sim T^2/M_{\rm Pl}$ with interaction rate Γ .

The interaction rate between the species and the thermal bath in the EFT is

$$\Gamma \sim \frac{T^{2n+1}}{\Lambda^{2n}} \tag{5.3}$$

with n=1,2,3 depending on the effective operator considered in (3.1). If the EFT description remains true up to the decoupling temperature $T_{\rm dec}$, the condition $\Gamma \sim H$ determines the decoupling temperature to be

$$T_{
m dec}^{
m EFT} \sim \left(\frac{\Lambda^{2n}}{M_{
m Pl}}\right)^{\frac{1}{2n-1}}$$
 (5.4)

Hence the species is relativistic at decoupling if

$$m < \left(\frac{\Lambda^{2n}}{M_{\rm Pl}}\right)^{\frac{1}{2n-1}}.\tag{5.5}$$

As an aside, the $T_{\rm dec}^{\rm EFT}$ scale is lower than the validity scale of the EFT, which is $\sim 4\pi\Lambda$. Hence condition (5.5) is stronger than the condition for EFT validity.

If the species mass is higher than $T_{\rm dec}^{\rm EFT}$, it is non-relativistic at decoupling hence the distribution (5.2) is not well-motivated, at least in a standard cosmological scenario. It is however possible that the EFT be UV completed at a scale below $T_{\rm dec}^{\rm EFT}$. The UV completion necessarily softens the T-dependence. As a result the interaction rate grows slower with T in the UV completion than in the EFT. This implies in turn that the actual $T_{\rm dec}$ can be much higher than $T_{\rm dec}^{\rm EFT}$, allowing for higher values of m.

We conclude that it is well motivated to allow values of the mass over the full range allowed by EFT, $m \in [0, 4\pi\Lambda]$. The only caveat being that for masses beyond the bound (5.5), some (weakly-coupled) UV completion must appear at an intermediate scale. This UV completion may have other observable consequences, however here our focus is on the bounds from background-induced potentials, we do not study correlated constraints that appear in specific UV models.

5.3 Results

We compute the potentials induced by dark relics with the Bose-Einstein-like (BE) and Fermi-Dirac-like (FD) phase space distributions shown in (5.2). We report our results assuming a = b = 1. The generalization to generic a, b is straightforward. We also perform the computations for a Maxwell-Boltzmann (MB) distribution in order to discern the effect of spin statistics at low momenta k < T. The distributions used in the following are

$$f_{\rm BE}(k) = \frac{1}{e^{k/T} - 1}, \qquad f_{\rm FD}(k) = \frac{1}{e^{k/T} + 1}, \qquad f_{\rm MB}(k) = e^{-\frac{k}{T}}.$$
 (5.6)

The distributions are isotropic.

	$\langle k^{-1} \rangle$	$\langle k \rangle$	$\langle k^2 \rangle$	$\langle k^3 \rangle$
MB	$\frac{1}{2T}$	3T	$12T^2$	$60T^{3}$
BE	$\frac{\pi^2}{12\zeta(3)T}$	$\frac{\pi^4 T}{30\zeta(3)}$	$\frac{12\zeta(5)T^2}{\zeta(3)}$	$\frac{4\pi^6 T^3}{63\zeta(3)}$
FD	$\frac{\pi^2}{18\zeta(3)T}$	$\frac{7\pi^4T}{180\zeta(3)}$	$\frac{15\zeta(5)T^2}{\zeta(3)}$	$\frac{31\pi^6T^3}{378\zeta(3)}$

Table 2. First moments of the phase space distribution functions (5.6).

We assume that the spin 1/2 background is unpolarized and that the spin 1 is transverse unpolarized with no longitudinal component. Hence we use the fermion propagator (2.5) with $f^s(k) \equiv f_{\rm FD}(k)$ for any s and the vector propagator (2.7) with $f^i(k) \equiv f_{\rm BE}(k)$ for any i. Finally we assume that the distributions are equal for particles and antiparticles, i.e. vanishing chemical potential.

The computation of the potentials follows the steps presented in section 3.4. The exact potentials are presented in integral form in App. D. All potentials have the same structure with a $1/E_k$ in the integrand, with the exception of V_b^0 for which a cancellation with the numerator occurs. For this reason the V_b^0 has a somewhat peculiar behavior in certain limits. We compute the integrals in the $m \ll T$ and $m \gg T$ limits. The former can also be seen as m=0. We further expand for $r\gg T^{-1}$ and $r\ll T^{-1}$. The resulting four limits are presented in Table 3 for MB, BE and FD distributions.

From Tab. 3 we see that for $r \ll T^{-1}$, the potentials are 1/r, as predicted by our general result (4.1). The powers of T are readily understood via dimensional analysis. Moreover the coefficients depends on the moments of the phase space distribution function.

We can explicitly check compatibility of these computations with the generic ones of Tab. 1. The number densities obtained from (4.3), (5.6) are

$$n_{\rm MB} = \frac{gT^3}{\pi^2}, \qquad n_{\rm BE} = \frac{g\zeta(3)T^3}{\pi^2}, \qquad n_{\rm FD} = \frac{3g\zeta(3)T^3}{4\pi^2}.$$
 (5.7)

The first moments are computed in Tab. 2. Plugging them in the results of Tab. 1 reproduces exactly the $r \ll T^{-1}$ results of Tab. 3.

The key feature of the $m \gg T$, $r \gg T^{-1}$ regime is that the fore is *not* exponentially suppressed, unlike its quantum counterpart. This has important consequences for experimental searches, as discussed in section 6.

The behavior at $m \ll T$, $r \gg T^{-1}$ also presents a pattern. For the FD and MB distributions the temperature vanishes. Due to this feature the r-dependence can be deduced from dimensional analysis. For the BE distribution, in all cases except the V_b^0 potential which features a cancellation, the result is *enhanced* by a factor Tr with respect to the MB case. This is a manifestation of the bosonic statistics, that becomes relevant at long distances i.e. low momenta $k \ll T$. For example, the V_0^a potential computed with the BE

	$m \ll T, r \ll T^{-1}$	$m \ll T, r \gg T^{-1}$	$m\gg T,r\ll T^{-1}$	$m\gg T,r\gg T^{-1}$
$V_{a,\mathrm{MB}}^0$	$-\frac{2^{\eta}T^2}{8\pi^3\Lambda^2r}$	$-rac{2^{\eta}}{32\pi^3\Lambda^2r^3}$	$-\frac{2^{\eta}T^3}{4\pi^3\Lambda^2mr}$	$-\frac{2^{\eta}}{64\pi^3\Lambda^2mTr^5}$
$V_{a,\mathrm{BE}}^0$	$-\frac{2^{\eta}T^2}{48\pi\Lambda^2r}$	$-\frac{2^{\eta}T}{32\pi^2\Lambda^2r^2}$	$-\frac{2^{\eta}\zeta(3)T^3}{4\pi^3\Lambda^2mr}$	$-\frac{2^{\eta}T}{32\pi^3\Lambda^2mr^3}$
$V_{b,\mathrm{MB}}^0$	$-\frac{6\eta T^4}{\pi^3\Lambda^4 r}$	$rac{\eta}{8\pi^3\Lambda^4r^5}$	$-\frac{2\eta mT^3}{\pi^3\Lambda^4r}$	$-\frac{\eta m}{8\pi^3\Lambda^4 Tr^5}$
$V_{b,\mathrm{BE}}^0$	$-\frac{\eta\pi T^4}{15\Lambda^4 r}$	$-rac{\eta}{16\pi^3\Lambda^4r^5}$	$-\frac{2\zeta(3)\eta mT^3}{\pi^3\Lambda^4r}$	$-\frac{\eta mT}{4\pi^3\Lambda^4r^3}$
$V_{c,\mathrm{MB}}^0$	$-\frac{3\cdot 2^{\eta+3}T^6}{\pi^3\Lambda^6r}$	$-rac{3\cdot2^{\eta-4}}{\pi^3\Lambda^6r^7}$	$-\frac{2^{\eta-1}T^3m^3}{\pi^3\Lambda^6r}$	$-\frac{2^{\eta-5}m^3}{\pi^3\Lambda^6Tr^5}$
$V_{c,\mathrm{BE}}^0$	$-\frac{2^{\eta+3}\pi^3T^6}{315\Lambda^6r}$	$-\frac{3\cdot2^{\eta-3}T}{\pi^2\Lambda^6r^6}$	$-\frac{2^{\eta-1}\zeta(3)m^3T^3}{\pi^3\Lambda^6r}$	$-\frac{2^{\eta-4}m^3T}{\pi^3\Lambda^6r^3}$
$V_{a,\mathrm{MB}}^{1/2}$	$-\frac{2^{\eta-1}4T^4}{\pi^3\Lambda^4r}$	$\frac{2^{\eta-1}3}{4\pi^3\Lambda^4r^5}$	$-\frac{2^{\eta-1}4mT^3}{\pi^3\Lambda^4r}$	$-\frac{2^{\eta-1}m}{4\pi^3\Lambda^4Tr^5}$
$V_{a,\mathrm{FD}}^{1/2}$	$-\frac{2^{\eta-1}7\pi T^4}{180\Lambda^4 r}$	$\frac{2^{\eta-1}3}{8\pi^3\Lambda^4r^5}$	$-\frac{2^{\eta-1}3\zeta(3)mT^3}{\pi^3\Lambda^4r}$	$-\frac{2^{\eta-1}m}{16\pi^3\Lambda^4Tr^5}$
$V_{b,\mathrm{MB}}^{1/2}$	$-\frac{8\eta T^4}{\pi^3\Lambda^4 r}$	$-rac{\eta}{2\pi^3\Lambda^4r^5}$	$-\frac{4\eta T^3m}{\pi^3\Lambda^4r}$	$-\frac{\eta m}{4\pi^3\Lambda^4 Tr^5}$
$V_{b,\mathrm{FD}}^{1/2}$	$-\frac{7\eta\pi T^4}{90\Lambda^4 r}$	$-rac{\eta}{4\pi^3\Lambda^4r^5}$	$-\frac{3\eta\zeta(3)mT^3}{\pi^3\Lambda^4r}$	$-\frac{\eta m}{16\pi^3\Lambda^4Tr^5}$
$V_{c,\mathrm{MB}}^{1/2}$	$-\frac{2^{\eta+2}T^4}{\pi^3\Lambda^4r}$	$-rac{2^{\eta-2}}{\pi^3\Lambda^4r^5}$	$-\frac{2^{\eta+4}T^5}{\pi^3\Lambda^4mr}$	$-\frac{2^{\eta-2}}{\pi^3\Lambda^4mTr^7}$
$V_{c,\mathrm{FD}}^{1/2}$	$-\frac{7\cdot2^{\eta-2}\pi T^4}{45\Lambda^4r}$	$-rac{2^{\eta-3}}{\pi^3\Lambda^4r^5}$	$-\frac{15\zeta(5)\cdot 2^{\eta}T^5}{\pi^3\Lambda^4mr}$	$-\frac{2^{\eta-4}}{\pi^3\Lambda^4mTr^7}$
$V_{a,\mathrm{MB}}^1$	$-\frac{3\cdot 2^{\eta+2}T^6}{\pi^3\Lambda^6r}$	$-rac{15\cdot2^{\eta-4}}{\pi^3\Lambda^6r^7}$	$-\frac{3\cdot2^{\eta-2}T^3m^3}{\pi^3\Lambda^6r}$	$-\frac{3\cdot2^{\eta-6}m^3}{\pi^3\Lambda^6Tr^5}$
$V_{a,\mathrm{BE}}^1$	$-\frac{2^{\eta+2}\pi^3T^6}{315\Lambda^6r}$	$-\frac{3\cdot2^{\eta-4}T}{\pi^2\Lambda^6r^6}$	$-\frac{3 \cdot 2^{\eta - 2} \zeta(3) m^3 T^3}{\pi^3 \Lambda^6 r}$	$-\frac{3\cdot2^{\eta-5}m^3T}{\pi^3\Lambda^6r^3}$
$V_{b,\mathrm{MB}}^1$	$-\frac{7\eta T^4}{\pi^3\Lambda^4 r}$	$-\frac{19\eta}{16\pi^3\Lambda^4r^5}$	$-\frac{6\eta T^3m}{\pi^3\Lambda^4r}$	$-\frac{3\eta m}{8\pi^3\Lambda^4Tr^5}$
$V_{b,\mathrm{BE}}^1$	$-\frac{7\eta\pi T^4}{90\Lambda^4 r}$	$-rac{\eta T}{2\pi^2\Lambda^4r^4}$	$-\frac{6\eta\zeta(3)T^3m}{\pi^3\Lambda^4r}$	$-\frac{3\eta mT}{4\pi^3\Lambda^4r^3}$
$V_{c,\mathrm{MB}}^1$	$-\frac{3\cdot 2^{\eta+7}T^6}{\pi^3\Lambda^6r}$	$-\tfrac{15\cdot 2^{\eta+1}}{\pi^3\Lambda^6r^7}$	$-\frac{3\cdot2^{\eta+2}T^3m^3}{\pi^3\Lambda^6r}$	$-\frac{3\cdot2^{\eta-2}m^3}{\pi^3\Lambda^6Tr^5}$
$V_{c,\mathrm{BE}}^1$	$-\frac{2^{\eta+7}\pi^3T^6}{315\Lambda^6r}$	$-\frac{3\cdot 2^{\eta+1}T}{\pi^2\Lambda^6r^6}$	$-\frac{3\cdot 2^{\eta+2}\zeta(3)T^3m^3}{\pi^3\Lambda^6r}$	$-\frac{3\cdot2^{\eta-1}m^3T}{\pi^3\Lambda^6r^3}$
$V_{d,\mathrm{MB}}^1$	$-\frac{3\cdot 2^{\eta+7}T^6}{\pi^3\Lambda^6r}$	$-\frac{15\cdot2^{\eta+1}}{\pi^3\Lambda^6r^7}$	$-\frac{2^{\eta+7}mT^5}{\pi^3\Lambda^6r}$	$\frac{5 \cdot 2^{\eta+1} m}{\pi^3 \Lambda^6 T r^7}$
$V_{d,\mathrm{BE}}^1$	$-\frac{2^{\eta+7}\pi^3 T^6}{315\Lambda^6 r}$	$-\frac{3\cdot2^{\eta+1}T}{\pi^2\Lambda^6r^6}$	$-\frac{2^{\eta+7}\zeta(5)T^5m}{\pi^3\Lambda^6r}$	$\frac{3 \cdot 2^{\eta+1} mT}{\pi^3 \Lambda^6 r^5}$

Table 3. The potentials V_i^s induced from the \mathcal{O}_i^s effective operators, assuming Maxwell-Boltzmann (MB), Bose-Einstein (BE) or Fermi-Dirac (FD) distribution for the density of relics.

distribution behaves as T/r^2 while it behaves as $1/r^3$ with the MB distribution.⁵

Potentials induced by Dirac and Majorana neutrinos have been computed in [13]. These potentials are simply related to our $V_b^{\frac{1}{2}}$, $V_c^{\frac{1}{2}}$ potentials. Our results agree upon appropriate translation of conventions.

6 Bounding Dark Relics Using Fifth Force Searches

We investigate experimental bounds on the background-induced potentials computed in section 5 and summarized in Tab. 3. A broad landscape of existing fifth force searches has been recast in [26], see also [38]. We revisit some of the bounds from [26], and also provide a few minor corrections.

6.1 Experiments with Planar Geometry

A number of sub-millimeter scale fifth force experiments have tested the attraction between two dense objects with approximate planar geometries [39–47]. Here we use the results from [47] (IUPUI), [40] (AFM), [41] (Stanford) and also discuss the Eöt-Wash experiment [48]. The basic dimensions and materials of each setups are collected in [26], Tab. 2.

6.1.1 Computing the Observables

Proximity Force Approximation When two objects are close enough, the proximity force (or Derjaguin's) approximation (PFA) [45] applies: The force is proportional to the potential energy between the two objects approximated as infinite planes. Computing the potential between two layered planes is possible using the piecewise mass density function describing n layers over a bulk with density ρ ,

$$\gamma(z) = \begin{cases}
\rho_n & \text{if } 0 < z < \Delta_n \\
\rho_{n-1} & \text{if } \Delta_n < z < \Delta_n + \Delta_{n-1} \\
\vdots \\
\rho & \text{if } z > \sum_i^n \Delta_i
\end{cases}$$
(6.1)

where layer n is the closest to the other plate [26]. The potential between an infinite plate of (possibly piecewise) density $\gamma_a(z)$ and a plate with area A and density $\gamma_b(z)$ at separation s is

$$V_{i}^{\text{plate}} = 2\pi A \int_{0}^{\infty} d\rho \, \rho \int_{0}^{\infty} dz_{a} \gamma_{a}(z_{a}) \int_{0}^{\infty} dz_{b} \gamma_{b}(z_{b}) \, V_{i}(\sqrt{\rho^{2} + (s + z_{a} + z_{b})^{2}}) \,. \tag{6.2}$$

IUPUI and AFM. In these two experiments the geometry is sphere-plane with small separation. The PFA applies to a very good accuracy. We compute the forces using (6.2). In the IUPUI experiment the observable is the difference of force between a test mass and two kinds of materials — gold and silicon.

⁵Fifth forces behaving as $1/r^3$ and $1/r^2$ are also predicted from AdS and linear dilaton braneworld models, see respectively [34] and [35]. Forces with $1/r^2$ behavior can also be generated from mixing to a CFT sector [20, 36, 37].

	IUPUI [47]	AFM [40, 45]	Stanford 1 [41]	Stanford 2 [41]
$\log_{10} \left(\frac{\alpha_{\rm ex}(m) O_{\rm th}^{\rm Yuk}(s_0, m)}{\text{eV}} \right)$	15.8 + O(0.1)	21.3 + O(0.1)	15.5 + O(1)	15.0 + O(1)

Table 4. The nearly-constant value of the product $\alpha_{\rm ex}(m)O_{\rm th}^{\rm Yuk}(s_0,m)$ for any m within the tested mass range for each of the experiments considered, using the geometries given in section 6.1.1. We use these values to constrain the $O_{\rm th}(s,m)$ observables.

Stanford. In the Stanford experiment the separation between the sample and the plane is not small enough to apply the PFA. We rather approximate the geometry as point-plane. The observable is a difference of forces between the test mass and planar areas of gold and silicon.

6.1.2 A Consistency Check

The geometries used above are mere approximations of the actual experimental setup. The accuracy of the approximation deserves to be verified. We propose the following method.

We refer to the observable as O. It can be a force, a difference of forces, a torque, etc depending on the experiment. Our theoretical prediction is $O_{\rm th}$. The experiments traditionally release a bound on a Yukawa-like force with potential $V_{\rm Yuk} \propto \alpha \frac{e^{-mr}}{r}$ in the form of an exclusion region in the (m,α) plane. We denote the boundary of the exclusion region as $\alpha_{\rm ex}(m)$.

In order to check whether our predicted observable $O_{\rm th}$ actually reflects the quantity probed by the experiment, we compute it in the Yukawa case, $O_{\rm th}^{\rm Yuk}(s,m)$ and inspect the product

$$\alpha_{\rm ex}(m)O_{\rm th}^{\rm Yuk}(s_0, m) \tag{6.3}$$

where s_0 is the nominal separation of the experiment. This quantity provides a nontrivial check of the approximations used to compute $O_{\rm th}$.

If our modelization of the geometry is indeed correct, then the $\alpha_{\rm ex}(m)O_{\rm th}^{\rm Yuk}(s_0,m)$ product must be approximately constant in m, up to some uncertainty inherent to the rough recasting we are doing. We can then safely use the nearly constant value of $\alpha_{\rm ex}(m)O_{\rm th}^{\rm Yuk}(s_0,m)$ to bound the observable $O_{\rm th}(s)$ for any other non-Yukawa force and for any separation s. Conversely, if $\alpha_{\rm ex}(m)O_{\rm th}^{\rm Yuk}(s_0,m)$ is not constant in m, we cannot trust our approximation of the geometry, and therefore we cannot use the bound.

We apply this validation method to the IUPUI [47], AFM [40, 45] and Stanford [41] bounds on Yukawa forces. We find good agreement, the results are summarized in Tab. 4.

The Eöt-Wash experiment

Applying the same consistency check to the bound on Yukawa-like force from the Eöt-Wash experiment does not seem to provide conclusive results. Our $\alpha_{\rm ex}(m)O_{\rm th}^{\rm Yuk}(s_0,m)$ function varies over many orders of magnitude if one uses the approximate torque given in [46] as $O_{\rm th}^{\rm Yuk}$. Taking a conservative approach leads to a bound similar to the Stanford 1 experiment. Hence we do not include the Eöt-Wash bound in this work. However, given

System	H_2	HD ⁺	$\bar{p}^4 \mathrm{He^+}$	$dd\mu^+$
δE	3.2 neV [70, 72]	0.33 neV [70, 72]	4.0 neV [71]	0.7 meV [71]

Table 5. Combined uncertainties for molecular spectroscopy measurements.

the tendencies observed from the other experimental bounds, the Eöt-Wash result may provide the leading bound, hence it would be good to properly recast it. ⁶

6.2 Molecular Bounds

Impressive progress on both the experimental [50–57] and the theoretical [58–69] sides of precision molecular spectroscopy have been accomplished in the past decade, opening the possibility of searching for extra forces below the Å scale using transition frequencies of well-understood molecular systems. Certain of these results have recently been used to bound short distance modifications of gravity, see Refs. [70–73].

The most relevant systems for which both precise measurements and predictions are available are the hydrogen molecule H_2 , the molecular hydrogen-deuterium ion HD^+ , the antiprotonic helium \bar{p}^4He^+ and muonic molecular deuterium ion $dd\mu^+$, where d is the deuteron.

The presence of an extra force shifts the energy levels of these systems. In [26] we computed the energy shifts for the transitions between the $(\nu = 1, J = 0) - (\nu = 0, J = 0)$ states for H₂, the $(\nu = 4, J = 3) - (\nu = 0, J = 2)$ states of HD⁺, the (m = 33, l = 32) - (m = 31, l = 30) states of \bar{p}^4 He⁺, and the binding energy of the $(\nu = 1, J = 0)$ state of $dd\mu^+$ using the wave functions given in [71, 72].

The bounds on the extra forces can then be obtained by asking that ΔE be smaller than the combined (theoretical + experimental) uncertainties δE . We reproduce the uncertainties in Tab. 5 (see references for details).

6.3 Bounds on Dark Relics

We present the exclusion regions on the background-induced potentials V_a^0 , V_b^0 , V_c^0 , $V_b^{\frac{1}{2}}$ in Figs. 1, 3, 4, 5 respectively. The bounds on the other potentials are similar to these representative cases. This is because potentials generated by the spin-1 particle behave similarly to those induced by the scalar, and potentials generated by the spin-1/2 particle behave similarly to $V_b^{\frac{1}{2}}$ in most regimes (see Tab. 3).

A striking overall conclusion is that, in all cases, the bounds from large-scale experiments are stronger than those from lower scales. Here the Stanford experiment, which has the largest separation ($\sim 25~\mu\mathrm{m}$) among the experimental setups considered, dominates for any m in each case. This is in sharp contrast with the bounds on the quantum potentials, which can be often dominated by short-scale experiments depending on m and on the

⁶In [26] we used the Eöt-Wash results only for the $1/r^3$ potential, for which it plays an important role. To this end we directly used the bound provided in [49].

⁷A few corrections of the values have been done with respect to [26] and [38].

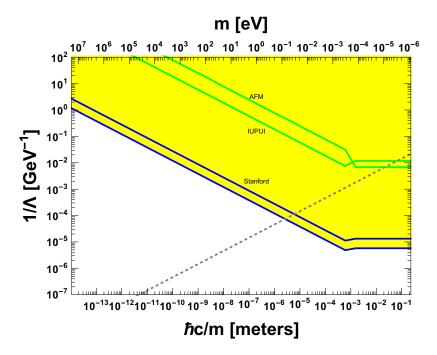


Figure 1. Bounds on the potential V_a^0 induced by a real scalar relic $(\eta = 0)$ with Bose-Einstein distribution coupled to nucleons via the \mathcal{O}_a^0 interaction. The yellow region is excluded. Details on the experimental bounds are given in the text and [26]. Below the dotted line, relativistic decoupling can occur within the EFT regime, while above the dotted line relativistic decoupling occurs in a suitable UV completion (see section 5.2).

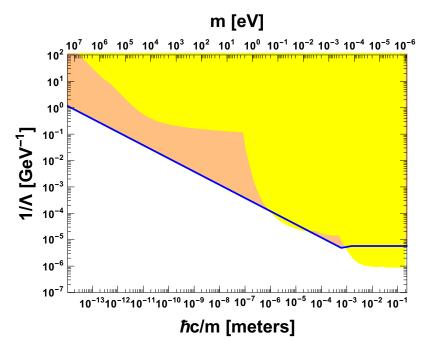


Figure 2. Comparison of the bounds on the background-induced potential V_a^0 shown in Fig. 1 to the bounds on its quantum counterpart (yellow) from [26].

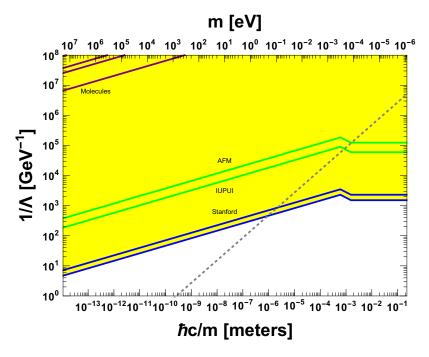


Figure 3. Bounds on the potential V_b^0 induced by a real scalar relic $(\eta = 1)$ with Bose-Einstein distribution coupled to nucleons via the \mathcal{O}_b^0 interaction. Same conventions as in Fig. 1.

steepness of the potential (see [26]). The feature of large-scale dominance is tied to the fact that the background-induced forces from dark relics with the thermal distributions given in (5.6) are not exponentially suppressed at long distance. As a result there is no hierarchy between the bounds as a function of the mass.

The shape of the exclusion landscape is overall quite different from the one on quantum forces from [26]. Our conventions are the same as in this reference, a direct comparison can be done. In the V_a^0 plot it turns out that the background-induced potential excludes more parameter space than the quantum contribution in the mass region above $m \sim 1\,\mathrm{eV}$. This is shown in Fig. 2. This mass range includes warm dark matter scenarios, whose mass range is typically between $3\,\mathrm{keV}$ and $10\,\mathrm{keV}$ (see e.g. [74])

In the other cases, the background-induced bound is typically of same order of magnitude as the quantum one. Their nature is however very different: the leading bound on the quantum force comes from molecular spectroscopy and neutron scattering while the bound on the background-induced component comes from the Stanford experiment.

Given the tendency of large-scale dominance, it would be very interesting to reliably compute the Eöt-Wash bound, which may provide the strongest of all fifth force bounds for any m.

We remind that in the case of the $V_b^{\frac{1}{2}}$ potential the contribution from the background-induced potential cancels the quantum contribution in the large distance limit [4]. This feature is an exception rather than a pattern, it does not happen in the other cases. Hence for our purposes it is sufficient to focus only on the background-induced part of the potentials.

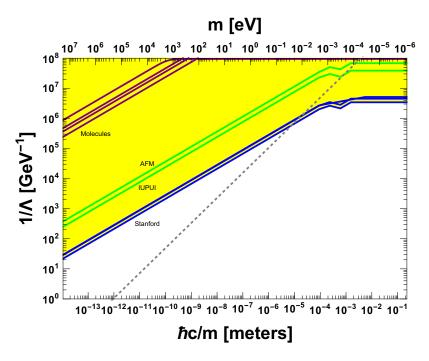


Figure 4. Bounds on the potential V_c^0 induced by a real scalar relic $(\eta = 0)$ with Bose-Einstein distribution coupled to nucleons via the \mathcal{O}_c^0 interaction. Same conventions as in Fig. 1.

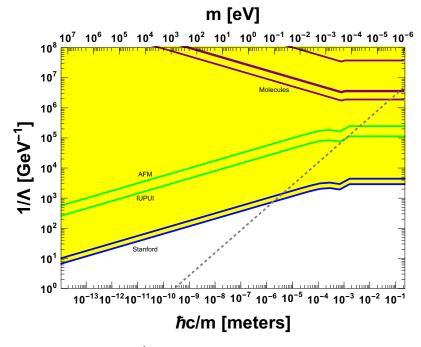


Figure 5. Bounds on the potential $V_b^{\frac{1}{2}}$ induced by a Dirac relic with Fermi-Dirac distribution $(\eta = 1)$ coupled to nucleons via the $\mathcal{O}_b^{\frac{1}{2}}$ interaction. Same conventions as in Fig. 1.

All our exclusion regions are computed for the nominal phase space distribution functions of (5.6). The bounds for a generic overall coefficient a are easily obtained by rescal-

ing the couplings. The rescaling factors for the four plots are respectively $\Lambda \to \Lambda a^{-1/2}$, $\Lambda \to \Lambda a^{-1/4}$, $\Lambda \to \Lambda a^{-1/6}$, $\Lambda \to \Lambda a^{-1/4}$.

7 Summary

We investigated the forces between macroscopic bodies that are generated in the presence of a background of real particles quadratically coupled to matter. These background-induced forces accompany the universal Casimir-Polder-like forces that already exist at zero temperature. While this phenomenon is general, our focus in this work is ultimately on hypothetical dark particles that may exist in a hidden sector beyond the Standard Model.

We presented the most general propagators for scalar, fermion and vectors in the presence of a — possibly polarized — phase space distribution function. The interactions with nucleons are described via a low-energy EFT. We carefully derived from a SU(2)/U(1) coset the operators describing the spin-1 dark particles interactions including magnetic moment, ghosts and Goldstone fields. As an aside we computed the quantum potential induced by the spin-1 particle coupled to nucleons via a current operator. The quantum force is found to be repulsive, consistent with general results. In contrast, when the magnetic dipole is included, the resulting force turns out to be attractive. These results supersede a previous calculation from [17].

Focusing on isotropic distributions, we have shown that the background-induced potentials at short distance behave always as 1/r, irrespective of details of spin, interaction and phase space distribution. Furthermore their strength is controlled by a specific moment of the phase space distribution function. This is useful since for any given phase space distribution function, computing the first moments readily provides all the small-r potentials. It turns out that all computed potentials are attractive, a nontrivial fact given the variety of particles and interactions considered. This universal behavior is reminiscent of the emergent long range forces observed in Bose-Einstein condensates [28, 29] and of the Kohn-Luttinger effect in case of fermions [30]. It would be interesting to prove this effect generally, we leave this as an interesting open question.

Backgrounds that are at thermal equilibrium induce forces that are exponentially suppressed at long distance, just like their quantum counterpart. In contrast, large effects can occur in systems away from equilibrium. As an application we consider cosmological relics, focusing on dark species that were relativistic at the decoupling time — analogously to SM neutrinos.

We compute the forces induced by dark relics with Bose-Einstein and Fermi-Dirac-like distribution functions. We assume isotropic unpolarized densities with vanishing chemical potential. Our results are consistent with previous results in the literature, such as in [13], which are typically focused on the neutrino effective Lagrangian.

We find that the potential in the $r \ll T^{-1}$ regime behaves universally as $\propto 1/r$ and is proportional to moments of the thermal distribution for both $m \gg T$ and $m \ll T$, as expected for our general analysis. The potentials in the $m \ll T$, $r \gg T^{-1}$ limit also presents a simple pattern controlled by dimensional analysis. An enhancement by a large

factor Tr occurs in the Bose-Einstein case, due to the enhancement of the distribution at low momentum. Finally, a key feature of the $r\gg m^{-1}$ limit is that the forces are not exponentially suppressed, unlike their quantum counterpart. A striking implication is that powerful large scale experiments can be used to search for dark relics of any mass within the EFT validity range, i.e. below the GeV scale.

We recast, based on previous works, bounds from molecular spectroscopy, from experiments in the O(10-100) nanometer scale and in the O(10) micrometer scale (Stanford). We show numerically that the Stanford experiments dominates for any mass, for any dark particle spin and interaction. Along the process we present a method to validate the approximation of the geometry used for each experiment. Based on this, we did not attempt to recast the Eöt-Wash experiment.

Using our benchmark thermal-like densities, we obtain that the bounds on dark particles from the background-induced forces typically compete with those from quantum forces. For example, the exclusion region on Λ from the V_a^0 background-induced potential is stronger than the one from the quantum one for $m>1\,\mathrm{keV}$. An important difference lies in the nature of these leading bounds: the background-induced forces are most constrained by large-scale experiments, while which bound on the quantum forces dominates depends crucially on the dark particle mass.

Given the tendencies described above, the results from the Eöt-Wash experiment should most likely produce a powerful additional bound. It would be very interesting to properly recast these results — therefore turning Eöt-Wash into a dark relic search experiment.

Comparison to Ref. [16]. This recent paper from Ken van Tilburg's shares a similar theme to our present work. While our studies are overall complementary, some of the results overlap. The diagrams induced by the operators \mathcal{O}_a^0 and $\mathcal{O}_a^{1/2}$ have been computed there. Notably, a bound on the V_a^0 potential is presented in the context of a DM model. The obtained sensitivity and profile of the exclusion region are roughly similar to those from our Fig. 1.

Acknowledgments

We thank Flip Tanedo and Ken Van Tilburg for useful discussions. This work is supported by the Sao Paulo Research Foundation (FAPESP), project 2021/10128-0.

A Deriving the Propagators at Finite Density

We compute the propagator for a complex scalar, then generalize to fields with spin.

A.1 Scalar

We calculate the propagator for a complex scalar field ϕ in the background state $|w\rangle$:

$$D_0(p) = \langle w | T\phi(x)\phi^*(y) | w \rangle . \tag{A.1}$$

When there are antiparticles, as is the case here, the background state is a direct product of particle and antiparticles states, $|w\rangle = |w_{+}\rangle |w_{-}\rangle$. The normalization is $\langle w|w\rangle = \langle w_{+}|w_{+}\rangle = \langle w_{-}|w_{-}\rangle = 1$.

We use standard canonical quantization

$$\phi(x) = \int \frac{d^3p}{(2\pi)^3} \frac{1}{\sqrt{2E_p}} \left(a_p e^{-ip \cdot x} + b_p^{\dagger} e^{ip \cdot x} \right)$$
(A.2)

$$\phi^*(x) = \int \frac{d^3p}{(2\pi)^3} \frac{1}{\sqrt{2E_p}} \left(a_p^{\dagger} e^{ip \cdot x} + b_p e^{-ip \cdot x} \right)$$
 (A.3)

with commutators $[a_{\mathbf{p}}, a_{\mathbf{k}}^{\dagger}] = (2\pi)^3 \delta^{(3)}(\mathbf{p} - \mathbf{k})$ and $[b_{\mathbf{p}}, b_{\mathbf{k}}^{\dagger}] = (2\pi)^3 \delta^{(3)}(\mathbf{p} - \mathbf{k})$ for creation and annihilation operators. All other commutators vanish.

The propagator $\langle w | T\phi(x)\phi^*(y) | w \rangle$ contains the terms $\langle w | a_{\boldsymbol{p}}a_{\boldsymbol{k}}^{\dagger} | w \rangle = (2\pi)^3 \delta^{(3)}(\boldsymbol{p} - \boldsymbol{k}) + \langle w_+ | a_{\boldsymbol{k}}^{\dagger}a_{\boldsymbol{p}} | w_+ \rangle$ and $\langle w | b_{\boldsymbol{p}}^{\dagger}b_{\boldsymbol{k}} | w \rangle = \langle w_- | b_{\boldsymbol{p}}^{\dagger}b_{\boldsymbol{k}} | w_- \rangle$. While the expectation value of the normal ordered terms would vanish in the vacuum, here it takes the form

$$\langle w_{+} | a_{\boldsymbol{k}}^{\dagger} a_{\boldsymbol{p}} | w_{+} \rangle = (2\pi)^{3} \delta^{(3)}(\boldsymbol{p} - \boldsymbol{k}) f_{+}(\boldsymbol{p}), \qquad (A.4)$$

$$\langle w_{-}|b_{\mathbf{k}}^{\dagger}b_{\mathbf{p}}|w_{-}\rangle = (2\pi)^{3}\delta^{(3)}(\mathbf{p} - \mathbf{k})f_{-}(-\mathbf{p}).$$
 (A.5)

These expressions can be understood as follows. The a_p destroys a particle with momentum p and the a_k^{\dagger} creates a particle with momentum k. That is, the background absorbs then emits a real particle. There must be momentum conservation in this process, that is ensured by the delta function.

When $\mathbf{k} = \mathbf{p}$, $a_{\mathbf{p}}^{\dagger} a_{\mathbf{p}}$ is the operator that gives the number of particles per unit volume in momentum space. From the exponential representation of the delta function we have $(2\pi)^3 \delta^{(3)}(0) \equiv V$ where $V = \int d^3x$ is the spatial volume. The $f(\mathbf{p})$ factor is thus identified as the function that gives the number of particles per unit volume in phase space, i.e. the phase space distribution function.

Using the above definitions the propagator takes the following form:

$$D_0(x-y) = \int \frac{d^3p}{(2\pi)^3} \frac{1}{2E_p} \left[\left(1 + f_+(\mathbf{p}) \right) e^{-ip(x-y)} + f_-(-\mathbf{p}) e^{ip(x-y)} \right].$$
 (A.6)

The first term is just the vacuum propagator. The second term has the same exponential factor as the first term, and can be calculated from the same contour integral. The third

term has an exponential factor with opposite sign, we change $p \to -p$ and close the contour opposite to the vacuum term.

We perform a 4d Fourier transform to obtain the momentum space propagator. The final result for the propagator of a complex scalar at finite density is

$$D_0(p) = \frac{i}{p^2 - m^2 + i\epsilon} + 2\pi\delta(p^2 - m^2)[\theta(p^0)f_+(\mathbf{p}) + \theta(-p^0)f_-(\mathbf{p})]. \tag{A.7}$$

For a real scalar, the same calculation gives

$$D_0(p) = \frac{i}{p^2 - m^2 + i\epsilon} + 2\pi\delta(p^2 - m^2)f(\mathbf{p}).$$
 (A.8)

A.2 Fermion

The propagator of the Dirac fermion is defined as

$$D_{\frac{1}{2}}(p) = \langle w | T\psi(x)\bar{\psi}(y) | w \rangle . \tag{A.9}$$

We define the background state as a direct product of states with spin s_1 and s_2 , $|w\rangle = |w^{s_1}\rangle |w^{s_2}\rangle$. Following steps analogous to those of the scalar case we get

$$D_{\frac{1}{2}}(p) = \int \frac{d^3p}{(2\pi)^3} \frac{1}{2E_{\mathbf{p}}} \sum_{s} \left[u^s(p)\bar{u}^s(p) \left(1 - f_+^s(\mathbf{p}) \right) e^{-ip(x-y)} + v^s(p)\bar{v}^s(p) f_-^s(-\mathbf{p}) e^{ip(x-y)} \right]$$
(A.10)

where we use the anticommutators $\{a_{\mathbf{p}}^{s}, a_{\mathbf{k}}^{s'\dagger}\} = (2\pi)^{3}\delta^{(3)}(\mathbf{p} - \mathbf{k})\delta^{ss'}$ and $\{b_{\mathbf{p}}^{s}, b_{\mathbf{k}}^{s'\dagger}\} = (2\pi)^{3}\delta^{(3)}(\mathbf{p} - \mathbf{k})\delta^{ss'}$. Going to momentum space, we obtain the propagator for the Dirac fermion at finite density

$$D_{\frac{1}{2}}(p) = \frac{i(\not p + m)}{p^2 - m^2 + i\epsilon} - (2\pi)\delta(p^2 - m^2) \sum_{s} u^s(p)\bar{u}^s(p) \left[\theta(p^0)f_+^s(\pmb{p}) + \theta(-p^0)f_-^s(\pmb{p})\right]. \tag{A.11}$$

In the last term of (A.10), after making the change $\mathbf{p} \to -\mathbf{p}$ and since $p^0 = -E_p$, we use $v^s(-p)\bar{v}^s(-p) = -u^s(p)\bar{u}^s(p)$.

If the distributions for each spins are equal, we recover (2.5) since $\sum_s u^s(p)\bar{u}^s(p) = (\not p + m)$. This unpolarized fermion propagator matches the one derived in [13].

A.3 Vector

For a vector field we follow the same steps as presented for the fermion, summing over the physical polarizations of the vector. The results are (2.6) and (2.7).

B Computing the V_b^1 Quantum Potential

The diagrams from the X, c_{\pm} and π fields are respectively

$$i\mathcal{M}_{b}^{V} = -\frac{\eta}{\Lambda^{4}} (\bar{u}_{p_{1}'} \gamma^{\mu} u_{p_{1}} \bar{u}_{p_{2}'} \gamma^{\nu} u_{p_{2}}) \int \frac{d^{4}k}{(2\pi)^{4}} \frac{g_{\mu\beta}(k+2q)_{\alpha} + g_{\mu\alpha}(k-q)_{\beta} + g_{\alpha\beta}(-2k-q)_{\mu}}{k^{2} - m^{2}} \frac{g_{\nu\beta}(k+2q)_{\alpha} + g_{\nu\alpha}(k-q)_{\beta} + g_{\alpha\beta}(-2k-q)_{\nu}}{(p+k)^{2} - m^{2}}$$
(B.1)

$$i\mathcal{M}_{b}^{gh} = 2\frac{\eta}{\Lambda^{4}} (\bar{u}_{p_{1}'} \gamma^{\mu} u_{p_{1}} \bar{u}_{p_{2}'} \gamma^{\nu} u_{p_{2}}) \int \frac{d^{4}k}{(2\pi)^{4}} \frac{k^{\mu}}{k^{2} - m^{2}} \frac{(k+q)^{\nu}}{(p+k)^{2} - m^{2}}$$
(B.2)

$$i\mathcal{M}_{b}^{G} = -\frac{1}{4} \frac{\eta}{\Lambda^{4}} (\bar{u}_{p'_{1}} \gamma^{\mu} u_{p_{1}} \bar{u}_{p'_{2}} \gamma^{\nu} u_{p_{2}}) \int \frac{d^{4}k}{(2\pi)^{4}} \frac{(2k+q)^{\mu}}{k^{2} - m^{2}} \frac{(2k+q)^{\nu}}{(p+k)^{2} - m^{2}}$$
(B.3)

In the formalism of [26] the potential is given by integrals over discontinuities of the momentum space potential \tilde{V} ,

$$V(r) = \frac{i}{(2\pi)^2 r} \int_{2m}^{\infty} d\lambda \lambda [\tilde{V}] e^{-\lambda r} . \tag{B.4}$$

In the present case the discontinuities are found to be

$$[\tilde{V}_b^{1,\text{massive}}] = \eta \frac{1}{16\pi^2 \Lambda^4} \left(10\lambda^2 [f_1] - (8m^2 + 5\lambda^2)[f_0] \right) , \tag{B.5}$$

$$[\tilde{V}_b^{1,\text{massless}}] = \eta \frac{1}{16\pi^2 \Lambda^4} \left(\frac{21}{2} \lambda^2 [f_1] - \left(\frac{17}{2} m^2 + 5\lambda^2 \right) [f_0] \right), \tag{B.6}$$

$$[\tilde{V}_{b,J}^{1,\text{massive}}] = \eta \frac{1}{16\pi^2 \Lambda^4} \left(10\lambda^2 [f_1] - (8m^2 + \lambda^2) [f_0] \right). \tag{B.7}$$

Integration of (B.4) then gives respectively the results (3.11), (3.12), (3.14).

C Background-Induced Amplitudes

$$\begin{split} i\mathcal{M}_{a}^{0} &= -i\frac{2^{n-1}}{\Lambda^{2}}(\bar{u}_{p'_{1}}u_{p_{1}}\bar{u}_{p'_{2}}u_{p_{2}})\int \frac{d^{4}k}{(2\pi)^{4}}2\pi\delta(k^{2}-m^{2})\Big(\theta(k^{0})f_{+}(k) + \theta(-k^{0})f_{-}(k)\Big) \times \\ &\left[\frac{1}{(k+q)^{2}-m^{2}+i\epsilon} + \frac{1}{(k-q)^{2}-m^{2}+i\epsilon}\right] \\ i\mathcal{M}_{b}^{0} &= -i\frac{\eta}{\Lambda^{4}}(\bar{u}_{p'_{1}}\gamma^{\mu}u_{p_{1}}\bar{u}_{p'_{2}}\gamma^{\nu}u_{p_{2}})\int \frac{d^{4}k}{(2\pi)^{4}}2\pi\delta(k^{2}-m^{2})\Big(\theta(k^{0})f_{+}(k) + \theta(-k^{0})f_{-}(k)\Big) \times \\ &\left[\frac{(2k_{\mu}+q_{\mu})(2k_{\nu}+q_{\nu})}{(k+q)^{2}-m^{2}+i\epsilon} + \frac{(2k_{\mu}-q_{\mu})(2k_{\nu}-q_{\nu})}{(k-q)^{2}-m^{2}+i\epsilon}\right] \\ (C.2) \\ i\mathcal{M}_{c}^{0} &= -i\frac{2^{n-1}}{\Lambda^{6}}(\bar{u}_{p'_{1}}u_{p_{1}}\bar{u}_{p'_{2}}u_{p_{2}})\int \frac{d^{4}k}{(2\pi)^{4}}2\pi\delta(k^{2}-m^{2})\Big(\theta(k^{0})f_{+}(k) + \theta(-k^{0})f_{-}(k)\Big) \times \\ &\left[\frac{(k^{2}+k\cdot q)^{2}}{(k+q)^{2}-m^{2}+i\epsilon} + \frac{(k^{2}-k\cdot q)^{2}}{(k-q)^{2}-m^{2}+i\epsilon}\right] \\ (C.3) \\ i\mathcal{M}_{a}^{\frac{1}{a}} &= -i\frac{2^{n-1}}{\Lambda^{4}}(\bar{u}_{n'_{1}}u_{p_{1}}\bar{u}_{p'_{2}}u_{p_{2}})\int \frac{d^{4}k}{(2\pi)^{4}}2\pi\delta(k^{2}-m^{2})\Big(\theta(k^{0})f_{+}(k) + \theta(-k^{0})f_{-}(k)\Big) \times \\ &\text{Tr}\left[(k+m)\frac{(k+q)^{2}-m^{2}+i\epsilon}{(k+q)^{2}-m^{2}+i\epsilon} + (k+m)\frac{(k-q+m)}{(k-q)^{2}-m^{2}+i\epsilon}\right] \\ (C.4) \\ i\mathcal{M}_{b}^{\frac{1}{a}} &= -i\frac{\eta}{\Lambda^{4}}(\bar{u}_{p'_{1}}u_{p_{1}}\bar{u}_{p'_{2}}v^{\nu}u_{p_{1}}\int \frac{d^{4}k}{(2\pi)^{4}}(2\pi)\delta(k^{2}-m^{2})\Big(\theta(k^{0})f_{+}(k) + \theta(-k^{0})f_{-}(k)\Big) \times \\ &\left[\frac{\text{Tr}\left[(k+m)\gamma_{\mu}(k+q)^{2}-m^{2}+i\epsilon} + (k+m)\frac{(k-q+m)\gamma_{\mu}(k+m)\gamma_{\nu}}{(k-q)^{2}-m^{2}+i\epsilon}\right] \\ (C.5) \\ i\mathcal{M}_{c}^{\frac{1}{a}} &= -i\frac{2^{n-1}}{\Lambda^{4}}(\bar{u}_{p'_{1}}u_{p_{1}}\bar{u}_{p'_{2}}v^{\nu}u_{p_{2}}\Big)\int \frac{d^{4}k}{(2\pi)^{4}}(2\pi)\delta(k^{2}-m^{2})\Big[\theta(k^{0})f_{+}(k) + \theta(-k^{0})f_{-}(k)\Big) \times \\ &\left[\frac{\text{Tr}\left[(k+m)\gamma_{\mu}\kappa^{5}(k+q+m)\gamma_{\nu}\gamma^{5}\right]}{(k+q)^{2}-m^{2}+i\epsilon} + \frac{\text{Tr}\left[(k-q+m)\gamma_{\mu}(k+m)\gamma_{\nu}\right]}{(k-q)^{2}-m^{2}+i\epsilon}\Big] \\ (C.5) \\ i\mathcal{M}_{a}^{\frac{1}{a}} &= -i\frac{2^{n-1}}{\Lambda^{4}}(\bar{u}_{p'_{1}}u_{p_{1}}\bar{u}_{p'_{2}}v^{\nu}u_{p_{2}}\Big)\int \frac{d^{4}k}{(2\pi)^{4}}(2\pi)\delta(k^{2}-m^{2})\Big[\theta(k^{0})f_{+}(k) + \theta(-k^{0})f_{-}(k)\Big] \times \\ &\left[\frac{\text{Tr}\left[(k+m)\gamma_{\mu}\gamma^{5}(k+q)+m)\gamma_{\nu}\gamma^{5}\right]}{(k+q)^{2}-m^{2}+i\epsilon} + \frac{\text{Tr}\left[(k-q+m)\gamma_{\mu}\gamma^{5}(k+m)\gamma_{\nu}\gamma^{5}(k+m)\gamma_{\nu}\gamma^{5}\Big]}{(k-q)^{2}-m^{2}+i\epsilon}\Big] \\ (C.6) \\ i\mathcal{M}_{a}^{1} &= -i\frac{2^{n-1}}{\Lambda^{4}}(\bar{u}_{p'_{1}}u_{p_{1}}\bar{$$

$$i\mathcal{M}_{c}^{1} = -i\frac{2^{\eta+3}}{\Lambda^{6}}(\bar{u}_{p'_{1}}u_{p_{1}}\bar{u}_{p'_{2}}u_{p_{2}})\int \frac{d^{4}k}{(2\pi)^{4}}2\pi\delta(k^{2} - m^{2})\Big(\theta(k^{0})f_{+}(\mathbf{k}) + \theta(-k^{0})f_{-}(\mathbf{k})\Big) \times \\ \Big[\frac{2(k\cdot(k+q))^{2} + k^{2}(k+q)^{2}}{(k+q)^{2} - m^{2} + i\epsilon} + \frac{2(k\cdot(k-q))^{2} + k^{2}(k-q)^{2}}{(k-q)^{2} - m^{2} + i\epsilon}\Big]$$
(C.9)
$$i\mathcal{M}_{d}^{1} = -i\frac{2^{\eta+4}}{\Lambda^{6}}(\bar{u}_{p'_{1}}u_{p_{1}}\bar{u}_{p'_{2}}u_{p_{2}})\int \frac{d^{4}k}{(2\pi)^{4}}2\pi\delta(k^{2} - m^{2})\Big(\theta(k^{0})f_{+}(\mathbf{k}) + \theta(-k^{0})f_{-}(\mathbf{k})\Big) \times \\ \Big[\frac{(k\cdot(k+q))^{2} - k^{2}(k+q)^{2}}{(k+q)^{2} - m^{2} + i\epsilon} + \frac{(k\cdot(k-q))^{2} - k^{2}(k-q)^{2}}{(k-q)^{2} - m^{2} + i\epsilon}\Big]$$
(C.10)

D Exact Background-Induced Potentials

$$V_a^0(r) = -\frac{2^{\eta - 1}}{16\pi^3 \Lambda^2 r^2} \int_0^\infty dk \frac{k(f_+(k) + f_-(k))}{\sqrt{k^2 + m^2}} \sin(2kr)$$
(D.1)

$$V_b^0(r) = -\frac{\eta}{4\pi^3 \Lambda^4 r^2} \int_0^\infty dk k \sqrt{k^2 + m^2} (f_+(k) + f_-(k)) \sin(2kr)$$
 (D.2)

$$V_c^0(r) = -\frac{2^{\eta-1}}{8\pi^3\Lambda^6r^6} \int_0^\infty dk \frac{k(f_+(k) + f_-(k))}{\sqrt{k^2 + m^2}} \times$$

$$\left[4kr\cos(2kr)\left(r^2(2k^2+m^2)-3\right)+\sin(2kr)\left(6-2r^2(6k^2+m^2)+r^4(2k^2+m^2)^2\right)\right]$$
(D.3)

$$V_a^{\frac{1}{2}}(r) = -\frac{2^{\eta - 1}}{4\pi^3 \Lambda^4 r^4} \int_0^\infty dk \frac{k(f_+(k) + f_-(k))}{\sqrt{k^2 + m^2}} \left[(2r^2(k^2 + m^2) - 1)\sin(2kr) + 2kr\cos(2kr) \right]$$
(D.4)

$$V_b^{\frac{1}{2}}(r) = -\frac{\eta}{4\pi^3 \Lambda^4 r^4} \int_0^\infty dk \frac{k \left(f_+(k) + f_-(k) \right)}{\sqrt{k^2 + m^2}} \left[(1 + 2m^2 r^2) \sin{(2kr)} - 2kr \cos{(2kr)} \right] \tag{D.5}$$

$$V_c^{\frac{1}{2}}(r) = -\frac{2^{\eta - 1}}{4\pi^3 \Lambda^4 r^4} \int_0^\infty dk \frac{k \left(f_+(k) + f_-(k) \right)}{\sqrt{k^2 + m^2}} \left[\sin\left(2kr\right) - 2kr\cos\left(2kr\right) \right]$$
 (D.6)

$$V_a^1(r) = -\frac{2^{\eta-1}}{16\pi^3\Lambda^6r^6} \int_0^\infty dk \frac{k(f_+(k) + f_-(k))}{\sqrt{k^2 + m^2}} \Big[4kr(m^2r^2 + (2k^2r^2 - 3))\cos{(2kr)} + \frac{2^{\eta-1}}{3}(kr) + \frac{$$

$$(m^2r^2(-2 + (4k^2 + 3m^2)r^2) + 2(3 - 6k^2r^2 + 2k^4r^4))\sin(2kr)$$
(D.7)

$$V_b^1(r) = -\frac{\eta}{16\pi^3\Lambda^4r^4} \int_0^\infty dk \frac{k(f_+(k) + f_-(k))}{\sqrt{k^2 + m^2}} \left[-16kr\cos\left(2kr\right) + 2(4 - 3r^2(k^2 - 2m^2))\sin\left(2kr\right) \right]$$
(D.8)

$$V_c^1(r) = -\frac{2^{\eta+3}}{16\pi^3 \Lambda^6 r^6} \int_0^\infty dk \frac{k(f_+(k) + f_-(k))}{\sqrt{k^2 + m^2}} \Big[8kr(-3 + r^2(2k^2 + m^2)) \cos(2kr) + (12 - 4r^2(6k^2 + m^2) + r^4(8k^4 + 8k^2m^2 + 3m^4)) \sin(2kr) \Big]$$
(D.9)

$$V_d^1(r) = -\frac{2^{\eta+5}}{16\pi^3\Lambda^6 r^6} \int_0^\infty dk \frac{k(f_+(k) + f_-(k))}{\sqrt{k^2 + m^2}} \Big[2kr(-3 + r^2(2k^2 + m^2))\cos(2kr) + (3 - r^2(6k^2 + m^2) + 2k^2r^4(k^2 + m^2))\sin(2kr) \Big]$$
(D.10)

E Computing a Potential

As an example we calculate the V_a^0 potential with explicit phase space distribution function.

We start with the amplitude (C.1) Using the non-relativistic limit $q \simeq (0, \mathbf{q})$ and the identity

$$\delta(k^2 - m^2) = \frac{1}{2E_k} \left[\delta(k^0 + E_k) + \delta(k^0 - E_k) \right], \tag{E.1}$$

we integrate k^0 to obtain:

$$i\mathcal{M}_{a}^{0} = i\frac{2^{\eta-1}}{\Lambda^{2}}(2m\xi'^{\dagger}\xi)_{p_{1}}(2m\xi'^{\dagger}\xi)_{p_{2}}\int\frac{d^{3}k}{(2\pi)^{3}}\frac{\left(f_{+}(\boldsymbol{k})+f_{-}(\boldsymbol{k})\right)}{2E_{k}}\left[\frac{1}{\boldsymbol{q}^{2}+2\boldsymbol{k}.\boldsymbol{q}-i\epsilon}+\frac{1}{\boldsymbol{q}^{2}-2\boldsymbol{k}.\boldsymbol{q}-i\epsilon}\right].$$

Using the definition of the non-relativistic potential (3.16) we obtain

$$\tilde{V}_a^0(\mathbf{q}) = -\frac{2^{\eta - 1}}{\Lambda^2} \int \frac{d^3 \mathbf{k}}{(2\pi)^3} \frac{\left(f_+(\mathbf{k}) + f_-(\mathbf{k})\right)}{2E_k} \left(\frac{1}{\mathbf{q}^2 + 2\mathbf{k}\cdot\mathbf{q} - i\epsilon} + \frac{1}{\mathbf{q}^2 - 2\mathbf{k}\cdot\mathbf{q} - i\epsilon}\right), \quad (E.2)$$

where $E_k = \sqrt{k^2 + m^2}$. We perform a Fourier transform to find the potential as a function of the distance \mathbf{r} ,

$$V_{a}^{0}(\mathbf{r}) = \int \frac{d^{3}q}{(2\pi)^{3}} e^{i\mathbf{q}\cdot\mathbf{r}} \tilde{V}_{a}^{0}(\mathbf{q})$$

$$= -\frac{2^{\eta-1}}{\Lambda^{2}} \int \frac{d^{3}\mathbf{k}}{(2\pi)^{3}} \frac{\left(f_{+}(\mathbf{k}) + f_{-}(\mathbf{k})\right)}{2E_{k}} \int \frac{d^{3}q}{(2\pi)^{3}} e^{i\mathbf{q}\cdot\mathbf{r}} \left(\frac{1}{\mathbf{q}^{2} + 2\mathbf{k}\cdot\mathbf{q} - i\epsilon} + \frac{1}{\mathbf{q}^{2} - 2\mathbf{k}\cdot\mathbf{q} - i\epsilon}\right)$$

$$= -\frac{2^{\eta-1}}{\pi^{2}\Lambda^{2}r} \int \frac{d^{3}\mathbf{k}}{(2\pi)^{3}} \frac{\left(f_{+}(\mathbf{k}) + f_{-}(\mathbf{k})\right)}{2E_{k}} \int_{0}^{\infty} dq \frac{q\sin(qr)}{(q + 2k\cos\gamma - i\epsilon)(q - 2k\cos\gamma - i\epsilon)}$$

$$= -\frac{2^{\eta-1}}{2\pi\Lambda^{2}r} \int \frac{d^{3}\mathbf{k}}{(2\pi)^{3}} \frac{\left(f_{+}(\mathbf{k}) + f_{-}(\mathbf{k})\right)}{2E_{k}} \cos(2kr\cos\gamma), \tag{E.3}$$

where γ is the angle between k and q. The last integral can be evaluated by closing a contour upward in the complex plane. Assuming an isotropic distribution, where f(k) = f(k) with k = |k|, we integrate the angular part of (E.3), that gives

$$V_a^0(r) = -\frac{2^{\eta - 1}}{8\pi^3 \Lambda^2 r^2} \int_0^\infty dk \frac{k(f_+(k) + f_-(k))}{2\sqrt{k^2 + m^2}} \sin(2kr).$$
 (E.4)

E.1 Maxwell-Boltzmann Distribution

We assume that the background obeys the Maxwell-Boltzmann distribution f_{MB} defined in (5.6). We assume equal distribution of particles and antiparticles, such that

$$f_{+}(k) + f_{-}(k) = 2e^{-k/T}.$$
 (E.5)

Using this distribution, the potential (E.4) becomes

$$V_a^0(r) = -\frac{2^{\eta - 1}}{8\pi^3 \Lambda^2 r^2} \int_0^\infty dk \frac{ke^{-k/T}}{\sqrt{k^2 + m^2}} \sin(2kr)$$
$$= -\frac{2^{\eta - 1}T}{8\pi^3 \Lambda^2 r^2} \int_0^\infty dy \frac{ye^{-y}}{\sqrt{y^2 + x^2}} \sin(2by)$$
(E.6)

where we define the quantities y = k/T, b = rT and x = m/T. The integral in (E.6) cannot be done analytically, but we can calculate it approximately in some limits.

For $x \ll 1$ i.e. $m \ll T$, the integral reduces to

$$\int_0^\infty dy e^{-y} \sin(2by) = \frac{2b}{4b^2 + 1} = \frac{2rT}{4r^2T^2 + 1}.$$
 (E.7)

The potential becomes:

$$V_a^0(r)|_{m \ll T} \simeq -\frac{2^{\eta - 1}T^2}{4\pi^3\Lambda^2 r(4r^2T^2 + 1)}$$
 (E.8)

The potential in the limit of low and high temperature is then

$$V_a^0(r)|_{m \ll T, r \ll T^{-1}} \simeq -\frac{2^{\eta - 1}T^2}{4\pi^3\Lambda^2 r}, \qquad V_a^0(r)|_{m \ll T, r \gg T^{-1}} \simeq -\frac{2^{\eta - 1}}{16\pi^3\Lambda^2 r^3}.$$
 (E.9)

In the case $x \gg 1$, i.e. $m \gg T$, due to the exponential factor the integrand is unsuppressed in a region for which $y \ll x$. The integral in E.6 reduces to

$$\frac{1}{x} \int_0^\infty dy y e^{-y} \sin(2by) = \frac{4b}{x(4b^2 + 1)^2} = \frac{4rT^2}{m(4r^2T^2 + 1)^2}.$$
 (E.10)

The potential becomes:

$$V_a^0(r)|_{m\gg T} \simeq -\frac{2^{\eta-1}T^3}{2\pi^3\Lambda^2 mr(4r^2T^2+1)^2}$$
 (E.11)

The potential at low and high temperature is

$$V_a^0(r)|_{m\gg T,r\ll T^{-1}} \simeq -\frac{2^{\eta-1}T^3}{2\pi^3\Lambda^2mr}, \qquad V_a^0(r)|_{m\gg T,r\gg T^{-1}} \simeq -\frac{2^{\eta-1}}{32\pi^3\Lambda^2mTr^5}.$$
 (E.12)

E.2 Bose-Einstein Distribution

We similarly compute the limits assuming the Bose-Einstein distribution. We find

$$V_a^0(r) = -\frac{2^{\eta - 1}}{8\pi^3 \Lambda^2 r^2} \int_0^\infty dk \frac{k}{(e^{k/T} - 1)\sqrt{k^2 + m^2}} \sin(2kr)$$

$$= -\frac{2^{\eta - 1}T}{8\pi^3 \Lambda^2 r^2} \int_0^\infty dy \frac{y}{(e^y - 1)\sqrt{y^2 + x^2}} \sin(2by). \tag{E.13}$$

In the $x \ll 1$ limit the integral reduces to

$$\int_0^\infty dy \frac{\sin(2by)}{e^y - 1} = \frac{2\pi b \coth(2\pi b) - 1}{4b} = \frac{2\pi r T \coth(2\pi r T) - 1}{4rT}.$$
 (E.14)

The resulting background-induced potential is

$$V_a^0(r)|_{m \ll T} \simeq \frac{2^{\eta - 1} (1 - 2\pi r T \coth(2\pi r T))}{32\pi^3 \Lambda^2 r^3}$$
 (E.15)

The potential at low and high temperature is

$$V_a^0(r)|_{m \ll T, r \ll T^{-1}} \simeq -\frac{2^{\eta - 1}T^2}{24\pi\Lambda^2 r}, \qquad V_a^0(r)|_{m \ll T, r \gg T^{-1}} \simeq -\frac{2^{\eta - 1}T}{16\pi^2\Lambda^2 r^2}$$
 (E.16)

where we used $x \coth x \simeq 1 + x^2/3$.

In the case $x \gg 1$, the integral in (E.13) is approximately

$$\frac{1}{x} \int_0^\infty dy \frac{y \sin(2by)}{e^y - 1} = -\frac{i}{2x} \left[\psi_1 (1 - 2ib) - \psi_1 (2ib + 1) \right]
= -\frac{iT}{2m} \left[\psi_1 (1 - 2irT) - \psi_1 (2irT + 1) \right],$$
(E.17)

where $\psi_n(z)$ is the polygamma function. The background-induced potential becomes

$$V_a^0(r)|_{m\gg T} \simeq \frac{2^{\eta-1}T^2}{16\pi^3\Lambda^2 mr^2} i \left[\psi_1(1-2irT) - \psi_1(2irT+1)\right]. \tag{E.18}$$

To find the limits, we use the expansions

$$i \left[\psi_1 (1 - 2irT) - \psi_1 (2irT + 1) \right] \simeq -8rT\zeta(3) + \dots \quad (rT \ll 1)$$
 (E.19)

$$i \left[\psi_1 (1 - 2irT) - \psi_1 (2irT + 1) \right] \simeq -\frac{1}{rT} + \dots$$
 (E.20)

where $\zeta(s)$ is the Riemann zeta function. The potential at low and high temperature is

$$V_a^0(r)|_{m\gg T,r\ll T^{-1}} \simeq -\frac{2^{\eta-1}\zeta(3)T^3}{2\pi^3\Lambda^2 mr}, \qquad V_a^0(r)|_{m\gg T,r\gg T^{-1}} \simeq -\frac{2^{\eta-1}T}{16\pi^3\Lambda^2 mr^3}.$$
 (E.21)

References

- [1] D. M. Dantchev and S. Dietrich, Critical Casimir effect: Exact results, Phys. Rept. 1005 (2023) 1–130, [arXiv:2203.15050].
- [2] C. J. Horowitz and J. T. Pantaleone, Long range forces from the cosmological neutrinos background, Phys. Lett. B **319** (1993) 186–190, [hep-ph/9306222].
- [3] F. Ferrer, J. A. Grifols, and M. Nowakowski, Long range forces induced by neutrinos at finite temperature, Phys. Lett. B 446 (1999) 111–116, [hep-ph/9806438].
- [4] F. Ferrer, J. A. Grifols, and M. Nowakowski, Long range neutrino forces in the cosmic relic neutrino background, Phys. Rev. D 61 (2000) 057304, [hep-ph/9906463].

- [5] G. Feinberg and J. Sucher, Long-Range Forces from Neutrino-Pair Exchange, Phys. Rev. **166** (1968) 1638–1644.
- [6] S. D. H. Hsu and P. Sikivie, Long range forces from two neutrino exchange revisited, Phys. Rev. D 49 (1994) 4951–4953, [hep-ph/9211301].
- [7] J. A. Grifols, E. Masso, and R. Toldra, *Majorana neutrinos and long range forces*, Phys. Lett. B **389** (1996) 563–565, [hep-ph/9606377].
- [8] M. Lusignoli and S. Petrarca, Remarks on the forces generated by two-neutrino exchange, Eur. Phys. J. C 71 (2011) 1568, [arXiv:1010.3872].
- [9] A. Costantino and S. Fichet, *The Neutrino Casimir Force*, <u>JHEP</u> **09** (2020) 122, [arXiv:2003.11032].
- [10] Q. Le Thien and D. E. Krause, Spin-Independent Two-Neutrino Exchange Potential with Mixing and CP-Violation, Phys. Rev. D 99 (2019), no. 11 116006, [arXiv:1901.05345].
- [11] A. Segarra and J. Bernabéu, Absolute neutrino mass and the Dirac/Majorana distinction from the weak interaction of aggregate matter, Phys. Rev. D 101 (2020), no. 9 093004, [arXiv:2001.05900].
- [12] G. Chauhan and X.-J. Xu, Impact of the cosmic neutrino background on long-range force searches, arXiv:2403.09783.
- [13] M. Ghosh, Y. Grossman, W. Tangarife, X.-J. Xu, and B. Yu, Neutrino forces in neutrino backgrounds, JHEP 02 (2023) 092, [arXiv:2209.07082].
- [14] D. Blas, I. Esteban, M. C. Gonzalez-Garcia, and J. Salvado, On neutrino-mediated potentials in a neutrino background, JHEP **04** (2023) 039, [arXiv:2212.03889].
- [15] A. Arvanitaki and S. Dimopoulos, Cosmic neutrino background on the surface of the Earth, Phys. Rev. D 108 (2023), no. 4 043517, [arXiv:2212.00036].
- [16] K. Van Tilburg, Wake Forces, arXiv:2401.08745.
- [17] S. Fichet, Quantum Forces from Dark Matter and Where to Find Them, Phys. Rev. Lett. 120 (2018), no. 13 131801, [arXiv:1705.10331].
- [18] P. Brax, S. Fichet, and G. Pignol, Bounding Quantum Dark Forces, Phys. Rev. D97 (2018), no. 11 115034, [arXiv:1710.00850].
- [19] P. Brax, A.-C. Davis, B. Elder, and L. K. Wong, Constraining screened fifth forces with the electron magnetic moment, Phys. Rev. **D97** (2018), no. 8 084050, [arXiv:1802.05545].
- [20] A. Costantino, S. Fichet, and P. Tanedo, Exotic Spin-Dependent Forces from a Hidden Sector, JHEP 03 (2020) 148, [arXiv:1910.02972].
- [21] P. Brax and S. Fichet, Scalar-mediated quantum forces between macroscopic bodies and interferometry, Phys. Dark Univ. 42 (2023) 101294, [arXiv:2203.01342].
- [22] J. C. Romao and J. P. Silva, A resource for signs and Feynman diagrams of the Standard Model, Int. J. Mod. Phys. A 27 (2012) 1230025, [arXiv:1209.6213].
- [23] G. Feinberg, J. Sucher, and C. K. Au, *The Dispersion Theory of Dispersion Forces*, Phys. Rept. **180** (1989) 83.
- [24] D. Hoover and C. P. Burgess, *Ultraviolet sensitivity in higher dimensions*, <u>JHEP</u> **01** (2006) 058, [hep-th/0507293].

- [25] S. Fichet and G. von Gersdorff, Anomalous gauge couplings from composite Higgs and warped extra dimensions, JHEP **03** (2014) 102, [arXiv:1311.6815].
- [26] P. Brax, S. Fichet, and G. Pignol, Bounding quantum dark forces, Physical Review D 97 (2018), no. 11 115034.
- [27] M. Peskin, An introduction to quantum field theory. CRC press, 2018.
- [28] F. Ferrer and J. A. Grifols, Effects of Bose-Einstein condensation on forces among bodies sitting in a boson heat bath, Phys. Rev. D 63 (2001) 025020, [hep-ph/0001185].
- [29] L. Berezhiani and J. Khoury, Emergent long-range interactions in Bose-Einstein Condensates, Phys. Rev. D **99** (2019), no. 7 076003, [arXiv:1812.09332].
- [30] J. M. Luttinger, New mechanism for superconductivity, Phys. Rev. 150 (Oct, 1966) 202–214.
- [31] S. Colombi, S. Dodelson, and L. M. Widrow, Large scale structure tests of warm dark matter, Astrophys. J. 458 (1996) 1, [astro-ph/9505029].
- [32] G. F. Giudice, E. W. Kolb, A. Riotto, D. V. Semikoz, and I. I. Tkachev, *Standard model neutrinos as warm dark matter*, Phys. Rev. D **64** (2001) 043512, [hep-ph/0012317].
- [33] K. Abazajian, G. M. Fuller, and M. Patel, Sterile neutrino hot, warm, and cold dark matter, Phys. Rev. D 64 (2001) 023501, [astro-ph/0101524].
- [34] P. Callin and F. Ravndal, Higher order corrections to the Newtonian potential in the Randall-Sundrum model, Phys. Rev. D **70** (2004) 104009, [hep-ph/0403302].
- [35] S. Fichet, E. Megias, and M. Quiros, Cosmological dark matter from a bulk black hole, Phys. Rev. D 107 (2023), no. 11 115014, [arXiv:2212.13268].
- [36] P. Brax, S. Fichet, and P. Tanedo, *The Warped Dark Sector*, Phys. Lett. B **798** (2019) 135012, [arXiv:1906.02199].
- [37] I. Chaffey, S. Fichet, and P. Tanedo, Continuum-Mediated Self-Interacting Dark Matter, JHEP **06** (2021) 008, [arXiv:2102.05674].
- [38] H. Banks and M. Mccullough, Charting the Fifth Force Landscape, Phys. Rev. D 103 (2021), no. 7 075018, [arXiv:2009.12399].
- [39] S. K. Lamoreaux, Demonstration of the Casimir force in the 0.6 to 6 micrometers range, Phys. Rev. Lett. 78 (1997) 5–8. [Erratum: Phys. Rev. Lett.81,5475(1998)].
- [40] E. Fischbach, D. E. Krause, V. M. Mostepanenko, and M. Novello, New constraints on ultrashort ranged Yukawa interactions from atomic force microscopy, Phys. Rev. D 64 (2001) 075010, [hep-ph/0106331].
- [41] S. J. Smullin, A. A. Geraci, D. M. Weld, J. Chiaverini, S. P. Holmes, and A. Kapitulnik, New constraints on Yukawa-type deviations from Newtonian gravity at 20 microns, Phys. Rev. D 72 (2005) 122001, [hep-ph/0508204]. [Erratum: Phys.Rev.D 72, 129901 (2005)].
- [42] R. S. Decca, D. Lopez, H. B. Chan, E. Fischbach, D. E. Krause, and C. R. Jamell, Constraining new forces in the Casimir regime using the isoelectronic technique, <u>Phys. Rev.</u> <u>Lett.</u> 94 (2005) 240401, [hep-ph/0502025].
- [43] R. S. Decca, D. Lopez, E. Fischbach, G. L. Klimchitskaya, D. E. Krause, and V. M. Mostepanenko, Novel constraints on light elementary particles and extra-dimensional physics from the Casimir effect, Eur. Phys. J. C51 (2007) 963–975, [arXiv:0706.3283].

- [44] R. S. Decca, D. Lopez, E. Fischbach, G. L. Klimchitskaya, D. E. Krause, and V. M. Mostepanenko, Tests of new physics from precise measurements of the Casimir pressure between two gold-coated plates, Phys. Rev. D75 (2007) 077101, [hep-ph/0703290].
- [45] M. Bordag, <u>Advances in the Casimir Effect</u>. International Series of Monogr. OUP Oxford, 2009.
- [46] E. G. Adelberger, J. H. Gundlach, B. R. Heckel, S. Hoedl, and S. Schlamminger, *Torsion balance experiments: A low-energy frontier of particle physics*, Prog. Part. Nucl. Phys. **62** (2009) 102–134.
- [47] Y. J. Chen, W. K. Tham, D. E. Krause, D. Lopez, E. Fischbach, and R. S. Decca, Stronger Limits on Hypothetical Yukawa Interactions in the 30?8000 nm Range, Phys. Rev. Lett. 116 (2016), no. 22 221102, [arXiv:1410.7267].
- [48] E. G. Adelberger, B. R. Heckel, and A. E. Nelson, Tests of the gravitational inverse square law, Ann. Rev. Nucl. Part. Sci. 53 (2003) 77–121, [hep-ph/0307284].
- [49] E. G. Adelberger, B. R. Heckel, S. A. Hoedl, C. D. Hoyle, D. J. Kapner, and A. Upadhye, Particle Physics Implications of a Recent Test of the Gravitational Inverse Square Law, Phys. Rev. Lett. 98 (2007) 131104, [hep-ph/0611223].
- [50] M. Niu, E. Salumbides, G. Dickenson, K. Eikema, and W. Ubachs, *Precision spectroscopy of the rovibrational splittings in h2*, {HD} and {D2}, <u>Journal of Molecular Spectroscopy</u> **300** (2014) 44 54. Spectroscopic Tests of Fundamental Physics.
- [51] J. Biesheuvel, J. P. Karr, L. Hilico, K. S. E. Eikema, W. Ubachs, and J. C. J. Koelemeij, Probing QED and fundamental constants through laser spectroscopy of vibrational transitions in HD+, Nature Commun. 7 (2016) 10385, [arXiv:1602.01048].
- [52] J. Biesheuvel, J.-P. Karr, L. Hilico, K. S. E. Eikema, W. Ubachs, and J. C. J. Koelemeij, High-precision spectroscopy of the HD⁺ molecule at the 1-p.p.b. level, <u>Applied Physics B:</u> Lasers and Optics **123** (Jan., 2017) 23, [arXiv:1608.08976].
- [53] D. V. Balin, V. A. Ganzha, S. M. Kozlov, E. M. Maev, G. E. Petrov, M. A. Soroka, G. N. Schapkin, G. G. Semenchuk, V. A. Trofimov, A. A. Vasiliev, A. A. Vorobyov, N. I. Voropaev, C. Petitjean, B. Gartner, B. Lauss, J. Marton, J. Zmeskal, T. Case, K. M. Crowe, P. Kammel, F. J. Hartmann, and M. P. Faifman, *High precision study of muon catalyzed fusion in d2 and hd gas*, Physics of Particles and Nuclei 42 (2011), no. 2 185–214.
- [54] M. Hori, A. Soter, D. Barna, A. Dax, R. Hayano, S. Friedreich, B. Juhasz, T. Pask, E. Widmann, D. Horvath, L. Venturelli, and N. Zurlo, Two-photon laser spectroscopy of antiprotonic helium and the antiproton-to-electron mass ratio, Nature (Jul, 2011).
- [55] J. C. J. Koelemeij, B. Roth, A. Wicht, I. Ernsting, and S. Schiller, Vibrational spectroscopy of hd⁺ with 2-ppb accuracy, Phys. Rev. Lett. 98 (Apr, 2007) 173002.
- [56] U. Bressel, A. Borodin, J. Shen, M. Hansen, I. Ernsting, and S. Schiller, Manipulation of individual hyperfine states in cold trapped molecular ions and application to hd⁺ frequency metrology, Phys. Rev. Lett. 108 (May, 2012) 183003.
- [57] J. Liu, E. J. Salumbides, U. Hollenstein, J. C. J. Koelemeij, K. S. E. Eikema, W. Ubachs, and F. Merkt, Determination of the ionization and dissociation energies of the hydrogen molecule, <u>The Journal of Chemical Physics</u> 130 (2009), no. 17 174306, [http://dx.doi.org/10.1063/1.3120443].

- [58] J.-P. Karr, *H2+ and HD: Candidates for a molecular clock*, <u>Journal of Molecular</u> Spectroscopy **300** (June, 2014) 37–43, [arXiv:1403.6925].
- [59] S. Schiller, D. Bakalov, and V. I. Korobov, Simplest molecules as candidates for precise optical clocks, Phys. Rev. Lett. 113 (Jul, 2014) 023004.
- [60] V. I. Korobov, J. C. J. Koelemeij, L. Hilico, and J.-P. Karr, Theoretical Hyperfine Structure of the Molecular Hydrogen Ion at the 1 ppm Level, Physical Review Letters 116 (Feb., 2016) 053003, [arXiv:1510.05206].
- [61] V. I. Korobov, L. Hilico, and J.-P. Karr, Theoretical transition frequencies beyond 0.1 ppb accuracy in H₂⁺, HD⁺, and antiprotonic helium, PRA 89 (Mar., 2014) 032511, [arXiv:1312.3728].
- [62] K. Pachucki, Electrodynamics of a compound system with relativistic corrections, Phys. Rev. A 76 (Aug, 2007) 022106.
- [63] K. Pachucki, Born-oppenheimer potential for h₂, Phys. Rev. A 82 (Sep. 2010) 032509.
- [64] V. I. Korobov, Dynamic polarizability properties of the weakly bound ddμ and dtμ molecular ions, Journal of Physics B: Atomic, Molecular and Optical Physics 37 (2004), no. 11 2331.
- [65] V. I. Korobov, Leading-order relativistic and radiative corrections to the rovibrational spectrum of H₂⁺ and Hd⁺ molecular ions, Phys. Rev. A **74** (Nov, 2006) 052506.
- [66] V. I. Korobov, Calculation of transitions between metastable states of antiprotonic helium including relativistic and radiative corrections of order R_∞α⁴, Phys. Rev. A 77 (Apr., 2008) 042506.
- [67] V. I. Korobov, Relativistic corrections of $m\alpha^6$ order to the rovibrational spectrum of H_2^+ and hd^+ molecular ions, Phys. Rev. A 77 (Feb. 2008) 022509.
- [68] K. Piszczatowski, G. Lach, M. Przybytek, J. Komasa, K. Pachucki, and B. Jeziorski, Theoretical determination of the dissociation energy of molecular hydrogen, <u>Journal of</u> Chemical Theory and Computation 5 (2009), no. 11 3039–3048.
- [69] J. Komasa, K. Piszczatowski, G. Lach, M. Przybytek, B. Jeziorski, and K. Pachucki, Quantum electrodynamics effects in rovibrational spectra of molecular hydrogen, <u>Journal of</u> Chemical Theory and Computation 7 (2011), no. 10 3105–3115.
- [70] E. J. Salumbides, J. C. J. Koelemeij, J. Komasa, K. Pachucki, K. S. E. Eikema, and W. Ubachs, Bounds on fifth forces from precision measurements on molecules, <u>Phys. Rev. D</u> 87 (Jun, 2013) 112008.
- [71] E. J. Salumbides, W. Ubachs, and V. I. Korobov, Bounds on fifth forces at the sub-Angstrom length scale, J. Molec. Spectrosc. 300 (2014) 65, [arXiv:1308.1711].
- [72] E. J. Salumbides, A. N. Schellekens, B. Gato-Rivera, and W. Ubachs, Constraints on extra dimensions from precision molecular spectroscopy, New Journal of Physics 17 (2015), no. 3 033015.
- [73] W. Ubachs, J. Koelemeij, K. Eikema, and E. Salumbides, *Physics beyond the standard model from hydrogen spectroscopy*, Journal of Molecular Spectroscopy **320** (2016) 1 12.
- [74] V. A. Rubakov, Cosmology and dark matter, CERN Yellow Rep. School Proc. 5 (2022) 129, [arXiv:1912.04727].