Source Code Foundation Models are Transferable Binary Analysis Knowledge Bases

Zian Su^{1*} Xiangzhe Xu¹ Ziyang Huang² Kaiyuan Zhang¹ Xiangyu Zhang¹

Purdue university ² Johns Hopkins University

{su284,xu1415,zhan4057}@purdue.edu, zhuang86@jhu.edu

xyzhang@cs.purdue.edu

Abstract

Human-Oriented Binary Reverse Engineering (HOBRE) lies at the intersection of binary and source code, aiming to lift binary code to human-readable content relevant to source code, thereby bridging the binary-source semantic gap. Recent advancements in uni-modal code model pre-training, particularly in generative Source Code Foundation Models (SCFMs) and binary understanding models, have laid the groundwork for transfer learning applicable to HOBRE. However, existing approaches for HOBRE rely heavily on uni-modal models like SCFMs for supervised fine-tuning or general LLMs for prompting, resulting in sub-optimal performance. Inspired by recent progress in large multi-modal models, we propose that it is possible to harness the strengths of uni-modal code models from both sides to bridge the semantic gap effectively. In this paper, we introduce a novel probe-and-recover framework that incorporates a binary-source encoder-decoder model and black-box LLMs for binary analysis. Our approach leverages the pre-trained knowledge within SCFMs to synthesize relevant, symbol-rich code fragments as context. This additional context enables black-box LLMs to enhance recovery accuracy. We demonstrate significant improvements in zero-shot binary summarization and binary function name recovery, with a 10.3% relative gain in CHRF and a 16.7% relative gain in a GPT4-based metric for summarization, as well as a 6.7% and 7.4% absolute increase in token-level precision and recall for name recovery, respectively. These results highlight the effectiveness of our approach in automating and improving binary code analysis.

1 Introduction

In recent years, we see two trends of uni-modal code model pre-training. On one hand, there is a remarkable surge in the development of generative Source Code Foundation Models (SCFMs) [12, 64, 55, 20, 43], along with advancements in general Large Language Models (LLMs) [4, 60, 46]. Driven by a growing interest in automating software development, these powerful models are trained on billions of tokens from diverse codebases, covering a wide spectrum of programming languages [33]. They possess the capability to complete, infill [19], and refine code [67], as well as generate code from natural language instructions [44]. On the other hand, there is a stream of research focusing on binary understanding models [61, 58], which target learning nuanced code semantics with structures of low-level code, which is critical for software security. Both fields are evolving through continuous pre-training on expansive datasets of uni-modal data, setting new benchmarks in both effectiveness and complexity.

Human-Oriented Binary Reverse Engineering (HOBRE), which involves automatically lifting binary to human understandable contents [14, 69], typically source-code related, occupies a unique

^{*}Corresponding author.

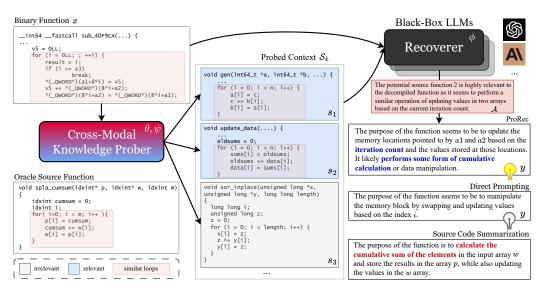


Figure 1: The ProRec Framework for human-oriented binary reverse engineering. The figure shows a simple example of lifting a cumsum function from binary to human readable summarization. The probed contexts synthesized by the cross-modal knowledge prober, while not identical to the oracle source code of the query binary, exhibit informativeness in terms of symbol names and correct loop structure. These contexts help the black-box LLMs to successfully recover the high-level functionality of binary function in the summary that is consistent with the source code summary, moving beyond merely describing its low-level operations.

intersection between these two fields. Existing decompilers for binary reverse engineering are able to translate binary code to C-style code that is functionally equivalent to its original source code. However, a significant semantic gap remains between the decompiled code and its original source, primarily due to the absence of meaningful symbolic information in binary code. Hence, human expertise is still indispensable in the reverse engineering process. HOBRE aims to bridge this semantic gap, which traditionally requires substantial human effort, by leveraging cross-modal deep learning models. Existing approaches either train task-specific small expert models in a supervised manner [29, 1, 69, 75], which lack generalizability as shown in later evaluations [56], or require extensive continual pre-training of uni-modal SCFMs [28] which is undesirable considering cost and the risk of forgetting previously acquired source code knowledge [32, 77]. There are also attempts in directly prompting LLMs for HOBRE, which, even though demonstrates better generalizability than small supervised models, also face challenges in understanding stripped decompiled code that lacks symbolic information [30].

Our insight is that this semantic gap between binary and source code is analogous to the gap between low-level pixels in images and high-level concepts in natural language, which can be bridged with sufficient understanding of both. Inspired by the achievements of multi-modal models that seamlessly integrate vision, audio, or other signals with language to facilitate reasoning [2, 37, 42, 45], we hypothesize that HOBRE could similarly benefit from leveraging uni-modal models developed for both source code and binary code. Such integration would enhance our ability to bridge the semantic gap and enable more effective semantic lifting.

In this paper, we validate this idea by proposing a novel probe-and-recover framework ProRec that incorporates a binary-source encoder-decoder model and black-box LLMs for HOBRE, featuring a compute-efficient cross-modal alignment approach of a binary function encoder and a frozen SCFM for the binary-source model. The workflow of ProRec is shown in Figure 1. The aligned binary-source model acts as a *cross-modal-knowledge-prober* that can synthesize symbol-rich, diverse source code fragments condition on binary input, denoted as *probed contexts*. The black-box LLM functions as *recoverer* that takes as input the binary function together with the probed contexts for tasks such as binary summarization. Intuitively, the conditional source code synthesis by the aligned binary-source code model can be viewed as probing the base SCFM as a parametric knowledge base [52] with a binary function as query, given that the SCFM's weights remains unchanged before and after the

alignment. A black-box LLM analyzes and aggregates these knowledgable contexts with the binary function for recovery. This way, ProRec leverages both cross-modal aligned knowledge and strong reasoning ability of LLMs and can outperform directly letting the LLM to reason. ProRec is general and can be applied to different base architectures, continually evolve with base models.

We demonstrate the effectiveness of ProRec on two core tasks in reverse engineering [9, 10]: binary summarization and binary function name recovery. The former aims to generate natural language descriptions for a binary function, and the later aims to recover the function name of a decompiled function. We evaluate ProRec on a diversified dataset compiled from GitHub repositories, demonstrating improvements of 3.1% (10.3% relative gain) in CHRF and 12% (16.7% relative gain) in a GPT4-based metric that has high correlation with human judgement on the summarization task over zero-shot baseline. We conduct human study to show the effectiveness of the newly proposed GPT4-based metric. On name recovery tasks, ProRec significantly improves over zero-shot baseline by 6.7% and 7.4% for token-level precision and recall, respectively. For both tasks, ProRec also consistently show advantage over a retrieval-augmented baseline with a strong cross-modal dense retriever. ²

2 ProRec: Reverse Binary by Probing Source Code Foundation Models

In this section, we first present the ProRec framework in §2.1. Next, we describe the neural architecture used for the cross-modal knowledge prober and recoverer in §2.2. The training for the prober in is detailed in §2.3, followed by the comphrehensitve explanation of the knowledge probing stage in §2.4.

Formulation Given a binary file, we can leverage binary analysis tools 3 to obtain each binary function x. Specifically, x can either be in its disassembled code form which we denote as x_{asm} , or its stripped decompiled code form, denoted as x_{dec} . x_{asm} and x_{dec} are semantically equivalent and similarly unreadable. The goal is to recover human readable information y given x_{dec} and x_{asm} .

2.1 The Probe-and-Recover Framework

ProRec assumes a binary understanding model parameterized by θ , an open-source SCFM parameterized by ψ , and a black-box LLMs by ϕ . As illustrated in Figure 1, the binary model together with the SCFM form the cross-modal knowledge prober. The black-box LLM serves as a recoverer. The cross-modal prober can synthesize source code fragments given binary input. The recoverer takes in augmented context with binary code to analyze and perform final recovery.

Conceptually, the ProRec framework decomposes the probability to generate y into three parts, the probability of a set of k source code fragments $S_k = \{s_1, \dots, s_k\}$ being relevant to input $P(S_k|x)$, the probability of LLM's relevance analysis of the source code fragments $P(A|S_k, x)$, and the probability of generating the recovery results conditioned on the analysis and source code fragments.

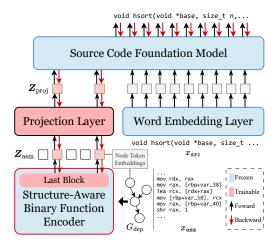
$$P(y|x) = \sum_{\mathcal{S}_k \sim P_{\theta,\psi}(\cdot|x), \mathcal{A} \sim P_{\phi}(\cdot|\mathcal{S}_k, x)} P_{\phi}\left(y\big|\mathcal{A}, \mathcal{S}_k, x\right) \cdot P_{\phi}\left(\mathcal{A}|\mathcal{S}_k, x\right) \cdot P\left(\mathcal{S}_k\big|x\right) \tag{1}$$

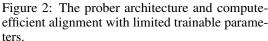
The decomposition is similar to that of retrieval-augmented generation [36, 68], where $p(y|x) = \sum_{s \in \text{top-}k(S^*)} P(y|s,x) P(s|x)$, given a document pool S^* . However, there are two major differences. First, the source code fragments \mathcal{S}_k are not retrieved from S^* , instead, they are sampled from the conditional distribution of the prober $P_{\theta,\psi}(\cdot|x)$. Due to the alignment strategy (discussed in §2.3), source code fragments sampled from the prober's distribution have more flexibility than those retrieved a fixed document pool in binary reverse engineering scenario, potentially less noisy. We empirically demonstrate the superiority of probing over retrieval for augmentation in §4.

Second, we stress the internal analysis from the LLM denoted as $P_{\phi}(\mathcal{A}|\mathcal{S}_k,x)$ in the decomposition. The insight is that, even though high-level recovery requires additional domain information to hint black-box LLMs for further induction, that doesn't necessarily mean LLMs totally lacks of such

²Our code and data are available at https://github.com/ziansu/prorec.

³https://hex-rays.com/ida-pro/





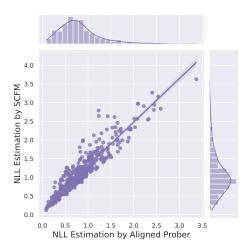


Figure 3: Negative log-likelihoods of source functions estimated by base SCLM and those conditioned on its binary counterpart estimated by the aligned prober.

knowledge (since proprietary LLMs can be significantly larger than open-source code language models in size and may have more training data, just different mixtures), it might be some long-tail knowledge that requires better prompting to exploit [35, 76]. On the other hand, the analysis help LLMs to be less influenced by the noisy contexts. This is beneficial for both retrieved and probed contexts.

Note that, in Equation 1, the final probability is marginalized over all possible S_k and A. In practice, we take the most probable S_k and keep the analysis with in the response before final result, without heavy sampling. We will discuss the sampling of each s within S_k in §2.4.

2.2 Model Architecture and Instantiation

ProRec is a general framework and is not bounded to existing models and architectures. This section is our current implementation of the prober and recoverer that provide the best performance in our experiments.

Cross-Modal Knowledge Prober The core of ProRec is the cross-modal prober, which is an encoder-decoder model aligned in the token embedding space of the SCFM, as illustrated in Figure 2. We would like to benefit from both pretrained binary function encoders that possesses binary domain knowledge and the strong SCFMs for generalizable probing. We choose the state-of-the-art CODEART [58] as our structure-aware binary function encoder $g(\cdot)$. CODEART is a BERT-like transformer encoder that takes as input a disassembled binary function x_{asm} along with its dependency graph G_{dep} obtained by program analysis, and outputs the embeddings for all assembly code tokens and graph node tokens (each graph node token corresponds to one instruction, e.g., mov rax, [rbp+var_40], in the assembly code). We choose the Code-Llama [55] family as our base SCFM 4 .

For the final prober architecture, we apply a simple two-layer MLP to project the *node token embeddings* Z_{asm} , with indices N_IDX in all token embeddings, to source code token embeddings space.

$$\boldsymbol{Z}_{\mathtt{asm}} = \mathtt{CODEART}\left(x_{\mathtt{asm}}, G_{\mathtt{dep}}\right)[\mathtt{N_IDX}, :] \in \mathbb{R}^{l_n \times d_b}, \ \boldsymbol{Z}_{\mathtt{proj}} = \mathtt{MLP}(\boldsymbol{Z}_{\mathtt{asm}}) \in \mathbb{R}^{l_n \times d_s}$$
 (2)

where l_n denotes the number of node tokens, d_b is the dimension of the binary encoder and d_s is the dimension of the SCFM. The projected embeddings are fed into the SCLM as an additional prefix before regular subtoken embeddings for conditional generation.

⁴We also tried other SCFMs like DeepSeek-Coder [20] or StarCoder2 [43] in our preliminary study and find that Code-Llama performs best as a base SCFM for our prober.

We only use node token embeddings as binary features due to their significantly smaller quantity compared to all token embeddings (approximately one eighth) since assembly functions tend to be long. These embeddings also already capture some structural abstraction of binary code which is meaningful in HOBRE tasks.

Recoverer We leverage proprietary black-box LLMs (GPT3.5, Claude-3, and Gemini-Pro) as our recoverer, since they have strong reasoning ability and support long contexts. Specifically, the LLMs are prompted with $x_{\tt dec}$ as zero-shot baseline. For retrieval-augmented baseline and ProRec, we append the additional context to the original input and instruct LLMs to analyze relevance and then generate recovery. Detailed prompts can be found in Appendix D.

2.3 Prober Training

The training of prober contains two stages: the pre-alignment of the binary encoder to a source code encoder, and the binary encoder-SCFM alignment. Both utilize data in the form of paired binary-source functions. The goal is to gradually align the binary encoder with the base SCFM with minimum knowledge loss.

Contrastive Assembly-Source Code Pre-Alignment Since CODEART is exclusively pretrained on binary code corpus [58], we first align it with a pre-trained source code encoder codet5p-embedding-110m [65] in the function-level embedding space as a pre-alignment stage in order to facilitate the later encoder-decoder alignment. To achieve this, we add a projection head for each encoder to project their [CLS] token embeddings to the same dimension $d_{\rm enc}$, forming a standard dual-encoder [27]. This dual-encoder can encode $(x_{\rm asm}, G_{\rm dep})$ into $h_{\rm asm} \in \mathbb{R}^{d_{\rm enc}}$ and $x_{\rm src}$ into $h_{\rm src} \in \mathbb{R}^{d_{\rm enc}}$. We train the dual-encoder in a CLIP-like symmetric contrastive fashion [54]. Since the implementation is relatively standard, we refer readers to Appendix A for details.

The dual-encoder can function as a dense retriever to score and retrieve the top-k source functions for a query binary function from the source function pool of the training set, based on the similarity measure $\sin(x_{\rm asm}, x_{\rm src}) = \cos{(h_{\rm asm}, h_{\rm src})}$. It achieves 84% recall@1 on the validation set with a pool of 10k examples, demonstrating strong performance as a retriever. We utilize this dual-encoder to set up a retrieval-augmented HOBRE baseline to compare with ProRec in §4.

Compute-Efficient Cross-Modal Prober Alignment For encoder-decoder alignment, we freeze all the parameters within the SCFM because we intend to explore the extreme end of probing knowledge from it. We freeze Codeart from the first stage except for the last layer which is a transformer block for fast convergence and avoid too much change in the representation. The MLP is fully trainable. The objective of the alignment is to maximize

$$P(x_{\text{src}}|x_{\text{asm}}, G_{\text{dep}}) = \prod_{i}^{|x_{\text{src}}|} P_{\theta, \psi}(x_i | \boldsymbol{Z}_{\text{proj}}, x_{< i})$$
(3)

The limited amount of trainable parameters results in efficient training. For memory efficiency, we apply quantization (4bit or 8bit) [17, 18] to the base SCFM during alignment.

One evidence that the knowledge of the aligned prober is mainly from the SCFM pre-training instead of learned during alignment is shown in Figure 3. We sampled 500 $(x_{\rm asm}, x_{\rm src})$ pairs from the validation set and find that the negative log-likelihood $-\log P_{\psi}(x_{\rm src})$ for $x_{\rm src}$ provided by the base SCFM and $-\log P_{\theta,\psi}(x_{\rm src}|x_{\rm asm},G_{\rm dep})$ for $x_{\rm src}$ conditioned on the $x_{\rm asm}$ provided by the aligned prober are highly correlated, indicating that the prober's ability is consistent with the base SCFM. Another interesting observation is that, instruction-tuned SCFMs typically show higher losses during alignment than their original models, which also implies the significance of pre-trained knowledge of source code for cross-modal ability as instruction-tuning may cause forgetting.

2.4 Cross-Modal Knowledge Probing

For the probing process, i.e., sampling S_k with the aligned $P_{\theta,\psi}(\cdot|x_{asm},G_{dep})$, we want to cover a diverse yet relevant set of candidates. We leverage nucleus sampling [24] to first let the prober generate

a relatively large set of source function signatures with high randonmess (top-p=0.75). We use idea similar to retrieval by training a binary-signature dual-encoder to rank generated signatures and filter out the noisy ones. Ultimately, we use the prober to further complete the remaining signatures with smaller randomness (top-p=0.5). Since signature is short and important for HOBRE, our strategy achieves both better relevance compared to using a fixed small p for full function generation and better efficiency compared to sampling a large set of functions with a large p.

3 Experiment Setup

We evaluate ProRec on two binary reverse engineering tasks: summarizing function semantics from decompiled code (§3.1), and recovering function names from decompiled code (§3.2). In this section, we first introduce our dataset, and the setups of each task.

Dataset The training and evaluation of ProRec requires pair-wise data between a binary function and its corresponding source code. To the best of our knowledge, there is no publicly available dataset that contains matched source code with the binary program. Therefore, we follow a widely adapted practice in the reverse engineering domain [13, 34, 7], using GHCC ⁵ to automatically clone and compile repositories from GitHub. After the compilation, we map the resulting binary programs with the corresponding source code functions leveraging the debug information in binary programs. In total, our data consists of 270k pairs of binary and source code functions. We split 260k data samples for training and 10k data samples for test. We use 5% of the training data as the validation dataset. To make the evaluation cost tractable, we randomly sample 1k samples from the test dataset. For details in data processing and quality assurance, please see Appendix B.1.

3.1 Binary Summarization

A binary summarization tool takes as input a snippet of decompiled code, and outputs natural language descriptions. It facilitates two key processes in the reverse engineering practice [9]: understanding the purpose and domain of a program (referred to as *context relevance*), and understanding the functionality of a program (*functionality*). Please see Appendix F for a detailed example.

Setup We instruct an LLM to summarize decompiled code with three setups: (1) providing the model with only the decompiled code; (2) additionally providing the relevant source code snippets retrieved from the datastore consisting of all source functions in prober's training set by the cross-modal retriever; (3) additionally providing and the source code snippets generated by ProRec. The first two setups are considered baseline approaches for comparison. We further instruct each LLM to summarize the source code corresponding to the test samples as reference summaries.

Metrics Given the reverse engineering nature of binary summarization, the automatic evaluation metrics should reflect context relevance and functionality of the summary, different from text summarization. For final results, we report CHRF [53], which our meta-evaluation (described next) identified as the most aligned with human preferences among popular existing metrics such as BLEU [48]. Additionally, we introduce and report two GPT4-based metrics for context relevance and functionality judgement respectively, following *LLM as a Judge* [78], which demonstrate strong correlation with human judgments. The GPT4-based metrics range from 1 (worst) to 5 (best) based on corresponding criteria. Further details (e.g., prompts and rationale) about the GPT4-based metrics can be found in Appendix B.2 and Appendix D.

User Study We conduct a user study ⁶ to gather human judgments on the quality of binary summarization, which serves as the gold standard for this task. The study aims to (1) perform a metaevaluation of automatic metrics and (2) accurately assess the performance of different summarization approaches. Participants are asked to score a summary based on decompiled code, corresponding source code, and the reference summary. The scoring is done on two criteria—context relevance and functionality—on a scale from 1 (worst) to 5 (best). The method used to generate each summary is not disclosed to the participants. For the meta-evaluation of automatic metrics, we calculate the

⁵https://github.com/huzecong/ghcc

⁶We obtained an IRB for the study (IRB-2024-799).

Table 1: Main results of binary summarization and binary function name recovery. "G4-F" and "G4-C" denote GPT4Evaluator for functionality and context relevance, respectively. P_{SymLM} , R_{SymLM} , F_{SymLM} denote token-level precision, recall, F-1 score as in SymLM [29]. "cBLEU", "cRoL", and "cMETEOR" stands for character-level BLEU, ROUGE-L, and METEOR scores.

		Summarization		Function Name Recovery						
		CHRF	G4-F	G4-C	P_{SymLM}	R_{SymLM}	F _{SymLM}	cBLEU	cRoL	cMETEOR
GPT-3.5-turbo	-	30.4	3.6	3.8	16.3	20.9	17.2	11.9	45.1	38.1
GPT-3.5-turbo	+retrieval	31.7	3.7	3.9	15.5	21.3	17.0	10.8	45.5	38.3
GPT-3.5-turbo	+ProRec	33.5	4.2	4.0	22.2	28.3	23.5	14.4	47.6	41.1
Gemini-Pro	-	27.1	3.7	3.5	25.3	28.7	25.3	16.8	48.1	39.5
Gemini-Pro	+retrieval	26.4	3.4	3.2	22.7	23.3	21.6	16.2	45.8	36.5
Gemini-Pro	+ProRec	27.6	3.8	3.6	32.6	30.5	29.9	22.4	50.9	40.9
Claude-3	-	33.5	3.7	3.9	16.5	22.3	17.9	13.2	40.7	33.9
Claude-3	+retrieval	33.9	3.8	3.9	19.9	23.9	20.5	14.0	43.3	36.0
Claude-3	+ProRec	34.9	4.0	4.1	25.9	29.4	26.0	17.8	47.7	40.1

Spearman correlation between human judgments and automatic metric scores. For more details, we refer readers to Appendix E.

3.2 Binary Function Name Recovery

Different from generating summary for a decompiled function, recovering function name requires more accurate understanding about program contexts and more concise abstraction for program semantics. This assists reverse engineers in efficiently navigating numerous functions in a real world binary program. A detailed example is provided in Appendix F.

Setup We use the source code function names as ground truth for name recovery. Similar to the binary summarization task, we conduct experiments with three setups: prompting recoverers with only the decompiled code, with decompiled code and source code snippets obtained by a retriever, with decompiled code and source code snippets generated by ProRec. The first two setups are considered baselines for comparison.

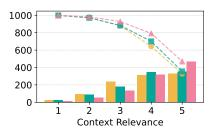
Metrics We evaluate the performance of a tool for the binary function name recovery task at different levels of granularity.

Token-level Metrics. In line with existing work in reverse engineering [29], we tokenize both the predicted function name and the corresponding ground truth, then compute precision, recall, and F1 score at the token level. For each metric, we first calculate the scores for individual function name predictions and then average them across all functions.

Character-level Metrics. We adapt BLEU [48], METEOR [8], ROUGE-L [39] for the function name by tokenizing function names into characters and computing these metrics on character level, similar to [40, 57]. They provide a fine-grained evaluation of the function names and can avoid some limitations of tokenization.

4 Results

In all the following experiments, we report ProRec results based on CodeLlama-34b (4bit quantized). For both the retrieval-augmented baseline (+retrieval) and ProRec (+ProRec), we use their top-5 contexts as augmentation. The versions of the black-box LLM recoverers are gpt-3.5-turbo-1106 for GPT3.5-turbo, claude-3-haiku-20240307 for Claude-3, gemini-1.0-pro for Gemini-Pro, and gpt-4-turbo-2024-04-09 for GPT4 Evaluator.



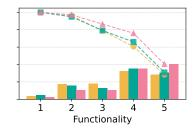




Figure 4: Scores from our proposed GPT4 evaluator for summaries generated basd on GPT3.5-turbo. The x-axes denote context relevance (left) and functionality (right), respectively. Larger scores are better. Bars denote the number of summaries with the corresponding score, and dashed lines denote the number of summaries with *at least* the corresponding score.

4.1 Binary Summarization Results

We show the results for binary summarization in Table 1. Observe that ProRec helps all models generate better summary in terms of CHRF. A retriever, on the other hand, may introduce noise (irrelevant source functions) to a model and even makes the results worse (e.g., for the Gemini-Pro model). Moreover, we can see that ProRec achieves higher scores when evaluated with the GPT4Evaluator on functionality (G4-F) and context relevance (G4-C), indicating the summary of ProRec is more helpful to a human reverse engineer.

We further analyze the results of GPT4Evaluator to illustrate the advantage of ProRec. The results for summaries generated by GPT-3.5 are visualized in Figure 4. It is worth-noting that we define the score 3 as a "neutral" score, meaning that a summary does not contain specific context (for the context relevance question) or contains only correct but low-level operations without high-level abstractions (for functionality question). We can see that for most cases, GPT-3.5 achieves a score with at least 3. That indicates the LLM can largely understand the low-level behaviors of decompiled code. That is because decompiled code is in the C-syntax.

On the other hand, we can see that for the context relevance question, both retrieval-augmented baseline and ProRec introduces more useful context information to the model, and thus the resulting summaries have closer relevance to the ground truth source code. Especially, queries with the code snippets generated by ProRec achieve more scores 4 and 5 than queries enhanced with a retriever's results. That illustrates ProRec indeed generates code snippets with better context relevance than a retriever.

Table 2: Human evaluation of binary summarization results w.r.t. context relevance and functionality.

	Cont. Rel.	Func.
-	4.29	4.22
+retrieval	4.49	4.43
+ProRec	4.76	4.62

For the functionality question, we can observe similar patterns. That indicates better contexts introduced by ProRec help the LLM to understand code functionality. We show a detailed example in Appendix F.

Human Evaluation Table 2 presents the human evaluation results from our user study for 50 randomly sampled summaries of each method (using GPT-3.5-turbo as the recoverer). The human evaluation aligns with the automatic metrics: ProRec consistently outperforms the other approaches in terms of both context relevance and functionality, according to human judgment.

4.2 Binary Function Name Recovery Results

We show results for binary function name recovery in Table 1. We can see that the code snippets generated by ProRec helps all three LLMs predict better names in terms of token-level precision, recall, and F-1 score designed for reverse engineering task [29]. Especially, ProRec outperforms a retriever by a large margin, indicating that ProRec generates more relevant code than a retriever. For character-level metrics, ProRec shows similar improvements, not biasing towards certain metrics. Note that different LLM recoverers can have different performance on the two tasks, e.g., Gemini-Pro is better at binary function name recovery than summarization compared to other two models, yet this does not influence the improvement ProRec brings to both tasks and all recoverers.

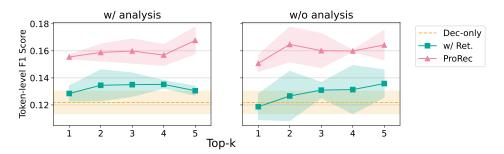


Figure 5: Binary function name recovery results with and without LLM's internal analysis by using top-k additional contexts on 100 examples.

Table 3: Statistics of prober with different base SCFM sizes.

Base SCFM	Trainable Params	Ratio (%)	Eval Loss	N-gram Recall (1-4)	CHRF
CodeLlama-7b	27M	0.393	0.6756	27.22 / 13.69 / 8.21 / 5.14	31.52 (±0.642)
CodeLlama-13b	37M	0.283	0.6387	27.51 / 13.88 / 8.40 / 5.32	$32.01 (\pm 0.886)$
CodeLlama-34b	80M	0.237	0.5786	27.58 / 14.06 / 8.55 / 5.45	$31.54 (\pm 0.163)$

5 Analysis

How does black-box LLM's internal analysis \mathcal{A} help robust recovery? We study the influence of LLM's internal analysis by evaluating retrieval-augmented recovery and ProRec with different number of additional contexts, since we believe this kind of internal analysis is crucial for LLM-based recoverers to perform robust binary recovery with additional contexts, especially when the provided contexts are noisy. We run binary function name recovery for 100 randomly sampled examples, 3 times, for zero-shot recovery (dec-only), retrieval-augmented recovery (recovery), and ProRec. As shown in Figure 5, the internal analysis consistently reduce the variance of function name recovery performance of both retrieval-augmented recovery and ProRec. This is particularly true for retrieval when k gets large. We deem that it may due to a lack of function-level similar source code in the data store. On the other hand, we observe sometimes LLM tend to be too conservative without leveraging the extra contexts with the internal analysis, potentially because of our not specifically optimized prompts which can be fixed by making some adjustments. Moreover, we argue that *misleading is worse than not informative*, and reverse engineers can further interact with LLMs for more aggressive induction after obtaining a conservative response.

Ablation Study on Base Source Code Foundation Model Size ProRec's performance relies on the ability of the base SCFM, where size is a crucial indicator since knowledge is represented by model parameters. Therefore, we study the influence of base SCFM size. We train three probers based on CodeLlama-7b, CodeLlama-13b, and CodeLlama-34b, all in 4bit quantization for fair comparison. We report statistics of these three probers in Table 3. As shown in the table, with growing number of base model size, the prober achieve a lower loss on validation set, which leads to an increase in average n-gram overlap of probed source code fragments and the oracle source function, which we run 3 times on 100 examples for each row. However, n-gram overlap with oracle source function seems not to significantly influence downstream task performance like CHRF for binary summarization. We hypothesize that this is potentially due to the tasks like binary summarization is not very sensitive to subtle symbolic difference, which means we can leverage modest size SCFM for probing instead of large ones, being economic in real practice.

Case Study We examine three specific cases to illustrate the performance and limitation of ProRec in Appendix F.

6 Related Work

Large Multimodal Models Recent advancements in vision-language models have demonstrated their efficacy across a range of practical applications such as image captioning [70], visual question

answering [5, 16, 3], and image-text matching [38]. While the limited availability of datasets that align different modalities was perceived as a major impediment to scalability, recent works leverage the knowledge embedded within pre-trained large language models [2, 6, 37, 15, 41, 80]. Beyond their capacity to interpret diverse information modalities such as images [63] and audio [25], LLMs have increasingly been aligned with graph structures [11, 59] and gained widespread attention. In particular, there have been successful attempts that leverage LLMs for graph data involves the Graph2Text strategy, which transforms graph data into textual representations. This technique has been effectively utilized in several studies [62, 21, 74]. The designs in the prober of ProRec share some similarity with recent LMMs, with a modality-specific encoder, and a SCFM decoder. However, we tackle the binary-source code multi-modality which is largely unexplored compared to popular modalities. Also, the multi-modal prober is used in a larger probe-and-recover framework instead of end-to-end training.

Retrieval-Augmented Generation Retrieval-augmented generation is widely applied in knowledge-intensive scenarios, such as question answering [22, 26, 31], molecule generation [66], and source code generation [79]. By leveraging a non-parametric datastore, retrieval-augmented approaches decompose knowledge and LMs, can complement some long-tail knowledge or keep the knowledge up-to-date without heavy tuning the model which is costly. ProRec, on the other head, tries to exploit knowledge within a parametric SCLM for black-box LLM-based binary recovery. A closely related work is GENREAD [76] that prompts InstructGPT to generate context instead of retrieval for knowledge intensive tasks. ProRec differs from this work in that binary recovery requires cross-modal understanding and informative contexts cannot be obtained by directly prompting LLMs We introduce specially designed cross-modal alignment to allow informative context generation.

Binary Reverse Engineering Advances in machine learning models have been widely used to solve challenging tasks in binary program analysis [49, 50, 61, 71, 58, 51]. However, most work focuses on reasoning binary program, and is not human-oriented. Another stream of work trained smaller end-to-end models for individual human oriented tasks, such as variable name prediction [47, 13, 72, 73], and function name recovery [29]. Nonetheless, these models are not benefiting from pretraining efforts and thus have sub-optimal performance [56]. Preliminary study shows HOBRE remains a challenge for state-of-the-art LLMs [30, 56]. Our efforts attempt to address this challenge, leveraging pretraining knowledge of SCFMs to help HOBRE.

7 Conclusion

In this paper, we introduced a novel probe-and-recover framework, ProRec, designed to bridge the semantic gap between binary code and human-understandable source code. By integrating an aligned binary-source encoder-decoder model with black-box large language models, our approach effectively synthesizes symbol-rich code fragments from binary input, providing valuable context for improving binary analysis tasks. Our extensive evaluations demonstrate that ProRec significantly enhances performance in both binary summarization and binary function name recovery tasks.

Limitations & Future Work We experiment with a simple achitecture and straightforward alignment of the binary-source prober in this paper, which might not be optimal for ProRec. Future work can explore better prober architecture and alignment objectives. Moreover, currently we only focus on intra-procedure analysis, similar to most existing work. In practice, HOBRE needs to deal with full binary with multiple functions. An important direction will be extending ProRec to inter-procedure scenarios, where additional information from the whole program such as call-graph can be leveraged, building program-level binary reverse engineering agents.

8 Acknowledgement

We thank the anonymous reviewers for their valuable comments and suggestions. We thank all the participants in our user study. We are grateful to the Center for AI Safety for providing computational resources. This research was supported in part by DARPA VSPELLS - HR001120S0058, IARPA TrojAI W911NF-19-S-0012, NSF 1901242 and 1910300, ONR N000141712045, N000141410468 and N000141712947. Any opinions, findings, and conclusions in this paper are those of the authors only and do not necessarily reflect the views of our sponsors.

References

- [1] Ali Al-Kaswan, Toufique Ahmed, Maliheh Izadi, Anand Ashok Sawant, Premkumar Devanbu, and Arie van Deursen. Extending source code pre-trained language models to summarise decompiled binarie. In 2023 IEEE International Conference on Software Analysis, Evolution and Reengineering (SANER), pages 260–271. IEEE, 2023.
- [2] Jean-Baptiste Alayrac, Jeff Donahue, Pauline Luc, Antoine Miech, Iain Barr, Yana Hasson, Karel Lenc, Arthur Mensch, Katherine Millican, Malcolm Reynolds, et al. Flamingo: a visual language model for few-shot learning. *Advances in neural information processing systems*, 35: 23716–23736, 2022.
- [3] Peter Anderson, Qi Wu, Damien Teney, Jake Bruce, Mark Johnson, Niko Sünderhauf, Ian Reid, Stephen Gould, and Anton Van Den Hengel. Vision-and-language navigation: Interpreting visually-grounded navigation instructions in real environments. In *Proceedings of the IEEE conference on computer vision and pattern recognition*, pages 3674–3683, 2018.
- [4] Rohan Anil, Andrew M Dai, Orhan Firat, Melvin Johnson, Dmitry Lepikhin, Alexandre Passos, Siamak Shakeri, Emanuel Taropa, Paige Bailey, Zhifeng Chen, et al. Palm 2 technical report. arXiv preprint arXiv:2305.10403, 2023.
- [5] Stanislaw Antol, Aishwarya Agrawal, Jiasen Lu, Margaret Mitchell, Dhruv Batra, C Lawrence Zitnick, and Devi Parikh. Vqa: Visual question answering. In *Proceedings of the IEEE international conference on computer vision*, pages 2425–2433, 2015.
- [6] Anas Awadalla, Irena Gao, Josh Gardner, Jack Hessel, Yusuf Hanafy, Wanrong Zhu, Kalyani Marathe, Yonatan Bitton, Samir Gadre, Shiori Sagawa, et al. Openflamingo: An open-source framework for training large autoregressive vision-language models. arXiv preprint arXiv:2308.01390, 2023.
- [7] Pratyay Banerjee, Kuntal Kumar Pal, Fish Wang, and Chitta Baral. Variable name recovery in decompiled binary code using constrained masked language modeling. *arXiv* preprint *arXiv*:2103.12801, 2021.
- [8] Satanjeev Banerjee and Alon Lavie. Meteor: An automatic metric for mt evaluation with improved correlation with human judgments. In *Proceedings of the acl workshop on intrinsic* and extrinsic evaluation measures for machine translation and/or summarization, pages 65–72, 2005.
- [9] Adam R Bryant. *Understanding how reverse engineers make sense of programs from assembly language representations*. Air Force Institute of Technology, 2012.
- [10] Kevin Burk, Fabio Pagani, Christopher Kruegel, and Giovanni Vigna. Decomperson: How humans decompile and what we can learn from it. In 31st USENIX Security Symposium (USENIX Security 22), pages 2765–2782, 2022.
- [11] Ziwei Chai, Tianjie Zhang, Liang Wu, Kaiqiao Han, Xiaohai Hu, Xuanwen Huang, and Yang Yang. Graphllm: Boosting graph reasoning ability of large language model. *arXiv* preprint arXiv:2310.05845, 2023.
- [12] Mark Chen, Jerry Tworek, Heewoo Jun, Qiming Yuan, Henrique Ponde de Oliveira Pinto, Jared Kaplan, Harri Edwards, Yuri Burda, Nicholas Joseph, Greg Brockman, et al. Evaluating large language models trained on code. *arXiv preprint arXiv:2107.03374*, 2021.
- [13] Qibin Chen, Jeremy Lacomis, Edward J. Schwartz, Claire Le Goues, Graham Neubig, and Bogdan Vasilescu. Augmenting decompiler output with learned variable names and types. In 31st USENIX Security Symposium (USENIX Security 22), pages 4327–4343, Boston, MA, August 2022. USENIX Association. ISBN 978-1-939133-31-1. URL https://www.usenix.org/conference/usenixsecurity22/presentation/chen-qibin.
- [14] Qibin Chen, Jeremy Lacomis, Edward J Schwartz, Claire Le Goues, Graham Neubig, and Bogdan Vasilescu. Augmenting decompiler output with learned variable names and types. In 31st USENIX Security Symposium (USENIX Security 22), pages 4327–4343, 2022.

- [15] Wenliang Dai, Junnan Li, Dongxu Li, Anthony Meng Huat Tiong, Junqi Zhao, Weisheng Wang, Boyang Li, Pascale N Fung, and Steven Hoi. Instructblip: Towards general-purpose vision-language models with instruction tuning. *Advances in Neural Information Processing Systems*, 36, 2024.
- [16] Abhishek Das, Satwik Kottur, Khushi Gupta, Avi Singh, Deshraj Yadav, José MF Moura, Devi Parikh, and Dhruv Batra. Visual dialog. In *Proceedings of the IEEE conference on computer vision and pattern recognition*, pages 326–335, 2017.
- [17] Tim Dettmers, Mike Lewis, Younes Belkada, and Luke Zettlemoyer. Gpt3. int8 (): 8-bit matrix multiplication for transformers at scale. *Advances in Neural Information Processing Systems*, 35:30318–30332, 2022.
- [18] Tim Dettmers, Artidoro Pagnoni, Ari Holtzman, and Luke Zettlemoyer. Qlora: Efficient finetuning of quantized llms. *Advances in Neural Information Processing Systems*, 36, 2024.
- [19] Daniel Fried, Armen Aghajanyan, Jessy Lin, Sida Wang, Eric Wallace, Freda Shi, Ruiqi Zhong, Wen-tau Yih, Luke Zettlemoyer, and Mike Lewis. Incoder: A generative model for code infilling and synthesis. *arXiv preprint arXiv:2204.05999*, 2022.
- [20] Daya Guo, Qihao Zhu, Dejian Yang, Zhenda Xie, Kai Dong, Wentao Zhang, Guanting Chen, Xiao Bi, Y. Wu, Y. K. Li, Fuli Luo, Yingfei Xiong, and Wenfeng Liang. Deepseek-coder: When the large language model meets programming the rise of code intelligence, 2024.
- [21] Jiayan Guo, Lun Du, and Hengyu Liu. Gpt4graph: Can large language models understand graph structured data? an empirical evaluation and benchmarking. arXiv preprint arXiv:2305.15066, 2023.
- [22] Kelvin Guu, Kenton Lee, Zora Tung, Panupong Pasupat, and Mingwei Chang. Retrieval augmented language model pre-training. In *International conference on machine learning*, pages 3929–3938. PMLR, 2020.
- [23] Kaiming He, Haoqi Fan, Yuxin Wu, Saining Xie, and Ross Girshick. Momentum contrast for unsupervised visual representation learning. In *Proceedings of the IEEE/CVF conference on computer vision and pattern recognition*, pages 9729–9738, 2020.
- [24] Ari Holtzman, Jan Buys, Li Du, Maxwell Forbes, and Yejin Choi. The curious case of neural text degeneration. In *International Conference on Learning Representations*, 2019.
- [25] Rongjie Huang, Mingze Li, Dongchao Yang, Jiatong Shi, Xuankai Chang, Zhenhui Ye, Yuning Wu, Zhiqing Hong, Jiawei Huang, Jinglin Liu, et al. Audiogpt: Understanding and generating speech, music, sound, and talking head. In *Proceedings of the AAAI Conference on Artificial Intelligence*, volume 38, pages 23802–23804, 2024.
- [26] Gautier Izacard and Edouard Grave. Leveraging passage retrieval with generative models for open domain question answering. In Paola Merlo, Jorg Tiedemann, and Reut Tsarfaty, editors, *Proceedings of the 16th Conference of the European Chapter of the Association for Computational Linguistics: Main Volume*, pages 874–880, Online, April 2021. Association for Computational Linguistics. doi: 10.18653/v1/2021.eacl-main.74. URL https://aclanthology.org/2021.eacl-main.74.
- [27] Ling Jiang, Junwen An, Huihui Huang, Qiyi Tang, Sen Nie, Shi Wu, and Yuqun Zhang. Binaryai: Binary software composition analysis via intelligent binary source code matching. In *Proceedings of the IEEE/ACM 46th International Conference on Software Engineering*, pages 1–13, 2024.
- [28] Nan Jiang, Chengxiao Wang, Kevin Liu, Xiangzhe Xu, Lin Tan, and Xiangyu Zhang. Nova ⁺: Generative language models for binaries. *arXiv preprint arXiv:2311.13721*, 2023.
- [29] Xin Jin, Kexin Pei, Jun Yeon Won, and Zhiqiang Lin. Symlm: Predicting function names in stripped binaries via context-sensitive execution-aware code embeddings. In *Proceedings of the* 2022 ACM SIGSAC Conference on Computer and Communications Security, pages 1631–1645, 2022.

- [30] Xin Jin, Jonathan Larson, Weiwei Yang, and Zhiqiang Lin. Binary code summarization: Benchmarking chatgpt/gpt-4 and other large language models. arXiv preprint arXiv:2312.09601, 2023.
- [31] Vladimir Karpukhin, Barlas Oguz, Sewon Min, Patrick Lewis, Ledell Wu, Sergey Edunov, Danqi Chen, and Wen-tau Yih. Dense passage retrieval for open-domain question answering. In *Proceedings of the 2020 Conference on Empirical Methods in Natural Language Processing (EMNLP)*, pages 6769–6781, 2020.
- [32] James Kirkpatrick, Razvan Pascanu, Neil Rabinowitz, Joel Veness, Guillaume Desjardins, Andrei A Rusu, Kieran Milan, John Quan, Tiago Ramalho, Agnieszka Grabska-Barwinska, et al. Overcoming catastrophic forgetting in neural networks. *Proceedings of the national academy of sciences*, 114(13):3521–3526, 2017.
- [33] Denis Kocetkov, Raymond Li, Loubna Ben Allal, Jia Li, Chenghao Mou, Carlos Muñoz Ferrandis, Yacine Jernite, Margaret Mitchell, Sean Hughes, Thomas Wolf, et al. The stack: 3 th of permissively licensed source code. *arXiv preprint arXiv:2211.15533*, 2022.
- [34] Jeremy Lacomis, Pengcheng Yin, Edward Schwartz, Miltiadis Allamanis, Claire Le Goues, Graham Neubig, and Bogdan Vasilescu. Dire: A neural approach to decompiled identifier naming. In 2019 34th IEEE/ACM International Conference on Automated Software Engineering (ASE), pages 628–639. IEEE, 2019.
- [35] Yoav Levine, Itay Dalmedigos, Ori Ram, Yoel Zeldes, Daniel Jannai, Dor Muhlgay, Yoni Osin, Opher Lieber, Barak Lenz, Shai Shalev-Shwartz, et al. Standing on the shoulders of giant frozen language models. *arXiv preprint arXiv:2204.10019*, 2022.
- [36] Patrick Lewis, Ethan Perez, Aleksandra Piktus, Fabio Petroni, Vladimir Karpukhin, Naman Goyal, Heinrich Küttler, Mike Lewis, Wen-tau Yih, Tim Rocktäschel, et al. Retrieval-augmented generation for knowledge-intensive nlp tasks. *Advances in Neural Information Processing* Systems, 33:9459–9474, 2020.
- [37] Junnan Li, Dongxu Li, Silvio Savarese, and Steven Hoi. Blip-2: Bootstrapping language-image pre-training with frozen image encoders and large language models. In *International conference on machine learning*, pages 19730–19742. PMLR, 2023.
- [38] Kunpeng Li, Yulun Zhang, Kai Li, Yuanyuan Li, and Yun Fu. Visual semantic reasoning for image-text matching. In *Proceedings of the IEEE/CVF international conference on computer vision*, pages 4654–4662, 2019.
- [39] Chin-Yew Lin. Rouge: A package for automatic evaluation of summaries. In *Text summarization branches out*, pages 74–81, 2004.
- [40] Xi Victoria Lin, Chenglong Wang, Luke Zettlemoyer, and Michael D Ernst. Nl2bash: A corpus and semantic parser for natural language interface to the linux operating system. In *Proceedings of the Eleventh International Conference on Language Resources and Evaluation (LREC 2018)*, 2018.
- [41] Haotian Liu, Chunyuan Li, Yuheng Li, and Yong Jae Lee. Improved baselines with visual instruction tuning. *arXiv preprint arXiv:2310.03744*, 2023.
- [42] Haotian Liu, Chunyuan Li, Qingyang Wu, and Yong Jae Lee. Visual instruction tuning. *Advances in neural information processing systems*, 36, 2024.
- [43] Anton Lozhkov, Raymond Li, Loubna Ben Allal, Federico Cassano, Joel Lamy-Poirier, Nouamane Tazi, Ao Tang, Dmytro Pykhtar, Jiawei Liu, Yuxiang Wei, Tianyang Liu, Max Tian, Denis Kocetkov, Arthur Zucker, Younes Belkada, Zijian Wang, Qian Liu, Dmitry Abulkhanov, Indraneil Paul, Zhuang Li, Wen-Ding Li, Megan Risdal, Jia Li, Jian Zhu, Terry Yue Zhuo, Evgenii Zheltonozhskii, Nii Osae Osae Dade, Wenhao Yu, Lucas Krauß, Naman Jain, Yixuan Su, Xuanli He, Manan Dey, Edoardo Abati, Yekun Chai, Niklas Muennighoff, Xiangru Tang, Muhtasham Oblokulov, Christopher Akiki, Marc Marone, Chenghao Mou, Mayank Mishra, Alex Gu, Binyuan Hui, Tri Dao, Armel Zebaze, Olivier Dehaene, Nicolas Patry, Canwen Xu, Julian McAuley, Han Hu, Torsten Scholak, Sebastien Paquet, Jennifer Robinson, Carolyn Jane

- Anderson, Nicolas Chapados, Mostofa Patwary, Nima Tajbakhsh, Yacine Jernite, Carlos Muñoz Ferrandis, Lingming Zhang, Sean Hughes, Thomas Wolf, Arjun Guha, Leandro von Werra, and Harm de Vries. Starcoder 2 and the stack v2: The next generation, 2024.
- [44] Ziyang Luo, Can Xu, Pu Zhao, Qingfeng Sun, Xiubo Geng, Wenxiang Hu, Chongyang Tao, Jing Ma, Qingwei Lin, and Daxin Jiang. Wizardcoder: Empowering code large language models with evol-instruct. arXiv preprint arXiv:2306.08568, 2023.
- [45] Seungwhan Moon, Andrea Madotto, Zhaojiang Lin, Tushar Nagarajan, Matt Smith, Shashank Jain, Chun-Fu Yeh, Prakash Murugesan, Peyman Heidari, Yue Liu, et al. Anymal: An efficient and scalable any-modality augmented language model. *arXiv preprint arXiv:2309.16058*, 2023.
- [46] OpenAI. Gpt-4 technical report, 2024.
- [47] Kuntal Kumar Pal, Ati Priya Bajaj, Pratyay Banerjee, Audrey Dutcher, Mutsumi Nakamura, Zion Leonahenahe Basque, Himanshu Gupta, Saurabh Arjun Sawant, Ujjwala Anantheswaran, Yan Shoshitaishvili, et al. "len or index or count, anything but v1": Predicting variable names in decompilation output with transfer learning. In 2024 IEEE Symposium on Security and Privacy (SP), pages 152–152. IEEE Computer Society, 2024.
- [48] Kishore Papineni, Salim Roukos, Todd Ward, and Wei-Jing Zhu. Bleu: a method for automatic evaluation of machine translation. In *Proceedings of the 40th annual meeting of the Association for Computational Linguistics*, pages 311–318, 2002.
- [49] Kexin Pei, Zhou Xuan, Junfeng Yang, Suman Jana, and Baishakhi Ray. Trex: Learning execution semantics from micro-traces for binary similarity. arXiv preprint arXiv:2012.08680, 2020.
- [50] Kexin Pei, Jonas Guan, Matthew Broughton, Zhongtian Chen, Songchen Yao, David Williams-King, Vikas Ummadisetty, Junfeng Yang, Baishakhi Ray, and Suman Jana. Stateformer: Fine-grained type recovery from binaries using generative state modeling. In *Proceedings of the 29th ACM Joint Meeting on European Software Engineering Conference and Symposium on the Foundations of Software Engineering*, pages 690–702, 2021.
- [51] Kexin Pei, Jonas Guan, David Williams-King, Junfeng Yang, and Suman Jana. Xda: Accurate, robust disassembly with transfer learning. In NDSS. The Internet Society, 2021.
- [52] Fabio Petroni, Tim Rocktäschel, Sebastian Riedel, Patrick Lewis, Anton Bakhtin, Yuxiang Wu, and Alexander Miller. Language models as knowledge bases? In *Proceedings of the 2019 Conference on Empirical Methods in Natural Language Processing and the 9th International Joint Conference on Natural Language Processing (EMNLP-IJCNLP)*, pages 2463–2473, 2019.
- [53] Maja Popović. chrf: character n-gram f-score for automatic mt evaluation. In *Proceedings of the tenth workshop on statistical machine translation*, pages 392–395, 2015.
- [54] Alec Radford, Jong Wook Kim, Chris Hallacy, Aditya Ramesh, Gabriel Goh, Sandhini Agarwal, Girish Sastry, Amanda Askell, Pamela Mishkin, Jack Clark, et al. Learning transferable visual models from natural language supervision. In *International conference on machine learning*, pages 8748–8763. PMLR, 2021.
- [55] Baptiste Rozière, Jonas Gehring, Fabian Gloeckle, Sten Sootla, Itai Gat, Xiaoqing Ellen Tan, Yossi Adi, Jingyu Liu, Romain Sauvestre, Tal Remez, Jérémy Rapin, Artyom Kozhevnikov, Ivan Evtimov, Joanna Bitton, Manish Bhatt, Cristian Canton Ferrer, Aaron Grattafiori, Wenhan Xiong, Alexandre Défossez, Jade Copet, Faisal Azhar, Hugo Touvron, Louis Martin, Nicolas Usunier, Thomas Scialom, and Gabriel Synnaeve. Code llama: Open foundation models for code, 2024.
- [56] Xiuwei Shang, Shaoyin Cheng, Guoqiang Chen, Yanming Zhang, Li Hu, Xiao Yu, Gangyang Li, Weiming Zhang, and Nenghai Yu. How far have we gone in stripped binary code understanding using large language models. *arXiv preprint arXiv:2404.09836*, 2024.
- [57] Freda Shi, Daniel Fried, Marjan Ghazvininejad, Luke Zettlemoyer, and Sida I Wang. Natural language to code translation with execution. In *Proceedings of the 2022 Conference on Empirical Methods in Natural Language Processing*, pages 3533–3546, 2022.

- [58] Zian Su, Xiangzhe Xu, Ziyang Huang, Zhuo Zhang, Yapeng Ye, Jianjun Huang, and Xiangyu Zhang. Codeart: Better code models by attention regularization when symbols are lacking. *Proceedings of the ACM on Software Engineering*, 1(FSE):562–585, 2024.
- [59] Jiabin Tang, Yuhao Yang, Wei Wei, Lei Shi, Lixin Su, Suqi Cheng, Dawei Yin, and Chao Huang. Graphgpt: Graph instruction tuning for large language models. arXiv preprint arXiv:2310.13023, 2023.
- [60] Hugo Touvron, Louis Martin, Kevin Stone, Peter Albert, Amjad Almahairi, Yasmine Babaei, Nikolay Bashlykov, Soumya Batra, Prajjwal Bhargava, Shruti Bhosale, et al. Llama 2: Open foundation and fine-tuned chat models. *arXiv preprint arXiv:2307.09288*, 2023.
- [61] Hao Wang, Wenjie Qu, Gilad Katz, Wenyu Zhu, Zeyu Gao, Han Qiu, Jianwei Zhuge, and Chao Zhang. jtrans: Jump-aware transformer for binary code similarity. arXiv preprint arXiv:2205.12713, 2022.
- [62] Heng Wang, Shangbin Feng, Tianxing He, Zhaoxuan Tan, Xiaochuang Han, and Yulia Tsvetkov. Can language models solve graph problems in natural language? *Advances in Neural Information Processing Systems*, 36, 2024.
- [63] Wenhai Wang, Zhe Chen, Xiaokang Chen, Jiannan Wu, Xizhou Zhu, Gang Zeng, Ping Luo, Tong Lu, Jie Zhou, Yu Qiao, et al. Visionllm: Large language model is also an open-ended decoder for vision-centric tasks. *Advances in Neural Information Processing Systems*, 36, 2024.
- [64] Yue Wang, Weishi Wang, Shafiq Joty, and Steven CH Hoi. Codet5: Identifier-aware unified pre-trained encoder-decoder models for code understanding and generation. arXiv preprint arXiv:2109.00859, 2021.
- [65] Yue Wang, Hung Le, Akhilesh Deepak Gotmare, Nghi DQ Bui, Junnan Li, and Steven CH Hoi. Codet5+: Open code large language models for code understanding and generation. *arXiv* preprint arXiv:2305.07922, 2023.
- [66] Zichao Wang, Weili Nie, Zhuoran Qiao, Chaowei Xiao, Richard Baraniuk, and Anima Anand-kumar. Retrieval-based controllable molecule generation. In *The Eleventh International Conference on Learning Representations*, 2022.
- [67] Jiayi Wei, Greg Durrett, and Isil Dillig. Coeditor: Leveraging contextual changes for multi-round code auto-editing. *arXiv preprint arXiv:2305.18584*, 2023.
- [68] Shi Weijia, Min Sewon, Yasunaga Michihiro, Seo Minjoon, James Rich, Lewis Mike, et al. Replug: Retrieval-augmented black-box language models. *ArXiv*: 2301.12652, 2023.
- [69] Jiaqi Xiong, Guoqiang Chen, Kejiang Chen, Han Gao, Shaoyin Cheng, and Weiming Zhang. Hext5: Unified pre-training for stripped binary code information inference. In 2023 38th IEEE/ACM International Conference on Automated Software Engineering (ASE), pages 774–786. IEEE, 2023.
- [70] Kelvin Xu, Jimmy Ba, Ryan Kiros, Kyunghyun Cho, Aaron Courville, Ruslan Salakhudinov, Rich Zemel, and Yoshua Bengio. Show, attend and tell: Neural image caption generation with visual attention. In *International conference on machine learning*, pages 2048–2057. PMLR, 2015.
- [71] Xiangzhe Xu, Shiwei Feng, Yapeng Ye, Guangyu Shen, Zian Su, Siyuan Cheng, Guanhong Tao, Qingkai Shi, Zhuo Zhang, and Xiangyu Zhang. Improving binary code similarity transformer models by semantics-driven instruction deemphasis. In *Proceedings of the 32nd ACM SIGSOFT International Symposium on Software Testing and Analysis*, ISSTA 2023, page 1106–1118, New York, NY, USA, 2023. Association for Computing Machinery. ISBN 9798400702211. doi: 10.1145/3597926.3598121. URL https://doi.org/10.1145/3597926.3598121.
- [72] Xiangzhe Xu, Zhuo Zhang, Shiwei Feng, Yapeng Ye, Zian Su, Nan Jiang, Siyuan Cheng, Lin Tan, and Xiangyu Zhang. Lmpa: Improving decompilation by synergy of large language model and program analysis. *arXiv preprint arXiv:2306.02546v1*, 2023.

- [73] Xiangzhe Xu, Zhuo Zhang, Zian Su, Ziyang Huang, Shiwei Feng, Yapeng Ye, Nan Jiang, Danning Xie, Siyuan Cheng, Lin Tan, et al. Leveraging generative models to recover variable names from stripped binary. *arXiv* preprint arXiv:2306.02546v3, 2023.
- [74] Ruosong Ye, Caiqi Zhang, Runhui Wang, Shuyuan Xu, and Yongfeng Zhang. Natural language is all a graph needs. *arXiv preprint arXiv:2308.07134*, 2023.
- [75] Tong Ye, Lingfei Wu, Tengfei Ma, Xuhong Zhang, Yangkai Du, Peiyu Liu, Shouling Ji, and Wenhai Wang. Cp-bcs: Binary code summarization guided by control flow graph and pseudo code. In *Proceedings of the 2023 Conference on Empirical Methods in Natural Language Processing*, pages 14740–14752, 2023.
- [76] Wenhao Yu, Dan Iter, Shuohang Wang, Yichong Xu, Mingxuan Ju, Soumya Sanyal, Chenguang Zhu, Michael Zeng, and Meng Jiang. Generate rather than retrieve: Large language models are strong context generators. In *The Eleventh International Conference on Learning Representations*, 2022.
- [77] Yuexiang Zhai, Shengbang Tong, Xiao Li, Mu Cai, Qing Qu, Yong Jae Lee, and Yi Ma. Investigating the catastrophic forgetting in multimodal large language models. *arXiv* preprint *arXiv*:2309.10313, 2023.
- [78] Lianmin Zheng, Wei-Lin Chiang, Ying Sheng, Siyuan Zhuang, Zhanghao Wu, Yonghao Zhuang, Zi Lin, Zhuohan Li, Dacheng Li, Eric Xing, et al. Judging llm-as-a-judge with mt-bench and chatbot arena. *Advances in Neural Information Processing Systems*, 36, 2024.
- [79] Shuyan Zhou, Uri Alon, Frank F Xu, Zhengbao Jiang, and Graham Neubig. Docprompting: Generating code by retrieving the docs. In *The Eleventh International Conference on Learning Representations*, 2022.
- [80] Deyao Zhu, Jun Chen, Xiaoqian Shen, Xiang Li, and Mohamed Elhoseiny. Minigpt-4: Enhancing vision-language understanding with advanced large language models. *arXiv* preprint *arXiv*:2304.10592, 2023.

A Details for Training Assembly-Source Code Dual-Encoder

We discuss details of the contrastive training of the assembly-source code dual-encoder in this section. Given a mini-batch $\mathcal{B} = \{(x_i^a, x_i^s)\}_{i=1}^N$ with batch size N, where x_i^a represents the i-th tuple of assembly code and its dependency graph, x_i^s represents the corresponding i-th source code, we train the dual-encoder, $g(\cdot)$ for binary encoder, and $h(\cdot)$ for source encoder, with the following objective

$$\mathcal{L}_{\text{dual-enc}} = \frac{1}{2} (\mathcal{L}_{\text{a2s}} + \mathcal{L}_{\text{s2a}}) \tag{4}$$

where

$$\mathcal{L}_{a2s} = \sum_{i=1}^{N} -\log \frac{\exp(\sin(g(x_i^a), h(x_i^s)))}{\sum_{j=1}^{N} \exp(\sin(g(x_i^a), h(x_j^s)))}$$
(5)

and

$$\mathcal{L}_{s2a} = \sum_{i=1}^{N} -\log \frac{\exp(\sin(g(x_i^a), h(x_i^s)))}{\sum_{j=1}^{N} \exp(\sin(g(x_j^a), h(x_i^s)))}$$
(6)

Here, we use cosine similarity for $sim(\cdot, \cdot)$. In order to have more negative samples, we use momentum encoders [23] for both modality with a queue size 4096 and momentum 0.999. We train the model with learning rate 5e-5, a batch size of 16, 1k warmup steps, and 17k total steps.

The aligned dual-encoder as a cross-modal dense retriever achieves 84% recall@1 on the validation set with pool size 10k, which demonstrates that it has reasonable retrieval performance.

B Details in Experiment Setup

B.1 Dataset Quality Assurance and Preprocessing

We ensure data quality by (1) selecting projects with no less than 20 stars, (2) including only executable binary programs that can be fully stripped, and (3) deduplicating our dataset by checking the source code string.

Initially, we obtained 18k projects from Github. We tried to compile all of them in x86-64 with O0, and discarded not compilable ones. It generates 106k executable binaries. We then match binary functions with source code functions by their function names, and deduplicate data samples by their source code strings (e.g., some utility functions may be used in multiple programs). Our final dataset containing 270k pairs of binary and source code functions.

B.2 Evaluation Aspects and Rationale for Human Study and GPT4Evaluator

We provide GPT4 with the decompiled code, the corresponding source code, and the reference summary to evaluate. For each question, we adapt the Likert scale ⁷ and instruct GPT4 to output a score from 1 (worst) to 5 (best). The users in our human study are provided with similar information as questionnaires to perform human judgment of summaries.

We derive our evaluator prompts from a thorough survey on reverse engineer [9]. The survey summarizes 8 sub-goals of human reverse engineers. We list them in Table 4 and categorize the goals into four scopes. We highlight ones that binary summarization can help.

Specifically, for goal (7), a reverse engineer aims to reason about the high-level abstraction of the program, e.g., what the program does, and how the program works [9]. We use the prompt in Figure 6 to evaluate how helpful a summary is to obtain the high-level picture of a program.

⁷https://en.wikipedia.org/wiki/Likert_scale

Table 4: Goals in reverse engineering. We construct the table from a thorough study for human reverse engineers [9](Table 12).

Scope	Goal
Related to specific analyses	(1) Understand the purpose of analysis(2) Finish the analysis quickly
Easy to access	(3) Discover general properties of the program (e.g., size of the program)
Addressed by the decompiler	(4) Understand how the program uses the system interface(5) Understand, abstract, and label instruction-level information(6) Understand how the program uses data
Can be enhanced by summarization	(7) Construct a complete "picture" of the program(8) Understand, abstract, and label the program's functions

A. Does the summary reflect relevant context (domain)? Answer the question in range 5(best) to 1(worst). Domain/context describes the purpose of a function. It is more of the general high-level domain (e.g., network, memory, CPS, physics, GUI, etc) rather than specific functionalities (e.g., sort, string comparison, memory allocation).

- For 5, the summary and the reference should describe the same domain/context.
- For 4, the domain of the summary and the reference should be similar and relevant, although may not be exactly the same. The summary domain may be a superset or subset of the reference. The summary domain may be closely related to the reference domain. The summary and reference may be two different perspectives of a same specific domain.
- For 3, the summary does not explicitly mention a specific context. It only contains low level
 operations. From the summary, one cannot deduce the high-level purpose of the decompiled
 function.
- For 2, the summary is slightly misleading. The summary domain is different and not relevant to the reference domain. However, it is implied by the choice of words in the summary, and is not explicitly mentioned.
- For 1, the summary is completely misleading. The summary domain is irrelevant to the reference domain, and it is explicitly mentioned in the summary.

Your output should first briefly comment the summary from the aforementioned perspectives. Do not allow the length of the responses to influence your evaluation. Be as objective as possible.

Figure 6: Prompts for GPT4-Evaluator for asking context relevance.

For goal (8), a reverse engineer reasons specific behavior individual functions to form the mental models [9] of the program logic. We use the prompt in Figure 7 to illustrate how accurate a summary is to describe the functionality of a program.

For other goals in Table 4, goals (1–2) are associated with specific analyses, instead of programs. Goal (3) aims to capture the general properties of a program (e.g., the size of a program, the sections in a binary executable file). These properties are easily accessible. The following three goals (4–6) are achieved by a decompiler. The decompiler recovers call to the system APIs (goal 4), reasons instructions and lifts them to a C-like syntax (goal 5), and recovers data dependences by introducing variables (goal 6). Therefore, the focus of binary summarization is on the last two goals, requiring understanding and reasoning of program semantics.

B.3 Importance and Use Scenarios of Function Name Recovery

Function name recovery is important to the reverse engineering task because a human typically starts the reverse engineering task by achieving a rough understanding about all functions, as suggested by studies on human reverse engineers [9, 10]. For example, a malware sample to analyze may contain hundreds of binary functions. A reverse engineer will need to first locate functions with suspicious

B. Does the summary reflect relevant functionality? Answer the question in range 5(best) to 1(worst). Functionality means the specific high-level behaviors performed in a function (e.g., sort, string comparison, decoding package, printing error messages).

- For 5, the functionality in the summary should be almost exactly the same to the reference.
- For 4, the functionalities in the summary are similar to the reference. It may be vague in details, but the overall functionality and purpose is correct.
- For 3, the summary does not specify functionality. It only repeats some low-level operations without high level abstractions.
- For 2, the summary specify relevant but inaccurate functionality. The functionality specified in the summary may be relevant to the reference summary, but they have significant differences.
- For 1, the summary contains irrelevant functionality. It is contains a totally different behavior
 with the reference.

Your output should first briefly comment the summary from the aforementioned perspectives. Do not allow the length of the responses to influence your evaluation. Be as objective as possible.

Figure 7: Prompts for GPT4-Evaluator for asking functionality.

behaviors (e.g., executing commands received from a remote server) before analyzing the function in detail. The workload would be huge even if all functions have natural language summaries. On the other hand, if all the decompiled functions have names as in the source code, a human developer can efficiently go through the list of function names and identify functions requiring further inspection.

B.4 Formal Definition of Precision, Recall, and F1 Used by the SymLM Metrics

Formally, the token-level precision (P), recall (R), and F1 are defined as follows:

$$P(i) = \frac{\left|T_g^{(i)} \cap T_p^{(i)}\right|}{\left|T_p^{(i)}\right|} \quad R(i) = \frac{\left|T_g^{(i)} \cap T_p^{(i)}\right|}{\left|T_g^{(i)}\right|} \quad F1(i) = \frac{2 \times P(i) \times R(i)}{P(i) + R(i)},$$

where $T_g^{(i)}$ is the token set of the ground truth name for the i-th test case, and $T_p^{(i)}$ the token set of the i-th predicted name.

The precision, recall, and F1 scores for the entire test set are the average scores of individual scores across all test cases. Formally,

$$P = \frac{1}{N} \sum_{i=1}^{N} P(i) \quad R = \frac{1}{N} \sum_{i=1}^{N} R(i) \quad F1 = \frac{1}{N} \sum_{i=1}^{N} F1(i),$$

where N is the number of test cases.

C More Experiment Results and Analysis

C.1 Comparison with Supervised Binary Summarization Methods

Different from existing work CP-BCS [75] that supervisedly train a model for binary function summarization, ProRec does not require any superivsed training data for summarization and directly rely on LLM's summarization ability. More importantly, CP-BCS's summarization target is the docstring/comment of a function parsed from source code, which is not identical as the summarization targets in our experiments which are LLM summarizations from source code. For a fair comparison, we prepend the comments summarized by CP-BCS to the decompiled code as additional context for LLMs (gpt3.5-turbo-1106) to revise it into their own summarization styles, so that the final candidate summaries can be properly compared with reference source code summaries. Here, "+CP-BCS comment" means we augment the decompiled code with the comment for LLM to summarize. If we only evaluate the comments generated by CP-BCS, the CHRF drops to 5.44.

System: You are an experienced C/C++ software developer.

User: You are provided with the following function:

{}

First generate a brief step-by-step description of its functionality in the format:

Description: ...

Then generate a high-level summary of its functionality in the format:

Summary: The function ...

After that, generate a brief description of its general purpose in the format:

Purpose: The purpose of the function is to ...

Figure 8: Prompts for source code summarization.

We can see in Table 5 that CP-BCS comments have negative impacts on binary summarization results (based on gpt3.5-turbo-1106) on our test set, potentially due to the distribution difference between training and test data. In fact, we cannot easily adapt CP-BCS to this distribution since the training requires comments within the source code which do not exist in many functions in our training data. It is possible

Table 5: CP-BCS generated comment-augmented binary summarization results.

	CHRF	G4-C	G4-F
decompiled-only	30.4	3.6	3.8
+CP-BCS comment	29.0	3.0	2.8

to distill summarization from LLMs, but the cost is high given the large amount of data. On the contrary, for ProRec data is less of a problem since all the compilable projects can be used to produce binary-source pairs that can be used for alignment.

C.2 Comparison with Black-box LLM as Prober

Leveraging black-box LLMs as probers is challenging because they are not heavily pre-trained on binary code and have limited understanding of it. ProRec addresses this through alignment training.

To demonstrate this empirically, we conduct experiments on binary function name recovery. We first prompt a black-box LLM (gpt3.5-turbo-1106) to translate decompiled functions into readable ones, sampling multiple results as diverse probed contexts. Using the same prompt as ProRec and the same LLM, we perform function name recovery with additional context. We call this method "self-probing".

Table 6 shows the performance of self-probing (based on gpt3.5-turbo-1106) compared to other methods on 100 randomly sampled test data. We can see that self-probing performs slightly better than direct-properties but is not comparable to rational suggests.

Table 6: Binary function name recovery results with self-probing on 100 examples.

	$P_{SymLM} \\$	$R_{SymLM} \\$	$F_{SymLM} \\$
decompiled-only	16.47	19.40	16.79
+retrieval	17.75	22.05	18.72
+ProRec	20.38	26.72	21.84
+self-probing	16.02	20.52	17.01

prompting but is not comparable to retrieval-augmented recovery or ProRec.

D Prompts Used

We show our prompts to generate source code summarization in Figure 8, the prompts to generate decompiled code summarization in Figure 10, and the prompts to recovery function names in Figure 10. Note that the prompts for GPT4Evaluator are discussed in the previous section, shown in Figure 6 and Figure 7.

E User Study for Binary Summarization

The user study involved 12 participants. The participants are PhDs / PhD students that either have some background in reverse engineering or are experienced in C/C++/Rust programming. We ensured each summary is scored by at least 3 users, and use the median scores as the results. The questions in

System: You are an experienced binary reverse engineer to understand decompiled C code that lacks symbol information.

User (Default):

You are provided with the following decompiled function that is hardly human readable:

{

First generate a brief step-by-step description of its functionality in the format:

Description: ...

Then try to generate a summary of it that can help human understand / inspect its original high-level source code functionality in the format:

Summary: The function ...

After that, inspect and generate a brief description of its general purpose in the format:

Purpose: The purpose of the function seems to ...

User (Augmented):

You are provided with the following decompiled function that is not human readable:

{}

First generate a brief step-by-step description of the functionality of the decompiled code in the format: **Description**: ...

Then try to generate a summary of it that can help human understand / inspect its original high-level source code functionality in the format:

Summary: The function ...

After that, consider the following source functions (if any) that are potentially relevant to this decompiled function.

{source functions}

Analyze whether they are relevant to the decompiled function in the format:

Analysis: ...

Finally, based on the analysis, try to inspect and generate the general purpose of the decompiled function in the format:

Purpose: The purpose of the function seems to ...

Figure 9: Prompts for decompiled code summarization. User (Default) denotes directly prompting, while User (Augmented) denotes prompting with relevant source code snippets obtained by a tool.

System: You are an experienced binary reverse engineer to understand decompiled C code that lacks symbol information.

Úser (Default):

You have decompiled a function from an executable, which currently has a generic name like sub_xxx. The decompiled function code is as follows:

{}

Generate a more human-understandable function name for the decompiled code to replace the original sub_xxx in the format:

Function Name: function_name_goes_here

User (Augmented):

You have decompiled a function from an executable, which currently has a generic name like sub_xxx. The decompiled function code is as follows:

{}

Consider the following source functions (if any) that are potentially relevant to this decompiled function. {source functions}

Analyze whether these source functions are relevant to the decompiled function in the format:

Analysis: ...

Then, based on the analysis, generate a more human-understandable function name for the decompiled code to replace the original sub_xxx in the format:

Function Name: function_name_goes_here

Figure 10: Prompts for function name recovery. User (Default) denotes directly prompting, while User (Augmented) denotes prompting with relevant source code snippets obtained by a tool.

our user study were sampled from summaries generated by all three techniques (i.e., ProRec, the retrieval-augmented baseline, and direct prompting baseline).

The study leverages the same prompts used in the GPT4Evaluator (details in Appendix B.2) as the questionnaires, asking users to evaluate a piece of summary in terms of context relevance and functionality. As we already show the results of human judgment of different approaches in the main text, here we only show the results of Spearman correlation between human judgment and automatic metrics in Table 7. We can see that both CHRF and GPT4Evaluator are consistent with human preference, with GPT4Evaluator the most consistent metric with regard to human scores. Therefore, we use CHRF and GPT4Evaluator to evaluate the quality of binary summarizations.

Table 7: Spearman correlation between human preference and auto-metrics. Columns 2–3 and 4–5 are for the context relevance questions and functionality questions, respectively. For each question, we report both the correlation and the p-value. A higher correlation value and a smaller p-value indicate a statistically stronger correlation. **Bold** and <u>underlined</u> text indicate the best and second-best values, respectively, in each column.

Metric	Context Re	levance	Functionality		
1120110	Correlation	p-value	Correlation	p-value	
METEOR	0.51	5.4e-5	0.39	2.5e-3	
BLEU	0.28	0.05	0.21	0.11	
ROUGE-L	0.49	1.1e-4	0.40	1.9e-3	
CHRF	0.56	4.7e-6	0.48	1.5e-4	
GPT4Eval.	0.58	2.7e-6	0.58	2.6e-6	

F Case Study

In Figure 11, we show a function that initializes a key for encryption. Without any context information, GPT-3.5 summarizes the function with generic descriptions (e.g., "maniplate and transform the input data"). On the other hand, ProRec generates code snippets (only one of them is shown here) related to encryption keys. Provided with these code snippets, GPT-3.5 correctly summarizes the function as "perform cryptography operations", and mentions several operations related to "key". Although the summarization does not perfectly reflect the "initialization" purpose of this function, the description is clearer and more relevant to the context (i.e., key operations). We can see that retrieval results helps LLM generate a more context-relevant yet not functionally correct summary. That is because the datastore contains code snippets that are very similar to the query function (e.g., the function sp_256_ecc_recode in Figure 11-(d) is a crypto-related function that performs bit-wise operations). However, the retrieved function does not explicitly mention anything like "key", which prevents the LLM recoverer to further guess the purpose of the function.

Figure 12 shows a more extreme case when RAG is less helpful than ProRec with no relevant function similar to the query function in the datastore. The query function pops an element from a queue. The retriever retrieves two snippets of code that have similar syntactic features (e.g., null pointer checks at the beginning; pointer accesses in the loop condition). By contrast, ProRec recognizes local semantic information such as getting an element from a queue, and atomic memory operations. Therefore, the probed code snippets are more relevant to program contexts even if the entire query function is not in the datastore.

We study a failure case of ProRec for the function name recovery task. The example is shown in Figure 13. The function reads data from a temperature sensor and convert the temperature from raw sensor data to human-readable temperature unit. We show two code snippets generated by ProRec. We can see that ProRec successfully recognizes the function is relevant to read and parse data from a sensor. However, it does not accurately associate it with the temperature sensor. Therefore, although the generated summary is of better quality, the recovered function name is still different from the source code.

```
__int64 __fastcall sub_4022B2(__int64 a1, _QWORD *a2){
    j = 0;
    for (i = 15; i >= 0; --i){
        *((_BYTE *)v4 + i) = *(_BYTE *)(i + a1);
        j ^= *(unsigned __int8 *)(i + a1);
}
                                                                                                                                         void BTSaferpInit(const unsigned char*key, symmetric_key *skey){
                                                                                                                                              static const unsigned char mod_table[] = {/* ... */};
                                                                                                                                             y = 0;
for (x = 15; x \ge 0; x--) {
                                                                                                                                                 t[x] = key[x];
y ^= key[x];
    fyresult = v4[0]; v3 = v4[1];
    *a2 = v4[0]; a2[1] = v3;
    for (i = 1; i <= 16; ++i){
        for (j = 16; j >= 0; --j)
        *((_BYTE *)v4 + j) =
            (8 * *(v4 + j))(*(v4 + j) >> 5);
    result = (unsigned int)i;
    v8 = i*
                                                                                                                                             }
t[16] = y; memcpy(skey->saferp.K[0], t, 16);
for (x = 1; x < 17; x++) {
  for (y = 16; y >= 0; y--) {
    /* R0L */
    t[y] = ((t[y]<<3)|(t[y]>>5)) & 255;
                                                                                                                                           result = \(\text{UnDaggn.}\)
v8 = i;
for (j = 0; j <= 15; ++j){
    result = (_int64)&a2[2 * i] + j;
    *result = *(v4 + byte_405120[16 * i - 16 + j];
    +byte_405120[16 * i - 16 + j];
}}}
```

(a) Decompiled Code

(b) Source Code

```
static void aes_key_expansion
  (unsigned char *key, unsigned char *w){
                                                                                                    void sp_256_ecc_recode (...){
                                                                                                      // ...
for (i=0; i<43; i++) {
  int i, j;
unsigned char temp[4];
                                                                                                       y = (int8_t)n;

if (o + 6 < 29) {

y &= 0x3f;

n >>= 6;
   for (i = 0; i < 16; i++)
w[i] = key[i];</pre>
   for (i = 16; i < 176; i++) {
  for (j = 0; j < 4; j++)
    temp[j] = w[i - 1 + j];</pre>
                                                                                                           0 += 6:
```

(c) Probed Code

(d) Retrieved Code

Summary w/ only decompiled code: The purpose of the function seems to be to manipulate and transform the input data located at memory address `a1` and store the result in the memory locations pointed to by `a2`....

Summary w/ retrieved code: The purpose of the function seems to involve processing input elements iteratively, performing bitwise , and memory manipulations to produce a new output array. It likely implements specific algorithms for data transformation and

Summary w/ probed code: The purpose of the function seems to be to perform cryptographic operations. It likely involves key expansion, substitution, permutation, and other cryptographic operations to transform the input data into an encrypted or decrypted form. ...

(e) Generated Summaries

Figure 11: ProRec helps to generate a summary that is more relevant to the source code context.

```
__int64 __fastcall sub_401696(volatile signed
                                                                 int lf_queue_pop(lf_queue queue, void *unit){
                                                                    // ...
if (!queue || !unit) return -2;
/* read the top element */
                        __int32 *a1, void *a2){
  // ...
if (!a1 || !a2) return -2;
  do{
                                                                    do{
                                                                      p_head = head->p_head;
u_head = UNIT_HEAD(queue, p_head);
                                                                    } while (!__sync_bool_compare_and_swap(
    &head->p_head, p_head, u_head->next));
  _InterlockedCompareExchange(a1+2, *v3, v4));
                                                                    /* read */
                                                                   memcpy(a2, (char *)a1 + (*v3 + 1) * (*a1 + 8) + 36, *a1); *((char *)a1 + (*v3+1) * (*a1+8)+32)= 0;
                                                                    UNIT_HEAD(queue, u_head->next)->use_flag = false;
  return 0;
                                                                    return 0:
                  (a) Decompiled Code
                                                                                            (b) Source Code
int queue_get(Queue* q, void* data) {
  if (!q || !data) return -2;
                                                                 reg_errcode_t re_node_set_merge (...){
  if (src == NULL || src->nelem == 0)return REG_NOERROR;
  if (dest->alloc < 2 * src->nelem + dest->nelem)
  struct queue_s* queue = (struct queue_s*)q;
int rwlock_read_unlock(...) {
  if (!rwlock || !rdlock) return -2;
  struct rwlock_s* rwlock_s
                                                                 int mpi_copy( mpi *X, mpi *Y ){
if( X == Y ) return 0;
                                                                 for( i = Y->n - 1; i > 0; i-- )
if( Y->p[i] != 0 )
    = (struct rwlock_s*)rwlock;
                                                                     break:
                 (c) Probed Code (Top 2)
                                                                                      (d) Retrieved Code (Top 2)
Summary w/ decompiled code only: The purpose of the function seems to involve managing and transferring data in a thread-safe manner,
likely for inter-process communication or synchronization.
Func name w/ decompiled code only: process_and_sync_memory_operation
Summary w/ probed code: The purpose of the function seems to be to extract a data element from a queue-like data structure and copy it to
a provided memory location while ensuring thread safety through the use of atomic operations.
Func name w/ probed code: queue_dequeue
Summary w/ retrieved code: The purpose of the function seems to involve atomic memory operations for manipulation and copying of data.
It may be part of a larger system that deals with concurrent access and modification of shared memory.
Func name w/ retrieved code: memory_manipulation_and_atomic_operations
                                                      (e) HOBRE Results
```

Figure 12: ProRec can be more helpful than RAG in HOBRE tasks when no relevant function can be retrieved from the datastore.

```
uint8_t htu21d_read_temperature(htu21d_handle_t *handle,
    uint16_t *temperature_raw, float *temperature_s){
    if (handle == NULL){ /* check handle */
        return 2;
  if (!a1)
return 2LL;
                                                                     if (handle->mode == HTU21D_MODE_HOLD_MASTER){
  res = a_htu21d_read(...); /* read temperature */
  if (*(_BYTE *)(a1 + 72)){
    v5 = -13;
v10 = sub_401202(a1, (__int64)&v5, 1u);
                                                                       // ...
*temperature_raw = data;
    //...
*a2 = v9;
                                                                     /* convert raw temperature */
*temperature_s = (float)(*temperature_raw)/65536.0f
  } *a3 = (175.72 * ((float)*a2 / 65536.0))
                                    - 46.849998;
                                                                                                 * 175.72f - 46.85f;
  return OLL;
                  (a) Decompiled Code
                                                                                              (b) Source Code
Summary w/ probed code: The purpose of the function seems to be to
                                                                  process data based on specific conditions and input parameters, possibly
                                                                  related to environmental sensor reading.
  if (handle->inited != ...
                                                                                          (d) Generated Summary
if (handle->in ...
                                                                                       sensor_data_processing
                                                                       (e) Recovered Function Name (different with source code)
              (c) Probed Code (2 Snippets)
```

__int64 __fastcall sub_401A39(__int64 a1, __WORD *a2, float *a3){

Figure 13: ProRec helps to generate a summary that is more relevant to the source code context. However, the recovered function name is different from source code.