## Gamma-Ray Burst prompt emission from the synchrotron radiation of relativistic electrons in a rapidly decaying magnetic field

F. Daigne<sup>1,2</sup> and Ž. Bošnjak<sup>3,4,1</sup>

<sup>1</sup> Sorbonne Université, CNRS, UMR 7095, Institut d'Astrophysique de Paris, 98 bis bd Arago, 75014 Paris, France e-mail: daigne@iap.fr

<sup>2</sup> Institut Universitaire de France

<sup>3</sup> Faculty of Electrical Engineering and Computing, University of Zagreb, 10000 Zagreb, Croatia

<sup>4</sup> Laboratoire Univers et Théories, Observatoire de Paris, Université PSL, CNRS, F-92190 Meudon, France e-mail: Zeljka.Bosnjak@fer.hr

Received \*\*\*; accepted \*\*\*

#### ABSTRACT

*Context.* Synchrotron radiation from accelerated electrons above the photosphere of a relativistic ejecta is a natural candidate for the dominant radiative process for the prompt gamma-ray burst emission. There is however a tension between the predicted low-energy spectral index  $\alpha = -3/2$  in the fast cooling regime and observations.

*Aims.* Radiating electrons have time to travel away from their acceleration site, and may experience an evolving magnetic field. We study the impact of a decaying field on the synchrotron spectrum.

*Methods.* We compute the radiation from electrons in a decaying magnetic field, including adiabatic cooling, synchrotron radiation, inverse Compton scatterings and pair production. We explore the physical conditions in the comoving frame of the emission region and focus on the fast cooling regime where the radiative timescale of electrons with a Lorentz factor  $\Gamma_m$  responsible for the peak of the emission,  $t_{syn}(\Gamma_m)$ , is much shorter than the dynamical timescale  $t_{dyn}$ .

*Results.* We find that the effect of the magnetic field decay depends on its characteristic timescale  $t_B$ : (i) for a slow decay with  $t_B \gtrsim 10 t_{syn}(\Gamma_m)$ , the effect is very weak and the spectral shape is mostly determined by the impact of the inverse Compton scatterings on the electron cooling, leading to  $-3/2 \le \alpha \le -1$ ; (ii) for a fast decay with  $0.1 t_{syn}(\Gamma_m) \le t_B \le 10 t_{syn}(\Gamma_m)$ , the magnetic field decay has a strong impact, leading naturally to the synchrotron marginally fast cooling regime, where  $\alpha$  tends to -2/3 while the radiative efficiency remains high. The high energy inverse Compton component is enhanced in this regime ; (iii) for an even faster decay, the whole electron population is slow cooling.

*Conclusions.* We conclude that efficient synchrotron radiation in a rapidly decaying magnetic field can reproduce low-energy photon indices ranging from  $\alpha = -3/2$  to -2/3, in agreement with the measured value in the majority of gamma-ray burst spectra.

Key words. gamma-ray burst: general - radiation mechanisms: non-thermal - methods: numerical

## 1. Introduction

The prompt gamma-ray burst (GRB) emission is produced by internal dissipation in a relativistic ejecta (Sari & Piran 1997). However the complete picture that accommodates the observed properties remains elusive largely due to unknowns in the jet composition and the dissipation mechanism. Dissipation can start below the photosphere leading to a non-thermal photospheric component (see e.g. Rees & Mészáros 2005; Giannios & Spruit 2007; Giannios 2008; Beloborodov 2010; Ryde et al. 2011; Vurm & Beloborodov 2016; Samuelsson et al. 2022). Otherwise the photospheric emission is quasi-thermal (see e.g. Pe'er & Zhang 2006; Pe'er 2008; Beloborodov 2010; Acuner et al. 2020) and remains weak if the initial magnetization is large (Daigne & Mochkovitch 2002; Hascoët et al. 2013). In this case, the dominant, non-thermal, component of the prompt GRB spectrum is emitted above the photosphere in internal shocks (Rees & Meszaros 1994; Kobayashi et al. 1997; Daigne & Mochkovitch 1998) or magnetic reconnection (see e.g. Thompson 1994; Spruit et al. 2001; Drenkhahn & Spruit 2002; Zhang & Yan 2011; McKinney & Uzdensky 2012), depending on the magnetization of the ejecta at large distance. Synchrotron radiation from accelerated electrons is then a natural expectation, but seems in tension with the observed low-energy photon index in prompt GRB spectra  $\alpha$  (Band et al. 1993), which is usually well above the expected value -3/2 in the radiatively efficient regime (Sari et al. 1998). This problem was identified in the GRB spectra measured by *CGRO* BATSE (Preece et al. 1998; Ghisellini et al. 2000) and is confirmed by the *Fermi* Gamma-Ray Burst Monitor (GBM), that currently provides broad spectral information from the hard X-ray to the soft gamma-ray energy range (8 keV - 40 MeV). In the latest GBM spectral catalog, Poolakkil et al. (2021) reported a mean value  $\alpha \sim -1.1$  for the low-energy photon index resulting from the time-integrated spectral fits and Yu et al. (2016) obtain a harder mean value,  $\alpha \sim -0.8$  for the time-resolved spectral fits of the brightest bursts observed by *Fermi* GBM.

Several processes have been proposed to explain the high values of the observed low-energy photon indices in the context of synchrotron models. In fast cooling regime, inverse Compton (IC) scatterings in the Klein-Nishina regime affect the electron cooling leading to steeper slopes (in  $vF_v$ ) of the synchrotron spectrum, reaching a low-energy photon index  $\alpha \sim -1$  (Derishev et al. 2001; Nakar et al. 2009; Bošnjak et al. 2009; Wang et al. 2009; Daigne et al. 2011; Barniol Duran et al. 2012). This leads in addition to a new high-energy spectral component which may

explain the additional component detected by the *Fermi* Large Area Telescope (LAT;  $\sim 20$  MeV to more than 300 GeV) in the prompt emission of some bright GRBs (Ackermann et al. 2013; Ajello et al. 2019). Except in rare cases like GRB 090926A (Ackermann et al. 2011; Yassine et al. 2017), this additional prompt high-energy component can usually only be fitted by a power-law, not allowing a detailed comparison to radiative models.

Even higher values of the low-energy photon index in soft gamma-rays, as high as  $\alpha = -2/3$ , can be measured while maintaining a high radiative efficiency in the regime of marginally fast cooling synchrotron radiation suggested by Daigne et al. (2011); Beniamini & Piran (2013). Why this radiative regime would be common in GRBs remains however to be understood. In this paper we investigate if this regime could naturally result from the magnetic field evolution from the electron acceleration site to larger scales.

The question of the intensity and structure of the magnetic field in the emission region is complex, and can have a major influence on the synchrotron radiation from accelerated electrons. Most models for the relativistic ejection by the central engine imply a large scale magnetic field anchored in the source, with a high initial magnetization (see e.g. Spruit et al. 2001; Tchekhovskoy et al. 2008, 2010; Granot et al. 2011; Gottlieb et al. 2022). On the other hand, the remaining magnetization at large distance, where the dissipation responsible for the prompt emission occurs, is debated. In addition, the dissipation process itself will strongly affect the magnetic field at much smaller scales. Shocks, expected if the large scale magnetization at large distance is low, generate a turbulent magnetic field in the shocked region by various plasma instabilities (see e.g. Sironi et al. 2013, and Crumley et al. 2019; Bykov et al. 2022 in the mildly relativistic regime relevant for internal shocks). Reconnection, expected when the large scale magnetization at large distance is high, dissipates the magnetic field and produces a new complex structure in the current sheets, with the formation of magnetic islands (see e.g. Drake et al. 2006; Sironi & Spitkovsky 2014). Particle-in-cell (PIC) simulations provide a self-consistent description of such processes in shocks and reconnection layers, coupled to the particle acceleration (for recent reviews, see e.g. Marcowith et al. 2020; Vanthieghem et al. 2020) and magnetic field amplification (see e.g. Silva et al. 2003; Medvedev et al. 2005). However, the size of the simulation box remains limited to the plasma scale (at most a few thousands of plasma skin depth, see e.g. Keshet et al. 2009; Sironi & Spitkovsky 2014; Crumley et al. 2019), which is many orders of magnitude smaller than the geometrical size of the ejecta. The length traveled by radiating electrons responsible for the soft gamma-ray synchrotron component is much longer than this plasma scale, but, is also much smaller than the geometrical size of the ejecta when these electrons are fast cooling. This means that the magnetic field in which these electrons radiate is not described by current simulations, either relativistic MHD simulations of the whole ejecta, or PIC simulations of the dissipative region. This paper explores the impact on the observed synchrotron spectrum of a possible evolution of the magnetic field intensity at these intermediate scales, and precisely studies if a magnetic field decay can naturally lead to the marginally fast cooling regime.

Several authors have already suggested models for the prompt and afterglow GRB emission where the magnetic field decays on lenthscale which is significantly smaller than the geometrical width of the ejecta, Rossi & Rees (2003); Lemoine (2013) for the afterglow spectrum, and Pe'er & Zhang (2006);

Derishev (2007); Zhao et al. (2014); Zhou et al. (2023) for the prompt spectrum. Following these early studies, we investigate the effect of such a magnetic field evolution on GRB prompt spectra, taking into account in a numerical approach both the synchrotron radiation and the SSC scatterings, and exploring a large parameter space.

In Section 2 we discuss the cooling of electrons in a decaying magnetic field. Using a numerical radiative code, we study in Section 3 the additional impact of IC scatterings, and explore in Section 4 the parameter space describing the physical conditions in the comoving frame of the emission region. We also discuss the consequences of the magnetic field decay on the light curves and spectra, as well as on the spectral evolution, in the specific case of internal shocks. Finally, we discuss in Section 5 our results and their comparison to observations, and summarize our conclusions.

## Synchrotron radiation in a decaying magnetic field

#### 2.1. Expected effect of a decaying magnetic field

We assume that electrons are accelerated in a region where the magnetic field is  $B'_0$ , corresponding to a magnetic energy density  $u_{\rm B,0} = {B'_0}^2 / 8\pi$ , and reach a power-law distribution with a minimum Lorentz factor  $\Gamma_{\rm m}$  and a slope -p. The discussion in this section is entirely done in the comoving frame of the emitting region. Electrons with Lorentz factor  $\gamma$  will radiate their energy on the synchrotron timescale

$$t'_{\rm syn}(\gamma) = t'_{\rm dyn} \frac{\Gamma_{\rm c,0}}{\gamma} \,, \tag{1}$$

where  $\Gamma_{c,0}$  is defined as the Lorentz factors of electrons in the magnetic field  $B'_0$  that have a synchrotron timescale equal to the timescale of the adiabatic cooling (dynamical timescale), i.e.

$$\Gamma_{\rm c,0} = \frac{6\pi \, m_{\rm e} c}{\sigma_{\rm T} \, B_{0}^{\,2} \, t_{\rm dyn}^{\prime}} \,. \tag{2}$$

In the fast cooling regime ( $\Gamma_m \gg \Gamma_{c,0}$ ) all electrons radiate efficiently by the synchrotron process. In this case, if the magnetic field is constant ( $B' = B'_0$ ), the peak of the synchrotron spectrum occurs at the synchrotron frequency of electrons at  $\Gamma_m$ , i.e.  $v'_m = v_{syn} (\Gamma_m) \propto B'_0 \Gamma_m^2$  and the photon index below the peak is  $\alpha = -3/2$  (Sari et al. 1998). A photon index -2/3 (corresponding to a steeper slope 4/3 in  $vF_v$ ) is recovered at very low frequency below  $v'_{c,0} = v_{syn} (\Gamma_{c,0}) = v'_m (\Gamma_{c,0}/\Gamma_m)^2 \ll v'_m$ . Therefore the *standard fast-cooling* synchrotron spectrum predicts a low-energy photon index  $\alpha = -3/2$  which is lower than what is usually observed (Poolakkil et al. 2021).

A possibility to solve this problem without decreasing the radiative efficiency, which should remain high in gamma-ray bursts to explain the observed luminosities, has been proposed by Daigne et al. (2011) and Beniamini & Piran (2013): in the *marginally fast cooling* regime, where the cooling break  $v'_{c,0}$  is very close to the peak  $v'_m$ , the intermediate branch of the spectrum with slope -3/2 disappears and the large value  $\alpha = -2/3$  is recovered. However, maintaining the condition  $\Gamma_{c,0} \simeq (0.1-1)\Gamma_m$  during most of the prompt GRB emission may require some kind of fine-tuning of the microphysics parameters.

In this paper, we describe how this *marginally fast cooling* regime can naturally emerge if electrons are radiating in a decaying magnetic field. More precisely, we consider the case

where the magnetic field is not constant but rather decays outside the acceleration site, over a timescale  $t'_{\rm B}$ . An electron escaping the acceleration site will radiate in this decaying magnetic field. If  $t'_{\rm B}$  is large compared to  $t'_{\rm syn}(\Gamma_{\rm m}) = \frac{\Gamma_{\rm c0}}{\Gamma_{\rm m}}t'_{\rm dyn}$ , electrons with Lorentz factor  $\gamma \gtrsim \Gamma_{\rm m}$  will still experience a magnetic field of the order of  $B'_0$  and the peak and the high-energy part of the synchrotron spectrum will not be affected. On the other hand, if  $t'_{\rm B}$  <  $t'_{\rm dyn}$ , electrons with Lorentz factors  $\Gamma_{\rm c,0}$  <  $\gamma$  <  $\Gamma_{\rm m}$ , will lose their energy more slowly than expected because they will meet a lower magnetic field when they start to travel outside the initial acceleration site. This will affect the low-energy part of the synchrotron spectrum, as the cooling break will increase to  $v_{\rm c} \simeq v_{\rm c,0} \left( t'_{\rm dyn} / t'_{\rm B} \right)^2$ . This allows to naturally tend towards the marginally fast cooling regime. Indeed, there are usually several orders of magnitude between the radiative timescale at  $\Gamma_m$ and the dynamical timescale, so that the necessary condition for the proposed scenario to work,  $t'_{\rm syn}(\Gamma_{\rm m}) < t'_{\rm B} < t'_{\rm dyn}$ , is not very constraining. Therefore, a rapidly decaying magnetic field is a promising possibility to recover a photon index  $\alpha \sim -2/3$  in the synchrotron fast cooling regime without reducing the radiative efficiency: it will remain high as long as  $t'_{\rm B} \gg t'_{\rm syn}(\Gamma_{\rm m})$ , i.e.  $t'_{\rm B}/t'_{\rm dyn} \gg \Gamma_{\rm c,0}/\Gamma_{\rm m}$ . This leads to the final condition for the regime described in this paper:

$$\frac{\Gamma_{\rm c,0}}{\Gamma_{\rm m}} \lesssim \frac{t'_{\rm B}}{t'_{\rm dyn}} \lesssim 1 \tag{3}$$

Note that if the magnetic field decays extremely fast  $(t'_{\rm B}/t'_{\rm dyn} < \Gamma_{\rm c,0}/\Gamma_{\rm m})$ , the low-energy photon index  $\alpha = -2/3$  is still recovered, but all electrons may be slow cooling, leading to a lower radiative efficiency. On the other hand, if  $t'_{\rm B}/t'_{\rm dyn} > 1$ , the observed spectrum is mostly unaffected by the magnetic field decay.

#### 2.2. Prescription for the magnetic field decay

In the following we explore the mechanism described above by assuming a simple prescription for the magnetic field decay:

$$B'(t') = B'_0 e^{-t'/t'_{\rm B}}.$$
(4)

Derishev (2007); Lemoine (2013); Panaitescu (2019) rather considered a power-law decay of the magnetic field. Such a power-law decay is indeed seen in some PIC simulations (see e.g. Vanthieghem et al. 2020), but at a scale which is much lower than the one considered here. We tested a power-law prescription, i.e.  $B' = B'_0$  for  $t' \le t'_B$  and  $B' = B'_0 (t'/t'_B)^{-x}$  for  $t' > t'_B$ , with power-law indices *x* comparable to those used in Lemoine et al. (2013), and found that this does not change significantly the conclusions obtained when adopting Eq. (4). Therefore we only consider Eq. (4) in the following, as it introduces a single new parameter, the timescale  $t'_B$ , rather than two parameters in the case of a power-law.

The regime of synchrotron radiation in a rapidly decaying magnetic field discussed in the present paper is similar to the scenario proposed by Pe'er & Zhang (2006); Derishev (2007); Zhao et al. (2014) for the GRB prompt emission and Rossi & Rees (2003); Lemoine (2013) for the GRB afterglow. In the context of the GRB prompt emission, Pe'er & Zhang (2006) described the effect of a decaying magnetic field on the prompt synchrotron spectrum and gave some orders of magnitude for the expected timescales to show that  $t'_{\rm B} < t'_{\rm syn}$  could indeed be expected in certain conditions in GRBs. Then Zhao et al. (2014) presented

a first calculation of the radiated spectrum in this scenario in the context of the internal shock model. They used the prescription given by Eq. (4), and also considered a power-law decay, but made some simplifications: adiabatic cooling is not included, which leads to an over-estimate of the radiative efficiency as it prevents to enter too much in the slow cooling regime, and the Klein-Nishina corrections are not included for the inverse Compton scatterings, whereas they are usually important in the GRB prompt emission phase (Bošnjak et al. 2009; Zou et al. 2009; Piran et al. 2009). The present paper aims at exploring the same scenario without these simplified assumptions. Using the same assumptions than Zhao et al. (2014), Zhou et al. (2023) studied the additional effect of background magnetic field. However they focused on a very fast decay,  $t'_{\rm B}/t'_{\rm dyn} \ll \Gamma_{c,0}/\Gamma_{\rm m}$ . As we focus here on less rapid decays (see condition given by Eq. (3)), the effect of such a background field  $B'_{\rm bkg}$  should be weak as long as the ratio  $f_{\rm B} = (B'_{\rm bkg}/B'_0)^2$  is not too large. For this reason,

as the ratio  $f_{\rm B} = (B'_{\rm bkg}/B'_0)^2$  is not too large. For this reason, we do not include a background magnetic field in the present study, which avoids introducing an additional free parameter in the model.

Note that Uhm & Zhang (2014); Geng et al. (2018); Wang & Dai (2021) also discussed the synchrotron radiation of electrons in a decaying magnetic field in the context of the prompt GRB emission. However, their scenario is very different from the situation with a *rapid* decay studied here. It corresponds to a *slow* decay of the magnetic field, governed by the largescale dynamics of the emission zone. Indeed their prescription is  $B' = B'_0 (r/r_0)^{-b}$  with b = 1.0 - 1.5, and where  $r_0$  is the radius where electrons were accelerated (a passive field in a conical jet corresponds to b = 1, see e.g. Spruit et al. 2001). This corresponds to a characteristic timescale  $t'_{\rm B} = t'_{\rm dyn}/b$  (with  $t'_{\rm dyn} = \frac{r_0}{\Gamma_0 c}$ ) that is much larger than what is considered in the present study. In this scenario, the ratio  $t'_{\rm B}/t'_{\rm dyn} \simeq 0.7 - 1$  is very close to the upper limit of the condition given by Eq. (3)). Therefore, the steepest spectra with a photon index  $\alpha \rightarrow -2/3$  are obtained by Uhm & Zhang (2014) by reaching the marginally fast cooling regime with some fine tuning of the initial value  $B'_0$  of the magnetic field to get  $\Gamma_c/\Gamma_m \sim 0.1 - 1$ . For instance, the choice of values considered in the reference case in Uhm & Zhang (2014) (see their Fig. 1 and 2) corresponds to  $\Gamma_c/\Gamma_m \simeq 0.08$ . Geng et al. (2018) obtained similar results with a calculation extended to include inverse Compton scatterings. In most of their examples, the scatterings in the Klein-Nishina regime have a stronger impact on the spectrum than the slow decay of the magnetic field, leading to a low-energy photon index  $\alpha \rightarrow 1$ , in agreement with Derishev et al. (2001); Nakar et al. (2009); Bošnjak et al. (2009); Daigne et al. (2011) (see also §2.4).

#### 2.3. Calculation of the synchrotron radiation

We assume that the acceleration mechanism proceeds on a timescale much shorter than all other timescales considered here<sup>1</sup>. Therefore, we adopt a power-law for the initial distribution of electrons at t' = 0:

$$n(\gamma, 0) = (p-1)\frac{n_{\rm e}^{\rm acc}}{\Gamma_{\rm m}} \left(\frac{\gamma}{\Gamma_{\rm m}}\right)^{-p}, \qquad (5)$$

<sup>&</sup>lt;sup>1</sup> This assumption is correct for most accelerated electrons, except for the most energetic ones. As we focus here on the peak energy and the low-energy spectral slope, we do not take into account the impact of the magnetic field decay on the maximum Lorentz factor of accelerated electrons, as discussed e.g. in Kumar et al. (2012).

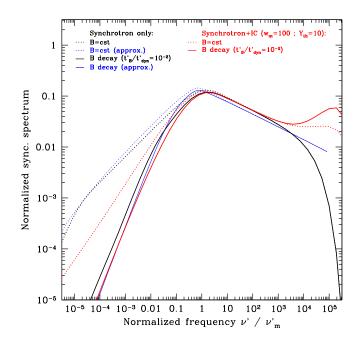


Fig. 1. Effect of a decaying magnetic field on the synchrotron spectrum. The normalized spectrum  $v'u_{v'}/u_e$  is plotted as a function of the normalized frequency  $v'/v'_m$  for a constant magnetic field (dotted line) or a decaying magnetic field on a timescale  $t'_B = 10^{-2}t'_{dyn}$  (solid line). The calculation is done with the numerical radiative code described in § 2.4, either including only the synchrotron process (black) or both the synchrotron radiation and the inverse Compton scatterings (red). The following parameters are adopted:  $\Gamma_{c,0} = \Gamma_m/300$ ,  $Y_{Th} = 10$ ,  $w_m = 10^2$ , p = 2.5. In the synchrotron only case, the result of the approximate calculation discussed in § 2.3 is plotted in blue for comparison.

where  $n_e^{\text{acc}}$  is the density of accelerated electrons in the comoving frame. This corresponds to an initial energy

$$u_{\rm e} = \frac{p-1}{p-2} n_{\rm e}^{\rm acc} \,\Gamma_{\rm m} \, m_{\rm e} c^2 \tag{6}$$

injected in non-thermal electrons. If we neglect all radiative processes except for synchrotron emission, each electron evolves according to

$$\frac{d\gamma}{dt'} = -\frac{\gamma}{t'_{dyn}} - \frac{1}{\Gamma_{c,0}} \frac{\gamma^2}{t'_{dyn}} e^{-2\frac{t'}{t'_B}},$$
(7)

where the first term stands for adiabatic cooling over the timescale  $t'_{dyn}$  and the second term for synchrotron radiation in a decaying magnetic field, using the prescription given by Eq. (4) and the definition of  $\Gamma_{c,0}$  given by Eq. (2). The solution for an electron with Lorentz factor  $\gamma_0$  is

$$\gamma(t') = \gamma_0 \frac{e^{-t/t_{\rm dyn}}}{1 + \frac{\gamma_0}{\Gamma_{\rm c,0}} \frac{1}{1 + 2\frac{t'_{\rm dyn}}{t'_{\rm B}}} \left(1 - e^{-\left(\frac{1}{t'_{\rm dyn}} + \frac{2}{t'_{\rm B}}\right)t'}\right)}.$$
(8)

....

In the standard case (constant magnetic field,  $t'_{\rm B} \gg t'_{\rm dyn}$ ), the Lorentz factor of a given electron for  $t' = t'_{\rm dyn}$  equals ~  $\Gamma_{\rm c,0}$  for  $\gamma_0 \gg \Gamma_{\rm c,0}$  (fast cooling electron) and ~  $\gamma_0$  otherwise (slow cooling electron). In presence of a decaying magnetic field with  $t'_{\rm B} \ll t'_{\rm dyn}$ , it appears clearly from Eq. (8) that  $\gamma(t'_{\rm dyn}) \sim \Gamma_{\rm c,0}$  for

Article number, page 4 of 14

 $\gamma_0 \gg \Gamma_{c,0} \frac{t'_{dyn}}{t'_B}$ . Therefore, electrons radiate efficiently only above an effective critical Lorentz factor

$$\Gamma_{\rm c,eff} \simeq \frac{t'_{\rm dyn}}{t'_{\rm B}} \Gamma_{\rm c,0} , \qquad (9)$$

which leads to an increase of the cooling break frequency by a factor  $(t'_{dyn}/t'_B)^2$ , as described above. We note that for an extreme decay, i.e.  $t'_B/t'_{dyn} \ll \frac{\Gamma_{c,0}}{\Gamma_m}$ , we expect a slow cooling spectrum even for  $\Gamma_m > \Gamma_{c,0}$ , in agreement with Eq. (3).

From the solution given by Eq. (8) the electron distribution  $n(\gamma, t') = n(\gamma_0, 0) \frac{d\gamma_0}{d\gamma}$  can be computed at any time t', and the final radiated energy by the synchrotron process can be deduced by integrating the synchrotron power over  $t'_{dvn}$ , i.e.

$$u_{\rm syn} = \int_0^{t'_{\rm dyn}} {\rm d}t' \, \int {\rm d}\gamma \, n\left(\gamma, t'\right) \frac{m_{\rm e}c^2}{\Gamma_{\rm c,0}} \frac{\gamma^2}{t'_{\rm dyn}} e^{-2\frac{t'}{t'_{\rm B}}} \,. \tag{10}$$

The corresponding spectrum  $u_{\nu'}$  can also be computed by integrating the synchrotron power at frequency  $\nu'$ :

$$u_{\nu'} = \int_0^{t'_{\rm dyn}} \mathrm{d}t' \, \int \mathrm{d}\gamma \, n\left(\gamma, t'\right) P_{\mathrm{syn},\nu'}\left(\gamma; B'(t')\right) \,. \tag{11}$$

This is done in a first step using a simplified shape for the synchrotron spectrum of a single electron with Lorentz factor  $\gamma$ : a power-law 1/3 up to  $v_{\rm syn}(\gamma)$  and 0 above. The result is plotted in blue in Fig. 1 for  $\Gamma_{\rm m}/\Gamma_{\rm c,0} = 300$ , either with a constant magnetic field (dotted line) or with a decaying magnetic field with  $t'_{\rm B}/t'_{\rm syn} = 10^{-2}$  (solid line), which fulfills the condition given by Eq. (3). For the constant magnetic field, we obtain the standard fast cooling synchrotron specrum described by Sari et al. (1998), with a photon index  $\alpha = -3/2$  below the peak at  $v'_{\rm m}$ , and a photon index -2/3 below the cooling break  $v'_{\rm c} \simeq 10^{-5} v'_{\rm m}$ . For the decaying magnetic field, the effective cooling break is at  $v'_{\rm c} = v'_{\rm c,0} (t'_{\rm dyn}/t'_{\rm B})^2 \sim 10^4 v'_{\rm c,0}$ , so that the intermediate spectral branch with index -3/2 disappears and the photon index  $\alpha = -2/3$  is measured immediately below the peak, which is still at  $v'_{\rm m}$ .

#### 2.4. Additional effects: the role of IC scatterings

In a more realistic approach, other radiative processes cannot be neglected. This is especially true for inverse Compton scatterings which can strongly affect the cooling of electrons. In fast cooling regime, Bošnjak et al. (2009); Daigne et al. (2011) have shown that the effect on the synchrotron spectral component is governed by two parameters (see also Nakar et al. 2009):

$$Y_{\rm Th} = \frac{4}{3} \Gamma_{\rm m}^2 \left( \sigma_{\rm T} \, n_{\rm e}^{\rm acc} \, c t'_{\rm syn} \left( \Gamma_{\rm m} \right) \right) = \frac{p-2}{p-1} \frac{u_{\rm e}}{u_{\rm B,0}} \,, \tag{12}$$

which governs the efficiency of scatterings, and

$$w_{\rm m} = \Gamma_{\rm m} \frac{h \nu_{\rm m}'}{m_{\rm e} c^2} \,, \tag{13}$$

which measures how important Klein-Nishina corrections are (Thomson regime corresponds to  $w_m \ll 1$ ). In particular, Derishev et al. (2001); Nakar et al. (2009); Daigne et al. (2011) have identified that for  $Y_{\text{Th}} \gg 1$  and  $w_m \gg 1$ , a photon index  $\alpha \leq -1$  is obtained below  $v'_m$  in the synchrotron component.

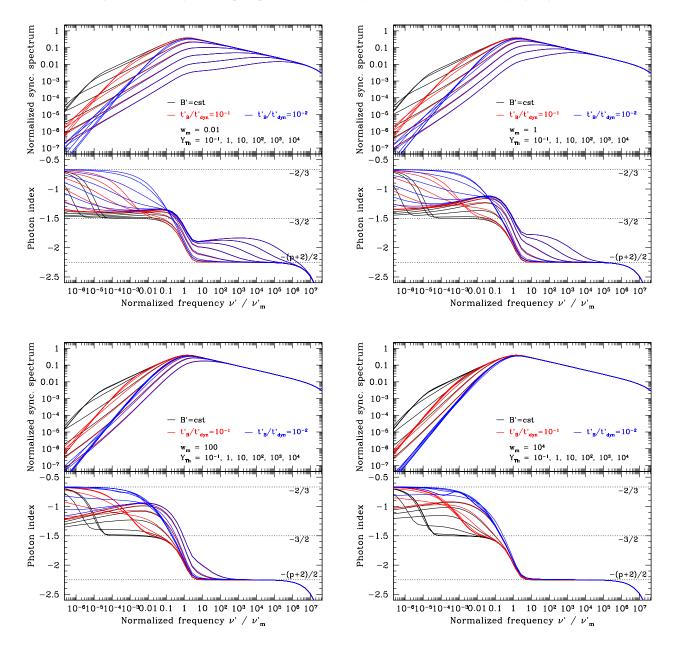


Fig. 2. Effect of a decaying magnetic field on the synchrotron spectrum: realistic case including inverse Compton scatterings. The normalized spectrum  $v u_v/u_e$ , as well as the photon index, are plotted as a function of the normalized frequency  $v'/v'_m$  for a constant magnetic field (black) or a decaying magnetic field on a timescale  $t'_B/t'_{dyn} = 10^{-1}$  (red) and  $10^{-2}$  (blue). Each panel correspond to a different value of the parameter  $w_m$  which measures the importance of Klein-Nishina effects, from  $10^{-2}$  (Thomson regime) to  $10^4$  (strong Klein-Nishina regime). The spectra are plotted for  $Y_{Th} = 10^{-1}$ , 1, 10,  $10^2$ ,  $10^3$  and  $10^4$ , which corresponds to an increasing efficiency of scatterings (see text). We assume everywhere an electron slope p = 2.5 and a magnetic field  $B'_0$  in the acceleration site corresponding to  $\Gamma_c/\Gamma_m = 1/300$ .

Using the radiative code described in Bošnjak et al. (2009) where a decaying magnetic field following Eq. (4) has been implemented, we can solve the evolution of the distribution of electrons, and the corresponding emitted spectrum, in the more realistic case where inverse Compton scatterings are taken into account. This is done for the same example in Fig. 1, using  $Y_{\rm Th} = 10$  and  $w_{\rm m} = 100$  (red curves). For comparison, the synchrotron only case is also plotted with the same radiative code (black line) and agrees well with the simple calculation presented in § 2.3. When inverse Compton scatterings are included, a larger photon index  $\alpha \sim -1.2$  is found in the case of a constant magnetic field, due to the effect of scatterings in Klein-Nishina

regime, in agreement with Daigne et al. (2011). However, an even larger index  $\alpha = -2/3$  is obtained when the decay of the magnetic field is included. We note that the inverse Compton scatterings are also modified and we will discuss later the implications for the high-energy prompt emission from gamma-ray bursts. In the following, all results are produced with this same numerical radiative code.

## 3. Exploring the effect of the magnetic field decay in different IC regimes

We now explore the parameter space of the synchrotron radiation with a decaying magnetic field. Fig. 2 shows the evolution of the synchrotron spectrum as a function of  $Y_{\text{Th}}$  for four different values of  $w_{\rm m}$  corresponding to different regimes for inverse Compton scatterings, from full Thomson regime to strong Klein-Nishina regime, using either a constant magnetic field (this case is similar to Fig. 2 in Daigne et al. 2011) or a decaying magnetic field with  $t'_{\rm B}/t'_{\rm dyn} = 10^{-1}$  or  $t'_{\rm B}/t'_{\rm dyn} = 10^{-2}$ . The initial ratio  $\Gamma_{c,0}/\Gamma_m$  is fixed to 1/300. In the case of a constant magnetic field (black lines), we recover the results from Daigne et al. (2011). In particular, a photon index  $\alpha > -1.5$  is found for  $w_{\rm m} > 1$  and  $Y_{\rm Th} > 1$ . The limit  $\alpha \to -1$  is reached for  $w_{\rm m} = 10^2 - 10^4$  and  $Y_{\rm Th} \gtrsim w_{\rm m}$ . However, as expected from the discussion in Sect. 2, even larger photon indices are found if the magnetic field is decaying, whatever the values of  $w_m$  and  $Y_{Th}$  are. Therefore the effect of a magnetic field decay appears as a robust mechanism to produce a large photon index (i.e. a steep slope in  $vF_v$ ) in the synchrotron component of the spectrum.

#### 3.1. Photon index and radiative efficiency

Fig. 3 shows the value of the photon index below the peak of the synchrotron spectrum in a plane  $t'_{\rm B}/t'_{\rm dyn}$  versus  $\Gamma_{\rm c,0}/\Gamma_{\rm m}$ , for five different sets of the two parameters  $(Y_{\rm Th}, w_{\rm m})$  governing inverse Compton scatterings. In this diagram, the standard assumption of a constant magnetic field is recovered at the top, when  $t'_{\rm B} \gg t'_{\rm dyn}$ . Lines of constant radiative efficiency,

$$f_{\rm rad} = \frac{1}{u_{\rm e}} \int_0^\infty u_{\nu'} \, \mathrm{d}\nu' \,, \tag{14}$$

are also plotted. The gamma-ray burst prompt emission must correspond most of the time to a high radiative effiency to be able to reproduce the observed huge gamma-ray energies and the short timescale variability (Rees & Meszaros 1994; Sari et al. 1996; Kobayashi et al. 1997). Fig. 3 shows clearly that in the efficient region ( $f_{\rm rad} \ge 0.5$ ) the photon index spans a broad range of values, from the standard fast cooling value -3/2 to a maximum value of -2/3. Interestingly, the marginally fast cooling regime  $\alpha \simeq -2/3$  is found in a large region of the parameter space. It can be compared to Fig. 5 in Daigne et al. (2011), where this regime was explored for a constant magnetic field and then required some fine tuning of the parameters to maintain a high radiative efficiency ( $\Gamma_{c,0}/\Gamma_m \simeq 0.1-1$ ).

Our numerical calculation shows that the effect of a decaying magnetic field is robust: steep slopes in  $\nu F_{\nu}$  are found for low ratios  $\Gamma_{c,0}/\Gamma_m$  and for all values of  $Y_{Th}$ . More precisely:

- The largest value of the photon index,  $\alpha \sim -2/3$  (marginally fast cooling), is obtained for a rapid decay with

$$0.1 \frac{\Gamma_{\rm c,0}}{\Gamma_{\rm m}} \lesssim \frac{t_{\rm B}'}{t_{\rm dyn}'} \lesssim 10 \frac{\Gamma_{\rm c,0}}{\Gamma_{\rm m}}, \qquad (15)$$

in agreement with Sect. 2 (see Eq. (3)).

- Inverse Compton scatterings govern the value of  $\alpha$  in the fast cooling regime for a slower decay with  $\frac{t'_{\rm B}}{t'_{\rm dyn}} \gtrsim 10 \frac{\Gamma_{\rm c.0}}{\Gamma_{\rm m}}$ : when they are negligible (panels (a) and (b)), the standard photon index  $\alpha = -3/2$  is recovered; the same value is also obtained when inverse Compton scatterings become important but occur in the Thomson regime (large  $Y_{\rm Th}$ , low  $w_{\rm m}$ , not

Article number, page 6 of 14

shown in Fig. 3); finally, when scatterings enter the Klein-Nishina regime,  $\alpha$  increases towards -1, as already discussed in Daigne et al. (2011). These results are in agreement with the study by Geng et al. (2018), where  $t'_{\rm B}/t'_{\rm dyn} \sim 1$ .

the study by Geng et al. (2018), where  $t'_{\rm B}/t'_{\rm dyn} \sim 1$ . - Much flatter  $\nu F_{\nu}$  spectra (photon index  $-3/2 < \alpha < -2$ ) are obtained in the bottom-right region of the diagram for a very rapid decay  $(\frac{t'_{\rm B}}{t'_{\rm dyn}} \leq 0.1 \frac{\Gamma_{\rm c}}{\Gamma_{\rm m}})$ . This is due to the fact that the magnetic field decays so fast that even electron at  $\Gamma_{\rm m}$  are affected (see corresponding spectra in Fig. 2). This means that the whole electron population enters the slow cooling regime, and the measured low-energy photon index is close to the expected value  $-\frac{p+1}{2}$  (-1.75 for p = 2.5) of the intermediate branch between  $\nu'_{\rm m}$  and  $\nu'_{\rm c}$  in this case (Sari et al. 1998). As expected the radiative efficiency falls in this region, which cannot correspond to the usual conditions during the GRB prompt emission. Note that a non-negligible background magnetic field can rapidly become dominant in this regime, which would affect the final spectral shape (see Zhou et al. 2023).

#### 3.2. The high-energy component

To investigate the high-energy component of the spectrum, lines of constant ratio of the inverse Compton luminosity over the synchrotron luminosity  $L_{\rm ic}/L_{\rm syn}$  are also plotted in Fig. 3. In agreement with Fermi/LAT observations (Ajello et al. 2019), this figure focus on cases where the inverse Compton component is not dominant (therefore cases with inverse Compton scatterings in Thomson regime (large  $Y_{\text{Th}}$ , low  $w_{\text{m}}$ ) are not shown). Interestingly, the region of steepest synchrotron spectra shows a large diversity of  $L_{\rm ic}/L_{\rm syn}$  ratios, depending on the regime of inverse Compton scatterings. Largest ratios  $L_{\rm ic}/L_{\rm syn} \simeq 0.1$ -1 are obtained for large  $Y_{\text{Th}}$  and  $w_{\text{m}} \leq Y_{\text{Th}}$  (Fig. 3, panels a, c, e). Much smaller values are obtained if  $Y_{\rm Th}$  is small  $(L_{\rm ic}/L_{\rm syn} \simeq 10^{-2}$ - $10^{-1}$  in panel b) or if the Klein-Nishina reduction becomes strong  $(L_{\rm ic}/L_{\rm syn} \simeq 10^{-3} \cdot 10^{-2}$  in panel d). This may explain the observed diversity revealed by the Fermi satellite: during the prompt phase, the ratio of the fluence at high energy (0.1-100 GeV) measured by the LAT instrument over the fluence at low energy (10 keV-1 MeV) measured by the GBM instrument is typically in the range  $10^{-2} - 1$  in GRBs detected by the LAT (see Fig. 15 in the second Fermi-LAT GRB catalog, Ajello et al. 2019), with probably even lower ratios for GBM bursts that are not detected by the LAT.

Current observations at very high energies (> 100 GeV) were attributed to the afterglow phase (MAGIC Collaboration et al. 2019; Abdalla et al. 2019; LHAASO Collaboration 2023). The future facilities, e.g. Cherenkov Telescope Array (CTA; Cherenkov Telescope Array Consortium et al. 2019) may open new perspectives to study the possible Synchrotron Self-Compton (SSC) component in prompt GRB spectra and impose better constraints on the parameters.

## 4. Exploring the physical conditions in the comoving frame of the emission region

#### 4.1. Impact of each physical parameter

The radiated spectrum in the comoving frame of the emitting region is entirely determined by five parameters already discussed in Bošnjak et al. (2009), namely the magnetic field  $B'_0$ , the adiabatic cooling time scale  $t'_{dyn}$ , the density of accelerated electrons  $n_e^{acc}$ , the minimum Lorentz factor of the accelerated electrons  $\Gamma_m$ 

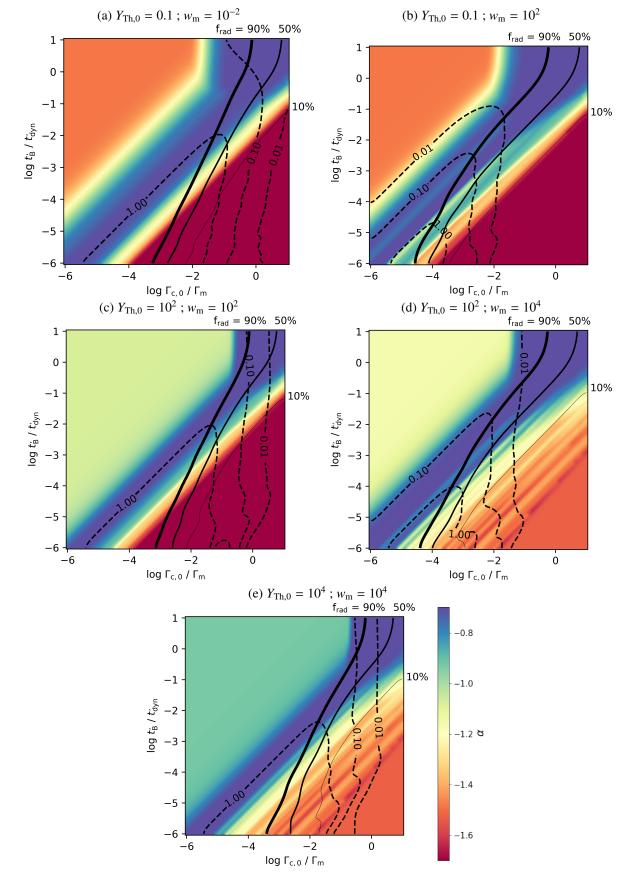


Fig. 3. Synchrotron emission within a decaying magnetic field: parameter space. In the  $t'_{\rm B}/t'_{\rm dyn}$  vs  $\Gamma_{\rm c,0}/\Gamma_{\rm m}$  plane, the value of the low-energy photon index  $\alpha$  of the synchrotron spectrum is color-coded. In this plane, the standard synchrotron spectrum with a constant magnetic field is at the top  $(t'_{\rm B} \rightarrow \infty)$ , with the fast cooling regime on the left ( $\Gamma_{\rm c,0} \ll \Gamma_{\rm m}$ ) and the marginally fast cooling on the right ( $\Gamma_{\rm c,0} \simeq \Gamma_{\rm m}$ ). Black solid lines indicate the limits of the high radiative efficiency region (thick:  $f_{\rm red} = 0.9$ ; thin:  $f_{\rm dad} = 0.5$ ; very thin:  $f_{\rm dad} = 0.1$ ). Contours of the inverse Compton/Synchrotron ratio  $L_{\rm ic}/L_{\rm syn}$  are plotted in black dashed lines. Each panel correspond to a set of values for the parameters  $Y_{\rm Th,0}$  and  $w_{\rm m}$  that govern the importance of inverse Compton scatterings and of Klein-Nishina corrections.

and the slope -p of their power-law distribution, to which must be added the timescale  $t'_{\rm B}$  when a possible magnetic field decay is considered. We adopt the same reference case for these quantities as in Bošnjak et al. (2009),  $B'_0 = 2000 \text{ G}, t'_{dvn} = 80 \text{ s},$  $n_{\rm e}^{\rm acc} = 4.1 \times 10^7 \,{\rm cm}^{-3}$ ,  $\Gamma_{\rm m} = 1600$ , and p = 2.5 (see their Fig. 6). This leads to  $\Gamma_{\rm c,0}/\Gamma_{\rm m} = 1.5 \times 10^{-3}$  (fast cooling). We then study the effect on the spectrum of each physical parameter by varying its value while keeping all other parameters constant. The results are shown in Fig. 4 (effect of  $\gamma_m$ ), Fig. 5 (effect of  $B'_0$ ), Fig. 6 (effect of  $t'_{dyn}$ ) and Fig. 7 (effect of  $n_e^{acc}$ ), either for a constant magnetic field (left panels in the figures) or for a decaying magnetic field with  $t'_{\rm B}/t'_{\rm dyn} = 10^{-3}$ . The panels with a constant magnetic field just reproduce the results in Fig. 6 of Bošnjak et al. (2009) for an easier comparison with the decaying case discussed here. As expected, the magnetic field decay leads to a clear increase of the low-energy photon index of the synchrotron component in most cases. We detail below the effect of each physical parameter.

Effect of the electron minimum Lorentz factor (Fig. 4). The peak energy of the synchrotron spectrum increases with  $\Gamma_m$ . Compared to the standard case, the magnetic field decay has two effects: (i) as expected the low-energy photon index increases, due to a larger effective critical Lorentz factor,  $\Gamma_{c,eff}/\Gamma_{c,0} \simeq$  $t'_{dyn}/t'_B = 10^3$  (see the steepening of the  $vu_v$  spectrum at low frequency in the top-right panel); (ii) in addition, the intensity of the IC component is increased. This is due to a longer synchrotron timescale. The effect is stronger for low values of  $\Gamma_m$  as the KN regime strongly limit the IC scatterings for higher synchrotron peak energies. Dashed lines indicate the limits of the regime of interest: the radiative efficiency becomes too low for small electron Lorentz factor (slow cooling), and the optically thin assumption is not valid anymore for very large electron Lorentz factor, due to the production of pairs by high-energy photons.

Effect of the magnetic field (Fig. 5). When  $B'_0$  decreases, the efficiency of IC scatterings increases (lower Compton parameter, Eq. (12)) but the peak energy of the synchrotron spectrum also decreases, so that the lowest values of  $B'_0$  correspond to a low radiative efficiency (slow cooling, dashed lines). The IC component is dominant in this case (Thomson regime), which is unlikely in GRB spectra (Bošnjak et al. 2009; Piran et al. 2009). For higher values of the magnetic field, the KN regime limits the intensity of the IC component at high-energy but contributes to the steepening of the low-energy synchrotron slope in the  $v u_v$  spectrum (Nakar et al. 2009; Bošnjak et al. 2009; Daigne et al. 2011). Compared to the standard case, the magnetic field decay has two effects: (i) the expected increase of the low-energy photon index in the synchrotron component; (ii) an increased intensity of the high-energy IC component, due to lower effective magnetic field energy density.

Effect of the dynamical timescale (Fig. 6). The dynamical timescale directly impacts the critical Lorentz factor  $\Gamma_{c,0}$  (Eq. (2)), and therefore the radiative regime of electrons. To avoid a low radiative efficiency, electrons should be in fast cooling, which constraints  $t'_{dyn}$  to be greater than the synchrotron timescale  $t'_{syn}(\Gamma_m)$ , equal to 0.12 s in the reference case. The lowest values of  $t'_{dyn}$  in the left panel of Fig. 6 therefore correspond to the marginally fast cooling, with an increase of the low-energy photon index. Compared to the standard case, the magnetic field

decay leads again to the two expected effects: (i) the marginally fast cooling regime is more easily reached, with a clear increase of the low-energy photon index. This effect disappears for the largest values of  $t'_{\rm dyn}$  as  $\Gamma'_{\rm c,0}$  becomes very small; (ii) the intensity of the IC component at high energy is enhanced. The regime of interest remains limited by the condition on the radiative efficiency ( $f_{\rm rad} \gtrsim 50\%$  for  $t'_{\rm dyn} \gtrsim 1$  s) and by the increasing opacity due to secondary pairs (optically thick regime for  $t'_{\rm dyn} \gtrsim 8000$  s).

Effect of the density of accelerated electrons (Fig. 7). The intensity of the IC component at high energy increases with the electron density (Eq. (12)) but it saturates for the highest densities because of the pair production. The magnetic field decay has a similar effect at all densities, with a clear increase of the low-energy photon index of the synchrotron component.

#### 4.2. Consequences for the spectral evolution during the prompt GRB emission

During the prompt GRB phase, there are several emission zones in the relativistic ejecta, with possibly different physical conditions (which may evolve). Therefore some spectral evolution is expected, in agreement with observations. In particular, studies of bright, isolated pulses have demonstrated that there are typical patterns occurring in prompt GRB spectral evolution, e.g. the hard-to-soft evolution of peak energy  $E_p$  with time, the correlation between intensity and the peak energy  $E_p$ , and the lowenergy photon index  $\alpha$  evolving with  $E_p$  (see e.g. Ford et al. 1995; Crider et al. 1997; Peng et al. 2009; Lu et al. 2012; Hakkila et al. 2015; Yu et al. 2016).

In the context of synchrotron radiation with a decaying magnetic field, we expect from the discussion in the previous subsection that both the peak energy and the low-energy spectral slope should evolve together with the physical properties in the emission region. In order to model this spectral evolution, a specific internal dissipation process must be assumed in the relativistic ejecta. This is done here in the context of the internal shock model, following the approach described in Bošnjak et al. (2009).

# 4.2.1. Evolution of the physical conditions in internal shocks, and associated spectral evolution

We model a typical pulse in a GRB gamma-ray lightcurve produced by the emission of electrons accelerated in internal shocks resulting from the collision of a fast region with a Lorentz factor  $\Gamma_2$  and a slow region with a Lorentz factor  $\Gamma_1 < \Gamma_2$ . We study the same references cases as in Daigne et al. (2011); Bošnjak & Daigne (2014): we consider an ejection lasting  $t_w = 2 s$  with a constant injected kinetic power  $\dot{E} = 10^{54}$  erg/s and a Lorentz factor evolving from  $\Gamma_1 = 100$  to  $\Gamma_2 = 400$ . We assume that a fraction  $\epsilon_{e}$  of the energy dissipated in internal shocks is injected into non-thermal electrons that represent a fraction  $\zeta$  of all electrons, and that a fraction  $\epsilon_{\rm B}$  of the dissipated energy is injected in an amplified magnetic field of intensity  $B'_0$  in the acceleration site. The index of the power-law distribution of accelerated electrons is p = 2.5. Case (A) assumes  $\zeta = 3 \times 10^{-3}$  and  $\epsilon_{\rm B} = 1/3$ (high magnetic field, very weak inverse Compton emission) and case (B)  $\zeta = 10^{-3}$  and  $\epsilon_{\rm B} = 10^{-3}$  (low magnetic field). In both cases, the synchrotron component is dominant and peaks in the gamma-ray range. Without any magnetic field decay, case (A) corresponds to the standard fast-cooling synchrotron spectrum

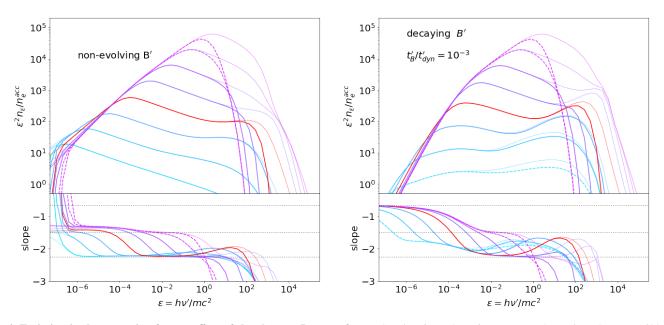


Fig. 4. Emission in the comoving frame: effect of the electron Lorentz factor. Starting from the reference case shown in red ( $\Gamma_m = 1600$ ,  $B'_0 = 2000$  G,  $n_{e,acc} = 4.1 \times 10^7$  cm<sup>-3</sup>,  $t_{dyn} = 80$  s), we plot the evolution of the spectrum when varying the electron Lorentz factor, either assuming a constant (left) or a decaying (right) magnetic field. The adopted values are  $\Gamma_m = 51$  (cyan), 160, 510, 1600, 5100,  $1.6 \times 10^4$ ,  $5 \times 10^4$ ,  $1.6 \times 10^5$  (magenta). The spectra obtained when pair production and synchrotron self-absorption are not included are shown in thin lines. Dashed lines show the spectra that do not satisfy the conditions for transparency ( $\tau_T < 0.1$ ), or are radiatively inefficient ( $f_{rad} < 50\%$ ).

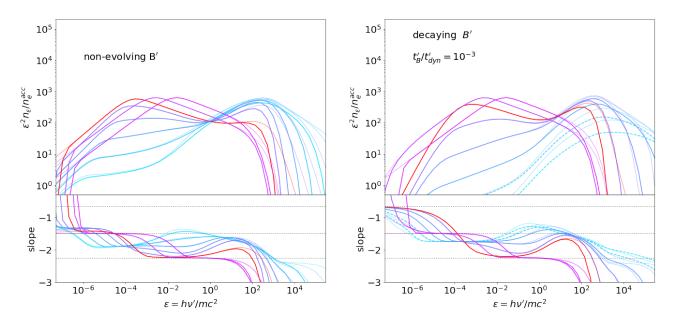


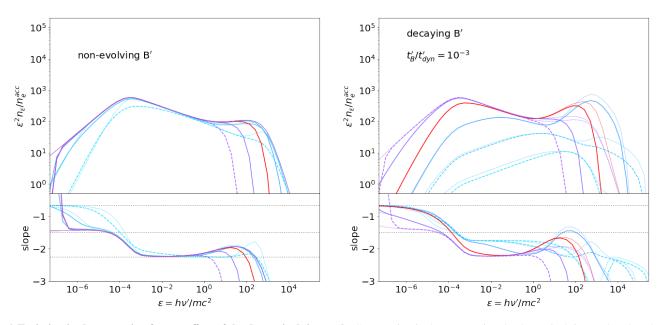
Fig. 5. Emission in the comoving frame: effect of the magnetic field. Same as in Fig.4, now varying the initial magnetic field. The adopted values are  $B'_0$  [G] = 6 (cyan), 20, 63, 200, 632, 2000,  $2 \times 10^4$ ,  $2 \times 10^5$  (magenta).

with  $E_{\rm p} \simeq 700 \,\text{keV}$  and  $\alpha = -3/2$  and case (B) to a harder spectrum with  $E_{\rm p} \simeq 800 \,\text{keV}$  and  $\alpha \simeq -1$ , due to the effect of IC scatterings in Klein-Nishina regime.

We show in Fig. 8 and Fig. 9 the same cases, where the effect of a decaying magnetic field is now included, assuming  $t'_{\rm B}/t'_{\rm dyn} = 10^{-4}$  in case (A) and  $10^{-3}$  in case (B). Lightcurves in different energy channels (covering the spectral range of the *Fermi*/GBM and LAT instruments) are plotted in the left panel and the time-evolving spectrum is plotted in the right panel. In addition, the evolution of the parameters governing the synchrotron and IC regime, namely  $\Gamma_{c,0}/\Gamma_m$ ,  $Y_{\rm Th}$  and  $w_m$  are plotted on the top-left panel, and the photon index is plotted in the

bottom-right panel. With our choice of timescales for the magnetic field decay, the condition given by Eq. (3) is fulfilled in both cases at the maximum of the pulse. As expected, the low-energy  $\nu F_{\nu}$  spectrum is much steeper when including the magnetic field decay, with  $\alpha \simeq -0.8$  in both cases.

We observe in addition a clear spectral evolution during the pulse, with both the peak energy and the low-energy photon index evolving from the rise to the peak of the pulse, and then from the peak to the decay, with a general hard-to-soft trend. Finally, the inverse Compton emission becomes efficient even in case (A) during the decay phase, leading in both cases to a slightly de-



**Fig. 6. Emission in the comoving frame: effect of the dynamical timescale.** Same as in Fig.4, now varying the dynamical timescale. The adopted values are  $t_{dyn}$  [s] = 0.08 (cyan), 0.8, 8, 80, 800, 8×10<sup>3</sup> (magenta).

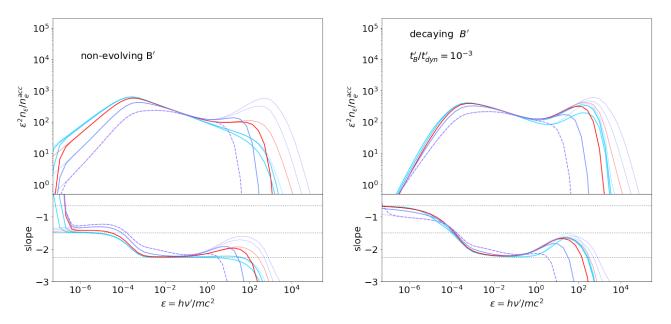


Fig. 7. Emission in the comoving frame: effect of the electron density. Same as in Fig.4, now varying the electron density. The adopted values are  $n_{e,acc}$  [cm<sup>-3</sup>] =  $4.1 \times 10^5$  (cyan),  $4.1 \times 10^6$ ,  $4.1 \times 10^7$ ,  $4.1 \times 10^8$ ,  $4.1 \times 10^9$  (magenta).

layed emission in the GeV range (see bottom-left panel in Fig. 8 and Fig. 9).

We note that all microphysics parameters ( $\epsilon_e$ ,  $\zeta$ , p,  $\epsilon_B$ ) are assumed here to be constant. Any evolution with the shock conditions would affect the details of observed spectral evolution, as discussed in Daigne & Mochkovitch (2003); Bošnjak & Daigne (2014). In addition, the ratio  $t'_B/t'_{dyn}$  has also been assumed to be constant for simplicity. We discuss this assumption in the next subsection.

#### 4.2.2. Evolution of the timescale of the magnetic field decay

In the fast cooling regime, typical electrons responsible for the peak and the low-energy part of the synchrotron spectrum cool and radiate on a timescale which is orders of magnitude above the plasma scale at their acceleration site, but orders of magnitude below the dynamical timescale of the ejecta. Then, they probe a magnetic field on a scale which is neither accessible to particle-in-cell simulations of the acceleration process (typically ~  $10^4$  plasma scales at maximum, see e.g. Keshet et al. 2009; Crumley et al. 2019) nor to large-scale MHD simulation of the propagating ejecta (e.g. Bromberg & Tchekhovskoy 2016). Therefore we do not have predictions for the realistic magnetic field structure to take into account for the synchrotron radiations in GRBs, that could be compared to the very simple prescription used in this paper (exponential decay) and the condition given by Eq. (3) on the decay scale.

The spectral evolution shown in Fig. 8 and Fig. 9 is computed assuming a constant ratio  $t'_B/t'_{dyn}$ , i.e. a strong correlation between the magnetic field decay timescale and the dynamical

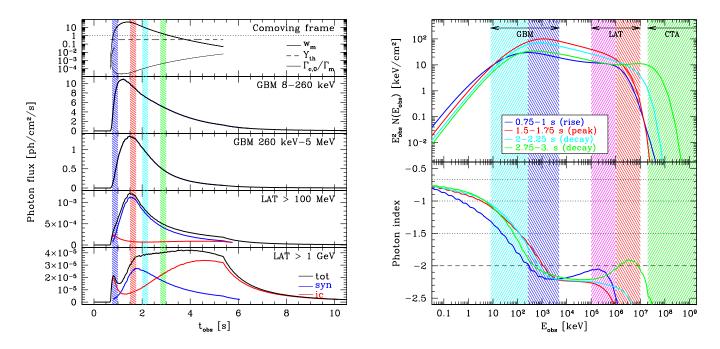


Fig. 8. Effect of a decaying magnetic field in the internal shock model: reference case A with  $t'_{\rm B}/t'_{\rm dyn} = 10^{-4}$ . Left: lightcurves in the GBM and LAT range. The top panel shows the evolution of the parameters  $w_{\rm m}$ ,  $Y_{\rm Th}$  and  $\Gamma_{\rm c,0}/\Gamma_{\rm m}$  in the comoving frame of the shocked material. Right: spectra in the four time bins indicated on the lightcurves and corresponding to the rise, the peak and the decay of the pulse.

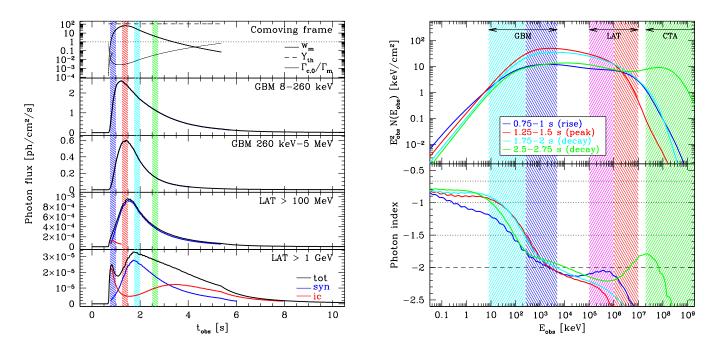


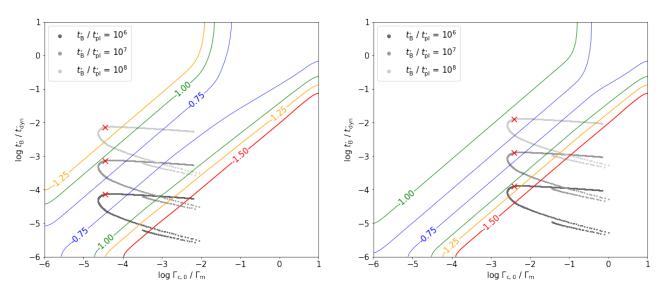
Fig. 9. Effect of a decaying magnetic field in the internal shock model: reference case B with  $t'_B/t'_{dvn} = 10^{-3}$ . Same as in figure 8.

timescale of the ejecta. Another possible assumption would be to consider a strong correlation between the decay scale and the plasma scale, such as a constant ratio  $t'_{\rm B}/t'_{\rm pl}$ , where  $ct'_{\rm pl}$  is the plasma electron skin depth, given by (see e.g. Pe'er & Zhang 2006):

$$t'_{\rm pl} = \frac{1}{\omega'_{\rm pl,e}} = \sqrt{\frac{\gamma_{\rm m} m_e}{4\pi e^2 n'_e}},$$
 (16)

where  $n'_{\rm e} = n'_{\rm p}$  is the comoving density. In agreement with Eq. (3), Pe'er & Zhang (2006) found that hard synchrotron spec-

trum in GRBs could be expected for  $t'_{\rm B}/t'_{\rm pl} \sim 10^5$ . If we assume a constant ratio  $t'_{\rm B}/t'_{\rm pl}$ , the spectral evolution should be affected as the ratio  $t'_{\rm B}/t'_{\rm dyn}$  is now evolving. For the two cases shown in Fig. 8 and Fig. 9, we plot in Fig. 10 the evolution of the physical conditions in the emission region in the  $t'_{\rm B}/t'_{\rm dyn}$  vs  $\Gamma_{\rm c,0}/\Gamma_{\rm m}$ plane relevant for understanding the regime of the synchrotron emission. This evolution is plotted for  $t'_{\rm B}/t'_{\rm pl} = 10^6$ ,  $10^7$  and  $10^8$ , which are intermediate values between the estimates considered by Pe'er & Zhang (2006) (~  $10^5$ ) and Piran (2005) (~  $10^9$ ).



**Fig. 10. Evolution of**  $t'_B/t'_{dyn}$  **and**  $\Gamma_{c,0}/\Gamma_m$  **during the pulse duration.** *Left:* The evolution for *case A*. The contour lines for values of  $\alpha = -1.5$ , -1.25, -1, -0.75 are shown, using the simulations obtained for  $Y_{\text{Th},0} = 0.1$ ;  $w_m = 10^2$  (adopted from the upper right plot on Fig. 3.). *Right:* The evolution for *case B*. The same contour lines are shown for  $\alpha$ , using the simulations obtained for  $Y_{\text{Th},0} = 10^2$ ;  $w_m = 10^2$  (adopted from the middle left plot on Fig. 3.). We overplotted (in gray lines) the values of  $t'_B/t'_{dyn}$  calculated using the parameters of the dynamical evolution ( $\Gamma_m$  and density in the comoving frame) for *case A* and *case B* and assuming a constant ratio  $t'_B/t'_{pl} = 10^6$ ,  $10^7$  or  $10^8$ . Red crosses show values at the maximum of the pulse, i.e. where the dissipated energy per unit mass obtains maximum.

This high ratio confirms that we probe here the evolution of the magnetic field on a scale which is much larger than the plasma scale<sup>2</sup> at the acceleration site. For comparison, lines of constant low-energy photon index  $\alpha = -1.5, -1.25, -1$  and -0.75 are also plotted, assuming  $Y_{\text{Th},0} = 0.1$  and  $w_{\text{m}} = 10^2$  in case A, and  $Y_{\text{Th},0} = 10^2$  and  $w_{\text{m}} = 10^2$  in case B, which are representative of the conditions close to the peak of the pulse (see top-left panels in Fig. 8 and Fig. 9). A red cross indicates the time where the dissipated energy per unit mass is maximum. Compared to a constant ratio  $t'_{\rm B}/t'_{\rm dvn}$ , which would correspond to an horizontal line in Fig. 10, we find that a correlation with the plasma scale leads to evolution allowing to stay for most of the pulse in the region with the hardest low-energy spectral slope. This comparison could be improved by taking into account the evolution of  $w_{\rm m}$  (and possibly  $Y_{\rm Th,0}$  if other microphysics parameters such as  $\epsilon_{\rm B}$  are also varying). We conclude that if the prompt GRB emission is produced by synchrotron radiation, the observed spectral evolution is most probably strongly affected by the unknown structure of the magnetic field at intermediate scales, but we do not pursue further this exploration in absence of realistic prescription.

### 5. Discussion and conclusions

If the prompt GRB emission is dominated by synchrotron radiation from electrons accelerated by internal shocks or reconnection above the photosphere, they must be in fast cooling regime to explain the observed huge luminosities and the high variability. Therefore their radiative timescale is much shorter than the

Article number, page 12 of 14

dynamical timescale  $t'_{dyn}$  of the ejecta, but is also much longer than the plasma scale  $t'_{pl}$  at the acceleration site. We have explored the effect on the emitted spectrum of a possible evolution of the magnetic field on such intermediate scales, which cannot currently be probed either by large scale MHD simulations, or by PIC simulations. In the absence of any available prediction for the evolution of the magnetic field at these scales, we have adopted a simple prescription with an exponential decay on a timescale  $t'_B$ , with  $t'_{pl} \ll t'_B \ll t'_{dyn}$ . Our detailed calculations, including not only the synchrotron radiation but also a detailed treatment of inverse Compton scatterings with Klein-Nishina corrections, as well as synchrotron self-absorption at low energy and pair production at high energy, show that such a decaying magnetic field has a strong impact on the emission, with a significant steepening of the low-energy part of the  $vF_v$ spectrum. These lead to three main results:

(1) Low-energy photon index  $\alpha$  in the soft gamma-ray range: a possible rapid magnetic field decay is a natural mechanism to reach the marginally fast-cooling regime (Daigne et al. 2011; Beniamini & Piran 2013) with  $\alpha$  close to -2/3 while maintaining a high radiative efficiency. The highest values of the low energy photon index,  $\alpha \simeq -2/3$ , are obtained in a broad region of the parameter space, where the magnetic field decays on a timescale intermediate between the radiative timescale of electrons at  $\Gamma_m$ and the dynamical timescale  $t'_{dyn}$ . Precisely, our numerical results show that the approximate condition for this marginal fast cooling regime is  $0.1 \Gamma_{c,0}/\Gamma_m \leq t'_B/t'_{dyn} \leq 10 \Gamma_{c,0}/\Gamma_m$ . This corresponds to a characteristic scale of the magnetic field decay which is typically  $\sim 7 - 8$  orders of magnitude above the plasma skin depth at the acceleration site, in agreement with the results of previous studies (Piran 2005; Pe'er & Zhang 2006). For a slower magnetic field decay,  $10 \Gamma_{c,0}/\Gamma_m \leq t'_B/t'_{dyn}$ , the effect of the magnetic field decay is much weaker. Then the low-energy photon index is in the range  $-3/2 \le \alpha \le -1$ , depending on the importance of inverse Compton scatterings in the Klein-Nishina regime. On the other hand, a much faster decay  $(t'_{\rm B}/t'_{\rm dyn} \leq 0.1 \,\Gamma_{\rm c,0}/\Gamma_{\rm m})$  can

<sup>&</sup>lt;sup>2</sup> In PIC simulations of electron-ion plasmas, results are usually plotted in units of the proton skin depth  $t'_{pl,p}$ . The ratio is  $t'_{pl,p}/t'_{pl} = \sqrt{\gamma_{m,p}m_p/\gamma_m m_e} \sim 0.1 - 10$  depending on the ratio of the fractions of accelerated protons and electrons, and the ratio of the fraction of the dissipated energy injected in protons and electrons. Therefore  $t'_B/t'_{pl,p}$  is also very high, and larger than the typical box size and duration of a PIC simulation.

lead to much flatter spectra ( $-2 < \alpha < -3/2$ ), as the whole electron population enters the slow cooling regime. This leads to a low radiative efficiency. A non negligible background magnetic field may however very well dominate the electron evolution in this specific regime (Zhou et al. 2023). We have shown that by varying the physical conditions in the emission region (electron Lorentz factor at injection, magnetic field, electron density, dynamical timescale), all these different regimes of the synchrotron fast-cooling can be explored.

(2) Spectral evolution. During the GRB prompt emission, synchrotron radiation is expected from accelerated electrons in different emission zones (e.g. shocks or reconnection sites), which leads to the observed diversity and variability of GRB light curves. In addition, the physical conditions in each emission zone can evolve, which naturally leads to some spectral evolution even within a single pulse. Such a spectral evolution is observed in the time-resolved spectral analysis of bright GRBs (see e.g. Yu et al. 2016). We have have shown some examples of the spectral evolution expected in the case of a pulse produced by an internal shock in Section 4.2: the peak energy and the low-energy photon index vary significantly during the rise and the decay of the pulse light curve. However the predicted evolution depends strongly on the assumed prescription for the characteristic scale of the magnetic decay. This prescription is very uncertain in the absence of simulations covering the full range of scales from the plasma scale at the acceleration site to the geometrical width of the ejecta. The results shown here are limited to the specific case where  $t'_{\rm B}$  is strongly correlated to the dynamical timescale  $t'_{\rm dyn}$ .

(3) High-energy emission: Fermi/LAT observations show some diversity regarding the prompt high-energy emission (Ajello et al. 2019): the ratio between the fluences in the 0.1-100 GeV and 10 keV-1 MeV channels ranges from ~  $10^{-2}$  to ~ 1 for the cases with a LAT detection (during the GBM time window). The synchrotron self-Compton component in Klein-Nishina regime is a natural candidate to explain this behaviour (Bošnjak et al. 2009). We have show here that it is also affected by a possible magnetic field decay in the emission zone. Indeed, the effective Compton parameter increases with time as the magnetic field decays. As discussed in Section 3, our exploration of the parameter space shows ratios of the intensity of these two components  $L_{\rm ic}/L_{\rm syn}$  ranging from very low values when the Klein-Nishina reduction is strong, to larger values of the order of  $L_{\rm ic}/L_{\rm syn} \simeq 0.1 - 1$ , in agreement with the observed diversity of the prompt high-energy component.

Our main conclusion is that *efficient* synchrotron radiation in a rapidly decaying magnetic field can reproduce low-energy photons indices ranging from  $\alpha = -3/2$  to -2/3, in agreement with the measured value in the majority of GRBs (see e.g. Goldstein et al. 2013; Gruber et al. 2014; Poolakkil et al. 2021). For instance, the peak spectrum of the GRBs in the best sample of the *Fermi*/GBM spectral catalog shows  $\alpha < -2/3$  in about 78% of cases, with a median value and 68% confidence level interof cases, with a median value and 68% confidence level interval  $\alpha = -1.30^{+0.77}_{-0.33}$  (Poolakkil et al. 2021), and the time-resolved spectral analysis of the brightest *Fermi/GBM* over the four first years show a median value  $\alpha = -0.77^{+0.27}_{-0.32}$  (Yu et al. 2016). We note that the measured value of  $\alpha$  is affected by the imposed shape of the phenomenological function used for the spectral fit, usually the Band function (Band et al. 1993). Oganesyan et al. (2017); Ravasio et al. (2018); Toffano et al. (2021); Poolakkil et al. (2023) obtain good spectral fits to several bright GRBs by adding a second break in the spectrum, often close to the peak energy, with low-energy photon indices close to -2/3 and -3/2, which is reminiscent of the marginally fast cooling regime naturally favored by the magnetic field decay described here. How-

ever, we also note that the theoretical synchrotron spectral shape cannot be directly compared to data, as it should be convoluted with the evolution of the physical conditions in the emission zone, which tends to smooth and broaden the spectral breaks, as illustrated in the simulations shown in Section 4.2 in the context of the internal shock model. Yassine et al. (2020) introduced the ISSM phenomenological function with four free parameters, which has a smoothly evolving photon index all along the soft gamma-ray range and fits well synthetic spectra produced by fast cooling synchrotron radiation in internal shocks. They find that the ISSM can usually fit at least as well than the Band function the spectra of a sample of 74 bright Fermi/GBM bursts, with a low-energy photon index  $\alpha < -2/3$  in 74% of cases. Finally we note that in all scenarios for the prompt emission where soft gamma-rays are produced by synchrotron radiation in the optically thin region, a weak quasi-thermal photospheric emission is also expected (see e.g. Hascoët et al. 2013). Guiriec et al. (2015, 2017); Li (2019) have shown that adding a weak thermal component in the spectral fit can also significantly affect the measured value of the low-energy photon index  $\alpha$  of the nonthermal component, usually by decreasing it. For a better comparison, it would be necessary in the future to be able to perform the spectral analysis of GRB data using directly a detailed synchrotron model as described in this paper, coupled to a dynamical calculation of the relativistic ejecta, and probably also including the contribution of the photospheric emission. This goes far beyond the scope of the present paper, and seems difficult to achieve in the short term. On the other hand, there are good short-term prospects for a better measurement of the prompt GRB spectrum, and especially the low-energy index  $\alpha$ , thanks to the SVOM mission to be launched in June 2024 (Wei et al. 2016), using the low-energy threshold at 4 keV of the ECLAIRs coded-mask telescope combined by the spectral range extending to 5 MeV of the GRM detectors (Bernardini et al. 2017).

Acknowledgements. The authors thank Robert Mochkovitch, Frédéric Piron and Martin Lemoine for fruitful discussions about this study. The research leading to these results has received funding (Ž.B.) from the European Union's Horizon 2020 Programme under the AHEAD2020 project (grant agreement n. 871158). F.D. acknowledges the Centre National d'Études Spatiales (CNES) for financial support in this research project.

#### References

- Abdalla, H., Adam, R., Aharonian, F., et al. 2019, Nature, 575, 464
- Ackermann, M., Ajello, M., Asano, K., et al. 2011, ApJ, 729, 114
- Ackermann, M., Ajello, M., Asano, K., et al. 2013, ApJS, 209, 11
- Acuner, Z., Ryde, F., Pe'er, A., Mortlock, D., & Ahlgren, B. 2020, ApJ, 893, 128
- Ajello, M., Arimoto, M., Axelsson, M., et al. 2019, ApJ, 878, 52
- Band, D., Matteson, J., Ford, L., et al. 1993, ApJ, 413, 281
- Barniol Duran, R., Bošnjak, Ž., & Kumar, P. 2012, MNRAS, 424, 3192
- Beloborodov, A. M. 2010, MNRAS, 407, 1033
- Beniamini, P. & Piran, T. 2013, ApJ, 769, 69
- Bernardini, M. G., Xie, F., Sizun, P., et al. 2017, Experimental Astronomy, 44, 113
- Bošnjak, Ž. & Daigne, F. 2014, A&A, 568, A45
- Bošnjak, Ž., Daigne, F., & Dubus, G. 2009, A&A, 498, 677
- Bromberg, O. & Tchekhovskoy, A. 2016, MNRAS, 456, 1739
- Bykov, A., Romansky, V., & Osipov, S. 2022, Universe, 8, 32
- Cherenkov Telescope Array Consortium, Acharya, B. S., Agudo, I., et al. 2019, Science with the Cherenkov Telescope Array
- Crider, A., Liang, E. P., Smith, I. A., et al. 1997, ApJ, 479, L39
- Crumley, P., Caprioli, D., Markoff, S., & Spitkovsky, A. 2019, MNRAS
- Daigne, F., Bošnjak, Ž., & Dubus, G. 2011, A&A, 526, A110
- Daigne, F. & Mochkovitch, R. 1998, MNRAS, 296, 275
- Daigne, F. & Mochkovitch, R. 2002, MNRAS, 336, 1271
- Daigne, F. & Mochkovitch, R. 2003, MNRAS, 342, 587
- Derishev, E. V. 2007, Ap&SS, 309, 157
- Derishev, E. V., Kocharovsky, V. V., & Kocharovsky, V. V. 2001, A&A, 372, 1071

Article number, page 13 of 14

- Drake, J. F., Swisdak, M., Che, H., & Shay, M. A. 2006, Nature, 443, 553
- Drenkhahn, G. & Spruit, H. C. 2002, A&A, 391, 1141
- Ford, L. A., Band, D. L., Matteson, J. L., et al. 1995, ApJ, 439, 307
- Geng, J.-J., Huang, Y.-F., Wu, X.-F., Zhang, B., & Zong, H.-S. 2018, ApJS, 234,
- Ghisellini, G., Celotti, A., & Lazzati, D. 2000, MNRAS, 313, L1
- Giannios, D. 2008, A&A, 480, 305

3

- Giannios, D. & Spruit, H. C. 2007, A&A, 469, 1
- Goldstein, A., Preece, R. D., Mallozzi, R. S., et al. 2013, ApJS, 208, 21
- Gottlieb, O., Liska, M., Tchekhovskoy, A., et al. 2022, ApJ, 933, L9
- Granot, J., Komissarov, S. S., & Spitkovsky, A. 2011, MNRAS, 411, 1323
- Gruber, D., Goldstein, A., Weller von Ahlefeld, V., et al. 2014, ApJS, 211, 12
- Guiriec, S., Gehrels, N., McEnery, J., Kouveliotou, C., & Hartmann, D. H. 2017, ApJ, 846, 138
- Guiriec, S., Mochkovitch, R., Piran, T., et al. 2015, ApJ, 814, 10
- Hakkila, J., Lien, A., Sakamoto, T., et al. 2015, ApJ, 815, 134
- Hascoët, R., Daigne, F., & Mochkovitch, R. 2013, A&A, 551, A124
- Keshet, U., Katz, B., Spitkovsky, A., & Waxman, E. 2009, ApJ, 693, L127
- Kobayashi, S., Piran, T., & Sari, R. 1997, ApJ, 490, 92
- Kumar, P., Hernández, R. A., Bošnjak, Ž., & Barniol Duran, R. 2012, MNRAS, 427. L40
- Lemoine, M. 2013, MNRAS, 428, 845
- Lemoine, M., Li, Z., & Wang, X.-Y. 2013, MNRAS, 435, 3009
- LHAASO Collaboration. 2023, Science, 380, 1390
- Li, L. 2019, ApJS, 245, 7
- Lu, R.-J., Wei, J.-J., Liang, E.-W., et al. 2012, ApJ, 756, 112
- MAGIC Collaboration, Acciari, V. A., Ansoldi, S., et al. 2019, Nature, 575, 455
- Marcowith, A., Ferrand, G., Grech, M., et al. 2020, Living Reviews in Computational Astrophysics, 6, 1
- McKinney, J. C. & Uzdensky, D. A. 2012, MNRAS, 419, 573
- Medvedev, M. V., Fiore, M., Fonseca, R. A., Silva, L. O., & Mori, W. B. 2005, ApJ, 618, L75
- Nakar, E., Ando, S., & Sari, R. 2009, ApJ, 703, 675
- Oganesyan, G., Nava, L., Ghirlanda, G., & Celotti, A. 2017, ApJ, 846, 137
- Panaitescu, A. 2019, ApJ, 886, 106
- Pe'er, A. 2008, ApJ, 682, 463
- Pe'er, A. & Zhang, B. 2006, ApJ, 653, 454
- Peng, Z. Y., Ma, L., Zhao, X. H., et al. 2009, ApJ, 698, 417
- Piran, T. 2005, in American Institute of Physics Conference Series, Vol. 784, Magnetic Fields in the Universe: From Laboratory and Stars to Primordial Structures., ed. E. M. de Gouveia dal Pino, G. Lugones, & A. Lazarian, 164-174
- Piran, T., Sari, R., & Zou, Y.-C. 2009, MNRAS, 393, 1107
- Poolakkil, S., Preece, R., Fletcher, C., et al. 2021, ApJ, 913, 60
- Poolakkil, S., Preece, R., & Veres, P. 2023, ApJ, 959, 91
- Preece, R. D., Briggs, M. S., Mallozzi, R. S., et al. 1998, ApJ, 506, L23
- Ravasio, M. E., Oganesyan, G., Ghirlanda, G., et al. 2018, A&A, 613, A16
- Rees, M. J. & Meszaros, P. 1994, ApJ, 430, L93
- Rees, M. J. & Mészáros, P. 2005, ApJ, 628, 847
- Rossi, E. & Rees, M. J. 2003, MNRAS, 339, 881
- Ryde, F., Pe'er, A., Nymark, T., et al. 2011, MNRAS, 415, 3693 Samuelsson, F., Lundman, C., & Ryde, F. 2022, ApJ, 925, 65
- Sari, R., Narayan, R., & Piran, T. 1996, ApJ, 473, 204
- Sari, R. & Piran, T. 1997, ApJ, 485, 270 Sari, R., Piran, T., & Narayan, R. 1998, ApJ, 497, L17
- Silva, L. O., Fonseca, R. A., Tonge, J. W., et al. 2003, ApJ, 596, L121
- Sironi, L. & Spitkovsky, A. 2014, ApJ, 783, L21
- Sironi, L., Spitkovsky, A., & Arons, J. 2013, ApJ, 771, 54
- Spruit, H. C., Daigne, F., & Drenkhahn, G. 2001, A&A, 369, 694
- Tchekhovskoy, A., McKinney, J. C., & Narayan, R. 2008, MNRAS, 388, 551 Tchekhovskoy, A., Narayan, R., & McKinney, J. C. 2010, New A, 15, 749
- Thompson, C. 1994, MNRAS, 270, 480
- Toffano, M., Ghirlanda, G., Nava, L., et al. 2021, A&A, 652, A123
- Uhm, Z. L. & Zhang, B. 2014, Nature Physics, 10, 351
- Vanthieghem, A., Lemoine, M., Plotnikov, I., et al. 2020, Galaxies, 8, 33
- Vurm, I. & Beloborodov, A. M. 2016, ApJ, 831, 175
- Wang, K. & Dai, Z.-G. 2021, Galaxies, 9, 68
- Wang, X.-Y., Li, Z., Dai, Z.-G., & Mészáros, P. 2009, ApJ, 698, L98
- Wei, J., Cordier, B., Antier, S., et al. 2016, arXiv e-prints, arXiv:1610.06892
- Yassine, M., Piron, F., Daigne, F., et al. 2020, A&A, 640, A91
- Yassine, M., Piron, F., Mochkovitch, R., & Daigne, F. 2017, A&A, 606, A93
- Yu, H.-F., Preece, R. D., Greiner, J., et al. 2016, A&A, 588, A135
- Zhang, B. & Yan, H. 2011, ApJ, 726, 90
- Zhao, X., Li, Z., Liu, X., et al. 2014, ApJ, 780, 12
- Zhou, L., Lin, D.-B., Yang, X., et al. 2023, ApJ, 957, 109
- Zou, Y.-C., Piran, T., & Sari, R. 2009, ApJ, 692, L92