### Anapole moment of neutrinos and radioactive sources near liquid xenon detectors

Gonzalo Herrera and Patrick Huber

Center for Neutrino Physics, Department of Physics, Virginia Tech, Blacksburg, VA 24061, USA

We show that placing a radioactive source such as  $^{51}$ Cr near a liquid xenon detector may allow to detect the contribution induced by the anapole moment to neutrino-electron scattering in the Standard Model. Although the anapole moment of neutrinos induces a scattering rate with the same spectral shape as the neutral and charged current contributions, exposures of  $\sim 10$  tonne  $\times$  year at XENONnT or XLZD may be enough to accumulate sufficient statistics. We also discuss a simple model where the anapole moment of neutrinos is shifted with respect to the SM expectation, further demonstrating how a potential measurement of the anapole moment of neutrinos would allow to constrain new physics.

### INTRODUCTION

Although neutrinos are electrically neutral in the Standard Model (SM), the Lorentz and gauge symmetries permit a magnetic, electric and anapole moment at one-loop [1-3]. Multiple studies have been dedicated to investigate the phenomenological consequences of the magnetic and electric moment of neutrinos, E.g [4-20]. However, current probes are yet far from being able to probe the expected values in the SM, which are tiny due to their proportionality to the neutrino mass [21, 22]. The anapole moment was however not so widely explored. Proven to be a gauge invariant quantity, its expected value for neutrinos in the SM is well known [23–27]. Bounds on its value from reactor and solar neutrino experiments have been derived, lying remarkably close to the SM prediction, just roughly 1 to 2 orders of magnitude below depending on the experiment under consideration [18, 28– 33].

We propose to place radioactive neutrino sources such as <sup>51</sup>Cr near liquid xenon detectors to search for the neutrino anapole moment. The monoenergetic neutrino flux of a MCi <sup>51</sup>Cr source placed at 1-10 meters from the detector can exceed the solar neutrino flux by orders of magnitude, which may allow to detect electronic recoil rates sensitive to the neutrino anapole moment with current and near future planned experimental exposures at large volume liquid xenon experiments [34, 35].

Furthermore, we discuss a model where neutrinos may acquire enhanced or suppressed anapole moments with respect to the SM, due to their one-loop mixing with a dark photon, under which new light dark sector particles are charged. In this manner, we show how a future measurement of the neutrino anapole moment may allow to constrain new physics.

## NEUTRINO-ELECTRON SCATTERING RATE IN LIQUID XENON

Diagonal neutrino interactions induced by an anapole moment arise from the Lagrangian

$$\mathcal{L} = \frac{a_{\alpha}}{2} \overline{\nu_{\alpha}} \gamma^{\mu} \gamma_5 \nu_{\alpha} \partial^{\nu} F_{\mu\nu}, \tag{1}$$

with  $\alpha = e, \mu, \tau$ . In the SM,

$$a_{\alpha}^{\rm SM} \simeq \frac{G_F}{24\sqrt{2}\pi^2} \left(3 - 2\log\frac{m_{\alpha}^2}{m_W^2}\right)$$
 (2)

which yields values of the diagonal anapole moment of neutrinos of  $a_{ee}^{\rm SM}=6.8\times10^{-34}~{\rm cm^2},~a_{\mu\mu}^{\rm SM}=4\times10^{-34}~{\rm cm^2},$  and  $a_{\tau\tau}^{\rm SM}=2.5\times10^{-34}~{\rm cm^2}$  [3, 25].

Neutrinos with flavor  $\alpha$  predominantly interact with the electrons in the atom elastically  $\nu_{\alpha}e^{-} \rightarrow \nu_{\alpha}e^{-}$ . We approximate the elastic differential scattering cross section with the electrons in the atom as

$$\frac{d\sigma_{\alpha}}{dT} = \sum_{k=1}^{Z} \theta \left( T - E_{\text{bind}}^{a} \right) \frac{d\sigma_{\nu_{\alpha} e_{k}^{-} \to \nu_{\alpha} e_{k}^{-}}^{\text{free}}}{dT}, \quad (3)$$

where T is the recoiling kinetic energy of the electron,  $\frac{d\sigma^{\text{free}}}{dT}$  is the scattering cross-section with a free electron, and  $E^a_{\text{bind}}$  is the binding energy of the electron  $k=1\ldots Z$ , with Z the atomic number of the atom.

The free neutrino-electron scattering cross section induced by the anapole moment can be parametrized by means of a redefinition of the weak mixing angle

$$\sin^2 \theta_W \to \sin^2 \theta_W \left( 1 - 2m_W^2 a_\alpha \right), \tag{4}$$

and the diagonal electroweak neutrino-electron scattering cross section reads [36]

$$\frac{d\sigma_{\alpha}}{dT} = \frac{2G_F^2 m_e}{\pi} \left[ g_{L,\alpha}^2 + g_{R,\alpha}^2 \left( 1 - \frac{T}{T_{\nu}} \right)^2 - g_{L,\alpha} g_{R,\alpha} \frac{m_e T}{T_{\nu}^2} \right], \tag{5}$$

where  $g_{L,e} = (g_V + g_A)/2 + 1$ ,  $g_{L,\mu} = g_{L,\tau} = (g_V + g_A)/2$ , and  $g_R = (g_V - g_A)/2$ , with  $g_V = -1/2 + 2\sin^2\theta_W$ , and  $g_A = -1/2$ . Now, we can calculate the differential recoil rate at liquid xenon detectors via

$$\frac{dR}{dT'} = N_T \mathcal{E} \sum_{\alpha} \int dT \int_{T_{\nu}^{\min}}^{T_{\nu}^{\max}} dT_{\nu} \frac{d\phi^{\alpha}}{dT_{\nu}} \frac{d\sigma_{\alpha}}{dT} \epsilon \left(T'\right) \lambda \left(T', T\right)$$
(6)

where the minimum neutrino energy needed to induce a

recoil of energy T is given by

$$T_{\nu}^{\min} = \frac{T + \sqrt{2m_eT + T^2}}{2},$$
 (7)

and  $T^{\rm max}$  corresponds to the maximum neutrino energy from  $\frac{d\phi^{\alpha}}{dT_{\nu}}$ , the neutrino flux arriving to the detector for each flavor. We will be considering the pp-chain solar electron neutrino flux [37], with survival probability of electron neutrinos of  $P_{ee} = 0.553$ . Further, we will consider the neutrino flux stemming from a  $^{51}\mathrm{Cr}$  source [38, 39]. The <sup>51</sup>Cr source produces electron neutrinos via the reaction  $^{51}\text{Cr} + e^- \rightarrow ^{51}\text{V} + \nu_e$  with a half-life of 27.7 days. The spectrum of electron neutrinos from a <sup>51</sup>Cr source consists of four monoenergetic lines with 0.427, 0.432, 0.747, and 0.752 MeV energies, with branching ratios of 0.09, 0.009, 0.816, and 0.085, respectively. We will be considering a  $^{51}$ Cr source with power 3 – MCi, and placed at 1 m from the detector, off-axis and at an intermediate height of the detector tank. We then simulate the average distance to the detector, using the dimensions of the XENONnT tank, with diameter at the base of 132.8 cm and height of 148.6 cm. In our set-up, we find an average distance of the source to the detector of 131.9 cm. The shielding of the XENONnT detector in LNGS is thin enough to allow a source to be placed 1 m from it at an intermediate height.

The measurement considered here can be done with either neutrinos or antineutrinos. The best available antineutrino source in the relevant energy range would be a nuclear reactor due to its extremely high antineutrino flux and low-energy spectrum. However, the detector needs to be deep underground to suppress cosmogenic backgrounds and there are no deep underground nuclear reactors. An intense beta decay radioactive source in the kCi range has been considered for Borexino [40] but there was an accident during the separation of the isotope from spent nuclear fuel [41]. Neutrino sources at the keV-MeV scale are either positron emitters or decay via electron capture. Electron capture sources are attractive since very little non-neutrino radiation is emitted, for a pure electron capture decay only a few Auger electrons and x-rays are emitted. This greatly facilitates radiation shielding and makes these sources overall much safer to handle. Also the resulting mono-energetic neutrino flux reduces systematic uncertainties significantly. Electron capture sources using <sup>51</sup>Cr [42, 43] and <sup>37</sup>Ar [44] have been used to calibrate the solar neutrino experiments GALLEX and SAGE and more recently a <sup>51</sup>Cr source has been used for the BEST experiment [45] to look for sterile neutrinos. Given this recent experience and the fact that <sup>37</sup>Ar requires a fast neutron flux and hence is considered challenging to produce, we will focus on a <sup>51</sup>Cr source; see also Refs. [38, 39, 46, 47]. We assume the same parameters as for the BEST source as detailed in Ref. [48], specifically we use an activity of 3.1 MCi. We also discuss how future liquid xenon experiments, with detector masses

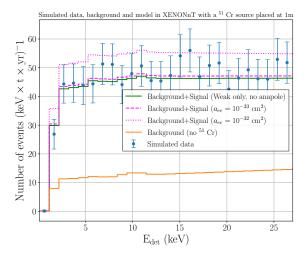


FIG. 1. Simulated ionization rate in XENONnT, including data with systematic uncertainty (blue), background model without the Chromium source (orange), background plus weak interaction contribution with the Chromium source (green) and signal model for different values of the anapole moment (magenta) in XENONnT with a <sup>51</sup>Cr source placed at an average distance of 131.9 cm from the detector (see main text for details).

as those proposed in the future XENON/DARWIN and LUX-ZEPLIN collaboration (XLZD) [49], could receive a sizable contribution in the scattering rate due to neutrino anapole moments during the lifetime of a single source of <sup>51</sup>Cr, corresponding to 27.7 days. The total number of target atoms is  $N_T = 6.02 \times 10^{29}/A$  per kg, with A the atomic mass of the detector atom in atomic units, and  $\mathcal{E}$  is the exposure in units of kg.yr.  $\epsilon(T')$  is the detector efficiency in terms of the reconstructed energy T', and  $\lambda(T',T)$  is a normalized Gaussian smearing function to account for the detector energy resolution [34, 35, 50]. The integration limits over recoil energy are determined by the energy threshold and maximum energy within the region of interest of the experiment. We point our that the sensitivity to the anapole moment of neutrinos could be significantly increased if these experiments extended their region of interest towards larger energies than currently, which is  $\sim 70 \text{ keV}$ . Finally, using the XENONnT, LUX-ZEPLIN or PANDAX-4T efficiency functions, energy resolution and exposure [34, 35, 51], we can calculate the total rate. These are very similar for the aforementioned experiments, so for concreteness we will use the experimental factors from the XENONnT experiment.

### SENSITIVITY TO THE ELECTRON NEUTRINO ANAPOLE MOMENT

First, we will simulate the binned data and background of the XENONnT experiment with a  $^{51}$ Cr source placed

off-axis at 1m from the detector, including the weak interaction rate of neutrinos from the radioactive source. We will neglect additional backgrounds that may arise from the source impurities, and assume that the dominant backgrounds are the same as current ones at the XENONnT experiment. The data is normalized to an exposure of 1 keV  $\times$  tonne  $\times$  yr. We use the background model at XENONnT from [52], with same energy threshold, and simulate the data from a Poissonian distribution of this background model plus the weak interaction rate from neutrinos from the Chromium source, fixing at this level of the analysis  $\sin^2 \theta_W = 0.231$ . We consider the statistical uncertainty of the simulated data only, implicitly assuming that the systematic uncertainties are very small. We perform this calculation for the process  $\nu_e e \rightarrow \nu_e e$ , via the SM neutral and charged current contributions and via the anapole moment. As expected, the anapole moment contribution presents the same spectral shape as the W/Z mediated contribution, which requires large statistics to differentiate both components within systematic errors. Due to the larger neutrino flux from <sup>51</sup>Cr, we find that the recoil rate is enhanced with respect to the solar one by roughly a factor of  $\sim 19.5$ , and extends towards larger energies. This yields sizable number of events induced from a neutrino anapole moment in the detector for tonne  $\times$  year exposures, within current reach of XENONnT.

Figure 1 shows the simulated data and background model in XENONnT, including the contributions from the anapole moment of electron neutrinos with different values. As can be appreciated in the plot, for this exposure, the statistical uncertainty eclipses any differences in the ionization rates induced by the value of the anapole moment expected in the SM. However, if the anapole moment became larger due to Beyond the SM contributions, it could be detectable with  $\sim$  tonne  $\times$  year exposures. In the following, we demonstrate that with sufficiently large exposures, the statistical uncertainty may not mask the differences in the recoil rate, due to their scaling with the exposure  $\mathcal E$  as  $\sigma \sim \sqrt{\mathcal E}$ , while the rate induced by the anapole moment scales linearly  $N_{\rm exp} \sim \mathcal E$ .

We will derive projected constraints on the diagonal anapole moment of electrons neutrinos,  $a_{ee}$ , from a non observation of an excess of events in a simulation of a future XENONnT experiment exposed to a Chromium source. We will perform a reduced binned  $\chi^2$  analysis in the region of interest of XENONnT, where the  $\chi^2$  function is defined as

$$\chi^{2} = \sum_{i} \frac{(N_{\text{obs}} - N_{\text{bck}} - N_{\text{exp}}(a_{ee}, \sin^{2}\theta_{W}, u_{Cr}))^{2}}{\eta_{i}^{2}}$$

and the index *i* runs over all bins in the experiment,  $N_{\rm obs}$  is the number of simulated observed events at XENONnT,  $N_{\rm bck}$  is the background model without the  $^{51}{\rm Cr}$  source, and  $\eta$  is the statistical uncertainty on the observed number of events.  $N_{\rm exp}(a_{ee},\sin^2\theta_W,u_{Cr}))$  is the

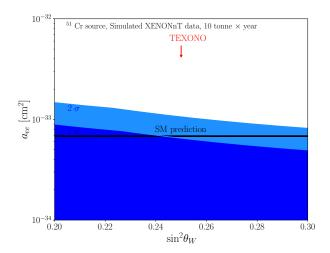
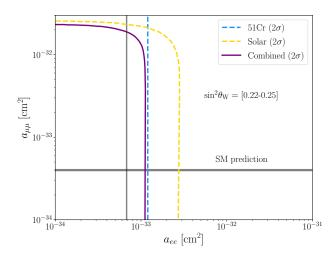


FIG. 2.  $1\sigma$  and  $2\sigma$  level contours on the electron neutrino anapole moment with XENONnT and a  $^{51}$ Cr source, and a exposure of 10 tonne × year. The strongest limit on the neutrino anapole moment from TEXONO,  $a_{ee} \leq 5.5 \times 10^{-33}$  cm<sup>2</sup>, is shown as a red arrow [29]. For comparison, we show the SM prediction on the electron neutrino anapole moment as a black line.

number of expected events from neutrino-electron scattering induced by the flux of neutrinos produced at the Chromium source, which depends on the precise value of the weak mixing angle, which is uncertain, on the uncertainty on the purity of the Chromium source  $u_{Cr}$ , which is also uncertain, and on the electron neutrino anapole moment itself  $a_{ee}$ . In reality, the off-diagonal anapole moments of the electron neutrinos from the Chromium source, and the muonic and tauonic anapole moments of solar neutrinos would also induce scatterings in the detector. For the SM predicted values of the neutrino anapole moment, we find those contributions to be subdominant, so we will neglect them in the rest of the analysis. We can derive an upper limit on the uncertain parameters of the  $\chi^2$  function with the desired significance  $\sigma$  and degrees of freedom d.o.f as [53]

$$\chi^2(a_{ee}, \sin^2 \theta_W, u_{Cr}) - \chi^2_{\min} \le \chi^2_{\sigma, \text{d.o.f}}$$
 (8)

where  $\chi^2_{\rm min}$  is the minimum of the function over all parameters, and  $\chi^2_{\sigma,{\rm d.o.f}}$  is obtained from the statistical distribution. In practice, we will constrain only the anapole moment and weak mixing angle together, and we will minimize our  $\chi^2$  over the uncertainty in the purity of the Chromium source, which we will take conservatively large, of 10%. In Figure 2, we show the  $1\sigma$  (light blue) and  $2\sigma$  level (dark blue) contour regions spanning in the parameter space of electron neutrino anapole moment vs weak mixing angle, from a simulated XENONnT experiment with 10 tonne  $\times$  years, with a  $^{51}$  Cr source, and considering statistical uncertainties only. It can be seen that the electron neutrino anapole moment could



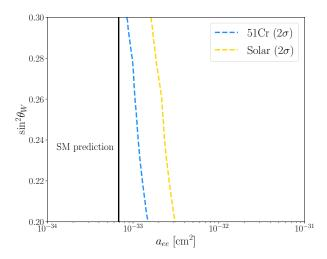


FIG. 3. Left plot:  $2\sigma$  sensitivity on the combination of electron neutrino anapole moment and muon neutrino anapole moment with XENONnT. The sensitivity is derived from the combination of a  $^{51}$ Cr source, and a exposure of 10 tonne  $\times$  year, and a run without the Chromium source, but considering a solar neutrino flux with a exposure of 195 tonne years, which would yield comparable rates to the Chromium source with 10 tonne  $\times$  year. The solid black lines indicate the SM predictions for the diagonal anapole moment of electron neutrinos and muon neutrinos. Right plot:  $2\sigma$  sensitivity from the  $^{51}$ Cr source with an exposure of 10 tonne  $\times$  yr (blue), and from solar neutrinos with an exposure of 195 tonne  $\times$  years (orange), on the parameter space of electron neutrino anapole moments and the weak mixing angle. The SM predictions for the anapole moments are shown as vertical and horizontal lines.

be tested at the  $1\sigma$  level in this experimental set up. We consider a range of values of the weak mixing angle spanning well beyond the current uncertainty range obtained from low-energy reactor neutrino experiments [54]. It is clear that the SM expected value of the neutrino anapole moment is detectable in our experimental set-up, despite the uncertainty on the weak mixing angle.

# SENSITIVITY TO THE COMBINATION OF ELECTRON AND MUON NEUTRINO ANAPOLE MOMENTS

In the following, we will work with an experimental set up consisting in a large exposure to the solar neutrino flux, of 10 times larger than the exposure to a  $^{51}\mathrm{Cr}$  source, and derive projected combined constraints on the electron neutrino anapole moment (present in both the solar and Chromium fluxes) and the muon neutrino anapole moment (present in the solar fluxes only). This is a plausible scenario if the Chromium source is operated during its half-life of  $\sim 1$  month, not being replaced, but the experiment continues to run for other  $\sim 20$  months being sensitive to the solar neutrino flux, not too far from current liquid xenon timing exposures.

In this case, we will minimize of  $\chi^2$  function over the range  $\sin^2 \theta_W = 0.22 - 0.25$ , beyond the uncertainty range from low-energy neutrino experiments [54], so our choice is conservative. In Figure 3, we show projected constraints in the parameter space of electron neutrino

anapole moment vs muon neutrino anapole moment. We find that the SM prediction for the electron neutrino anapole moment can be probed in this case at  $1\sigma$ , while the expected values of the muon neutrino are off from the  $2\sigma$  contours by a factor of  $\sim 1.4$ . The combination of the Chromium source and the solar neutrino flux with an exposure of  $\sim 19.5$  tonne  $\times$  years times larger allows to increase the sensitivity to the electron neutrino anapole moment by 20%.

In order to illustrate the constraining power that can be obtained from using a  $^{51}\mathrm{Cr}$  source, we also show in Figure 3 the individual projected constraints from solar neutrinos and the Chromium source with an exposure of solar neutrinos 19.5 times larger than the Chromium one. We perform this comparison in both parameters spaces of interest studied in this work. It can be clearly appreciated that the Chromium source allows for significantly stronger constraints on the electron neutrino anapole moment (a factor of  $\sim 4.4$ ) larger than the solar neutrino flux.

Finally, we discuss the possibility to constrain new physics in the neutrino sector via a future measurement of the neutrino anapole moment. For example, neutrinos may be coupled to new particles in the dark sector charged under a new U(1) symmetry, whose corresponding gauge boson mixes kinetically with the SM photon. Even though the neutrinos are not charged under this new symmetry, they may obtain dark moments at one-loop, and effective moments due to the kinetic mix-

ing with the SM photon. This would naturally induce neutrino-electron interactions via an effective anapole moment, that can be enhanced or suppressed with respect to the SM contribution. We do find configurations were the anapole moment is larger than in the SM, but it is more natural to obtain values smaller than the SM prediction. We refer the reader to the Appendix for a more detailed discussion of this model. A measurement of the anapole moment of the neutrino therefore can be a sensivite test of BSM physics.

#### CONCLUSIONS

We have shown that placing a  $^{51}$ Cr source nearby liquid xenon detectors may allow to detect the electron neutrino anapole moment predicted in the SM. The exposure required to achieve  $1\sigma$  sensitivity to the SM prediction of the neutrino anapole moment is about 10 tonne  $\times$  years, within reach of near future liquid xenon experiments such as XLZD. Combining the radioactive source with a 19.5 times larger exposure to the solar neutrino flux only could allow to increase the sensitivity closer to the  $2\sigma$  level. Other mobile neutrino sources such as modular reactors may give an even larger enhancement on the neutrino flux, and the corresponding required exposure would be smaller. We leave this task for future investigation.

Furthermore, we have discussed how a future measurement of the anapole moment will allow to constrain new physics in the neutrino sector. In particular, we have discussed that active neutrinos can acquire a dark anapole moment at one-loop, and the kinetic mixing of the dark ultralight or massless gauge boson and the SM photon generates an effective anapole moment for the neutrinos. We have shown that new particles in the loop can enhance or suppress the anapole moment with respect to the SM contribution, which would allow to constrain models with light millicharged particles, which also couple to neutrinos.

### ACKNOWLEDGMENTS

We are grateful to Ian M. Shoemaker and Garv Chauhan for useful discussions. The work was supported by the U.S. Department of Energy Office of Science under award number DE-SC0020262.

- [1] J. F. Nieves, Phys. Rev. D 26, 3152 (1982).
- [2] B. Kayser, Phys. Rev. D **26**, 1662 (1982).
- [3] C. Giunti and A. Studenikin, Rev. Mod. Phys. 87, 531 (2015), arXiv:1403.6344 [hep-ph].
- [4] A. Cisneros, Astrophys. Space Sci. 10, 87 (1971).

- [5] G. Barbiellini and G. Cocconi, Nature 329, 21 (1987).
- [6] W. Grimus and P. Stockinger, Phys. Rev. D 57, 1762 (1998), arXiv:hep-ph/9708279.
- [7] G. G. Raffelt, Phys. Rept. **320**, 319 (1999).
- [8] A. Studenikin, EPL 107, 21001 (2014), [Erratum: EPL 107, 39901 (2014), Erratum: Europhys.Lett. 107, 39901 (2014)], arXiv:1302.1168 [hep-ph].
- [9] J.-W. Chen, H.-C. Chi, H.-B. Li, C. P. Liu, L. Singh, H. T. Wong, C.-L. Wu, and C.-P. Wu, Phys. Rev. D 90, 011301 (2014), arXiv:1405.7168 [hep-ph].
- [10] B. C. Canas, O. G. Miranda, A. Parada, M. Tortola, and J. W. F. Valle, Phys. Lett. B **753**, 191 (2016), [Addendum: Phys.Lett.B **757**, 568–568 (2016)], arXiv:1510.01684 [hep-ph].
- [11] C.-C. Hsieh, L. Singh, C.-P. Wu, J.-W. Chen, H.-C. Chi, C. P. Liu, M. K. Pandey, and H. T. Wong, Phys. Rev. D 100, 073001 (2019), arXiv:1903.06085 [hep-ph].
- [12] D. Aristizabal Sierra, O. G. Miranda, D. K. Papoulias, and G. S. Garcia, Phys. Rev. D 105, 035027 (2022), arXiv:2112.12817 [hep-ph].
- [13] A. N. Khan, Phys. Lett. B 837, 137650 (2023), arXiv:2208.02144 [hep-ph].
- [14] A. N. Khan, Nucl. Phys. B 986, 116064 (2023), arXiv:2201.10578 [hep-ph].
- [15] M. Atzori Corona, W. M. Bonivento, M. Cadeddu, N. Cargioli, and F. Dordei, Phys. Rev. D 107, 053001 (2023), arXiv:2207.05036 [hep-ph].
- [16] P. Coloma, P. Coloma, M. C. Gonzalez-Garcia, M. C. Gonzalez-Garcia, M. Maltoni, M. Maltoni, J. a. P. Pinheiro, J. a. P. Pinheiro, S. Urrea, and S. Urrea, JHEP 07, 138 (2022), [Erratum: JHEP 11, 138 (2022)], arXiv:2204.03011 [hep-ph].
- [17] P. Coloma, I. Esteban, M. C. Gonzalez-Garcia, L. Lariz-goitia, F. Monrabal, and S. Palomares-Ruiz, JHEP 05, 037 (2022), arXiv:2202.10829 [hep-ph].
- [18] S. K. A., A. Majumdar, D. K. Papoulias, H. Prajapati, and R. Srivastava, Phys. Lett. B 839, 137742 (2023), arXiv:2208.06415 [hep-ph].
- [19] G. Herrera, JHEP 05, 288 (2024), arXiv:2311.17719 [hep-ph].
- [20] D. Aristizabal Sierra, V. De Romeri, and D. K. Papoulias, JHEP 09, 076 (2022), arXiv:2203.02414 [hep-ph].
- [21] K. Fujikawa and R. Shrock, Phys. Rev. Lett. 45, 963 (1980).
- [22] R. E. Shrock, Nucl. Phys. B 206, 359 (1982).
- [23] M. J. Musolf and B. R. Holstein, Phys. Rev. D 43, 2956 (1991).
- [24] J. Bernabeu, L. G. Cabral-Rosetti, J. Papavassiliou, and J. Vidal, Phys. Rev. D 62, 113012 (2000), arXiv:hepph/0008114.
- [25] L. G. Cabral-Rosetti, M. Moreno, and A. Rosado, AIP Conf. Proc. 623, 347 (2002), arXiv:hep-ph/0206083.
- [26] J. Bernabeu, J. Papavassiliou, and J. Vidal, Phys. Rev. Lett. 89, 101802 (2002), [Erratum: Phys.Rev.Lett. 89, 229902 (2002)], arXiv:hep-ph/0206015.
- [27] K. Fujikawa and R. Shrock, Phys. Rev. D 69, 013007 (2004), arXiv:hep-ph/0309329.
- [28] M. Hirsch, E. Nardi, and D. Restrepo, Phys. Rev. D 67, 033005 (2003), arXiv:hep-ph/0210137.
- [29] M. Deniz et al. (TEXONO), Phys. Rev. D 81, 072001 (2010), arXiv:0911.1597 [hep-ex].
- [30] M. Cadeddu, C. Giunti, K. A. Kouzakov, Y.-F. Li, Y.-Y. Zhang, and A. I. Studenikin, Phys. Rev. D 98, 113010 (2018), [Erratum: Phys.Rev.D 101, 059902

- (2020)], arXiv:1810.05606 [hep-ph].
- [31] M. Atzori Corona, M. Cadeddu, N. Cargioli, F. Dordei, C. Giunti, Y. F. Li, C. A. Ternes, and Y. Y. Zhang, JHEP 09, 164 (2022), arXiv:2205.09484 [hep-ph].
- [32] R. Mammen Abraham, S. Foroughi-Abari, F. Kling, and Y.-D. Tsai, (2023), arXiv:2301.10254 [hep-ph].
- [33] C. Giunti and C. A. Ternes, Phys. Rev. D 108, 095044 (2023), arXiv:2309.17380 [hep-ph].
- [34] J. Aalbers et al. (LZ), Phys. Rev. Lett. 131, 041002 (2023), arXiv:2207.03764 [hep-ex].
- [35] E. Aprile et al. (XENON), Phys. Rev. Lett. 131, 041003 (2023), arXiv:2303.14729 [hep-ex].
- [36] P. Vogel and J. Engel, Phys. Rev. D 39, 3378 (1989).
- [37] E. Vitagliano, I. Tamborra, and G. Raffelt, Rev. Mod. Phys. 92, 45006 (2020), arXiv:1910.11878 [astro-ph.HE].
- [38] J.-C. Peng and G. Baym, Phys. Rev. D 106, 063018 (2022), arXiv:2205.02363 [hep-ph].
- [39] P. Coloma, P. Huber, and J. M. Link, JHEP 11, 042 (2014), arXiv:1406.4914 [hep-ph].
- [40] G. Bellini et al. (Borexino), JHEP 08, 038 (2013), arXiv:1304.7721 [physics.ins-det].
- [41] O. Masson, G. Steinhauser, D. Zok, and B. Zorko, PNAS 116, 1675s0 (2019).
- [42] P. Anselmann et al. (GALLEX), Phys. Lett. B 342, 440 (1995).
- [43] D. N. Abdurashitov et al., Phys. Rev. Lett. 77, 4708 (1996).
- [44] J. N. Abdurashitov et al., Phys. Rev. C 73, 045805 (2006), arXiv:nucl-ex/0512041.
- [45] V. V. Barinov et al., Phys. Rev. Lett. 128, 232501 (2022), arXiv:2109.11482 [nucl-ex].
- [46] C. Grieb, J. Link, and R. S. Raghavan, Phys. Rev. D 75, 093006 (2007), arXiv:hep-ph/0611178.
- [47] P. Coloma, P. Huber, and J. M. Link, (2020), arXiv:2006.15767 [hep-ph].
- [48] S. N. Danshin et al., JINST 17, P08029 (2022), arXiv:2207.10928 [physics.ins-det].
- [49] J. Aalbers et al., J. Phys. G 50, 013001 (2023). arXiv:2203.02309 [physics.ins-det].
- [50] A. N. Khan, Phys. Lett. B 809, 135782 (2020). arXiv:2006.12887 [hep-ph].
- [51] Y. Meng et al. (PandaX-4T), Phys. Rev. Lett. 127, 261802 (2021), arXiv:2107.13438 [hep-ex].
- [52] E. Aprile et al., (2022), arXiv:2207.11330 [hep-ex].
- [53] S. S. Wilks, Annals Math. Statist. 9, 60 (1938).
- [54] B. C. Canas, E. A. Garces, O. G. Miranda, M. Tortola, and J. W. F. Valle, Phys. Lett. B 761, 450 (2016), arXiv:1608.02671 [hep-ph].
- [55] M. Lindner, B. Radovčić, and J. Welter, JHEP 07, 139 (2017), arXiv:1706.02555 [hep-ph].
- [56] S. Jana, M. Klasen, V. P. K., and L. P. Wiggering, (2024), arXiv:2406.18641 [hep-ph].
- [57] J. L. Lucio, A. Rosado, and A. Zepeda, Phys. Rev. D 31, 1091 (1985).
- [58] B. W. Lee and R. E. Shrock, Phys. Rev. D 16, 1444 (1977).
- [59] A. Ibarra, M. Reichard, and R. Nagai, JHEP 01, 086 (2023), arXiv:2207.01014 [hep-ph].
- [60] S. Davidson, S. Hannestad, and G. Raffelt, JHEP 05, 003 (2000), arXiv:hep-ph/0001179.
- [61] H. Vogel and J. Redondo, JCAP 02, 029 (2014), arXiv:1311.2600 [hep-ph].
- [62] X. Chu, J.-L. Kuo, J. Pradler, and L. Semmelrock, Phys. Rev. D 100, 083002 (2019), arXiv:1908.00553 [hep-ph].

### SUPPLEMENTARY MATERIAL: A MODEL WITH ENHANCED OR SUPPRESSED NEUTRINO ANAPOLE MOMENTS

There are strong constraints on new electrically charged GeV scale particles from colliders, beam dump, indirect and direct detection experiments restricting such new particles to be very heavy. Neutrinos may be indirectly charged instead, evading some of these constraints. For example, neutrinos may be coupled to new particles in the dark sector charged under a new U(1)' symmetry, whose corresponding gauge boson mixes kinetically with the SM photon (see E.g [55, 56] for similar ideas). Even though the neutrinos are not charged under this new symmetry, they may obtain dark moments at one-loop, and effective moments due to the kinetic mixing with the SM photon. This would naturally induce neutrino-electron interactions via an effective anapole moment. If there are new scalars in the dark sector  $\phi$ , Dirac fermions  $\chi$ and vector bosons V charged under the dark U(1)' in units of e, and they couple to neutrinos, these give rise to dark electromagnetic moments of the neutrinos at the one-loop level. The light or massless gauge boson A' of the U(1)' mixes with the SM photon, which gives a portal for the dark electromagnetic interaction to the visible sector. The strength is determined by the kinetic mixing  $\epsilon$  via

$$\mathcal{L} = \frac{\epsilon}{2} F'_{\mu\nu} F^{\mu\nu} \tag{9}$$

where  $F'_{\mu\nu}$  and  $F^{\mu\nu}$  are the field strengths of the U(1)' and U(1) gauge fields A' and A respectively. The interactions between neutrinos and the millicharged dark sector particles can be described by the Lagrangians

$$\mathcal{L}_{\phi} = \bar{\nu}_{\alpha} (c_L^{\alpha} P_L + c_R^{\alpha} P_R) \phi^* \chi_{\alpha} \tag{10}$$

and

$$\mathcal{L}_{V} = \bar{\nu}_{\alpha} \gamma^{\mu} (v_{L}^{\alpha} P_{L} + v_{R}^{\alpha} P_{R}) V_{\mu} \chi_{\alpha} + \bar{\nu}_{\alpha} (g_{R}^{\alpha} P_{R} + g_{R}^{\alpha} P_{R}) G \chi_{\alpha}$$

$$(11)$$

where  $\chi_{\alpha}$  is a Dirac fermion,  $V_{\mu}$  is a charged massive vector boson,  $\phi$  a complex scalar field, and G the longitudinal Goldstone polarization of  $V_{\mu}$ . These couplings lead at the one-loop order to an interaction with the dark photon A'. c, g and v are the couplings of the neutrinos to the scalar and vector particles, respectively. We note that the anapole moment can take positive or negative values depending on the relative strength of the left and right handed couplings.

Up to first order in the neutrino mass, the BSM contribution to the diagonal anapole moment of (Majorana) neutrinos due to new BSM particles in the loop has been calculated in a variety of works, E.g [22, 25, 57–59]. Useful compact expressions can be found in [59], whose normalization can be adjusted to account for the dark sector particles that are millicharged. These one-loop expressions depend on ratios of the loop-particle masses

 $\eta=m_\chi^2/m_\phi^2$ , with  $m_\chi$  the mass of the dark fermion, and  $\bar{\eta}=m_\chi^2/m_V^2$ , thus, in some instances the electromagnetic moments can become large. We consider values of the dark sector particle masses at the MeV scale, and couplings and kinetic mixings allowed by current laboratory, astrophysical and cosmological constraints [60, 61]. In Figure 4, we show in shaded green color the range of values of the anapole moment of neutrinos obtained in this set-up, compared to the SM expectation. As can be appreciated, the neutrino anapole moment can be enhanced or suppressed with respect to the SM contribution, depending on the choice of parameters considered.

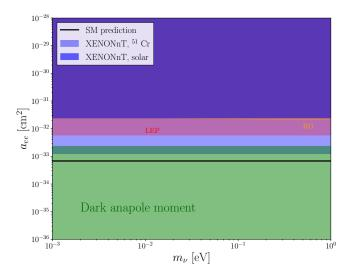


FIG. 4. Predicted BSM values of the electron neutrino diagonal anapole moment in the parameter space considered in this work (shaded green), confronted with the SM expectation (solid black). For comparison, we show current constraints from solar neutrinos at XENONnT obtained in this work (fixing  $\sin^2 \theta_W = 0.2312$ ), projected constraints from a  $^{51}$ Cr source and same exposure as currently, and complementary constraints from LEP and Red Giants [62].