End-to-end guarantees for indirect data-driven control of bilinear systems with finite stochastic data *

Nicolas Chatzikiriakos, Robin Strässer, Frank Allgöwer, Andrea Iannelli

University of Stuttgart, Institute for Systems Theory and Automatic Control, 70550 Stuttgart, Germany

Abstract

In this paper we propose an end-to-end algorithm for indirect data-driven control for bilinear systems with stability guarantees. We consider the case where the collected i.i.d. data is affected by probabilistic noise with possibly unbounded support and leverage tools from statistical learning theory to derive finite sample identification error bounds. To this end, we solve the bilinear identification problem by solving a set of linear and affine identification problems, by a particular choice of a control input during the data collection phase. We provide a priori as well as data-dependent finite sample identification error bounds on the individual matrices as well as ellipsoidal bounds, both of which are structurally suitable for control. Further, we integrate the structure of the derived identification error bounds in a robust controller design to obtain an exponentially stable closed-loop. By means of an extensive numerical study we showcase the interplay between the controller design and the derived identification error bounds. Moreover, we note appealing connections of our results to indirect data-driven control of general nonlinear systems through Koopman operator theory and discuss how our results may be applied in this setup.

Key words: Bilinear Systems, Finite Sample Identification, Indirect Data-Driven Control, Statistical Learning Theory

1 Introduction

Bilinear systems are an important class of nonlinear systems that naturally appears across different domains such as biological processes (Mohler et al., 1980), socioe-conomics (Mohler, 1973) but also in engineering, e.g., nuclear reactor dynamics (Mohler, 1973) and thermal control processes such as building control (Underwood, 2002). Further, the class of bilinear systems has recently received great attention for its ability to represent nonlinear systems through a higher-dimensional lifting, e.g., Carleman linearization or Koopman operator theory (Mauroy et al., 2020; Surana, 2016; Huang et al., 2018). Due to the wide-ranging occurrences of bilinear

Email address:

nicolas.chatzikiriakos@ist.uni-stuttgart.de (Nicolas Chatzikiriakos), robin.straesser@ist.uni-stuttgart.de (Robin Strässer), frank.allgower@ist.uni-stuttgart.de (Frank Allgöwer), andrea.iannelli@ist.uni-stuttgart.de (Andrea Iannelli).

systems, there is significant interest in learning the behavior of a bilinear system from data. However, currently there are only very few methods that allow to analyze the identification error from a finite-sample perspective. Such finite-sample results are of particular importance when it comes to indirect data-driven control of bilinear systems, where the identified system model is used to control the real system. Since usually only finite data can be collected and this data is often affected by noise, it is important to account for the introduced uncertainty to obtain end-to-end guarantees.

Related works There exists a rich literature in classical system identification for both linear and nonlinear systems (Ljung, 1998). The special case of bilinear systems has received considerable interest since many of the techniques used in linear system identification can be carried over to the bilinear setting (Fnaiech and Ljung, 1987). In particular, Favoreel et al. (1999) generalize linear subspace identification to the bilinear setting under the assumption of white noise excitation. Further, Berk Hizir et al. (2012) reduce the bilinear identification problem to the identification of an equivalent linear model by choosing suitable sinusoidal inputs. The problem of persistency of excitation and input selection for the identification of bilinear systems has been considered, e.g., by Dasgupta et al. (1989) and Sontag et al. (2009).

^{*} This work is funded by Deutsche Forschungsgemeinschaft (DFG, German Research Foundation) under Germany's Excellence Strategy - EXC 2075 - 390740016 and within grant AL 316/15-1 - 468094890. We acknowledge the support by the Stuttgart Center for Simulation Science (SimTech). N. Chatzikiriakos and R. Strässer thank the Graduate Academy of the SC SimTech for its support.

Note that the previously discussed classical system identification literature only provides asymptotic results in the presence of stochastic noise, i.e., results that consider the case where the number of data collected goes to infinity. Building on recent advances in high dimensional statistics (Wainwright, 2019; Abbasi-Yadkori et al., 2011), first finite-sample system identification results have recently emerged for linear time-invariant (LTI) and certain classes of nonlinear systems. For LTI systems, where the ordinary least squares (OLS) estimator is predominantly used, Dean et al. (2020) provide individual identification error bounds for the unknown system matrices assuming that the available data is independent. Correlation in trajectory data was handled by Simchowitz et al. (2018) using the block martingale small-ball condition. Allowing for dependent data comes at the cost of being restricted to marginally stable systems and not recovering individual identification error bounds on the unknown matrices. While the stability assumption is overcome in the works of Shirani Faradonbeh et al. (2018) and Sarkar and Rakhlin (2019), finding individual error bounds for each of the matrices from trajectory data is still an open problem. Extending the LTI literature, Foster et al. (2020) and Sattar and Oymak (2022) provide a finite-sample identification analysis for generalized linear systems with a known nonlinearity. When it comes to bilinear systems, Sattar et al. (2022) establish finite-sample identification error bounds for data collected from a single trajectory. However, their derived bound relies on a potentially restrictive stability assumption and comes in the form of a single upper bound of the identification errors for all the identified system matrices. Since we can only provide a brief overview of the field of non-asymptotic system identification, we refer to Tsiamis et al. (2023) and Ziemann et al. (2023) for more detailed discussions.

Despite the interest in applying statistical learning theory tools to the problem of bounding identification errors, there have been comparably less works using the finite-sample error bounds for a robust controller design. One important reason for this is that the bounds are often not directly usable for a (robust) controller design, s.t. providing end-to-end guarantees for an indirect data-driven control scheme can prove to be difficult. For the linear-quadratic regulator, Dean et al. (2020) establish an indirect data-driven control scheme with end-to-end guarantees. In the work of Mania et al. (2019) this analysis is improved. Further, Tsiamis et al. (2022) provide upper and lower bounds on the sample complexity of stabilizing LTI systems using indirect data-driven control.

There exists a rich literature on model-based controller designs for bilinear systems, including Lyapunov-based methods (Pedrycz, 1980; Derese and Noldus, 1980), bangbang control with linear switching policy (Longchamp, 1980), quadratic state feedback (Gutman, 1981, 1980), nonlinear state feedback (Benallou et al., 1988), constant feedback (Luesink and Nijmeijer, 1989), or schemes

for passive bilinear systems (Lin and Byrnes, 1994). Moreover, Huang and Jadbabaie (1999) propose to view the state of bilinear systems as a scheduling variable, which leads to a convex controller design using results for (quasi-)linear parameter-varying systems. Another approach is to use linear matrix inequalities (LMIs) to design controllers for bilinear systems in a local region, see, e.g., Amato et al. (2009) for a polytopic region and Khlebnikov (2018) for an ellipsoidal region, or Coutinho et al. (2019) for input-delayed systems. Relying on robust control techniques, Strässer et al. (2023) derive an LMI-based controller with closed-loop stability guarantees for bilinear systems by reformulating the system as a linear fractional representation. However, most of the available results require model knowledge or are restricted to noise-free systems.

Contribution In this work, we consider the problem of identifying a bilinear system from noisy data to control the underlying system with end-to-end guarantees. Specifically, we leverage tools from statistical learning theory to enable robust control of bilinear systems using collected data. First, we present novel finite-sample error bounds for identifying bilinear systems from finite and i. i. d. data. Here, we use the control input to solve a set of linear and affine identification problems in order to identify the bilinear system from data. We note that the novel finitesample analysis of affine identification problems might be of independent interest. The fact that the corresponding OLS solutions do no longer depend on purely random matrices is dealt using properties of symmetric matrices to analyze the random part and the determinist parts of the corresponding matrices separately. By combining this with (anti-)concentration inequalities we are able to provide high-probability identification error bounds. We not only present a priori identification error bounds revealing the structural dependencies on key problem parameters, but also data-dependent identification error bounds that prove to be less conservative. Compared to Sattar et al. (2022), where finite-sample identification error bounds from trajectory data are provided, the identification error bounds derived in this work are structurally tailored for indirect data-driven control. This enables combining the identification error bound with a robust control approach for bilinear systems. More precisely, we provide an easyto-use algorithm to derive an indirect data-driven controller along with closed-loop stability guarantees. To the best of our knowledge, this is the first work providing such an end-to-end result for finite data affected by stochastic noise with possibly unbounded support in the case of bilinear systems. Further, we show that the proposed results may be applicable beyond bilinear systems through the Koopman operator and note appealing connections to Koopman-based indirect data-driven control of more general classes of nonlinear systems. Finally, we showcase the effectiveness of the results in several numerical investigations, where we demonstrate the interplay between the controller design and the derived error bounds.

Outline This paper is structured as follows. Section 2 introduces the problem setup including the considered bilinear systems. In Section 3, we derive finite-sample identification error bounds for bilinear systems. Then, we use the obtained bounds for the design of an indirect data-driven controller guaranteeing closed-loop exponential stability of bilinear systems in Section 4. Finally, we illustrate the effectiveness of the derived identification error bounds in comparison to Monte Carlo simulations as well as in the controller design in Section 5 before concluding the paper in Section 6.

Notation The unit sphere in \mathbb{R}^n is denoted by \mathbb{S}^{n-1} . For a positive scalar $c \in \mathbb{R}_{>0}$ we denote a sphere centered around the origin of \mathbb{R}^n with radius c with $c\mathbb{S}^{n-1}$. Given a matrix A, we denote the spectral norm with $||A||_2$. The operation $[a]_i$ extracts the i-th element of the vector a or the i-th column when applied to a matrix. We denote matrix blocks that can be inferred from symmetry by \star , i.e., we write $\Lambda^{\top} \Sigma \Lambda = [\star]^{\top} \Sigma \Lambda$. By \otimes we denote the Kronecker product. Further, we write $X \sim$ $\mathcal{N}(\mu, \Sigma)$ if the random vector $X \in \mathbb{R}^{n_x}$ is Gaussian distributed with mean μ and covariance Σ . We write $Y \sim$ $\operatorname{subG}(\sigma^2)$ if the random variable $Y \in \mathbb{R}$ is zero-mean sub-Gaussian with variance proxy σ^2 . Moreover, we write $X \sim \text{subG}_{n_x}(\sigma^2)$ if the random vector $X \in \mathbb{R}^{n_x}$ is zeromean sub-Gaussian with variance proxy σ^2 , that is if the one-dimensional marginals $\langle X, v \rangle$ are zero-mean sub-Gaussian random variables with variance proxy σ^2 for all $v \in \mathbb{S}^{n_x-1}$. Finally, $Y \sim U(a)$ and $Y \sim \text{subExp}(\nu^2, \alpha)$ denote a random variable $Y \in \mathbb{R}$ which is uniformly distributed on [-a, a] and sub-exponential with parameters (ν^2, α) , respectively.

Problem setup

We consider an unknown bilinear system of the form

$$x_t^+ = Ax_t + B_0 u_t + \sum_{i=1}^{n_u} [u_t]_i A_i x_t + w_t,$$
 (1)

where $w_t \stackrel{\text{i.i.d.}}{\sim} \text{subG}_{n_x}(\sigma_w^2)$ is unknown process noise, $x_t, x_t^+ \in \mathbb{R}^{n_x}$ are the state vector at the current and next time step, respectively, and $u_t \in \mathbb{R}^{n_u}$ is a control input. Note that by defining $B_i := A_i + A$, the system (1) can equivalently be described by

$$x_t^+ = Ax_t + B_0 u_t + \sum_{i=1}^{n_u} [u_t]_i (B_i - A) x_t + w_t$$

= $Ax_t + B_0 u_t + A_{ux} (u_t \otimes x_t) + w_t$, (2)

where $A_{ux} = \begin{bmatrix} B_1 - A \dots B_{n_u} - A \end{bmatrix}$. We consider an indirect data-driven control scheme which consists of two steps. First we identify the unknown matrices $A \in \mathbb{R}^{n_x \times n_x}$, $B_0 \in \mathbb{R}^{n_x \times n_u}$, $B_1, \dots, B_{n_u} \in \mathbb{R}^{n_x \times n_x}$ from data and characterize the uncertainty regions for the estimates. Second, we deploy a robust control scheme

accounting for the identification error to obtain a datadriven controller with end-to-end guarantees.

The structure in (2) can be leveraged to reduce the nonlinear identification problem of identifying the bilinear system (2) to $n_u + 1$ linear identification problems. To this end, we conduct $n_u + 1$ experiments in which we choose the constant control inputs $u_t \equiv u^0 := 0$ and $u_t \equiv u^i := e_i$ for $i \in [1, n_u]$, respectively, where e_i are the elements of the canonical basis of \mathbb{R}^{n_u} . This yields the $n_u + 1$ system descriptions $S_0: x_t^+ = Ax_t + w_t$

$$S_0: \quad x_t^+ = Ax_t + w_t \tag{3a}$$

$$S_i: \quad x_t^+ = Ax_t + [B_0]_i + (B_i - A)x_t + w_t$$

= $[B_0]_i + B_ix_t + w_t, \quad \forall i = 1, \dots, n_u, \quad (3b)$

describing the behavior of the unknown bilinear system (2) under the respective control inputs. In the following, we consider the problem of identifying $S_0, \ldots S_{n_n}$ which, as shown previously, is equivalent to identifying the bilinear system (2).

Remark 1 Note that we choose the canonical basis $\{e_1, \ldots, e_{n_u}\}$ as inputs for simplicity. Particularly, any other basis $\{v_1, \ldots, v_{n_u}\}$ of \mathbb{R}^{n_u} could be chosen in addition to the zero input. Clearly, there exists an invertible matrix T that maps between the two bases, i.e., $v_i = Te_i$ for all $i \in [1, n_u]$. Applying the input $u_t \equiv v_i$ to the system (2) results in $x_t^+ = Ax_t + B_0v_i + A_{ux}(v_i \otimes x_t)$

$$x_{t}^{+} = Ax_{t} + B_{0}v_{i} + A_{ux}(v_{i} \otimes x_{t})$$

$$= Ax_{t} + B_{0}Te_{i} + A_{ux}(Te_{i} \otimes x_{t})$$

$$= Ax_{t} + B_{0}Te_{i} + A_{ux}(Te_{i} \otimes I_{n_{x}})x_{t}.$$

Defining $\tilde{B}_i = A_{ux}(Te_i \otimes I_{n_x}) + A$ and $\tilde{B}_0 = B_0T$ we obtain $x_t^+ = \tilde{B}_i x_t + [\tilde{B}_0]_i$ yielding a structurally identical identification problem to (3b). Choosing a specific basis in this setting can be considered as an instance of an input design problem, but we leave this for future research.

To solve the linear and affine identification problems (3) we resort to the OLS estimator to obtain finite sample guarantees. Identifying the autonomous LTI system (3a) from finite data has already been considered. see, e.g., Matni and Tu (2019) for a detailed analysis. However, the finite-sample identification of the affine system (3b) has not been considered yet and is the main technical challenge for obtaining finite sample identification error bounds tailored for control. Precisely, the robust controller design requires identification error bounds which are proportional to the state and input. For this reason, we seek finite sample identification error bounds that hold for all the unknown matrices individually, hence named individual identification error bounds hereafter. Obtaining individual identification error bounds from correlated data is an open problem in literature (Ziemann et al., 2023). Hence, we restrict the sampling according to the following assumption.

Assumption 2 For each of the realizations S_i , i = 0, $1, \ldots, n_u$, the data is obtained by sampling according to $x_t \overset{i.i.d.}{\sim} \operatorname{subG}_{n_x}(\sigma_x^2).$

Algorithm 1 Proposed identification algorithm

Require: Sampling scheme for $i \in [0, n_u]$ do

Choose input u^i for $t \leq T_i$ do

Sample state x_t according to sampling scheme

Evaluate bilinear system with x_t and u^i end for

end for

Compute OLS estimates for (3)

While the independence of the data is key for the proposed individual bounds, assuming the same distribution for each S_i is without loss of generality. Assumption 2 can be satisfied by, e.g., rolling out the unforced system for some time before applying the necessary input to the system. In fact, the data collected from the unforced system could be used to learn the matrix A, where the bounds derived in, e.g., Simchowitz et al. (2018) could be used if A is marginally stable.

Remark 3 Compared to the works of Dean et al. (2020); Matni and Tu (2019) using Gaussian noise and sampling, the extension to sub-Gaussian sampling allows for more correlations inside the sampled state vector. This introduces larger burn-in time conditions but paves the way for applications in Koopman-based control (Section 3.4).

Algorithm 1 summarizes the proposed identification procedure, where the deployed sampling scheme is determined depending on the desired error bounds.

3 Finite sample identification error bounds

In the following, we present high probability finite sample identification error bounds for each of the unknown elements in (3) in order to identify the bilinear system (2). Since we use the OLS estimator to identify the true system parameters from data, it is useful to define

$$\theta_i \coloneqq \begin{bmatrix} B_i & [B_0]_i \end{bmatrix} \quad \forall i \in [1, n_u], \qquad y_t \coloneqq \begin{bmatrix} x_t^\top & 1 \end{bmatrix}^\top.$$

With this, the OLS estimator is given by

$$\hat{A}_0 \in \arg\min_{A} \sum_{t=1}^{T_0} \|x_t^+ - Ax_t\|_2^2, \tag{4a}$$

$$\hat{\theta}_i \in \underset{\theta_i}{\arg\min} \sum_{t=1}^{T_i} \|x_t^+ - \theta_i y_t\|_2^2 \quad \forall i \in [1, n_u].$$
 (4b)

By defining

$$X \coloneqq \begin{bmatrix} x_1 & x_2 & \cdots & x_{T_i} \end{bmatrix}^\top, \quad Y \coloneqq \begin{bmatrix} y_1 & y_2 & \cdots & y_{T_i} \end{bmatrix}^\top,$$

$$X^+ \coloneqq \begin{bmatrix} x_1^+ & x_2^+ & \cdots & x_{T_i}^+ \end{bmatrix}^\top, \quad W \coloneqq \begin{bmatrix} w_0 & w_1 & \cdots & w_{T_i} \end{bmatrix}^\top,$$

the closed-form solutions to (4) read

$$\hat{A}^{\top} = (X^{\top}X)^{-1}(X^{\top}X^{+}), \tag{5a}$$

$$\hat{\theta}_i^{\top} = (Y^{\top}Y)^{-1}(Y^{\top}X^+), \quad \forall i \in [1, n_u]$$
 (5b)

and the errors can be written as

$$(\hat{A} - A)^{\top} = (X^{\top} X)^{-1} (X^{\top} W),$$
 (6a)

$$(\hat{\theta}_i - \theta_i)^{\top} = (Y^{\top}Y)^{-1}(Y^{\top}W), \quad \forall i \in [1, n_u].$$
 (6b)

The identification error (6a) has been previously analyzed for Gaussian noise, e.g., by Matni and Tu (2019). Next, we extend the results to sub-Gaussian noise.

Theorem 4 Consider the autonomous system (3a). Fix a failure probability $\delta \in (0,1)$ and let the data $\{x_t^+, x_t\}_{t=1}^{T_i}$ be collected according to Assumption 2. If

$$T_0 \ge 128 \log(8 \cdot 9^{n_x} / \delta),\tag{7}$$

then the identification error of the OLS estimate (5a) is bounded by

$$\|\hat{A} - A\|_2 \le \frac{\sigma_w}{\sigma_x} \frac{16\sqrt{T_0 \log(4 \cdot 9^{n_x}/\delta)}}{T_0}$$
 (8)

with probability at least $1 - \frac{\delta}{2}$.

PROOF. See Appendix A.
$$\Box$$

In the following, we use tools from Vershynin (2010) and Wainwright (2019) to derive a priori and data-dependent upper bound on the identification error in (6b).

3.1 A priori identification error bounds

First, we provide novel a priori identification error bounds, which reveal fundamental dependencies on key parameters, e.g., the problem size or the desired confidence for the affine identification problem (3b).

Theorem 5 Consider the unknown system S_i as defined in (3b) for any $i \in [1, n_u]$. Fix a failure probability $\delta \in (0, 1)$ and let the data $\{x_t^+, x_t\}_{t=1}^{T_i}$ be collected according to Assumption 2. If

$$T_i \ge 64(3 + 2\sqrt{2})\log(8n_u 9^{n_x}/\delta),$$

then the identification error of the OLS estimate (5b) is bounded by

$$\|(\hat{B}_i - B_i)\|_2 \le \frac{\sigma_w}{\sigma_x} \frac{\frac{4\sqrt{10}}{3}\sqrt{2T_i\log(4n_u9^{n_x}/\delta)}}{T_i/2 - \frac{4}{3}\sqrt{2T_i\log(4n_u9^{n_x}/\delta)}},$$

$$\|([\hat{B}_0]_i - [B_0]_i)\|_2 \le \sigma_w \frac{\frac{4\sqrt{10}}{3}\sqrt{2T_i\log(4n_u9^{n_x}/\delta)}}{T_i/2 - \frac{4}{3}\sqrt{2T_i\log(4n_u9^{n_x}/\delta)}}$$

with probability at least $1 - \frac{\delta}{2n_u}$.

PROOF. While this proof is structured similar to the proof of LTI finite sample identification results (see, e.g.,

Matni and Tu (2019)), there are some key difficulties introduced by the affine structure in (3b). Importantly, the regressor y_t is not purely random, s. t., also the matrix

$$Y^\top Y = \sum_{t=1}^{T_i} y_t y_t^\top = \sum_{t=1}^{T_i} \begin{bmatrix} x_t x_t^\top & x_t \\ x_t^\top & 1 \end{bmatrix}$$

is not a purely random matrix and hence cannot be handled using the existing arguments. Analyzing these partially random quantities will pose the main technical difficulty of this proof.

For the subsequent analysis, we define $\sigma_x \xi_t := x_t$. Hence, $\xi_t \sim \text{subG}_{n_x}(1)$ and

$$Y^{\top}Y = \begin{bmatrix} \sigma_x I_{n_x} & 0 \\ 0 & 1 \end{bmatrix} M_i \begin{bmatrix} \sigma_x I_{n_x} & 0 \\ 0 & 1 \end{bmatrix},$$

where we defined

$$M_{i} := \begin{bmatrix} \sum_{t=1}^{T_{i}} \xi_{t} \xi_{t}^{\top} & \sum_{t=1}^{T_{i}} \xi_{t} \\ \sum_{t=1}^{T_{i}} \xi_{t}^{\top} & T_{i} \end{bmatrix}.$$
 (10)

Thus, the error (6b) can be written out as

$$(\hat{\theta}_i - \theta_i)^{\top} = \begin{bmatrix} \frac{1}{\sigma_x} I_{n_x} & 0 \\ 0 & 1 \end{bmatrix} M_i^{-1} \begin{bmatrix} \xi_1 & \cdots & \xi_{T_i} \\ 1 & \cdots & 1 \end{bmatrix} W.$$

Since we are interested in individual error bounds of B_i and $[B_0]_i$, we observe that

$$(\hat{B}_i - B_i)^\top = \begin{bmatrix} I_{n_x} & 0_{n_x \times 1} \end{bmatrix} (\hat{\theta}_i - \theta_i)^\top$$
$$([\hat{B}_0]_i - [B_0]_i)^\top = \begin{bmatrix} 0_{1 \times n_x} & 1 \end{bmatrix} (\hat{\theta}_i - \theta_i)^\top.$$

This results in the individual error bounds

$$(\hat{B}_{i} - B_{i})^{\top} = \begin{bmatrix} \frac{1}{\sigma_{x}} I_{n_{x}} & 0_{n_{x} \times 1} \end{bmatrix} M_{i}^{-1} \begin{bmatrix} \xi_{1} & \cdots & \xi_{T_{i}} \\ 1 & \cdots & 1 \end{bmatrix} W$$

$$(11a)$$

$$([\hat{B}_{0}]_{i} - [B_{0}]_{i})^{\top} = \begin{bmatrix} 0_{1 \times n_{x}} & 1 \end{bmatrix} M_{i}^{-1} \begin{bmatrix} \xi_{1} & \cdots & \xi_{T_{i}} \\ 1 & \cdots & 1 \end{bmatrix} W.$$

$$(11b)$$

Now we take the norm of (11) and use submultiplicativity of the matrix norm to obtain

$$\|(\hat{B}_{i} - B_{i})\|_{2} \leq \frac{1}{\sigma_{x}} \frac{\left\| \begin{bmatrix} \xi_{1} & \cdots & \xi_{T_{i}} \\ 1 & \cdots & 1 \end{bmatrix} W \right\|_{2}}{\lambda_{\min}(M_{i})}, \quad (12a)$$

$$\|([\hat{B}_{0}]_{i} - [B_{0}]_{i})\|_{2} \leq \frac{\left\| \begin{bmatrix} \xi_{1} & \cdots & \xi_{T_{i}} \\ 1 & \cdots & 1 \end{bmatrix} W \right\|_{2}}{\lambda_{\min}(M_{i})}, \quad (12b)$$

where $\lambda_{\min}(M_i)$ denotes the smallest eigenvalue of the matrix M_i . We split the analysis of the terms on the righthand side into the analysis of the smallest eigenvalue of M_i and controlling the norm in the numerator.

Controlling the smallest eigenvalue of M_i Since M_i is not a purely random matrix we need to deploy different tools than the ones presented in Matni and Tu (2019) to control $\lambda_{\min}(M_i)$. In particular, we proceed in two steps. First, we show that we can express the smallest eigenvalue of the full matrix as the smallest eigenvalue of the block diagonal terms and an error term depending on the offdiagonal elements. Then, we use Hoeffding's inequality to show that the off-diagonal elements are small compared to the block-diagonal terms if we collect enough samples. For the subsequent analysis we apply the Courant-Fisher minimax theorem (Golub and Van Loan, 2013, Theorem 8.1.2) and consider $\lambda_{\min} = \lambda_{n_x+1}$ and ||v|| = 1, such that

$$\begin{split} \lambda_{\min}(M_i) &= \lambda_{n_x+1}(M_i) \\ &= \min_{v \in \mathbb{S}^{n_x}} \begin{bmatrix} v_1^\top \\ v_2^\top \end{bmatrix} \begin{bmatrix} \sum_{t=1}^{T_i} \xi_t \xi_t^\top & \sum_{t=1}^{T_i} \xi_t \\ \sum_{t=1}^{T_i} \xi_t^\top & T_i \end{bmatrix} \begin{bmatrix} v_1 \\ v_2 \end{bmatrix} \\ &= \min_{v \in \mathbb{S}^{n_x}} v_1^\top \left(\sum_{t=1}^{T_i} \xi_t \xi_t^\top \right) v_1 + 2 v_2 v_1^\top \sum_{t=1}^{T_i} \xi_t + v_2^2 T_i \\ &\geq \min_{v \in \mathbb{S}^{n_x}} v_1^\top \left(\sum_{t=1}^{T_i} \xi_t \xi_t^\top \right) v_1 + v_2^2 T_i - 2 |v_2| |v_1^\top \sum_{t=1}^{T_i} \xi_t|. \end{split}$$

Note that we can combine the first two terms into an eigenvalue condition on a block-diagonal matrix, s. t.

$$\lambda_{\min}(M_i) \ge \lambda_{\min} \left(\begin{bmatrix} \sum_{t=1}^{T_i} \xi_t \xi_t^\top & 0\\ 0 & T_i \end{bmatrix} \right) - \max_{v \in \mathbb{S}^{n_x}} 2|v_2||v_1^\top \sum_{t=1}^{T_i} \xi_t|.$$
 (13)

More precisely, (13) shows that the minimum eigenvalue of the block-diagonal matrix as well as the error term serves as a lower-bound of the true minimum eigenvalue.

We first derive an upper bound for the term $\max_{v \in \mathbb{S}^{n_x}} 2|v_2||v_1^{\top} \sum_{t=1}^{T_i} \xi_t|$. To this end, note that $||v||_2 = 1$ which implies $||v_1||_2^2 + |v_2|^2 = 1$. Defining $\bar{v}_1 = v_1/\sqrt{1-v_2^2}$ yields $\bar{v}_1 \in \mathbb{S}^{n_x-1}$. Hence, we rewrite $\max_{v \in \mathbb{S}^{n_x}} 2|v_2||v_1^{\top} \sum_{t=1}^{T_i} \xi_t| = \max_{\substack{v_2 \in [-1,1] \\ -c(n_x-1)}} 2|v_2| \sqrt{1-v_2^2} |\bar{v}_1^{\top} \sum_{t=1}^{T_i} \xi_t|.$

$$\max_{v \in \mathbb{S}^{n_x}} 2|v_2||v_1^\top \sum_{t=1}^{T_i} \xi_t| = \max_{\substack{v_2 \in [-1,1] \\ \bar{v}_1 \in \mathbb{S}^{n_x-1}}} 2|v_2| \sqrt{1 - v_2^2} |\bar{v}_1^\top \sum_{t=1}^{T_i} \xi_t|$$

Observe that we can maximize over \bar{v}_1 and v_2 separately. Thus, we use Lemma 16 with $\frac{\delta}{4n_u}$ to obtain

$$\max_{v \in \mathbb{S}^{n_x}} 2|v_2||v_1^{\top} \sum_{t=1}^{T_i} \xi_t|$$

$$\leq \max_{v_2 \in [-1,1]} \frac{4}{3} |v_2| \sqrt{1 - v_2^2} \sqrt{2T_i \log(4n_u \cdot 9^{n_x}/\delta)}$$

$$= \frac{2}{3} \sqrt{2T_i \log(4n_u \cdot 9^{n_x}/\delta)}$$

with probability at least $1 - \frac{\delta}{4n_u}$. Note that the last step follows by plugging in the maximizer

$$v_2^* = \underset{v_2 \in [-1,1]}{\arg \max} |v_2| \sqrt{1 - v_2^2} = \frac{1}{\sqrt{2}}.$$

Now consider $\lambda_{\min}\left(\begin{bmatrix} \sum_{t=1}^{T_i} \xi_t \xi_t^\top & 0\\ 0 & T_i \end{bmatrix}\right)$. Clearly,

$$\lambda_{\min} \left(\begin{bmatrix} \sum_{t=1}^{T_i} \xi_t \xi_t^\top & 0 \\ 0 & T_i \end{bmatrix} \right) = \min \left\{ \lambda_{\min} \left(\sum_{t=1}^{T_i} \xi_t \xi_t^\top \right), T_i \right\}.$$

Then, we use Proposition 15 to obtain

$$\mathbb{P}\left[\lambda_{\min}\left(\sum_{t=1}^{T_i} \xi_t \xi_t^{\top}\right) \ge T_i (1 - 2c)^2\right] \ge 1 - \frac{\delta}{4n_u}$$

and, thus,

$$\lambda_{\min}(M_i) \ge T_i (1 - 2c)^2 - \frac{4}{3} \sqrt{2T_i \log(4n_u 9^{n_x}/\delta)}$$
 (14)

with probability at least $\left(1 - \frac{\delta}{4n_u}\right) \left(1 - \frac{\delta}{4n_u}\right) \ge 1 - \frac{\delta}{2n_u}$ if $T_i \ge \frac{8}{c^2} \log(8n_u 9^{n_x}/\delta)$. To ensure that (14) yields a nontrivial bound (and the inverse in (12) exists), we need to impose the additional condition

$$T_i(1-2c)^2 - \frac{4}{3}\sqrt{2T_i\log(8n_u9^{n_x}/\delta)} > 0$$

which is satisfied if $T_i > \frac{32}{9(1-2c)^4} \log(8n_u 9^{n_x}/\delta)$. We select $c = \frac{\sqrt{2}-1}{2\sqrt{2}}$, which yields

$$\lambda_{\min}(M_i) \ge \frac{T_i}{2} - \frac{4}{3}\sqrt{2T_i\log(4n_u \cdot 9^{n_x}/\delta)}$$
 (15)

with probability at least $1 - \frac{\delta}{2n_n}$ if

$$T_i > \max\left\{\frac{128}{9}, 64(3 + 2\sqrt{2})\right\} \log(8n_u 9^{n_x}/\delta)$$

= $64(3 + 2\sqrt{2}) \log(8n_u 9^{n_x}/\delta)$.

Controlling the noise term To handle the numerator in (12), consider that

$$\begin{aligned} & \left\| \begin{bmatrix} \xi_1 & \cdots & \xi_{T_i} \\ 1 & \cdots & 1 \end{bmatrix} W \right\|_2 \\ &= \sup_{u \in \mathbb{S}^{n_x}, v \in \mathbb{S}^{n_x - 1}} \sum_{t=1}^{T_i} \left(u^\top \begin{bmatrix} \xi_t \\ 1 \end{bmatrix} \right) \left(w_t^\top v \right) \\ &= \sup_{u \in \mathbb{S}^{n_x}, v \in \mathbb{S}^{n_x - 1}} \sum_{t=1}^{T_i} \left(u_1^\top \xi_t + u_2 \right) \left(w_t^\top v \right) \\ &= \sup_{u \in \mathbb{S}^{n_x}, v \in \mathbb{S}^{n_x - 1}} \sum_{t=1}^{T_i} \left(u_1^\top \xi_t \right) \left(w_t^\top v \right) + u_2 \left(w_t^\top v \right). \end{aligned}$$

Using similar techniques as in the analysis of (13) and introducing $\bar{u}_1 = u_1/\sqrt{1-u_2^2}$ leads to

$$\left\| \begin{bmatrix} \xi_{1} & \cdots & \xi_{T_{i}} \\ 1 & \cdots & 1 \end{bmatrix} W \right\|_{2}$$

$$= \sup_{\substack{v \in \mathbb{S}^{n_{x}-1} \\ \bar{u}_{1} \in \mathbb{S}^{n_{x}-1} \\ u_{2} \in [-1,1]}} \sum_{t=1}^{T_{i}} \sqrt{1 - u_{2}^{2}} (\bar{u}_{1}^{\top} \xi_{i}) (w_{t}^{\top} v) + u_{2} (w_{t}^{\top} v)$$

$$\leq \sup_{u_{2} \in [-1,1]} \left[\sqrt{1 - u_{2}^{2}} \sup_{\substack{v \in \mathbb{S}^{n_{x}-1} \\ \bar{u}_{1} \in \mathbb{S}^{n_{x}-1}}} \left[\sum_{t=1}^{T_{i}} (\bar{u}_{1}^{\top} \xi_{t}) (w_{t}^{\top} v) \right] + |u_{2}| \sup_{v \in \mathbb{S}^{n_{x}-1}} \left[\sum_{t=1}^{T_{i}} w_{t}^{\top} v \right] \right]. \tag{16}$$

Noting that

$$\sup_{\substack{v \in \mathbb{S}^{n_x-1} \\ \bar{u}_1 \in \mathbb{S}^{n_x-1}}} \left[\sum_{t=1}^{T_i} (\bar{u}_1^\top \xi_t) \left(w_t^\top v \right) \right] = \left\| \sum_{i=t}^{T_i} \xi_t w_t^\top \right\|_2,$$

we can apply Proposition 14 with $\frac{\delta}{4n_u}$ to obtain that if $T_i \geq \frac{1}{2} \log(4n_u 9^{2n_x}/\delta)$, then the upper bound

$$\sup_{\substack{v \in \mathbb{S}^{n_x - 1} \\ \bar{u}_1 \in \mathbb{S}^{n_x - 1}}} \left[\sum_{t=1}^{T_i} (\bar{u}_1^\top y_t) \left(w_t^\top v \right) \right] \le 4\sigma_w \sqrt{T_i \log(4n_u 9^{2n_x}/\delta)}$$

holds with probability at least $1 - \frac{\delta}{4n_u}$. To upper bound $\sup_{v \in \mathbb{S}^{n_x - 1}} \left[\left| \sum_{t=1}^{T_i} w_t^\top v \right| \right]$ we use Lemma 16 to obtain

$$\sup_{v \in \mathbb{S}^{n_x - 1}} |v^{\top} \sum_{t=1}^{T_i} w_t| \le \frac{4}{3} \sigma_w \sqrt{2T_i \log(4n_u 9^{n_x} / \delta)}$$
 (18)

with probability at least $1 - \frac{\delta}{4n_u}$. Union bounding (17) and (18) and plugging the result into (16) we obtain that

$$\begin{split} & \left\| \begin{bmatrix} \xi_1 & \cdots & \xi_{T_i} \\ 1 & \cdots & 1 \end{bmatrix} W \right\|_2 \\ & \leq \sup_{u_2 \in [-1,1]} \sqrt{1 - u_2^2 4 \sigma_w \sqrt{T_i \log(4n_u 9^{2n_x}/\delta)}} \\ & + |u_2| \frac{4}{3} \sigma_w \sqrt{2T_i \log(4n_u 9^{n_x}/\delta)} \\ & \leq \sup_{u_2 \in [-1,1]} \sqrt{1 - u_2^2 4 \sigma_w \sqrt{2T_i \log(4n_u 9^{n_x}/\delta)}} \\ & + |u_2| \frac{4}{3} \sigma_w \sqrt{2T_i \log(4n_u 9^{n_x}/\delta)} \\ & = \sup_{u_2 \in [-1,1]} 4 \sigma_w \sqrt{2T_i \log(4n_u 9^{n_x}/\delta)} \left(\sqrt{1 - u_2^2} + \frac{|u_2|}{3} \right) \end{split}$$

with probability at least $1 - \frac{\delta}{2n_u}$ if $T_i \ge \frac{1}{2} \log(4n_u 9^{2n_x}/\delta)$. Finally, plugging in the minimizer $u_2^* = \frac{1}{\sqrt{10}}$ we obtain

$$\left\| \begin{bmatrix} \xi_1 & \cdots & \xi_{T_i} \\ 1 & \cdots & 1 \end{bmatrix} W \right\|_2 \le \frac{4\sqrt{10}}{3} \sigma_w \sqrt{2T_i \log(4n_u 9^{n_x}/\delta)}.$$

$$\tag{19}$$

Combining the previous results Taking (15) and (19), plugging them into (12), and using union bound arguments we obtain the desired result. Further, we compare the two burn-in time conditions

$$\max \left\{ \frac{1}{2} \log(4n_u 9^{2n_x}/\delta), 64(3+2\sqrt{2}) \log(8n_u 9^{n_x}/\delta) \right\}$$
$$= 64(3+2\sqrt{2}) \log(8n_u 9^{n_x}/\delta) \quad \forall n_x, n_u \ge 1$$

which concludes the proof.

Note that like in the LTI case assuming i. i. d. data allows us to provide error bounds on the individual matrices independently of the stability properties of the system considered. Further, the bounds in Theorem 5 can be computed before collecting data, relying only on knowledge of the system dimensions and the noise variance.

Data-dependent identification error bounds

Depending on the application it might not be necessary to provide identification error bounds before data collection. Instead, one can turn to data-dependent error bounds that account only for the data observed and, hence, will be less conservative. To this end, recall the matrices M_i defined in (10) and note that they can be evaluated from data, i.e., we do not need to control the respective inverses. Thus, we can leverage the derivations from the previous section to obtain individual bounds for each of the unknown matrices.

Corollary 6 Consider the unknown system S_i as defined in (3b) for any $i \in [1, n_u]$. Fix a failure probability $\delta \in$ (0,1) and let the data $\{x_t^+, x_t\}_{t=1}^{T_i}$ be collected according to Assumption 2. If $T_i \geq \frac{1}{2}\log(2n_u9^{2n_x}/\delta)$, then the identification error of the OLS estimate (5b) is bounded by

$$\|(\hat{B}_{i} - B_{i})\|_{2} \leq \frac{\sigma_{w}}{\sigma_{x}} \frac{4\sqrt{10}}{3} \sqrt{2T_{i} \log(2n_{w} \cdot 9^{n_{x}}/\delta)}}{\lambda_{\min}(M_{i})}$$
$$\|([\hat{B}_{0}]_{i} - [B_{0}]_{i})\|_{2} \leq \sigma_{w} \frac{4\sqrt{10}}{3} \sqrt{2T_{i} \log(2n_{w} \cdot 9^{n_{x}}/\delta)}}{\lambda_{\min}(M_{i})}$$

with probability at least $1 - \frac{\delta}{2n_u}$, where the matrix M_i is defined in (10). If M_i has zero as an eigenvalue, we define the inverse of that eigenvalue to be infinity.

Alternatively, we can use similar proof techniques to (Dean et al., 2020, Proposition 3) to obtain ellipsoidal, data-dependent identification error bounds.

Lemma 7 Consider the unknown system S_i as defined in (3b), for any $i \in [1, n_u]$ and with $w_t \stackrel{i.i.d.}{\sim} \mathcal{N}(0, \sigma_w^2 I_{n_x})$. Fix a failure probability $\delta \in (0,1)$ and let the data $\{x_t^+, x_t\}_{t=1}^{T_i}$ be sampled i. i. d. with $T_i \geq n_x + 1$. Define

$$C_1(n_x, \delta) = \sigma_w^2 \left(\sqrt{n_x + 1} + \sqrt{n_x} + \sqrt{2\log(2n_u/\delta)}\right)^2.$$

Then with probability at least $1 - \frac{\delta}{2n_u}$ we have

$$\left[\star\right] \begin{bmatrix} (\hat{B}_{i} - B_{i})^{\top} \\ ([\hat{B}_{0}]_{i} - [B_{0}]_{i})^{\top} \end{bmatrix}^{\top} \preceq C_{1}(n_{x}, \delta) M_{i}^{-1}$$

where the matrix M_i is defined according to (10). If M_i has zero as an eigenvalue, we define the inverse of that eigenvalue to be infinity.

PROOF. We only provide a short version of the proof, for a more detailed version we refer to the proof of (Matni and Tu, 2019, Proposition V.1). First, define

$$E = \left[(\hat{B}_i - B_i) \ ([\hat{B}_0]_i - [B_0]_i) \right]^{\top}$$

 $E = \left[(\hat{B}_i - B_i) \ ([\hat{B}_0]_i - [B_0]_i) \right]^\top.$ Assuming $N \ge n_x + 1$ the singular value decomposition of Z is given by $Z = U\Lambda V^{\top}$. Hence, when the inverse of

A exists, we can write
$$EE^{\top} = V\Lambda^{-1}U^{\top}WW^{\top}U\Lambda^{-1}V \succeq \|U^{\top}W\|_2^2(Z^{\top}Z)^{-1}.$$
 Each of the elements of the matrix $U^{\top}W \in \mathbb{R}^{(n_x+1)\times n_x}$ is i.i.d. $\mathcal{N}(0,\sigma_w^2)$ and, thus, we can apply (Vershynin, 2010, Corollary 5.35) to show that with probability at least $1 - \frac{\delta}{2n_u}$ we have $\|U^{\top}W\|_2 \leq \sigma_w \left(\sqrt{n_x+1} + \sqrt{n_x} + \sqrt{2\log(2n_u/\delta)}\right)$.

Lemma 7 can be easily extended to sub-Gaussian noise using (Vershynin, 2010, Proposition 5.39) instead of (Vershynin, 2010, Corollary 5.35) in the proof.

Sample complexity of identifying bilinear systems

To obtain finite sample identification error bounds for the bilinear system (2) we apply Algorithm 1 and combine the results from Sections 3.1 and 3.2 using union bound arguments.

Theorem 8 Consider Algorithm 1 where the data has been collected from the bilinear system (2) according to Assumption 2. Fix a failure probability $\delta \in (0,1)$. If

$$T_0 \ge \bar{T}_0,$$

 $T_i \ge \bar{T}_i \quad \forall i \in [1, n_u],$

then Algorithm 1 results in estimates $\hat{A}, \hat{B}_0, \hat{B}_1, \dots, \hat{B}_{n_n}$ that satisfy

$$\|\hat{A} - A\|_2 \le \varepsilon_A,\tag{21a}$$

$$\|\hat{B}_i - B_i\|_2 \le \varepsilon_{B_i} \qquad \forall i \in [1, n_u],$$
 (21b)

$$\|[\hat{B}_0]_i - [B_0]_i\|_2 \le \varepsilon_{[B_0]_i} \quad \forall i \in [1, n_u]$$
 (21c)

with probability at least $1 - \delta$, where identification error bounds and burn-in times are specified as follows:

(1) A priori identification error bounds:

$$\varepsilon_A = \frac{\sigma_w}{\sigma_x} \frac{16\sqrt{T_0 \log(4 \cdot 9^{n_x}/\delta)}}{T_0},$$
 (22a)

$$\varepsilon_{B_i} = \frac{\sigma_w}{\sigma_x} \frac{\frac{4\sqrt{10}}{3}\sqrt{2T_i\log(4n_u 9^{n_x}/\delta)}}{T_i/2 - \frac{4}{3}\sqrt{2T_i\log(4n_u 9^{n_x}/\delta)}}, (22b)$$

$$\varepsilon_{[B_0]_i} = \sigma_w \frac{\frac{4\sqrt{10}}{3}\sqrt{2T_i\log(4n_u 9^{n_x}/\delta)}}{T_i/2 - \frac{4}{2}\sqrt{2T_i\log(4n_u 9^{n_x}/\delta)}}, \quad (22c)$$

$$\bar{T}_0 = 128 \log(8 \cdot 9^{n_x} / \delta), \tag{22d}$$

$$\bar{T}_i = 64(3 + 2\sqrt{2})\log(8n_u 9^{n_x}/\delta).$$
 (22e)

 $(2) \ \ Data-dependent \ identification \ error \ bounds:$

$$\varepsilon_A = \frac{\sigma_w}{\sigma_x} \frac{4\sqrt{T_0 \log(4 \cdot 9^{n_x}/\delta)}}{\lambda_{\min}(M_0)},$$
 (23a)

$$\varepsilon_{B_i} = \frac{\sigma_w}{\sigma_x} \frac{\frac{4\sqrt{10}}{3} \sqrt{2T_i \log(2n_u \cdot 9^{n_x}/\delta)}}{\lambda_{\min}(M_i)}, \quad (23b)$$

$$\varepsilon_{[B_0]_i} = \sigma_w \frac{4\sqrt{10}}{3} \frac{\sqrt{2T_i \log(2n_u 9^{n_x}/\delta)}}{\lambda_{\min}(M_i)}, \qquad (23c)$$

$$\bar{T}_0 = \frac{1}{2}\log(2\cdot 9^{n_x}/\delta),\tag{23d}$$

$$\bar{T}_i = \frac{1}{2}\log(2n_u 9^{2n_x}/\delta).$$
 (23e)

PROOF. This result follows directly by using Theorem 5 (Corollary 6) and (the data-dependent version of) Theorem 4 and leveraging union bound arguments. □

While we demonstrate in Section 5.1 that the a priori identification error bounds (22) are less tight than the datadependent identification ones (23), they provide the possibility to bound the amount of uncertainty in the estimates before running the experiment. Further, the a priori identification error bounds provide additional insights that help to understand the difficulty in identifying the system matrices in terms of the sample complexity. First, we can observe that the identification of every unknown matrix scales with $\mathcal{O}(1/\sqrt{T})$ which is the known rate of OLS for linear systems. Further, the problem size influences the identification errors (22a)-(22c) of order $\mathcal{O}(\sqrt{n_x \log(n_u)})$, whereas the overall number of samples $T = T_0 + n_u T_i$ needs to be of order $\mathcal{O}(n_x(n_u+1))$. In accordance with the linear case, the failure probability enters inversely inside log-terms and lastly, we observe the signal-to-noise ratio (SNR) σ_x/σ_x for the identification error bounds of A and B_i , $\forall i \in [1, n_u]$, whereas the identification of $[B_0]_i$ lacks the dependence on σ_x . This is because $[B_0]_i$ enters affinely in (3b) and is caused by choosing the normalized control inputs $u^i = e_i$, such that the denominator of the SNR is equal to one.

Equivalently, we can use the ellipsoidal, data-dependent identification error bounds to obtain the following result.

Theorem 9 Consider Algorithm 1 with i. i. d. collected data from the bilinear system (2). Fix a failure probability $\delta \in (0,1)$ and let $w_t \stackrel{i.i.d.}{\sim} \mathcal{N}(0,\sigma_w^2 I_{n_x})$. If

$$T_0 \ge n_x$$
 and $T_i \ge n_x + 1$ $\forall i \in [1, n_u],$

then Algorithm 1 results in estimates \hat{A} , \hat{B}_0 , \hat{B}_1 , ..., \hat{B}_{n_u} that satisfy

$$(\hat{A} - A)(\hat{A} - A)^{\top} \leq \mathcal{E}_A,$$
 (24a)

$$\begin{bmatrix} \star \end{bmatrix} \begin{bmatrix} (\hat{B}_i - B_i)^\top \\ ([\hat{B}_0]_i - [B_0]_i)^\top \end{bmatrix}^\top \preceq \mathcal{E}_{B_i} \quad \forall i \in [1, n_u]$$
 (24b)

with probability at least $1 - \delta$, where

$$\mathcal{E}_A = \sigma_w^2 \left(2\sqrt{n_x} + \sqrt{2\log(2/\delta)} \right)^2 M_0^{-1},$$

$$\mathcal{E}_{B_i} = \sigma_w^2 \left(\sqrt{n_x + 1} + \sqrt{n_x} + \sqrt{2\log(2n_u/\delta)} \right)^2 M_i^{-1}.$$

If M_i , $i \in [0, n_u]$, has zero as an eigenvalue, we define the inverse of that eigenvalue to be infinity.

PROOF. These results directly follow by using Lemma 7 and (Dean et al., 2020, Proposition 2.4) with $\frac{\delta}{2}$ followed by union bound arguments.

With this, we have established a priori as well as data-dependent finite sample identification error bounds for the identification of bilinear systems from i. i. d. data. While the results hold for bilinear systems, Koopman operator theory provides an appealing tool to extend the results of this work to more general nonlinear systems. While a detailed analysis is out of the scope of this work, we sketch some of the links between our results and the general nonlinear case in the following.

3.4 Implications for data-driven control of nonlinear systems

As already discussed, Koopman operator theory (Koopman, 1931; Mauroy et al., 2020) allows to accurately represent nonlinear systems by higher-dimensional bilinear systems (Surana, 2016; Huang et al., 2018). Identifying this lifted bilinear system from data collected from the true system is an active field of research. Although (extended) dynamic mode decomposition (Williams et al., 2015) is shown to suitably approximate the Koopman operator (Korda and Mezić, 2018; Bevanda et al., 2021) while being scalable to large-scale systems and robust w.r.t. noise (Bevanda et al., 2024; Meanti et al., 2024), finite sample identification error bounds are usually hard to obtain for noisy systems (Mezić, 2022; Nüske et al., 2023; Philipp et al., 2024). One particular challenge lies in the fact that we cannot sample from the highdimensional lifted state-space directly, but only from the lower-dimensional original state-space, where the two are related by known lifting functions. At this stage,

we emphasize that sampling in the original state space and lifting the samples afterwards does not violate the assumptions of Theorem 9, thus this result can still be applied to a setting where the system is bilinear in a lifted state space. Regarding Theorem 8, the following proposition demonstrates for a particular choice of a lifting function, which has been widely used in the Koopman literature, that sub-Gaussian sampling in the lifted state space (Assumption 2) can still be satisfied, enabling the application of Theorem 8 in this setup.

Lemma 10 Consider a scalar random variable $x \stackrel{i.i.d.}{\sim} U(a)$. Then, the random vector $\xi = \begin{bmatrix} x \sin(x) \end{bmatrix}^{\top}$ is sub-Gaussian distributed with variance proxy

$$\sigma^2 \leq \begin{cases} 2a+1, & \text{if } a \in (0,1], \\ a^2+2a, & \text{if } a \in (1,\infty). \end{cases}$$

Note that, while we provide the proof for a scalar variable x for clarity of exposition, the Lemma 10 can be easily extended to vector-valued random variables, where $\sin(\cdot)$ is applied element-wise. Although we can show that a suitable sampling in the original state space ensures the necessary sub-Gaussian sampling in the lifted space for a specific lifting function, it remains an open question for general lifting functions. However, we suspect that Lemma 10 can be extended to other classes of lifting functions using bounded sampling. Further, we note that the derived upper bound of the variance proxy is not sharp, but shows that lifted samples are sub-Gaussian distributed. Finding the necessary exact variance proxy (or a tight lower bound) is left for future research.

4 Controller design for bilinear systems

For the controller design, we consider the system representation in (2) but focus on the noise-free part of the dynamics since our control objective is stabilization. In particular, we express (2) in terms of the OLS estimates \hat{A} , $\hat{B}_0 = \left[[\hat{B}_0]_1 \cdots [\hat{B}_0]_{n_u} \right], \hat{B}_1, \ldots, \hat{B}_{n_u}$ and define $\hat{A}_{ux} = \left[\hat{B}_1 - \hat{A} \cdots \hat{B}_{n_u} - \hat{A} \right]$ to obtain the uncertain bilinear system

$$x_t^+ = \hat{A}x_t + \hat{B}_0u_t + \hat{A}_{ux}(u_t \otimes x_t) + r(x_t, u_t).$$
 (25)
Here, $r(x, u)$ is the residual capturing the identification error resulting from the OLS estimation and is given by $r(x, u) = (A - \hat{A})x + (B_0 - \hat{B}_0)u + (A_{ux} - \hat{A}_{ux})(u \otimes x).$ (26)

In the following, we demonstrate that the non-asymptotic identification error bounds derived in Section 3 are suitable for robust control of bilinear systems. Therefore, we follow the design proposed in Strässer et al. (2023, 2024b)

in the context of a Koopman-based bilinear surrogate model. To this end, we express the obtained error bound as a quadratic matrix inequality that bounds the residual in a proportional manner, i.e.,

$$||r(x,u)||_2^2 \le \begin{bmatrix} x \\ u \end{bmatrix}^{\top} Q_{\Delta} \begin{bmatrix} x \\ u \end{bmatrix}.$$
 (27)

To this end, we assume that the control inputs u satisfy $u \in \mathbb{U}$, where $\mathbb{U} \subset \mathbb{R}^{n_u}$ is a user-defined compact set. This is motivated by the fact that u is typically bounded in practice, e.g., due to physical constraints. Further, the later established controller design is based on a predefined state region $\mathcal{X} \subset \mathbb{R}^{n_x}$, which is used to define the region where stability of the closed-loop system can be guaranteed. Since x is within \mathcal{X} for all times, the set \mathbb{U} needs to satisfy that $u = u(x) \in \mathbb{U}$ for all $x \in \mathcal{X}$.

4.1 Individual identification error bounds

In this section, we consider the individual identification error bounds presented in Theorem 8. The following proposition characterizes how the results in Theorem 8 can be transferred to the error bound (27).

Proposition 11 Consider the bilinear system (2) and let the identification error be bounded according to (21) with probability at least $1-\delta$ with $\delta \in (0,1)$. Then, the residual r(x,u) of the uncertain bilinear system (25) satisfies the quadratic bound (27) for

$$Q_{\Delta} = \begin{bmatrix} 2c_x^2 I_{n_x} & 0\\ 0 & 2c_u^2 I_{n_u} \end{bmatrix}$$
 (28)

with probability at least $1 - \delta$, where

$$c_x = \left[\max_{u \in \mathbb{U}} |1 - \sum_{i=1}^{n_u} [u]_i | \right] \varepsilon_A + \left[\max_{u \in \mathbb{U}} \sum_{i=1}^{n_u} |[u]_i| \varepsilon_{B_i} \right],$$

$$c_u = \sqrt{\sum_{i=1}^{n_u} \varepsilon_{[B_0]_i}^2}.$$

PROOF. See Appendix D.
$$\Box$$

Based on the individual identification error bounds derived in Theorem 8, Proposition 11 yields a quadratic bound on the residual. In particular, the bound is proportional to the state and input, allowing a robust controller design since the error bound vanishes at the equilibrium (x, u) = (0, 0). As shown in Theorem 13, this allows a controller design stabilizing the system in a region of attraction (RoA) around the equilibrium.

П

4.2 Ellipsoidal identification error bounds

Next, we use the ellipsoidal identification error bounds presented in Theorem 9 and derive a corresponding matrix Q_{Δ} . Here, we consider a block-wise decomposition

trix
$$Q_{\Delta}$$
. Here, we consider a block-wise decomposition of the matrices $\mathcal{E}_{B_i} = \begin{bmatrix} [\mathcal{E}_{B_i}]_{11} & [\mathcal{E}_{B_i}]_{12} \\ [\mathcal{E}_{B_i}]_{21} & [\mathcal{E}_{B_i}]_{22} \end{bmatrix}$ in (24b), where $[\mathcal{E}_{B_i}]_{11} \in \mathbb{R}^{n_x \times n_x}$, $[\mathcal{E}_{B_i}]_{12} = [\mathcal{E}_{B_i}]_{11}^{\top} \in \mathbb{R}^{n_x}$, $[\mathcal{E}_{B_i}]_{22} \in \mathbb{R}$.

Proposition 12 Consider the bilinear system (2) and let the identification error be bounded according to (24) with probability at least $1 - \delta$ with $\delta \in (0, 1)$. Then, the residual r(x, u) of the uncertain bilinear system (25) satisfies the quadratic bound (27) for

$$Q_{\Delta} = \begin{bmatrix} (n_u + 1) \max_{u \in \mathbb{U}} |1 - \sum_{i=1}^{n_u} [u]_i|^2 \mathcal{E}_A & 0\\ 0 & 0 \end{bmatrix} + (n_u + 1)\hat{\mathcal{E}}_B$$
(29a)

with probability at least $1 - \delta$, where

$$\hat{\mathcal{E}}_{B} = [\star]^{\top} \tilde{\mathcal{E}}_{B} \begin{bmatrix} (\max_{u \in \mathbb{U}} |u| \otimes I_{n_{x}}) & 0 \\ 0 & I_{n_{u}} \end{bmatrix}, \qquad (29b)$$

$$\tilde{\mathcal{E}}_{B} = \begin{bmatrix} [\mathcal{E}_{B_{1}}]_{11} & [\mathcal{E}_{B_{1}}]_{12} \\ & \ddots & & \ddots \\ & & [\mathcal{E}_{B_{n_{u}}}]_{11} & [\mathcal{E}_{B_{n_{u}}}]_{12} \\ & \vdots & & \ddots & & \vdots \\ & & & [\mathcal{E}_{B_{n_{u}}}]_{21} & [\mathcal{E}_{B_{n_{u}}}]_{22} \end{bmatrix}.$$

$$[\mathcal{E}_{B_{n_{u}}}]_{21} & [\mathcal{E}_{B_{n_{u}}}]_{22} \end{bmatrix} \qquad (29c)$$

Similar to the discussion for the individual identification error bounds, Proposition 12 establishes an error characterization of the residual which is tailored to control and vanishes at the origin.

$4.3 \quad Controller \ design \ based \ on \ linear \ robust \ control \ techniques$

In the following, we present the proposed controller design for system (2) based on the identified bilinear system (25). More precisely, we rely on the state-feedback controller design presented in Strässer et al. (2023, 2024b). Here, the controller design of the uncertain bilinear system (25),(27) is addressed by *linear* robust control techniques, which

are based on rewriting the bilinear system as a linear fractional representation (Zhou et al., 1996) within a user-defined state region \mathcal{X} . To this end, we define the set

$$\mathcal{X} = \left\{ x \in \mathbb{R}^{n_x} \middle| \begin{bmatrix} x \\ 1 \end{bmatrix}^\top \begin{bmatrix} Q_x & S_x \\ S_x^\top & R_x \end{bmatrix} \begin{bmatrix} x \\ 1 \end{bmatrix} \ge 0 \right\}, \quad (30)$$

where $Q_x \prec 0$ and $R_z > 0$. Then, the proposed controller design guarantees invariance of \mathcal{X} and regional stability of the closed loop for initial conditions in a subset of \mathcal{X} .

Possible choices are, e.g., $Q_x = -I$, $S_x = 0$, and $R_x = c$ defining a norm bound on the state $\|x\|^2 \le c$. An algorithm to heuristically optimize the geometry of $\mathcal X$ based on the identified system dynamics is given in (Strässer et al., 2024a, Procedure 8). Further, we assume that the inverse $\begin{bmatrix} \tilde{Q}_x & \tilde{S}_x \\ \tilde{S}_x^\top & \tilde{R}_x \end{bmatrix} \coloneqq \begin{bmatrix} Q_x & S_x \\ S_x^\top & R_x \end{bmatrix}^{-1}$ exists. Now we can formulate the main theorem of this section.

Theorem 13 Consider the bilinear system (2), where the residual of the system identification satisfies (27) for some Q_{Δ} with probability at least $1-\delta$ with $\delta \in (0,1)$. If there exist a symmetric matrix $P=P^{\top} \succ 0$ of size n_x , matrices $L \in \mathbb{R}^{n_u \times n_x}$, $L_w \in \mathbb{R}^{n_u \times n_x n_u}$, a symmetric matrix $\Lambda = \Lambda^{\top} \succ 0$ of size n_u , and scalars $\nu > 0$, $\tau > 0$ such that the linear matrix inequalities (31) and

$$\begin{bmatrix} \nu \tilde{R}_x - 1 & -\nu \tilde{S}_x^\top \\ -\nu \tilde{S}_x & \nu \tilde{Q}_x + P \end{bmatrix} \preceq 0 \tag{32}$$

hold, then the controller

$$u(x) = (I - L_w(\Lambda^{-1} \otimes x))^{-1} L P^{-1} x$$
 (33)

ensures exponential stability of the closed-loop system for all initial conditions in $\mathcal{X}_{RoA} := \{x \in \mathbb{R}^{n_x} \mid x^\top P^{-1}x \leq 1\} \subseteq \mathcal{X}$ with probability at least $1 - \delta$.

PROOF. This is a direct combination of (Strässer et al., 2023, Theorem 4) and (Strässer et al., 2024b, Theorem 4.1), where we generalize the result by exploiting Q_{Δ} in (27) for the error bound on the residual.

Theorem 13 establishes a controller design for the unknown bilinear system (2) with end-to-end guarantees based on measured data. In particular, the controller design ensures exponential stability of the closed-loop system for all initial conditions in the RoA \mathcal{X}_{RoA} with high probability. To this end, we exploit the identified system dynamics and the identification error bounds derived in Section 3 to establish a controller design that is robust to the residual. Here, we can use the individual or the ellipsoidal identification error bounds to derive the matrix Q_{Δ} used in the controller design, see (28) and (29), respectively. The design scheme requires and ensures that the state x remains within the set \mathcal{X} . Thus, the set \mathcal{X} needs to be carefully chosen when applying the controller

$$\begin{bmatrix} P - \tau I_{n_x} & -\hat{A}_{ux}(\Lambda \otimes \tilde{S}_x) - \hat{B}_0 L_w(I_{n_u} \otimes \tilde{S}_x) & 0 & \hat{A}P + \hat{B}_0 L & \hat{A}_{ux}(\Lambda \otimes I_{n_x}) + \hat{B}_0 L_w \\ \star & \Lambda \otimes \tilde{R}_x - L_w(I_{n_u} \otimes \tilde{S}_x) - (I_{n_u} \otimes \tilde{S}_x^\top) L_w^\top - (I_{n_x} \otimes \tilde{S}_x^\top) \begin{bmatrix} 0 \\ L_w \end{bmatrix} & L & L_w \\ \star & \star & \star & \tau Q_\Delta^{-1} & \begin{bmatrix} P \\ L \end{bmatrix} & - \begin{bmatrix} 0 \\ L_w \end{bmatrix} \\ \star & \star & \star & \star & P & 0 \\ \star & \star & \star & \star & -\Lambda \otimes \tilde{Q}_x^{-1} \end{bmatrix}$$

Algorithm 2 Indirect DDC with end-to-end guarantees

- 1: Choose $\delta, T_0, \ldots, T_{n_u}$ and \mathcal{X}
- 2: Collect data and identify system matrices using Algorithm 1 with the sampling scheme chosen according to the desired error bounds
- 3: if LMIs (31) and (32) are satisfied then
- 4: Controller (33) yields closed loop exponentially stable in $\mathcal{X}_{RoA} \subseteq \mathcal{X}$ with high probability
- 5: **else**
- 6: Modify parameters in 1 until successful
- 7: end if

design. More precisely, if the controller design is not feasible for a given set of data, feasibility might be ensured by either collecting more data to reduce the identification error or adjusting the set \mathcal{X} to shrink the guaranteed RoA $\mathcal{X}_{RoA} \subseteq \mathcal{X}$. Thus, the controller design can be iterated until successful, see Algorithm 2.

5 Numerical example

In this section, we first provide numerical simulations to illustrate the derived identification error bounds of Section 3 (Section 5.1), where we compare the a priori identification error bounds (Theorem 5) with the data-dependent bounds (Theorem 6). Second, we use both types of the identification error bounds to design a controller for different bilinear systems and provide end-to-end guarantees for indirect data-driven control of these systems (Section 5.2). Finally, we apply our results to a nonlinear inverted pendulum using the link with Koopman operator theory (Section 5.3). 1

5.1 Error bounds

In this section, we analyze the identification error bounds derived in Section 3 with respect to conservatism and dependence on key problem parameters. Here, we focus our analysis on the identification problem (3b) and refer to the works by Dean et al. (2020) or Matni and Tu (2019) for the analysis of the identification error bounds of (3a).

For the remainder of this section the setup will be as follows. Data is collected by sampling $x_k \stackrel{\text{i.i.d.}}{\sim} \mathcal{N}(0, I)$ and evaluating the unknown, affine function

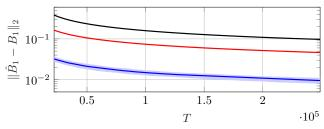
$$x_t^+ = B_1 x_t + B_0 + w_t,$$

where $w_t \stackrel{\text{i.i.d.}}{\sim} \mathcal{N}(0, \sigma_w^2 I_{n_x}), \ \sigma_w = 0.5$. The matrix $B_1 \in \mathbb{R}^{n_x \times n_x}$ and the vector $B_0 \in \mathbb{R}^{n_x}$ are drawn randomly. We estimate B_1 and B_0 using the OLS estimate (5b).

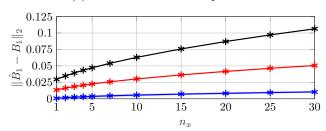
First, we consider the influence of the sample size on the identification error. To this end, we select $n_x = 25$. Further, we empirically estimate the identification error through Monte Carlo simulations to average out the randomness in the noise and data-sampling. Since the datadependent identification error bound (23b) also depends on the observed data we consider the mean over the Monte Carlo simulations. The mean and 3σ -band of the empirically approximated identification error as well as the mean of the data-based bound are displayed in Fig. 1a along with the a priori sample complexity bounds. The results show that the a priori identification error bounds are more conservative than their data-dependent counterparts. This is to be expected since the data-dependent identification error bounds only take into account the data that is observed and need less potentially conservative steps in their derivation. Further, even in a high-data regime, both bounds overestimate the true identification error, where as expected the absolute value of the gap decreases as the number of samples increases. Additionally, Fig. 1b shows that the dependency on the sample size captured in the a-priori identification error bound, which is $\mathcal{O}(1/\sqrt{T})$ is correct.

Now we focus on the dependence on the problem dimension n_x . To this end, we consider random B_1 and B_0 with n_x varying between 1 and 30. Again, we use Monte Carlo simulations to evaluate the identification errors and identification error bounds for T=250.000 samples. The results are displayed in Fig. 1c. It is apparent that the identification error increases as expected with the problem size. However, as shown in Fig. 1d, the conservatism of the error bounds decreases as the problem size n_x increases. As before, the data-based bound is consistently less conservative than the a priori bound.

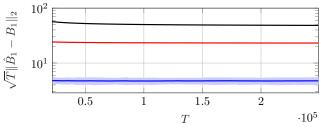
¹ The code for the numerical examples can be accessed at: https://github.com/col-tasas/2024-bilinear-end-to-end



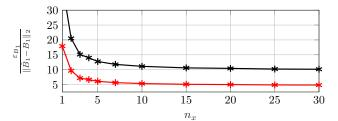
(a) Error for different sample sizes.



(c) Error for different problem dimensions.



(b) Error times \sqrt{T} over sample size.



(d) Error bounds relative to mean Monte Carlo error. Fig. 1. Mean of the identification error (——), data-based bounds (— -), and a priori error bounds (---) through 100 Monte Carlo simulations. Shaded areas are respective 3σ -bands.

5.2 Controller design

Next, we study the incorporation of the different types of identification error bounds in control. In particular, we design a controller for the bilinear system (2) following Theorem 13 with both the individual identification error bounds of Section 4.1 as well as the ellipsoidal identification error bounds of Section 4.2. Here, we study 1) the feasibility of the controller design, and 2) the size of the guaranteed RoA for the different error bounds. We note that we do not consider the a priori identification error bounds in the controller design, as they are more conservative than the data-dependent bounds according to the previous section. The simulations are performed in MAT-LAB using the YALMIP toolbox (Löfberg, 2004) with the solver MOSEK (MOSEK, 2022).

5.2.1 Academic example

We start by considering the academic dynamical system

$$x_t^+ = \begin{bmatrix} 1 & 1 \\ 0 & 1 \end{bmatrix} x_t + \begin{bmatrix} 1 \\ 1 \end{bmatrix} u_t + \begin{bmatrix} 1 & 0 \\ 0 & 1 \end{bmatrix} u_t x_t. \tag{34}$$

We define the region of interest \mathcal{X} in (30) via the norm bound $||x_t||^2 \le c$. Moreover, we assume a compact input space $\ddot{\mathbb{U}} = [-2, 2]^2$. We emphasize once again that with high probability the RoA $\mathcal{X}_{RoA} \subseteq \mathcal{X}$ is invariant under our control law (33), where \mathcal{X}_{RoA} corresponds to the sublevel set $V(x) \leq 1$ of the Lyapunov function $V(x) = x^{\top} P^{-1} x$ with $P \succ 0$. Hence, we maximize the trace of P subject to the LMIs (31), (32) to find the largest RoA.

First, we study the feasibility of the controller design for the two types of identification error bounds. In particular,

Required data length for a feasible controller design for the academic example in Section 5.2.1.

$\mathcal{X} = \{x \mid x ^2 \le c\}$	c = 0.1	c = 0.6	c = 0.9
Individual bounds	T = 360	T = 2263	T = 34668
Ellipsoidal bounds	T = 33	T = 213	T = 3999

we select $w_t \stackrel{\text{i.i.d.}}{\sim} \mathcal{N}(0, \sigma_w^2 I)$ with $\sigma_w = 0.1, \delta = 0.05, \text{sam-}$ ple $x \stackrel{\text{i.i.d.}}{\sim} \mathcal{N}(0, I)$, and numerically determine the minimally required data lengths. Here, we restrict ourselves to data lengths $T_0 = T_1 = T$, but note that generally the lengths could be chosen differently. The results in Table 1 show that the ellipsoidal error bounds require less data to design a feasible controller compared to the individual error bounds. In other words, the ellipsoidal error bounds allow for larger regions of attraction for a given data length. This is in line with Fig. 2, where we show the regions of attraction corresponding to the simulations in Table 1. We emphasize that the RoA is determined by P whose trace is maximized in the controller design and, thus, the obtained RoA for more data is not necessarily a superset of the RoA for less data. However, this could be ensured by adding a suitable set-containment constraint to the optimization problem, which would come at the cost of less degrees of freedom in the controller design.

5.2.2 Continuous stirred-tank reactor

Next, we consider the cooling of a continuous stirred-tank reactor (CSTR) as considered in, e.g., Longchamp (1980) with feedback control or Köhler et al. (2020), (Rawlings et al., 2020, Example 1.11) with model predictive control. The

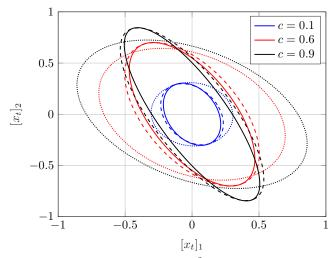


Fig. 2. RoA for given $\mathcal{X} = \{x \mid \|x\|^2 \leq c\}$ and the minimum required data length for individual error bounds (——) and ellipsoidal error bounds (---) as well as the RoA with ellipsoidal error bounds for the minimum data length required for individual error bounds (………).

Table 2 Required data length for a feasible controller design for the CSTR example in Section 5.2.2.

R_x	1×10^{-4}	1×10^{-3}	1×10^{-2}
Individual bounds	T = 8430	T = 8767	T = 11409
Ellipsoidal bounds	T = 1650	T=1797	T=2497

corresponding bilinear model is given by

$$x_t^+ = \begin{bmatrix} 1.425 & 0.1 \\ -0.625 & 0.8 \end{bmatrix} x_t + \begin{bmatrix} -0.025 \\ 0 \end{bmatrix} u_t + \begin{bmatrix} -0.1 & 0 \\ 0 & 0 \end{bmatrix} u_t x_t,$$

where $[x_t]_1$ and $[x_t]_2$ denote the deviation from the output temperature and concentration, respectively. For the simulation, the set \mathcal{X} in (30) is defined via fixed values R_x , $S_x = 0$ and an heuristically optimized Q_x matrix following (Strässer et al., 2024a, Procedure 8). Moreover, we assume a compact input space $\mathbb{U} = [-2, 2]^2$. Similar to the academic example, we study the feasibility of the controller design for the two types of error bounds and different choices of R_x . In particular, we select $w_t \stackrel{\text{i.i.d.}}{\sim} \mathcal{N}(0, \sigma_w^2 I)$ with $\sigma_w = 0.1$, $\delta = 0.05$, sample $x \stackrel{\text{i.i.d.}}{\sim} \mathcal{N}(0, I)$, and numerically determine the minimally required data lengths $T_0 = T_1 = T$. Table 2 depicts that the ellipsoidal error bounds require less data to design a feasible controller compared to the individual error bounds, and the required data length increases with R_x .

5.3 Nonlinear inverted pendulum

Finally, we illustrate the application of our results to a nonlinear system using the link with Koopman operator theory discussed in Section 3.4. To this end, we consider

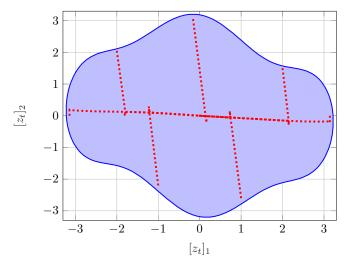


Fig. 3. RoA (——) and closed-loop trajectories (•••••) for the nonlinear inverted pendulum example in Section 5.3.

the nonlinear inverted pendulum (Tiwari et al., 2023; Verhoek et al., 2023; Strässer et al., 2024a)

$$z_t^+ = \begin{bmatrix} [z_t]_1 + T_s[z_t]_2 \\ [z_t]_2 + \frac{T_s g}{l} \sin([z_t]_1) - \frac{T_s b}{ml^2} [z_t]_2 + \frac{T_s}{ml^2} u_t \end{bmatrix}$$
(36)

with mass $m = 1 \,\mathrm{kg}$, length $l = 1 \,\mathrm{m}$, damping coefficient b = 0.5, gravitational acceleration $g = 9.81 \,\mathrm{m/s^2}$ and $T_s =$ $0.1\,\mathrm{s}$. We follow Section 3.4 and define the lifting function $x = \Phi(z) = \left[[z]_1 \ [z]_2 \ \sin([z]_1) \right]^{\top}$ leading to an uncertain bilinear system representation in x. Here, we assume that the lifting function Φ gives an exact finite-dimensional Koopman representation of the system dynamics. However, we emphasize that, when an exact lifting is unknown, the approximation error of the (finite-dimensional) Koopman representation cannot be neglected in the controller design, see Strässer et al. (2024a,b) for a detailed discussion. For the simulation, we choose the set \mathcal{X} in (30) via the norm bound $||x_t||^2 \leq 11$. Further, we select $w_t \stackrel{\text{i.i.d.}}{\sim}$ $\mathcal{N}(0, \sigma_w^2 I)$ with $\sigma_w = 1 \times 10^{-3}$, $\delta = 0.05$, sample $z \stackrel{\text{i.i.d.}}{\sim} \mathcal{N}(0, I)$. Then, we assume a compact input space $\mathbb{U} =$ [-2,2] and collect $T_0=T_1=50\,000$ data samples. Following Lemma 10 and Algorithm 2 we determine the corresponding ellipsoidal error bounds and the respective Q_{Δ} in (29). For the controller design, we observe that feasibility improves when over-estimating the error bound by choosing $\tilde{Q}_{\Delta} = \|Q_{\Delta}\|_{2}I$ in the quadratic expression in (27). Clearly, if the controller is robust w.r.t. the overestimated error bound, then it is also robust w.r.t. the actual error bound. The obtained RoA is depicted in Fig. 3, where we also include some closed-loop trajectories to illustrate the controller's performance. Overall, these results show that our approach can be applied to nonlinear systems using the link with Koopman operator theory, paving the way towards the design of data-driven controllers for nonlinear systems using data affected by stochastic noise.

6 Conclusion

In this work, we leveraged tools from statistical learning theory to derive finite sample identification error bounds for the identification of unknown bilinear systems from noisy data. To this end, the derived identification error bounds are combined with robust control for bilinear systems to obtain a regionally exponentially stable closed loop. The presented numerical studies show the interplay between identification error bounds and controller design. To the best of our knowledge, this is the first work connecting statistical learning theory results with robust control to provide end-to-end guarantees for indirect datadriven control of bilinear systems from finite data affected by potentially unbounded stochastic noise. We note that the results of this work provide a promising avenue for indirect data-driven control of nonlinear systems by means of Koopman operator theory but and view this as an interesting direction for future work.

References

- Abbasi-Yadkori, Y., Pál, D., Szepesvári, C., 2011. Improved algorithms for linear stochastic bandits. In: Advances in Neural Information Processing Systems. Vol. 24.
- Amato, F., Cosentino, C., Fiorillo, A. S., Merola, A., 2009. Stabilization of bilinear systems via linear state-feedback control. IEEE Trans. on Circuits and Systems II: Express Briefs 56 (1), 76–80.
- Benallou, A., Mellichamp, D. A., Seborg, D. E., 1988. Optimal stabilizing controllers for bilinear systems. Int. J. of Control 48 (4), 1487–1501.
- Berk Hizir, N., Phan, M. Q., Betti, R., Longman, R. W., 2012. Identification of discrete-time bilinear systems through equivalent linear models. Nonlinear Dynamics 69 (4), 2065–2078
- Bevanda, P., Driessen, B., Iacob, L. C., Tóth, R., Sosnowski, S., Hirche, S., 2024. Nonparametric control-Koopman operator learning: Flexible and scalable models for prediction and control. arXiv:2405.07312.
- Bevanda, P., Sosnowski, S., Hirche, S., 2021. Koopman operator dynamical models: Learning, analysis and control. Annual Reviews in Control 52, 197–212.
- Coutinho, D., de Souza, C. E., da Silva, J. M. G., Caldeira, A. F., Prieur, C., 2019. Regional stabilization of inputdelayed uncertain nonlinear polynomial systems. IEEE Trans. Autom. Control 65 (5), 2300–2307.
- Dasgupta, S., Shrivastava, Y., Krenzer, G., 1989. Persistent excitation in bilinear systems. In: Proc. 28th IEEE Conf. on Decision and Control (CDC), pp. 1956–1961 vol.3.
- Dean, S., Mania, H., Matni, N., Recht, B., Tu, S., 2020. On the sample complexity of the linear quadratic regulator. Found. of Computational Mathematics 20 (4), 633–679.
- Derese, I., Noldus, E., 1980. Design of linear feedback laws for bilinear systems. Int. J. of Control 31 (2), 219–237.
- Favoreel, W., De Moor, B., Van Overschee, P., 1999. Subspace identification of bilinear systems subject to white inputs. IEEE Trans. Autom. Control 44 (6), 1157–1165.
- Fnaiech, F., Ljung, L., Feb. 1987. Recursive identification of bilinear systems. Int. J. of Control 45 (2), 453–470.
- Foster, D., Sarkar, T., Rakhlin, A., 2020. Learning nonlinear

- dynamical systems from a single trajectory. In: Proc. 2nd Conf. on Learning for Dynamics and Control. PMLR.
- Golub, G. H., Van Loan, C. F., 2013. Matrix computations. JHU press.
- Gutman, P.-O., 1980. Controllers for Bilinear Systems. Technical Reports TFRT-7210. Department of Automatic Control, Lund Institute of Technology (LTH).
- Gutman, P.-O., 1981. Stabilizing controllers for bilinear systems. IEEE Trans. Autom. Control 26 (4), 917–922.
- Huang, B., Ma, X., Vaidya, U., 2018. Feedback stabilization using Koopman operator. In: Proc. 57th IEEE Conf. on Decision and Control (CDC). pp. 6434–6439.
- Huang, Y., Jadbabaie, A., 1999. Nonlinear H_{∞} control: An enhanced quasi-LPV approach. IFAC Proceedings Volumes 32 (2), 2754–2759.
- Khlebnikov, M. V., 2018. Quadratic stabilization of discretetime bilinear systems. Automation and Remote Control 79, 1222–1239.
- Köhler, J., Müller, M. A., Allgöwer, F., 2020. A nonlinear tracking model predictive control scheme for dynamic target signals. Automatica 118, 109030.
- Koopman, B. O., 1931. Hamiltonian systems and transformation in Hilbert space. Proc. of the National Academy of Sciences of the United States of America 17 (5), 315.
- Korda, M., Mezić, I., 2018. On convergence of extended dynamic mode decomposition to the Koopman operator. J. of Nonlinear Science 28 (2), 687–710.
- Lin, W., Byrnes, C. I., 1994. KYP lemma, state feedback and dynamic output feedback in discrete-time bilinear systems. Systems & Control Letters 23 (2), 127–136.
- Ljung, L., 1998. System identification. In: Signal analysis and prediction. Springer, pp. 163–173.
- Löfberg, J., 2004. YALMIP: A toolbox for modeling and optimization in MATLAB. In: Proc. IEEE Int. Conf. on Robotics and Automation. pp. 284–289.
- Longchamp, R., 1980. Stable feedback control of bilinear systems. IEEE Trans. Autom. Control 25 (2), 302–306.
- Luesink, R., Nijmeijer, H., 1989. On the stabilization of bilinear systems via constant feedback. Linear algebra and its applications 122, 457–474.
- Mania, H., Tu, S., Recht, B., 2019. Certainty equivalence is efficient for linear quadratic control. Advances in Neural Information Processing Systems 32.
- Matni, N., Tu, S., 2019. A tutorial on concentration bounds for system identification. In: Proc. 58th IEEE Conf. on Decision and Control (CDC). pp. 3741–3749.
- Mauroy, A., Mezić, I., Susuki, Y., 2020. The Koopman operator in systems and control. Springer.
- Meanti, G., Chatalic, A., Kostic, V., Novelli, P., Pontil, M., Rosasco, L., 2024. Estimating Koopman operators with sketching to provably learn large scale dynamical systems. Advances in Neural Information Processing Systems 36.
- Mezić, I., 2022. On numerical approximations of the Koopman operator. Mathematics 10 (7), 1180.
- Mohler, R. R., 1973. Bilinear control processes: with applications to engineering, ecology and medicine. Academic Press, Inc.
- Mohler, R. R., Kolodziej, W., et al., 1980. An overview of bilinear system theory and applications. IEEE Trans. on Systems, Man and Cybernetics 10 (10), 683–688.
- MOSEK, A., 2022. The MOSEK optimization toolbox for MATLAB manual. Version 9.3.21.
- Nüske, F., Peitz, S., Philipp, F., Schaller, M., Worthmann, K., 2023. Finite-data error bounds for Koopman-based predic-

tion and control. J. of Nonlinear Science 33 (1), 14.

Pedrycz, W., 1980. Stabilization of bilinear systems by a linear feedback control. Kybernetika 16 (1), 48–53.

Philipp, F. M., Schaller, M., Boshoff, S., Peitz, S., Nüske, F., Worthmann, K., 2024. Variance representations and convergence rates for data-driven approximations of Koopman operators. arXiv:2402.02494.

Rawlings, J. B., Mayne, D. Q., Diehl, M. M., 2020. Model Predictive Control: Theory, Design, and Computation, 2nd Edition. Nob Hill Publishing, Madison, WI.

Sarkar, T., Rakhlin, A., 2019. Near optimal finite time identification of arbitrary linear dynamical systems. In: Int. Conf. on Machine Learning. PMLR.

Sattar, Y., Oymak, S., 2022. Non-asymptotic and accurate learning of nonlinear dynamical systems. J. of Machine Learning Research 23 (140), 1–49.

Sattar, Y., Oymak, S., Ozay, N., 2022. Finite sample identification of bilinear dynamical systems. In: Proc. 61st IEEE Conf. on Decision and Control (CDC). pp. 6705–6711.

Shirani Faradonbeh, M. K., Tewari, A., Michailidis, G., 2018.
Finite time identification in unstable linear systems. Automatica 96, 342–353.

Simchowitz, M., Mania, H., Tu, S., Jordan, M. I., Recht, B., 2018. Learning without mixing: Towards a sharp analysis of linear system identification. In: Conf. On Learning Theory. PMLR, pp. 439–473.

Sontag, E. D., Wang, Y., Megretski, A., 2009. Input classes for identifiability of bilinear systems. IEEE Trans. Autom. Control 54 (2), 195–207.

Strässer, R., Berberich, J., Allgöwer, F., 2023. Control of bilinear systems using gain-scheduling: Stability and performance guarantees. In: Proc. 62nd IEEE Conf. on Decision and Control (CDC). pp. 4674–4681.

Strässer, R., Schaller, M., Worthmann, K., Berberich, J., Allgöwer, F., 2024a. Koopman-based feedback design with stability guarantees. IEEE Trans. Autom. Control.

Strässer, R., Schaller, M., Worthmann, K., Berberich, J., Allgöwer, F., 2024b. SafEDMD: A certified learning architecture tailored to data-driven control of nonlinear dynamical systems. arXiv:2402.03145.

Surana, A., 2016. Koopman operator based observer synthesis for control-affine nonlinear systems. In: Proc. 55th IEEE Conf. Decis. Control (CDC). pp. 6492–6499.

Tiwari, M., Nehma, G., Lusch, B., 2023. Computationally efficient data-driven discovery and linear representation of nonlinear systems for control. IEEE Control Systems Letters 7, 3373–3378.

Tsiamis, A., Ziemann, I., Matni, N., Pappas, G. J., 2023. Statistical learning theory for control: A finite-sample perspective. IEEE Control Systems 43 (6), 67–97.

Tsiamis, A., Ziemann, I. M., Morari, M., Matni, N., Pappas, G. J., 2022. Learning to control linear systems can be hard. In: Proc. 35th Conf. on Learning Theory. PMLR.

Underwood, C. P., 2002. HVAC control systems: Modelling, analysis and design. Routledge.

Verhoek, C., Abbas, H. S., Tóth, R., 2023. Direct data-driven LPV control of nonlinear systems: An experimental result. IFAC-PapersOnLine 56 (2), 2263–2268.

Vershynin, R., 2010. Introduction to the non-asymptotic analysis of random matrices. arXiv:1011.3027.

Wainwright, M. J., 2019. High-dimensional statistics: A non-asymptotic viewpoint. Vol. 48. Cambridge Univ. Press.

Williams, M., Kevrekidis, I., Rowley, C., 08 2015. A datadriven approximation of the Koopman operator: Extending dynamic mode decomposition. J. of Nonlinear Science 25 (6), 1307–1346.

Zhou, K., Doyle, J. C., Glover, K., et al., 1996. Robust and optimal control. Vol. 40. Prentice Hall New Jersey.

Ziemann, I., Tsiamis, A., Lee, B., Jedra, Y., Matni, N., Pappas, G. J., 2023. A tutorial on the non-asymptotic theory of system identification. In: Proc. 62nd IEEE Conf. on Decision and Control (CDC). pp. 8921–8939.

A Proof of Theorem 4

First, following similar arguments to the proof of Theorem 5, we obtain

$$\|\hat{A} - A\|_2 \le \frac{1}{\sigma_x} \frac{\|\Xi^\top W\|}{\lambda_{\min}(\Xi^\top \Xi)},$$

where $\Xi = \begin{bmatrix} \xi_1 \dots \xi_{T_0} \end{bmatrix}^{\top}$ with $\sigma_x \xi_t = x_t$. From here we can apply Propositions 14 and 15 with $\frac{\delta}{4}$ and choose $c = \frac{1}{4}$ to obtain the result.

B Technical results for the proof of Theorem 5

In the following, we provide technical results, used throughout the proof of Theorem 5. The following proposition is a generalization of (Matni and Tu, 2019, Prop III.1) to sub-Gaussian noise and sampling.

Proposition 14 Let $x_t \stackrel{i.i.d}{\sim} \mathrm{subG}_{n_x}(\sigma_x^2)$ and $w_t \stackrel{i.i.d}{\sim} \mathrm{subG}_{n_x}(\sigma_w^2)$. Fix a failure probability $\delta \in (0,1)$ and let $T_i \geq \frac{1}{2}\log\left(9^{2n_x}/\delta\right)$, then it holds that

$$\mathbb{P}\left[\|\sum_{t=1}^{T_i} x_t w_t^\top\|_2 \le 4\sigma_x \sigma_w \sqrt{T_i \log\left(9^{2n_x}/\delta\right)}\right] \le 1 - \delta.$$

PROOF. The proof can be carried out in the same way as the proof of (Matni and Tu, 2019, Prop. III.1). □

The following Proposition provides a lower bound on the smallest eigenvalue of a covariance-like matrix and is a variant of (Vershynin, 2010, Theorem 5.39).

Proposition 15 Let $x_t \stackrel{i.i.d}{\sim} \operatorname{subG}_{n_x}(\sigma_x^2)$. Fix a failure probability $\delta \in (0,1)$ and some $c \in (0,\frac{1}{2})$. Let $T_i \geq \frac{8}{22} \log(2 \cdot 9^{n_x}/\delta)$. Then it holds that

$$\mathbb{P}\left[\lambda_{\min}\left(\sum_{t=1}^{T_i} x_t x_t^{\top}\right) \ge \sigma_x T_i (1 - 2c)^2\right] \ge 1 - \delta.$$

PROOF. First we define $\sigma_x y_t = x_t$, such that $y_t \stackrel{\text{i.i.d.}}{\sim} \text{subG}_{n_x}(1)$. Now note that $\sum_{t=1}^{T_i} x_t x_t^{\top} = \sigma_x^2 \sum_{t=1}^{T_i} y_t y_t^{\top}$, i.e., it suffices to analyze the smallest eigenvalue of $Z = \sum_{t=1}^{T_i} y_t y_t^{\top}$. Next, observe that $Z = Y^{\top}Y$, with $Y = \begin{bmatrix} y_1 & y_2 & \cdots & y_{T_i} \end{bmatrix}^{\top}$ and using this definition it holds that

 $\sigma_{\min}^2(Y) = \lambda_{\min}(Z)$. Applying (Vershynin, 2010, Lemma 5.36) with $B = \frac{1}{\sqrt{T_c}} Y$ yields

$$\left\| \frac{1}{T_i} Y^{\top} Y - I \right\| \le \max(\varepsilon, \varepsilon^2) \implies \lambda_{\min}(Z) \ge T(1 - \epsilon)^2.$$
(B.1)

In the following, we deploy an ϵ -net argument to show the bound on the l.h.s. of (B.1). To this end, let $\{v_\ell\}_{\ell=1}^M$ be an $\frac{1}{4}$ -covering of \mathbb{S}^{n_x-1} . By (Vershynin, 2010, Lemma 5.2) we have $M \leq 9^{n_x}$ and consequently

$$\left\| \frac{1}{T_i} Y^{\top} Y - I \right\| \le 2 \max_{\ell \in [1, 9^{n_x}]} |v_{\ell}^{\top} \left(\frac{1}{T_i} Y^{\top} Y - I \right) v_{\ell}|$$

$$= 2 \max_{\ell \in [1, 9^{n_x}]} |\frac{1}{T_i} v_{\ell}^{\top} Y^{\top} Y v_{\ell} - 1|.$$

Clearly, for some $\ell \in [1, 9^{n_x}]$ we have $v_\ell^\top Y^\top Y v_\ell = \sum_{t=1}^{T_i} v_\ell^\top y_t y_t^\top v_\ell = \sum_{t=1}^{T_i} \zeta_k^2$, where $\zeta_k = v_\ell^\top y_t$ follows a sub-Gaussian distribution with variance proxy $\sigma_\zeta^2 = 1$. Hence, ζ_k^2 is sub-exponentially distributed with parameters (4,4), the sum $\sum_{t=1}^{T_i} \zeta_k^2$ is sub-exponentially distributed with parameters $(4T_i,4)$ and has expected value T_i . Applying the two-sided version of (Wainwright, 2019, Proposition 2.9) with $t = cT_i$, $c \in [0,1]$, we obtain

$$\mathbb{P}\left[|v_{\ell}^{\top}Y^{\top}Yv_{\ell} - T_{i}| \ge cT_{i}\right] = \mathbb{P}\left[\left|\sum_{t=1}^{T_{i}} \zeta_{k}^{2} - T_{i}\right| \ge cT_{i}\right]$$

$$\le \frac{\delta}{9^{n_{x}}} := 2e^{-\frac{c^{2}T_{i}}{8}}. \quad (B.2)$$

Observing that

$$|v_{\ell}^{\top}Y^{\top}Yv_{\ell} - T_i| \ge cT_i \Leftrightarrow \left|\frac{1}{T_i}v_{\ell}^{\top}Y^{\top}Yv_{\ell} - 1\right| \ge c,$$

union bounding over all v_{ℓ} , and solving the r.h.s of (B.2) for a burn-in-time condition, we conclude

$$\left\| \frac{1}{T_i} Y^\top Y - I \right\| \le 2c \tag{B.3}$$

with probability at least $1 - \delta$ if $T_i \geq \frac{8}{c^2} \log(2 \cdot 9^{n_x}/\delta)$. Combining (B.3) with (B.1) results in the desired result, where we require $c \leq \frac{1}{2}$ for a non-trivial lower bound. \square

The following general result is a direct consequence of Hoeffding's inequality and a covering argument.

Lemma 16 Let $x_t \overset{i.i.d.}{\sim} \operatorname{subG}_{n_x}(\sigma_x^2)$ and fix a failure probability $\delta \in (0,1)$. Then it holds that

$$\mathbb{P}\left[\max_{v \in \mathbb{S}^{n_x - 1}} |v^{\top} \sum_{t=1}^{T_i} x_t| \le \frac{4}{3} \sigma_x \sqrt{2T_i \log(9^{n_x}/\delta)}\right] \ge 1 - \delta.$$

PROOF. First, we define $\sigma_x y_t = x_t$ such that $y_t \stackrel{\text{i.i.d.}}{\sim} \text{subG}_{n_x}(1)$. Note that

$$\max_{v \in \mathbb{S}^{n_x - 1}} |v^\top \sum_{t=1}^{T_i} x_t| = \sigma_x \max_{v \in \mathbb{S}^{n_x - 1}} |v^\top \sum_{t=1}^{T_i} y_t|,$$

i.e., it suffices to analyze

$$\max_{v \in \mathbb{S}^{n_x - 1}} |v^\top \sum_{t=1}^{T_i} y_t| = \|\sum_{t=1}^{T_i} y_t\|_2.$$
 (B.4)

Since we cannot evaluate the maximum in (B.4) directly, we resort to ϵ -net arguments (see, e.g., Vershynin (2010)), where we approximate the maximum over the sphere by the maximum over an ϵ -covering. To this end, we define \mathcal{N}_{ϵ} to be an ϵ -net of \mathbb{S}^{n_x-1} . Defining v^* as the minimizer of (B.4) it follows that for some $v_{\ell} \in \mathcal{N}_{\epsilon}$ which approximates $v^* = \arg\max_{v \in \mathbb{S}^{n_x-1}} |v^{\top} \sum_{t=1}^{T_i} y_t|$, s.t. $||v_{\ell} - v^*|| \leq \epsilon$, where $\epsilon \in [0,1)$, we have

$$|v_{\ell}^{\top} \sum_{t=1}^{T_i} y_t| \ge |v^{*\top} \sum_{t=1}^{T_i} y_t| - |(v^* - v_{\ell})^{\top} \sum_{t=1}^{T_i} y_t|$$

$$\ge (1 - \epsilon) \|\sum_{t=1}^{T_i} y_t\|_2. \tag{B.5}$$

Choosing $\epsilon = \frac{1}{4}$ it follows from (Vershynin, 2010, Lemma 5.2) that $|\mathcal{N}_{\epsilon}| \leq 9^{n_x}$, and by (B.5) we obtain

$$\|\sum_{t=1}^{T_i} y_t\|_2 = \max_{v \in \mathbb{S}^{n_x - 1}} |v^\top \sum_{t=1}^{T_i} y_t|$$

$$\leq \frac{4}{3} \max_{\ell \in [1, 9^{n_x}]} |v_\ell^\top \sum_{t=1}^{T_i} y_t|.$$
 (B.6)

Note that, by construction, $v_{\ell}^{\top}y_{t} \sim \mathrm{subG}(1)$ for all $\ell \in [1, 9^{n_{x}}]$ since $y_{t} \sim \mathrm{subG}_{n_{x}}(1)$. Thus, by applying Hoeffding's inequality for each v_{ℓ} we obtain

$$\mathbb{P}\left[\left|\sum_{t=1}^{T_i} v_{\ell}^{\top} y_t\right| \ge \sqrt{2T_i \log(9^{n_x}/\delta)}\right] \le \frac{\delta}{9^{n_x}}.$$

Taking the union bounding over all $v_{\ell} \in \mathcal{N}_{\epsilon}$ yields

$$\mathbb{P}\left[\max_{\ell \in [1,9^{n_x}]} | \sum_{t=1}^{T_i} \tilde{v}_{\ell}^{\top} y_t| \le \sqrt{2T_i \log(9^{n_x}/\delta)} \right] \ge 1 - \delta.$$

By (B.6) and (B.4), we deduce

$$\mathbb{P}\left[\max_{v \in \mathbb{S}^{n_x - 1}} |v^{\top} \sum_{t=1}^{T_i} x_t| \le \frac{4}{3} \sigma_x \sqrt{2T_i \log(9^{n_x}/\delta)}\right] \ge 1 - \delta$$

which concludes the proof.

C Proof of Lemma 10

First, we show that if $x \stackrel{\text{i.i.d.}}{\sim} U(a)$ then $\sin(x)$ is a zero-mean random variable, by considering

$$\mathbb{E}[\sin(x)] = \int_{-\infty}^{\infty} \sin(x) f_X(x) dx = \frac{1}{2a} \int_{-a}^{a} \sin(x) dx$$
$$= \frac{1}{2a} \left[-\cos(x) \right]_{-a}^{a} = 0.$$

Further, observe that $\sin(x) \in [-1, 1]$ for all $x \in \mathbb{R}$ and let $v \in \mathbb{S}^1$ and $\lambda \in \mathbb{R}$. Now, let ε be an independent

Rademacher variable. 2 Note that since $v^\top \xi$ is symmetric, $v^\top \xi$ and $\varepsilon v^\top \xi$ share the same distribution. Hence,

$$\mathbb{E}\left[e^{\lambda v^{\top}\xi}\right] = \mathbb{E}\left[\mathbb{E}_{\varepsilon}\left[e^{\varepsilon\lambda v^{\top}\xi}\right]\right]$$

$$\leq \mathbb{E}\left[e^{\frac{\lambda^{2}(v^{\top}\xi)^{2}}{2}}\right] = \mathbb{E}\left[e^{\frac{\lambda^{2}(v_{1}x+v_{2}\sin(x))^{2}}{2}}\right], \quad (C.1)$$

where the inequality follows from (Wainwright, 2019, Example 2.3). Since the variance proxy needs to hold for all $v \in \mathbb{S}^1$, we consider

$$\max_{v \in \mathbb{S}^1} v_1^2 x^2 + v_2^2 \sin^2(x) + 2v_1 v_2 x \sin(x).$$

In the following, we crudely bound this by

$$\max_{v \in \mathbb{S}^1} v_1^2 a^2 + v_2^2 + 2a = \max_{v_1 \in [-1,1]} v_1^2 (a^2 - 1) + 2a + 1.$$

Clearly, this yields

$$\mathbb{E}\left[e^{\lambda v^{\top}\xi}\right] \leq \begin{cases} e^{\frac{\lambda^2}{2}(2a+1)}, & \text{if } a \in (0,1], \\ e^{\frac{\lambda^2}{2}(a^2+2a)}, & \text{if } a \in (1,\infty), \end{cases}$$

which concludes the proof.

D Proof of Proposition 11

We prove Proposition 11 by deriving the quadratic bound in (27) from the individual identification error bounds in (21). To this end, recall the residual r(x, u) in (26) and observe that we can rewrite it as

$$r(x,u) = (1 - \sum_{i=1}^{n_u} [u]_i)(A - \hat{A})x + (B_0 - \hat{B}_0)u_i + \sum_{i=1}^{n_u} [u]_i(B_i - \hat{B}_i)x. \quad (D.1)$$

Then, the identification error bounds (21) yield

$$\begin{split} &\|r(x,u)\|_{2} \\ &\leq |1 - \sum_{i=1}^{n_{u}} [u]_{i}| \|A - \hat{A}\|_{2} \|x\| + \sqrt{\sum_{i=1}^{n_{u}} \|[B_{0}]_{i} - [\hat{B}_{0}]_{i}\|_{2}^{2}} \|u\| \\ &+ \sum_{i=1}^{n_{u}} |[u]_{i}| \|B_{i} - \hat{B}_{i}\|_{2} \|x\| \\ &\leq \left[\max_{u \in \mathbb{U}} |1 - \sum_{i=1}^{n_{u}} [u]_{i} \right] \varepsilon_{A} \|x\| + \sqrt{\sum_{i=1}^{n_{u}} \varepsilon_{[B_{0}]_{i}}^{2}} \|u\| \\ &+ \left[\max_{u \in \mathbb{U}} \sum_{i=1}^{n_{u}} |[u]_{i}| \varepsilon_{B_{i}} \right] \|x\| \end{split}$$

with probability at least $1 - \delta$. Recall

$$c_x = \left[\max_{u \in \mathbb{U}} |1 - \sum_{i=1}^{n_u} [u]_i| \right] \varepsilon_A + \left[\max_{u \in \mathbb{U}} \sum_{i=1}^{n_u} |[u]_i| \varepsilon_{B_i} \right],$$

$$c_u = \sqrt{\sum_{i=1}^{n_u} \varepsilon_{[B_0]_i}^2}$$

and observe with probability at least $1 - \delta$ that

$$||r(x,u)||_{2}^{2} \leq (c_{x}||x||_{2} + c_{u}||u||_{2})^{2} \leq 2c_{x}^{2}||x||_{2}^{2} + 2c_{u}^{2}||u||_{2}^{2}$$

$$= \begin{bmatrix} x \\ u \end{bmatrix}^{\top} \begin{bmatrix} 2c_{x}^{2}I_{n_{x}} & 0 \\ 0 & 2c_{u}^{2}I_{n_{y}} \end{bmatrix} \begin{bmatrix} x \\ u \end{bmatrix}.$$

This ensures the quadratic bound in (27) with probability at least $1 - \delta$ for Q_{Δ} as in (28).

E Proof of Proposition 12

In the following, we prove Proposition 12 by deriving the quadratic bound in (27) from the ellipsoidal identification error bounds in (9). Based on the representation of the remainder in (D.1), we deduce for its norm with probability at least $1-\delta$

$$||r(x,u)||_{2}^{2}$$

$$= (\star)^{\top} \left((1 - \sum_{i=1}^{n_{u}} [u]_{i})(A - \hat{A})x + (B_{0} - \hat{B}_{0})u + \sum_{i=1}^{n_{u}} [u]_{i}(B_{i} - \hat{B}_{i})x \right)$$

$$= (\star)^{\top} \left((1 - \sum_{i=1}^{n_{u}} [u]_{i})(A - \hat{A})x + \sum_{i=1}^{n_{u}} \left[(B_{i} - \hat{B}_{i})^{\top} \\ ([B_{0}]_{i} - [\hat{B}_{0}]_{i})^{\top} \right]^{\top} \left[[u]_{i}x \\ [u]_{i} \right] \right)$$

$$\leq x^{\top} (n_{u} + 1)(1 - \sum_{i=1}^{n_{u}} [u]_{i})^{2}(A - \hat{A})^{\top}(A - \hat{A})x + \sum_{i=1}^{n_{u}} (n_{u} + 1)[\star]^{\top} [\star] \left[(B_{i} - \hat{B}_{i})^{\top} \\ ([B_{0}]_{i} - [\hat{B}_{0}]_{i})^{\top} \right]^{\top} \left[[u]_{i}x \\ [u]_{i} \right]$$

$$\leq (n_{u} + 1) \left((1 - \sum_{i=1}^{n_{u}} [u]_{i})^{2}x^{\top} \mathcal{E}_{A}x + \sum_{i=1}^{n_{u}} [\star]^{\top} \mathcal{E}_{B_{i}} \left[[u]_{i}x \\ [u]_{i} \right] \right),$$

where we exploit the binomial expansion for the penultimate inequality and (24) for the last inequality. Hence,

$$||r(x,u)||_{2}^{2} \leq x^{\top}(n_{u}+1) \max_{u \in \mathbb{U}} |1 - \sum_{i=1}^{n_{u}} [u]_{i}|^{2} \mathcal{E}_{A} x$$
$$+ (n_{u}+1) \left[\star\right]^{\top} \left[\star\right]^{\top} \tilde{\mathcal{E}}_{B} \begin{bmatrix} (u \otimes I_{n_{x}}) & 0\\ 0 & I_{n_{u}} \end{bmatrix} \begin{bmatrix} x\\ u \end{bmatrix}.$$

with probability at least $1 - \delta$. Then, defining \mathcal{E}_B as in (29b) yields the Q_{Δ} in (29).

 $^{^2~}$ A Rademacher variable ε takes the values $\{-1,1\}$ with equal probability.