

BRIDGE MULTISECTIONS OF KNOTTED SURFACES IN S^4

ROMÁN ARANDA AND CAROLYN ENGELHARDT

ABSTRACT. Bridge multisections are combinatorial descriptions of surface links in 4-space using tuples of trivial tangles. They were introduced by Islambouli, Karimi, Lambert-Cole, and Meier to study curves in rational surfaces. In this paper, we prove a uniqueness result for bridge multisections of surfaces in 4-space: we give a complete set of moves relating to any two multiplane diagrams of the same surface. This is done by developing a surgery operation on multiplane diagrams called *band surgery*. Another application of this surgery move is that any n -valent graph with an n -edge coloring is the spine of a bridge multisection for an unknotted surface. We also prove that any multisectioned surface in S^4 can be unknotted by finitely many band surgeries.

1. INTRODUCTION

Embedded surfaces in 4-space can be described using movies, marked vertex diagrams, broken surface diagrams, or via braid charts [CKS04a]. Some of these presentations resemble techniques for studying knots in 3-space. For instance, the 4-dimensional analog of a knot projection is a broken surface diagram, where the self-intersections of an immersed surface in 3-space are decorated with crossing information.

Bridge splittings for links in 3-space, often called plat projections, are classic tools in knot theory [AFH⁺21, Ch 27]. In 2017, Meier and Zupan introduced an analog of plats for surface-links in 4-space [MZ17]. *Triplane diagrams* are triplets of trivial tangles such that the union of any two is a 3-dimensional bridge presentation of an unlink in S^3 . Any surface can be described using a triplane diagram. Since their introduction, triplane diagrams have been used to study known surface-link invariants such as colorings [ST22], Seifert solids [JMMZ22b], triple point numbers [JMMZ22a], and the fundamental group of the complement [JP23]. Examples of new invariants obtained from triplane diagrams are the crossing number [AAD⁺23], group trisections [BKK⁺24], Nielsen equivalence [JMMZ22a], and \mathcal{L} -invariants [BCTT22, APZ23].

In 2022, Islambouli, Karimi, Lambert-Cole, and Meier introduced a generalization of triplane diagrams where the number of tangles is arbitrary [IKLCM22]. A *multiplane diagram* \mathcal{T} is a tuple (T_1, \dots, T_n) of trivial tangles such that consecutive pairs, including the last and first tangles, form bridge presentations of unlinks in 3-space. As with triplanes, multiplane diagrams determine embeddings of surfaces in the 4-sphere. Invariants of triplane diagrams, such as the \mathcal{L} -invariant [ABG⁺23], have been generalized to this setting. In Section 3, we survey the known families of multiplane diagrams in the literature, such as 2-bridge multisections, completely decomposable diagrams, and multiplane diagrams of twist spun knots.

One advantage of multiplane diagrams is that some complexities of the multisectioned surface, like the bridge number, can be reduced at the expense of letting the number of tangles in a diagram be large. For instance, in Section 3.1, we show that every unknotted surface admits a multisection with 2-bridge tangles, while the Euler characteristic of surfaces which can be represented by b -bridge triplane diagrams for a given b is bounded.

The main contribution of this paper is a calculus for multiplane diagrams of embedded surfaces in 4-space. Meier and Zupan introduced a complete set of triplane moves, relating any two triplane diagrams representing isotopic surfaces in 4-space. In Section 5, we expand the triplane moves from [MZ17] to a sufficient set of multiplane moves.

Theorem 1.1. *Let \mathcal{T}_1 and \mathcal{T}_2 be two multiplane diagrams representing isotopic surfaces in 4-space. There is a finite sequence of multiplane moves that turns \mathcal{T}_1 into \mathcal{T}_2 .*

We prove Theorem 1.1 by exploring a more general surgery operation on multiplane diagrams called *band surgery*. This process increases the bridge number by one while changing the surface link via isotopies, 1-handle additions, or crosscap sums (Theorem 4.9). Figure 1 depicts an example of band surgery on a multiplane diagram that adds two unknotted projective planes to a 2-sphere. Figure 2 shows how to use band surgery to turn a 2-component unlink of 2-spheres into the spin of a trefoil knot.

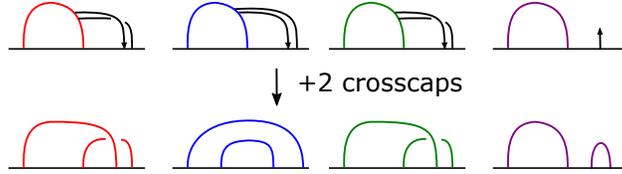


FIGURE 1. Turning a $(1; 1)$ -bridge 4-section of an unknotted 2-sphere into a $(2; 1)$ -bridge 4-section of a Klein bottle.

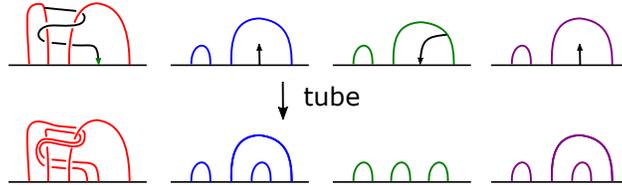


FIGURE 2. Turning a $(2; 2, 2, 2, 2)$ -bridge quadrisection of a 2-component unlink of 2-spheres into a $(3; 2, 2, 2)$ -bridge trisection of a spun trefoil.

In Section 6, we prove any 1-handle addition on a multisectioned surface can be achieved by a sequence of band surgeries. Thus, band surgery is an unknotting move for multiplane diagrams, just as 1-handle addition can unknot any surface in 4-space [HK79].

Theorem 1.2. *Let \mathcal{T} be an arbitrary multiplane diagram. There exists a finite sequence of band surgeries that turn \mathcal{T} into a multiplane diagram of an unknotted surface.*

As a consequence of Theorems 1.1 and 1.2, we obtain that any two multiplane diagrams are related by multiplane moves, band surgeries, and their inverses (see Theorem 6.3). This motivates the problem of using band surgeries on multiplane diagrams to find bounds for the unknotting numbers of 2-knots discussed in [JKRS21].

Another application of band surgery is related to the graph isomorphism class of the spine of a bridge multisection. The spine of a multiplane diagram is the graph obtained by taking the endpoint union of its tangles. This graph is regular and equipped with edge coloring induced by the tangles in the given multiplane. In [MTZ23], Meier, Thompson, and Zupan proved that every 3-valent graphs with 3-edge colorings arise as the spine of a bridge trisection for unknotted surfaces. In Section 7, we prove the analogous result for n -valent graphs.

Theorem 1.3. *Let Γ be an n -valent graph with an n -edge coloring. There is a bridge multisection \mathcal{T} for an unknotted surface in S^4 with 1-skeleton isomorphic to Γ and inducing the edge coloring of Γ .*

One way to interpret Theorem 1.3 is that the isomorphism type of the spine of a multiplane diagram does not detect the knottedness of the underlying surface. On the other hand, by keeping track of the crossing information of each tangle of the spine, one can build distinct multiplane diagrams for the same knotted surface. In Section 3.5, we show that any knotted surface in 4-space has infinitely many distinct multisections with at least four sectors.

Theorem 1.4. *Suppose that $F \subset S^4$ admits a b -bridge n -section for some $b \geq 2$, $n \geq 4$. Then for any $b' \geq b + 2$, F admits infinitely many non-diffeomorphic b' -bridge n -sections.*

A consequence of Theorem 1.4 is that the unknotted 2-sphere admits non-standard bridge multisections with at least four sectors, and so Otal's theorem does not hold for bridge multisections [Ota82]. More precisely, not every multisection of the unknotted 2-sphere is perturbed. The existence of non-standard multisections was first observe in [IKLCM22, Thm 2.5] where the authors found infinitely many non-diffeomorphic 3-bridge 4-sections of the unknotted sphere. It is important to note that the existence of non-standard bridge trisections of the unknotted 2-sphere is still unknown.

CONTENTS

1. Introduction	1
2. Background	3
2.1. Trivial tangles	3
2.2. Bands	4
3. Bridge multisections	5
3.1. 2-bridge multisections	6
3.2. Crossingless multisections	6
3.3. New from old	7
3.4. Completely decomposable diagrams	7
3.5. Multisections of twist spun knots	7
4. Band surgery on multiplane diagrams	8
4.1. Neighborhoods of a point	8
4.2. Band surgery	10
5. Multiplane moves	14
5.1. Multiple-sector perturbations	14
5.2. Split and Merge	15
5.3. Perturbation-merging combination	16
6. Band surgeries are unknotting moves	18
7. Graphs induced by bridge multisections	20
References	22

2. BACKGROUND

We are interested on smooth embeddings of closed surfaces into S^4 . Following [HK79], an embedded surface is said to be *unknotted* if it can be decomposed as the distant sum of connected sums of orientable unknotted surfaces and standard projective planes. Unknotted orientable surfaces are those that bound smoothly embedded 3-dimensional handlebodies. Equivalently, an orientable surface is unknotted if it can be isotoped to be embedded into $S^3 \subset S^4$. There are two types of standard projective planes, \mathcal{P}_+ and \mathcal{P}_- , both differentiated by their Euler number. Figure 3 depicts movies of \mathcal{P}_\pm .

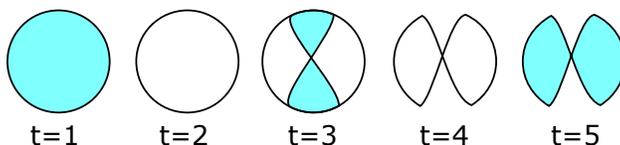


FIGURE 3. Standard projective planes determined by different choices of crossing.

Given an embedded surface $F \subset S^4$, the *crosscap sum* of F is the new surface obtained by adding a \mathcal{P}_\pm summand to F . We say that F' is obtained from F by *1-handle addition* if F' is the result of replacing two small disks in F with a thin tube connecting them [CKS04b]. More precisely, if $D^2 \times I$ is an embedded 1-handle for F , so that $F \cap (D^2 \times I) = D^2 \times \{0, 1\}$, 1-handle addition of F is the new surface $F' = F \setminus (D^2 \times \{0, 1\}) \cup (S^1 \times I)$. We refer to the core of the 1-handle $\rho = \{0\} \times I$ as the *guiding arc* of the 1-handle. The property of being unknotted is preserved by 1-handle addition.

Lemma 2.1. [HK79, Kam14, BS16] *Let $F \subset S^4$ be a **connected unknotted surface**. If F' is obtained from F by 1-handle addition, then F' is also unknotted.*

2.1. Trivial tangles. We will work with boundary parallel $(n - 2)$ -balls properly embedded in B^n . In dimension four, a collection of properly embedded disks $\mathcal{D} \subset B^4$ is called *trivial* if \mathcal{D} is isotopic into the boundary of the 4-ball while fixing $\partial\mathcal{D}$. If $|\mathcal{D}| = c$, then we may refer to \mathcal{D} as a *c-patch trivial disk system*. The following result implies that c -trivial disk systems are unique up to isotopy.

Lemma 2.2 ([Liv82]). *Suppose that \mathcal{D}_1 and \mathcal{D}_2 are two collections of trivial disks embedded in the 4–ball. If $\partial\mathcal{D}_1 = \partial\mathcal{D}_2$, then \mathcal{D}_1 is isotopic (rel boundary) in the 4–ball to \mathcal{D}_2 .*

In dimension three, a *trivial tangle* is a tuple (B, T) , or simply $T \subset B$, where B is a 3–ball containing properly embedded arcs T such that, fixing the endpoints of T , we may isotope T into ∂B . We consider the endpoints of a tangle to be punctures of the 2–sphere $\Sigma = \partial B$. Given a trivial tangle $T \subset B$, one can find $|T|$ embedded disks in B with boundary equal to the union of T with arcs in Σ . Such a collection of disks is called a *set of bridge disks* for T . For a link $L \subset S^3$, a decomposition $(S^3, L) = (B_1, T_1) \cup_{\Sigma} (B_2, T_2)$, where each pair (B_i, T_i) is a trivial tangle, is called a *bridge splitting*. If each tangle T_i has b strands, we sometimes call this decomposition a *b –bridge splitting* of L . The symbol \overline{T} denotes the mirror image of a trivial tangle T .

2.2. Bands. Fix $T \subset B$ a properly embedded 1–manifold in a 3–ball. Classically, a band is an embedding of a rectangle that intersects a link on two opposite sides [Miy86]. In this work, we will use a broader definition of bands (and band surgery) to consider rectangles that interact with the boundary of B (see Figure 4). More precisely, a *band* v is an embedding of a rectangle $v : I \times I \rightarrow B$ with $(T \cup \Sigma) \cap \text{Im}(v) \subset v(I \times \{0, 1\})$ and satisfying **one** of the following conditions:

- (a) $\text{Im}(v) \cap T = v(I \times \{0, 1\})$ (this is the classical notion of band),
- (b) $\text{Im}(v) \cap T = v(I \times \{0\})$ and $\text{Im}(v) \cap \Sigma = v(I \times \{1\})$, or
- (c) $\text{Im}(v) \cap T = \emptyset$ and $\text{Im}(v) \cap \Sigma = v(I \times \{1\})$.

In each case, we can define a new tangle $T[v]$ as in Figure 4. Note that in cases (b) or (c), surgery along v turns a b –stranded trivial tangle T into a tangle with $(b + 1)$ strands. To define band surgery in Section 4.2, we will consider bands as in (b) and (c) where the cores are monotonic arcs (no critical point). Under these assumptions, $T[v]$ will be a trivial tangle.

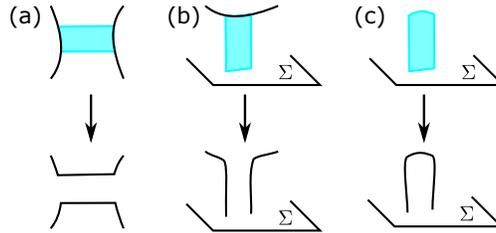


FIGURE 4. Three kinds of bands.

Remark 2.3 (Bands as framed arcs). In Section 4.2, it will be useful to describe a band as in case (b) or (c) using a pair (α, f) where α is an embedded arc with framing f . Suppose T and T' are trivial tangles with the same endpoints. If (α, f) represents a band for a properly embedded 1–manifold L , we denote by $L[\alpha, f]$ the result of L after banded surgery. If (α, f) and (α', f') are framed arcs in B and B' , respectively, with the same endpoint $* \in \text{int}(\Sigma)$, we denote by $f + f'$ the new framing on $\alpha \cup \alpha'$ provided the f and f' agree at $*$. This way, $(\alpha \cup \alpha', f + f')$ will represent a band for the link $T \cup \overline{T'}$ intersecting the bridge sphere in one arc. See Figure 8 for an example of this situation.

Dual bands. We discuss further the classical notion of bands, i.e., as in (a) above. In this case, we restrict our attention to bands that are surface-framed. That is, a band v can be described as an embedded arc α and framing f such that α is parallel to Σ and f is perpendicular everywhere to Σ . Suppose now that $T \subset B$ is a trivial tangle and v is a collection of bands. We say that v is a collection of *dual bands* for the tangle T if one can find a collection D of bridge disks for T satisfying the following conditions:

- (1) v and D have disjoint interiors and their union is a disjoint union of disks, and
- (2) the cores of v are parallel to arcs in Σ and v is surface framed.

Intuitively, after a diffeomorphism of the 3–ball, the bridge disks and bands look like in Figure 5. Dual bands have the property that the surgered b –stranded tangle $T[v]$ is also trivial. An equivalent definition of dual bands using shadow arcs instead of bridge disks can be found in [MZ17, Sec 3]. The following result is contained in the proof of Lemma 3.3 of [MZ17].

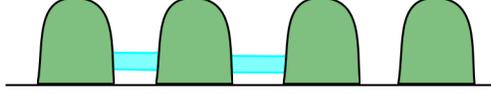


FIGURE 5. An example of dual bands for a crossingless trivial tangle.

Lemma 2.4 (Lem 3.3 of [MZ17]). *Let T_1 and T_2 be two b -bridge trivial tangles with the same endpoints. If $T_1 \cup \overline{T_2}$ is a c -component unlink, then there exist a set v of $(b - c)$ bands such that v is dual to T_1 , and $T_1[v] = T_2$.*

3. BRIDGE MULTISECTIONS

We discuss a 4-dimensional analog of bridge position for links in S^3 . Bridge multisections can be defined for surfaces in arbitrary 4-manifolds (see [IKLCM22] or [ABG⁺23]). We write a simplified version for $F \subset S^4$ as this paper only studies surfaces in 4-space.

Definition 3.1 ([IKLCM22]). Let F be an embedded surface in S^4 . A $(b; c)$ -bridge multisection of F , where $c = (c_i)_{i=1}^n$, is a decomposition

$$(S^4, F) = (X_1, \mathcal{D}_1) \cup \cdots \cup (X_n, \mathcal{D}_n),$$

such that for each $i \in \mathbb{Z}_n$,

- (1) $\mathcal{D}_i = F \cap X_i$ is a c_i -patch trivial disk system in a 4-ball X_i ,
- (2) $(B_i, T_i) = (X_i, \mathcal{D}_i) \cap (X_{i-1}, \mathcal{D}_{i-1})$ is a b -bridge trivial tangle inside a 3-ball, and
- (3) $(\Sigma, \{p_1, \dots, p_{2b}\}) = \bigcap_{i=1}^n (X_i, \mathcal{D}_i)$ is a 2-sphere with $2b$ -punctures.

The decomposition $S^4 = \bigcup_{i=1}^n X_i$ is called the θ -multisection of S^4 . In words, a $(b; c)$ -bridge multisection, also referred to as b -bridge n -section, is a decomposition of the surface F into trivial disk systems intersecting each 3-ball $B_i = X_i \cap X_{i-1}$ in b -bridge trivial tangles T_i . The surface Σ is called the *central surface* or *bridge surface* of F and it is often depicted as a $2b$ -punctured sphere. The numbers c_1, \dots, c_n are called the *patch numbers*, and $b = |\Sigma \cap F|/2$ is called the *bridge number* of the decomposition. When all patch numbers are equal, say to c_1 , we will write c as a number. For instance $(4; 2)$ -bridge multisections are $(4; (2, \dots, 2))$ -bridge multisections. A $(b; c)$ -bridge multisection is *thin* if $c_i = b - 1$ for all $i \in \mathbb{Z}_n$. Theorem 5.6 states that every surface admits a thin multisection.

The union of the tangles $\bigcup_{i=1}^n (B_i, T_i)$ is called the *spine* of the bridge multisection. Abstractly, the spine is a n -valent graph with $2b$ vertices. It follows from Definition 3.1 that the union of consecutive tangles $L_i = T_i \cup \overline{T_{i+1}}$ is a c_i -component unlink in S^3 . By Lemma 2.2, there is a unique way to fill the unlink with a trivial disk tangle in the 4-ball. Thus, after fixing the embeddings of the 3-balls $\{B_i\}_{i=1}^n$ in S^4 , the tuple of tangles (T_1, \dots, T_n) determines a unique embedding of F up to isotopy.

Definition 3.2. A *multiplane diagram*, also called *n -plane diagram*, is an ordered tuple of trivial tangles with the same endpoints $\mathcal{T} = (T_1, \dots, T_n)$ such that, for each $i \in \mathbb{Z}_n$, $T_i \cup \overline{T_{i+1}}$ is an unlink in S^3 .

We often abuse notation and use \mathcal{T} to denote a multiplane diagram and a bridge multisection simultaneously. In this case, the bridge multisectioned surface represented by a multiplane diagram \mathcal{T} is denoted by $F_{\mathcal{T}}$.

Two bridge multisections $(S^4, F) = \bigcup_{i=1}^n (X_i, \mathcal{D}_i)$ and $(S^4, F') = \bigcup_{i=1}^n (X'_i, \mathcal{D}'_i)$ are said to be *diffeomorphic* if there is a diffeomorphism $\varphi : (S^4, F) \rightarrow (S^4, F')$ satisfying $\varphi(X_i, \mathcal{D}_i) = (X_{\sigma(i)}, \mathcal{D}_{\sigma(i)})$ for all $i \in \mathbb{Z}_n$, for some permutation σ . If φ is isotopic to the identity on S^4 , we say that the bridge multisections are *isotopic*. One way to obstruct multiplane diagrams from giving diffeomorphic bridge multisections is by looking at the links obtained by gluing two non-adjacent tangles. This approach was exploited in [IKLCM22, Thm 2.5] to build non-standard 4-sections of the unknotted sphere. Given a multiplane diagram \mathcal{T} , a *cross-section* of \mathcal{T} is a link in S^3 isotopic to $T_i \cup \overline{T_j}$ for some $i, j \in \mathbb{Z}_n$.

Lemma 3.3. *Let \mathcal{T} and \mathcal{T}' be two multiplane diagrams. Assume that the induced bridge multisections of $F_{\mathcal{T}}$ and $F_{\mathcal{T}'}$ are diffeomorphic. Then, after possibly permuting the tangles in \mathcal{T}' , the ij -cross-sections of \mathcal{T} and \mathcal{T}' differ by a diffeomorphism of S^3 .*

We end this section by surveying known constructions of bridge multisections.

3.1. 2-bridge multisections. Only the unknotted 2-sphere admits a one-bridge multisection. In this section, we aim to determine all two-bridge multisectioned surfaces in 4-space (Thm 3.6). This argument follows the same outline as the work in [IKLCM22, Sec 5.3]. We include a brief commentary for completeness.

Trivial tangles with two bridges are often called rational tangles as they are in correspondence with the extended rational numbers $\mathbb{Q} \cup \{\frac{1}{0}\}$ [KL04]. The following result is a consequence of Conway's classification of 2-bridge links.

Lemma 3.4 ([Con70]). *Let T_1 and T_2 be two rational tangles with associated fractions $\frac{p_1}{q_1}$ and $\frac{p_2}{q_2}$, respectively.*

- (1) $T_1 \cup \overline{T_2}$ is a 2-component unlink if and only if $\frac{p_1}{q_1} = \frac{p_2}{q_2}$.
- (2) $T_1 \cup \overline{T_2}$ is an unknot if and only if $i\left(\frac{p_1}{q_1}, \frac{p_2}{q_2}\right) = |p_1q_2 - p_2q_1| = 1$.

By Lemma 3.4, a 2-bridge multiplane diagram \mathcal{T} can be represented by a finite sequence of extended rational numbers $(\alpha_1, \dots, \alpha_n)$ where $i(\alpha_i, \alpha_{i+1}) = 1$ or $\alpha_i = \alpha_{i+1}$ for each $i = 1, \dots, n$. Sequences of this form are loops (with possibly constant edges) in the Farey graph (see [Hat22] for more details).

Lemma 3.5 (Prop 5.10 of [IKLCM22]). *Every loop in the Farey graph with $n \geq 3$ is conjugate to a loop $\alpha = (\alpha_1, \dots, \alpha_n)$ such that $(\alpha_1, \alpha_2, \alpha_3)$ has one of the following forms: $(\frac{0}{1}, \frac{1}{0}, \frac{1}{1})$, $(\frac{0}{1}, \frac{1}{0}, \frac{-1}{1})$, or $(\frac{0}{1}, \frac{1}{0}, \frac{0}{1})$.*

The triplets of fractions in Lemma 3.5 correspond to the three triplane diagrams with bridge number two representing connected surfaces (see [MZ17, Sec 4.3]).

Theorem 3.6. *Suppose that \mathcal{T} is a 2-bridge multiplane diagram. Then $F_{\mathcal{T}}$ is either a 2-component unlink of 2-spheres or a connected unknotted surface.*

Proof. We will proceed by induction in the number of sectors of \mathcal{T} . By [MZ17, Sec 4.3], the result holds for n -sections with $n \leq 3$. Assume that the result holds some $n \geq 3$ and let \mathcal{T} be a 2-bridge $(n+1)$ -section. If $F_{\mathcal{T}}$ is disconnected, then all the tangles of \mathcal{T} must be the same and F is a 2-component unlink of 2-spheres. We assume that $F_{\mathcal{T}}$ is connected and the tuple \mathcal{T} is not constant. If \mathcal{T} has a pair of consecutive tangles with $T_i = T_{i+1}$, then the disk \mathcal{D}_i between them is isotopic to a product disk. Thus, erasing T_i from \mathcal{T} would not affect the underlying surface. By the inductive hypothesis, the shorter tuple represents an unknotted surface and so $F_{\mathcal{T}}$ is unknotted.

Assume that no consecutive tangles of \mathcal{T} are equal. By Lemma 3.5, after a cyclic permutation of \mathcal{T} , we can choose a tuple of extended rational numbers representing \mathcal{T} such that the first two numbers are $\alpha_1 = 0/1$ and $\alpha_2 = 1/0$ and α_3 is ± 1 or $0/1$. In each of these cases, $T_3 \cup \overline{T_1}$ is an unlink and the tuple $\mathcal{T}_0 = (T_1, T_2, T_3)$ is a triplane diagram. By the same reason, removing T_2 from \mathcal{T} still yields an n -plane diagram $\mathcal{T}' = (T_1, T_3, T_4, \dots, T_{n+1})$. By the inductive hypothesis, $\overline{\mathcal{T}_0}$ and \mathcal{T}' represent unknotted surfaces in 4-space. If α_3 is ± 1 , $T_3 \cup \overline{T_1}$ is an unknot and the 3-sphere $B_3 \cup \overline{B_1}$ is a connect summing sphere for $F_{\mathcal{T}}$ with connect summands the surfaces $F_{\mathcal{T}_0}$ and $F_{\mathcal{T}'}$. Hence, $F_{\mathcal{T}} = F_{\mathcal{T}_0} \# F_{\mathcal{T}'}$ is also unknotted. If α_3 is $0/1$, the link $T_3 \cup \overline{T_1}$ is a 2-component unlink and the triplane diagram $\mathcal{T}_0 = (T_1, T_2, T_3)$ represents an unknotted 2-sphere. This way, the action of inserting T_2 into \mathcal{T}' corresponds to replacing two disks of $F_{\mathcal{T}'}$ with one annulus. In words, $F_{\mathcal{T}}$ is obtained by adding a 1-handle to $F_{\mathcal{T}'}$. As consecutive tangles of \mathcal{T} are distinct, \mathcal{T}' is not a constant sequence of tangles, and so $F_{\mathcal{T}'}$ is a connected unknotted surface. On the other hand, Lemma 2.1 states that adding a 1-handle to a connected unknotted surface yields an unknotted surface. Hence $F_{\mathcal{T}}$ is also unknotted. \square

3.2. Crossingless multisections. Besides using the bridge number, one can filter multiplane diagrams by crossing number. Meier and Zupan showed that triplane diagrams with no crossings are those of unknotted surfaces [MZ17, Prop 4.4]. The authors of [AAD⁺23] continued this program by estimating the crossing numbers of the surfaces from Yoshikawa's table [Yos94]. They also showed that the crossing number of the unknotted non-orientable surface $\mathcal{P}^{m,n}$ is equal to $\max\{1, |m - n|\}$. For arbitrary multiplane diagrams, only the zero-crossing case has been dealt with.

Proposition 3.7 (Prop 4.4 of [MZ17]). *An orientable knotted surface is unknotted if and only if it admits a multiplane diagram with no crossings.*

Below, we ask for a strengthening of this proposition. If the answer to Question 3.8 is positive, one may expect a proof using the technology in Section 4.

Question 3.8. *Let \mathcal{T} be a multiplane diagram such that each tangle of \mathcal{T} has at most one crossing. Is the surface represented by \mathcal{T} an unlink of unknotted surfaces?*

3.3. New from old. Given two surfaces F_1 and F_2 , their distant sum $F_1 \sqcup F_2$ is defined by taking the connected sum of their ambient spaces using small 4–ball neighborhoods of points disjoint from F_1 and F_2 . If one instead chooses neighborhoods of points in F_1 and F_2 , the resulting surface in 4–space is $F_1 \# F_2$ the connected sum of F_1 and F_2 . If the surfaces are equipped with bridge n –sections \mathcal{T}_1 and \mathcal{T}_2 , then one can choose the connecting sum points between the ambient 4–spaces to lie in the central surfaces of \mathcal{T}_1 and \mathcal{T}_2 . This will yield $(b_1 + b_2)$ –bridge n –sections for $F_1 \sqcup F_2$ and $(b_1 + b_2 - 1)$ –bridge n –sections for $F_1 \# F_2$. At the level of multiplane diagrams, this translates as taking the distant sum or the pointed-connected sum of the respective tangles. See [MZ17, Sec 2.2] and [ABG⁺23, Sec 2.3] for more details.

3.4. Completely decomposable diagrams. Triplane diagrams with at most three bridges have been classified [MZ17, Thm 1.8]. A completely decomposable triplane diagram is one built out of low-bridge diagrams. More precisely, a triplane diagram is *completely decomposable* if it can be written as the distant sum of connected sums of triplane diagrams with at most three bridges. These triplane diagrams will play a role when defining the merging move in Section 5.2. The following propositions are sufficient conditions for a triplane diagram to be completely decomposable. In [APZ23, Thm 3.5], it was proven that triplane diagrams with $\mathcal{L}^*(\mathcal{T}) \leq 2$ are also completely decomposable.

Proposition 3.9 (Prop 4.1 of [MZ17]). *Let \mathcal{T} be a $(b; c_1, c_2, c_3)$ –bridge trisection with $c_i = b$ for some $i = 1, 2, 3$. Then, \mathcal{T} is completely decomposable, and the underlying surface-link is the unlink of $\min_i\{c_i\}$ 2–spheres.*

Proposition 3.10 (Thm 5.2 of [JMMZ22b]). *Let \mathcal{T} be a $(b; c_1, c_2, c_3)$ –bridge trisection with $c_i = b - 1$ for some $i = 1, 2, 3$. Then, \mathcal{T} is completely decomposable, and the underlying surface-link is either the unlink of $\min_i\{c_i\}$ 2–spheres or the unlink of $\min_i\{c_i\}$ 2–spheres and one projective plane, depending on whether $|c_{i-1} - c_{i+1}| = 1$ or $c_{i-1} = c_{i+1}$.*

Less is known for completely decomposable bridge multisections with at least four sectors. Given $n \geq 4$, a b –bridge n –section is *completely decomposable* if it can be written as the distant sum of the connected sum of multisections with bridge number at most two. In [ABG⁺23, Thm 6.2], the authors used the \mathcal{L}^* –invariant to give a criterion for completely decomposable multisections.

3.5. Multisections of twist spun knots. Let β be a $(2b - 1)$ –strand braid and m a fixed integer. We define the link $K(\beta)$ in b –bridge position, and the $(2b - 1)$ –strand tangles $T_a(\beta)$, $T_b(\beta, m)$, and $T_c(\beta)$ as in Figure 6. In [ABG⁺23, Sec 4.3], the authors explained how $(T_a(\beta), T_b(\beta, m), T_c(\beta), T_b(\beta, 0))$ is a multiplane diagram for a $(2b - 1, b)$ –bridge 4–section of the m –twist spun of $K(\beta)$. In fact, $(T_a(\beta), T_b(\beta, m), T_c(\beta))$ is a bisection for the ribbon disk obtained by m –twisting the half spin of $K(\beta)$. The following is a consequence of the observation that the tuple $(T_c(\beta), T_b(\beta, m), T_a(\beta))$ represents the same ribbon disk in the opposite orientation.

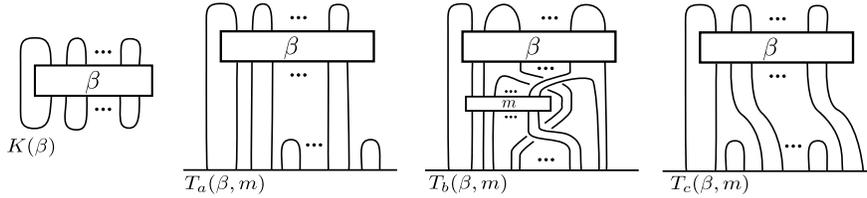


FIGURE 6. Tangles determining multiplane diagrams for twist spun knots.

Proposition 3.11. *Let $\beta \in B_{2b-1}$, $K = K(\beta)$ as above and let $(m_1, \dots, m_{2l}) \in \mathbb{Z}^{2l}$ be a vector with alternating sum $m = \sum (-1)^i m_i$. Then the tuple*

$$(T_a(\beta), T_b(\beta, m_1), T_c(\beta), T_b(\beta, m_2), \dots, T_a(\beta), T_b(\beta, m_{2l-1}), T_c(\beta), T_b(\beta, m_{2l}))$$

is a $(2b - 1; b)$ –multiplane diagram for the m –twist spin of K . We denote such tuple as $\mathcal{T}(\beta; (m_1, \dots, m_{2l}))$.

Using Proposition 3.11, we can build many multiplane diagrams of the same surface by choosing distinct alternating sums of a fixed integer. For instance, the set

$$\{\mathcal{T}(\beta; (0, m, 0, k - m)) : m \geq 0\}$$

contains infinitely many non-diffeomorphic 8-sections of the same k -twist spun knot. One can see this by comparing the cross-sections of such multiplane diagrams. The following result exploits this idea to build distinct multiplane diagrams of the same surface. Notice that Theorem 3.12 is stated for multisections with at least four sectors. The trisection version ($n = 3$) of this result is still open.

Theorem 3.12. *Suppose that $F \subset S^4$ admits a b -bridge n -section for some $b \geq 2$, $n \geq 4$. Then for any $b' \geq b + 2$, F admits infinitely many non-diffeomorphic b' -bridge n -sections.*

Proof. We will find bridge multisections $\{\mathcal{T}_{m,n}^p : p \geq 3, m \geq 1, n \geq 4\}$ satisfying the following properties: (1) each $\mathcal{T}_{m,n}^p$ is a p -bridge n -section for an unknotted 2-sphere and, (2) the cross-sections of $\mathcal{T}_{m,n}^p$ are the split union of unlinks and at most one $(3, 3m)$ -torus link. This way, if \mathcal{T} is a b -bridge n -section for F for some $n \geq 4$, then $\mathcal{F}_n^p = \{\mathcal{T} \# \mathcal{T}_{m,n}^p : m \geq 1\}$ will be a collection of $(b + p - 1)$ -bridge n -sections representing F .

We explain how to build $\mathcal{T}_{m,n}^3$. Let $\sigma_1, \sigma_2 \in B_3$ be the standard 3-braid generators and let \vec{V}_m be the vector $(m, 0, 0, \dots, 0) \in \mathbb{Z}^{2l}$. As $K(\sigma_1)$ is a 2-bridge unknot, Proposition 3.11 states that $\mathcal{T}_{m,4l}^3 = \mathcal{T}(\sigma_1, \vec{V}_m)$ is a 3-bridge $4l$ -section of the unknotted 2-sphere. By construction, all the cross-sections of $\mathcal{T}_{m,4l}^3$ are of the form $T_a(\sigma_1) \cup \overline{T_b(\sigma_1, m)}$, $T_a(\sigma_1) \cup \overline{T_b(\sigma_1, 0)}$, $T_a(\sigma_1) \cup \overline{T_c(\sigma_1)}$, $T_c(\sigma_1) \cup \overline{T_b(\sigma_1, m)}$, $T_c(\sigma_1) \cup \overline{T_b(\sigma_1, 0)}$, and $T_b(\sigma_1, m) \cup \overline{T_b(\sigma_1, 0)}$. Observe that the first five links are unlinks, and the last is the $(3, 3m)$ -torus link. To build $\mathcal{T}_{m,n}^3$ for n not a multiple of four, we can add trivial sectors by duplicating the desired amount of tangles in our multiplane diagram $\mathcal{T}_{m,4l}^3$.

To build $\mathcal{T}_{m,n}^p$ for arbitrary $p \geq 3$, one may use a move of multiplane diagrams that increases the bridge index by one without changing the underlying surface. In Section 5.1, we introduce such a move called a multiple-sector perturbation. A particular case of this is the 0-sector perturbation which does not change the link types appearing as a subset of the cross-sections of a given multiplane diagram (see Remark 5.3). In particular, we can define $\mathcal{T}_{m,n}^p$ inductively to be a 0-sector perturbation of $\mathcal{T}_{m,n}^{p-1}$ for each $p \geq 4$. Hence, the set $\{\mathcal{T}_{m,n}^p : p \geq 3, m \geq 1, n \geq 4\}$ will still satisfy conditions (1) and (2).

We now explain why the collection \mathcal{F}_n^p contains infinitely many pairwise non-diffeomorphic n -sections. Notice first that $(3, 3m)$ -torus links yield non-isotopic links for distinct choices of integers $m \geq 1$ and that the cross-sections of $\mathcal{T} \# \mathcal{T}_{m,n}^p$ are connected sums of cross-sections of \mathcal{T} and $\mathcal{T}_{m,n}^p$. These observations, together with the uniqueness of prime decompositions for links [Has58], imply the existence of an infinite set $\mathcal{G}_n^p \subset \mathcal{F}_n^p$ with the following property: for each pair of distinct $x, y \in \mathcal{G}_n^p$, at least one cross-section of x is not isotopic to any cross-section of y . Hence, by Lemma 3.3, \mathcal{G}_n^p is an infinite set of pairwise non-diffeomorphic n -sections for F . \square

4. BAND SURGERY ON MULTIPLANE DIAGRAMS

In [MTZ23], the authors described local modifications for triplane diagrams that affect the embedded surface by taking the connected sum with an unknotted RP^2 and by performing 1-handle addition. In this section, we explore these operations in the context of bridge multisections. We have three applications of these moves: Theorem 7.2 shows that any n -regular Tait graph can appear as the spine of a bridge multisection for an unknotted surface, Theorem 5.8 is a uniqueness result for multiplane diagrams yielding the same surface, and Theorem 6.3 is a uniqueness result for all multiplane diagrams.

4.1. Neighborhoods of a point. One can build new multiplane diagrams from old ones by performing local modifications around points of the central surface Σ . For instance, a multiplane diagram for the connected sum of two multisected surfaces can be obtained by taking the connected sum of each pair of tangles along the same puncture (see Section 3.3). Similarly, the elementary perturbation of a triplane diagram involves replacing a certain neighborhood of an interior point of the central surface $* \in \text{int}(\Sigma)$ by a suitable properly embedded surface in the 4-ball. Below we describe other ways in which a 4-ball neighborhood of $* \in \text{int}(\Sigma)$ can interact with a given multisected surface.

The goal is to describe 1-handle additions and crosscap sums using framed arcs in each tangle of a multiplane diagram. As described in Definition 4.1, we study two kinds of arcs: those that intersect a tangle (*type 1*) and those that don't (*type 0*). Lemma 4.2 explains how the arc data determines a disk neighborhood of $* \in \text{int}(\Sigma)$. This is important as we want to understand what part of the multisected surface we are modifying.

Definition 4.1. Let $(S^4, F) = \bigcup_{i=1}^n (X_i, \mathcal{D}_i)$ be a bridge multisection with multiplane diagram \mathcal{T} and let $*$ $\in \text{int}(\Sigma)$ be an interior point of the central surface. A collection of arcs $\rho = \{\rho_i\}_{i=1}^n$ is called *admissible* if it satisfies the following properties:

- (1) each ρ_i is an increasing arc in B_i with one endpoint equal to $*$ and interior disjoint from T_i ,
- (2) $\partial\rho_i \cap T_i$ is at most one point; if $\rho_i \cap T_i = \emptyset$ we say that ρ_i is *type 0* and *type 1* otherwise,
- (3) if both ρ_i and ρ_{i+1} are type 1 and $\rho_i \cup \rho_{i+1}$ connects the same component of L_i , then there exists an embedded 2-sphere $S \subset B_i \cup_{\Sigma} \overline{B}_{i+1}$ satisfying
 - (a) $\rho_i \cup \rho_{i+1}$ is a subset of S ,
 - (b) $S \cap L_i$ is an arc α of L_i connecting the endpoints of $\rho_i \cup \rho_{i+1}$, and
 - (c) $S \cap \Sigma$ is a loop containing $*$ and some punctures of Σ .
- (4) if both ρ_i and ρ_{i+1} are type 1 and $\rho_i \cup \rho_{i+1}$ connects distinct components l and l' of L_i , then there are pairwise disjoint embedded 2-spheres S and S' in $B_i \cup \overline{B}_{i+1}$ satisfying that
 - (a) $L \cap S = l$, $L \cap S' = l'$,
 - (b) $S \cup S'$ intersects $\rho_i \cup \rho_{i+1}$ in the endpoints of the arc, and
 - (c) $S \cap \Sigma$ and $S' \cap \Sigma$ are loops in Σ not containing $*$.

Conditions (3) and (4) above may appear a bit cumbersome. In practice, one can interpret them as follows: after some isotopies of $L_i \cup \rho_i \cup \rho_{i+1}$ fixing the bridge surface Σ , $L_i \cup \rho_i \cup \rho_{i+1}$ has a diagram for which $\alpha \cup \rho_i \cup \rho_{i+1}$ (resp. $l \cup l' \cup \rho_i \cup \rho_{i+1}$) is crossingless like in the left (resp. right) side of Figure 7. Figures 1 and 10 have arcs satisfying Conditions (3) and (4), respectively. Another feature of these conditions is that one can find embedded disks $D_i \subset \partial X_i$ bounded by L_i and interior disjoint from $\rho_i \cup \rho_{i+1}$. If the arcs satisfy condition (3), the disks D_i can be chosen so that $\rho_i \cup \rho_{i+1}$ is isotopic to an arc in D_i .

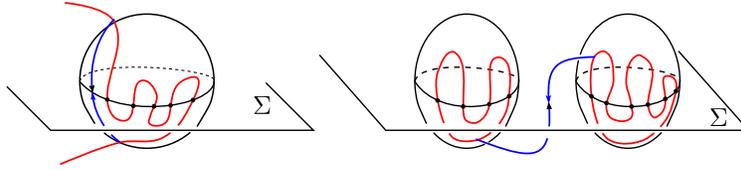


FIGURE 7. Model for arcs ρ_i and ρ_{i+1} satisfying conditions (3) and (4).

Lemma 4.2. Let ρ be a collection of admissible arcs for \mathcal{T} . For every $i = 1, \dots, n$, there is an embedded disk $\Delta_i \subset X_i$ with interior in $\text{int}(X_i)$ satisfying the following conditions:

- (1) $\partial\Delta_i$ is the point union of $\partial\Delta_i \cap \partial X_i = \rho_i \cup \rho_{i+1}$ and an arc δ_i properly embedded in X_i .
 - (a) If both ρ_i and ρ_{i+1} are type 1 and $\rho_i \cup \rho_{i+1}$ connects the same component of L_i , then $\Delta_i \cap \mathcal{D}_i = \delta_i$.
 - (b) In the other cases¹, δ_i is an arc with interior disjoint from \mathcal{D}_i .
- (2) $\mathcal{D}_i \cup \Delta_i$ can be simultaneously be pushed into ∂X_i by an isotopy that fixes $L_i \cup \rho_i \cup \rho_{i+1}$.

Moreover, each Δ_i is unique up to isotopy in X_i fixing $L_i \cup \rho_i \cup \rho_{i+1}$.

Proof. Uniqueness of \mathcal{D}_i is the statement of Lemma 2.2. Conditions (1) and (2) for Δ_i above imply that the disk Δ_i , depicted as a properly embedded disk in the complement of \mathcal{D}_i , is a trivial disk system. As $\overline{B^4 - N(\mathcal{D}_i)}$ is diffeomorphic to a connected sum of copies of $S^1 \times B^3$, Lemma 8 of [MZ18] implies that Δ_i is the unique disk system up to isotopy fixing $\delta \cup \rho_1 \cup \rho_2$. Thus, any other disk Δ'_i for \mathcal{D}_i must be isotopic to Δ_i (rel boundary) in the complement of \mathcal{D}_i .

To prove existence, we have cases to discuss, depending on the types of ρ_i and ρ_{i+1} and if $\rho_i \cup \rho_{i+1}$ connects the same component of L_i or not. If one of the arcs is type 0, say ρ_i , we can shrink it so it lies near the point $*$ and then enlarge it so that it is equal to ρ_{i+1} . This movie traces the desired disk Δ_i .

Suppose that ρ_i and ρ_{i+1} are both type 1 and $\rho_i \cup \rho_{i+1}$ connects distinct components of L_i . Condition (4) implies the existence of a collection of embedded disks $D_i \subset \partial X_i$ bounded by L_i and interior disjoint from $\rho_i \cup \rho_{i+1}$ (see Figure 7). Let Δ_i be the disk traced by slightly pushing $\rho_i \cup \rho_{i+1}$ into the interior of X_i while fixing its endpoints. As $\text{int}(D_i) \cap (\rho_i \cup \rho_{i+1}) = \emptyset$ and \mathcal{D}_i is isotopic to D_i (Lemma 2.2), then Δ_i satisfies (1) and (2) as desired. Suppose now that ρ_i, ρ_{i+1} are both type 1 and $\rho_i \cup \rho_{i+1}$ connects the same

¹Some of ρ_i, ρ_{i+1} is type 0 or both are type 1 with $\rho_i \cup \rho_{i+1}$ connecting distinct components of L_i

component of L_i . Condition 3 implies the existence of a collection of embedded disks $D_i \subset \partial X_i$ bounded by L_i and containing the arc $\rho_i \cup \rho_{i+1}$. Then Δ_i as in the previous case will suffice. \square

Lemma 4.3. *Let ρ be a collection of admissible arcs for \mathcal{T} . Suppose that ρ_i and ρ_{i+1} are both type 1.*

- (1) *If $\rho_i \cup \rho_{i+1}$ connects the same component of L_i , then there exist exactly two framings, called the ± 1 -framings f , such that $L_i[\rho_i \cup \rho_{i+1}, f]$ is a c_i -component unlink. Moreover, there exist exactly one framing, called the zero-framing f , such that $L_i[\rho_i \cup \rho_{i+1}, f]$ is a $(c_i + 1)$ -component unlink.*
- (2) *If $\rho_i \cup \rho_{i+1}$ connects distinct components of L_i , then for any framing f , $L_i[\rho_i \cup \rho_{i+1}, f]$ is a $(c_i - 1)$ -component unlink.*

Proof. Conditions (3) and (4) of Definition 4.1 ensure in each case the existence of disks $D_i \subset \partial X_i$ with boundary L_i and interior disjoint from $\rho_i \cup \rho_{i+1}$. If $\rho_i \cup \rho_{i+1}$ connects the same component of L_i , such disks imply that $L_i[\rho_i \cup \rho_{i+1}, f]$ is an unlink of $(c_i - 2)$ unknots together with a $(2, n)$ -torus link, where n depends on the framing of $\rho_i \cup \rho_{i+1}$. In this case, there are exactly two framings ($n = \pm 1$) for which the torus knot is an unknot and one framing ($n = 0$) for which we have a 2-component unlink. On the other hand, if $\rho_i \cup \rho_{i+1}$ connects distinct components of L_i , the band given by any framing f becomes a connected sum band. Hence, $L_i[\rho_i \cup \rho_{i+1}, f]$ is a $(c_i - 1)$ -component unlink. \square

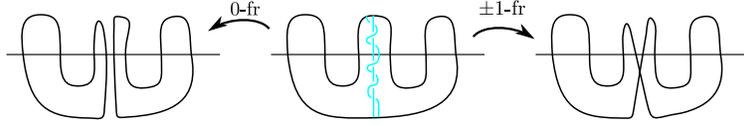


FIGURE 8. Two kinds of framings satisfy that $L_i[\rho_i \cup \rho_{i+1}, f]$ is an unlink.

Definition 4.4. Let $(\rho, f) = \{(\rho_i, f_i)\}_{i=1}^n$ be a tuple of framed arcs in a multiplane diagram \mathcal{T} . We say that (ρ, f) is *admissible* if ρ is a collection of admissible arcs for \mathcal{T} , the framings $\{f_i\}_{i=1}^n$ agree at $* \in \text{int}(\Sigma)$, and the framing $f_i + f_{i+1}$ is zero or ± 1 whenever $\rho_i \cup \rho_{i+1}$ connects the same component of L_i .

Note that framing on type 0 arcs does not change the isotopy class of the surgered tangle. Thus in our figures, we will only emphasize the framing on type one arcs—e.g. Figure 1.

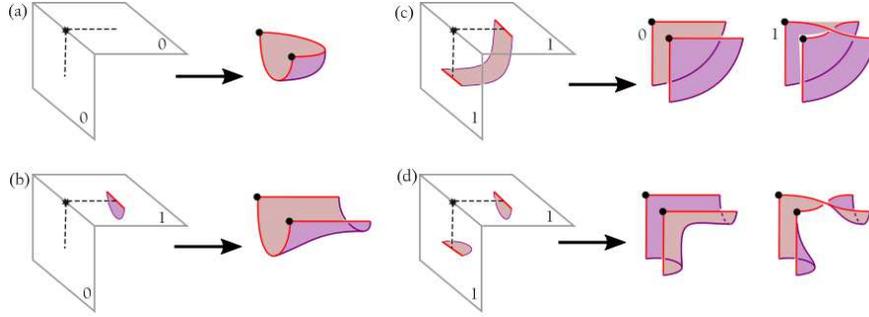
4.2. Band surgery. A multiplane diagram $\mathcal{T} = (T_1, \dots, T_n)$ can be surgered along an admissible tuple of framed arcs (ρ, f) to yield a new tuple of trivial tangles denoted by $\mathcal{T}[\rho, f] = (T_1[\rho_1, f_1], \dots, T_n[\rho_n, f_n])$. We say that $\mathcal{T}[\rho, f]$ is the result of performing *band surgery* to \mathcal{T} along (ρ, f) . We call this operation band surgery as bands (thus surgered tangles) are obtained from framed arcs as in Remark 2.3.

Lemma 4.5. *If (ρ, f) is an admissible tuple of framed arcs for a b -bridge multiplane diagram \mathcal{T} , then $\mathcal{T}[\rho, f]$ is the spine of a $(b + 1)$ -bridge multisected surface.*

Proof. We need to check that the surgered link $L_i[\rho_i \cup \rho_{i+1}, f_i + f_{i+1}]$ is an unlink in $(b + 1)$ -bridge position for each pair of consecutive arcs ρ_i and ρ_{i+1} . Lemma 4.3 ensures this whenever ρ_i and ρ_{i+1} are type 1. If both arcs are type zero, then $L_i[\rho_i \cup \rho_{i+1}, f_i + f_{i+1}]$ is obtained from L_i by adding a small 1-bridge unknot. If ρ_i and ρ_{i+1} are of different types, then $L_i[\rho_i \cup \rho_{i+1}, f_i + f_{i+1}]$ is obtained by perturbing L_i . \square

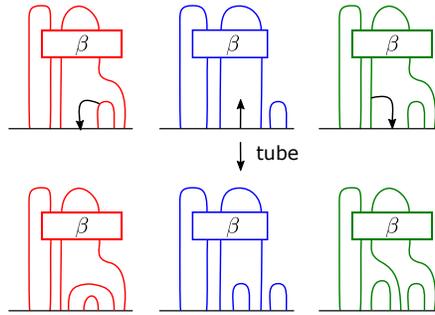
Consider an admissible tuple (ρ, f) and disks $\{\Delta_i\}_{i=1}^n$ as in Lemma 4.2. By construction, the surface represented by $\mathcal{T}[\rho, f]$ differs from F in a neighborhood of the disks $\Delta_1 \cup \dots \cup \Delta_n$. The new disk system \mathcal{D}'_i is obtained from \mathcal{D}_i by replacing a neighborhood of $\Delta_i \cap \mathcal{D}_i$ with certain push-offs of Δ_i . Figure 9 contains drawings of these modifications for the different types of ρ_i and ρ_{i+1} which we now describe. If both arcs ρ_i and ρ_{i+1} are type 0, then Δ_i is disjoint from \mathcal{D}_i . In this case, \mathcal{D}'_i gains a small disk near Δ_i as in Part (a) of Figure 9. If the types of ρ_i and ρ_{i+1} are distinct as in Part (b), the disk \mathcal{D}'_i is an elongated copy of \mathcal{D}_i . When both ρ_i and ρ_{i+1} are type 1 and $\rho_i \cup \rho_{i+1}$ connects the same component of L_i , \mathcal{D}_i intersects a neighborhood of Δ_i in a rectangle as in Part (c). Here, if the framing $f_i + f_{i+1}$ is zero, then we replace this rectangle with two disjoint copies of Δ_i . If the framing is ± 1 instead, we add a half-twisted band connecting the two copies of Δ_i as in the right side of Part (c). As we see in Part (d), if $\rho_i \cup \rho_{i+1}$ connects distinct components of L_i , \mathcal{D}_i gains a band with twisting given by the framing of the arcs.

Before we state the main technical result of this section (Thm 4.9), we will describe examples of tuples (ρ, f) for which we understand how $F_{\mathcal{T}}$ and $F_{\mathcal{T}[\rho, f]}$ are related.

FIGURE 9. How the disks \mathcal{D}_i change after surgery along an admissible tuple (ρ, f) .

Example 4.6 (Tubings). Fix $1 \leq m \leq n - 2$ and consider an admissible tuple (ρ, f) having the following properties: (1) the arcs ρ_i are type 1 for $i = 1, \dots, m + 1$ and type 0 otherwise, and (2) for $i = 1, \dots, m$, the framing $f_i + f_{i+1}$ is zero whenever $\rho_i \cup \rho_{i+1}$ connects the same component of L_i . If r is the number of arcs $\rho_i \cup \rho_{i+1}$ connecting distinct components of L_i , then the surface $F_{\mathcal{T}[\rho, f]}$ is obtained from $F_{\mathcal{T}}$ by adding r 1–handles.

This fact follows from Remark 4.10. When $(n, m, r) = (n, m, 0)$, $\mathcal{T}[\rho, f]$ and \mathcal{T} represent isotopic surfaces. We will discuss more on this case in Section 5.1. When $(n, m, r) = (3, 1, 1)$ this corresponds to the tubing operation introduced in [MTZ23]. Figure 10 shows the fact that the spin of a 2–bridge knot is obtained by adding one 1–handle to a 2–component unlink of 2–spheres.

FIGURE 10. Turning a $(3; 2, 2, 3)$ –bridge trisection of a 2–component unlink of 2–spheres into a $(4; 2)$ –bridge trisection of a spun knot. The top surface is unknotted by Proposition 3.9.

Example 4.7 (More Tubings). Consider an admissible tuple (ρ, f) satisfying the following condition: (1) if ρ_i and ρ_j type 1 arcs for some $i \neq j$, then $2 < |i - j| < n - 1$. If t is the number of type 1 arcs, then the surface $F_{\mathcal{T}[\rho, f]}$ is obtained from $F_{\mathcal{T}}$ by adding $(t - 1)$ 1–handles.

This fact follows from Remark 4.10. When $t = 1$, $\mathcal{T}[\rho, f]$ and \mathcal{T} represent isotopic surfaces (see Remark 5.3 for more on this case). Figure 2 shows how to use one 1–handle to turn a 2–component unlink of 2–spheres into the spin of a trefoil knot. We leave it as an exercise for the reader to see that this multiplane diagram is equivalent to some $\mathcal{T}(\beta, (0, 0))$ from Proposition 3.11.

Example 4.8 (Crosscap sums). Fix $1 \leq m \leq n - 2$ and consider an admissible tuple (ρ, f) having the following properties: (1) the arcs ρ_i are type 1 for $i = 1, \dots, m + 1$ and type 0 otherwise, and (2) for $i = 1, \dots, m$, the arc $\rho_i \cup \rho_{i+1}$ connects the same component of L_i . If r is the number of framings $f_i + f_{i+1}$ equal to ± 1 for some $i = 1, \dots, m$. Then the surface $F_{\mathcal{T}[\rho, f]}$ is obtained from $F_{\mathcal{T}}$ by taking the connected sum with r unknotted projective planes.

This fact follows from Remark 4.10. When $(n, m, r) = (3, 1, 1)$, this corresponds to the crosscap sum introduced in [MTZ23]. In Figure 1, we show how to draw a 4–plane diagram for an unknotted Klein bottle by adding two projective planes to a 1–bridge diagram of a 2–sphere.

The theorem below shows that most band surgeries change the underlying surface by 1–handle additions and crosscap sums. In practice, Remark 4.10 gives a concrete process to decide how many of which tubes and crosscaps are needed for a given admissible tuple.

Theorem 4.9. *Let \mathcal{T} be a bridge multisection for $F \subset S^4$. Suppose that (ρ, f) is an admissible tuple of framed arcs for \mathcal{T} with arcs of **both** types 0 and 1. Then, the surface represented by $\mathcal{T}[\rho, f]$ can be obtained from F by a sequence of isotopies, 1–handle additions, and crosscap sums.*

Proof. Note that if only one arc is type 1, then the surface represented by $\mathcal{T}[\rho, f]$ is isotopic to F . In what follows, we will show how to reduce the number of type 1 arcs at the expense of removing a 1–handle or crosscap summand. Hence, $F_{\mathcal{T}[\rho, f]}$ is obtained by adding 1–handles and crosscaps to an isotopic embedding of F .

First, we make sure that no consecutive arcs are of type 1. Suppose, without loss of generality, that ρ_1 , ρ_2 , and ρ_3 are type 0, 1, and 1, respectively. Let (ρ', f') be the tuple obtained by replacing ρ_2 from ρ with a type 0 arc. We will see that $F_{\mathcal{T}[\rho, f]}$ can be obtained from $F_{\mathcal{T}[\rho', f']}$ by adding a 1–handle or (at most) one unknotted RP^2 summand. The first case we study is when $\rho_2 \cup \rho_3$ connects distinct components of L_2 . Near the disks Δ_1 and Δ_2 , $F_{\mathcal{T}[\rho, f]}$ looks like Part (d) of Figure 11. From Parts (a) and (b) of the same figure, we observe that $F_{\mathcal{T}[\rho, f]}$ is obtained by adding one 1–handle to $F_{\mathcal{T}[\rho', f']}$. Suppose now that $\rho_i \cup \rho_{i+1}$ connects the same component of L_i as in Figure 12(c). Here, parts (d) and (e) depict the surgered surface obtained by choosing the framing $f_2 + f_3$ to be 0 and ± 1 , respectively. One can see that changing the framing $f_2 + f_3$ from zero to ± 1 amounts to replacing a subdisk of $\mathcal{D}_1 \cup \mathcal{D}_2$ with a Möbius band. Thus, the surface $F_{\mathcal{T}[\rho, f]}$ with $f_2 + f_3 = \pm 1$ is obtained by connect summing an unknotted RP^2 to the surface represented by $\mathcal{T}[\rho, f]$ with $f_2 + f_3 = 0$. In other words, we can assume that $f_2 + f_3 = 0$. Now, from Parts (b) and (d) of Figure 12, we see that $F_{\mathcal{T}[\rho, f]}$ is isotopic to $F_{\mathcal{T}[\rho', f']}$ via an isotopy supported in a neighborhood of Δ_2 .

From the process in the paragraph above, we are left with a tuple where no consecutive arcs are type 1. Without loss of generality, assume that ρ_1 is type 1 and j is the smallest index $1 < j < n$ with ρ_j of type 1. Take (ρ', f') to be the tuple obtained by replacing ρ_j from ρ with a type 0 arc. In Figure 13, we see that $F_{\mathcal{T}[\rho, f]}$ is the result of adding a 1–handle to $F_{\mathcal{T}[\rho', f']}$. \square

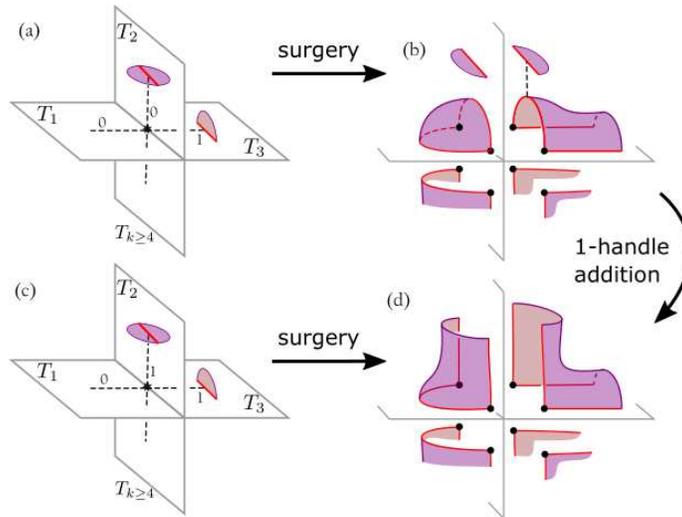


FIGURE 11. Different choices of arcs yield surfaces related by 1–handle addition.

Remark 4.10 (Counting 1–handles and crosscaps). Deciding how many 1–handles and crosscaps are added between $F_{\mathcal{T}}$ and $F_{\mathcal{T}[\rho, f]}$ is a combinatorial process. Suppose we are given an admissible tuple (ρ, f) with ρ_1 a type 0 arc. Then write a string in the characters $\{0, 1, \overset{0}{\pm}, \overset{\pm}{\pm}, \neq\}$ by the following rules: (1) First write the types of the ρ –arcs in the order ρ_1, \dots, ρ_n . (2) Whenever two consecutive arcs are type 1, add a character between them. If $\rho_i \cup \rho_{i+1}$ connects the same components of L_i , add $\overset{0}{\pm}$ or $\overset{\pm}{\pm}$, depending if the framing

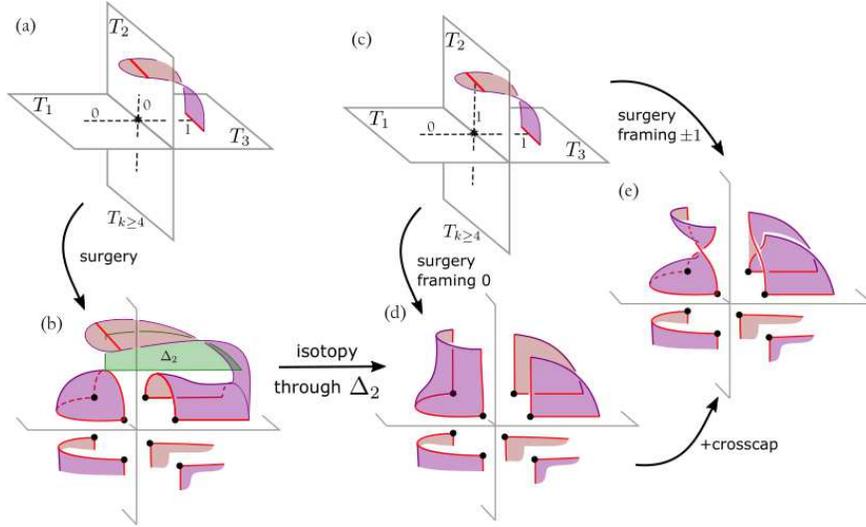


FIGURE 12. Different choices of arcs yield surfaces related by at most one crosscap sum.

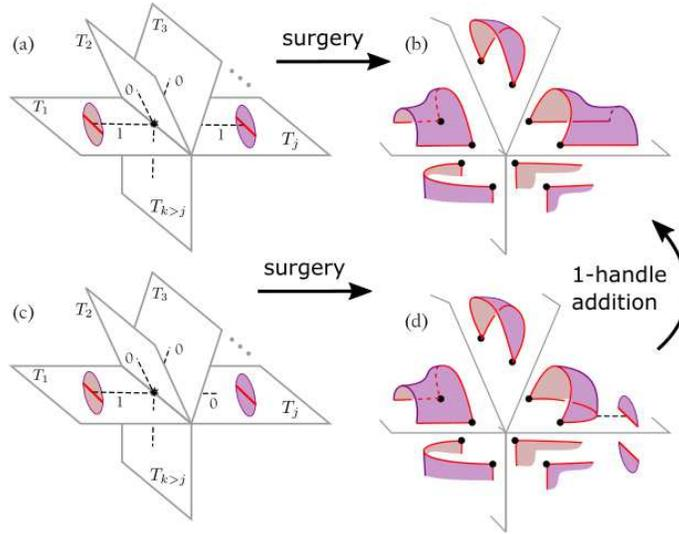


FIGURE 13. Different choices of arcs yield surfaces related by 1-handle addition.

$f_i + f_{i+1}$ is zero or ± 1 . If $\rho_i \cup \rho_{i+1}$ connects distinct components of L_i , add a \neq symbol in between. For example, the string we obtain from the tuple in Figure 25 is “ $01 \stackrel{0}{=} 1 \stackrel{\pm}{=} 1 \stackrel{0}{=} 1$ ”.

We now introduce the following rules that reduce the number of ones in our strings and correspond to specific 4-dimensional operations like 1-handle addition, crosscap sum, and isotopy.

$$\begin{aligned}
 & \dots 10 \dots 01X \dots \xleftarrow{1-h} \dots 10 \dots 00X \dots \\
 & \dots 01 \neq 1X \dots \xleftarrow{1-h} \dots 001X \dots \\
 & \dots 01 \stackrel{\pm}{=} 1X \dots \xleftarrow{\#RP^2} \dots 001X \dots \\
 & \dots 01 \stackrel{0}{=} 1X \dots \xleftarrow{\text{isotopy}} \dots 001X \dots
 \end{aligned}$$

In practice, if the first tangle in our tuple (ρ, f) is type 0, we can apply these reductions to the corresponding string to get a world in $\{0, 1\}$ with no consecutive ones. Here, by Example 4.7, this final vector corresponds to $(t - 1)$ 1-handles being added to $F_{\mathcal{T}}$.

We run the counting process in Remark 4.10 with the admissible tuples in Figure 25. From \mathcal{T}_3 to \mathcal{T}_2 we gain one crosscap as the sequence of reductions looks as follows,

$$01 \stackrel{0}{=} 1 \stackrel{\pm}{=} 1 \stackrel{0}{=} 1 \xleftarrow{\text{isotopy}} 001 \stackrel{\pm}{=} 1 \stackrel{0}{=} 1 \xleftarrow{\#RP^2} 0001 \stackrel{0}{=} 1 \xleftarrow{\text{isotopy}} 00001.$$

From \mathcal{T}_2 to \mathcal{T}_1 we gain two 1–handles and one crosscap as the sequence of reductions looks as follows,

$$01 \neq 1 \stackrel{\pm}{=} 1 \neq 1 \xleftarrow{1\text{-h}} 001 \stackrel{\pm}{=} 1 \neq 1 \xleftarrow{\#RP^2} 0001 \neq 1 \xleftarrow{1\text{-h}} 00001.$$

5. MULTIPLANE MOVES

In this section, we show that any two multiplane diagrams describing the same embedded surface in S^4 are related by a finite sequence of multiplane moves. There are five types of moves: interior Reidemeister moves, mutual braid moves, multiple-sector perturbations, and split and merge moves.

The first three moves are the multiplane versions of the triplane moves from [MZ17]. Fix a b –bridge multiplane diagram \mathcal{T} . An *interior Reidemeister move* is an isotopy of the tangles of \mathcal{T} that fixes the punctures. A *mutual braid move* is the result of appending the same $2b$ –stranded braid to each tangle of \mathcal{T} . These correspond to ambient isotopies supported in a neighborhood of the central bridge surface. A *multiple-sector perturbation* is the result of dragging the multisected surface F through certain disk Δ embedded in multiple consecutive 4-dimensional sectors. This move is a particular band surgery of \mathcal{T} from Section 4.2 and will be discussed in detail in Section 5.1.

The last two types of multiplane moves, *split* and *merge*, change the number of sectors in a bridge multi-section. They will be discussed in detail in Section 5.2. In Section 5.3, we discuss a particular combination of the perturbations and merge moves that allow us to obtain a triplane diagram from any given multiplane diagram. This combination is key in proving our uniqueness statement for bridge multisections (Thm 5.8).

5.1. Multiple-sector perturbations. Let $\mathcal{T} = (T_1, \dots, T_n)$ be a multiplane diagram for an embedded surface $F \subset S^4$. We say that a multiplane diagram \mathcal{T}' is a *multiple-sector perturbation* of \mathcal{T} if $\mathcal{T}' = \mathcal{T}[\rho, f]$ for an admissible tuple of framed arcs (ρ, f) satisfying the following conditions for some integer $0 \leq m \leq n-2$

- (1) after a cyclic permutation of the indices, the type 1 arcs are ρ_i for $i = 1, \dots, m+1$, and
- (2) for $i = 1, \dots, m$, $\rho_i \cup \rho_{i+1}$ connects the same component of L_i with framing $f_i + f_{i+1}$ equal to zero.

In this case, we may also refer to \mathcal{T}' as an m –sector perturbation of \mathcal{T} .

Lemma 5.1. *Let \mathcal{T} be a $(b; c_1, \dots, c_n)$ –multiplane diagram for F . If $\mathcal{T}' = \mathcal{T}[\rho, f]$ is a multiple-sector perturbation of \mathcal{T} , then \mathcal{T}' has underlying surface isotopic to F . Moreover, if the type 1 arcs of ρ are $\rho_1, \dots, \rho_{m+1}$, then \mathcal{T}' has invariants*

$$(b; c_1, \dots, c_m, \dots, c_{n-1}, c_n) + \left(1; 1, \dots, 1, \begin{matrix} -(m+1)- \\ 0 \end{matrix}, 1, \dots, 1, \begin{matrix} -n- \\ 0 \end{matrix} \right).$$

Proof. After a cyclic permutation, we can assume that the first $m+1$ arcs of ρ are type 1 and the rest are type zero. By Theorem 4.9, we know that \mathcal{T}' is a multiplane diagram representing a surface obtained by adding 1–handles and crosscaps to F . We claim that no 1–handles nor crosscaps are needed. As (ρ, f) is an admissible tuple, we can consider the disks $\Delta_1, \dots, \Delta_n$ as in Lemma 4.2. There is an isotopy between $F_{\mathcal{T}[\rho, f]}$ and $F_{\mathcal{T}}$ supported in a neighborhood of $X_1 \cup \dots \cup X_m$. This consists in pushing $\mathcal{D}_1 \cup \dots \cup \mathcal{D}_m$ across $\Delta_1 \cup \dots \cup \Delta_m$ into $X_{m+1} \cup \dots \cup X_n$ (see Figure 12(a)–(d)).

The change of the patch numbers depends only on the types of the arcs ρ_i and ρ_{i+1} . If $1 \leq i \leq m$, 0-framed surgery along $\rho_i \cup \rho_{i+1}$ divides one component of L_i into two, thus $c'_i = c_i + 1$. If $m+2 \leq i \leq n-1$, then $\rho_i \cup \rho_{i+1}$ is disjoint from L_i and so L'_i gains a small 1–bridge unknotted component. Thus $c'_i = c_i + 1$. If $i = m+1, n$, then $\rho_i \cup \rho_{i+1}$ intersects L_i in one endpoint and so L'_i is obtained by pushing L_i through the bridge sphere guided by $\rho_i \cup \rho_{i+1}$. Thus, L'_i is isotopic to L_i and $c'_i = c_i$. \square

In Lemma 5.1, we push our surface F along a disk in the first m sectors, this increases the bridge and patch numbers (b and c_i 's) by one except for c_{m+1} and c_n . If $n = 3$ and $m = 1$, i.e. a classic trisection perturbation, this process yields a $(b+1; c_1, c_2, c_3+1)$ –bridge trisection [MZ17, Lem 6.1]. Figures 14 and 15 have examples of admissible arcs inducing two-sector perturbations.

Remark 5.2 (Cases $m \geq n - 1$). Notice that m -sector perturbations are not defined for $m = n - 1, n$. One can interpret an m -perturbation as transferring saddles of F from the sectors $\mathcal{D}_1, \dots, \mathcal{D}_m$ to the rest of the sectors. Thus intuitively, if $m = n - 1$, then the resulting surface $F' \cap X_n$ may not be a trivial disk system. If $m = n$, ‘perturbing’ along a disk $\Delta \subset X_1 \cup \dots \cup X_n$ can be interpreted as a compression of F along Δ , thus changing knotted surface.

Remark 5.3 (Case $m = 0$). 0-Sector perturbations change the multisectioned surface by an isotopy supported in a neighborhood of one 3-ball B_i . They are determined by one type 1 arc regardless of the framing. Following the definition of band surgery, one can see that the set of non-trivial links appearing as a subset of a cross-section of \mathcal{T} is not affected by 0-sector perturbations. Although they are defined, 0-sector perturbations are redundant: if \mathcal{T}' is obtained from \mathcal{T} by a 0-sector perturbation then \mathcal{T}' is also obtained from \mathcal{T} by a $(n - 2)$ -sector perturbation.

5.2. Split and Merge. Let $\mathcal{T} = (T_1, \dots, T_n)$ be a multiplane diagram and let \mathcal{T}' be the tuple obtained from \mathcal{T} by removing one tangle from \mathcal{T} . We say that \mathcal{T} is obtained from \mathcal{T}' by *merging a sector* if \mathcal{T}' is a multiplane diagram with $F_{\mathcal{T}'}$ isotopic to $F_{\mathcal{T}}$. It is important to note that removing an arbitrary tangle from a multiplane diagram may not result in a new multiplane diagram. Thus, not all multiplane diagrams admit a merge move. For instance, triplane diagrams of non-trivial 2-knots cannot be merged. The following is a criterion for when a merge move exists.

Lemma 5.4. *Let $\mathcal{T} = (T_1, T_2, T_3, \dots, T_n)$ be a multiplane diagram with $n \geq 3$. Suppose that $\mathcal{T}_0 = (T_1, T_2, T_3)$ is a $(b; c_1, c_2, c_3)$ -triplane diagram for a c_3 -component link of 2-spheres. If \mathcal{T}_0 is completely decomposable, then $\mathcal{T}' = (T_1, T_3, T_4, \dots, T_n)$ is a multiplane diagram with underlying surface isotopic to $F_{\mathcal{T}}$.*

Proof. As \mathcal{T}_0 is a triplane diagram, we know that $T_1 \cup \overline{T}_3$ is a c_3 -component unlink. Hence, the tuple \mathcal{T}' is a multiplane diagram. It remains to show that $F_{\mathcal{T}'}$ is isotopic to $F_{\mathcal{T}}$. Denote by F_0 the surface represented by \mathcal{T}_0 and by $(S^4, F_0) = \cup_{i=1}^3 (X_i, \mathcal{D}_i)$ 4-dimensional sectors of F_0 . Note that \mathcal{D}_1 and \mathcal{D}_2 are also consecutive disk systems for the multisectioned surface $F_{\mathcal{T}}$. The action of removing T_2 from \mathcal{T} corresponds to removing $(X_1, \mathcal{D}_1) \cup_{T_2} (X_2, \mathcal{D}_2)$ from $F_{\mathcal{T}}$ and replacing it with (X_3, \mathcal{D}_3) . As \mathcal{T}_0 is completely decomposable, both $\mathcal{D}_1 \cup \mathcal{D}_2$ and \mathcal{D}_3 are isotopic (in the 4-ball) to spanning surfaces for the link $T_1 \cup \overline{T}_3$. As we know \mathcal{D}_3 is a collection of c_3 disks and $F_{\mathcal{T}_0}$ has c_3 connected components, $\mathcal{D}_1 \cup \mathcal{D}_2$ must be a trivial system of c_3 disks bounded by $T_1 \cup \overline{T}_3$. In particular, the disks $\mathcal{D}_1 \cup \mathcal{D}_2$ and \mathcal{D}_3 are isotopic relative to the link $T_1 \cup \overline{T}_3$. Hence, $F_{\mathcal{T}'}$ and $F_{\mathcal{T}}$ are isotopic. \square

We now translate the merging criterion in Lemma 5.4 for merging a multisection in terms of dual bands. This may be used in practice for multiplane diagrams with many crossings. Recall that, by Lemma 2.4, consecutive tangles in a multiplane diagram are related by surgery along dual bands. In particular, if three consecutive tangles of \mathcal{T} satisfy $T_1[v_1] = T_2$ and $T_2[v_2] = T_3$, then we can draw the bands v_2 in the same 3-ball as T_1 and v_1 . If v_2 and v_1 share some endpoints, we choose to draw v_2 closer to the bridge surface than v_1 as in the top left of Figure 20. We drew concrete examples of such bands in Figure 19.

Lemma 5.5. *Let $\mathcal{T} = (T_1, T_2, T_3, \dots, T_n)$ be a multiplane diagram with $n \geq 3$. Let v_1 and v_2 be bands dual to T_1 and T_2 , respectively, satisfying, $T_2 = T_1[v_1]$ and $T_3 = T_2[v_2]$. If $v = v_1 \cup v_2$ is a dual set of bands for T_1 , then $\mathcal{T}' = (T_1, T_3, T_4, \dots, T_n)$ is a multiplane diagram with underlying surface isotopic to $F_{\mathcal{T}}$.*

Proof. The fact that $v = v_1 \cup v_2$ is dual to T_1 implies that $T_1 \cup \overline{T}_3$ is a $(b - |v|)$ -component unlink and so the triplet $\mathcal{T}_0 = (T_1, T_2, T_3)$ is a $(b; b - |v_1|, b - |v_2|, b - |v|)$ -triplane diagram. Moreover, after braid and interior Reidemeister moves, the tangle and the bands $T_1 \cup v$ can be crossingless as in Figure 5. Thus, $T_2 = T_1[v_1]$ and $T_3 = T_2[v_2]$ are also crossingless tangles and so \mathcal{T}_0 is completely decomposable with underlying surface $F_{\mathcal{T}_0}$. As the Euler characteristic of $F_{\mathcal{T}_0}$ is $2(b - |v|)$, $F_{\mathcal{T}_0}$ must be a $(b - |v|)$ -component unlink of unknotted 2-spheres. Hence, by Lemma 5.4, \mathcal{T}' is a multiplane diagram with $F_{\mathcal{T}'}$ isotopic to $F_{\mathcal{T}}$. \square

The *split move* is the opposite of the merge move. More precisely, let \mathcal{T} be a multiplane diagram and let \mathcal{T}' be the tuple obtained from \mathcal{T} by *inserting* one tangle into \mathcal{T} . We say that \mathcal{T} is obtained from \mathcal{T}' by *splitting a sector* if \mathcal{T}' is a multiplane diagram with $F_{\mathcal{T}'}$ isotopic to $F_{\mathcal{T}}$. Lemmas 5.4 and 5.5 can also be used as criteria for split moves. For example, Theorem 5.6 is a consequence of Lemma 5.5.

Theorem 5.6. *Every surface F in S^4 admits a thin bridge multisection.*

Proof. Let $\mathcal{T} = (T_1, T_2, T_3)$ be a bridge trisection of F ; this exists by [MZ17]. We will split each sector of \mathcal{T} as follows. By Lemma 2.4, we can find a set $v = \{v_1, \dots, v_{m_1}\}$ of bands dual to T_1 satisfying $T_2 = T_1[v]$. Define the tangles $T_1^{(0)} = T_1$ and $T_1^{(i+1)} = T_1^{(i)}[v_i]$ for $i = 1, \dots, m_1$. We do the same for the pairs of tangles (T_2, T_3) and (T_3, T_1) and define tangles $T_2^{(j)}$ and $T_3^{(l)}$ accordingly. We obtain a multiplane diagram

$$\mathcal{T}' = \left(T_1^{(0)}, \dots, T_1^{(m_1-1)}, T_2^{(0)}, \dots, T_2^{(m_2-1)}, T_3^{(0)}, \dots, T_3^{(m_3-1)} \right)$$

where consecutive tangles differ by one dual band, hence \mathcal{T}' is thin. After several applications of Lemma 5.5, we can conclude that F is the underlying surface of \mathcal{T}' . \square

5.3. Perturbation-merging combination. Proposition 5.7 combines multiple-sector perturbations and merging moves to reduce the number of sectors of any multiplane diagram with $n \geq 4$ sectors. In particular, one can always recover a triplane diagram from a given multiplane diagram. Figures 14 and 15 are concrete examples of this process.

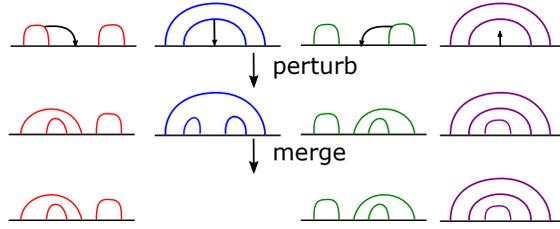


FIGURE 14. Turning a $(2;1)$ -bridge 4-section into a $(3;1)$ -trisection of an unknotted torus.

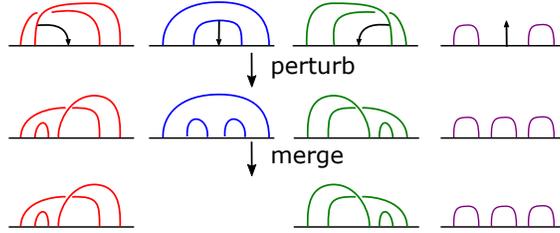


FIGURE 15. Turning a $(2;1)$ -bridge 4-section into a $(3;1)$ -trisection of a Klein bottle.

Proposition 5.7. *Let $n \geq 4$ and let $\mathcal{T} = (T_1, T_2, T_3, \dots, T_n)$ be a $(b; c_1, c_2, \dots, c_n)$ -multiplane diagram. There exist $(b - c_2)$ two-sector perturbations such that the resulting multiplane diagram $(T'_1, T'_2, T'_3, \dots, T'_n)$ can be merged into a multisection with $(n - 1)$ sectors $(T'_1, T'_3, T'_4, \dots, T'_n)$ with invariants equal to*

$$(2b - c_2; c_1, c_3, c_4 + (b - c_2), \dots, c_{n-1} + (b - c_2), c_n)$$

In the statement above, we merge the sectors \mathcal{D}'_1 and \mathcal{D}'_2 . In particular, the entry with c_2 disappears, and all the invariants (b and c_i 's) increase by $(b - c_2)$ except for c_1 , c_3 and c_n . If $n = 4$, this process would yield a $(2b - c_2; c_1, c_3, c_4)$ -bridge trisection.

Proof. The figures referenced in this proof depict the case $c_2 = |T_2 \cup \overline{T}_3| = 1$; that being said, all of our arguments carry over to the case $c_2 \geq 2$. After mutual braid moves and interior Reidemeister moves, we can represent T_2 and T_3 by a crossingless diagram as in Figure 16. In this figure, the dotted arcs (with blackboard framing) form admissible tuples for \mathcal{T} . Thus, they induce a sequence of $(b - c_2)$ two-sector perturbations along disks in $X_1 \cup X_2$. We denote by $\mathcal{T}' = (T'_1, \dots, T'_n)$ the resulting bridge multisection. By Lemma 5.1, the invariants of \mathcal{T}' are given by

$$(b; c_1, c_2, c_3, c_4, c_5, \dots, c_{n-1}, c_n) + (b - c_2) \cdot \left(1; 1, 1, \begin{matrix} -3 \\ 0 \end{matrix}, 1, 1, \dots, 1, \begin{matrix} -n \\ 0 \end{matrix} \right).$$

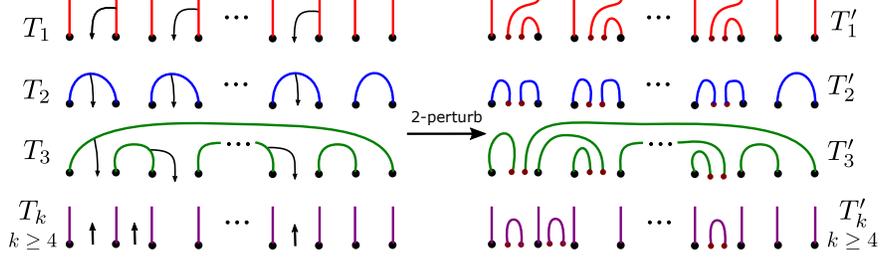
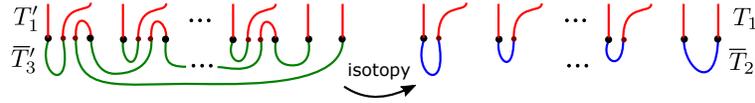
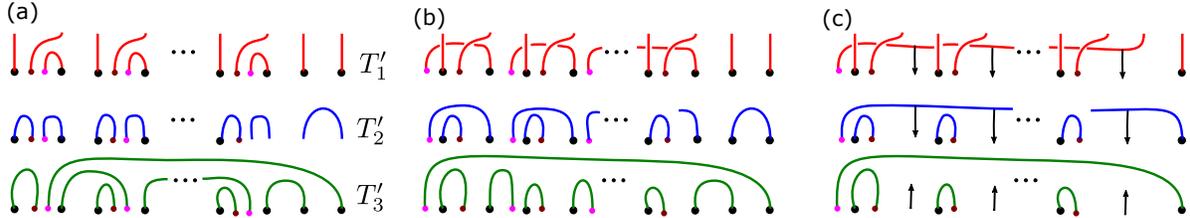


FIGURE 16. Two-sector perturbations.

We observe in Figure 17 that the link $T'_1 \cup \overline{T}'_3$ is isotopic to $T_1 \cup \overline{T}_2$. Thus, $\mathcal{T}_0 = (T'_1, T'_2, T'_3)$ is a $(2b - c_2; c_1 + b - c_2, b, c_1)$ -triplane diagram. Via an Euler characteristic computation, we see that the underlying surface for \mathcal{T}_0 is a c_1 -component link of 2-spheres. To apply Lemma 5.4, we must verify that \mathcal{T}_0 is completely decomposable. In Figure 18 we show a sequence of $(b - c_2)$ 1-sector deperturbations that turn \mathcal{T}_0 into a $(b; c_1, b, c_1)$ -bridge trisection. By Proposition 3.9, the resulting trisection is completely decomposable and so is \mathcal{T}_0 . Lemma 5.4 implies then that $(T_1, T_3, T_4, \dots, T_n)$ is a multiplane diagram with underlying surface $F_{\mathcal{T}}$, as desired. \square


 FIGURE 17. The links $T'_1 \cup \overline{T}'_3$ and $T_1 \cup \overline{T}_2$ are isotopic.

 FIGURE 18. From (a) to (b), one slides the purple punctures to the left. The resulting triplane diagram admits $(b - c_2)$ deperturbations turning (b) into (c).

We now explain the perturbation-merging process in Proposition 5.7 using bands instead of standard pairs. This may be useful in practice as dual bands can guide the necessary 2-sector perturbations. Figure 19 is an example of such a procedure. In there, we turn the $(3; 2)$ -bridge 4-sections of m -twist spun 2-bridge knots from Proposition 3.11 into the $(3; 2)$ -bridge trisections described by Meier and Zupan in [MZ17].

Let $\mathcal{T} = (T_1, \dots, T_N)$ be a multiplane diagram with $N \geq 4$. Let v_1 and v_2 be bands dual to T_1 and T_2 , respectively, satisfying $T_2 = T_1[v_1]$ and $T_3 = T_2[v_2]$. By the duality condition, the cores of the bands v_1 and v_2 are embedded arcs in the bridge surface Σ . So we can draw v_2 as bands for the tangle T_1 with cores lying in a copy of Σ “lower” than the one where the bands of v_1 lie; see top left of Figure 20. Then, for each band of v_2 , we pick one puncture of Σ adjacent to v_2 and modify the tangles in \mathcal{T} as in Figure 20. One can check that the bands $v = v_1 \cup v_2$ are dual to the new tangle T'_1 . Thus, the new tuple $(T'_1, T'_2 = T'_1[v_1], T'_3 = T'_2[v_2])$ satisfies the condition of Lemma 5.5. After merging the first two sectors, we obtain a multiplane diagram $\mathcal{T}' = (T'_1, T'_3, T'_4, \dots, T'_N)$ with $F_{\mathcal{T}'} = F_{\mathcal{T}}$.

We are ready to prove the main theorem of this section.

Theorem 5.8. *Let \mathcal{T}_1 and \mathcal{T}_2 be two multiplane diagrams representing isotopic surfaces in 4-space. There is a finite sequence of multiplane moves that turns \mathcal{T}_1 into \mathcal{T}_2 .*

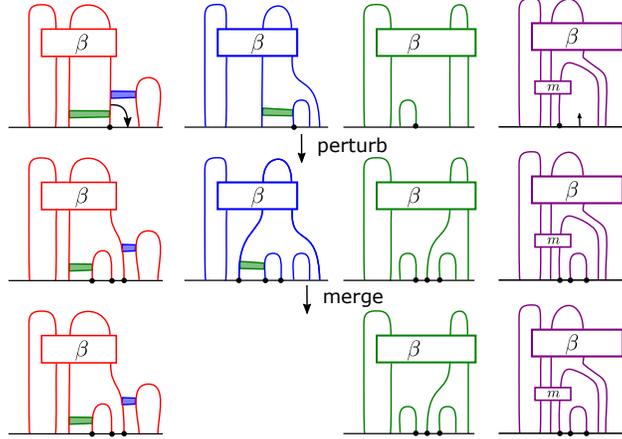


FIGURE 19. Turning a $(3; 2)$ -bridge 4-section into a $(4; 2)$ -trisection of an m -twist spun knot.

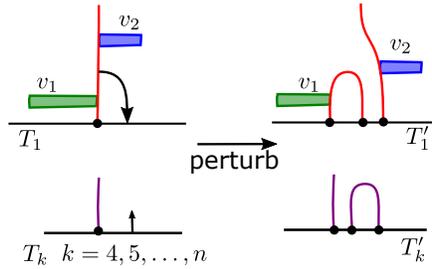


FIGURE 20. Local modification around the endpoint of a band in v_2 .

Proof. Let \mathcal{T}_1 and \mathcal{T}_2 be two multiplane diagrams with isotopic underlying surfaces. Proposition 5.7 applied to each \mathcal{T}_i gives a sequence of two-sector perturbations and merging moves turning \mathcal{T}_i into a triplane diagram \mathcal{T}'_i . To end, by [MZ17, Thm 1.7], there is a finite sequence of triplane moves (thus multiplane moves) relating \mathcal{T}'_1 with \mathcal{T}'_2 . \square

6. BAND SURGERIES ARE UNKNOTTING MOVES

This section shows how to connect two multiplane diagrams for possibly distinct surfaces. The technical bit is Proposition 6.1, where we show that any 1-handle addition can be achieved via band surgeries on multisection diagrams.

Proposition 6.1. *Let \mathcal{T} be a multiplane diagram representing $F \subset S^4$. Assume that F' is obtained by 1-handle addition on F . Then there is a multiplane diagram \mathcal{T}' and admissible arcs (ρ, f) for \mathcal{T}' such that*

- \mathcal{T}' is obtained from \mathcal{T} by a sequence of 0-sector perturbations, and
- $\mathcal{T}'[\rho, f]$ is a multiplane diagram for F' .

Proof. Let t be the guiding arc of the 1-handle addition between F and F' . By definition, t is an embedded arc in S^4 intersecting F only in its endpoints. As the spine of \mathcal{T} is the 1-skeleton of F , we can slide the endpoints of t to lie in distinct tangles. The first step of the proof is to isotope t to intersect each tangle in a particular way—see conditions (a)–(c) below.

Let $N(\Sigma)$ be a small tubular neighborhood of Σ in S^4 . We choose $N(\Sigma)$ so that $N(\Sigma) \cap F$ is the disjoint union of $2b$ disks around the bridge points. For each $i = 1, \dots, n$, denote by $N_i(\Sigma) = N(\Sigma) \cap B_i$ the a small neighborhood of Σ in B_i with boundary $\Sigma \cup \Sigma_i$. Note that Σ_i intersects T_i in $2b$ points and the subset of T_i inside $B_i \setminus \text{int}(N(\Sigma))$ is still a b -bridge trivial tangle. By construction, the spheres $\Sigma_1, \dots, \Sigma_n$ are a subset of $\partial N(\Sigma) \approx \Sigma \times S^1$.

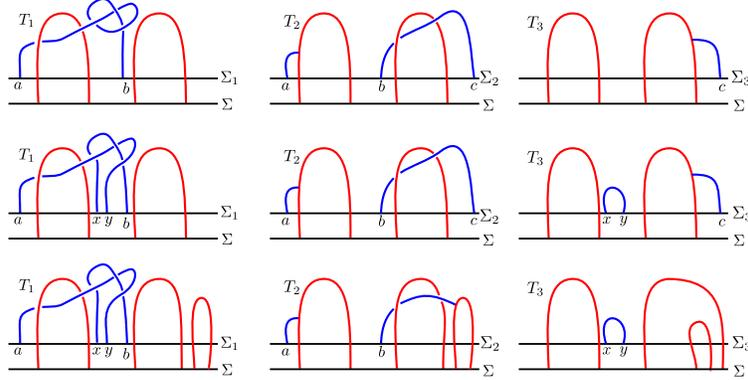


FIGURE 21. Top row is a guiding arc t that intersects a triplane diagram with conditions (a) and (b). From top to middle, we dragged the minimum of the blue arc in T_1 towards Σ_1 . Thus, getting red/blue tangles with only maxima satisfying (c). From middle to bottom, we perform a 0-sector perturbation using as the type 1 arc the blue arc connecting the point c with the tangle T_3 .

By transversality, t can be isotoped to be disjoint from the central surface Σ ; thus $t \cap \text{int}(N(\Sigma)) = \emptyset$. As arcs in each 4-ball X_i can be pushed towards ∂X_i , we can isotope t to satisfy the following conditions: **(a)** t intersects each B_i in arcs embedded in $B_i \setminus \text{int}(N_i(\Sigma))$ with endpoints in Σ_i or T_i , and **(b)** the endpoints of t in Σ_i are connected between each other by arcs in $\partial N(\Sigma)$ of the form $\{pt\} \times I$ for some interval I of S^1 . We depict an example of this situation at the top of Figure 21. In the figure, we labeled the points in $t \cap \Sigma_i$ with the same symbol whenever product arcs in $\partial N(\Sigma)$ connect them.

We can further isotope the arcs in $t \cap B_i$, at the expense of increasing the intersections $t \cap \Sigma_i$, so that **(c)** $t \cap B_i$ is a collection of boundary parallel arcs in $B_i - \text{int}(N(\Sigma))$ and at most two increasing arcs as in the second row of Figure 21. This can be achieved by making the arcs $t \cap B_i$ Morse and pushing all their minima towards Σ_i . Each minimum will split an arc of $t \cap T_i$ into two arcs with fewer critical points, creating a pair of points in $t \cap \Sigma_i$, and one arc with one maximum point in the tangle $t \cap B_{i \pm 1}$ —see new points x and y in Figure 21.

The second step in the proof is to use the arcs in $t \cap (\cup_{i=1}^n B_i)$ to guide a sequence of 0-sector perturbations of \mathcal{T} . As mentioned in Remark 5.3, 0-perturbations are determined by one type 1 arc with arbitrary framing. The first type 1 arc we use is one from $t \cap (\cup_{i=1}^n B_i)$ that intersects Σ_i and T_i once. After the 0-perturbation, the guiding arc t will intersect $\cup_{i=1}^n B_i$ in one less arc. The third row of Figure 21 exemplifies how one can begin this process. We continue the sequence of 0-perturbations until we are left with a guiding arc, denoted again by t , that intersects the interior of exactly two distinct 3-balls, say B_1 and B_j for some $j \neq 1$. The arc $t \cap B_1$ (resp. $t \cap B_j$) has no critical points and connects one point in Σ with one point of T_1 (resp. T_j). We have two options, depending on whether $j = 2, n$ or not. If $j \neq 2, n$, we can consider a tuple of arcs ρ with exactly two type 1 arcs: $\rho_1 = t \cap B_1$ and $\rho_j = t \cap B_j$. As ρ_1 and ρ_j are not consecutive arcs, (ρ, f) is an admissible tuple regardless of the framing f . Moreover, by Example 4.7, banded surgery along (ρ, f) represents a 1-handle addition to F with guiding arcs $\rho_1 \cup \rho_j = t$.

To end, suppose that $j = 2$ (the same argument works for $j = n$). The tuple of arcs ρ defined in the previous paragraph may not be admissible. To ensure the admissibility condition, we perform extra multiple-sector perturbations described in Figure 22. First, we use the increasing arcs $t \cap B_1$ and $t \cap B_2$ to guide two consecutive 0-sector perturbations. We follow this with consecutive 1-sector perturbations as in Figure 22. The link $T_1 \cup \overline{T_2}$ for the resulting multiplane diagram has two new 1-bridge unknots (obtained from the 1-sector perturbations). Moreover, the guiding arc t can be slid to connect those two new unknots as in Figure 22. In particular, we obtain an admissible tuple of ρ with $\rho_1 = t \cap B_1$, $\rho_2 = t \cap B_2$, and ρ_i type 0 for $i \neq 1, 2$. By Lemma 4.3, (ρ, f) is an admissible tuple for any framing f . Furthermore, by Example 4.6, banded surgery along (ρ, f) represents a 1-handle addition to F with guiding arcs $\rho_1 \cup \rho_2 = t$. This finishes the proof of the proposition. \square

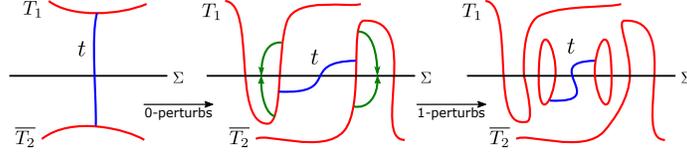


FIGURE 22. Sequence of perturbations to make $t = \rho_1 \cup \rho_2$ an admissible pair of arcs.

We are ready to prove the main results of this section. This relies heavily on [HK79, Thm 2.3] which states that any surface in 4-space can be unknotted by adding enough 1–handles. In particular, any pair of surfaces can be related by a sequence of 1–handle additions, connected sums with unknotted projective spaces, and their inverses.

Theorem 6.2. *Let \mathcal{T} be an arbitrary multiplane diagram. After a finite number of band surgeries, the resulting multiplane diagram \mathcal{T}' satisfies that $F_{\mathcal{T}'}$ is an unknotted surface.*

Proof. By [HK79, Thm 2.3], we know that any surface in 4-space can be unknotted by adding enough 1–handles. Proposition 6.1 ensures that each 1–handle addition can be performed via finitely many band surgeries to \mathcal{T} . \square

Theorem 6.3. *Any two multiplane diagrams are related by a finite sequence of multiplane moves, band surgeries, and their inverses.*

Proof. Let \mathcal{T}_1 and \mathcal{T}_2 be two multiplane diagrams representing the surfaces F_1 and F_2 , respectively. By [HK79, Thm 2.3], there is a sequence of 1–handle additions, crosscap sums, and their inverses, taking F_1 into F_2 . By Proposition 6.1 and Example 4.8, arbitrary 1–handle additions and crosscap sums can be performed using band surgeries on multiplane diagrams. Thus, we can find a finite sequence of band surgeries and their inverses, that turn \mathcal{T}_1 into a multiplane diagram \mathcal{T}'_1 representing the surface F_2 . Hence, by Theorem 5.8 we contain a finite sequence of multiplane moves turning \mathcal{T}'_1 into \mathcal{T}_2 . \square

7. GRAPHS INDUCED BY BRIDGE MULTISECTIONS

An *edge coloring* of a graph is a proper coloring of the edges, meaning an assignment of colors to edges so that no vertex is incident to two edges of the same color. An edge coloring with n colors is called an *n –edge coloring*. The spine of a bridge multisection is an n –valent graph with an edge coloring where the edges of color i are the arcs of the i –th tangle T_i . This section aims to show that all n –edge colored n –valent graphs appear this way. We do this by studying how the graph type of the multisection spine changes under band surgery along an admissible tuple (ρ, f) .

Let Γ be an n –valent graph with an n –edge coloring. Given an edge e , we can modify Γ by an operation similar to an edge-contraction that preserves the given n –edge coloring. We define the *edge-compression* of Γ along e , denoted by $\Gamma|e$, as follows: The vertex set of $\Gamma|e$ equals $V(\Gamma) \setminus \partial e$. Edges parallel to e in G get deleted in $G|e$. There are two types of edges for $\Gamma|e$. If an edge f in Γ is not adjacent nor parallel to e , then f is also an edge of $\Gamma|e$ with the same color. If two distinct edges f and g of Γ are adjacent to e and have the same color, then we add a new edge to $\Gamma|e$ that connects the endpoints of f and g not in e with the same color as f and g . Figure 23 has examples of edge-compressions. By construction, $\Gamma|e$ is also an n –valent graph with an n –edge coloring that agrees in the common edges of Γ and $\Gamma|e$.

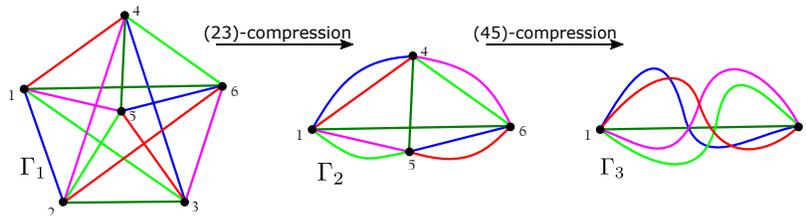


FIGURE 23. Two edge-compressions turning the graph K_6 into a graph with two vertices.

As seen in [MTZ23, Sec 3.5], at the level of the 1-skeleta, edge compressions are inverses of band surgeries along admissible tuples of arcs. More precisely, consider two multiplane diagrams \mathcal{T}_0 and \mathcal{T}_1 related by band surgery along some admissible tuple of arcs (ρ, f) ; i.e. $\mathcal{T}_1 = \mathcal{T}_0[\rho, f]$. If ρ has at least one type 0 arc, then the skeleton of \mathcal{T}_0 is isomorphic to an edge-compression on the skeleton of \mathcal{T}_1 . The following lemma shows that this relation can be reversed.

Lemma 7.1. *Let Γ_1 be an n -valent graph with an n -edge coloring. Assume that there is an edge e of Γ_1 and a multiplane diagram \mathcal{T}_0 satisfying that the spine of \mathcal{T}_0 with its induced n -edge color is isomorphic to $\Gamma_1|e$. Then there exists an admissible tuple (ρ, f) for \mathcal{T}_0 satisfying that the spine of $\mathcal{T}_0[\rho, f]$ with its induced coloring is isomorphic to Γ_1 .*

Proof. In what follows, we will recursively build $\{(\rho_{i+1}, f_{i+1})\}_{i=1}^n$. Without loss of generality, we assume that the color of e is 1. This way, (ρ_1, f_1) can be chosen to be any type 0 framed arc in T_1 . Note that, regardless of our final choice for (ρ_n, f_n) , the pair (ρ_n, ρ_1) will satisfy the admissibility conditions of Definition 4.1(3-4) as ρ_1 is already type 0. Assume that the arc (ρ_i, f_i) has been defined for some $i = 1, \dots, n-1$. In order to choose (ρ_{i+1}, f_{i+1}) , we look at the $(i+1)$ -colored edges in Γ that are adjacent to e . We have two cases, depending on how many such edges are. If there is only one such edge, this edge is parallel to e , and we can then choose ρ_{i+1} to be a type 0 arc in T_{i+1} with any framing f_{i+1} .

Suppose there exist two $(i+1)$ -colored edges in Γ adjacent to e denoted by g and h . By definition of $\Gamma|e$, the edges g and h get traded with a new $(i+1)$ -colored edge connecting the vertices in $(\partial g \cup \partial h) \setminus \partial e$. As $\Gamma|e$ is the spine of \mathcal{T}_0 , this new edge corresponds to a strand t_{i+1} of T_{i+1} . If ρ_i is type 0, we can choose ρ_{i+1} to be any type 1 arc with one endpoint in t_{i+1} and the admissibility conditions of Definition 4.1(3-4) will be satisfied for $\rho_i \cup \rho_{i+1}$. The framing of ρ_{i+1} will be chosen so that $T_{i+1}[\rho_{i+1}, f_{i+1}]$ connects the correct endpoints of g and h .

We are left to discuss the case when ρ_i is a type 1 arc. The following argument takes place in a given diagram for the bridge splitting $(S^3, L_i) = (B_i, T_i) \cup_{\Sigma} (B_{i+1}, T_{i+1})$. First, slide the endpoints of ρ_i so that this arc is inside a small neighborhood of the bridge sphere, $N(\Sigma)$. By a result of Solanki [Sol23, Cor 2], there is a sequence of braid isotopies, pocket moves, flip moves, and bridge destabilizations taking $L_i = T_i \cup T_{i+1}$ to a crossingless diagram of L_i in with $|L_i|$ bridges. See [Sol23, Sec 2.2] for detailed definitions of these moves. We keep track of ρ_i through this sequence and make sure that ρ_i is still a decreasing arc lying in $N(\Sigma)$. Note that braid isotopies and flip moves preserve the desired properties of ρ_i as they preserve the regular levels of the Morse function associated with the genus zero Heegaard splitting of S^3 . Pocket moves can be pre- and post-composed with braid isotopies so that they are supported away from $N(\Sigma)$, thus preserving the decreasing property of ρ_i . Every time we find a destabilization move in our sequence, instead of canceling the pair of critical points, we can push the (min, max) pair to be destabilized to lie inside $N(\Sigma)$ as in Figure 24. Then, future moves in our sequence can be replicated for this b -bridge presentation.

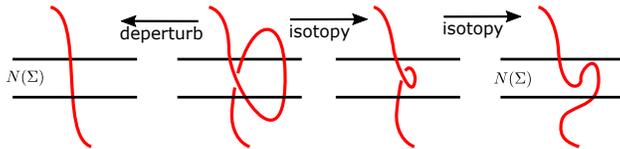


FIGURE 24. How to isotope L_i (right) instead of performing a destabilization (left).

At the end of the above process, we are left with a b -bridge crossingless diagram for L_i and a type 1 arc ρ_i that braids with some strands of L_i . We can then choose ρ_{i+1} so that it connects $\{*\} = \rho_i \cap \text{int}(\Sigma)$ with our strand t_{i+1} while undoing all the braiding caused by ρ_i . This way, $\rho_i \cup \rho_{i+1}$ can be isotoped (via Reidemeister II moves) to have no crossings with L_i . Thus, $\rho_i \cup \rho_{i+1}$ satisfies the admissibility conditions in Definition 4.1(3-4). To end, we pick the framing f_{i+1} so that $f_i + f_{i+1}$ is zero or ± 1 , depending on which endpoint of e (puncture of Σ) is connected by the arcs of $t_{i+1}[\rho_{i+1}, f_{i+1}]$. This concludes the construction of (ρ, f) . \square

We are ready to prove the main theorem of this section. The idea of the proof is to take a sequence of edge-compressions turning a given graph into a graph with two edges, and then undo the edge-compressions using Lemma 7.1. Figures 23 and 25 are the result of running this procedure on the complete graph in six vertices K_6 .

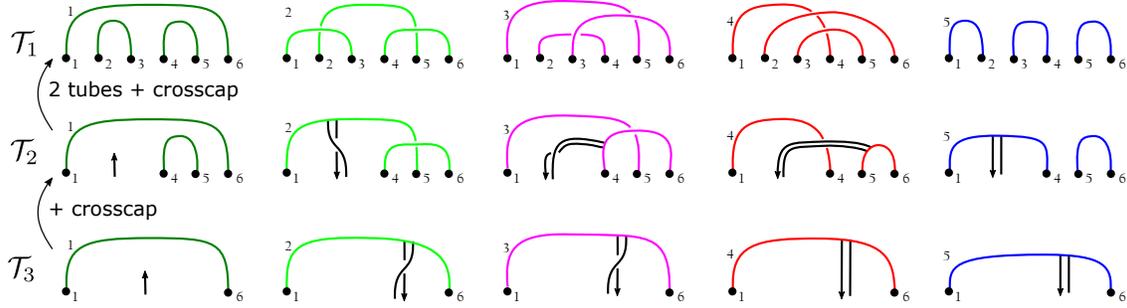


FIGURE 25. Guided by the compressions in Figure 23, we found admissible tuples of arcs turning the 1–bridge 5–section of an unknotted 2–sphere into a 3–bridge 5–section with spine isomorphic to K_6 . One can check how the band surgeries change the multisected surface using the reductions on Remark 4.10.

Theorem 7.2. *Let Γ be an n -valent graph with an n -edge coloring. There is a bridge multisection \mathcal{T} for an unknotted surface in S^4 with 1-skeleton isomorphic to Γ and inducing the given edge coloring of Γ .*

Proof. We only discuss the case when Γ is connected. The disconnected case will follow since the spine of the distant sum of bridge multisections is the disjoint union of their respective spines (see Section 3.3). Let $\{e_1, \dots, e_b\}$ be the edges of Γ with color 1. Recursively, define $\Gamma_1 = \Gamma$ and $\Gamma_{k+1} = \Gamma_k \setminus e_k$ for $k = 1, \dots, b-1$. By construction, Γ_b has two vertices and n parallel edges of distinct colors. Thus Γ_b is the spine of a 1–bridge n –section of an unknotted 2–sphere. Denote this multiplane diagram by \mathcal{T}_b . We now apply Lemma 7.1 multiple times to get a sequence of admissible tuples $(\rho^1, f^1), \dots, (\rho^{b-1}, f^{b-1})$ undoing the edge-compressions $\Gamma_1 \rightarrow \dots \rightarrow \Gamma_b$. More precisely, they satisfy that

$$\mathcal{T}_{b-j} = \mathcal{T}_{b-j+1}[\rho^j, f^j] \quad \text{and} \quad \Gamma_{b-j} \text{ is the spine of } \mathcal{T}_{b-j},$$

for every $j = 1, \dots, b-1$. In particular, \mathcal{T}_1 satisfies that $\Gamma = \Gamma_1$ is the spine of \mathcal{T}_1 . By Theorem 4.9, the surface represented by \mathcal{T}_1 is obtained by a sequence of 1–handles and crosscaps added to an unknotted 2–sphere. By Lemma 2.1, these operations (applied to connected surfaces) preserve the property of being unknotted, thus $F_{\mathcal{T}_1}$ is still unknotted. \square

The proof of the following result is the same as that of [MTZ23, Cor 1.2].

Corollary 7.3. *Every multiplane diagram \mathcal{P} of a knotted surface $\mathcal{K} \subset S^4$ can be converted to a multiplane diagram \mathcal{P}' of an unknotted surface $\mathcal{U} \subset S^4$ after a sequence of interior Reidemeister moves and crossing changes.*

REFERENCES

- [AAD⁺23] Wolfgang Allred, Manuel Aragón, Zack Dooley, Alexander Goldman, Yucong Lei, Isaiah Martinez, Nicholas Meyer, Devon Peters, Scott Warrander, Ana Wright, and Alexander Zupan. Tri-plane diagrams for simple surfaces in S^4 . *J. Knot Theory Ramifications*, 32(6):Paper No. 2350041, 28, 2023.
- [ABG⁺23] Román Aranda, Sarah Blackwell, Devashi Gulati, Homayun Karimi, Geunyoung Kim, Nicholas Paul Meyer, and Puttipong Pongtanapaisan. Pants distances of knotted surfaces in 4-manifolds, 2023.
- [AFH⁺21] Colin Adams, Erica Flapan, Allison Henrich, Louis H. Kauffman, Lewis D. Ludwig, and Sam Nelson, editors. *Encyclopedia of knot theory*. CRC Press, Boca Raton, FL, [2021] ©2021.
- [APZ23] Román Aranda, Puttipong Pongtanapaisan, and Cindy Zhang. Bounds for Kirby–Thompson invariants of knotted surfaces. *Geom. Dedicata*, 217(6):Paper No. 99, 30, 2023.
- [BCTT22] Ryan Blair, Marion Campisi, Scott A. Taylor, and Maggy Tomova. Kirby–thompson distance for trisections of knotted surfaces. *Journal of the London Mathematical Society*, 105(2):765–793, 2022.
- [BKK⁺24] Sarah Blackwell, Robion Kirby, Michael Klug, Vincent Longo, and Benjamin Ruppik. A group-theoretic framework for low-dimensional topology, 2024.
- [BS16] R. İnanç Baykur and Nathan Sunukjian. Knotted surfaces in 4-manifolds and stabilizations. *J. Topol.*, 9(1):215–231, 2016.
- [CKS04a] Scott Carter, Seiichi Kamada, and Masahico Saito. *Surfaces in 4-space*, volume 142 of *Encyclopaedia of Mathematical Sciences*. Springer-Verlag, Berlin, 2004. Low-Dimensional Topology, III.
- [CKS04b] Scott Carter, Seiichi Kamada, and Masahico Saito. *Surfaces in 4-space*, volume 142 of *Encyclopaedia of Mathematical Sciences*. Springer-Verlag, Berlin, 2004. Low-Dimensional Topology, III.

- [Con70] J. H. Conway. An enumeration of knots and links, and some of their algebraic properties. In *Computational Problems in Abstract Algebra (Proc. Conf., Oxford, 1967)*, pages 329–358. Pergamon, Oxford-New York-Toronto, Ont., 1970.
- [Has58] Yoko Hashizume. On the uniqueness of the decomposition of a link. *Osaka Math. J.*, 10:283–300, 1958.
- [Hat22] Allen Hatcher. *Topology of numbers*. American Mathematical Society, Providence, RI, [2022] ©2022.
- [HK79] Fujitsugu Hosokawa and Akio Kawauchi. Proposals for unknotted surfaces in four-spaces. *Osaka Math. J.*, 16(1):233–248, 1979.
- [IKLCM22] Gabriel Islambouli, Homayun Karimi, Peter Lambert-Cole, and Jeffrey Meier. Toric multisections and curves in rational surfaces, 2022.
- [JKRS21] Jason M. Joseph, Michael R. Klug, Benjamin M. Ruppik, and Hannah R. Schwartz. Unknotting numbers of 2-spheres in the 4-sphere. *J. Topol.*, 14(4):1321–1350, 2021.
- [JMMZ22a] Jason Joseph, Jeffrey Meier, Maggie Miller, and Alexander Zupan. Bridge trisections and classical knotted surface theory. *Pacific J. Math.*, 319(2):343–369, 2022.
- [JMMZ22b] Jason Joseph, Jeffrey Meier, Maggie Miller, and Alexander Zupan. Bridge trisections and seifert solids, 2022.
- [JP23] Jason Joseph and Puttipong Pongtanapaisan. Bridge numbers and meridional ranks of knotted surfaces and welded knots, 2023.
- [Kam14] Seiichi Kamada. Cords and 1-handles attached to surface-knots. *Bol. Soc. Mat. Mex. (3)*, 20(2):595–609, 2014.
- [KL04] Louis H. Kauffman and Sofia Lambropoulou. On the classification of rational tangles. *Adv. in Appl. Math.*, 33(2):199–237, 2004.
- [Liv82] Charles Livingston. Surfaces bounding the unlink. *Michigan Math. J.*, 29(3):289–298, 1982.
- [Miy86] Katura Miyazaki. On the relationship among unknotting number, knotting genus and Alexander invariant for 2-knots. *Kobe J. Math.*, 3(1):77–85, 1986.
- [MTZ23] Jeffrey Meier, Abigail Thompson, and Alexander Zupan. Cubic graphs induced by bridge trisections. *Math. Res. Lett.*, 30(4):1207–1231, 2023.
- [MZ17] Jeffrey Meier and Alexander Zupan. Bridge trisections of knotted surfaces in S^4 . *Trans. Amer. Math. Soc.*, 369(10):7343–7386, 2017.
- [MZ18] Jeffrey Meier and Alexander Zupan. Bridge trisections of knotted surfaces in 4-manifolds. *Proceedings of the National Academy of Sciences*, 115(43):10880–10886, 2018.
- [Ota82] Jean-Pierre Otal. Présentations en ponts du nœud trivial. *Comptes Rendus Académie des Sciences Paris Sér I Math*, 294(16):553–556, 1982.
- [Sol23] Deepisha Solanki. Studying links via plats: The unlink, 2023.
- [ST22] Kouki Sato and Kokoro Tanaka. The bridge number of surface links and kei colorings. *Bull. Lond. Math. Soc.*, 54(5):1763–1771, 2022.
- [Yos94] Katsuyuki Yoshikawa. An enumeration of surfaces in four-space. *Osaka J. Math.*, 31(3):497–522, 1994.

DEPARTMENT OF MATHEMATICS, UNIVERSITY OF NEBRASKA-LINCOLN
 Email address: jarandacuevas2@unl.edu

DEPARTMENT OF MATHEMATICS, UNIVERSITY AT BUFFALO
 Email address: cengelha@buffalo.edu